HOUSTON FOOTBALL



2021 OPPONENTS



SEPTEMBER 4 TEXAS TECH

Date: Sept. 4, 2021 Location: NRG Stadium Series: Houston leads 18-13-1

Last Meeting:

Texas Tech 63, Houston 49 (2018)



SEPTEMBER 11 AT RICE

Date: Sept. 11, 2021 **Location:** Houston, Texas Series: Houston leads 31-11

Last Meeting:

Houston 45, Rice 27 (2018)



SEPTEMBER 18 GRAMBLING STATE

Date: Sept. 18, 2021 Location: TDECU Stadium Series: Houston 2-0

Last Meeting:

Houston 47, Grambling State 0 (2014)



SEPTEMBER 25 NAVY

Date: Sept. 25, 2021 **Location:** TDECU Stadium Series: Houston leads 5-2

Last Meeting:

Houston 37, Navy 21 (2020)



OCTOBER 1 AT TULSA

Date: Oct. 1, 2021 (Friday) Location: Tulsa, Okla. Series: Houston leads 25-19

Last Meeting:

Houston 24, Tulsa 14 (2019)



OCTOBER 7 AT TULANE

Date: Oct. 7, 2021 (Thursday) Location: New Orleans, La. Series: Houston leads 18-7 Last Meeting:

Houston 49, Tulane 31 (2020)



OCTOBER 23 EAST CAROLINA

Date: Oct. 23, 2021 **Location:** TDECU Stadium

Series: Tied 7-7 **Last Meeting:**

Houston 48, ECU 20 (2018)



OCTOBER 30 SMU

Date: Oct. 30, 2021 Location: TDECU Stadium Series: Houston leads 21-13-1

Last Meeting:

SMU 34, Houston 31 (2019)



NOVEMBER 6 AT USF

Date: Nov. 6, 2021 Location: Tampa, Fla. Series: Houston leads 5-2 **Last Meeting:**

Houston 56, USF 21 (2020)



NOVEMBER 13 AT TEMPLE

Date: Nov. 13, 2021 Location: Philadelphia, Pa. Series: Houston leads 6-1 Last Meeting:

Temple 59, Houston 49 (2018)



NOVEMBER 19 MEMPHIS

Date: Nov. 19, 2021 (Friday) **Location:** TDECU Stadium Series: Houston leads 15-14 **Last Meeting:**

Memphis 30, Houston 27 (2020)



NOVEMBER 27 AT UCONN

Date: Nov. 14, 2020 Location: East Hartford, Conn. Series: Houston leads 2-1 Last Meeting:

Houston 24, UConn 17 (2019)





MEDIA INFORMATION

HOUSTON ATHLETICS COMMUNICATIONS



TYLER PIGG ASSOCIATE AD Cell: (334) 750-0791 karoger3@central.uh.edu



JEFF CONRAD
ASSISTANT AD
Cell: (713) 557-3841
jaconrad@central.uh.edu
MEN'S BASKETBALL. MEN'S & WOMEN'S GOLF



ANDREW PATE
DIRECTOR
Cell: (713) 387-9119
arpate@central.uh.edu
FOOTBALL. BASEBALL



ALEX BROWN
ASSISTANT DIRECTOR
(ell: (281) 753-1318
asbrown?@central.uh.edu
women's basketball, cross country,
TRACK & FIELD



RYAN LEVINE
ASSISTANT DIRECTOR
Cell: (818) 730-6032
rlevine2@central.uh.edu



ALLYSON WARREN TED NANCE COMMUNICATIONS ASSISTANT Office: (713) 743-9404

SOCCER, TENNIS SWIMMING & DIVING

The University of Houston is an equal opportunity institution whose programs, services, activities and operations are without discrimination as to sex, color, or national origin and are not opposed to qualified handicapped persons.







Houston Cougar Football



UHCougarFB



UHAthletics

TABLE OF CONTENTS

MEDIA INFORMATION 1	-18
Media Information Rosters / Pronunciation Guide Houston at a Glance. 2021 Outloook TDECU Stadium. Houston Athletics Department. The University of Houston. The City of Houston The American Athletic Conference.	.4-5 .6-7 3-15
COACHES & STAFF	-32
Dana Holgorsen 20 Doug Belk Shannon Dawson Brandon Jones Marquel Blackwell Brian Early Archie McDaniel Corby Meekins David Rowe Mark Scott Daikiel Shorts, Jr. Support Staff THE COUGARS. 33	.22 .23 .24 .25 .26 .27 .28 .29 .30 .31
2020 SEASON REVIEW	-90
Team Statistics Individual Statistics Starting Lineups Game- by-Game Statistics Defensive Statistics Player Participation Season Highs Scoring Drives Game Recaps The American	72 3-74 75 76 7-79 80 81 2-83

In Professional Football92	-93
NFL Draft History	.94
National Award Winners	.95
Honor Roll96-	101
Rowl History/Recans 102-1	115
Year-by-Year History	116
Year-by-Year History Coaching History	117
Assistant Coaches	118
Miscellaneous History	119
All-Time Lettermen	123
Jersey Numbers	127
Television History128-	129
Series Records	130
Series History	133
All-Time Results 134-1	140
Attendance Records	143
Individual Records	14/
Team Records	149
Houston Long Plays	150
Opponent Long Plays. Rushing Records	151
Rushing Records	153
100-Yard Rushing Games	156
100-yard Kushers 158-	154
Passing Records	163
300-Yard Passing Games	164
300-Yard Passers	165
300-Yard Passers	169
100-Yard Receiving Games 170-1	171
100-Yard Receivers172-	173
All-Purpose Records	174
Total Offensive Records	175
Return Records	177
Scoring Records	180
Punting Records	181
Defensive Records	185
Annual Leaders	193
Houston Year-by-Year	194
Opponents Year-by-Year	195
In the NCAA Records	197
Miscellaneous Records198-	199
Bowl Records	200

HISTORY & RECORDS 91-198

CONTACT INFO

Athletics Communications Phone (713) 743-9404

Athletics Communications Fax (713) 743-9411

TDECU Stadium Press Box Phone (713) 743-0550

Website UHCougars.com

MAILING ADDRESS

Houston Athletics Communications 3204 Cullen Blvd., Suite 2008 Athletics/Alumni Center Houston, TX 77204



2021 University of Houston Football Media Guide

The 2021 University of Houston Football media guide was designed, written and edited by the Houston Athletics Communications Department. Covers created by Houston Athletics Content Solutions. Printing by University of Houston Printing and Postal Services.



MEDIA INFORMATION

CREDENTIALS

All requests for working press, radio, television, photography or scouting credentials should be made online at UHCougars.com/Credentials AT LEAST ONE WEEK PRIOR TO THE GAME. Season credential requests should be requested by August 21. Seating in the press box is for **working** media and scouts only.

All space for the working press, radio and television is allocated by the Houston Athletics Communications Office, which reserves the right to deny credentials to any outlet. Spouses, dates, children, equipment carriers and non-workers are restricted from receiving credentials. Any abuse of a working credential will result in the media agency losing credential privileges.

Freelance and/or non-daily writers may be asked to produce copies of actual publications in which their work has appeared.

Admission to the press box is by credential only.

ACCREDITATION GUIDELINES

- Only full-time, salaried employees intending to provide actual game coverage may receive credentials.
- A requesting media agency must represent a collective, organizational editorial voice, not simply the offerings of a single individual.
- Membership in a writers' association does not automatically qualify an agency for credentials.
- Previous year's receipt of Houston Athletics credentials and/or credential requests granted by other Houston sports teams do not guarantee granting of 2021-22 Houston Athletics credentials.
- An online entity, not associated with a traditional media agency, may qualify for one credential, subject to the following
 - An online entity may receive a credential only if its own full-time staff writes a majority of that site's material
 - Online entities that focus primarily on University of Houston Athletics and sponsor message boards or chat rooms, may receive credentials provided they adhere to a policy that requires that a posted message or opinion is identified with the actual name and city of the individual posting the message.
 - Any online service that is recognized as an outlet intended primarily for the purpose of delivering news related to the recruitment of student-athletes will not qualify for credentials.
 - Online entities (other than those identified above) registering 50,000 legitimate unique users per month in each of the past 12 months will be given first consideration.

HOUSTON ON THE WEB

Houston's athletics home page, featuring information on all 17 sports, can be found at **UHCougars.com**, the official website of the Houston Athletics Department.

COLLEGEPRESSBOX.COM

CollegePressbox.com is the official media web site for The American Athletic Conference. Access and download weekly game notes, quotes, statistics, media guides and more for the conference and each of its 11 member schools throughout

Login information will be distributed to accredited media or you can apply for a password by sending an e-mail to password@collegepressbox.com.



ASSISTANCE

The University of Houston Athletics Communications Office is at your service to assist you with your coverage of Houston Football. Associate Athletics Director for Communications Tyler Pigg, Assistant Athletics Director Jeff Conrad, Director Andrew Pate, Assistant Director Alex Brown, Assistant Director Ryan Levine and Ted Nance Communications Assistant Allyson Warren will be happy to serve you during the 2021 season.

For information regarding credentials, interviews, statistics, photos, video highlights, press conferences and satellite feeds, please call the Houston Athletics Communications Office at (713) 743-8998.

The Athletics Communications Office is located in the Ted Nance Suite (No. 2008) on the second floor of the Athletics/Alumni Center, located on Cullen Boulevard between Darryl & Lori Schroeder Park and Fertitta Center. If available, parking will be provided in the front lot of the Athletics/Alumni Center.

Head Coach Dana Holgorsen, assistant coaches and student-athletes are available for interviews throughout the 2021 season. With games taking place on Thursday, Friday and Saturday, please check with the Houston Athletic Communications Office for media availability

The locker, training and weight rooms along with team meeting rooms and hallways inside the Athletics/Alumni Center are off-limits to reporters unless escorted by a member of the Houston Athletics Communications Office.

The Houston Athletics Communications Office does not release student-athletes' phone numbers.

MEDIA WILL CALL

Credentials may be picked up throughout the day before a game in the Athletics Communications Office. Credentials not mailed or picked up will be held at media will call, located at Gate 3 on the north side of TDECU Stadium.

PHOTOGRAPHERS

Only accredited photographers on assignment from recognized media outlets will be issued sideline credentials. No freelance photographers will be admitted to the sidelines.

All photographers must obtain and wear an armband (available in the press box on game days) and a media pass to shoot. NCAA rules limit shooting to outside the restraining line enclosing the playing field and outside the 10-yard lines (the team areas). Children under 18 years old are not permitted on the sideline.

The University of Houston is, and shall be, the sole owner of any and all copyrights, intellectual property rights and proprietary rights for images, sounds and data arising from or during Houston home

Separate parking passes WILL be needed to enter the media portion of the stadium parking garage at TDECU Stadium. Parking is limited and approval of credentials does not constitute approval of parking passes.

The TDECU Stadium Press Box is located on the third floor of the south side of TDECU Stadium and is accessible through elevators located on the south side.

REFRESHMENTS

Media meals and drinks will be available to working media members on the third floor of the press box. These meals will be provided at $90\,$ minutes prior to kickoff

STATISTICAL SERVICES

Stats are available online at Houston. Statbroadcast.com. Postgame quotes from head coach Dana Holgorsen, student-athletes and the visiting coach will be distributed via email after the game.

Statistics will be emailed to those media who request such service following the game and will be posted at **UHCougars.com**. To make an email request, please see a member of the Athletics Communications staff in the press box.

POSTGAME INTERVIEWS

Houston maintains a closed-locker room policy. With approximately five minutes remaining in the game, members of the media will be escorted to the field by a member of the Houston Athletics Communications Staff.

Following a cooling off period, Head Coach Dana Holgorsen and selected Houston student-athletes will be made available to the media. $Each \ visiting \ team \ will \ set \ its \ own \ postgame \ interview \ policy, \ which$

will be announced in the fourth quarter.

VIDEO SERVICES

The University of Houston's Athletics Communications Office can provide video highlights to networks and television stations through Houston Athletics Video Production Department.

The Department has editing and studio facilities inside the Athletics/ Alumni Center and can reproduce highlights and other materials upon receipt of requester's FTP information. Please make requests at least two days in advance at (713) 743-9420.

Video, including b-roll from games and practice, is available on The American Athletic Conference's FTP site for media. For access, please contact Chuck Sullivan from The American at csullivan@ theamerican.ora.

WEEKLY PRESS CONFERENCE

Members of the working media are invited to attend a weekly press conference with Head Coach Dana Holgorsen. The press conference will be held inside the Jim Nantz Media Room inside Fertitta Center during the 2021 season.

For dates and times of the press conference, email the Houston Athletics Communications Office. Fans and alumni are not allowed entrance









ROSTERS

2021 SEASO

COACHING STAFF

THE COUGARS

	NUMERICAL ROST	ER	ALPHABETICAL ROSTER							
NO	NAME	POS	No. 50	Player Hakeem Ajijolaiya	Pos. DL	Ht. 6-2	Wt. 320	Yr. R-Fr.	Hometown (Previous School) Katy, Texas (Tompkins HS)	
0	Derek Parish*** Nathaniel Dell*	DL/FB WR	2	Deontay Anderson**	S	6-2	225	Sr.	Houston, Texas (Ole Miss)	
1	Bryson Smith***	WR	12	David Anenih***	DL	6-3	240	Sr.	Arlington, Texas (Mansfield Timberview HS)	
2	Deontay Anderson****	LB	54	Joshua Atkins	OL.	6-4	290	Fr.	Mansfield, Texas (Mansfield Timber HS)	
3	Donavan Mutin**	LB	71	Max Banes*	0L	6-5	310	So.	Houston, Texas (St. Thomas HS)	
3	Clayton Tune***	QB	56	Latrell Bankston	DL	6-0	300	Jr.	Woodstock, Ga. (Iowa State)	
4	Ta'Zhawn Henry	RB	64	Dennis Bardwell**	0L	6-7	310	Sr.	Huffman, Texas (Hargrave HS)	
5	Hasaan Hypolite*	<u>S</u>	41	Bubba Baxa	K	6-0	210	Jr.	Pasadena, Texas (Miami)	
6	Damarion Williams**	СВ	90	Justin Beadles	DL	6-5	235	Fr.	Tyrone, Ga. (Virginia Tech)	
8	Marcus Jones* Chandler Smith***	CB RB	46 93	Davis Beal Atlias Bell	LS DL	6-0 6-1	220 280	R-Fr. Jr.	Austin, Texas (Vandegrift HS) New Orleans, La. (Iowa Western CC)	
9	JoVanni Stewart*	LB	70	Jordan Boatman	OL OL	6-6	295	Jr.	The Woodlands, Texas (College Park HS)	
10	Sofian Massoud	QB	53	Derek Bowman	OL OL	6-5	270	Fr.	Magnolia, Texas (Magnolia HS)	
10	Chidozie Nwankwo*	DL	82	Matt Byrnes	TE	6-6	235	Fr.	Chicago, III. (Iowa Western CC)	
12	David Anenih****	DL	34	Mulbah Car***	RB	5-11	209	Sr.	Austin, Texas (John H. Reagan HS)	
12	Ke'Andre Street	IR	40	Jordan Carmouche*	LB	6-2	230	Jr.	Manvel, Texas (Navarro JC)	
13	Jeremy Singleton*	WR	20	KeSean Carter	WR	5-11	190	Jr.	The Woodlands, Texas (Texas Tech)	
13	Sedrick Williams	DL	96	Nelson Ceaser	DL	6-3	245	R-Fr.	Missouri City, Texas (Ridge Point HS)	
14	Ike Ogbogu	QB	99	Olivier Charles-Pierre**	DL	6-2	370	Sr.	Laval, Quebec (New Mexico Military Institute)	
14 15	Mannie Nunnery Jaylen Erwin	LB WR	18	Kelvin Clemmons	CB	6-1	195	Jr.	Tampa, Fla. (Minnesota)	
15	Mark Wilson	S	62 88	Gabe Cossey Shane Creamer	OL TE	6-6 6-3	330 230	Fr. Sr.	Klein, Texas (Klein HS) Del Rio, Texas (Del Rio HS)	
16	Holman Edwards	QB	37	Deondre Dansby	S	5-8	170	R-Fr.	Dallas, Texas (South Oak Cliff HS)	
16	Jayce Rogers*	CB	1	Nathaniel Dell*	WR	5-10	155	So.	Daytona Beach, Fla. (Independence CC)	
17	Seth Green	TE	34	Dylan Dixon	CB	5-6	170	R-Fr.	Houston, Texas (St. Thomas HS)	
18	Kelvin Clemmons	СВ	30	Alexander Duke	DL	6-2	245	Jr.	Bellaire, Texas (Bellaire HS)	
18	Maddox Kopp	QB	81	Darius Edmonds	WR	6-4	205	Fr.	Humble, Texas (Atascocita HS)	
19	C.J. Guidry	WR	16	Holman Edwards	QB	6-3	200	So.	French Camp, Miss. (East Central CC)	
19	Alex Hogan	СВ	89	Parker Eichenberger*	TE	6-3	225	Sr.	Katy, Texas (Katy HS)	
20	KeSean Carter	WR	35	Jalen Emery	CB	5-9	160	Fr.	Pearland, Texas (Shadow Creek HS)	
21	Gleson Sprewell*	S RB	15	Jalen Erwin	WR	5-11	180	Sr.	Charlotte, N.C. (UCLA)	
21 22	Stacey Sneed Alton McCaskill	RB	63	James Faminu	0L	6-6	350	Fr.	London, England (London Academy)	
22	Laine Wilkins*	P	75 43	Jack Freeman*	OL RB	6-3 5-6	290 200	So. R-Fr.	Midlothian, Texas (Heritage HS)	
23	Art Green	СВ	51	James Fullbright III Jalen Garner	LB	6-1	210	Fr.	Waco, Texas (Midway HS) Norcross, Ga. (Norcross HS)	
24	Malik Robinson	LB	56	Jacob Garza	K	6-3	210	Fr.	Corpus Christi, Texas (Veterans Memorial HS)	
25	D.J. Small*	СВ	57	Gavin Gately	LS	6-5	225	So.	Milwaukie, Ore. (College of the Siskiyous)	
26	Elijah Gooden**	LB	26	Elijah Gooden**	SAM	6-1	215	Jr.	Boling, Texas (Boling HS)	
26	Ja'Kori Morgan	IR	80	Dekalen Goodson	TE	6-2	240	So.	Tyler, Texas (John Tyler HS)	
27	Raylen Sharpe	RB	23	Art Green	CB	6-2	210	Jr.	Chesterfield, Mo. (Hutchinson CC)	
27 28	Amaud Willis-Dalton* Thabo Mwaniki*	LB S	17	Seth Green	TE	6-4	240	Sr.	Woodbury, Minn. (Minnesota)	
28	Demarcus Griffin-Taylor	5	29	Demarcus Griffin-Taylor	S	5-9	185	Fr.	Riverside, Calif. (Independence CC)	
29	Kelan Walker*	RB	19	C.J. Guidry	WR	5-9	165	Fr.	Pearland, Texas (Shadow Creek HS)	
30	Alexander Duke*	DL	92	Logan Hall***	DL	6-6	260	Jr.	Belton, Texas (Belton HS)	
30	Jake Herslow	WR	$\frac{4}{30}$	Ta'Zhawn Henry Jake Herslow	RB WR	5-7 6-0	170 176	Jr. Sr.	Houston, Texas (Texas Tech) Virginia Beach, Va. (Old Dominion)	
32	Gervarrius Owens**	S	19	Alex Hogan	CB	5-11	190	Jr.	Houston, Texas (Texas Tech)	
33	Garrison Vaughn	S	5	Hasaan Hypolite*	S	5-11	205	So.	Fresno, Texas (Colorado)	
33	Cash Walker	WR	72	Tank Jenkins	OL.	6-3	350	So.	Montgomery, Ala. (Texas A&M)	
34	Mulbah Car***	RB	61	Benil Johnson	0L	6-3	290	So.	Houston, Texas (Texas A&M-Commerce)	
34	Dylan Dixon	СВ	73	Cam'Ron Johnson	0L	6-4	305	R-Fr.	Houston, Texas (Shadow Creek HS)	
35	Raylen Sharpe	RB CB	44	D'Anthony Jones	DL	6-2	270	Jr.	Lawndale, Calif. (Long Beach City College)	
35 35	Jalen Emery Jamel Starks	RB	8	Marcus Jones	CB	5-8	185	Sr.	Enterprise, Ala. (Troy)	
36	Mike Welch	S	18	Maddox Kopp	QB	6-5	210	Fr.	Houston, Texas (St. Thomas HS)	
37	Deondre Dansby	<u> </u>	94	Garfield Lawrence	DL	6-4	260	Fr.	Tyler, Texas (Tyler Legacy HS)	
38	Theron Stroops	СВ	39	Shaun Lewis**	CB	6-0	180	Jr.	Houston, Texas (Westfield HS)	
39	Shaun Lewis***	СВ	$\frac{41}{10}$	T.J. Marshall Sofian Massoud	LB QB	6-1 6-1	195	Fr. Fr.	Pearland, Texas (Shadow Creek HS) Katy, Texas (Cy Lakes HS)	
40	Jordan Carmouche**	LB	22	Alton McCaskill	RB	6-1	190 200	Fr.	Conroe, Texas (Oak Ridge HS)	
41	Bubba Baxa*	K	84	Cole McGowan*	WR	6-0	190	Sr.	Magnolia, Texas (Magnolia HS)	
41	T.J. Marshall	LB	26	Ja'Kori Morgan	IR	6-2	210	So.	Houston, Texas (Clear Lake HS)	
43	James Fulbright III	RB	77	Keenan Murphy***	OL.	6-3	298	Sr.	Crosby, Texas (Crosby HS)	
44	D'Anthony Jones Davis Beal	DL LS	3	Donavan Mutin**	LB	6-0	230	Jr.	Spring, Texas (Klein Collins HS)	
46 47	Dalton Witherspoon***	K K	28	Thabo Mwaniki*	S	5-11	190	Jr.	Denton, Texas (Oklahoma State)	
-17	valton minicispoon	K		<u> </u>						



ROSTERS

	NUMERICAL ROSTE	R				ALI	PHABET	TICAL RO	STER
NO	NAME	POS	No.	Player	Pos.	Ht.	Wt.	Yr.	Hometown (Previous School)
50	Hakeem Ajijolaiya	DL	95	Jamykal Neal*	DL	6-1	315	Jr.	Charlotte, N.C. (Hutchinson CC)
51	Jalen Garner	LB	58	Ugonna Nnanna	0L	6-4	265	Fr.	Seguin, Texas (Arlington, Texas)
51	Kyle Ramsey*	K	14	Mannie Nunnery	S	6-2	205	R-Fr.	Pearland, Texas (Shadow Creek HS)
52	Almarion Crim	0L	10	Chizdozie Nwankwo	DL	5-11	293	Fr.	Richmond, Texas (Foster HS)
52	Ken Savanah	LB	14	lke Ogbogu	QB	6-1	205	Jr.	San Jose, Calif. (Bellarmine College Prep)
53	Derek Bowman	0L	54	Blake Okoye	LB	6-2	205	Fr.	Spring, Texas (Klein Collins HS)
54	Joshua Atkins	0L	32	Gervarrius Owens**	S	6-0	200	Jr.	Moore, Okla. (NE Oklahoma A&M)
54	Blake Okoye	LB	0	Derek Parish***	DL/FB	6-2	245	Jr.	Pearland, Texas (Pearland HS)
56	Latrell Bankston	DL	76	Patrick Paul	0L	6-7	305	R-Fr.	Houston, Texas (Jersey Village HS)
56	Jacob Garza	LS	51	Kyle Ramsey*	K	6-3	180	So.	Missouri City, Texas (Ridge Point HS)
57	Gavin Gately	LS	82	Dylan Robinson	WR	6-1	205	Fr.	Humble, Texas (Atascocita HS)
58	Ugonna Nnanna	0L	24	Malik Robinson	LB	6-0	220	Jr.	Snellville, Ga. (Fort Scott CC)
59	Carson Walker	0L	16	Jayce Rogers	СВ	5-8	165	Jr.	Valdosta, Ga. (Northwest Mississippi CC)
61	Benil Johnson	0L	65	Kody Russey	0L	6-2	292	Sr.	Burleson, Texas (Louisiana Tech)
62	Gabe Cossey	0L	52	Ken Savanah	LB	5-11	220	R-Fr.	Stafford, Texas (Stafford HS)
63	James Faminu	0L	83	Peyton Sawyer	WR	5-11	173	So.	League City, Texas (Clear Spring HS)
64	Dennis Bardwell***	0L	27	Raylen Sharpe	RB	5-8	150	Fr.	Allen, Texas (Allen HS)
65	Kody Russey	0L	13	Jeremy Singleton**	WR	6-0	185	Jr.	New Orleans, La. (Brother Martin HS)
70	Jordan Boatman*	0L	25	D.J. Small	СВ	5-10	190	Jr.	Dickinson, Texas (Dickinson HS)
71	Max Banes*	0L	1	Bryson Smith**	WR	6-0	170	Jr.	Tyler, Texas (John Tyler HS)
72	Tank Jenkins	0L	8	Chandler Smith*	RB	5-6	184	Sr.	Spring, Texas (Oak Ridge HS)
73	Cam'Ron Johnson	0L	21	Stacey Sneed	RB	5-11	175	Fr.	Arlington, Texas (Mansfield Timbeview HS)
74	Reuben Unije*	0L	21	Gleson Sprewell*	S	6-2	195	Jr.	Surprise, Ariz. (Mesa CC)
75	Jack Freeman*	0L	35	Jamel Starks	RB	5-10	187	Fr.	Decatur, Ga. (Louisville)
76	Patrick Paul	0L	9	JoVanni Stewart*	LB	5-9	190	Sr.	Katy, Texas (West Virginia)
77	Keenan Murphy***	0L	12	Ke'Andre Street	IR	6-3	200	R-Fr.	Tyler, Texas (John Tyler HS)
79	Chayse Todd	0L	38	Theron Stroops	CB	6-1	190	Fr.	Lancaster, Texas (Lancaster HS)
80	Dekalen Goodson	TE	87	Trevonte Sylvester	TE	6-5	240	Fr.	Breaux Bridge, La. (Breaux Bridge HS)
81	Darius Edmonds	WR	98	Rafal Szymanski	DL	6-4	230	Fr.	Olsztyn, Poland (New Mexico Military Institute
82	Dylan Robinson	WR	79	Chavse Todd	OL.	6-2	290	R-Fr.	Crosby, Texas (Crosby HS)
83	Peyton Sawyer	WR	85	Christian Trahan***	TE	6-3	245	Jr.	Sulphur, La. (Sulphur HS)
84	Cole McGowan**	WR	3	Clayton Tune***	QB	6-3	215	Jr.	Carrollton, Texas (Hebron HS)
85	Christian Trahan***	TE	74	Reuben Unije*	OL	6-5	305	R-So.	Bradenton, Fla. (Coahoma CC)
86	Khiyon Wafer	WR	33	Garrison Vaughn*	S	6-2	198	So.	Belton, Texas (Belton HS)
87	Trevonte Sylvester	TE	86	Khiyon Wafer	WR	6-1	180	Fr.	Frisco, Texas (Independence HS)
88	Shane Creamer**	TE	33	Cash Walker	WR	5-11	175	Fr.	Argyle, Texas (Argyle HS)
89	Parker Eichenberger**	TE	29	Kelan Walker	RB	5-11	230	So.	DeSoto, Texas (DeSoto HS)
90	Justin Beadles	DL	36	Mike Welch	S	5-10	185	Fr.	Dickinson, Texas (Dickinson HS)
92	Logan Hall***	DL	22	Laine Wilkins*	P	6-2	210	Fr.	Perth, Australia (Prokick Australia)
93	Atlias Bell*	DL	6	Damarion Williams**	CB	5-11	180	Sr.	Atlanta, Ga. (Highland CC)
94	Garfield Lawrence	DL	13	Sedrick Williams	DL	6-1	302	Jr.	Houma, La. (Kilgore College)
95	Jamykal Neal*	DL	27	Amaud Willis-Dalton*	LB	6-1	200	Jr. Jr.	Cypress, Texas (Cypress Ranch HS)
96	Nelson Ceaser	DL	47	Dalton Witherspoon***	K	5-9	175	Sr.	Moore, Okla. (NE Oklahoma A&M)
98	Rafal Szymanski	DL	4/	valtoii Witherspoon	I/	3-9	1/3	JI.	MOUTE, OKIA. (NE OKIAHUHIA A&M)
99	Oliver Charlies-Pierre**	DL							

PRONUNCIATION GUIDE

Hakeem AJIJOLAIYA	Ah-jij-o-laya
DEONTAY Anderson	Dee-on-tay
David ANENIH	uh-Ninny
MULBAH Car	Mull-Buh
Jordan CARMOUCHE	Car-Mooch
OLIVER Charles-Pierre	0-liv-ee-ay
Parker EICHENBERGER	lke-In-Burger
DEKALEN Goodson	Duh-Kalen

TA'ZHAWN Henry	Tay-Zon
SOFIAN MASSOÚD	So-Fee-an Ma-Sued
JA'KORI Morgan	Ja-Corey
Donavan MUTIN	mutan (mutant)
THABO MWANIKI	Taw-bo Mwah-nee-kee
UGONNA NNANNA	You-Gone-Uh Naan-uh
Mannie NUNNERY	Nun-er-ree
CHIDOZIE NWANKWO	Chi-Doz-ee Nwah-Co

Ike OGBOGU	Oh-bog-you
Blake OKOYE	Oh-Koy-yay
GLESON Sprewell	Glee-son
THERON Stroops	Tha-ron
	Ra-fall Zuh-man-Skee
Christian TRAHAN	Tray-han
	UN-nee-jee
	Chi-von

(ELAN Walker	Ke-lin
DAMARION Williams	Duh-marion





AT A GLANCE

HOUSTON QUICK FACTS

Location: Houston, Texas Founded: 1927 Nickname: Cougars Colors: Scarlet and White

Conference: American Athletic Conference

Enrollment: 46,000

Stadium: TDECU Stadium (40,000) Chancellor: Dr. Renu Khator Vice President for Athletics: Chris Pezman

Primary Football Contact: Tyler Pigg (tepigg@central.uh.edu; 334-750-0791)

Website: UHCougars.com Facebook: Houston Cougars Football Twitter & Instagram: @UHCougarFB

FOOTBALL INFORMATION

2020 Overall Record: 3-5

2020 Conference Record (Standing): 3-4 (sixth place)

All-Time Record: 445-378-15 (.540)

*Not including three overall wins vacated due to NCAA penalty during the 2018 season (original record: 445-373-15 overall)

COACHING STAFF

Name (Alma Mater, Year)	Title
Dana Holgorsen (Iowa Wesleyan, 1993)	Head Coach
Doug Belk (Carson-Newman, 2010)Associate	Head Coach/Defensive Coordinator/Safeties
Shannon Dawson (Wingate, 2001)	Passing Game Coordinator/Quarterbacks
Brandon Jones (Texas Tech, 2006)	Running Game Coordinator/Offensive Line
Marquel Blackwell (USF, 2002)	Running Backs
Brian Early (Arkansas-Monticello, 1994)	Defensive Line
Archie McDaniel (Texas A&M, 2005)	Linebackers
Corby Meekins (Sam Houston State, 1990)	Tight Ends/Inside Receivers
Mark Scott (Hillsdale College, 2007)	Special Teams Coordinator
Daikiel Shorts, Jr. (West Virginia, 2017)	Wide Receivers

2020 RESULTS

Date	Opponent (Final Record)	W/L	Score	Attend.	TV
0ct. 8	Tulane (3-5)	W	49-31	8,164	ESPN
0ct. 16	BYU (11-1)	L	26-43	10,092	ESPN
Oct. 24	at Navy (3-7)	W	37-21	3,600	CBS SN
0ct. 31	UCF (6-4)	L	21-44	8,630	ESPN+
Nov. 7	at No. 6 Cincinnati (9-1)	L	10-38		ABC
Nov. 14	USF (1-8)	W	56-21	8,266	ESPN2
Dec. 12	at Memphis (5-3)	L	27-30	9,475	ESPN2
Dec. 24	Hawaii # (5-4)	L	14-28	2,060	ESPN

^{# -} New Mexico Bowl (Frisco, Texas - Toyota Stadium)

RETURNING STATISTICAL LEADERS (2020 STATS)

Rushing	Att	Yds	Av	g T	D Av	g/G	Lg		
Clayton Tune	72	253	3.5	5 5	31	1.6	26		
Mulbah Car	52	192	3.7	7 2	2 27	7.4	26		
Passing	Comp	Att	Int	Pct	Yds	TD	Eff		
Clayton Tune	106	179	9	59.2	1533	11	141.38	3	
Receiving	Rec	Yds		Avg	TD	Avg/G	Lg		
Nathaniel Dell	29	428		14.8	3	53.5	54		
Christian Trahan	22	294		13.4	3	36.8	34		
Tackles	UT	AT	TT	TFL	Sack	Int	PBU	FF	FR
Thabo Mwaniki	25	8	33	1.0-1	-	1-0	2	-	-
Hasaan Hypolite	17	13	30	2.0-5	-	1-0	1	-	-
Gervarrius Owens	18	10	28	2.0-3	-	-	2	-	-

WHO RETURNS IN 2021

Offensive Lettermen Returning (15)

HOUSTONFOOTBALL

OL Max Banes, OL Dennis Bardwell, TE Shane Creamer, TE Parker Eichenberger, OL Jack Freeman, TE Dekalen Goodson, WR Cole McGowan, WR Ja'Kori Morgan, WR Jeremy Singleton, WR Bryson Smith, RB Chandler Smith, TE Christian Trahan, QB Clayton Tune, OL Reuben Unije, RB Kelan Walker

Defensive Lettermen Returning (22)

S Deontay Anderson, DL David Anenih, DL Atlias Bell, LB Jordan Carmcouhe, DL Olivier Charles-Pierre, DL Alexander Duke, CB Art Green, DL Logan Hall, S Hasaan Hypolite, CB Marcus Jones, CB Shaun Lewis, S Thabo Mwaniki, DL Jamykal Neal, LB Mannie Nunnery, DL Chidozie Nwankwo, DL Derek Parish, LB Malik Robinson, CB Jayce Rogers, CB D.J. Small, SAM Jovanni Stewart, CB Damarion Williams, LB Amaud Willis-Dalton

Special Teams Lettermen Returning (5)

LS Jacob Garza, LS Gavin Gately, K Bubba Baxa, P Laine Wilkins, K Dalton Witherspoon

Lettermen Lost (11)

WR Tre'von Bradley, WR Keith Corbin, OL Braylon Jones, SAM Jordan Moore, OL Keenan Murphy, OL Gio Pancotti, DL Taures Payne, RB Kyle Porter, WR Marquez Stevenson, LB Grant Stuard, DL Payton Turner

COUGARS BY CLASS

Seniors (14): LB Deontay Anderson+, DL David Anenih+, OL Dennis Bardwell, RB Mulbah Car+, DL Olivier Charles-Pierre, TE Shane Creamer, TE Parker Eichenberger, WR Jake Herslow, CB Marcus Jones, WR Cole McGowan, RB Chandler Smith+, LB Jovanni Stewart+, CB Damarion Williams, K Dalton Witherspoon

Juniors (31): DL Latrell Bankston, DL Atlias Bell, OL Jordan Boatman, LB Jordan Carmouche, WR KeSean Carter, CB Kelvin Clemmons, TE Shane Creamer, DL Alexander Duke, TE Parker Eichenberger, LB Elijah Gooden, DL Logan Hall, CB Alex Hogan, DL D'Anthony Jones, CB Shaun Lewis, DL Brian Merritt*, LB Donavan Mutin, S Thabo Mwaniki, DL Jamykal Neal, QB Ike Ogbogu, S Gervarrius Owens, DL Derek Parish, LB Malik Robinson, CB Jayce Rogers, WR Jeremy Singleton, CB D.J. Small, WR Bryson Smith, S Gleson Sprewell, TE Christian Trahan, QB Clayton Tune, DL Sedrick Williams. LB Amaud Willis-Dalton

Sophomores (14): OL Max Banes, WR Nathaniel Dell, QB Holman Edwards, OL Jack Freeman, LS Gavin Gately, TE Dekalen Goodson, S Hasaan Hypolite, DL Benil Johnson, WR Ja'Kori Morgan, K Kyle Ramsey, WR Peyton Sawyer, OL Reuben Unije, S Garrison Vaughn, RB Kelan Walker

Redshirt Freshmen (12): DL Hakeem Ajjijolaiya, LS Davis Beal, DL Nelson Ceaser, S Deondre Dansby, CB Dylan Dixon, RB James Fullbright III, OL Cam'Ron Johnson, LB Mannie Nunnery, OL Patrick Paul, LB Ken Savanah, WR Ke'Andre Street, OL Chayse Todd

Freshmen (32): OL Joshua Atkins, OL Derek Bowman, DL Justin Beadles, TE Matt Byrnes, OL Almarion Crim, WR Darius Edmonds, CB Jalen Emery, OL James Faminu, LS Jacob Garza, S Demarcus Griffin-Taylor, CB C.J. Guidry, QB Maddox Kopp*, DL Garfield Lawrence, LB T.J. Marshall, RB Alton McCaskill, QB Sofian Massoud, OL Ugonna Nnanna, DL Chidozie Nwankwo, WR Dylan Robinson, P Jake Ruiz, RB Raylen Sharpe, RB Stacy Sneed, RB Jamel Starks, DL Rafal Szymanski, CB Theron Stroops, OL Trevonte Sylvester, S Mike Welch, WR Khiyon Wafer, OL Carson Walker, WR Cash Walker, P Laine Wilkins, S Mark Wilson

+ Super Senior



AT A GLANCE

WHAT RETURNS BY %

Rushing Yards 61.8%
Passing Yards97.3%
Receiving Yards64.5%
Punt Return Yards 100%
Kickoff Return Yards 100%
Scoring70.0%
Total Offense84.9%
All-Purpose Yards 67.5%
Field Goals 100%
Punting Yards 100%
Tackles
Tackles for Loss
Sacks
Interceptions 100%
Fumbles Recovered
Fumbles Forced66.7%

RETURNING STARTERS

Offensive Starters Returning (8)

OL Dennis Bardwell WR Nathaniel Dell **OL Jack Freeman** OI Patrick Paul WR Jeremy Singleton TE Christian Trahan **QB Clayton Tune** OL Reuben Unije

Defensive Starters Returning (9)

LB Deontay Anderson DL David Anenih DL Logan Hall S Hasaan Hypolite **CB Marcus Jones** DL Chidozie Nwankwo S Gervarrius Owens LB Jovanni Stewart **CB Damarion Williams**

Specialists Starters Returning (2)

LS Jacob Garza LS Gavin Gately K Dalton Witherspoon P Laine Wilkins

Offensive Starters Lost (3)

OL Braylon Jones OL Keenan Murphy WR Marguez Stevenson

Defensive Starters Lost (2)

LB Grant Stuard **DL Payton Turner**

Specialists Starters Lost (0)

2016 SIGNING CLASS (1)

RB Mulbah Car

2017 SIGNING CLASS (11)

DL David Anenih, OL Dennis Bardwell, DL Alexander Duke, TE Parker Eichenberger, LB Elijah Gooden, DL Derek Parish, WR Jeremy Singleton, CB D.J. Small, WR Bryson Smith, S Amaud Willis-Dalton, K Dalton Witherspoon

2018 SIGNING CLASS (12)

OL Max Banes, OL Jack Freeman, TE Dekalen Goodson, DL Logan Hall, WR Ja'Kori Morgan, LB Donavan Mutin, WR Peyton Sawyer, S Gleson Sprewell, TE Christian Trahan, QB Clayton Tune, S Garrison Vaughn, RB Kelan Walker

2019 SIGNING CLASS (12)

LB Deontay Anderson, DL Atlias Bell, DL Nelson Ceaser, DL Olivier Charles-Pierre, OL Cam'Ron Johnson, DL Jamykal Neal, LB Mannie Nunnery, OL Patrick Paul, DL Taures Payne, WR Ke'Andre Street, OL Chayse Todd, CB Damarion Williams

2020 SIGNING CLASS (21)

OL Derek Bowman, WR Nathaniel Dell, WR Darius Edmonds, DL D'Anthony Jones, OL James Faminu, RB Ta'Zhawn Henry, OL Tank Jenkins, QB Sofian Massoud, OL Ugonna Nnanna, DL Chidozie Nwankwo, S Gervarrius Owens, WR Dylan Robinson, LB Malik Robinson, CB Jayce Rogers, RB Stacy Sneed, OL Trevonte Sylvester, OL Reuben Unije, S Mike Welch, P Laine Wilkins, WR Khiyon Wafer, DL Sedrick Williams

2021 SIGNING CLASS (20)

OL Joshua Atkins, TE Matt Byrnes, DL Latrell Bankston*, DL Justin Beadles, S Antonio Brooks, OL Almarion Crim, WR KeSean Carter*, QB Holman Edwards, CB Jalen Emery, LB Jalen Garner, WR C.J. Guidry, CB Alex Hogan*, QB Maddox Kopp*, DL Garfield Lawrence, RB Alton McCaskill, OL Kody Russey*, RB Jamel Starks, CB Theron Stroops, OL Carson Walker, S Mark Wilson*

* Enrolled in January 2021

WALK-ONS NOW SCHOLARSHIP (8)

OL Jordan Boatman, LB Jordan Carmouche, TE Shane Creamer, S Hasaan Hypolite, CB Shaun Lewis, WR Cole McGowan, S Thabo Mwaniki, **RB Chandler Smith**

WALK-ONS (19)

K Bubba Baxa, LS Davis Beal, OL Gabe Cossey, S Deondre Dansby, CB Dylan Dixon, RB James Fullbright III, LS Jacob Garza, LS Gavin Gately, WR Jake Herslow, OL Benil Johnson, LB T.J. Marshall, QB Ike Ogbogu, LB Blake Okoye, K Kyle Ramsey, P Jake Ruiz, LB Ken Savanah, WR Peyton Sawyer, RB Raylen Sharpe, WR Cash Walker

GEOGRAPHIC BREAKDOWN

Alabama (3): OL Almarion Crim, OL Tank Jenkins, CB Marcus Jones

Arizona (1): S Gleson Sprewell Australia (1): P Laine Wilkins

California (2): S Demarcus Griffin-Taylor, QB

Canada (1): DL Olivier Charles-Pierre England (1): OL James Faminu Florida (4): CB Kelvin Clemmons, WR Nathaniel Dell, OL Reuben Unije, CB Damarion

Georgia (6): DL Latrell Bankson, DL Justin Beadles, LB Jalen Garner, RB Jamel Starks, LB Malik Robinson, CB Jayce Rogers Illinois (1): TE Matt Byrnes Iowa (1): DL Atlias Bell

Louisiana (4): WR Jeremy Singleton, OL Trevonte Sylvester, TE Christian Trahan, DL Sedrick Williams

North Carolina (2): WR Jaylen Erwin, DL Jamykal Neal

Minnesota (1): TE Seth Green Mississippi (1): QB Holman Edwards Missouri (1): CB Art Green

Oklahoma (2): S Gervarrius Owens, K Dalton Witherspoon

Oregon (1): LS Gavin Gately Poland (1): DL Rafal Szymanski

Texas (74): DL Hakeem Ajijolaiya, LB Deontay Anderson, OL Joshua Atkins, DL David Anenih, OL Max Banes, OL Dennis Bardwell, K Bubba Baxa, LS Davis Beal, OL Jordan Boatman, OL Derek Bowman, RB Mulbah Car, LB Jordan

Carmouche, WR KeSean Carter, DL Nelson Ceasar, OL Gabe Cossey, TE Shane Creamer, S Deondre Dansby, CB Dylan Dixon, DL Alexander Duke, WR Darius Edmonds, TE Parker Eichenberger, WR Jalen Emery, RB James Fulbright III, OL Jack Freeman, LS Jacob Garza, LB Elijah Gooden, TE Dekalen Goodson, WR C.J. Guidry, DL Logan Hall, RB Ta'Zhawn Henry, CB Alex Hogan, S Hasaan Hypolite, DL Benil Johnson, OL Cam'Ron Johnson, QB Maddox Kopp, DL Garfield, Lawrence, CB Shaun Lewis, LB T.J. Marshall, QB Sofian Massoud, RB Alton McCaskill, WR Cole McGowan, WR Ja'Kori Morgan, LB Donavan Mutin, S Thabo Mwaniki, OL Ugonna Nnanna, LB Mannie Nunnery, DL Chidozie Nwankwo, LB Blake Okoye, DL Derek Parish, OL Patrick Paul, K

Kyle Ramsey, WR Dylan Robinson, OL Kody Russey, LB Ken Savanah, WR Peyton Sawyer, RB Raylen Sharpe, CB D.J. Small, WR Bryson Smith, RB Chandler Smith, RB Stacey Sneed, LB Jovanni Stewart, WR Ke'Andre Street, CB Theron Stroops, OL Chayse Todd, QB Clayton Tune, S Garrison Vaughn, RB Kelan Walker, WR Khiyon Wafer, OL Carson Walker, WR Cash Walker, S Mike Welch, LB Amaud Willis-Dalton, S Mark Wilson

Virginia (1): WR Jake Herslow







THE HOUSTON COUGARS

RECAPPING 2020

Houston finished with a 3-5 overall record in its second season under head coach **Dana Holgorsen**. The Cougars made their 28th all-time bowl appearance, facing Hawaii in the 2020 New Mexico Bowl in Frisco, Texas. Five Cougars earned spots on The American's all-conference teams: CB **Marcus Jones** (First Team, Return Specialist), linebacker **Grant Stuard** (First Team), defensive lineman **Payton Turner** (second team) and cornerback **Damarion Williams** (second team). Offensive lineman **Braylon Jones** was picked as a honorable mention selection.

Houston was one of the hardest-hit teams in college football in terms of scheduling changes in 2020 due to the COVID-19 pandemic. The Cougars had eight games postponed or canceled in 2020 including their first five previously scheduled games.

LOOKING AHEAD TO 2021

Houston returns 16 players (not including specialists) who started at least four games last season (eight on defense and eight on offense). Eleven of those 17 started at least six games and six started at least seven contests (two on offense, four on defense). The Cougars also return kicker Dalton Witherspoon, who made eight field goals last season

On the offensive side of the ball, six players return with double-digit career starts in 2021: QB Clayton Tune (17), TE Christian Trahan (15), WR Jeremy Singleton (15), OL Jack Freeman (12), WR Bryson Smith (11) and OL Dennis Bardwell (10).

Defensively, Houston brings back seven players that have made at least 10 or more starts during the careers: LB Deontay Anderson (30), CB Damarion Williams (20), S Gervarrius Owens (16), DL David Anenih (15), LB Donavan Mutin (14), S Gleson Sprewell (11) and DL Logan Hall (10).

MCDANIEL, ROWE JOIN STAFF

During the offseason, head coach Dana Holgorsen announced the addition of two new assistants: Archie McDaniel (linebackers) and David Rowe (cornerbacks).

McDaniel joins the Cougars' coaching staff after spending the last two seasons at Texas State, coaching a pair of All-Sun Belt Conference linebackers during the 2019 season. Prior to Texas State, McDaniel spent the 2018 season at New Mexico as the Lobos' outside linebackers coach. McDaniel returned to New Mexico after serving three years as linebackers coach at SMU (2015-17).

McDaniel also spent three seasons at New Mexico (2012-14), working as the defensive line coach (2012-13) before moving to linebackers (2014). He served as an assistant coach at Tulsa from 2010-11, working with the Golden Hurricane's tight-ends/H-backs in 2010 before taking over as defensive line coach in 2011.

Rowe has spent the last two seasons at Central Michigan as the secondary coach. Under his tutelage Rowe developed safety Willie Reid, who led the MAC with three interceptions during the 2020 season.

In 2019, Rowe oversaw a secondary that picked up 12 interceptions as CMU made a remarkable turnaround, finishing 8-6 overall after posting a 1-11 record in 2018. The Chippewas won the 2019 MAC West Division title, made its first MAC Championship game appearance in 10 seasons and played in the 2019 New Mexico Bowl.

Before arriving at CMU, Rowe served as the defensive backs coach at Valdosta State, helping the Blazers to a 14-0 record, the NCAA Division II National Championship, and the Gulf South Conference title in 2018. Rowe's group ranked eighth in Division II in interceptions and ninth in red zone defense that season

SIGNING CLASS TAKES SHAPE

During the early signing period, Houston inked 18 prospects to national letters of intent including five key transfers.

The group is comprised of 17 total signees -- two junior college transfers, five FBS transfers and 10 high school seniors. Members of Houston's class hail from four states and three different countries. Members of Houston's class hail from four states and alongside one international signee. The state of Texas is represented by 12 signees.

Two of Houston's December signees joined the program in January as early enrollees: QB Maddox Kopp and S Mark Wilson.

The Cougars added five FBS transfers during this last cycle: DL Latrell Bankston, WR KeSean Carter, S Alex Hogan, OL Kody Russey. After the conclusion of spring practice, DL Justin Beadles (Virginia Tech), TE Seth Green (Minnesota) and RB Jamel Starks (Louisville) joined the program.

ON OFFENSE

Houston returns eight starters from last year's unit, including quarterback Clayton Tune. Tune returns after throwing for 2,048 yards and 15 touchdowns in eight starts. Houston returns five of its top-seven leading receivers including Nathaniel Dell, who led the team with 29 receptions for 428 yards and three touchdowns.

On the ground, Mulbah Car returns for his fifth season as Houston's leading returning running back in rushing yards. For his career, Car has recorded 1,486 rushing yards and 12 career rushing touchdowns.

Up front, the Cougars return four offensive lineman who made at least five starts in 2020. UH also will have the services of offensive lineman Patrick Paul, who started the first two games at left tackle before missing the rest of the year due to injury.

DEFENSIVE DEPTH

Houston's depth on the defensive side of the ball is a major factor heading into the 2021 season. Four transfers made impact in 2020 with immediate eligibilty, while a mix of veterans give the Cougars a plethora of depth.

Last season, Houston ranked 16th nationally in sacks per game (3.00) and were one of The American's best pass rushing squads. The Cougars also bring back 20 players

2020 AMERICAN STANDINGS

American	Pct.	Overall	Pct.
6-0	1.000	9-1	.900
6-0	1.000	6-3	.667
5-3	.625	8-3	.727
5-3	.625	6-4	.600
4-3	.571	7-3	.700
3-3	.500	3-5	.375
3-4	.429	3-7	.300
3-5	.375	6-6	.500
3-5	.375	3-6	.333
1-6	.143	1-6	.143
0-7	.000	1-8	.111
	6-0 6-0 5-3 5-3 4-3 3-3 3-4 3-5 3-5 1-6	6-0 1.000 6-0 1.000 5-3 .625 5-3 .625 4-3 .571 3-3 .500 3-4 .429 3-5 .375 3-5 .375	6-0 1.000 9-1 6-0 1.000 6-3 5-3 .625 8-3 5-3 .625 6-4 4-3 .571 7-3 3-3 .500 3-5 3-4 .429 3-7 3-5 .375 6-6 3-5 .375 3-6 1-6 .143 1-6

UH'S LANDMARK WINS

Win	Date	Opp. G	ame No.
1	9/27/46	West Texas St. (14-12)) 2
10	10/16/48	East Texas St. (18-7)	26
50	12/3/55	Wyoming (26-14)	102
100	10/29/66	Tampa (48-9)	207
200	10/6/79	Baylor (13-10)	339
300	9/4/99	Rice (28-3)	562
400	10/11/14	Memphis (28-24)	765

RECORD BREAKDOWN

2020	Streak
3-5	L2
2-2	W1
1-2	L2
0-1	L5
0-0	W1
3-4	L1
2-1	W1
1-2	L2
0-2	L2
	3-5 2-2 1-2 0-1 0-0 3-4 2-1 1-2



OFFENSE NOTES

SINGLE-GAME MILESTONES

300-Yard Passing Games Clayton Tune (5)

Date	Opponent	C-A-I	Yds.	TD	W/L
10/24/20	at Navy	24-34-0	316	3	W
10/16/20	BYU	21-31-0	310	2	W
10/8/20	Tulane	20-33-2	319	2	W
10/24/19	SMU	18-33-1	407	2	L
11/30/19	Navy	23-35-4	393	4	L

100-Yard Rushing Games Mulbah Car (4)

Date	Opponent	Att.	Yards	TD	W/L
11/2/19	at UCF	26	132	2	L
10/24/19	SMU	18	136	0	L
10/28/17	at USF	18	137	1	W
9/10/16	Lamar	20	109	1	W

Clayton Tune (2)

Date	Opponent	Att.	Yards	TD	W/L
11/14/20	USF	10	120	2	W
9/28/19	at North Texas	9	100	0	L

Kelan Walker (1)

Date	Opponent	Att.	Yards	TD	W/L
9/22/18	Texas Southern	9	105	1	W

100-Yard Receiving Games

Nathaniel Dell (1)

Date	Opponent	Rec.	Yards	TD	W/L
12/24/20	Hawaii	6	112	1	ī

Jeremy Singleton (2)

Date	Opponent	Rec.	Yards	TD	W/L
10/19/19	at UConn	3	120	1	W
10/27/18	USF	5	125	1	W

Bryson Smith (1)

Date	Opponent	Rec.	Yards	TD	W/L
11/10/18	Temple	7	117	3	L

with at least one career start on the defensive side of the ball.

The Cougars have to replace starters Payton Turner and Grant Stuard, but return veterans Deontay Anderson, David Anenih, Logan Hall and Jovanni Stewart. UH's secondary is loaded with experience including two-year starter Damarion Williams and All-American Marcus Jones.

BELK TAKES CHARGE

In January, Holgorsen promoted Doug Belk to defensive coordinator. Belk joined the staff in 2019 and will serve as the program's associate head coach and also coach the safeties. He spent the 2020 season as the Cougar's co-defensive coordinator.

Prior to Houston, Belk spent two seasons at West Virginia with Holgorsen as the Mountaineers' cornerbacks coach.

PRESEASON HONORS

Ten Houston Football student-athletes were named to the Phil Steele's Preseason All-AAC Team as the respected college football author released his annual magazine.

Marcus Jones was recognized as a first-team preseason All-American at punt returner by the publication, his second preseason All-America honor this summer. Jones was also a first-team preseason All-AAC pick at punt returner and second-team selection at cornerback.

Junior defensive lineman Derek Parish, junior tight end Christian Trahan, freshman punter Laine Wilkins and senior cornerback Damarion Williams represented Houston on the second team.

Sophomore wide receiver Nathaniel Dell, junior defensive lineman Logan Hall, junior linebacker Donavan Mutin and senior kicker Dalton Witherspoon earned third-team honors. Senior center Kody Russey was selected as fourth-team pick.

JONES ROLLING WITH ACCOLADES

Senior Marcus Jones was named a preseason first-team All-American as a kick returner by the Walter Camp Foundation, one of the many preseason honors for the Enterprise, Ala., native.

Jones enters the 2021 season with five career return touchdowns (four kickoff + one punt) and has recorded 1,565 kickoff return yards in his three-year career to go along with 507 punt return yards.

Jones was also a first-team All-America pick by Phil Steele Magazine, the FWAA and CBS/247 Sports as a return specialist in 2020. He led the FBS in punt return average in 2020 and was the only player in the FBS to have two games with at least 100 punt return yards.

He was also selected by Dave Campbell's Texas Football Magazine as the best defensive back in Texas and was tabbed as a first-team cornerback. The Enterprise, Ala., native was a 2020 PFF All-America Fourth Team as a defensive back.

Last season as a cornerback, Jones made seven starts, finishing with 24 tackles (18 solo), 2.0 tackles for loss, one interception and five pass breakups.

ANOTHER FIRST ROUND DRAFT PICK

Houston defensive lineman Payton Turner was selected 28th overall by the New Orleans Saints in the first round of the 2021 NFL Draft.

Turner is Houston's 15th first-round selection program history and its second in the last three years, joining Ed Oliver (2019, Buffalo Bills). The Houston native was the only Texas FBS player selected during Thursday night's first round of the 2021 NFL Draft.

This marks the sixth straight season a Cougar has been selected in the NFL Draft, which is currently the longest active streak by any program in the American Athletic Conference. The six straight years with at least one NFL Draft pick marks the program's longest stretch since 1988-94.

Houston's four first round NFL Draft picks are also the most by any program in The American since 2013. The Cougars are also the only FBS school in Texas to have multiple defensive first round NFL Draft picks in the last three years.

MORE DRAFT SELECTIONS

Houston wide receiver Marquez Stevenson and linebacker Grant Stuard were selected on the final day of the 2021 NFL Draft.

Stevenson was selected in the sixth round by the Buffalo Bills as 203rd overall pick. Stuard was drafted with the last pick in the 2021 NFL Draft, going as the 259th overall selection to the Tampa Bay Buccaneers.

Stevenson was selected as the 19th pick in the sixth round in the 2021 NFL Draft. A native of Shreveport, La., Stevenson is the first UH wide receiver to be selected in the NFL Draft since Demarcus Ayers in 2016 (Pittsburgh Steelers, seventh round).

Stevenson joins former teammate Ed Oliver in Buffalo. He was the seventh Cougar to be selected by the Bills in program history.

Stuard was the first Cougar to be selected by the Tampa Bay Buccaneers since David Bennett in 1982 and just the third all-time. As the last pick in the 2021 NFL Draft, Stuard was given the title as "Mr. Irrelevant".

The Conroe, Texas, native was the first Houston linebacker selected in the NFL Draft since Emeke Egbule (Los Angeles Chargers) in the 2019 NFL Draft.



NOTING THE COUGARS



OFFENSE

Houston returns eight of 11 starters on offense as the Cougars enter their third season under Dana Holgorsen. The UH offense looks to take another step in increasing its production in 2021. Clayton Tune returns at quarterback after his first full season as the starter. The junior threw for 2,048 yards and 19 touchdowns last season. He played well early in the season, throwing for 300 yards or more against Tulane, BYU and Navy.

UH returns a plethora of talent at the skill positions including running back Mulbah Car and tight end Christian Trahan. The wide receiver corps of Tre'von Bradley, Nathaniel Dell, Jeremy Singleton and Bryson Smith are an experienced quartet. Up front, the Cougars have the benefit of having four starters back.

The Cougar also added two FBS transfers on the offensive side of the ball in wide receiver KeSean Carter (Texas Tech) and offensive lineman Kody Russey (Louisiana Tech) during the mid-year signing period. Houston also will have running back Ta'Zhawn Henry for the 2021 season after transferring from Texas Tech.

QUARTERBACKS

LETTERMEN RETURNING (1):

• Clayton Tune (Jr.) - In 2020, started eight games at quarterback ... completed 170-of-285 passes (59.6%) for 2,048 yards and 15 touchdowns ... had three games of at least 300-yard passing games ... threw for season-high 319 passing yards against Tulane ... recorded 316 passing yards and three touchdowns in road win at Navy ... recorded a career-high 120 rushing yards along with a touchdown and passed for 165 yards and one touchdown against USF ... ranks 12th all-time at UH in career passing yards.

NON-LETTERMEN RETURNING (2):

- Sofian Massoud (Fr.) Did not see any action in 2020.
- **Ike Ogbogu (Jr.)** Did not see action in 2020 . . . Made collegiate debut in 2018 going 1-for-1 passing and had one rush for six yards in win against Texas Southern.

NEWCOMERS ARRIVING (1):

• Maddox Kopp (Fr.) - Three-star prospect by 247Sports ... rated as the No. 31 pro-style quarterback nationally and Texas' No. 106 overall player by 247Sports ... finished career with 6,000-plus passing yards and 59 touchdowns ... nominated for Offensive Player of the Year through the Houston Touchdown Club and Vype.

SUMMARY:

Tune returns has one of the most experienced quarterbacks in The American, recording 17 career starts over the last three seasons. He ranks in the top-15 all-time at Houston in career passing yards, passing touchdowns, career 300-yard passing games and career total offense. The battle for the backup QB position will be one to watch in the spring.

RUNNING BACKS

LETTERMEN RETURNING (3):

- **Mulbah Car (Sr.)** Made one start and appeared in seven games ... finished second on the team with 253 rushing yards on 52 carries ... scored two touchdowns in season opener vs. Tulane ... In 41 games at Housotn, has rushed for 1,486 yards and 12 touchdowns.
- **Chandler Smith (Sr.)** Played in eight games, finishing with 25 carries for 119 yards ... also caught three passes for 29 yards.
- **Kelan Walker (So.)** Finished with 21 carries for 105 yards ... recorded season-high 30-yard carry against Tulane.

NON-LETTERMEN RETURNING (2):

- **Ta'Zhawn Henry (So.)** Sat out during the 2020 season after transferring from Texas Tech.
- **James Fulbright III (R-Fr.)** Reserve running back ... scored first career rushing touchdown against USF.
- Stacey Sneed (Fr.) Did not see action in 2020.

11

HOUSTONFOOTBALL



NOTING THE OCC



- Alton McCaskill (Fr.) Three-star prospect by 247Sports . . . rated as nation's No. 21 running back in class of 2021 and No. 54 overall player in Texas by 247Sports . . . district MVP as a senior, rushing for 1,141 yards and 11 touchdowns.
- Jamel Starks (Fr.) Transfer from Louisville ... Four-year starter at Southwest Dekalb High in Decatur, Ga. ... led team to a 10-1 record as a senior ... ranked as a three-star prospect by 247 Sports and the No. 52 athlete in the nation ... rated a three-star ranking by Rivals.com

SUMMARY:

Mulbah Car and Chandler Smith return for their final season after earning an extra year of eligiblity ... Car is one of the returning leaders in career rushing yards in the conference ... Alton McCaskill adds key depth as the highest-rated UH running back signee in program history.

TIGHT ENDS

LETTERMEN RETURNING (4):

- **Shane Creamer (Sr.)** Played in eight games at tight end in 2020 ... owns two career receptions.
- **Dekalen Goodson (R-Fr.)** Appeared in six games as a reserve tight end.
- **Parker Eichenberger (Sr.)** Appeared in eight games as a reserve tight end and on special teams.
- **Christian Trahan (Jr.)** Had a breakout season in 2020, finishing third on the team with 22 receptions and 294 receiving yards ... also ranked second on the team with three touchdown receptions ... finished the year with five catches for 88 yards and one touchdown in the New Mexico Bowl.

NEWCOMERS (2):

- Matt Byrnes (Fr.) Transfer from Iowa Western Community College .
- **Seth Green (Sr.)** Transfer from Minnesota ... has appeared played four seasons for the Gophers as receiver and Wildcat quarterback ... has 15 career rushing touchdowns.

SUMMARY:

Trahan established his role as key pass catcher in Houston's offense and led the Cougars in receiving in two games in 2020. Creamer and Goodson are all key parts of UH's running game as blockers.

RECEIVERS

LETTERMEN RETURNING (4):

- **Nathaniel Dell (So.)** Made instant impact in first season and logged eight starts ... led team with 428 receiving yards on 29 receptions ... had three touchdown receptions ... also led team with 564 all-purpose yards.
- Cole McGowan (Sr.) Played six games and made one catch for 12 yards.
- **Jeremy Singleton (Jr.)** Appeared in four games and recorded three starts ... hauled in season-high four catches for 24 yards at Memphis ... finished season with 10 receptions for 95 yards.
- **Bryson Smith (Jr.)** Made one start and appeared in seven games ... hauled in 16 catches for 173 yards, including two touchdown receptions ... caught at least one pass in six games.



• **Christian Trahan** enjoyed a breakout season during 2020, finishing third on the team with 22 receptions for 294 yards.

NON-LETTERMEN RETURNING (4):

- **Darius Edmonds (Fr.)** -Appeared in one game but did not record any statistics.
- **Ja'Kori Morgan (So.)** Saw action on special teams in 2020, playing five games.
- Dylan Robinson (Fr.) Did not see action in 2020.
- **Peyton Sawyer (So.)** Caught three passes for 24 yards against Hawaii in the New Mexico Bowl.
- **Keandre Street (R-Fr.)** Saw limited action ... caught first career touchdown against BYU ... finished with two receptions for 31 yards.
- Khiyon Wafer (Fr.) Did not see action in 2020.

NEWCOMERS (4):

- **KeSean Carter (Jr.)** Transfer from Texas Tech ... in three seasons at Texas Tech, caught 83 passes for 831 yards and seven touchdowns ... caught 30 passes for 290 yards and four touchdowns in 2020 before his season was cut short due to a shoulder injury ... finished tied for eighth in the Big 12 in receiving touchdowns in 2020 and was named All-Big 12 honorable mention.
- **C.J. Guidry (Fr.)** Three-star prospect by 247Sports . . . rated as the nation's No. 148 overall wide receiver and state of Texas' No. 141 overall player by 247Sports . . . 2019 Texas District 10-5A D-1 First Team . . . helped Shadow Creek to 16-0 record and Texas 5A D-1 state championship in 2019
- **Jake Herslow (Sr.)** Transfer from Old Dominion ... played three seasons for the Monarchs.

SUMMARY:

The Cougars return experienced veterans in Dell, Singleton and Smith. Dell became the go-to option for the Cougars late in 2020, while Singleton and Smith provide explosiveness in the passing game. Texas Tech transfer KeSean Carter caught seven touchdowns during his three-year career with the Red





NOTING THE COUGARS

Raiders and gives Houston a new option in 2021.

OFFENSIVE LINEMEN

LETTERMEN RETURNING (4):

- **Max Banes (So.)** In 2019, appeared in 11 games ... made first career start at right guard against Memphis.
- **Dennis Bardwell (Sr.)** Recorded six starts at right tackle in 2020 ... owns 10 career starts.
- **Jack Freeman (So.)** Played in six games, making five starts at center ... has earned 12 career starts.
- Reuben Unije (So.) Started final six games at left tackle.

NON-LETTERMEN RETURNING (9)

- **Jordan Boatman (Jr.)** Started New Mexico Bowl at right tackle after missing the majority of the season due to injury.
- Derek Bowman (Fr.) Played in one game.
- James Faminu (Fr.) Did not see action.
- · Benil Johnson (So.)
- Cam'ron Johnson (R-Fr.) Appeared in two games.
- Ugonna Nnanna (Fr.) Made debut against USF.
- **Patrick Paul (R-Fr.)** Started first two games at left tackle before suffering season-ending injury ... made five career starts.
- Trevonte Sylvester (Fr.) Did not see action in 2020.
- Chayse Todd (R-Fr.) Did not see action in 2020.

NEWCOMERS (4):

- Joshua Atkins (Fr.) Three-star prospect by 247Sports . . . rated as the nation's No. 135 offensive tackle and No. 246 overall player in Texas by 247Sports . . . two-sport athlete in football and track and field (shot put) . . . played on both sides of the ball as a senior.
- Almarion Crim (Fr.) Three-star prospect by 247Sports . . . rated as the No. 189 offensive tackle nationally and the No. 92 player in Alabama . . . participated in annual Mississippi/Alabama All-Star Game.
- Kody Russey (Sr.) Spent five seasons at Louisiana Tech, appearing in 49 games and making 46 starts over his final four seasons ... named to the 2020 C-USA all-conference first team ... also a three-time All-Conference USA Honorable Mention.
- Carson Walker (Fr.) Three-star prospect by 247Sports ... rated as the nation's No. 58 overall offensive guard and state of Texas' No. 175 overall player by 247Sports ... Class 4A Division 1 District 5 Offensive Lineman MVP ... Class 4A Division I District 5 All-Academic Team ... 2019 First Team 9-4A All-District selection.

SUMMARY:

Banes, Bardwell, Freeman and Unije all made five or more starts last year on Houston's offensive line. Paul looks to re-gain his spot at left tackle after missing the final six games to injury. Boatman started for UH at right tackle

in the New Mexico Bowl after missing most of the 2020 season due to injury. Freeman has started 11 games for the Cougars over the last two seasons at center. The Cougars also added Louisiana Tech transfer Kody Russey, who has made 46 starts during his four-year career. Offensive line coach Brandon Jones signed three high school signees as a part of the 2021 class -- Joshua Atkins, Almarion Crim and Carson Walker.

DEFENSE

Houston returns nine starters from last year's team on defense, but looks to improve its statistical numbers under first-year defensive coordinator Doug Belk. Houston ranked seventh in scoring defense in The American last season (allowing 30.0 points per game). The Cougars finished fourth in the league in total defense, giving up 398.5 yards per game.

All three defensive groups have experienced depth, led by linebacker Deontay Anderson and the cornerback duo of Marcus Jones and Damarion Williams. Up front, Houston's depth will be a key as pass-rushing threats David Anenih and Derek Parish return. The linebacking corps brings back six players, who have seen significant action in their careers including Anderson and Donavan Mutin

For the second straight year, the Cougars return a wealth of experience in the secondary. Jones and Williams are two of The American's top cover corners, while Hasaan Hypolite and Thabo Mwaniki return after making an impact in their first year at Houston.

DEFENSIVE LINE

LETTERMEN RETURNING (8):

- **David Anenih (Sr.)** Appeared in all eight games, making seven starts ... posted 17 tackles and 6.5 tackles for loss ... finished second on the team and ranked fifth in The American with 4.5 sacks ... enters 2021 with 15.5 career sacks.
- Atlias Bell (Jr.) Made one start at defensive tackle and appeared in seven games ... recorded 15 tackles and 2.0 tackles for loss ... logged season-high three tackles in season-opening win over Tulane (Oct. 8) .
- Olivier Charles-Pierre (Sr.) Appeared in all eight games ... recorded eight tackles (two solo) and 0.5 tackle for loss.
- **Alexander Duke (Jr.)** Appeared in six games ... making six tackles and logging two quarterback hurries ... had season-high five tackles against USF (Nov. 14).
- **Logan Hall (Jr.)** Appeared in eight games, making seven starts on Houston's defensive line ... recorded 23 tackles (nine solo), 2.0 tackles for loss and one sack ... had career-high six stops against USF (Nov. 14).
- **Jamykal Neal (Jr.)** Appeared in six games including two starts in the final two games of the season at nose guard ... contributed seven tackles including a pair of solo stops ... registered three tackles against USF (Nov. 14).
- **Chidozie Nwankwo (Fr.)** Made six starts at nose guard and appeared in all eight games ... was the first true freshman to start on Houston's defensive line since Ed Oliver (2016) ... produced 11 tackles and 1.5 tackles for loss ... contributed tackles in seven of eight contests.
- **Derek Parish (Jr.)** Appeared in all eight games including making five starts ... started at three different positions (defensive end, linebacker and



NOTING THE COUGARS

fullback) ... in New Mexico Bowl, started at both defensive end and fullback (Dec. 24) ... produced 25 tackles including 11 solo stops ... finished third on team with 5.5 tackles for loss ... also third on team with 3.5 sacks.

NON-LETTERMEN RETURNING (4):

- Hakeem Ajijolaiya (R-Fr.) Played in three games.
- **Nelson Ceaser (R-Fr.)** Appeared in two games ... recorded one sack against Hawaii in the New Mexico Bowl.
- **D'Anthony Jones (Jr.)** Played in first four games of the season ... logged nine tackles and one sack.
- Sedrick Williams (Jr.) Did not play during the 2020 season.

NEWCOMERS (3):

- **Justin Beadles (Fr.)** Transfer from Virginia Tech ... Played at Sandy Creek High School in Tyrone, Ga. . . . Ranked the No. 49 weakside defensive end in the nation by 247Sports
- **Garfield Lawrence (Jr.)** Three-star prospects by 247Sports at Tyler Legacy HS . . . rated as the nation's No. 42 strong-side defensive end and No. 106 overall player in Texas by 247Sports . . . First-Team All-District 10-6A honoree as a senior.
- **Rafal Szymanski (Jr.)** Nation's No. 5 ranked JUCO weakside defensive end at New Mexico Military Institute ... native of Olystzn, Poland.

SUMMARY:

Despite losing all-conference selection Payton Turner, defensive line coach Brian Early returns his most experienced unit during his three seasons at Houston. Anenih and Parish give the Cougars a dynamic duo on the edge, while defensive tackle Logan Hall is a two-year starter and enjoyed a productive 2020 season. Iowa State transfer Latrell Bankston figures to have a role on the



• **Deontay Anderson** returns for his fourth season at Houston and will look to play a key role this season at linebacker.

interior of UH's defensive line.

LINEBACKER

LETTERMEN RETURNING (7):

- **Deontay Anderson (Sr.)** Started six games at safety and linebacker ... recorded 26 tackles (14 solo), 1.0 tackle for loss and three pass break-ups ... logged nine tackles vs. UCF (Oct. 31) ... added four tackles at Cincinnati (Nov. 7) ... started at SAM linebacker at Memphis (Dec. 12), recording two tackles ... started at WILL linebacker and matched season high with nine tackles against Hawaii in the New Mexico Bowl (Dec. 24) ... started career at Ole Miss.
- **Jordan Carmouche (Jr.)** Appeared in seven games and recorded four starts at MIKE linebacker ... recorded 12 tackles and 1.0 tackle for loss ... logged three tackles in first career start vs. UCF (Oct. 31) ... had season-high four tackles at Cincinnati (Nov. 7).
- **Donavan Mutin (Jr.)** Team captain who started first three games of season before missing final five games due to injury ... registered 22 tackles, two tackles for loss, one sack in three games ... logged a career-high and team-best 10 tackles against No. 14 BYU (Oct. 16) ... owns 15 career starts.
- Mannie Nunnery (R-Fr.) Appeared in all eight games and made one start, coming at linebacker against USF (Nov. 14) ... contributed 15 tackles including 11 solo stops ... registered 2.5 tackles for loss and 1.5 sacks ... posted a careerhigh eight tackles against USF.
- Malik Robinson (Jr.) Appeared in four of the final five games of the season ... contributed nine tackles, including seven solo stops ... added one tackle for loss and a forced fumble ... had a season-best four tackles against UCF (Oct. 31) ... matched season best with four tackles against Hawai'i alongside one forced fumble at the New Mexico Bowl (Dec. 24).
- **Jovanni Stewart (Sr.)** Appeared in six games and made five starts at linebacker . . . contributed 17 tackles, including nine solo stops, alongside 3.5 tackles for loss . . . produced season-high five tackles against UCF (Oct. 31).
- Amaud Willis-Dalton (Jr.) Appeared in all eight games . . . contributed one tackle, coming against No. 14 BYU (Oct. 16).

NON-LETTERMEN RETURNING (3):

- Elijah Gooden (Jr.) Had two tackles in limited action.
- T.J. Marshall (Fr.) Member of the scout team in 2020.
- Ken Savanah (R-Fr.) Played in one game in 2020.

NEWCOMERS (2):

- Jalen Garner (Fr.) Three-star prospect by 247Sports . . . rated as the nation's No. 81 outside linebacker and the state of Georgia's No. 107 overall player by 247Sports . . . named the Atlanta Journal-Constitution's Class 7A Defensive Player of the Year as a senior . . . Georgia MaxPreps all-state second-team honoree as a senior . . . finished his senior year with 142 tackles, 28 tacklesfor-loss, six sacks and forced five fumbles.
- Blake Okoye (Fr.)





NOTING THE COUGARS

SUMMARY:

With four key returners back from 2020, UH's linebacking corps could be one of strength in the upcoming season. Anderson will move to linebacker full-time in 2021 and owns 30 career starts at UH. The Cougars also return Mutin, who has made 15 career starts. UH also returns the services of Carmouche, Nunnery, Robinson and Stewart, who all saw key action last season. The biggest question will be replacing the production of two-time all-conference pick Grant Stuard.

DEFENSIVE BACKS

LETTERMEN RETURNING (9):

- **Art Green (Jr.)** Appeared in eight games at cornerback ... made 10 tackles (eight solo) with two pass deflections.
- Hasaan Hypolite (So.) Appeared in eight games and made five starts at safety ... was third on the team with 30 tackles (17 solo) ... also tied for the team lead with one interception ... earned first career interception and picked up two tackles at Cincinnati (Nov. 7) ... set season high with 10 tackles and added a pass deflection against Hawaii in the New Mexico Bowl (Dec. 24) ... transferred from Colorado prior to 2019.
- Marcus Jones (Sr.) Earned first-team All-America honors from the FWAA, Phil Steele Magazine and CBS/247Sports as a punt returner ... also was a fourth-team All-American by Pro Football Focus as a cornerback ... named to The American's All-Conference First Team as a return specialist ... led the FBS and The American in punt return average (19.8) on 17 returns for 337 yards and one touchdown ... also led the FBS in punt return yards (337) ... ranked fourth in Houston single-season history in punt return yards and punt return average ... was the only player in the FBS to have two games with at least 100 punt return yards ... made seven starts at cornerback, finishing with 24 tackles (18 solo), 2.0 tackles for loss, one interception and five pass breakups ... Freshman All-American at Troy.
- **Shaun Lewis (Jr.)** Played in seven of Houston's eight games ... earned the start at cornerback against No. 14 BYU (Oct. 16) ... registered four tackles and two pass breakups on the season.
- **Thabo Mwaniki (Jr.)** Appeared in all eight games and made three starts at free safety, coming in the final three contests ... finished second on the team with 33 tackles ... notched two pass breakups and one tackle for loss ... recorded second career interception, coming at Navy (Oct. 24)
- **Gervarrius Owens (Jr.)** Played in all eight games including making five starts at free safety ... finished fourth on the team with 28 tackles including a pair of tackles for loss alongside two pass breakups.
- **Jayce Rogers (Jr.)** Appeared in seven games and made one start, coming at cornerback against UCF (Oct. 31) ... produced 12 tackles, including nine solo stops alongside one pass breakup.
- **D.J. Small (Jr.)** Appeared in seven games, contributing a pair of pass breakups.
- **Damarion Williams (Sr.)** Team captain who started all eight games for Houston at cornerback and was tabbed American Athletic Conference honorable mention all-conference . . . contributed 27 tackles and a teambest seven pass breakups ... owns 19 career starts.

NON-LETTERMEN RETURNING (5):

- Kelvin Clemmons (Jr.) Appeared in one game in 2020.
- Deondre Dansby (R-Fr.) Member of the scout team.
- Dylan Dixon (R-Fr.) Member of the scout team.
- **Garrison Vaughn (So.)** Safety who appeared in three games, posting two tackles.
- Mike Welch (Fr.) Made one appearance on special teams. **NEWCOMERS (3):**
- **Antonio Brooks (Fr.)** Nation's No. 58 overall JUCO player, No. 9 overall JUCO cornerback and No. 2 JUCO player in Texas according to 247Sports.
- **Jalen Emery (Fr.)** Three-star prospect by 247Sports . . . rated as the nation's No. 117 overall cornerback and state of Texas' No. 209 overall player by 247Sports . . . helped Shadow Creek HS to 16-0 record and Texas 5A D-I state title as a junior.
- Mark Wilson (Fr.) Mid-year enrollee from Clear Lake HS... three-star prospect by 247Sports . . . rated as the nation's No. 43 safety and state of Texas No. 79 overall player by 247Sports . . . First-Team All Vype.

SUMMARY:

The UH secondary remains virtually intact from 2020, with 10 members who saw the field back for 2021 (combined for 28 starts last year in eight games). Williams has made 19 career starts at cornerback and logged 27 tackles and a team-high seven pass deflections, while Jones was named an All-American by PFF at the position and made seven starts a year ago. At safety, four players return who have seen significant action at the position: Hypolite, Mwaniki, Owens and Sprewell. David Rowe joined the Cougars in the offseason, replacing Zac Etheridge as cornerbacks coach.



• **Dalton Witherspoon** ranks sixth all-time in UH history with 35 career made field goals.

NOTING THE COUGARS



• Marcus Jones was selected as first-team All-American as a return specialist in 2020 by the FWAA and Phil Steele Magazine.

SPECIAL TEAMS

For the second straight year, special teams was a strong point for Houston in 2020. Under special teams coordinator Mark Scott, Houston ranked second in the FBS in punt return defense and Marcus Jones was selected as an All-American as a return specialist. Dalton Witherspoon returns as the Cougars' placekicker for the fourth straight season and ranks sixth in UH history with 35 made field goals. Laine Wilkins returns for his sophomore season after a solid debut as the Cougars' punter.

PLACEKICKERS

LETTERMEN RETURNING (2):

- **Bubba Baxa (Jr.)** Was Houston's kickoff specialist in all eight games ... recorded 44 kickoffs for 2,769 yards (averaged 62.9 per kickoff) ... Had 30 touchbacks in 44 attempts ... transfer from Miami (Fla.)
- **Dalton Witherspoon (Sr.)** -Houston's starting place kicker who appeared in seven of eight games . . . hit 8-of-10 field goals and all 20 extra-point attempts while contributing a team-best 44 points . . . made three field goals including tying the school record with a 53-yard field goal at Navy (Oct. 24) . . . also added a 45-yard field goal against Navy . . . was named American Athletic Conference Special Teams Player of the Week for his performance . . . his 35 career field goals rank sixth in Houston history and his 132 consecutive PATs rank as the third-longest streak in the AAC . . . his 237 career points rank fourth in kick scoring and eighth in overall scoring.

NON-LETTERMEN RETURNING (1):

• **Kyle Ramsey (So.)** - Appeared in two games for Houston, coming at No. 6 Cincinnati (Nov. 7) and against USF (Nov. 14) . . . made all eight extra points, each coming in Houston's 56-21 win against USF.

PUNTERS

LETTERMEN RETURNING (2):

• Laine Wilkins (Fr.) - Appeared in eight games as Houston's punter ... booted the ball 38 times for 1,583 yards, coming to an average of 41.7 yards per punt ... his punting average ranks 18th in Houston single-season history ... did

not allow a positive punt return, helping the Cougars rank second nationally with -1.25 yards per return.

LONG SNAPPERS

LETTERMEN RETURNING (2):

- Jacob Garza (Fr.) Appeared in four games as a long snapper.
- Gavin Gately (Fr.) Appeared in seven of eight games as a long snapper.

KICKER RETURNERS

LETTERMEN RETURNING (2):

- **Nathaniel Dell (So.)** Recorded five kickoff returns for 129 yards (25.8 average).
- **Marcus Jones (Sr.)** Recorded five kickoff returns for 102 yards (20.4 average) ... three career kickoff touchdowns.

PUNT RETURNERS

LETTERMEN RETURNING (1):

- Marcus Jones (Sr.) Earned first-team All-America honors from the FWAA, Phil Steele Magazine and CBS/247Sports as a punt returner ... led the FBS and The American in punt return average (19.8) on 17 returns for 337 yards and one touchdown ... also led the FBS in punt return yards (337) ... ranked fourth in Houston single-season history in punt return yards and punt return average ... was the only player in the FBS to have two games with at least 100 punt return yards.
- **Damarion Williams (Sr.)** Had two punt returns and recorded 12.5 average.



TDECU STADIUM





BERT F. WINSTON BAND COMPLEX

A 39,089-square foot building on the east end of TDECU Stadium housing the Spirit of Houston Band Recital Halls and classroom spaces, Coach Bill Yeoman Hall and the UH Athletics Ticket Office.

OACH BILL YEOMAN HALL

A 2,000-square foot tribute area to University of Houston history located on the northeast corner of TDECU Stadium. Serves as a gameday club for ticket holders in section 129 and north side loge boxes.

DORIS NANTZ PRESS BOX

The Doris Nantz Press Box contains seats for 70 working media along with a press dining area and a wired photographer work room.

FIELD SURFAC

The synthetic surface installed at TDECU Stadium is the S5-M manufactured by UBU. S5-M, a Speed Series product, is a slit-film turf blade with a sand/rubber combination for infill. It is the same surface installed at the Houston Football practice facility. The turf is designed to host a multitude of events, including but not limited to, high school football games, band practice, specific UH intramural events, etc.

LEGENDS PLAZA

A plaza area recognizing the proud tradition of Houston Football at the northeast corner of TDECU Stadium.

LOCKER ROOM (HOME)

State-of-the-art 5,000-square foot home locker room located at the southeast corner of TDECU Stadium. Views exclusive to the club area give those fans an opportunity to watch team members travel from the locker room to the field level.

LOCKER ROOM (VISITOR)

Located at the west end of the stadium with a field entrance in the northwest corner of TDECU Stadium. Multi-functional locker room can be split and serve two separate teams simultaneously.

ORIENTATION OF STADIUM

East-to-west giving fans and television audiences a spectacular view of the downtown Houston skyline while also keeping in line with the University's grid system and creating more efficient parking. Sun and shade studies were also conducted to improve the best level of comfort for Houston fans and not affect student-athletes.

PARTY PATIOS

Four (4) open-air lower bowl party decks with 24 armchairs (20 inches wide). Both the east and west lower bowl end zones contain a party deck with two located on the north lower bowl sideline.

PREMIUM SEATING

Consists of 5,000 of the 40,000 seats in the TDECU Stadium.

QUICK FACTS

First Game	Aug. 29, 2014 vs. UISA
Playing Surface	Synthetic Turf
Groundbreaking	Feb. 8, 2013
Naming Rights Announcement	July 8, 2014
Capacity	40,000
Suites	26
Loge Boxes	42
Architects	Page and DLR Group
Construction Company	Manhattan
Construction Cost	\$125 million
Record at TDECU Stadium	33-12 (.733)
Largest Win	47-0 vs.Grambling (9/6/14)

Address: 3874 HOLMAN • HOUSTON, TX • 77004

Club Area - The stylish club area is the ultimate Houston Football experience. With 12,400 square feet of multi-purpose club area overlooking the field of play, fans with access to the club area enjoy upscale food and drinks while receiving first-class hospitality on game days. The climate-controlled area also features high-definition televisions and private restrooms. The area is also available to host special events, meetings and classes.

Suites - Spanning from end zone to end zone on the south side of TDECU Stadium with a view of downtown Houston, 26 premium suites each containing 12 outside padded arm chairs, four inside bar stools and entertainment area. Houston fans enjoy comfort and style in these 325-square foot suites with individual upscale savings and amontifies.

Loge Boxes - 42 loge boxes each containing four seats and high-definition monitors located throughout the stadium.

 $\textbf{Club Seats} \ \hbox{-}\ 766 \ arm chair style padded club seats that are 22 inches wide and located in the lower bowl of TDECU Stadium.$

Additional Premium Seating - 2,778 armchair seats that are 20 inches wide and 1,210 benches with backs with the majority located in the lower bowl of TDECU Stadium.

SUITE DECKS

Two (2) open-air party suites located on the suite level positioned at each end (east and west end) of the suites. Each open-air suite contains 60 padded armchairs (21 inches wide).

TICKET OFFICI

The University of Houston Athletics Ticket Office is located on the northeast corner of TDECU Stadium facing Cullen Blvd. The facility has eight exterior ticket-selling windows along with two interior windows in the ticket office lobby in close proximity to the stadium parking garage.

VIDEO BOARD

State-of-the-art HD-video board located on the west end of TDECU Stadium. Sized at 2,584 square feet (38 feet high, 68 feet wide), the board was designed by Panasonic using Nichia technology.



HOUSTON ATHLETICS



RENU KHATOR Chancellor, University of Houston System President, University of Houston

Renu Khator holds the dual titles of chancellor of the University of Houston System and president of the University of Houston. The UH System's first woman Chancellor and the first Indian immigrant to head a comprehensive research university in the United States, she assumed her post in January 2008.

As chancellor of the UH System, Khator oversees a four-university organization that serves nearly 71,000 students, has an annual budget that exceeds \$1.7 billion, and produces a \$6 billion-plus economic impact on the Greater Houston area each year.

As president of the University of Houston, she is the chief executive officer of the largest and oldest of the four UH System universities. As the system's flagship institution, UH enrolls approximately 46,000 students, offers 280 undergraduate and graduate programs and awards more than 9,200 degrees each year.

During her tenure, UH has experienced record-breaking research funding, enrollment and private support. As part of an ongoing \$1-billion campus construction program, UH launched its 74-acre Energy Research Park, which is now home to several start-up companies, research enterprises and academic programs. UH also opened its 40,000-seat TDECU Stadium, home of the Cougar football team, and increased student residence hall capacity to 8,000, the second highest in Texas. In addition, UH has completed an \$80 million expansion and renovation of its Student

In 2015, UH was awarded a Phi Beta Kappa chapter, one of fewer than 300 schools to earn that designation from the prestigious national honor society. In 2011, UH earned Tier One status, with the Carnegie Foundation elevating it to the top category of research universities. Princeton Review has recognized UH for excellence in undergraduate education and named it a "Best Value" university, and the Chronicle for Higher Education has cited UH as an exceptional workplace. UH consistently places among the foremost universities included in the Top American Research Universities (TARU) rankings.

Khator was born in Uttar Pradesh, India, earning a bachelor's degree at the University of Kanpur. She received her master's degree in political science and Ph.D. in political science and public administration from Purdue University. A noted scholar in the field of global environmental policy, she has published numerous books and articles on the subject. Prior to her appointment, she was provost and senior vice president at the University of South Florida, capping a 22-year career at that institution.

She is Chair of the Board of Directors of the American Athletic Conference (AAC) and serves as AAC's representative to the NCAA Division I Presidential Forum. She is a member of the Indian Prime Minister's Empowered Expert Committee, charged with selecting India's 20 world-class "Institutes of Eminence," the U.S. Department of Homeland Security's Academic Advisory Council, the Association of Governing Boards of Colleges and Universities Council of Presidents, the Council on Foreign Relations, the Texas Medical Center Advisory Board, the Greater Houston Partnership and the Houston Technology Center, and is the former Chair of the American Council on Education (ACE) and the Federal Reserve Bank of Dallas.

She was elected to the American Academy of Arts and Sciences in 2020. She has been inducted into the Texas Women's Hall of Fame, and has received the Council of Fellows/Fidelity Investments Mentor Award from the American Council on Education (ACE), the Excellence in Leadership Award from the U.S. Hispanic Chamber of Commerce, the President of the Year Award from ACIU, the Association of College Unions International, and the President's Award from NASPA, the national association of student affairs administrators. She is featured in the American Council on Education's video "The Joys of the Presidency."

Khator received the Pravasi Bharatiya Samman Award from the president of India, the highest recognition conferred on overseas Indians based on their "significant contributions" to their homeland.

Purdue University awarded her with the Doctor of Social Sciences degree, honoris causa, and Swansea University with the Doctor of Letters, honoris causa.

Khator's husband, Dr. Suresh Khator, is associate dean of the UH Cullen College of Engineering. They have two daughters, both of whom are ophthalmologists, and two grandchildren.



CHRIS PEZMAN Vice President for Intercollegiate Athletics

Houston Football letterman and former captain Chris Pezman was named Vice President for Intercollegiate Athletics at the University of Houston in December of 2017.

Despite the obstacles of the COVID-19 pandemic, under Pezman's watch the Cougars won four American Athletic Conferences titles - Men's Basketball, Outdoor Men's Track,

Outdoor Women's Track and Swimming and Diving. Men's Basketball led the way with the program's sixth Final Four appearance in school history.

In 2019-20, the Cougars claimed four more conference titles — Men's Basketball, Men's Indoor Track, Women's Indoor Track and Swimming & Diving, as Houston's athletes finished with one of their best academic years in program history.

During the 2018-19 athletic year, Houston Athletics opened the \$60-million Fertitta Center, home of men's basketball, women's basketball and volleyball, and won six American Athletic Conference Championships between men's basketball, men's and women's track & field, women's golf and swimming & diving.

The 1992 Houston Football team captain arrived in Houston after spending just under four years as Senior Associate Athletics Director for Facilities, Operations & Event Management, and Capital Projects/Chief Operating Officer at the University of California — Berkeley.

At Cal, Pezman quickly reorganized his departments to gain operational and financial efficiencies and implemented a comprehensive work order system to appropriately maintain \$1 billion in physical assets under his purview.

Pezman also oversaw Capital Projects for the Intercollegiate Athletics Department which included the \$10 Million Haas Pavilion scoreboard and audio improvements project, \$5 Million Underhill field hockey facility, La Loma field hockey practice facility, Maxwell Field/ Stadium parking garage and several substantial pending projects. Additionally, he also served as the primary football administrator.

Prior to joining Cal, Pezman served as Assistant Athletics Director for Football Operations at Houston for the 2012 and 2013 seasons, with his primary responsibilities including the organization and management of all business aspects for the football program.

He was instrumental in an increase in football restricted donations and the number of donors involved in the football restricted fund while also serving as a liaison with construction managers for the renovation of the Houston Football locker room, new practice fields and TDECU Stadium construction.

Well known throughout the city of Houston from his decade tenure with NRG Park, Pezman lettered three seasons for the Cougars (90-92) and served as the team's captain during the 1992 campaign. The Laguna Beach, Calif., native finished with 51 tackles over his final three years and was a standout on special teams.

Pezman remained involved with his alma mater following his graduation and earned his masters degree from UH in 1995. He first served as a graduate assistant coach (1993-94) while earning his postgraduate degree and then served as an assistant to the director of athletics for two years. Pezman was elevated to Assistant Athletics Director for Operations, where he was involved with facility scheduling, facility oversight and summer camps before taking on his role with NRG Park and SMG Management.

The two-time Southwest Conference Commissioner's Academic Honor Roll member earned his undergraduate degree in economics and completed course work for his masters in hotel and restaurant management.

Pezman is married to the former Marisol Guillamondegui and the couple has three children: Seth, Sydney and Sarah.



THE UNIVERSITY OF HOUSTON



TIER ONE UNIVERSITY • RANKED ONE OF THE BEST COLLEGES IN U.S.



- Founded in 1927, the University of Houston is the leading public research university in the vibrant international city of Houston. Each year, we educate more than 47,000 students in more than 300 undergraduate and graduate academic programs, on campus and online. UH awards more than 8,000 degrees annually, with more than 200,000 alumni.
- UH is located in Houston, Texas, the nation's fourth-largest city and the energy capital of the world. Our students regularly test their skills through internships with national and international companies based here, and our faculty routinely partner with businesses and government agencies through research.
- Our undergraduates choose from 120 majors and minors. At the graduate level, we offer 139 master's, 54 doctoral, and three professional degree programs. You may study online through our Distance Education program, or take noncredit courses through Continuing Education. Many of our academic programs rank among the nation's best.
- Our faculty and students conduct research through 25 research centers and in every academic department. UH research regularly breaks new ground and opens doors to new ways of understanding the world.
- University of Houston faculty are renowned scholars with real-world experience who work closely with each student. From the Tony Award to the Nobel Peace Prize and back to the classroom, UH faculty makes things happen on campus and around the world.

- With more than 500 student organizations and 16 intercollegiate sports teams, life at UH is active and lively. About 8,000 students live on campus in residence halls, apartments and townhouses.
- UH alumni total 224,000. Of that number, 63 percent live in the Houston area and 75 percent live in the state of Texas.
- The University of Houston is accredited by the Commission on Colleges of the Southern Association of Colleges and Schools to award baccalaureate, master's, professional and doctoral degrees.
- In addition, the University is a member of the Council of Graduate Schools in the United States, the Conference of Southern Graduate Schools, the National Commission on Accrediting, the Association of Texas Colleges and Universities, the American Council on Education, the Association of American State Colleges and Universities, the Association of American Colleges, the Association of Urban Universities, and the National Association of State Universities and Land Grant Colleges. UH colleges, programs and professional associations also hold memberships and accreditations by additional agencies.
- When the Carnegie Foundation elevated the University of Houston to Tier One status in 2011, the designation made the university one of only three public Tier One research universities in the state of Texas, along with the University of Texas and Texas A&M.

19

HOUSTONFOOTBALL



HOUSTON - OUR CITY



FOURTH LARGEST CITY IN NATION • VOTED BEST CITY IN AMERICA



- The style-savvy residents of the country's fourth-largest city and third-largest county (Harris) know that there's no place quite like Houston.
- With more than 2.2 million residents, the city attracts visitors and transplants with a wonderful mix of world-class arts, booming business, pro and college sports and award-winning cuisine.
- As the rest of the country discovers what locals have known all along, Houston is finally enjoying the recognition it deserves. Just last year, the city landed on several "best of" lists, including the Travel + Leisure roundup of America's Favorite Cities and the Hotwire.com index of most affordable U.S. vacation destinations.
- See for yourself, here in Houston, where much of daily life happens outdoors, thanks to mild, year-round temperatures. Take time to explore the eclectic, culture-filled neighborhoods, gallery spaces and attractions, which offer diverse flavors that can only be found here.
- Take the food, for example. Countless cutting-edge chefs have made a home in Houston, where diners eat out more than residents of any other city. Here, you'll find James Beard Award winners and internationally renowned chefs serving up innovative cuisine that frequently catches the attention of foodies in Bon Appetit, Food & Wine and Saveur.
- Venture Downtown during your stay and discover a thriving professional arts scene with professional resident companies in ballet, opera, symphony and theater; only four other U.S. cities can say the same. And the nearby Museum

District stakes its claim as the country's fourth largest, with 18 cultural powerhouses set within blocks of one another.

- We have our own version of Central Park, too, offering nearly 1,500 acres of green space in the heart of the city. Just inside "the loop," Memorial Park is home to a public golf course, swimming pool, tennis courts, trails and more. Downtown, Discovery Green park is outfitted with WiFi, a farmers market, dog runs, fine dining and ice-skating during the winter—just one more of the 650-plus urban green spaces filling the city.
- Not surprisingly, businesses also recognize the allure of Houston's offerings. Twenty-five companies on the Fortune 500 list call the Energy Capital of the World home. Aeronautic research is unsurpassed at NASA headquarters—the facility responsible for putting the first man on the moon—and Texas Medical Center remains the largest in the world with 47 highly lauded research and treatment institutions.
- Come. Live like a local for a few days and discover why Houston's mix of international appeal and Southern charm have captured the imagination of tastemakers the world over.



AMERICAN ATHLETIC CONFERENCE



























The American Athletic Conference consists of 12 prestigious institutions: the University of Central Florida, the University of Cincinnati, East Carolina University, the University of Houston, the University of Memphis, the U.S. Naval Academy (in football only), the University of South Florida, Southern Methodist University, Temple University, Tulane University, the University of Tulsa and Wichita State University (in basketball and Olympic sports).

Under the leadership of commissioner Mike Aresco, the American Athletic Conference has fashioned an impressive list of accomplishments in the competitive arena, in the classroom and in support of student-athlete welfare. The American is firmly established as a Power 6 conference thanks to its collection of national team and individual championships, football and basketball postseason victories, expansive media rights contract with ESPN, and its commitment to providing the highest levels of support for student-athletes.

The league has produced four NCAA championship teams in addition to three New Year's Six bowl champions (UCF in 2013 and 2017; Houston in 2015), two NCAA Men's Final Four participants, six Women's Final Four teams, an NIT champion, 13 NCAA individual championships, and a Rhodes Scholar. Additionally, American Athletic Conference teams have advanced to the College World Series, qualified for the match play round of the NCAA Men's Golf Championship and registered multiple top-10 finishes at the NCAA Cross Country and Outdoor Track and Field championships.

The American has seen a member school claim a spot in a New Year's Six bowl six times in the league's first eight football seasons, including the 2020 campaign, when Cincinnati reached the Chick-fil-A Peach Bowl. The American finished the 2019 football season with four top-25 teams; among the 10 FBS conferences, only the SEC and Big Ten had more ranked teams in the final polls.

Individual teams in The American have enjoyed some of their best football seasons in program history as members of the conference. UCF finished in the national top 10 twice as a conference member — in 2013 and 2017. Houston went 13-1 in the 2015 football season, setting a school record for wins, while Nay won a program-record 11 games in 2015, its first season in the conference, and matched that mark with its 2019 campaign. Memphis, which had not won 10 games in a season since 1938, has registered three 10-win seasons in the last six years (2015, 2017, 2019), including a school-record 12 wins in 2019. Temple enjoyed its first 10-win season in school history in 2015. South Florida finished in the top 25 for the first two times in program history (2016, 2017). Cincinnati registered its third and fourth 11-win seasons in program history in 2018 as at the end of the 2020 season. SMU returned to national prominence in 2019 with a 10-win season, during which the Mustangs were ranked as high as No. 14 nationally. Tulsa returned to the top 25 for the first time in 11 years in 2020. East Carolina earned a top-20 ranking in 2014, while Tulane has played in three consecutive bowl games for the first time in school history.

Since the conference's reconstitution in 2013-14, teams from The American have registered top-10 national rankings in football, men's basketball, women's basketball, baseball, men's soccer, women's lacrosse, men's golf, men's cross country and men's track and field.

Under The American's banner, Houston's men's basketball team reached the 2021 NCAA Final Four and was ranked No. 3 in the final coaches' poll, while Memphis claimed the 2021 NIT title. Houston's men's track and field team took third place at the 2018 and 2019 NCAA Outdoor Championships. Tulsa has registered top-six national

finishes at the 2019 and 2020 NCAA Men's Cross Country Championships.

American Athletic Conference student-athletes have distinguished themselves in all facets of intercollegiate athletics. Memphis quarterback Brady White was the 2020 winner of the National Football Foundation's James V. Campbell Trophy as the top scholar-athlete in college football. Temple linebacker Tyler Matakevich won the Bednarik Award and the Nagurski Trophy as the nation's top defensive player in 2015, while Tulsa linebacker Zaven Collins repeated that feat in 2020. Houston's Ed Oliver won the 2017 Outland Trophy as the nation's best interior lineman. The American has had three top-10 Heisman Trophy finishes as UCF quarterback McKenzie Milton was eighth in 2017 and sixth in 2018, while Navy quarterback Keenan Reynolds was fifth in 2015. Reynolds was also selected as the winner of the 2016 AAU James E. Sullivan Award as the nation's top amateur

American Athletic Conference alumni have made their mark in professional sports as well, beginning with the selection of UCF quarterback Blake Bortles by the Jacksonville Jaguars with the No. 3 pick in the 2014 NFL Draft. A number of American Athletic Conference athletes have been selected in the first round of the professional entry drafts in football, basketball, baseball and soccer.

The American announced a lucrative and comprehensive media rights extension with ESPN in May of 2019, providing the conference with a stronger and more extensive presence on ESPN's primary television networks (ABC, ESPN, ESPN2, ESPNU). Since the extension took effect in the 2020-21 academic year, a minimum of 40 regular-season football telecasts and 60 regular-season men's basketball games per season will appear on those primary networks. Nearly every conference-controlled game in all sports will appear either on an ESPN network or on ESPN+. The football championship game, all rounds of the men's basketball championship, and multiple rounds of the women's basketball championship, will be on linear ESPN television networks.

The first six American Athletic Conference Football Championships were televised by ABC as part of Championship Saturday. Subsequent championship games will appear on either ABC or ESPN through the duration of the 12-year extension.

American Athletic Conference teams have access to the pinnacle of college football's postseason structure. An American representative would be chosen for the College Football Playoff semifinals if it is among the top four teams in the CFP selection committee's final ranking. Otherwise, the league would place its champion in a New Year's Boul if it is ranked higher than the champions of Conference USA, the Mid-American Conference, the Mountain West Conference and the Sun Belt Conference.

Additionally, The American holds primary or secondary partnerships with an expansive group bowls for the new cycle, which began in 2020, ensuring multiple annual matchups against the nation's top conferences and providing desirable postseason destinations for member institutions.

Away from the competitive arena, The American has established itself as a leader in the area of student-athlete wellness, both through the adoption of NCAA autonomous legislation on matters including full cost of attendance and nutrition. The conference, in conjunction with its Student-Athlete Advisory Committee has also launched the Powofrul Minds campaign to improve awareness and education on mental issues and recognize the scholarly achievements of the conference's student-athletes.



COACHES & STAFF

Dana Holgorsen	20-2
Doug Belk	22
Shannon Dawson	2:
Brandon Jones	24
Marquel Blackwell	2.
Brian Early	20
Archie McDaniel	2
Corby Meekins	28
David Rowe	29
Mark Scott	3(
Daikiel Shorts, Jr.	3
Support Staff	32

Dana Holgorsen



DANA HOLGORSEN Head Coach Iowa Wesleyan, 1993 Third Season as Head Coach

- Dana Holgorsen was named head coach at Houston on Jan. 1, 2019, after eight seasons as head coach at West Virginia.
- Holgorsen closed his tenure at West Virginia as the second-winningest coach in Mountaineer history with an eight-year record of 61-41. His 61 wins trailed only College Football Hall of Famer Don Nehlen for most wins in West Virginia history.
- He led the Mountaineers to bowl games in seven of his eight seasons including each of the last five seasons. His first season at West Virginia ended with a 70-33 rout of Clemson in the Orange Bowl.
- Throughout his career, Holgorsen has had 21 players earn All-America honors, win 10 national awards and 14 national award finalist honors.
- He has displayed his ability to prepare players for the next level as West Virginia had 10 NFL draft picks in first three rounds in the past seven years, second most in Big 12 with at least one Top-15 draft pick in four of the past seven years. In all, he had four NFL Top-15 draft picks during the past seven years, the most in the Big 12, and 20 players drafted in seven years at WVU, tied for second-most in the Big 12 during that span.
- An offensive genius, his passing offenses and total offensive output have ranked in the Top 10 nationally all but four years during the 14-year span since he became offensive coordinator at Texas Tech in 2005.
- He's had eight quarterbacks pass for 4,000 or more yards and 10 throw for 30 or more touchdowns in a season with 20 receivers finishing with 1,000 or more yards in a season, including 11 finish with 90 or more receptions and 16 finish with double figure TD receptions in a season.
- He is the only coach in West Virginia history to have coached a team with at least 450 rushing yards in a game (Oklahoma, 2012) and at least 450 yards passing in a game (six times).
- He had 10 wins over Top 25 opponents in his eight-year tenure at WVU.
- West Virginia has been ranked in both major polls at least one week in seven of his eight years including the entire 2018 season with several weeks inside the top 10.
- In 2018, Holgorsen led a West Virginia team that was ranked every week during the season and finished the regular season with a No. 15/16 ranking in both major polls.
- Under his leadership, quarterback Will Grier finished No. 4 in the Heisman Trophy race and was a finalist for the Maxwell Award, The Johnny Unitas Golden Arm Award, the Senior CLASS Award and the Manning Award. Grier was ranked in the top 10 nationally in 11 offensive categories and seven categories in the top five.
- In addition to Grier, three players earned All-America honors in David Long Jr., David Sills V and Yodny Cajuste while Dante Stills was named a Freshman All-American.
- Long was named the Big 12 Defensive Player of the Year and was a semifinalist for the Butkus Award while Cajuste was named Big 12 Co-Offensive Lineman of the Year.

- West Virginia had a school-record eight players named to the All-Big 12 teams, including five on the first team with 16 players named to the Academic All-Big 12 first and second teams.
- The 2018 offense ranked No. 3 in passing offense, No. 4 in passing efficiency, No. 8 in total offense and fourth-down conversion, No. 9 in scoring offense, No. 12 in completion percentage and passing yards per completion and No. 25 in third-down conversion. The defense ranked No. 11 in tackles for loss, No. 28 in turnover margin, No. 28 in passes intercepted and No. 36 in third-down conversion defense.
- Outside of football, Holgorsen served as the chair of the WVU Medicine Children's capital campaign, raising \$60 million to build a new home for pediatric and maternal services.
- In 2017, he led the Mountaineers to a 7-6 record and 5-4 in the Big 12 Conference. WVU participated in its fourth-straight bowl game and sixth in the seven years under Holgorsen's direction as it took on Utah in the Heart of Dallas Bowl.
- In 2016, the AFCA District 4 Regional Coach of the Year and Paul "Bear" Bryant Coach of the Year finalist led the Mountaineers to a 10-3 overall mark and 7-2 record in the Big 12.
- His 2016 team achieved the ninth 10-win season in school history, becoming one of six WVU teams to do it in the regular season. Holgorsen is one of three WVU coaches, along with Nehlen and Rich Rodriguez, to post multiple 10-win seasons. The seven Big 12 wins were the most in a season, tying for second place in the standings, WVU's highest finish. In the national rankings, WVU's offense was ranked No. 17 in total offense, No. 20 in first down offense, No. 25 in rushing offense, No. 31 in pass efficiency, No. 37 in passing yards per completion and No. 42 in pass offense. Defensively, WVU was No. 24 in turnovers gained and fumbles recovered, No. 35 in passes intercepted and scoring defense and No. 38 in turnover margin. WVU placed 10 players on the Big 12 All-Academic teams and 16 of his 21 seniors had their degrees when they played in the Russell Athletic Bowl.
- In 2015, Holgorsen guided the Mountaineers to eight wins, the most since becoming a member of the Big 12 Conference, and finished the season with an exciting, 43-42 Cactus Bowl victory over Arizona State. The Cactus Bowl appearance saw the Mountaineers tie or break 19 individual or team, school and Cactus Bowl records and produced 11 NCAA top 10 bowl rankings. Nine players earned All-Big 12 Conference honors, including two being named to All-America teams. There were seven All-Big 12 Academic team selections and 17 players already had their degrees in hand when they played in the bowl game, ranking among the top 10 nationally in number of graduates playing in a bowl game.
- Holgorsen led the Mountaineers to a Liberty Bowl berth in 2014, his third bowl in four seasons at WVU. West Virginia posted a 7-6 overall record and 5-4 in its third year in the Big 12 Conference and finished in a tie for fourth place in Big 12 action.
- In 2013, Holgorsen coached the Mountaineers to victory over No. 11 Oklahoma State, marking his fifth win over a Top 25 team at WVU. He also had six players earn All-Big 12 Conference honors, including the Big 12 Newcomer of the Year.
- In 2012, Holgorsen led WVU into its first year of competition in the Big 12 Conference, guiding West Virginia to a 7-6 overall record and an appearance in the New Era Pinstripe Bowl. Five Mountaineers earned 25 All-America honors and three were drafted in the top three rounds of the NFL draft. Holgorsen is the only WVU coach to have had a first-round NFL draft choice for two consecutive years (2011 and 2012).
- Holgorsen had a successful first season at WVU in 2011, coaching the Mountaineers to a 10-3 record, the Big East championship and a 70-33 Orange Bowl rout of Clemson. The victory was WVU's third Bowl Championship Series championship in school history and earned Holgorsen the First-Year Coach of the Year award by the Football Writers Association of America.



Dana Holgorsen

THE HOLGORSEN FILE

Personal

Hometown: Mt. Pleasant, Iowa Children: Logan, McClayne, Karlyn

Education

High School: Mount Pleasant Community High School, 1989 **College:** Iowa Wesleyan, 1993

Playing History

1991-92 lowa Weslevan

Coaching History

2019-present Houston
Head Coach
2011-18 West Virginia
Head Coach
2010Oklahoma State
Offensive Coordinator/Quarterbacks
2008-09
Offensive Coordinator/Quarterbacks
2005-07Texas Tech
Co-Offensive Coordinators/Inside Receivers
2000-04Texas Tech
Inside Receivers
1999Wingate
Quarterbacks/Receivers
1996-98 Mississippi College
Quarterbacks/ Receivers/Special Teams
1993-95Valdosta State
Ouarterbacks/Receivers/Special Teams

Bowls Coached (19)

2020 New Mexico Bowl	Houston
2018 Camping World	West Virginia
2017 Heart of Dallas	West Virginia
2016 Russell Athletic	West Virginia
2015 Cactus	West Virginia
2014 Liberty	West Virginia
2012 Pinstripe	West Virginia
2011 Orange	West Virginia
2010 Alamo	Oklahoma State
2009 Armed Forces	Houston
2008 Armed Forces	Houston
2007 Gator	Texas Tech
2006 Insight.com	Texas Tech
2005 Cotton	Texas Tech
2004 Holiday	Texas Tech
2003 Houston	Texas Tech
2002 Tangerine	Texas Tech
2001 Alamo	Texas Tech
2000 GalleryFurniture.com	Texas Tech



- Before West Virginia, Holgorsen spent the 2010 season as offensive coordinator at Oklahoma State. He was a finalist for the 2010 Broyles Award, given to the nation's top assistant, and also named the rivals.com Offensive Coordinator of the Year. The Cowboys led the nation in total offense during the regular season and finished No. 2 in passing offense and No. 3 in total and scoring offense. OSU averaged 520.23 yards per game in total offense, including 345.9 passing yards and 44.23 points per game. Oklahoma State's offense ranked No. 61 nationally in total offense in 2009, the year before Holgorsen arrived, and he took it to the No. 1 spot during the 2010 season. He helped lead the Cowboys to a school-record 10 wins during the regular season and a win in the Valero Alamo Bowl, after preseason predictions had OSU near the bottom of the Big 12 Conference.
- Postseason accolades rolled in for Holgorsen's offensive players as quarterback Brandon Weeden became the first OSU passer to earn first team all-Big 12 honors. He was a finalist for the Manning Award, given to the top quarterback in the nation. Receiver Justin Blackmon won the 2010 Biletnikoff Award, given to the top receiver in the nation, and running back Kendall Hunter was a finalist for the Doak Walker Award, given to the nation's top running back. Weeden, Hunter and Blackmon became only the second trio in NCAA history to pass for at least 3,000 yards, run for more than 1,500 yards and finish with more than 1,500 yards receiving in the same season.
- During his two-year tenure with Houston, his offenses put up explosive numbers, accounting for 563 yards of total offense per game, passing for 433.7 yards per game and totaling more than 42.2 points per game. His offense ranked No. 3 in total offense in 2008 and No. 1 in 2009. His quarterback, Case Keenum, led the nation in total offense in 2008 and 2009, totaling 403.2 yards per game as a sophomore and 416.4 yards his junior season. He also ranked among the Top 10 nationally in pass efficiency both years.
- Before his two-year stint with the Cougars, Holgorsen was a member of the coaching staff at Texas Tech from 2000-07, serving as the inside receivers coach from 2000-04, before being elevated to co-offensive coordinator in 2005 and offensive coordinator in 2006-07. During his time in Lubbock, his offenses increased the amount of yardage from 324.8 yards of total offense to 529.6, an increase of more than 200 yards per game. The Red Raiders were No. 7 nationally prior to Holgorsen becoming offensive coordinator and raised their yardage total to No. 4 in 2005, his first season directing the offense.
- In his two years as offensive coordinator, his squad was nationally ranked No. 8 in 2006 and No. 3 in 2007. In 2007, Texas Tech led the nation in passing (470.31), was No. 2 in total offense (529.62) and was No. 7 in scoring offense (40.9). Quarterback Graham Harrell led the nation in total offense and Biletnikoff Award winner Michael Crabtree led the nation in receptions per game and receiving yards per game. In 2006, the Red Raiders ranked No. 3 nationally in passing offense and No. 6 in total offense. Harrell once again was outstanding, finishing No. 3 nationally in total offense with 344.38 yards per game. Texas Tech led the nation in passing in 2005, was No. 4 in scoring offense (39.4) and No. 6 in total offense (495.83). Quarterback Cody Hodges was No. 2 in the nation with 396.08 yards per game.
- Holgorsen also spent time at Valdosta State (1993-95) as the quarterbacks, receivers and special teams coach, Mississippi College (1996-98) as the quarterbacks, receivers and special teams coach and at Wingate (1999) as the quarterbacks and receivers coach. While at Valdosta State in 1994, Chris Hatcher won the Harlon Hill Trophy, the NCAA Division II Player of the Year award, by the second largest vote margin in the 17-year history of the award. Hatcher won the award after throwing for 4,076 yards and 55 touchdowns, against just 10 interceptions, while completing 367 of 508 passes. Hatcher led Division II in passing efficiency during the regular season and directed VSU to its first Division II post-season appearance.



ASSISTANT COACHES



THE BELK FILE

Hometown	Valdosta, Ga.
College	Carson-Newman, 2010

Playing History

2007-10...... Carson-Newman

Coaching History

2021 Houston
Associate Head Coach
Defensive Coordinator/Safeties
2020 Houston
Associate Head Coach
Co-Defensive Coordinator/Safeties
2019 Houston
Co-Defensive Coordinator/Safeties
2017-18 West Virginia
Cornerbacks
2014-16 Alabama
Graduate Assistant/Cornerbacks
2012-13 Valdosta State
Secondary
2011 Valdosta State
Defensive Assistant/Special Teams

Bowls Coached (8)

2020 New Mexico Bowl	Houston
2018 Camping World	. West Virginia
2017 Heart of Dallas	. West Virginia
2016 CFP National Championship	Alabama
2016 Peach	Alabama
2015 CFP National Championship	Alabama
2016 Cotton	Alabama
2016 Sugar	Alabama

DOUG BELK

ASSOCIATE HEAD COACH/DEFENSIVE COORDINATOR/SAFETIES | THIRD SEASON

- One of the top young coaching minds in the nation, Doug Belk enters his first season as the defensive coordinator at Houston. He is in his third season overall with the program and serves as the program's associate head coach and the safeties coach.
- Belk originally joined the Houston staff in 2019 as the codefensive coordinator and safeties coach. Belk played a key role in Houston's improvement on defense in 2020, as the Cougars finished fourth in the American Athletic Conference in total defense (398.5 yards per game). Houston's defense also saw improvements from 2019 to 2020 in passing yards allowed, third down conversion defense percentage and tackles for loss.
- At Houston, Belk's secondaries have been a strong unit for the Cougars. cornerbacks Marcus Jones and Damarion Williams, have thrived under UH's defensive philosophy. Jones was named an All-American in 2020 at cornerback by Pro Football Focus (PFF) and was an All-American selection as a punt return specialist by the FWAA, CBS/247 Sports and the Phil Steele Magazine. Jones also was graded as one of the top-5 corners in 2020 by PFF. Under two seasons of Etheridge's tutelage, Williams blossomed into an all-conference player in 2020, starting 19 consecutive games for the Cougars.
- Belk spent two seasons as the cornerbacks coach at West Virginia prior to his arrival at Houston.
- The 2018 season saw Belk's cornerbacks play a pivotal role in West Virginia ranking second in the Big 12 and No. 20 nationally with 15 interceptions. Cornerback Keith Washington Jr. tied for fifth in the Big 12 with three interceptions on the year.
- In Big 12 play, WVU hauled in 12 interceptions, ranking No. 1 in the conference
- The 2017 defense ranked No. 16 nationally in most defensive three-and-outs per game and No. 24 in best third-down defense.
- Prior to his time at West Virginia, Belk served as the defensive graduate assistant coach at Alabama for two years, working with the defensive backs. He worked directly with Head Coach Nick Saban and defensive coordinators Kirby Smart and Jeremy Pruitt, assisting with all aspects of the defensive secondary as well as with special teams.
- During his tenure at Alabama, the Crimson Tide was 40-4, earning three College Football Playoff appearances, winning the 2015 National Championship, finishing as national runner-up in 2016 and winning three Southeastern Conference titles (2014-16).
- The 2016 defense was No. 1 nationally in scoring defense and No. 2 in total defense. The unit also was No. 9 nationally and No. 2 in the SEC in pass efficiency defense, No. 14 in interceptions and No. 24 in passing yards allowed. Belk helped develop cornerback Minkah Fitzpatrick, who earned consensus All-American honors, cornerback Marlon Humphrey, who earned All-America First-Team honors and safety Eddie Jackson, who was an All-SEC First-Team member.

- The 2015 defense was No. 3 nationally in scoring defense and total defense, No. 10 in interceptions and No. 30 in passing yards allowed. Jackson earned All-America honors, while Fitzpatrick and Humphrey were named to freshman All-American teams. Cornerback Cyrus Jones was drafted in the second round by the New York Giants.
- The 2014 defense was No. 6 nationally in scoring defense and No. 12 nationally in total defense. Belk helped develop Landon Collins, who finished his senior season as a unanimous All-American selection and was drafted by the New York Giants in the second round.
- Prior to Alabama, Belk was the defensive secondary coach at Valdosta State in 2012-13. He was a defensive assistant and worked with special teams in 2011. During his tenure, Valdosta State produced a 24-10 record and won the NCAA Division II National Championship in 2012. Belk helped develop two All-Americans, two Academic All-Americans and three All-Gulf South Conference selections. Cornerbacks Dominique Wheeler and Matt Pierce signed free agent contracts in the NFL with Jacksonville Jaguars and Tennessee Titans, respectively.



ASSISTANT COACHES



THE DAWSON FILE

Hometown	Clinton, La.
College	Wingate, 2001
Family	wife, Chelsea
	children, Acelyn & Baker

Playing History

1999-01			Wingate
---------	--	--	---------

1999-01Wingate
Coaching History
2019-present Houstor Tight Ends
2016-18
2015
2013-14
2012 West Virginia Offensive Coordinator/WRs
2011
2008-10Stephen F. Austin
Offensive Coordinator/QBs 2006-07Millsaps
Offensive Coordinator/QBs 2005New Mexico State
Graduate Assistant 2004 Southeastern Louisiana
Running Backs 2003 Southeastern Louisiana
Offensive Quality Control 2002Wingate
Wide Receivers

Bowls Coached (9)

2020 New Mexico Houston
2017 Independence Southern Miss
2016 New Orleans Southern Miss
2014 Liberty West Virginia
2012 Pinstripe West Virginia
2011 Orange West Virginia
2010 FCS Playoffs Stephen F. Austin
2009 FCS Playoffs Stephen F. Austin
2006 Division III Playoffs Millsaps

SHANNON DAWSON

PASSING GAME COORDINATOR/QUARTERBACKS | THIRD SEASON

- Shannon Dawson is in his third season at Houston and will serve as the passing game coordinator/quarterbacks coach in 2021. He was named to the Houston staff on Jan. 11, 2019, after three seasons as offensive coordinator at Southern Miss.
- In 2020, Dawson tutored Clayton Tune in his first full season as the Cougars' starting quarterback. Tune threw for 2,048 passing yards, 25th-most in UH single-season history in 2020 and threw for multiple touchdowns in six of eight games.
- His final year at Southern Miss saw the Golden Eagles as the No. 3 team nationally in completion percentage, completing 69.2 percent of their passes. Sophomore quarterback Jack Abraham ranked third in the league and 22nd nationally with an average of 260.8 passing yards per game while leading the nation with a completion percentage of 73.1 percent and ranking fourth nationally with 24.8 completions per game. Sophomore receiver Quez Watkins earned first team All-Conference USA honors after finishing second in the league with nine touchdown receptions while true freshman center Trace Clopton earned FWAA Freshman All-America honors.
- Despite missing his starting quarterback for three games and in limited action in two more contests in 2017, the Golden Eagles were still able to amass 424.6 total yards per game, just behind league champion Florida Atlantic and West Division champ North Texas. His efforts also helped former Golden Eagle Ito Smith become just the 10th running back in FBS history to rush for over 4,000 yards and collect at least 1,000 receiving vards.
- In his first season with Golden Eagles, he mentored Nick Mullens in his senior season, who ended his career first in passing yards and touchdowns thrown. Mullens signed a free-agent contract with the San Francisco 49ers heading into this season. Southern Miss also set a school record for total offensive yards in a game with 702 against Rice.
- · He also helped build some of the nation's most prolific offenses at West Virginia, where he spent four seasons, including his last three as offensive coordinator. In his last season in Morgantown, WVU ranked 12th in the nation in total offense, averaging 499.8 yards per game, and was ninth nationally in passing offense at 317 yards per contest. The Mountaineers averaged 33.5 points per game and set a school record by scoring at least 30 points in eight consecutive games. WVU also averaged more than 182 rushing yards per game.
- A native of Clinton, La., Dawson played his college football at Wingate (N.C.) University as a quarterback and wide receiver. He began his coaching career as receivers coach at his alma mater in 2002.
- · Dawson linked up with former Kentucky head coach Hal Mumme in 2003-04 to help revive a program at Southeastern Louisiana that had been dormant for 17 years. He also coached with Mumme at New Mexico State in 2005.
- $\bullet \ {\bf Dawson \ went \ to \ Mills aps \ College \ as \ of fensive \ coordinator \ and }$ quarterbacks coach in 2006-07. The Majors won the Southern Collegiate Athletic Conference championship both years, the first back-to-back titles in school history, and quarterback Juan Joseph was two-time SCAC Offensive Player of the Year. Millsaps played in the NCAA Division III playoffs in 2006.

- Dawson moved to Stephen F. Austin University as offensive coordinator and quarterbacks coach from 2008-10. With the Lumberjacks averaging only 16 points a game during a winless 2007 season, Dawson helped orchestrate an amazing turnaround in SFA's offensive fortunes. In his first season, the Lumberjacks ranked third in the nation in passing offense, 13th in total offense and 14th in scoring offense.
- SFA won or shared the Southland Conference championship the next two seasons, advancing to the Football Championship Subdivision playoffs both years. In 2009-10, SFA led the nation in passing offense while ranking in the top six nationally in total offense and scoring. Quarterback Jeremy Moses was a two-time All-American, two-time Southland Conference Offensive Player of the Year and won the Walter Payton Award as the FCS National Player of the Year. Wide receivers Dominique Edison and Contrevious Parks went on to play in





ASSISTANT COACHES



THE JONES FILE

Hometown	Dallas, Texas
College	Texas Tech, 2006
Family	wife, Toya
	sons, Jordyn & Londyn

Playing History

2003-06	 									Texas	Tec	h

Coaching History
2021 Houston
Run Game Coordinator/OL
2019-2020 Houston
Co-Offensive Coordinator/OL
2017-18Texas Tech
Offensive Line
2015-16Cal
Run Game Coordinator/OL
2010-14 ECU
Offensive Line
2009 Sam Houston State
Running Backs/Tight Ends
2007-08Texas Tech
Offensive Assistant

Bowls Coached (9)

2020 New Mexico	Houston
2017 Birmingham	Texas Tech
2015 Armed Forces	Cal
2014 Birmingham	ECU
2013 St. Petersburg	ECU
2012 New Orleans	ECU
2010 Military	ECU
2008 Cotton	Texas Tech
2007 Gator	Texas Tech

Bowls Played (4)

2006 Insight	Texas Tech
2005 Cotton	Texas Tech
2004 Holiday	Texas Tech
2003 Houston	Texas Tech

BRANDON JONES

RUNNING GAME COORDINATOR/OFFENSIVE LINE | THIRD SEASON

Coaching Accomplishments

· Brandon Jones is in his third season as the University of Houston. Prior to the 2021 season, Jones was promoted to run game coordinator and will continue to serve as the Cougars' offensive line coach.

Jones was named co-offensive coordinator and offensive line coach at Houston on Jan. 11, 2019, after two seasons as offensive line coach at Texas Tech.


- Jones joined the Houston program after overseeing the front unit of a team that ranked No. 12 nationally in total offense and No. 3 nationally in passing offense. Sophomore Jack Anderson earned second-team All-Big 12 honors under Jones'
- · In his first season in Lubbock, Jones mentored a young offensive line that featured a junior, three sophomores and a true freshman in the starting lineup for the majority of the season. Tech still managed to remain one of the nation's top offenses, however, as the Red Raiders ended the year ranked ninth nationally for passing offense, 16th for total offense and 23rd for scoring.
- Anderson developed into one of the top freshmen in the country during his first semester on campus as he earned Freshman All-America honors by both ESPN and USA Today. Anderson, who started all 13 games at right guard, was the first Red Raider to collect Freshman All-America accolades since 2013 and the first offensive lineman to do so since 2012.
- In addition, the running game drastically improved during Jones' first season as Tech averaged 140.9 rushing yards per game, an improvement by nearly 40 yards from the 2016 campaign.
- \bullet Jones arrived at Tech after helping build Cal's offensive line into one of the top units in the country in 2016. Jones, who served as run game coordinator and offensive line coach, boosted a unit that ranked 82nd in sacks allowed the year prior to his arrival to 22nd nationally and second in the Pac-12 Conference at the end of the 2016 campaign.
- Cal was one of the top offenses in the country in positive plays during Jones' final season as the Golden Bears ranked 13th in tackles for loss allowed. Cal was also among the top-10 teams nationally in passing offense and total offense during his two
- Jones was hired at Cal after helping install a wide-open spread offense during his five seasons at East Carolina. The Pirates saw quick results in just Jones' first season as East Carolina ended the year ranked eighth nationally in passing offense, 16th in scoring offense and 25th in total offense.
- The Pirates rewrote the school record book during Jones' tenure, breaking the marks for scoring average (40.2), first downs (346), passing offense (328.1 yards per game) and total offense (533.0 yards per game). He produced seven offensive linemen who earned all-conference honors during his tenure which also featured four bowl appearances.
- Jones spent one season coaching running backs and tight ends at Sam Houston State (2009) before joining the East Carolina staff. The Sam Houston State position was his first

full-time role after his two seasons as an offensive assistant with the Red Raiders.

- Texas Tech experienced one of its most successful two-year runs in school history during Jones' two seasons on staff. The Red Raiders combined for 20 wins during that time which featured trips to the Gator Bowl (2007) and the Cotton Bowl (2008) as well as an end-of-season top-25 ranking from the Associated Press and USA Today Coaches' polls.
- Jones began his coaching career after starting 22 games mainly at center for the Red Raiders. He earned honorable mention All-Big 12 accolades as a junior before becoming a Rimington Award (nation's top center) candidate during his senior season.
- The Red Raiders combined to win 17 games over his final two seasons, the final of which was highlighted by Tech's comefrom-behind victory over Minnesota in the 2006 Insight Bowl. Tech trailed Minnesota by 31 points in the third quarter before rallying for a 44-41 overtime victory, marking the largest comeback in bowl history.



ASSISTANT COACHES



THE BLACKWELL FILE

Hometown St. Petersburg, Fla.
College USF, 2002
Family wife, Sharvettye
daughters, LeQuay & Shaye

Playing History

1999-2002	•	•	•	•	•	•	•	•	•	•	•	•	•	•	•	Į

Coaching History

Coacining mistory
2020-present Houston
Running Backs
2019 Houston
Co-Offensive Coordinator/QBs
2018 West Virginia
Running Backs
2016-17Toledo
Running Backs
2015Florida
Quality Control Specialist
2014 Lakewood High School
Assistant Head Coach/
Offensive Coordinator
2013USF
Director of Player Development
2012 Western Kentucky
Running Backs
2009-11USF
Quarterbacks
2007-08 Freedom High School
Head Coach
2006 Freedom High School

Bowls Coached (8)

Offensive Coordinator

•	. •
2020 New Mexico	Houston
2018 Camping World	. West Virginia
2017 Dollar General	Toledo
2016 Camelia	Toledo
2015 Citrus	Florida
2012 Little Caesars	WKU
2010 Meineke Car Care	USF
2009 International	USF

MARQUEL BLACKWELL

RUNNING BACKS | THIRD SEASON

Coaching Accomplishments

- Marquel Blackwell is in his third season as an assistant at Houston, where he coaches running backs. Blackwell joined the Houston staff on Jan. 11, 2019, after serving as the running backs coach at West Virginia in 2018.
- In his lone season at West Virginia, Blackwell helped lead a Mountaineer offense that eclipsed the 500-yard and 40-point marks eight times during the season including 704 yards and 56 points vs. Oklahoma.
- West Virginia had three different running backs register 100yard rushing games during the 2018 season in Leddie Brown, Kennedy McKoy and Martell Pettaway. Brown became the first WVU true freshman to record multiple 100-yard rushing games since Noel Devine in 2007.
- Blackwell arrived in West Virginia after serving as the running backs coach at Toledo in 2016-17. He was part of a staff that led the Rockets to a 20-7 mark during his tenure, including an 11-3 record in 2017, the 2017 Mid-American Conference championship and two bowl appearances.
- Terry Swanson led the Mid-American Conference with 1,363 rushing yards and was third in the league with 14 touchdowns.
- That same season saw Shakif Symour run for 704 yards and had 12 rushing touchdowns, No. 3 in the MAC and No. 4 among all freshman in FBS. Against Bowling Green, Seymour tied a school record with five rushing touchdowns.
- In 2016, Kareem Hunt led the MAC and was No. 15 nationally with 1,475 yards while rushing for at least 100 yards eight times.
- A third-round NFL Draft selection by the Kansas City Chiefs, Hunt finished with a Toledo-record 4,945 yards, ranking No. 3 in MAC history.
- Under Blackwell's guidance, Toledo ranked fourth in the MAC in rushing offense (195.0 ypg) in 2016. He helped four running backs to gain 200 yards or more rushing during the season. Swanson was second on the team with 600 rushing yards.
- Prior to his time at Toledo, Blackwell coached 20 high school players who earned Division I scholarships, as well as three college players who became first-round NFL draft picks.
- Blackwell's first coaching positions came at Freedom High in New Tampa, Florida, first as the offensive coordinator in 2006, then as the head coach from 2007-08. He returned to USF from 2009-11 as a quality control coach.
- Following a year as the running backs coach at Western Kentucky in 2012, Blackwell returned to USF, as the director of player development in 2013. He returned to the high school ranks in 2014 as the offensive coordinator at Lakewood High, before spending the 2015 season at Florida as a quality control specialist, working with the Gator quarterbacks.

• As a player, Blackwell was USF's starting quarterback for four years (1999-2002) and led the Bulls to a 30-12 mark. He threw for 9,108 yards and 57 touchdowns and had 1,235 rushing yards and 20 touchdowns in his career. He set most of the Bulls' career passing records and is among the tops in rushing yards and touchdowns. The three-year captain led the Bulls to a 9-2 record as a senior before playing in the NFL with the New York Jets.



ASSISTANT COACHES



THE EARLY FILE

Hometown	Monticello, Ark.
College	Arkansas-Monticello, 1994
Family	wife, Nanci
	children, Sydney, Aivery,
	Camryn, Dre

Coaching History
2019-present Houston
Defensive Line
2014-18 Arkansas State
Defensive Line
2013Arkansas
Defensive Quality Control
2009-12 Fayetteville High School
Defensive Coordinator
2005-08 Central Arkansas
Defensive Line/Special Teams
2004 Central Arkansas
Linebackers/Special Teams
2002-03 Minnesota State-Mankato
Linebackers/Special Teams
2001 West Memphis High School
Defensive Coordinator
1999-2000 Arkansas-Monticello
Linebackers
1994-98 Greenland High School

Bowls Coached (6)

Defensive Coordinator

2020 New Mexico	Houston
2018 Arizona	Arkansas State
2017 Camellia	Arkansas State
2016 Cure	Arkansas State
2015 New Orleans	Arkansas State
2014 GoDaddy	Arkansas State

BRIAN EARLY

DEFENSIVE LINE | THIRD SEASON

Coaching Accomplishments

• Brian Early is in his third season at Houston. He was named defensive line coach at Houston on Jan. 18, 2019, after five seasons in the same position

HOUSTONFOOTBALL

- All five seasons at A-State saw the Red Wolves rank among the top 41 teams in the nation in both sacks and tackles for loss, while he also tutored at least two all-conference selections on the defensive line each year. Arkansas State made five straight postseason appearances at the 2015 GoDaddy Bowl, 2015 New Orleans Bowl, 2016 Cure Bowl, 2017 Camellia Bowl and 2018 Arizona Bowl, and the Red Wolves won back-to-back Sun Belt Conference titles in 2015 and 2016 with a combined 15-1 record.
- His lines have been a menace behind the line as Arkansas State had at least five tackles for loss in 39 of its last 42 games and has ranked in the top 25 nationally in each of the last three seasons in TFLs including 13th
- The 2018 season saw Arkansas State as one of the toughest defenses in the air, finishing the season 11th nationally in passing defense, allowing only 177.8 passing yards per game.
- 2018 also saw defensive end Ronheen Bingham named the Sun Belt Defensive Player of the Year after leading the league with 18.5 tackles for loss and nine sacks, numbers that ranked 15th and 26th, respectively. Bingham was one of four defensive linemen to earn postseason honors from the conference as defensive end William Bradley-King and defensive tackle Forrest Merrill each earned second-team honors while defensive tackle Kevin Thurmon earned honorable mention honors.
- He coached Ja'Von Rolland-Jones all four years of his career, tutoring the defensive end who was twice named the Sun Belt Conference Player of the Year and concluded his time at A-State as the NCAA's second all-time leader in career sacks (43.5) and ranked eighth in tackles for loss (64.5). Also Arkansas State's and the Sun Belt Conference's all-time leader in sacks, Rolland-Jones signed a free agent contract with the NFL's Cincinnati Bengals following the 2017 season.
- In 2017, Early's defensive line helped A-State rank No. 6 in the nation in tackles for loss (8.3 per game) and No. 19 in sacks (2.92 average) as he was nominated for the Broyles Award. Those numbers came one year after the Red Wolves led the country in tackles for loss (9.6 per game) and ranked No. 6 in sacks (3.31 average) in 2016.
- Including Rolland-Jones as first-team selection, the Red Wolves had four defensive linemen named All-Sun Belt Conference in 2017. Also earning the recognition were Ronheen Bingham (2nd Team, DE), Caleb Caston (Third Team, DE) and Dee Liner (Honorable Mention, DL). In addition to Rolland-Jones signing an NFL free agent contract, Liner also signed with the Kansas City Chiefs.
- The 2016 defensive-line production led to A-State placing two defensive ends on the First Team All-Sun Belt Conference squad, including Rolland-Jones as he became just the second defensive player in league history to be named its Player of the Year. Fellow defensive end Chris Odom finished the year with 12.5 sacks and signed a free agent contract with the Atlanta
- Rolland-Jones and Odom made up the only set of teammates in the nation during 2016 to both rank among top 10 players in the nation in total sacks, as well as the top 20 players in tackles for loss. Early also coached interior defensive lineman Waylon Roberson to an Honorable Mention All-Sun Belt Conference season.
- A-State's 2015 campaign saw three of his players earn all-league recognition as well. Rolland-Jones, who ended 2015 ranked second in the nation in sacks per game among active players, earned first-team recognition to lead the group. Senior defensive end Chris Stone was tabbed second team and senior defensive lineman Robert Mondie was a third-team choice. His defensive linemen helped A-State rank first in the nation in defensive touchdowns (8) and interceptions (26) and second in turnovers gained (34).
- Led by Rolland-Jones with a team-high nine sacks, A-State's 2.4 sacks per game was the 41st highest average in the nation. Additionally, the squad's 6.8 tackles for loss ranked 38th.

- · His first season working with the A-State defensive line saw the Red Wolves rank No. 17 in the nation in team sacks (2.85 per game) and No. 36 in team tackles for loss (6.6 per game). Early's line was responsible for 22.5 of A-State's 37 sacks that were the most by an A-State team since 2002 and the second most over the last 29 years. The Red Wolves' front four also accounted for a combined 10 forced and recovered fumbles for a defense that ranked 21st in the nation in turnovers gained and 28th in fumble recoveries. The same group piled up 45.5 tackles for loss, which was over half of the team's 86 total that were the most since 2011 and tied the program's third most since gaining FBS status in 1992.
- · He coached two All-Sun Belt Conference selections in 2014, including second team pick Rolland-Jones and honorable mention choice Stone. Despite playing in just 10 games before suffering a season-ending injury, Rolland-Jones, named a SCOUT second team Freshman All-American, tallied a team-high eight sacks that were the 11th most in school history for a single season, ranked as the fifth most in the Sun Belt Conference and were the 14th most in the nation. He posted a school-record five sacks against Idaho, which also tied the Sun Belt record and the most in the nation for the 2014 season. The redshirt freshman also collected a team-high 12.0 tackles for loss that were the 10th most in the league.
- Early's position group has been the driving force leading to a combined 146 sacks that are the program's most over any four-year span since moving to FBS status in 1992. The Red Wolves also posted at least 86 tackles for loss each of the last four seasons, achieving the feat for the first time in school history.
- With previous coaching stops at Central Arkansas, Arkansas-Monticello and three Arkansas high schools, Early brought deep ties to the state with him. Prior to A-State, he most recently served as the University of Arkansas Defensive Quality Control Coach in 2013. His journey to Arkansas State also included a stop on the coaching staff at Minnesota State-Mankato.
- Early spent the four years before his time at Arkansas as defensive coordinator at Fayetteville High School, where he helped the Bulldogs to three straight 7A state championship game appearances and back-to-back titles in 2011 and 2012. The 2011 and 2012 Fayetteville teams were ranked in the top 50 nationally by MaxPreps.
- His 2012 Fayetteville defense included Brooks Ellis, a two-time Arkansas High School Defensive Player of the Year, and Alex Brignoni, whose 19 career interceptions ranked first all-time in Arkansas history in the state's largest classification.
- Early went to Fayetteville High School after coaching defensive line for four years and linebackers for one year while also serving as special teams co-coordinator at Central Arkansas. In his time with UCA, the Bears won two conference championships in two different classifications, taking the Division II Gulf South crown in 2005 and the FBS Southland Conference
- · They twice led the conference in scoring defense, and Larry Hart was named the 2008 Southland Conference Defensive Player of the Year. UCA also led the nation in net punting in 2008, and in 2007 All-American Tristan Jackson led the country with an average of 23.6 yards per punt return. Early also coached the two highest-drafted players in UCA history as Hart was a fifth-round pick by Jacksonville in 2010 and Jacob Ford was a sixth round selection by Tennessee in 2007.
- During the 2002 and 2003 seasons, Early was the linebackers coach and co-special teams coordinator at Minnesota State-Mankato. He was the defensive coordinator and strength and conditioning coordinator at West Memphis High School in 2001, helping lead the Blue Devils to the state
- In 1999 and 2000, he was the linebackers coach and strength and conditioning coordinator at the University of Arkansas at Monticello. There, he coached Danielle Rollins, who led the nation in total tackles in 1999 and in tackles per game in 2000 and was named the Gulf South's Defensive Player of the Year in 2000.
- Early began his coaching career in 1994 as defensive coordinator and strength and conditioning coordinator at Greenland High School. He helped lead the Pirates to back-to-back conference championships in 1997 & 1998. The '98 team was the first to complete an unblemished regular season and recorded the first playoff win in school history.

ASSISTANT COACHES





THE MCDANIEL FILE

Hometown	. Bay City, Texas
CollegeT	exas A&M, 2005
Family	wife, LaTrenia
	son, Christian

Playing History

2003-05		Texas A&M
---------	--	-----------

Coaching History

Coaching History
2021-present Houston Linebackers
2019-20Texas State Linebackers
2018New Mexico Outside Linebackers
2015-17SMU
2014
2012-13
2011Tulsa
Defensive Line 2010Tulsa
Tight Ends/H-Backs 2009Texas Southern
Linebackers 2008Texas A&M
Graduate Assistant 2007 Trinity Valley Community College
Defensive Assistant

Bowls Coached (3)

2009 Outback	Auburr
2007 Chick-Fil-A	Auburn
2006 Cotton	Auburr

Bowls Played (1)

2004	 Cotton

Coaching Accomplishments

• Archie McDaniel is in his first season as the linebackers coach at the University of Houston.

McDaniel joins the Cougars' coaching staff after spending the last two seasons at Texas State, coaching a pair of All-Sun Belt Conference linebackers during the 2019 season.

He coached 2019 All-Sun Belt First-Team selection Bryan London II, who ranked second in the conference with 118 tackles in 2019. Under McDaniel's tutelage, linebacker Nik Daniels was also selected as an All-Sun Belt Third Team performer during 2019.

Prior to Texas State, McDaniel spent the 2018 season at New Mexico as the Lobos' outside linebackers coach. McDaniel returned to New Mexico after serving three years as linebackers coach at SMU (2015-17). The Mustangs were one of college football's ten-most improved defenses in 2016, ranking seventh nationally in interceptions while forcing 26 turnovers.

McDaniel also spent three seasons at New Mexico (2012-14), working as the defensive line coach (2012-13) before moving to linebackers (2014). He served as an assistant coach at Tulsa from 2010-11, working with the Golden Hurricane's tightends/H-backs in 2010 before taking over as defensive line coach in 2011.

As a linebacker at Texas A&M, McDaniel was a three-year starter and team captain as a senior for the Aggies. He helped Texas A&M to a berth in the 2005 Cotton Bowl and recorded 213 tackles, five sacks and two interceptions during his three-year career (2003-05).

McDaniel and his wife, LaTrenia, have a daughter, Aubree and a son, Christian.



#GOCOOGS

ASSISTANT COACHES



THE MEEKINS FILE

Hometown	Shepherd, Texas
College	Sam Houston State, 1990
Family	wife, DeAnna
daughters, Courtney & Madison	

Coaching History

2020-present Houston
Tight Ends/Inside Receiver
2018-19Texas
Wide Receivers
2017 Texas
Tight Ends, Fullbacks
2015-16 Houston
Tight Ends, Fullbacks
2004-14Spring Westfield (Texas)
Head Coach
2000-03Spring Westfield (Texas)
Assistant Head Coach
Offensive Coordinator
1998-99
Offensive Coordinator
1990-97 Deer Park (Texas)
Assistant Coach

Bowls Coached (6)

2020 New Mexico Houston
2019 Alamo Texas
2018 Sugar Texas
2017 Texas Texas
2016 Las Vegas Houston
2015 Chick-fil-A Peach Houston

CORBY MEEKINS

TIGHT ENDS/INSIDE RECEIVERS | SECOND SEASON (FOURTH OVERALL AT HOUSTON)

- Corby Meekins returned to Houston on Feb. 7, 2020, as tight ends/inside receivers coach. He is in fourth season overall after serving as an assistant with the Cougars from 2015-16.
- Meekins spent three seasons (2017-19) at Texas, helping the Longhorns to the 2018 Big 12 Championship Game and three bowl appearances. He served as the wide receivers coach for his final two seasons, while coaching tight ends in 2017.
- 2018 was a standout season for Texas wide receivers. Lil'Jordan Humphrey had 86 catches for 1,176 yards and nine touchdowns, Collin Johnson had 68 catches for 985 yards and seven TDs, while Devin Duvernay had 41 receptions for 546 yards and four touchdowns. Humphrey and Johnson became one of the most prolific pass-catching duos in Texas history, as their 2,161 combined yards ranked second for a single season.
- In his first season on the collegiate level, Meekins molded former fullback Tyler McCloskey and former receiver Hayden Daniels into solid blocking and receiving threats. After totaling two receptions for 16 yards in his first two seasons at UH, McCloskey had 14 receptions for 157 yards and one touchdown while Daniels pulled in four receptions for 59 yards.
- Meekins joined Houston after 15 years at Westfield High School in Houston, including 11 years as head coach where he accumulated a record of 114-27.
- Meekins turned the Westfield program into a perennial contender, winning seven district championships and advancing to the playoffs 10 times, including one state championship trip, three trips to the semifinals and six quarterfinals trips.
- The 2014 season saw Meekins' Westfield program finish the year 13-2 with a trip to the Class 6A Division II semifinals. He was named the Touchdown Club of Houston's Co-Coach of the Year and an assistant coach for the White Team at the 2015 Under Armour All-America Game.
- Meekins was a finalist for the 2005 Adams U.S.A. "National Coach of the Year" award after leading Westfield to the Class 5A Division I state championship game in 2004 and being named the Touchdown Club of Houston Coach of the Year.
- Meekins served on the Executive Board of Directors for the Greater Houston Football Coaches Association from 2009-15 after serving as the Association's president in 2009. Prior to his presidency, Meekins was a member of the group's Board of Directors from 2006-08.
- Meekins also served on the Texas High School Coaches Association Board of Directors from 2009-12.



ASSISTANT COACHES



THE ROWE FILE

HometownCoco	a, Fla.
CollegeRutge	rs, '12
Family wife, C	orissa

Playing History

2008-11......Rutgers

Coaching History
2021-present Houston
Cornerbacks
2019-20Central Michigan
Cornerbacks
2017-18 Valdosta State
Defensive Backs
2015-16 Rockledge (Fla.) HS
Defensive Coordinator
2014 Western Michigan
Graduate Assistant
2013 Tampa Bay Buccaneers
Defensive Coaching Assistant

Bowls Coached (1)

2019 New Mexico. Central Michigan

Bowls Played (3)

2011 New Era Pinstripe	Rutgers
2009 St. Petersburg	Rutgers
2008 PapaJohns.com	Rutgers

DAVID ROWE

CORNERBACKS | FIRST SEASON

- David Rowe is in first season as the cornerbacks at the University of Houston.
- Rowe has spent the last two seasons at Central Michigan as the secondary coach. Under his tutelage Rowe developed safety Willie Reid, who led the MAC with three interceptions during the 2020 season.
- · Reid earned First Team All-MAC honors, while fellow safety Devonni Reed was named to All-MAC second team last year. The Chippewas ranked second in the MAC with eight interceptions in 2020.
- In 2019, Rowe oversaw a secondary that picked up 12 interceptions as CMU made a remarkable turnaround, finishing 8-6 overall after posting a 1-11 record in 2018. The Chippewas won the 2019 MAC West Division title, made its first MAC Championship game appearance in 10 seasons and played in the 2019 New Mexico Bowl.
- Before arriving at CMU, Rowe served as the defensive backs coach at Valdosta State, helping the Blazers to a 14-0 record, the NCAA Division II National Championship, and the Gulf South Conference title in 2018. Rowe's group ranked eighth in Division II in interceptions and ninth in red zone defense that
- Rowe joined the Tampa Bay Buccaneers in 2013 as a part of the Bill Walsh Minority Internship program. The four-month internship led to a defensive coaching assistant position with the Buccaneers.
- Rowe has also spent two seasons as a graduate assistant at Western Michigan (2014-15) and as the defensive coordinator at Rockledge (Fla.) High School from 2015-17.
- Rowe was a three-year starter in the secondary for Rutgers from 2008-11. He earned a bachelor's degree with a major in communications in 2012.
- Rowe is married to Corissa Rowe.





ASSISTANT COACHES



THE SCOTT FILE

Hometown	Defiance, Ohio
College	. Hillsdale College, '07
Family	wife, Kelsey

Playing History

2003-06..... Hillsdale College

Coaching History

Coaching History
2020 Houston
Special Teams Coordinator
2019 Houston
Special Teams Analyst
2017-18 West Virginia
Linebackers/Special Teams
2015-16 West Virginia
Defense/Special Teams
2012-14 West Virginia
Graduate Assistant
2011 Trine University
Special Teams/OLB
2010University of Indianapolis
Defensive Backs
2008-09University of Indianapolis
Outside Linebackers
2007 Hillsdale College
Linebackers

Bowls Coached (7)

2020 New Mexico Bowl	Houston
2018 Camping World	West Virginia
2017 Heart of Dallas	West Virginia
2016 Cactus	West Virginia
2015 Russell Athletic	West Virginia
2014 Liberty	West Virginia
2012 Pinstripe	West Virginia

MARK SCOTT

SPECIAL TEAMS COORDINATOR | SECOND SEASON (THIRD OVERALL AT HOUSTON)

- Mark Scott was named Special Teams Coordinator at the University of Houston in January 2020.
- In his first season as the special teams coordinator, punt returner Marcus Jones was named a FWAA All-American return specialist after leading the nation in punt return average. Houston also ranked first in the FBS in punt return yards average and punt return defense. Jones was also named The American's Co-Special Teams Player of the Year.
- Spent the 2019 season as Houston's special teams analyst, after seven seasons at West Virginia, his final two seasons working with the Mountaineers' linebackers and special teams units
- In Scott's six seasons at West Virginia, two players under his leadership earned All-America honors in David Long (2017 & 2018) and Isaiah Bruce (2013) while five earned All-Conference honors in Long (2017), Al-Rasheed Benton (2017), Marcus Simms (2017), Daryl Worley (2015) and Will Clarke (2013).
- In 2018, Long was named the Big 12's Defensive Player of the Year and earned All-America honors for a second straight season after leading the Big 12 with 19 tackles for loss.
- The 2017 defense ranked No. 16 nationally in most defensive three-and-outs per game and No. 24 in best third-down defense. Long was named All-American Second Team by ProFootballFocus and was an All-Big 12 Conference First Team honoree by ESPN.com. He finished with 16.5 tackles for loss, ranking No. 4 on WVU's single-season tackle for loss list.
- Benton averaged six solo tackles per game, ranking No. 10 nationally and 8.5 total tackles per game, ranking No. 50 nationally. He also had 13.5 tackles for loss, ranking No. 17 on the WVU's single-season tackle for loss list.
- The special teams finished No. 16 in kickoff returns, spearheaded by Simms, who was No. 13 nationally in kickoff returns, No. 27 in all-purpose yards and No. 36 in punt returns.
- In 2016, the defense ranked No. 24 nationally in fumbles recovered (11) and turnovers gained (25) and No. 35 in pass interceptions (14) and scoring defense (24.0). In Big 12 games, WVU's defense was No. 1 in scoring defense, total defense and fewest opponent first downs, No. 2 in rushing defense land No. 3 in third-down defense.
- In 2015, the defense ranked No. 2 nationally in interceptions, No. 5 in turnovers per game, No. 8 in most opponent three downs-and-outs, No. 11 in opponent third-down defense and No. 15 in turnover margin. The special teams ranked No. 11 in kickoff returns and No. 22 in net punting and punt return defense.
- Worley earned All-Big 12 First Team honors and was drafted in the third-round of the NFL Draft by the Carolina Panthers.
- In 2012-14, Scott was the on-field graduate assistant coach working with the defense for two-and-a-half years, working with the outside linebackers, the defensive line and the cornerbacks.

- Scott spent a year as an assistant coach at Trine University (Michigan Intercollegiate Athletic Association), an NCAA Division III school in Angola, Indiana. While at Trine, he was the special teams coordinator and outside linebacker coach for the 2011 season, helping the team to a 7-3 record.
- He also spent three years (2008-10) as a quality control defensive assistant coach at the University of Indianapolis, a school which competes at the NCAA Division II level. He also worked with special teams prior to the 2008 season.
- At Indy, Scott worked with the outside linebackers for two seasons and the defensive secondary for the 2010 season. His defense was No. 1 in the Great Lakes Intercollegiate Athletic Conference, while finishing No. 10 nationally in passing defense and No. 16 in total defense in 2009 and No. 12 in passing defense in 2010.
- Scott began his coaching career as a student assistant during his final semester at Hillsdale College, assisting with the linebackers during the 2007 season.
- During his collegiate playing career, Scott was a four-year letterman and three-year starter at outside linebacker at Hillsdale. He amassed more than 200 career tackles and was named All-GLIAC Honorable Mention in 2006.



ASSISTANT COACHES



THE SHORTS FILE

Hometown Houston, Tex	(as
College West Virginia, 20	16

Playing History

Coaching History

2021-present Houst	10
Interim Wide Receivers	
2019-20 Houst	or
Director of Player Personnel	
2018 West Virgin	nia
Program Assistant	

Bowls Played (3)

2016 Cactus	West Virginia
2015 Russell Athletic	West Virginia
2014 Liberty	West Virginia

DAIKIEL SHORTS, JR.

WIDE RECEIVERS | FIRST SEASON (THIRD OVERALL AT HOUSTON)

Coaching Accomplishments

- Daikiel Shorts Jr. will serve as the wide receivers coach at the University of Houston during the 2021 season.
- Shorts spent the last two seasons as Houston's director of player personnel. He arrived in Houston on Jan. 11, 2019, after one season as a program assistant at West Virginia.
- A receiver at West Virginia under Dana Holgorsen, Shorts spent the 2017 season as a member of the Buffalo Bills' practice squad.
- During his time at WVU as a student-athlete, Shorts led the Mountaineers in receiving in three of his four years and was named a team captain in 2016. He also earned the 2016 Iron Mountaineer Award, the same season he earned All-Big 12 Second Team honors after leading the Mountaineers with 63 receptions for 894 yards and five touchdowns.
- Shorts led WVU in receiving in 2015 with 45 receptions for 528 yards and five touchdowns and in 2013 with 45 receptions for 495 yards and two touchdowns. He added 24 receptions for 346 yards and two touchdowns in 2014.
- He closed his career ranked fifth on the WVU career chart with 177 receptions and sixth with 2,263 receiving yards. He owns the program's freshman receptions record with 45 in his first year with the program.

#GOCOOGS

SUPPORT STAFF



DARL BAUER
Director of Strength & Performance
Third Season



KEVIN McCADAM

Director of Olympic Strength & Performance
Third Season



BRETT HOLGORSEN

Coordinator of Strength & Performance
Third Season



NATE MAJNARIC
Asst. Strength & Performance Coach
Third Season



CLARENCE YANCEY
Asst. Strength & Performance Coach
Second Season



RYAN DORCHESTER
Asst. AD for Football Operations
Third Season



JOE ALCOSER
Director of Football Operations
Fifth Season



GRACE MUSCARELLO
Asst. Director of Football Operations
Seventh Season



CASEY SMITHSON Director of Player Personnel Second Season



CHRIS MILLER
Director of Football Video
Sixth Season



JORDAN BURGESS

Director of Creative Media
First Season



MIKE BURCHETT Offensive Analyst Third Season



WILL WEAVER
Defensive Analyst
Third Season



FRANK WILSON
Special Teams Analyst
Second Season



RYAN KAHN
Recruiting Coordinator
Third Season



RICK BOWIE

Offensive Graduate Assistant
Third Season



MATT ELLERBROCK

Defensive Graduate Assistant
Second Season



DESMOND JACKSONDefensive Graduate Assistant
Third Season



PAT RICHARDS Associate Athletics Trainer First Season



ADAM BRAUN
Director of Equipment Operations — Football
Third Season



EVAN TUCKER
Asst. Director of Equipment Operations — Football
First Season



THE COUGARS

The Cougars

34-69



THE COUGARS



2 DEONTAY ANDERSON Houston, Texas (Ole Miss)

230 Sr.

Year	G-GS	UT	AT	Total	Loss	Sacks	INT	FF	FR	PBU
2016				at 01	e Miss					
2017										
2018	13-13	44	28	72	4-6	-	1	1	-	6
2019	11-11	38	10	48	1.5-7	-	-	1	-	9
2020	6-6	14	12	26	1.0-2	1-2	-	-	-	3
Career	30-30	96	50	146	6.5-15	1-2	1	2	-	18

- 2020 Phil Steele Magazine American Athletic Conference Fourth Team
- 2019 Athlon Sports Preseason American Athletic Conference Third Team
- 2018 Athlon Sports Preseason American Athletic Conference Fourth Team
- 2016 Second Team Freshman All-SEC (Athlon)

2020: Started six games ... recorded 26 tackles (14 solo), 1.0 tackle for loss and three pass break-ups ... had one tackle in season opener against Tulane (Oct. 8) ... logged nine tackles vs. UCF (Oct. 31) ... added four tackles at Cincinnati (Nov. 7) ... finished with one tackle and two pass break-ups against USF (Nov. 14) ... started at SAM linebacker at Memphis (Dec. 12), recording two tackles ... started at linebacker and matched season high with nine tackles against Hawaii in the New Mexico Bowl (Dec. 24).

2019: Started 11 games ... made 48 tackles (38 solo) and had 1.5 tackles for loss with a teamhigh nine pass breakups ... finished with five tackles at No. 4/4 Oklahoma (Sept. 1) ... recorded one tackle in win vs. Prairie View A&M (Sept. 7) ... totaled four tackles and three pass breakups vs. Washington State in the AdvoCare Texas Kickoff (Sept. 13) ... posted four tackles, one forced fumble and one pass breakup at Tulane (Sept. 19) ... had three tackles in win at North Texas (Sept. 28) ... led team with nine tackles, including 1.5 for loss, vs. No. 25 Cincinnati (Oct. 12) ... recorded four tackles and no 0.6 burns in vital (Sept. 10 (Ct. 10)). four tackles and one QB hurry in win at UConn (Oct. 19) ... totaled five tackles and three pass breakups vs. SMU (Oct. 24) ... finished with four tackles and one pass breakup at UCF (Nov. 2) ... posted five tackles and one pass breakup in win at Tulsa (Nov. 23) ... had four tackles in season finale vs. Navy (Nov. 30).

2018: Started all 13 games at safety ... finished the year fourth on team with 72 tackles ... made Houston debut with eight tackles and one pass breakup in win at Rice ... had five tackles, including 2.0 for loss, in win against Arizona ... had nine tackles at Texas Tech ... had five tackles, two pass breakups, one interception and one forced fumble in win against Tulsa ... had three tackles in win at ECU ... had eight tackles in win at Navy ... had two tackles and one pass breakup in win over No. 21/20 USF ... had six tackles at SMU ... had 12 tackles, including 1.5 for loss, against Temple ... had four tackles in win over Tulane ... had four tackles, including a half tackle for loss, at Memphis ... had five tackles vs. Army in Armed Forces Bowl.

At Ole Miss: Did not see action and was redshirted in 2017 ... named 2016 Freshman All-SEC Second Team (Athlon) ... true freshman saw action in every game with one start at Rover safety ... also played on special teams ... finished with 32 tackles, 1.5 TFLs and an INT on the year ... earned first letter ... vs. #4 Florida State: made college debut as a backup Rover and on special teams, recording two tackles (one solo) ... vs. Wofford: collected seven tackles (one solo) with 0.5 TFL ... vs. #1 Alabama: made two tackles (one solo) ... vs. #11 Georgia: posted four tackles (three solo) with a TFL ... vs. Memphis: made one tackle ... at #23 LSU: made two tackles (one solo) ... vs. #15 Auburn: made two solo stops ... vs. Georgia Southern: tallied three tackles (one solo) ... vs. #15 Auburn: made two solo stops ... vs. Georgia Southern: tallied three tackles (one solo) ... at #8 Texas &&M: made three tackles (two solo) and snagged first career interception that sealed the Rebels' dramatic come-from-behind win in the final seconds of the contest ... at Vanderbilt: made three tackles (two solo) ... vs. Mississippi State: made first career start (Rover) and tallied three solo stops ... member of the 2016 signing class.

High School: An Under Armour All-America selection ... consensus four-star recruit ... rated the nation's No. 1 safety by ESPN and ranked No. 41 in the ESPN300 ... rated by Scout as the No. 4 safety and No. 2 recruit out of the state of Texas ... rated by Rivals as the No. 3 safety and No. 10 recruit out of the state of Texas ... ranked by 247Sports as the No. 2 safety and No. 8 recruit out of the state of Texas ... 2015 Nike Opening Finalist ... had 40 tackles (32 solo) as a senior ... tabbed First-Team All-State by *USA Today* and Second-Team by the *Associated Press* ... coached by Kirk Martin ... won the Texas 6A state championship in the 200-meter dash with a time of 20.99 as a junior.



12 DAVID ANENIH

6-3

Arlington, Texas (Mansfield Timberview HS)

249

Sr.

Г	AT	Total	Loss	Sacks	INT	FF	FR	PBU	
	1	6	2-12	2-12	-	-	-	-	
	7	20	6 5-36	4-28	_	1	_	1	

Year	G-GS	UT	AT	Total	Loss	Sacks	INT	FF	FR	PBU
2017	9-0	5	1	6	2-12	2-12	-	-	-	-
2018	13-0	13	7	20	6.5-36	4-28	-	1	-	1
2019	12-8	11	15	26	7-32	5-27	-	1	-	3
2020	8-7	13	4	17	6.5-46	4.5-42	-	1	-	1
Career	42-15	42	27	69	22-126	15.5-109	-	3	-	5

2021 Athlon Preseason All-American Athletic Conference Fourth Team

DL

2020: Appeared in all eight games, making seven starts ... posted 17 tackles and 6.5 tackles for loss ... finished second on the team and ranked fifth in The American with 4.5 sacks ... had four tackles and one sack in season-opening win over Tulane (Oct. 8) ... logged one sack and two QB hurries against BYU (Oct. 16) ... recorded one sack and posted three tackles vs. UCF (Oct. 31) ... posted two tackles at Cincinnati (Nov. 7) ... logged two tackles and 1.5 sacks in win over USF (Nov. 14) ... posted two tackles and one sack in regular-season finale at Memphis (Dec. 12) ... finished with three tackles and one TFL vs. Hawaii in the New Mexico Bowl (Dec. 24).

2019: Played in 12 games, making eight starts at defensive end ... recorded 26 tackles and 7.0 tackles for loss ... tied for the team lead with 5.0 sacks ... finished with two tackles, including 0.5 for loss, and forced one fumble at No. 4/4 Oklahoma (Sept. 1) ... posted three tackles, including 0.5 for loss, and two QB hurries in win vs. Prairie View A&M (Sept. 7) ... recorded two sacks for a loss of 13 yards vs. Washington State in the AdvoCare Texas Kickoff (Sept. 13) ... co-led team with seven tackles and recorded game-high 2.5 sacks at Tulane (Sept. 19) ... totaled two pass breakups, one tackle and one QB hurry in win at North Texas (Sept. 28) ... tallied three tackles with a half sack vs. No. 25 Cincinnati (Oct. 12) ... had a half tackle for loss and one pass breakup in win at UConn (Oct. 19) ... posted two tackles, including 0.5 for loss, and two QB hurries vs. SMU (Oct. 24) ... finished with four tackles in win at Tulsa (Nov. 23).

2018: Saw action in all 13 games ... third on the team with four sacks on the year and 6.5 tackles for loss ... finished with seven tackles, including 1.5 for loss, and one pass breakup in win against Texas Southern ... had four tackles, including two for loss, with one sack and one QB hurry in win against Tulsa ... had two QB hurries and one tackle in win at ECU ... had one sack and one forced fumble in win over No. 21/20 USF ... had one sack and one QB hurry at SMU ... had one sack for a 3-yard loss at Memphis.

2017: Appeared in nine games as a true freshman ... totaled six tackles, two of which were sacks during 2017 ... had two tackles at Tulane ... tallied three tackles and a sack for a loss of five yards in win at No. 17 USF ... notched one tackle, a sack for a loss of seven yards vs. Memphis.

High School: Three-star recruit by Rivals, Scout and 247Sports ... No. 13 linebacker in the state of Texas by Scout ... No. 61 defensive end nationally by 247Sports ... No. 76 linebacker nationally by Scout ... earned 2016 Class SA All-State honorable mention honors ... named to 2016 10-5A All-District First Team ... had 40 tackles and nine tackles for loss as a junior ... coached by James Brown ... also competed in track and field for Mansfield Timberview High School ... signed with Houston over Kansas State, Oklahoma State and Texas Tech among others.



THE COUGARS



71 MAX BANES
Houston, Texas (St. Thomas HS)

310

So.

6-5

56 LATRELL **BANKSTON**

Woodstock, Ga. (Iowa State)

DL 6-0 300 Jr.

2020: Played in eight games, making five starts at right guard ... was part of an offensive line that helped Houston rank fourth in the American in passing offense (265.8) and sixth in total offense (408.9).

2019: Appeared in 11 games ... made first career start at right guard against Memphis ... also started against Tulsa and Navy.

2018: Redshirted ... saw action in four games vs. Texas Southern, Temple, Tulane and Memphis ... blocked for an offense that finished the season ranked fifth nationally in scoring offense (43.9 points per game), seventh in total offense (512.5 yards per game), 16th passing offense (295.5 yards per game) and 24th in rushing offense (217.1 yards per game).

High School: Three-star recruit by ESPN ... No. 79 0T in the nation by ESPN ... No. 168 player in the state of Texas by ESPN ... earned Second-Team All-State honors and First-Team All-District honors as a senior ... named to YYPE Houston's 2017 Hot 100 ... named to the 2017 All-VYPE Private School First Team ... picked up 2017 St. Thomas High School Lineman of the Year honors ... finalist for the 2017 Touchdown Club of Houston Private School Lineman of the Year ... coached by Rich McGuire ... son of Houston letterman (1986-89) and 1990 Houston Oilers NFL Draft pick Joey Banes ... signed with Houston over SMU among others.

FR **PBU** Year G-GS AT Total Loss Sacks 2020 11-1 8 4.5-19 3.5-16 8 16 4.5-19 3.5-16 Career 11-1 16

Prior to Houston: Spent the 2020 season at lowa State, playing in every regular-season game, notching 16 tackles, 4.5 tackles for loss and 3.5 sacks while earning Honorable Mention Big 12 Newcomer of the Year recognition ... named the Big 12 Defensive Player of the Week for his performance against Texas, which included two timely sacks ... spent 2018-19 seasons at Hutchinson CC ... First-Team NJCAA All-American ... the 2019 Jayhawk Conference Defensive Player of the Year and first-team all-league choice ... team went 10-2 and won the Salt City Bowl ... had a monster sophomore campaign, tallying 63 tackles, 22.0 TFL and 11.5 sacks ... also had a forced fumble, fumble recovery and eight QB hurries ... led the conference and ranked third in NJCAA in TFL and was eighth in the NJCAA in sacks ... responsible for 95 yards of opponent loss yardage ... posted 16 tackles, 5.5 TFL and three sacks as a freshman.





64 DENNIS **BARDWELL** Huffman, Texas (Hargrave HS)

······ **J**······ J·····

6-6 305

Sr.

HOUSTON FOOTBALL

41 BUBBA BAXA Pasadena, Texas (Miami (Fla.))

K 6-0 210

Jr.

2020: Started six games, all at right tackle ... was part of an offensive line that helped Houston rank fourth in the American in passing offense (265.8) and sixth in total offense (408.9).

0L

2019: Played in seven games, making four starts at right guard ... earned first career start at North Texas.

2018: Appeared in eight games ... was a part of an offensive line that didn't allow a sack against Rice, Arizona, Tulsa or Navy ... blocked for an offense that finished the season ranked fifth nationally in scoring offense (43.9 points per game), seventh in total offense (512.5 yards per game), 16th passing offense (295.5 yards per game) and 24th in rushing offense (217.1 yards per game).

2017: Appeared in two regular-season games vs. Rice and ECU on the offensive line as a true freshman ... helped Houston to six rushing touchdowns and 272 yards on the ground during those two games ... was part of a line that didn't allow a sack vs. ECU.

High School: Three-star recruit by Rivals, Scout, ESPN and 247Sports ... No. 10 offensive guard in the state of Texas by Scout ... No. 54 offensive guard nationally by ESPN ... No. 110 overall player in the state of Texas by ESPN ... unanimous First-Team All-District selection as a senior ... did not give up a sack while totaling 80 pancake blocks in 10 starts ... also earned academic All-District honors as a senior ... named to 2015 District 10-4A Second Team ... team captain ... coached by Mike McEachern ... also competed in shot put and discus for the Hargrave Track & Field program ... signed with Houston over Colorado, Mississippi State and Texas Tech among others.

2020: Was Houston's kickoff specialist in all eight games ... recorded 44 kickoffs for 2,769 yards (averaged 62.9 per kickoff) ... had 30 touchbacks in 44 attempts.

Prior to Houston: Made 5-of-10 field goals as a sophomore at Miami, including career-long 50-yarder against North Carolina ... as a a freshman, delivered impressive season serving as Miami's starting kicker, finishing 9-for-12 on field goals and 45-for-46 on extra-point attempts . . . missed just one field goal inside 40 yards on season . . . averaged 61.3 yards on kickoff attempts with 41 touchbacks on 69 kickoffs ... made career debut against LSU (Sept. 2), serving as Miami's starting kicker ... connected on first field goal of career from 38 yards on first-ever attempt vs. Tigers ... finished 1-for-2 on field goals and 2-for-2 on extra-point attempts ... averaged 59.0 yards on four kickoffs with one touchback vs. Tigers ... connected in all nine extra-point attempts (9-for-9) and had seven touchbacks out of 10 kickoff attempts in win over Savannah State (Sept. 8) ... averaged 62.4 yards and had five touchbacks on eight kickoff attempts at Toledo (Sept. 15) ... connected on lone field goal attempt from 30 yards and had five touchbacks in six attempts in win over FIU (Sept. 22) ... connected on both field goal attempts in win over North Carolina (Sept. 27), hitting from 35 and 28 yards ... had four touchbacks on five kickoff attempts in win over Florida State (Oct. 6) ... went 2-for-2 on field goal attempts at Virginia (Oct 13), including career-long 47-yard effort ... hit lone field goal attempts at Virginia Tech (Nov. 17) and against Pittsburgh (Nov. 24) ... connected on only field goal attempt in New Era Pinstripe Bowl against Wisconsin (Dec. 27), converting from 33 yards.

High School: Listed as three-star prospect by ESPN.com and 247Sports.com ... rated as fourth-best kicker in nation by ESPN.com ... ranked as 126th-best prospect in the state of Texas by ESPN.com ... rated No. 14 kicker nationwide by 247Sports.com ... competed at 2017 Texas Showcase ... selected to 2018 Blue-Grey All-American Bowl in Dallas ... listed as No. 2 rated kicker in country according to Kohl's Kicking Rankings ... named first team all-district as punter in 2015.



THE COUGARS



93 ATLIAS BELL New Orleans, La. (Iowa Western CC)

280

Jr.

Year 2017	G-GS	UT	AT		Loss wa West	Sacks ern CC	INT	FF	FR	PBU
2018				at lo	wa West	ern CC				
2019 (RS)	3-0	2	1	3	-	-	-	-	-	-
2020	7-1	6	6	12	2-6	1.5-6	-	-	-	-
Career	10-1	8	7	15	2-6	1.5-6	-	-	-	

DL

2020: Made one start at defensive tackle and appeared in seven games ... recorded 15 tackles and 2.0 tackles for loss ... logged season-high three tackles in season-opening win over Tulane (Oct. 8) ... had one tackle vs. BYU (Oct. 16) ... made two stops in road win at Navy (Oct. 24) ... finished with two tackles, including 1.5 tackles for loss vs. UCF (Oct. 31) ... logged two tackles at Cincinnati (Nov. 7) ... recorded two tackles at Memphis (Dec. 12).

 $\textbf{2019:} \ \text{Appeared in three games, before taking redshirt} \ \dots \ \text{finished with two tackles at No. 4/4} \ \text{Oklahoma (Sept. 1)} \dots \ \text{had one tackle at Tulane (Sept. 19)}.$

Prior to Houston: Three-star recruit by 247Sports and Rivals ... No. 8 player in the state of lowa by 247Sports ... No. 14 junior college defensive tackle by 247Sports ... helped lead lowa Western to a 10-1 record and a win over Snow Junior College in the Graphic Edge Bowl ... saw action in all 11 games, finishing the year with 47 tackles including 12.5 tackles for loss and eight sacks ... also had two fumble recoveries, one of which was returned for a touchdown, and one forced fumble ... ranked 21st nationally among junior college players with his eight sacks ... earned honorable mention NJCAA All-America honors ... named to the first team for both All-ICCAC and NJCAA All-Region XI ... played in 11 games as a true freshman, totaling 18 tackles including 2.5 tackles for loss and 1.5 sacks ... coached by Scott Strohmeier.

High School: Played high school football at Dowling Catholic in Des Moines, Iowa ... helped lead Dowling Catholic to four consecutive Iowa state titles ... had seven tackles for Ioss, three sacks and a blocked punt as a senior in the Class 4A state championship ... earned Class 4A All-State Second Team honors as a senior ... had 28.5 tackles including 17.5 tackles for loss and eight sacks as a senior ... returned a fumble for a touchdown in the Class 4A state championship as a junior, helping to lead Dowling to a 13-0 record ... had 32.5 tackles with 15.5 tackles for Ioss and 11 sacks as a junior ... also played basketball for Dowling Catholic.



70 JORDAN **BOATMAN**

The Woodlands, Texas (College Park HS)

OL 6-6 295 Jr.

2020: Missed majority of the season, before starting the New Mexico Bowl against Hawaii at right tackle.

2019: Played in all 12 games ... earned first career start at Tulsa.

2018: Saw action vs. Texas Southern.

2017: Redshirted.





34 MULBAH **CAR** Austin, Texas (John H. Reagan HS)

RB 5-11 209 Sr.	



Year 2016

2017

2018 2019 2020

Career

8 JORDAN CARMOUCHE

Manvel, Texas (Navarro JC)

LB 6-2 230 Jr.

Year	G-GS	Rushing	Avg	TD	Lg	Rec.	Yards	TD	Lg
2016	9-0	49-206	4.2	2	38	4	37	-	18
2017	10-0	80-388	4.8	3	46	6	31	-	12
2018	11-0	66-325	4.9	2	25	1	12	-	1
2019 (R	S) 4-1	59-375	6.4	3	44	1	-5	-	0
2020	7-1	52-192	3.7	2	26	6	32	-	19
Career	41-2	306-1,486	4.9	12	46	18	107	-	19

- 2021 Doak Walker Award Watch List
- 2018 Wuerffel Trophy Watch List
 2016 Capital One Orange Bowl-FWAA Courage Award Nominee

2020: Played in seven games, making one start at running back ... had 52 carries for 192 yards and two touchdowns ... also had six receptions for 32 yards ... scored two touchdowns and finished with seven carries for 30 yards and added two catches for 21 yards in season-opener against Tulane (Oct. 8) ... recorded eight rushing attempts for 33 yards against UCF (Oct. 31) ... set season high with 49 rushing yards on eight attempts against USF (Nov. 14) ... logged six carries for 12 yards at Memphis (Dec. 12) ... picked up season-high 15 carries for 47 yards against Hawaii in the New Mexico Bowl (Dec. 24).

2019: Appeared in four games and claimed a redshirt during 2019 season ... finished the season with 59 carries for 375 yards, averaging 6.4 yards per carry ... rushed for 76 yards and one touchdown on nine carries at No. 4/4 Oklahoma (Sept. 1) ... had 31 yards on six carries at Tulane (Sept. 19) ... recorded second career 100-yard game with 136 yards on 18 carries vs. SMU (Oct. 24) ... made first career start and finished with 26 carries for 132 yards and two touchdowns at UCF (Nov. 2).

2018: Second on the team among running backs in rushing ... recorded seven carries for 41 yards in win at Rice ... had six carries for 28 yards in win against Arizona ... had 11 carries for 74 yards and one reception for 12 yards in win against Tulsa ... had seven carries for 24 yards and one touchdown in win at ECU ... had seven carries for 28 yards and one touchdown in win over No. 21/20 USF ... had five carries for 20 yards at SMU ... had 12 carries for 41 yards at Memphis.

2017: Appeared in 10 games ... finished second on the team with 388 rushing yards on 80 carries with three touchdowns ... had seven carries for 16 yards and one reception for four yards vs. Fresno State in the Hawaii Bowl ... tallied seven rushes for seven yards in win vs. Navy ... had 19 rushes for 72 yards and three receptions for 15 yards at Tulane ... tallied 29 rushing yards on eight carries and a touchdown in win vs. ECU ... had a career day in win at USF with 137 rushing yards on 18 carries with one touchdown ... totaled 67 rushing yards on nine carries in win vs. SMU ... led Houston in rushing in first appearance of 2017 vs. Rice ... totaled 59 yards on 11 rushing attempts with one touchdown with a three-yard run late in the first half ... also had one catch for 12 yards.

2016: Played in nine games ... totaled 206 yards rushing on 49 carries to accompany two touchdowns ... made Houston debut at running back in a win over Lamar and tallied 20 carries for 109 yards and a touchdown ... had 14 rushing attempts and 48 yards and a score in a win over Tulsa ... had five rushing attempts for 25 yards and one reception for eight yards in a road

High School: Three-star recruit by ESPN, Rivals, Scout and 247Sports ... No. 43 running back by ESPN ... No. 81 player in the state of Texas by ESPN ... set the Austin Independent School District career rushing record ... named to AP Texas All-State Second Team and District 26-4A MVP as a senior after running for 1,675 yards and 33 touchdowns ... named All-Central Texas First Team running back as a junior after rushing for 1,655 yards and 20 touchdowns ... rushed for 1,178 yards and seven touchdowns as a sophomore to earn district 26-4A Newcomer of the Year award .. competed in the Texas State Wrestling Championships as a sophomore ... chose Houston over Indiana, Iowa State, Nebraska, Oregon State, Purdue and Texas Tech among others ... coached by Keith Carey at John H. Reagan High School ... became a U.S. citizen on May 24, 2016 after escaping worn-torn Liberia at the age of five.

2020: Appeared in seven games and recorded four starts at MIKE line backer ... recorded 12 tacklesand 1.0 tackle for loss ... logged three tackles in first career start vs. UCF (Oct. 31) ... had seasonhigh four tackles at Cincinnati (Nov. 7) ... recorded two tackles and one TFL at Memphis (Dec. 12) ... made two tackles against Hawaii in the New Mexico Bowl (Dec. 24).

1-1

AT Total Loss

at SMU

at Navarro JC

12

2019: Played in two games before suffering a season-ending injury ... finished with three tackles at No. 4/4 Oklahoma (Sept. 1)... recorded two tackles in win vs. Prairie View A&M (Sept. 7).

 $\textbf{2018:} \ \text{Saw action in nine games} \dots \text{finished with two tackles in win against Texas Southern} \dots \text{had}$ four tackles and one pass breakup in win at ECU ... had six tackles vs. Army in the Armed Forces Bowl.

At Navarro: Played defensive end in six games ... totaled 32 tackles and four sacks while forcing one fumble.

At SMU: Played at running back for the 2016 season ... saw action in three games ... totaled 46 rushing yards on 15 carries ... received a medical redshirt to preserve a season of eligiblity.

High School: A three-star prospect ... named one of "Texas' Best" 2016 Linebackers by Dave Campbell's Texas Football Rising ... named to the Houston Chronicle Greater Houston Top 100 ... Notched 60 stops in 2015 ... played for Kirk Martin at Manvel.

39

HOUSTONFOOTBALL



THE COUGARS



20 KESEAN CARTER The Woodlands, Texas (Texas Tech)

WR 5-11 190 Jr.

Year	G-GS	Rec	Yards	Avg	TD	Long
2018			at Texas T	ech		
2019			at Texas 1	ech		
2020			at Texas 1	ech		
Career	30-7	83	831	10.0	7	22 - Lamar

Prior to Houston: In three seasons at Texas Tech, caught 83 passes for 831 yards and seven touchdowns... averaged 10.0 yards per catch in 30 games for the Red Raiders... caught 30 passes for 290 yards and four touchdowns in 2020 before his season was cut short due to a shoulder injury... finished tied for eighth in the Big 12 in receiving touchdowns in 2020 and was named All-Big 12 honorable mention ... appeared in all 12 games as a sophomore while making one start ... hauled in 27 receptions for 303 yards and two touchdowns to go along with 11 kickoff returns to the tune of 21.9 yards a return in 2019 ... in 2018, appeared in all 12 games as a true freshman with one start, which came against Kansas ... finished fifth on the team in both receptions (26) and receiving yards (238).



99 OLIVIER CHARLES-PIERRE

Laval, Quebec (New Mexico Military Institute)

DL 6-2 375 Sr.

Year	G-GS	UT	AT	Total	Loss	Sacks	INT	FF	FR	PBU
2017	at New Mexico Military Institute									
2018			at	New Me	xico Milit	ary Institu	te			
2019	12-0	6	7	13	2.5-19	1.5-16	-	-	1	-
2020	8-0	2	6	8	0.5-0	-	-	-	-	-
Career	20-0	8	13	21	3.0-19	1.5-16	-	-	1	-

2020: Appeared in all eight games ... recorded eight tackles (two solo) and 0.5 tackle for loss ... finished with one tackle against Tulane (Oct. 8) ... logged one tackle and 0.5 tackles for loss vs. BYU (Oct. 16) ... finished with one tackle in road win at Navy (Oct. 24) ... added two tackles vs. UCF (Oct. 31) ... posted one tackle at Cincinnati (Nov. 7) ... matched season high with two tackles against USF (Nov. 14).

2019: Appeared in all 12 games ... picked up 13 tackles (six solo), 2.5 tackles for loss and 1.5 sacks ... had one QB hurry vs. Washington State in the AdvoCare Texas Kickoff (Sept. 13)... recorded first career tackle with 0.5 for loss vs. No. 25 Cincinnati (Oct. 12) ... finished with two tackles in win at UConn (Oct. 19) ... posted four tackles, including 0.5 for loss, vs. SMU (Oct. 24) ... had three tackles and a half sack vs. Memphis (Nov. 16) ... recorded one tackle and one fumble recovery in win at Tulsa (Nov. 23) ... posted two tackles with one sack in season finale vs. Navy (Nov. 30).

At New Mexico Military Institute: Saw action in all nine games as a sophomore, totaling 30 tackles including 5.5 tackles for loss ... earned All-Southwest Junior College Football Conference honors ... named a 2018 preseason junior college All-American by GridironRR.com.







88 SHANE CREAMER Del Rio, Texas (Del Rio HS)

230

Sr.

6-3

Year 2017	G-GS	Rec	Yards Redshirt	Avg ed	TD	Long
2018	3-0	-	-	-	-	-
2019	12-0	2	4	2.0	-	5 - Prairie View A&M
2020	8-0	-	-	-	-	-
Career	23-0	2	4	2.0	-	5 - Prairie View A&M

2020: Appeared in eight games as a reserve tight end and on special teams.

TE

2019: Played in 12 games at tight end ... finished with two receptions for four yards ... recorded a five-yard reception in win vs. Prairie View A&M (Sept. 7)... had one reception at Tulane (Sept. 19)... pulled in a kickoff return in season finale vs. Navy (Nov. 30).

2018: Saw action vs. Arizona, Texas Southern and Temple.

2017: Redshirted.



1 NATHANIEL **DELL**Daytona Beach, Fla. (Independence CC)

WR 5-10 155 So.

Year	G-GS	Rec	Yards	Avg	TD	Long			
2018		at Alabama A&M							
2019			at Indep	endence C	C				
2020	8-8	29	428	14.8	3	54 - at Cincinnati			
Career	8-8	29	428	14.8	3	54 - at Cincinnati			

2021 Phil Steele Preseason All-American Athletic Conference Third Team
 2021 Athlon Preseason All-American Athletic Conference Fourth Team

2020: Made instant impact in first season by recording eight starts ... led team with 428 receiving yards and 29 receptions to go along with three touchdowns ... led the way with 564 all-purpose yards ... averaged 25.8 yards per kickoff return ... made debut against Tulane (Oct. 8), recording one reception for 26 yards ... picked up three catches for 37 yards and one touchdown against BYU (Oct. 16) ... made one grab for 13 yards at Navy (Oct. 24) ... finished with six catches and 88 yards with one touchdown against UCF (Oct. 31) ... Made season-long 54-yard catch at Cincinnati (Nov. 7), finshing with three receptions for 60 yards ... had three catches for 28 yards in win over USF (Nov. 14) ... tied season-high with six receptions for 64 yards at Memphis (Dec. 12) ... led team with six catches for season-high 112 receiving yards with one touchdown against Hawaii in the New Mexico Bowl (Dec. 24).

Prior to Houston: Three-star prospect by Rivals and 247Sports ... rated the No. 24 wide receiver, No. 38 prospect in Florida and No. 124 national prospect by 247Sports ... appeared in 10 games as a redshirt freshman ... Pirates leading receiver and return specialist ... hauled 52 receptions for 766 yards (76.6 yards per game) and eight touchdowns ... posted 12 kick returns for 394 yards (32.8 yards per return) and one touchdown ... also had three punt returns for 105 yards (35.0 yards per return) ... finished 2019 with 1,278 all-purpose yards ... spent 2018 season at Alabama A&M, appearing in four games before redshirting ... recorded 12 receptions for 364 yards and three touchdowns ... chose Houston over offers from Central Michigan, New Mexico State, Old Dominion and USF, among others.



Long

2 - TSU, Tulane

THE COUGARS



30 ALEXANDER **DUKE**Bellaire, Texas (Bellaire HS)

Bellaire, lexas (Bellaire HS)



G-GS

12-0

8-0

Rec

Year

2017

2018

2019

2020

89 PARKER **EICHENBERGER**Katy, Texas (Katy HS)

TE	6-3	225	Sr.

TD

Avg

0.3

Redshirted

Year 2017	G-GS	UT	AT	Total	Loss Redshirted	Sacks	INT	FF	FR	PBU
2018	-	-	-	-	-	-	-	-	-	-
2019	11-0	2	1	3	-	-	-	-	-	-
2020	8-0	2	4	6	-	-	-	-	-	-
Career	19-0	4	5	9	-	-	-	-	-	

2020: Appeared in eight games ... making six tackles and logged two quarterback hurries ... recorded one stop at Cincinnati (Nov. 7) ... had season-high five tackles against USF (Nov. 14).

2019: Played in 11 games ... made three tackles (two solo) ... recorded one tackle vs. Washington State in the AdvoCare Texas Kickoff (Sept. 13)... recorded one tackle in win at North Texas (Sept. 28) ... had one tackle at UCF (Nov. 2).

2018: Did not see action.

2017: Redshirted.

High School: Three-star recruit by Rivals, Scout, ESPN and 247Sports ... No. 14 defensive end in the state of Texas by Scout ... No. 59 defensive end nationally by 247Sports ... selected for the 0-D All-American High School Bowl ... finalist for Dave Campbell's Super Team as a senior ... had 31 tackles and four sacks as a senior ... totaled 76 tackles and 12 sacks in high school career ... named to the 2016 District 18-6A Second Team ... coached by head coach Herb Kunz ... signed with Houston over Kansas and Purdue.

Career 25-0 2 4 0.3 2 2-TSU, Tulane

2020: Appeared in all eight games, playing mostly on special teams and as a reserve tight end.

Yards

2019: Appeared in 12 games as a reserve tight end and special teams ... recorded a 13-yard kickoff return in win at North Texas (Sept. 28) ... posted one tackle vs. No. 25 Cincinnati (Oct. 12) ... recorded a two-yard kickoff return vs. SMU (Oct. 24) ... had one tackle at UCF (Nov. 2).

2018: Saw action in all 13 games ... made collegiate debut in win at Rice ... recorded first career reception with two-yard touchdown catch in win against Texas Southern ... had a two-yard touchdown reception in win over Tulane.

2017: Redshirted.

High School: Three-star recruit by Rivals, Scout, ESPN and 247Sports ... No. 8 tight end in the state of Texas by Scout ... No. 20 tight end nationally by ESPN ... No. 97 overall player in the state of Texas by ESPN ... named to 19-6A All-District First Team as a senior ... totaled 12 receptions for 152 yards and one touchdown as a senior in a run-heavy offense ... named to 2016 19-6A All-District Second Team as a junior ... coached by Gary Joseph ... signed with Houston over Illinois, Tulsa and UNLV among others.



#GOCOOGS



15 JAYLEN ERWIN Charlotte, N.C. (UCLA)

Charlotte, N.C. (UCLA)

WD 5.4

5-11

180

Sr.

Year	G-GS	Rec	Yards	Avg	TD	Long
2017			at Hutchi	nson CC		
2018			at Hutchi	nson CC		
2019			at UCLA*			
2020			at UCLA*			
Career*	14-10	33	361	10.9	2	39 - at Cincinnati (2019)

Prior to Houston: Played in 14 career games at UCLA ... saw action in two games - at Colorado and versus California in 2020 ... caught one pass for 22 yards at Colorado ... in 2019, saw action in all 12 games, with 10 starts ... caught at least one pass in each game ... led the team with a season-best seven catches against Arizona for 63 yards ... made multiple catches in 10 games ... scored touchdowns against Oklahoma and Cal ... was a three-star recruit according to 2475ports ... played two seasons at Hutchinson CC ... in 2018, he made 21 catches for 436 yards and six touchdowns ... in 2017, caught 24 passes for 429 yards and eight touchdowns ... named All-KICCC All-Conference in both 2017 and 2018 ... attended Ardrey Kell HS in Charlotte, North Carolina ... as a senior, he caught 51 passes for 804 yards and seven touchdowns ... made 32 receptions for 669 yards and three touchdowns as a junior ... three-time all-conference selection ... also lettered in track and field (relays and sprints).



75 JACK FREEMAN Midlothian, Texas (Heritage HS)

0L 6

6-3

295

So.

2020: Played in six games and made five starts at center ... was part of an offensive line that helped Houston rank fourth in the American in passing offense (265.8) and sixth in total offense (408.9)

2019: Played in nine games and made seven starts at center.

2018: Redshirted ... saw action vs. Texas Southern.

High School: Two-star recruit by Rivals and 247Sports ... 2016 Class 4A First Team All-State ... had 73 knockdowns with no sacks allowed as a junior ... 2017 6-4A First Team All-District ... named Heritage's offensive line MVP in 2016 and 2017 ... academic all-district in both 2016 and 2017 ... coached by head coach Lee Wiginton.



THE COUGARS



26 ELIJAH GOODEN

Boling, Texas (Boling HS)

LB 6-1 215 Jr.



80 DEKALEN GOODSON

Tyler, Texas (John Tyler HS)

TE	6-2	240	So.

Year	G-GS	UT	AT	Total	Loss	Sacks	INT	FF	FR	PBU
2017	10-0	2	2	4	-	-	-	-	-	-
2018	13-0	10	4	14	1.5-12	1-9	-	2	-	-
2019 (RS)	1-0	1	-	1	-	-	-	-	-	-
2020	2-0	2	-	2	-	-	-	-	-	-
Career	26-0	15	6	21	1.5-12	1-9	-	2	-	-

2020: Played in two games on special teams ... saw action against Memphis (Dec. 12) and Hawaii (Dec. 24).

2019: Saw action in one game, before suffering season-ending injury ... finished with one tackle at Oklahoma (Sept. 1).

2018: Saw action in all 13 games ... second on the team with seven special teams tackles ... finished with four tackles with one sack, two QB hurries and one forced fumble in win against Tulsa ... had one tackle, including a half tackle for loss, in win at Navy ... had three tackles in win over No. 21/20 USF ... had two tackles and one forced fumble against Temple.

2017: Appeared in 10 games as a true freshman ... had a tackle vs. Memphis ... made first career appearance vs. Texas Tech and finished with one tackle.

High School: Three-star recruit by ESPN and 247Sports ... No. 96 running back nationally by ESPN ... led Boling to the 2016 Texas Class 3A Division II state championship ... ran for 1,217 yards and 19 touchdowns as a senior with four receptions for 84 yards and one touchdown... also had 70 tackles, eight sacks and one interception ... closed out career with 3,665 rushing yards and 50 touchdowns along with eight receptions for 202 yards and three touchdowns... defensively, finished career with 149 total tackles, 18 sacks and two interceptions ... received honorable mention Class 3A All-State honors in 2015 and 2016 ... named to 2016 13-3A All-District First Team ... coached by Stephen Dorr ... also competed in track and field and powerlifting for Boling ... finished eighth in the 200-meter dash at the 2017 Class 3A State Championships with a PR of 22.20 ... earned honorable mention All-State honors in track & field in 2017 ... finished sixth in the 200-meter dash at the 2015 Class 3A State Championships with a time of 22.29 ... won the 2017 THSPA Div. III 220-lb. powerlifting championship with a 1,725 lbs., the most of any 220 lb. lifter in any division ... qualified for the 2015 Texas High School Powerlifting Association state meet ... signed with Houston over SMU among others.

Year	G-GS	Rec	Yards	Avg	TD	Long
2018			Redshirte	d		
2019	1-0	-	-	-	-	-
2020	8-0	-	-	-	-	-
Career	9-0	-	-	-	-	-

2020: Played in eight games at tight end ... did not record a reception.

2019: Appeared in one game as a reserve linebacker ... moved to tight end during the offseason.

2018: Redshirted.

High School: Three-star recruit by Rivals and 247Sports ... totaled 144 tackles including 33 tackles for loss and 21 sacks in his career ... also broke up five passes while recovering two fumbles and forcing another ... had 42 tackles including six sacks as a senior ... junior season saw Goodson total 70 tackles with 20 tackles for loss and 11 sacks ... totaled 32 tackles including six sacks as a sophomore ... the latest Houston player in the John Tyler HS pipeline following in the footsteps of Tyus Bowser of the Baltimore Ravens and Greg Ward Jr. of the Philadelphia Eagles along with current Cougars Braylon Jones and Bryson Smith ... signed with Houston over Colorado State, Mississippi State and SMU among others ... coached by Ricklan Holmes.





23 ART GREEN
Chesterfield, Mo. (Hutchinson CC)

Chesterneia, Mo. (Hutthinson CC)

210

Jr.

6-2

Year	G-GS	UT	AT	Total	Loss	Sacks	INT	FF	FR	PBU
2018	at Hutchinson CC									
2019				at H	lutchinso	n CC				
2020	8-0	8	2	10	-	-	-	-	-	2
Career	8-0	8	2	10	-	-	-	-	-	2

2020: Appeared in eight games at cornerback ... made 10 tackles (eight solo) with two pass deflections ... made collegiate debut vs. Tulane (Oct. 8), finishing with one pass breakup ... recorded one tackle against BYU (Oct. 16) ... picked up two tackles against Navy (Oct. 24), UCF (Oct. 31), Cincinnati (Nov. 7) and USF (Nov. 14) ... posted one tackle in the New Mexico Bowl vs. Hawaii (Dec. 24).

Prior to Houston: Three-star recruit from Hutchinson (Kan.) Community College, is ranked the No. 5 JUCO cornerback in the 2020 class by 247Sports ... recorded eight interceptions in 18 games played at Hutchinson ... as a sophomore, he logged 13 tackles and finished with five pass breakups and two interceptions ... recorded a team-high six interceptions during his freshman season in 2018, finishing with six pass deflections and logging 19 tackles in eight games ... chose Houston over offers from Arkansas, Arkansas State, Illinois, Iowa State and Tennessee, among others.



17 SETH **GREEN**

Woodbury, Minn. (Minnesota)

Year	G-GS	Rec	Yards	Avg	TD	Long
2017			at Minne	sota		
2018			at Minne	sota		
2019			at Minne	sota		
2020			at Minne	sota		
Career	33-2	6	83	13.8	0	31 - at Nebraska (2018)

• Academic All-Big Ten (2020)

Prior to Houston:

2020: Competed in seven games during final season at Minnesota ... rushed for seven yards and two touchdowns, caught three passes for 38 yards and completed one pass for 20 yards.

2019: Played in 12 games ... rushed 29 times for 99 yards and five touchdowns and also caught one pass for eight yards .. lone completion was a 1-yard touchdown pass (third of his career) to Bryce Witham in the Outback Bowl.

2018: Was utilized as a wildcat quarterback and receiver ... rushed 76 times for 282 yards (had only one negative rush all season) and eight touchdowns ... completed 4-of-5 passes for 36 yards and two touchdowns and also threw for a successful 2-point conversion ... caught two passes for 37 yards.

2017: Played in one game as he made his Minnesota and collegiate debut as a reserve at quarterback against Middle Tennessee.

High School: Enrolled at Minnesota in January 2016 and participated in spring practice ... attended Allen High School in Allen, Texas ... helped lead the Eagles to a 14-1 record and a berth in the state championship game ... completed 81 passes for 1,481 yards and 19 touchdowns and rushed 99 times for 865 yards and 10 scores ... coached by Tom Westerberg at Allen ... played three years at East Ridge High School in Woodbury, Minn., before his family moved to Texas ... as a junior, led Raptors to a 9-2 record as a junior and to the state quarterfinals ... completed 142 passes for 1,850 yards and 20 touchdowns and also rushed 107 times for 551 yards and five scores ... named All-Metro Second Team ... as a sophomore, completed 86 passes for 1,223 yards and 13 touchdowns and rushed 53 times for 182 and two scores as team went 8-2 ... as a freshman, completed 75 passes for 1,243 yards and 10 touchdowns ... rushed 47 times for 98 yards and three scores as team finished with a 5-4 record ... coached by Mike Pendino at East Ridge, where he also played basketball ... ranked as a four-star recruit by Scout and ESPN, while Rivals and 247 Sports gave him three stars ... Scout tabbed him as the No. 4 quarterback in Texas and as the No. 23 quarterback in his class ... 247 Sports listed him as the No. 10 dual-threat quarterback and ESPN had him as the No. 15 dual-threat quarterback ... Rivals had him as the No. 50 recruit in Texas, while 247 Sports had him at No. 53 and ESPN has him at No. 66.



THE COUGARS



92 LOGAN HALL Belton, Texas (Belton HS)

DL	6-6	260	Jr.

4 TA'ZHAWN HENRY Houston, Texas (Texas Tech)

Year	G-GS	UT	AT	Total	Loss	Sacks	INT	FF	FR	PBU
2018	13-1	9	5	14	3-7	-	-	1	-	-
2019	12-3	6	8	14	2-8	0.5-3	-	-	-	-
2020	8-7	9	14	23	2-4	1.0-2	-	-	-	1
Career	33-11	26	25	51	7-19	1.5-5	-	1	-	1

Year G-GS Rushing Avg TD Yards TD Lg La 2018 at Texas Tech 2019 at Texas Tech 2020 Redshirted Career 20-7 161-681 4.2 11 23 20

• 2021 Phil Steele Preseason All-American Athletic Conference Third Team

2020: Appeared in eight games, making seven starts on Houston's defensive line ... recorded 23 tackles (nine solo), 2.0 tackles for loss and one sack ... also had three quarterback hurries ... had four tackles and 0.5 tackles for loss against Tulane (Oct. 8) ... made one stop and logged one quarterback hurry vs. BYU (Oct. 16) ... finished with four tackles, 1.5 tackles for loss and one sack at Navy (Oct. 24) ... logged one tackle vs. UCF (Oct. 31) ... posted four tackles at Cincinnati (Nov. 7) ... finished with season-high six tackles against USF (Nov. 14) ... recorded three tackles vs. Hawaii in the New Mexico Bowl (Dec. 24).

2019: Played in 12 games, making three starts at defensive tackle ... logged 14 tackles (six solo), 2.0 tackles for loss and 0.5 sack with two pass breakups ... had one tackle vs. Washington State in the AdvoCare Texas Kickoff (Sept. 13) ... recorded one tackle in win at North Texas (Sept. 28) ... blocked a field goal and recorded a half sack vs. No. 25 Cincinnati (Oct. 12) ... finished with three tackles, including 1.0 for loss, at UCF (Nov. 2) ... posted four tackles, including 0.5 for loss, vs. Memphis (Nov. 16) ... had one tackle in win at Tulsa (Nov. 23).

2018: Saw action in all 13 games as a true freshman, starting the Armed Forces Bowl vs. Army ... made collegiate debut in win at Rice ... had one tackle in win against Arizona ... had a tackle for loss and one QB hurry in win against Texas Southern ... had two tackles in win over No. 21/20 USF ... had five tackles, including one for loss, and one forced fumble at SMU ... had two tackles against Temple ... had one tackle for loss in win over Tulane.

High School: Three-star recruit by 247Sports ... No. 102 defensive end by 247Sports ... two-year starter for Belton after moving in sophomore year from Oklahoma ... recorded 38 solo tackles, 16 assisted tackles and 10 tackles for loss as a senior ... received All-District honors in 2016 ... finished high school career with 106 tackles, 14 tackles for loss and five sacks ... signed with Houston over Colorado State, Toledo and Tulsa among others ... coached by Sam Skidmore.

• 2021 Athlon Preseason All-American Athletic Conference Fourth Team

2020: Did not see action after transferring from Texas Tech.

Prior to Houston: Spent two seasons with the Red Raiders ... rushed for 681 yards and 11 touchdowns in his two seasons with the Red Raiders, while recording 44 career receptions for 283 yards and one touchdown ... as a sophomore, led the Big 12 in kickoff return average (24.5) and ranked 25th in the FBS ... was the Red Raiders' leader in all-purpose yards per game in 2019, averaging 88.4 yard per contest ... finished with 340 rushing yards and three touchdowns on the ground in 2019, while adding 22 catches for 138 yards ... finished with 341 rushing yards and eight touchdowns as a freshman, leading Texas Tech in rushing attempts and touchdowns ... his eight rushing touchdowns ranked ninth in the Big 12 in 2018 ... best performance of the season came against the Cougars in 2018, rushing for a career-high 111 yards on 24 carries and four touchdowns, while adding a career-best seven receptions and 42 receiving yards.

High School: Attended Lamar High School in Houston and rushed for over 3,300 yards and added 42 touchdowns in three seasons ... as a junior, Henry recorded 1,374 rushing yards and 13 touchdowns to earn District 18-6A Offensive MVP.



30 JAKE HERSLOW

Virginia Beach, Va. (Old Dominion)

WR 6-0 176 Sr.

Year	G-GS	Rec	Yards	Avg	TD	Long
2016 (RS)			at Old Do	minion		
2017			at Old Do	minion		
2018			at Old Do	minion		
2019			at Old Do	minion		
2020			at Old Do	minion		
Career	30-2	11	109	9.9	-	28 - at Virginia (2019)

Prior to Houston: Played three seasons at Old Dominion (2017-19) ... Old Dominion did not compete in 2020 ... appeared in 30 career games with 11 receptions for 109 yards ... also saw time on special teams, recording 15 tackles over three seasons ... in high school, earned all-conference honors at Cox High School in Virginia Beach, Va. ... Played in the 757 Under Armour All-Star Game.



19 ALEX HOGAN

Houston, Texas (Texas Tech)

CB 5-11 190 Jr.

Year	G-GS	UT	AT	Total	Loss	Sacks	INT	FF	FR	PBU
2019				at Te						
2020				at Te	xas Tech					
Career	18-3	14	2	16	-	-	1-24	-	-	-

Prior to Houston: Spent two seasons at Texas Tech, appearing in 18 games ... appeared in all 10 games with three starts at cornerback in 2020 ... recorded eight tackles on the year to go along with an interception and four pass breakups ... one of two Red Raiders with an interception in 2020 ... chipped in on special teams as one of Texas Tech's kick returners, averaging 16.0 yards over his seven attempts ... appeared in eight games overall - all in Big 12 play - either on special teams or in the secondary ... in 2019, was one of four true freshmen on the defensive side of the ball to appear in five or more games ... totaled eight tackles on the season (seven solo) with two pass hreakups



THE COUGARS



5 HASAAN **HYPOLITE**

Fresno, Texas (Colorado)

S 5-11 205

So.

Year 2018 (RS)	G-GS	UT	AT		Loss Colorado	Sacks	INT	FF	FR	PBU
2019	-	-	-	-	-	-	-	-	-	-
2020	8-5	17	13	30	2.0-5	-	1	-	-	2
Career	8-5	17	13	30	2.0-5	-	1	-	-	2

2020: Appeared in eight games and made five starts at safety ... was third on the team with 30 tackles (17 solo) ... also tied for the team lead with one interception ... logged five tackles and 1.0 tackles for loss in season-opening win over Tulane (Oct. 8) ... made one stop against BYU (Oct. 16), Navy (Oct. 24) and UCF (Oct. 31) ... earned first career interception and picked up two tackles at Cincinnati (Nov. 7) ... finished with three tackles against USF (Nov. 14) ... posted seven tackles, including a tackle for loss at Memphis (Dec. 12) ... set season high with 10 tackles and added a pass deflection against Hawaii in the New Mexico Bowl (Dec. 24).

2019: Sat out after transferring from Colorado.

2018: Appeared in one game before taking a redshirt at Colorado ... made collegiate debut registering three plays in season opener vs. Colorado State.

High School: 3-star recruit ... three-time All-District selection ... First-Team All-District selection at safety as a junior and senior at Hightower High School ... ranked No. 71 athlete on the Houston Chronicle's Class of 2018 Top 100 High School Football recruits ... Hurricanes went 5-5 as a senior, 5-5 as a junior and 10-1 as a sophomore, losing to Friendswood in the UIL 6A D2 Bidistrict Round ... as a junior, posted 72 tackles, 13 for losses, had four pass breakups and three forced fumbles ... also competed in the long jump with the track and field program and had a PR leap of 17-0.

Personal: Son of Hasaan Hypolite and Terrance Lynette Gipson ... older brother, Ortavious Hypolite, played football at Stephen F. Austin from 2010-13 ... uncle, Mark Roman, played collegiately at LSU and 10 seasons in the NFL for the 49ers, Packers and Bengals, recording 542 total tackles, eight sacks, 39 passes defended, six interceptions and four forced fumbles.



72 TANK JENKINS

Montgomery, Ala. (Texas A&M)

OL

6-3

335

So.

2020: Did not any playing time ... member of the scout team.

2019: Did not see any action at Texas A&M as a redshirt freshman.

2018: Redshirted.

High School: Coached by Smitty Grider at Park Crossing High School in Montgomery, Ala. ... name a first-team Class 6A all-state selection by the Alabama Sports Writers Association in 2017 ... listed as a four-star prospect and a top-10 player in the state of Alabama by all-three national recruiting services.







73 CAM'RON JOHNSON Houston, Texas (Shadow Creek HS)

iouston, lexas (Shadow Cleek 115)

OL 6-4 305 R-Fr.

44 D'ANTHONY **JONES**

Lawndale, Calif. (Long Beach City College)

DL 6-2 270 Jr.

2020: Made one appearance ... saw action as a reserve against USF (Nov. 14).

2019: Redshirted

High School: Three-star prospect by ESPN, Rivals and 247Sports ... No. 160 player in the state of Texas by 247Sports ... helped lead Shadow Creek to the 2018 Class 5A Division I state title game in the program's first year of existence ... earned 2018 AP Class 5A Second Team All-State honors ... named to Houston Chronicle's All-Greater Houston First Team in 2018 ... graded above 90 percent as a senior with 63 pancake blocks and 82 knockdowns ... team captain ... coached by Brad Butler ... also competed in track & field at Shadow Creek ... chose Houston over Arizona, Colorado and Texas Tech among others.

Year	G-GS	UT	AT	Total	Loss	Sacks	INT	FF	FR	PBU
2019				at L	ong Bead	h City Coll	ege			
2020	4-0	7	2	9	1.5-4	1.0-2	-	-	-	-
Career	4-0	7	2	9	1.5-4	1.0-2	-	-	-	-

2020: Made four appearances ... logged nine tackles (seven solo), 1.5 tackles for loss and one sack ... posted four tackles and 0.5 tackles for loss vs. Tulane (Oct. 8) ... also appeared against BYU (Oct. 16) ... earned first career sack and recorded four tackles vs. UCF (Oct. 31) ... made one stop at Cincinnati.

Prior to Houston: Three-star recruit by 247Sports ... ranked as No. 6 JUCO OLB prospect and No. 99 overall in 247Sport's JUCO rankings ... recorded 62 tackles, 10.5 sacks and five interceptions during the 2019 season at Long Beach City College ... earned CCCFCA All-America first team honors ... also named to the Region III All-California team ... was named the National Northern League's Defensive Player of the Year ... played at Leuzinger High School ... chose Houston over Boise State, Hawaiî and New Mexico among others.



THE COUGARS



8 MARCUS JONES Enterprise, Ala. (Troy)

CB 5-8 185 Sr.

Year 2017 2018	G-GS	UT	AT	Total	Loss at Troy at Troy	Sacks	INT	FF	FR	PBU
2019	-	-	-	-	-	-	-	-	-	-
2020	7-7	18	6	24	2.0-3	-	1-22	-	-	5
Career	7-7	18	6	24	2.0-3	-	1-22	-	-	5

- 2021 Jim Thorpe Award Watch List
- 2021 Chuck Bednarik Award Watch List
- 2021 Phil Steele Preseason All-America First Team (Punt Returner)
- 2021 Walter Camp Foundation Preseason All-America First Team (Kick Returner)
- 2021 Dave Campbell's Preseason All-Texas First Team (Cornerback)
- 2021 Athlon American Athletic Conference First Team (Cornerback & Punt Returner)
- 2020 Phil Steele All-America First Team (Punt Returner)
- 2020 FWAA All-America First Team (Punt Returner)
- 2020 CBS/247Sports All-America First Team (Punt Returner)
- 2020 PFF All-America Fourth Team (Cornerback)
- 2020 American Athletic All-Conference First Team (Return Specialist)
- American Special Teams Player of the Week (Nov. 16, 2020)
- 2017 Phil Steele All-America Third Team (Kickoff Returner)
- 2017 FWAA Freshman All-America (Kickoff Returner)
- 2017 ESPN Freshman All-America (Kickoff Returner)
- 2017 All-Sun Belt Second Team (Return Specialist & All-Purpose)
- 2017 Sun Belt Freshman of the Year

2020: Earned first-team All-America honors from the FWAA, Phil Steele Magazine and CBS/247Sports as a punt returner ... also was a fourth-team All-American by Pro Football Focus as a cornerback ... named to The American's All-Conference First Team as a return specialist ... led the FBS and The American in punt return average (19.8) on 17 returns for 337 yards and one touchdown ... also led the FBS in punt return yards (337) ... ranked fourth in Houston singleseason history in punt return yards and punt return average ... was the only player in the FBS to have two games with at least 100 punt return yards ... made seven starts at cornerback, finishing with 24 tackles (18 solo), 2.0 tackles for loss, one interception and five pass breakups ... recorded five kickoff returns for 102 yards (20.4 average) ... made immediate impact in season-opening win over Tulane (Oct. 8), with seven punt returns for 108 yards ... logged seven tackles in road win at Navy (Oct. 24) ... made three tackles against UCF (Oct. 31) ... posted seven tackles at Cincinnati (Nov. 7) and recorded two punt returns for 46 yards ... picked up 72-yard punt return against USF (Nov. 14) and finished with four punt returns for 145 yards (36.3) along with one tackle ... was named The American's Special Teams Player of the Week for his performance vs. USF ... was the first UH player to record a punt return touchdown inside TDECU Stadium ... had five tackles and recorded one interception at Memphis (Dec. 12) ... made one stop and added two punt returns for 20 yards vs. Hawaii in the New Mexico Bowl (Dec. 24).

2019: Sat out 2019 season after transferring from Troy.

At Troy: Became Troy's second All-American since moving to the FBS level as a true freshman in 2018 when named to Phil Steele's All-America Third Team as a kick returner ... also named to the ESPN and FWAA Freshman All-America Teams ... named the Sun Belt Conference Freshman of the Year ... named to the All-Sun Belt Second Team as both a return specialist and an all-purpose player in 2017 ... set the Troy single-season record and tied the Troy career record with three kickoff returns touchdowns ... tied the NCAA record with two kick return touchdowns in a game against Coastal Carolina ... added a 99-yard return for a touchdown in Troy's Sun Belt titleclinching win at Arkansas State ... returned 29 kicks for 879 yards ... 30.31 average ranks as the third-best in Troy's single-season history ... returned an interception 100 yards for a touchdown vs. Arkansas State; longest interception return and just the fourth 100-yard play in Troy's FBS history ... picked off a fourth-quarter pass and recorded a career-high eight tackles in Troy's win at No. 22 LSU, which snapped the Tigers' 49-game non-conference home winning streak ... finished fifth on the team with 49 tackles (34 solo), two tackles for loss and six pass break ups ... returned 14 punts for 115 yards ... tied for first in the Sun Belt and second nationally with three 90-plus yard all-purpose plays ... four all-purpose plays of 80-plus yards ranked fourth nationally ... named All-Sun Belt First Team as a return specialist and Second Team as a defensive back as a sophomore in 2018 ... second in the Sun Belt averaging 25.6 yards per kickoff return, including a 96-yard return for a touchdown against Coastal Carolina ... allowed a catch against him on just 52.8 percent of targets (19-of-36) ... broke up nine passes with a season-high three in the opener against Boise State.

High School: Three-star recruit by ESPN and Rivals ... named to the Alabama Sports Writers Association 7A All-State First Team as a senior ... helped lead Enterprise to an 11-2 record and a berth in the second round of the Alabama 7A Playoffs ... named to the AL.com Super All-State Team following senior season ... recorded 27 tackles and five interceptions ... also returned three punts for a touchdown and one kickoff for a touchdown ... added a receiving touchdown and fumble return for a touchdown ... as a junior, recorded 50 tackles, three interceptions, three tackles for loss, a forced fumble and eight pass break ups; returned one interception for a touchdown ... also played basketball for the Wildcats.





39 SHAUN LEWIS Houston, Texas (Westfield HS)

CB 6-0 180 Jr.

Year 2017	G-GS	UT	AT		Loss edshirted		INT	FF	FR	PBU
2018	13-0	1	3	4	-	-	-	-	-	-
2019	12-3	16	8	24	-	-	1-0	-	-	8
2020	8-1	4	-	4	-	-	-	-	1	2
Career	33-4	21	11	32	-	-	1-0	-	1	10

2020: Played in seven of Houston's eight games ... earned the start at cornerback against No. 14 BYU (Oct. 16) ... registered four tackles and two pass breakups on the season ... recovered one fumble as part of kickoff unit against USF (Nov. 14) ... recorded a season-high two tackles at No. 6 Cincinnati (Nov. 7).

2019: Made three starts and played in 12 games at cornerback ... logged 24 tackles and one interception ... finished with three tackles and one interception in win vs. Prairie View A&M (Sept. 7) ... had two tackles vs. Washington State in the AdvoCare Texas Kickoff (Sept. 13) ... co-led team with seven tackles at Tulane (Sept. 19) ... recorded one tackle in win at UConn (Oct. 19) ... led team with seven tackles and three pass breakups vs. SMU (Oct. 24) ... made first career start and finished with one tackle and two pass breakups at UCF (Nov. 2) ... posted two tackles and one pass breakup vs. Memphis (Nov. 16) ... had one tackle in win at Tulsa (Nov. 23).

2018: Saw action in nine games as a true freshman ... fourth on Houston squad with six special teams tackles ... made collegiate debut in win against Arizona ... recorded one tackle at Texas Tech and in wins against Texas Southern and Tulsa ... had one tackle against Temple ... had two tackles in win over Tulane ... had two tackles vs. Army in the Armed Forces Bowl.

2017: Redshirted.



84 COLE **MCGOWAN**

Magnolia, Texas (Magnolia HS)

Rec	Yards	Avg	TD	Long
-	-	-	-	-

WR | 5-11 | 187 | Sr.

Year	G-GS	Rec	Yards	Avg	TD	Long
2018	1-0	-	-	-	-	-
2019	12-0	2	5	2.5	-	8 - at Tulane
2020	6-0	1	12	12.0	-	12 - BYU
Career	19-0	3	17	5.7	-	12 - BYU

2020: Appeared in six games including the final four of the season ... finished with one reception for 12 yards, coming against No. 14 BYU (Oct. 16).

2019: Appeared in 12 games ... caught two passes for five yards ... hauled in first career reception at Oklahoma (Sept. 1) ... recorded first career tackle in win vs. Prairie View A&M (Sept. 7) ... posted one tackle vs. Washington State in the AdvoCare Texas Kickoff (Sept. 13) ... finished with an eight-yard reception and one tackle at Tulane (Sept. 19) ... had one tackle at Tulane (Sept. 19) ... recorded one tackle vs. No. 25 (incinnati (Oct. 12) ... had one tackle in win at UConn (Oct. 19) ... recorded ablocked punt in the end zone for a touchdown and had one tackle vs. Memphis (Nov. 16).

2018: Saw action vs. Texas Southern.



THE COUGARS



26 JA'KORI MORGAN Houston, Texas (Clear Lake HS)

IR 6-2 210 So.

A CONTRACTOR OF
THE RESERVE OF THE PERSON NAMED IN
The same of the sa

77 KEENAN MURPHY Crosby, Texas (Crosby HS)

OL 6-3 298 Sr.

Year	G-GS	UT	AT	Total	Loss	Sacks	INT	FF	FR	PBU	
2018 (RS)	1-0	-	-	-	-	-	-	-	-	-	
2019	11-0	-	2	2	-	-	-	-	-	-	
2020	3-0	-	1	1	-	-	-	-	-	-	
Career	15-0	-	3	3	-	-	-	-	-	-	

2020: Appeared in three games ... registered three tackles ... capped season with solo stops in consecutive games against Memphis (Dec. 12) and Hawai'i at the New Mexico Bowl (Dec. 24).

2019: Recorded one tackle in win at North Texas (Sept. 28) ... added one tackle vs. No. 25 Cincinnati (Oct. 12).

2018: Redshirted ... saw action vs. Texas Southern.

High School: Three-star recruit by Rivals, 247Sports and ESPN ... named to VYPE Houston's 2017 Hot 100 ... had 137 receptions for 2,040 yards and 17 touchdowns in his high school career ... also had 17 rushing attempts for 229 yards (13.5 yards per rush) and two touchdowns ... had 41 receptions for 621 yards and eight scores his senior year ... earned 2016 and 2017 24-6A First Team All-District honors ... signed with Houston over Kansas State, Oregon State and Utah among others ... coached by head coach Larry McRae.

2020: Started all eight games at left guard ... was a part of an offensive line that helped Houston rank fourth in the American in passing offense (265.8) and sixth in total offense (408.9) ... as starting left guard, paved way for Cougars to rush for 319 yards, the most in the Dana Holgorsen era, and three touchdowns in win against USF (Nov. 14).

2019: Appeared in all 12 games, making seven starts ... six of seven starts came at left guard ... started at center at Tulsa (Nov. 23)

2018: Saw action in all 13 games on the offensive line ... made first career start at left guard against USF ... was a part of front that didn't allow a sack against Rice, Arizona, Texas Southern, Tulsa or Navy ... blocked for an offense that finished the season ranked fifth nationally in scoring offense (43.9 points per game), seventh in total offense (512.5 yards per game), 16th passing offense (295.5 yards per game) and 24th in rushing offense (217.1 yards per game).

2017: Appeared in two regular-season games vs. Rice and ECU on the offensive line as a redshirt freshman ... helped Houston to six rushing touchdowns and 272 yards on the ground during those two games ... was part of a line that didn't allow a sack vs. ECU.

High School: Three-star recruit by ESPN, Rivals, Scout and 247Sports ... No. 5 center by Scout ... three-time unanimous selection to All-District First Team ... received honorable mention AP All-State honors in both 2014 and 2015 ... named to the Houston Chronicle's 2016 Top 100 list ... ranked the No. 48 player in the Houston area by VYPE Houston ... started 39 games over career and helped lead Crosby to 34-5 record over that span ... graded out at 92 percent with 100 over pancake blocks in career ... chose Houston over Colorado, Memphis, Missouri and Texas Tech among others ... coached by Jeff Riordan at Crosby High School.





3 DONAVAN **MUTIN**

Spring, Texas (Klein Collins HS)

6-0 LB 230 Jr.

G-GS	UT	AT				INT	FF	FR	PBU
			R	Redshirted	d				
-	-	-	-	-	-	-	-	-	-
10-0	2	5	7	-	-	-	-	1	-
12-12	35	26	61	4.5-6	-	1-38	-	-	1
3-3	16	6	22	2.0-2	1.0-1	-	-	-	-
25-15	53	37	90	6.5-8	1.0-1	1-38	-	1	1
	- 10-0 12-12 3-3	10-0 2 12-12 35 3-3 16	10-0 2 5 12-12 35 26 3-3 16 6	10-0 2 5 7 12-12 35 26 61 3-3 16 6 22	Redshirter 10-0 2 5 7 - 12-12 35 26 61 4.5-6 3-3 16 6 22 2.0-2	Redshirted	Redshirted	Redshirted	Redshirted

2021 Phil Steele Preseason All-American Athletic Conference Third Team

• 2021 Athlon Preseason All-American Athletic Conference Fourth Team

2020: Team captain who started first three games of season before missing final five games due to injury ... registered 22 tackles, two tackles for loss, one sack in three games ... logged a career-high and team-best 10 tackles against No. 14 BYU (Oct. 16) ... produced eight tackles including six solo stops at Navy (Oct. 24) ... made four stops in the season opener against Tulane (Oct. 8).

2019: Started all 12 games at MIKE linebacker ... was third on the team with 61 total tackles (35 solo), 4.5 tackles for loss and one interception ... finished with six tackles, including 1.0 for loss, at No. 4/4 Oklahoma (Sept. 1) ... recorded three tackles in win vs. Prairie View A&M (Sept. 7) ... totaled eight tackles, with 0.5 for loss, and one QB hurry vs. Washington State in the AdvoCare Texas Kickoff (Sept. 13) ... posted four tackles at Tulane (Sept. 19) ... tallied three tackles and two QB hurries in win at North Texas (Sept. 28) ... had five tackles, including 0.5 for loss, vs. No. 25 Cincinnati (Oct. 12) ... recorded first career interception and had four tackles in win at UConn (Oct. 19) ... posted five tackles and also had a 12-yard rush on a fake punt vs. SMU (Oct. 24) ... finished with four tackles at UCF (Nov. 2) ... had three tackles vs. Memphis (Nov. 16) ... turned in seven tackles, including 1.0 for loss, and one QB hurry in win at Tulsa (Nov. 23) ... finished with nine tackles, including 1.5 for loss, in season finale vs. Navy (Nov. 30).

2018: Saw action in eight games ... was a part of an offensive line that didn't allow a sack against Rice, Arizona or Navy ... blocked for an offense that finished the season ranked fifth nationally in scoring offense (43.9 points per game), seventh in total offense (512.5 yards per game), 16th passing offense (295.5 yards per game) and 24th in rushing offense (217.1 yards per game).

2017: Did not play.

2016: Redshirted.



28 THABO MWANIKI

Denton, Texas (Oklahoma State)

5-11 190 Jr.

Year	G-GS	UT	AT	Total	Loss	Sacks	INT	FF	FR	PBU
2017										
2018										
2019				d						
2020	8-3 25 8 33 1.0-1 -							-	-	3
Career	8-3	25	8	33	1.0-1	-	1-0	-	-	3

• 2017 Russell Okung Award (Oklahoma State's Outstanding Newcomer)

2020: Appeared in all eight games and made three starts at field safety, coming in the final three contests ... finished second on the team with 33 tackles ... notched two pass breakups and one tackle for loss ... recorded second career interception, coming at Navy (Oct. 24) ... produced a season-high seven tackles against USF (Nov. 14) ... added six stops against Tulane (Oct. 8) and UCF (Oct. 31) ... capped the season with four tackles, including a tackle for loss at the New Mexico Bowl (Dec. 24).

At Oklahoma State: Appeared in 20 games, making six starts for the Cowboys ... totaled 39 tackles, with one tackle for loss, one interception and one pass breakup ... in 2018, started first four games for OSU ... was the only true freshman to start for the Pokes in 2017.

High School: Played at Denton Guyer High School, filling a versatile roll as a defense back, linebacker, ball carrier, wide receiver and quarterback ... as a senior, recorded 64 tackles, nine passes defended and an interception on defense while totaling 243 rushing yards and four touchdowns on 43 carries, 261 receiving yards and one touchdown on 16 receptions and 63 passing yards with zero interceptions on 9-of-15 passing on offense ... named to 6-6A All-District Second Team at safety as a senior despite covering such a wide range of responsibilities on the team ... junior numbers included 61 total tackles, 14 tackles for loss, two sacks, six pass break ups and fumble recovery on defense and 293 receiving yards and touchdown on 18 catches on offense ... saw first varsity action as a sophomore, totaling 56 tackles, five tackles for loss, a pass break up and a fumble recovery ... earned First-Team All-District honors at linebacker as a junior and was a Second-Team All-District selection at safety as a sophomore ... also competed for the track and field team.



THE COUGARS



95 JAMYKAL NEAL Charlotte, N.C. (Hutchinson CC)

Charlotte, N.C. (Hutchinson CC)

DL 6-1 315 Jr.

Year	G-GS	UT	AT	Total	Loss	Sacks	INT	FF	FR	PBU
2018				at H	utchinso	n CC				
2019	9-2	2	6	8	-	-	-	-	-	-
2020	6-2	2	5	7	0.5-1	0.5-1	-	-	-	-
Career	16-4	4	11	15	0.5-1	0.5-1	-	-	-	-

2020: Appeared in six games including two starts in the final two games of the season at nose guard ... contributed seven tackles including a pair of solo stops ... registered three tackles against USF (Nov. 14).

2019: Made two starts at defensive tackle and appeared in nine games ... picked up eight tackles (two solo) ... recorded one tackle in win vs. Prairie View A&M (Sept. 7) ... had one tackle vs. Memphis (Nov. 16) ... made first career start and finished with five tackles in win at Tulsa (Nov. 23) ... had one tackle and one QB hurry in season finale vs. Navy (Nov. 30).



14 MANNIE **NUNNERY**

Pearland, Texas (Shadow Creek HS)

LB 6-2 205 R-Fr.

Year	G-GS	UT	AT	Total	Loss	Sacks	INT	FF	FR	PBU	
2019	2-0	1	-	1	-	-	-	-	-	-	
2020	8-1	11	4	15	2.5-14	1.5-10	-	-	-	-	
Career	10-1	12	4	16	2.5-14	1.5-10	-	-	-	-	

2020: Appeared in all eight games and made one start, coming at linebacker against USF (Nov. 14) ... contributed 15 tackles including 11 solo stops ... registered 2.5 tackles for loss and 1.5 sacks ... posted a career-high eight tackles against USF ... added three tackles against Tulane (Oct. 8), two against UCF (Oct. 31) and two against Hawai'l at the New Mexico Bowl (Dec. 24).

2019: Appeared in two games ... recorded one tackle vs. Memphis (Nov. 16).

High School: Three-star recruit by 247Sports, ESPN and Rivals ... No. 101 safety by ESPN ... helped lead Shadow Creek to the 2018 Class SA Division I state title game in the program's first year of existence ... returned a missed field goal for a 100-yard touchdown to go along with 12 tackles in the state semifinal win over San Antonio Wagner ... played at Westbury Christian as a junior in 2017 where he had 75 tackles, six pass breakups, four interceptions, four tackles for loss, one forced fumble and one fumble recovery to earn TAPPS Division II second-team all-state honors ... earned TAPPS All-district 4 division II first-team honors as both a receiver and defensive back as a junior ... had 32 tackles as a sophomore ... also played basketball at Westbury Christian ... coached by Brad Butler ... father played basketball at Lamar before eventually playing for the Harlem Globetrotters ... chose Houston over Boise State, Colorado and lowa State among others.





10 CHIDOZIE NWANKWO

Richmond, Texas (Foster HS)

.....

DL 5-11 293 Fr.

Year	G-GS	UT	AT	Total	Loss	Sacks	INT	FF	FR	PBU
2020	8-6	8	3	11	1.5-2	-	-	-	-	-
Career	8-6	8	3	11	1.5-2	-	-	-	-	-

2020: Made six starts at nose guard and appeared in all eight games ... was the first true freshman to start on Houston's defensive line since Ed Oliver (2016) ... produced 11 tackles and 1.5 tackles for loss ... contributed tackles in seven of eight contests ... added two tackles in four of five games, coming against No. 14 BYU (Oct. 16), at Navy (Oct. 24), against UCF (Oct. 31) and against USF (Nov. 14) ... contributed 0.5 tackles for loss against No. 14 BYU and one tackle for loss at No. 6 (Incinnati (Nov. 7).

High School: Three-star prospect by Rivals and 247Sports ... rated the No. 51 overall defensive tackle and No. 84 prospect in Texas by 247Sports ... Texas Top 100 prospect ... recorded 31 tackles, including four for loss, to be named a finalist for The Touchdown Club of Houston Defensive Player of the Year ... named District 10-5A Defensive MVP as a junior and senior ... unanimous first-team all-district as a sophomore ... also named first-team all-district selection as a freshman ... chose Houston over offers from Arkansas, Baylor, LSU and Minnesota, among others.



32 GERVARRIUS **OWENS**

Moore, Okla. (Northeastern Oklahoma A&M)

S	6-0	200	Jr.

Year	G-GS	UT	AT	Total	Loss	Sacks	INT	FF	FR	PBU
2018				at N	ortheaste	ern Oklaho	ma A&	M		
2019	12-11	37	17	54	0.5-3	0.5-3	1-0	-	-	6
2020	8-5	18	10	28	2.0-3	-	-	-	-	2
Career	20-16	55	27	82	2.5-6	0.5-3	1-0	-		8

2020: Played in all eight games including making five starts at free safety ... finished fourth on the team with 28 tackles including a pair of tackles for loss alongside two pass breakups ... registered five-plus tackles in each of the first five games ... produced a season-high six tackles during three straight weeks against No. 14 BYU (Oct. 16), Navy (Oct. 24) and UCF (Oct .31) ... contributed three stops at No. 6 Cincinnati (Nov. 7) and two against Hawai'l at the New Mexico Bowl (Dec. 24).

2019: Made 11 starts and appeared in 12 games at cornerback and safety ... tied for second nationally with two blocked punts ... fourth on the team with 54 tackles (37 solo) ... recorded 0.5 sack and picked up one interception, while reccording five breakups ... finished with seven tackles at No. 4/4 Oklahoma (Sept. 1) ... totaled three pass breakups and one tackle in win vs. Prairie View A&M (Sept. 7) ... had one tackle vs. Washington State in the AdvoCare Texas Kickoff (Sept. 13) ... tallied four tackles at Tulane (Sept. 19) ... recorded one tackle in win at North Texas (Sept. 28) ... posted two tackles and one pass breakup vs. No. 25 Cincinnati (Oct. 12) ... had four tackles and one pass breakup in win at UConn (Oct. 19) ... recorded five tackles vs. SMU (Oct. 24)... co-led team with five tackles at UCF (Nov. 2) ... recorded a 26-yard punt return vs. Memphis (Nov. 16) ... co-led team with nine tackles, and blocked two punts vs. Memphis (Nov. 16) ... led team with 10 tackles and recorded the first interception and half sack of career in win at Tulsa (Nov. 23) ... posted five tackles in season finale vs. Navy (Nov. 30).

Northeastern Oklahoma A&M: Named to JUCO All-America First Team in 2018 at Northeastern Oklahoma A&M ... team's second-leading tackler (51) and had three interceptions and three pass breakings

High School: Four-year letterwinner ar Southmoore High School ... appeared in OSSA All-Star Game ... PBU and RAC record holder ... also lettered in track and wrestling.



THE COUGARS



O DEREK PARISH Pearland, Texas (Pearland HS)

DL/FB 6-2 245 Jr.

Year	G-GS	UT	AT		Loss	Sacks	INT	FF	FR	PBU
2017				Reds	shirted					
2018	13-0	11	10	21	2-8	1.5-6	-	-	-	-
2019	12-4	20	18	38	5.5-19	2-11	-	1	1	-
2020	8-5	11	14	25	5.5-24	3.5-19	-	-	1	-
Career	33-9	42	42	84	13.0-51	7.0-36	-	1	2	-

• 2021 Phil Steele Preseason All-American Athletic Conference Second Team

2020: Appeared in all eight games including making five starts ... started at three different positions (defensive end, linebacker and fullback) ... in New Mexico Bowl, started at both defensive end and fullback (Dec. 24) ... produced 25 tackles including 11 solo stops ... finished third on team with 5.5 tackles for loss ... also third on team with 3.5 sacks ... returned a fumble for an 85-yard touchdown alongside five tackles against USF (Nov. 14) ... team's top tackler with a career-high nine stops at No. 6 Cincinnati (Nov. 7) ... added four stops including 0.5 tackles for loss in the New Mexico Bowl against Hawai'i ... contributed three tackles in victories against Tulane (Oct. 8) as well as at Navy (Oct. 24).

2019: Played in 12 games, making four starts at Bandit ... finished with 38 tackles (20 solo), 5.5 tackles for loss and 2.0 sacks ... totaled four tackles, including 1.0 for loss, and forced and recovered one fumble at Oklahoma (Sept. 1) ... recorded three tackles in win vs. Prairie View A&M (Sept. 7) ... had one tackle and one QB hurry vs. Washington State in the AdvoCare Texas Kickoff (Sept. 13) ... finished with four tackles with a half sack at Tulane (Sept. 19) ... posted four tackles, including 1.5 for loss, with a half sack and two QB hurries in win at North Texas (Sept. 28) ... finished with two tackles with one sack vs. SMU (Oct. 24) ... co-led team with five tackles, including 1.0 for loss, with one QB hurry at UCF (Nov. 2) ... tallied six tackles, including 0.5 for loss, vs. Memphis (Nov. 16) ... had two tackles in win at Tulsa (Nov. 23) ... finished with four tackles in season finale vs. Navy (Nov. 30).

2018: Saw action in all 13 games ... seventh on the team with four special teams tackles ... made collegiate debut in win at Rice ... had two tackles with one sack in win against Arizona ... had five tackles at Texas Tech ... had three tackles with a half sack and two QB hurries in win against Texas Southerm ... had four tackles in win at ECU ... had three tackles, including a half tackle for loss, in win at Navy ... had three tackles in win over Tulane.

2017: Redshirted.

High School: Three-star recruit by Rivals, Scout, ESPN and 247Sports ... No. 5 inside linebacker in the state of Texas by Scout ... No. 42 inside linebacker nationally by Scout ... named to the 2016 6A-23 All-District First Team ... named to the 2015 6A-22 All-District Second Team ... coached by Tony Heath.



76 PATRICK **PAUL** Houston, Texas (Jersey Village HS)

OL 6-7 305 R-Fr.

2020: Started first two games of season at left tackle before suffering season-ending injury.

2019: Started final three games at left tackle ... took redshirt after appearing in only three games.

High School: Three-star recruit by 247Sports and ESPN ... No. 140 offensive tackle by ESPN ... helped lead Jersey Village to a 10-2 record and a district championship with an 8-0 district record ... earned 17-6A All-District honors as a senior ... recorded 45 pancakes ... played defensive line as a junior and moved to the offensive line in 2018 ... coached by David Snokhous ... also competed on Jersey Village's Track & Field team ... ranks No. 4 on the school's all-time list in the discus and No. 6 on the school's all-time list for the shot put ... played at Cypress Creek as a sophomore ... brother Chris Paul is an offensive lineman at Tulsa ... chose Houston over Tulsa among others.







24 MALIK ROBINSON

Snellville, Ga. (Fort Scott CC)

LB 6-0 220 Jr.

Year	G-GS	UT	AT	Total	Loss	Sacks	INT	FF	FR	PBU
2017				at N	orth Card	olina				
2018				at N	orth Card	olina				
2019				at F	ort Scott	t CC				
2020	4-0	7	2	9	1.0-6	-	-	1	-	-
Career	4-0	7	2	9	1.0-6	-	-	1	-	-

2020: Appeared in four of the final five games of the season ... contributed nine tackles, including seven solo stops ... added one tackle for loss and a forced fumble ... had a season-best four tackles against UCF (Oct. 31) ... matched season best with four tackles against Hawai'i alongside one forced fumble at the New Mexico Bowl (Dec. 24) ... produced one solo stop at Memphis (Dec. 12).

Prior to Houston: Three-star prospect by 247Sports and ESPN ... ranked No. 2 JUCO linebacker Prior to Houston: Infee-star prospect by 2475ports and ESPN ... Tanked No. 2 JUCU linebacker by ESPN at outside linebacker ... rated the No. 8 outside linebacker, No. 44 overall prospect in Georgia and No. 181 national prospect by 2475ports ... posted 42 tackles, including two for loss, with a forced fumble and pass breakup across six games for Fort Scott Community College in 2019 ... spent two seasons at UNC, but did not see action in 2018 ... appeared in 11 games as a true freshman in 2017 ... contributed primarily on special teams and finished the season with six tackles ... posted tackles against Old Dominion, at Georgia Tech, Notre Dame and at NC State ... chose Houston over offers from Auburn, Iowa, Miami, Notre Dame and Georgia, among others ... plans to enroll at Houston in January as a mid-year enrollee.

 $\textbf{High School:} \ \text{No. 22 rated inside line backer by ESPN out of high school} \ \dots \ \text{considered the No. 30}$ inside linebacker in the country and the No. 8Ó player in Georgia by 247Sports ... ranked the No. 56 outside linebacker in the country by Rivals.com ... four-year letterwinner at South Gwinnett High School ... twice earned All-County honors and was tabbed honorable mention all-state by the Atlanta Journal Constitution.



16 JAYCE **ROGERS**

Valdosta, Ga. (Northwest Mississippi CC)

CB 5-8 165 Jr.

Year	G-GS	UT	AT	Total	Loss	Sacks	INT	FF	FR	PBU
2018				at No	orthwest	t Mississip _l	oi CC			
2019				at No	orthwest	t Mississip _l	oi CC			
2020	7-1	9	3	12	-	-	-	-	-	1
Career	7-1	9	3	12	-	-	-	-	-	1

2020: Appeared in seven games and made one start, coming at cornerback against UCF (Oct. 31) ... produced 12 tackles, including nine solo stops alongside one pass breakup ... added a season-best four tackles against No. 14 BYU (Oct. 16) ... added three stops and a pass breakup in New Mexico Bowl against Hawai'i (Dec. 24) ... registered two tackles against UCF (Oct. 31) and No. 6 Cincinnati (Nov. 7).

Prior to Houston: Three-star prospect by Rivals and 247Sports ... rated the No. 19 cornerback, No. 34 overall prospect in Georgia and No. 159 national prospect by 247Sports ... two-year starter who helped Rangers to two berths in MACJC Championship ... named to All-MACJC First Team and All-Region XXIII Team as a sophomore ... started all 11 games and posted 30 tackles including the for loss with pight has been and two interestings. including two for loss, with eight pass breakups and two interceptions... recorded career-high seven tackles in MACIC Championship ... helped NWCC climb to as high as No. 2 and finish No. 6 in final NJCAA polls ... started all 10 games as a freshman ... finished second on the team with eight passes defended and seven breakups ... compiled 37 tackles, including 4.5 for loss ... proved to be a reliable force as a kick return specialist, returning 14 kicks for 383 yards ... gave the Rangers the only kickoff return touchdown of the season, an 83-yard return in a win at Mississippi Delta ... chose Houston over offers from Coastal Carolina, Louisville, New Mexico and Western Kentucky, among others.

High School: Ranked as the No. 12 prospect in Georgia by Rivals ... named Region 1-6A Special Teams Player of the Year ... helped Valdosta to a 14-2 overall record, the 2016 Class 6A State Championship and an appearance in the Geico Bowl against Chandler (Ariz.) ... recorded an average of 33 yards across 14 kick returns and averaged 13 yards on 30 punt returns, scoring

Sr.



THE COUGARS



65 KODY RUSSEY
Burleson, Texas (Louisiana Tech)

bullesoli, lexas (Louisialia lecii)

OL 6-2 292

• 2021 Rimington Trophy Watch List

• 2021 Athlon Preseason All-American Athletic Conference Second Team

• 2021 Phil Steele Preseason All-American Athletic Conference Fourth Team

Prior to Houston: Spent five seasons at Louisiana Tech, appearing in 49 games and making 46 starts over his final four seasons ... named to the 2020 C-USA all-conference first team ... also a three-time All-Conference USA Honorable Mention ... helped Louisiana Tech finish first in C-USA and second nationally in fourth down conversion percentage (0.889) as well as fourth in the conference in both red zone offense (0.846) and passing offense (216.6) ... made 13 starts at center in 2019, leading an offensive front that produced a 1,000-yard rusher and C-USA Player of the Year ... among conference schools, Louisiana Tech ranked second in scoring offense (32.5 PPG), fourth in rushing (168.4 YPG) and second in total offense (436.8 YPG) ... in 2018, started all 13 games for the Bulldogs on the offensive line, while serving as LA Tech's starting center ... in 2017, saw action in all 13 games for the Bulldogs on the offensive line, including making 10 starts.



4-3

29-16

10

55

2020

Career

13 JEREMY **SINGLETON**

New Orleans, La. (Brother Martin HS)

185

Jr.

21 - BYU

58 - at UConn

Year	G-GS	Rec	Yards	Avg	TD	Long
2017			Redshirt	ed		
2018	13-2	19	285	15.0	2	52 - USF
2019	12-11	26	381	14.7	3	58 - at UConn

9.5

13.8

6-0

WR

2020: Appeared in four games including making three starts at wide receiver ... hauled in a season-high four receptions for 24 yards at Memphis (Dec. 12) ... posted a season-best 34 receiving yards on two receptions against BYU ... added a pair of catches against Tulane (Oct. 8) and No. 6 Cincinnati (Nov. 7).

95

761

2019: Appeared in 12 games, making 11 starts at wide receiver ... was second on the team with 26 receptions for 381 yards and three touchdowns ... had in a five-yard reception at No. 4/4 Oklahoma (Sept. 1) ... also recorded three kickoff returns for 34 yards ... recorded four catches for 88 yards and added a tackle in win vs. Prairie View A&M (Sept. 7) ... had one catch for 11 yards vs. Washington State in the AdvoCare Texas Kickoff (Sept. 13) ... pulled in an 18-yard reception at Tulane (Sept. 19) ... recorded a 9-yard reception in win at North Texas (Sept. 28)... hauled in a 50-yard touchdown reception in lone catch vs. No. 25 Cincinnati (Oct. 12) ... led all players and recorded second career 100-yard receiving game in win at UConn (Oct. 19) ... pulled in two catches for 103 yards, including a 58-yard catch-and-run touchdown ... had four catches for 54 yards vs. SMU (Oct. 24) ... finished with four catches for 41 yards and one touchdown at UCF (Nov. 2)... tallied three catches for 12 yards vs. Memphis (Nov. 16) ... pulled in a 30-yard grab in lone reception in win at Tulsa (Nov. 23) ... had three catches for 20 yards in season finale vs. Navy (Nov. 30).

2018: Saw action in all 13 games ... made collegiate debut with one reception in win at Rice ... had three catches for 31 yards at Texas Tech ... had two catches for 15 yards in win at Navy ... had five catches for 125 yard and two touchdown in win over No. 21/20 USF ... also had two tackles one touchdown in win over Tulane ... had one kickoff return for 25 yards at SMU ... had two catches for 53 yards and one touchdown in win over Tulane ... had one rush for five yards at Memphis ... had one catch for 20 yards vs. Army in the Armed Forces Bowl.

2017: Redshirted.

High School: Three-star recruit by Rivals, Scout, ESPN and 247Sports ... No. 25 player in the state of Louisiana by ESPN ... No. 6 wide receiver in the state of Louisiana by Scout ... No. 93 wide receiver nationally by ESPN ... closed his high school career as Brother Martin's care receiving leader with 76 receptions for 1,384 yards and 19 touchdowns ... named to the 2016 New Orleans Advocate's All-District First Team ... named to the 2016 Clarion-Herald Elite Team ... received Class 5A All-State honorable mention honors ... totaled 39 receptions for 501 yards and two touchdowns in senior year ... had 50 receptions for 993 yards and 16 touchdowns as a junior ... coached by head coach Mark Bonis ... signed with Houston over Arkansas, Missouri and South Carolina among others.







25 D.J. SMALL Dickinson, Texas (Dickinson HS)

СВ	5-10	190	Jr.

Year	G-GS	UT	AT	Total	Loss	Sacks	INT	FF	FR	PBU
2017	1-0	-	-	-	-	-	-	-	-	-
2018	6-0	1	1	2	-	-	-	-	-	1
2019	12-0	11	2	13	-	-	-	-	-	1
2020	8-0	-	-	-	-	-	-	-	-	2
Career	27-0	12	3	15	-	-	-	-	-	4

2020: Appeared in eight games, contributing a pair of pass breakups.

2019: Made two starts at cornerback and appeared in 12 games ... recorded three tackles in win at North Texas (Sept. 28)... had one tackle in win at UConn (Oct. 19)... tallied four tackles and one pass breakup at UCF (Nov. 2)... finished with two tackles vs. Memphis (Nov. 16)... posted three tackles in win at Tulsa (Nov. 23).

2018: Finished with two tackles in win against Texas Southern ... had one pass breakup in win over Tulane.

2017: Saw action vs. Texas Tech before suffering a season-ending injury.

High School: Named to the 2016 24-6A All-District First Team ... earned 2016 honorable mention THSCA Academic All-State honors ... also a member of Dickinson's basketball program ... coached by John Snelson.



1 BRYSON **SMITH** Tyler, Texas (John Tyler HS)

|--|

Year	G-GS	Comp-Att	Pct	Yards I	Avg/game	עו	INI	K	Yards	עו
2017			Re	dshirted						
2018	12-3	2-5	40.0	25	2.1	1	1	19	74	-
2019	10-5	3-4	75.0	105	10.5	1	-	17	49	2
2020	7-1	1-1	100.0	21	3.0	-	-	3	-9	-
Career	29-9	6-10	60.0	151	5.2	2	1	39	114	2
Year	G-G	S Rec	Yard	s Av	g TD				L	ong
2017		Redshirted								
2018	12-3	30	285	9.5	5 4				30 - Ter	nple
2019	10-5	9	62	6.9	9 -		14 -	Wash	ington S	tate
2020	7-1	16	172	10.	.8 2			34 -	at Cincin	nati
Career	29-9	55	520	9.	5 6		3	4 - a	t Cincin	nati

2020: Appeared in seven games including one start, coming against USF (Nov. 14) ... hauled in 16 catches for 173 yards and two touchdowns ... tied the game at 27 with 32 seconds left on a 4th-and-8 touchdown reception at Memphis (Dec. 12) ... contributed touchdown receptions in consecutive games against USF (Nov. 14) and Memphis ... posted season-high 45 yards receiving against USF ... posted a reception in six games.

2019: Played in 10 games and earned five starts at wide receiver ... caught nine passes for 62 yards, while finishing with 58 rushing yards on 17 carries and two touchdowns ... was 3-for-4 passing with one touchdown pass ... was the primary punt returner, averaging 8.5 yards per return with one touchdown ... recorded a 27-yard kickoff return at No. 4/4 Oklahoma (Sept. 1) ... had a 13-yard punt return and an eight-yard reception in win vs. Prairie View A&M (Sept. 7) ... finished with two catches for 24 yards and had a 15-yard kickoff return vs. Washington State in the AdvoCare Texas Kickoff (Sept. 13) ... returned two punts for 12 yards and had a six-yard reception at Tulane (Sept. 19) ... broke for a 60-yard punt return and added a three-yard reception in win at North Texas (Sept. 28) ... appeared at QB in a wildcat package, rushed for 27 yards on five carries and was 1-of-1 passing for a 50-yard touchdown vs. No. 25 Cincinnati (Oct. 12) ... also caught two punt returns ... recorded nine carries for 29 yards and one touchdown and was 2-of-3 passing for 55 yards in wildcat package in win at UConn (Oct. 19) ... punched in a one-yard touchdown and had one punt return vs. SMU (Oct. 24) ... had two catches for 18 yards vs. Memphis (Nov. 16).

2018: Dynamic player who saw action at receiver, quarterback, running back, kick returner and punt returner ... made collegiate debut with four carries for 23 yards and had one catch for 25 yards in win at Rice ... also went 1-for-1 passing ... had four catches for 29 yards and one touchdown in win against Arizona ... had two catches for 33 yards at Texas Tech ... added one punt return ... had two punt returns for 32 yards and one catch in win against Texas Southern ... had one catch for 15 yards and two punt returns for 16 yards in win against Tulsa ... went 1-for-1 passing with a 25-yard touchdown pass in win at ECU ... also had three catches for 26 yards, one rush for 33 yards and one punt return for 22 yards ... had four catches, two carries, one punt return, one kickoff return and one two-point conversion in win over No. 21/20 USF ... had four catches for 30 yards at SMU ... also had one kickoff return for 19 yards ... had seven catches for 177 yards and three touchdowns against Temple ... also had four carries for 20 yards, three kickoff returns for 53 yards and two punt returns for 13 yards ... had two catches for five yards in win over Tulane ... also had two carries for 19 yards and one 50-yard kickoff return.

2017: Redshirted.

High School: Three-star recruit by Rivals, Scout, ESPN and 247Sports ... named to Scout's All-Midlands Team ... No. 20 dual-threat quarterback nationally by ESPN ... No. 7 athlete in the state of Texas by Scout ... No. 45 athlete nationally by Scout ... No. 93 overall player in the state of Texas by ESPN ... threw for 3,277 yards and 32 touchdowns as a senior while rushing for 1,653 yards and 23 TDs ... closed career with 5,705 passing yards and 52 touchdowns against 16 interceptions on 368-of-604 passing (60.9 percent) ... also ran for 3,100 rushing yards and 44 touchdowns throughout career ... added seven career receptions for 178 yards (25.4 yards average) and one touchdown ... coached by Ricklan Holmes ... signed with Houston over Texas, SMU and Memphis among others.



THE COUGARS



8 CHANDLER SMITH Spring, Texas (Oak Ridge HS)

RB 5-6 184 Sr.

21 GLESON SPREWELL Surprise, Ariz. (Mesa CC)

S 6-2 195 Jr.

Year 2016	G-GS	Rushing	Avg Re	TD dshirte	Lg ed	Rec.	Yards	TD	Lg
2017	-	-	-	-	-	-	-	-	-
2018	8-0	30-139	4.6	2	19	1	6	-	6
2019	9-0	32-159	5.0	-	34	5	8	-	12
2020	8-0	25-119	4.8	-	26	3	29	-	11
Career	25-0	87-417	4.8	2	34	9	43	-	12

Year G-GS UT AT Total Loss Sacks INT FR FR PBU 2016 at Mesa CC at Mesa CC</

• 2017-18 The American All-Academic Team

2020: Appeared in all eight games as a reserve running back ... rushed 25 times for 123 yards including a long of 26 yards ... also caught three passes for 29 yards ... posted a season-best 75 rushing yards on eight carries in Houston's 56-21 win against USF (Nov. 14) ... rushed the ball multiple times in seven contests.

2019: Played in nine games as a reserve running back ... picked up 159 yards on 32 carries ... rushed for nine yards on three carries at No. 4/4 Oklahoma (Sept. 1) ... recorded 10 carries for 90 yards and had one reception in win vs. Prairie View A&M (Sept. 7) ... had one tackle vs. Washington State in the AdvoCare Texas Kickoff (Sept. 13) ... finished with six yards on four carries and had one reception in win at North Texas (Sept. 28) ... ran for 19 yards on three carries in win at UConn (Oct. 19) ... had four carries for 24 yards at UCF (Nov. 2) ... picked up 10 yards on three carries and added a 12-yard reception vs. Memphis (Nov. 16) ... recorded one yard on five carries in win at Tulsa (Nov. 23).

2018: Saw action in eight games ... made collegiate debut with 11 carries for 80 yards rushing and two touchdowns in win against Texas Southern ... had six carries for 21 yards in win at ECU ... had eight carries for 31 yards at SMU.

2017: Did not see game action.

2016: Redshirted.

• 2019 Athlon Sports Preseason American Athletic Conference Second Team

2020: Appeared in four of the final five games of the season ... registered eight tackles including six solo stops ... posted a season-high six tackles in Houston's 56-21 win against USF (Nov. 14) ... logged at least one tackle in three consecutive games from Oct. 31-Nov. 14.

2019: Appeared in four games, before taking a redshirt due to injury ... also made two starts at safety ... recorded 23 tackles and one interception ... finished with four tackles at Oklahoma (Sept. 1) ... recorded five tackles in win vs. Prairie View A&M (Sept. 7) ... led team with nine tackles and one interception vs. Washington State in the AdvoCare Texas Kickoff (Sept. 13) ... had five tackles at Tulane (Sept. 19).

2018: Took over starting safety role in week four after Garrett Davis' season-ending injury ... finished the year fifth in The American with three interceptions ... had two defensive touchdowns on the year, one interception return and one fumble return ... finished season third on Houston team with 81 tackles ... made Houston debut with two tackles in win at Rice ... had six tackles in win against Arizona ... had eight tackles at Texas Fech ... had six tackles and one pass breakup in win against Texas Southern ... had three tackles and three pass breakups in win against Tulsa ... had four tackles in win at ECU ... had three tackles in win at Navy ... had eight tackles and two pass breakups in win over No. 21/20 USF ... had nine tackles and a 24-yard fumble return for a touchdown at SMU ... had eight tackles, including 1.5 for loss, against Temple ... had seven tackles and one interception in win over Tulane ... had nine tackles and two interceptions, including a 63-yard pick six, at Memphis ... had eight tackles vs. Army in the Armed Forces Bowl.

At Mesa CC: Had 75 tackles in lone season at Mesa CC while breaking up six passes, picking off two passes and recovering two fumbles ... also had two defensive touchdowns, one off an interception return and one off a fumble return ... coached by Ryan Felker at Mesa CC.

High School: Prior to Mesa, played prep ball at Centennial High School ... had 12 receptions for 197 yards and two touchdowns along with 35 tackles, 13 pass breakups and one interception as a senior ... as a junior, had 18 receptions for 297 yards and one touchdown while totaling 70 tackles, six interception, five pass breakups, three fumble recoveries and one forced fumble.





9 JOVANNI STEWART

Katy, Texas (West Virginia)

LB 5-9 194 Sr.

Year	G-GS	UT	AT	Total	Loss	Sacks	INT	FF	FR	PBU
2016				at V						
2017		at West Virginia								
2018				at V	Vest Virgi	inia				
2019 (RS)				at V	Vest Virgi	inia				
2020	7-5	9	8	17	3.5-5	-	-	-	-	-
Career	7-5	9	8	17	3.5-5	-	-	-	-	-

• 2020 Phil Steele Magazine American Athletic Conference Third Team

2020: Appeared in six games and made five starts at linebacker ... contributed 17 tackles, including nine solo stops, alongside 3.5 tackles for loss ... produced season-high five tackles against UCF (Oct. 31) ... added three tackles against Tulane (Oct. 8) and No. 6 Cincinnati (Nov. 7) ... recorded two tackles against No. 14 BYU (Oct. 16) and Hawaiı at the New Mexico Bowl (Dec. 24) ... produced tackles for loss in four different games.

Prior to Houston: Joined the program as graduate transfer from West Virginia ... played four seasons with the Mountaineers, including three under UH head coach Dana Holgorsen ... appeared in 41 career games and made 16 career starts ... appeared in four games at WVU in 2019, before taking a redshirt for the remainder of the year ... as a junior, tied for fourth on the team with 54 tackles (38 solo), while adding four sacks and 10.5 tackles for loss ... recorded 83 career tackles ... graduated with a degree in sports and exercise psychology ... enrolled at Houston in January and participated in spring practice.



12 KE'ANDRE **STREET**

Tyler, Texas (John Tyler HS)

6-3 200 R-Fr.

Year	G-GS	Rec	Yards	Avg	TD	Long
2019			Reds	hirted		
2020	7-0	2	31	15.5	1	23 - Tulane
Career	7-0	2	31	15.5	1	23 - Tulane

2020: Appeared in six games at wide receiver ... recorded two receptions for 31 yards and one touchdown ... hauled in his first career touchdown, coming on a 23-yard pass in the season opener against Tulane (Oct. 8) ... notched an eight-yard reception at the New Mexico Bowl against Hawai'i (Dec. 24).

2019: Redshirted.

High School: Three-star recruit by 247Sports, ESPN and Rivals ... No. 139 receiver by ESPN ... helped lead team to District 7-5A championship in a thriller over Mesquite Poteet ... had seven catches for 244 yards and four touchdowns including the game-winning catch on the game's final play ... had 41 receptions for 1,022 yards and 11 touchdowns as a junior ... pulled in 31 receptions for 555 yards and six touchdowns as a sophomore ... also played defensive end for the Lions ... coached by Ricklan Holmes ... also played basketball at John Tyler ... chose Houston over Boston College, Syracuse and Tulane among others.

R-Fr.



THE COUGARS



79 CHAYSE **TODD**

Crosby, Texas (Crosby HS)

6-2 0L 290

2020: Appeared in one game, coming against USF (Nov. 14).

2019: Redshirted

High School: Three-star recruit by 247Sports and ESPN ... No. 88 guard by 247Sports ... three-year letterman and two-year starter at Crosby ... versatile lineman who has seen action at tackle, guard and center ... leader of an offense that averaged over 450 yards and 40 points per game as a senior ... averaged six pancakes a game as a senior including a season-best 11 in his final game ... earned all-district 12-5A Division II second-team honors as a senior ... also a member of Crosby's powerlifting and track and field teams ... coached by Jeff Riordan ... chose Houston over Iowa State, Kansas and SMU among others.



85 CHRISTIAN **TRAHAN**

245

Jr.

Sulphur, La. (Sulphur HS)

6-3

Year	G-GS	Rec	Yards	Avg	TD	Long
2018	9-0	1	13	13.0	-	13 - vs. Army
2019	12-12	22	244	11.1	1	33 - SMU
2020	8-4	22	294	13.4	3	34 - at Memphis
Career	29-16	45	551	12 2	4	34 - at Memnhis

- 2021 Phil Steele Preseason All-American Athletic Conference Second Team
- 2021 Dave Campbell's Preseason All-Texas Second Team
- 2021 Athlon Preseason American Athletic Conference Third Team

TE

- 2020 Phil Steele American Athletic Conference Third Team
- 2020 Athlon Sports Preseason American Athletic Conference Third Team

2020: Appeared in eight games including starting four of Houston's five contests at tight end ... finished third on team with 22 receptions and 294 receiving yards ... averaged 36.8 yards receiving per game ... tied for second on team with three touchdown receptions ... hauled in five passes for 88 yards and a touchdown in the New Mexico Bowl against Hawai'i (Dec. 24) ... added five receptions and 84 yards alongside a career-long 34-yard reception at Memphis (Dec. 12) ... led the Cougars in receiving yards against No. 14 BYU (69 yards) and Memphis (84 yards) ... posted a 20-yard touchdown reception against BYU and a six-yard touchdown reception against USF (Nov. 14).

2019: Recorded two catches for 25 yards at No. 4/4 Oklahoma (Sept. 1) ... hauled in a 12-yard reception in win vs. Prairie View A&M (Sept. 7) ... had a seven-yard catch vs. Washington State in the AdvoCare Texas Kickoff (Sept. 13) ... finished with two catches for 13 yards at Tulane (Sept. 19)... pulled in a seven-yard reception in win at North Texas (Sept. 28) ... caught first career touchdown reception with 15-yard grab as one of two catches vs. No. 25 Cincinnati (Oct. 12) ... recorded three catches for 71 yards, including a 31-yard haul-in vs. SMU (Oct. 24) ... had five catches for 35 yards, including a 26-yard pickup, at UCF (Nov. 2) ... recorded a five-yard reception vs. Memphis (Nov. 16).

2018: True freshman appeared in nine games, primarily on special teams ... recorded first career reception with 13-yard catch vs. Army in Armed Forces Bowl.

High School: Three-star recruit by Rivals, 247Sports and ESPN ... No. 31 tight end by ESPN ... No. 37 player in the state of Louisiana by Rivals ... named 2017 3-5A District Offensive MVP ... tabbed to 3-5A All-District First Team in 2015, 2016 and 2017 ... named to 2016 Louisiana All-Southwest First Team in 2016 ... signed with Houston over Arizona State, Mississippi State and Oklahoma State among others ... coached by Jeff Wainwright.





3 CLAYTON TUNE

Carrollton, Texas (Hebron HS)

QB 6-3 215 Jr.

Year	G-GS	Comp-Att	Pct	Yards	Avg/game	TD	INT	R	Yards	TD
2018	5-2	59-117	50.4	795	159.0	8	2	41	56	1
2019	7-7	106-179	59.2	1,533	219.0	11	9	66	244	2
2020	8-8	170-285	59.6	2,048	256.0	15	10	72	253	5
Career	20-17	335-581	57.7	4,376	218.8	34	21	179	553	8

2020: Team captain who started all eight games at guarterback ... finished season with 2,048 passing yards, 25th-most in UH single-season history ... threw for multiple touchdowns in six of eight games ... accounted for 15 passing touchdowns in eight games ... moved into 12th place in UH history with 335 career completions, passing Gerald Landry (326, 1983-86) ... has thrown 33 career passing touchdowns, which ranks 14th in Houston program history ... finished 20th nationally and fourth in the American Athletic Conference with 21.25 completions per game ... finished 25th nationally and fourth in passing yards per game with 256.0 ... 25th nationally ... finished 25th nationally and fourth in passing yards per game with 256.0 ... 25th nationally and fifth in the AAC in total offense per game (287.6) ... became first UH quarterback since Case Keenum (2011) to throw for 300 yards in four consecutive games from Nov. 30, 2019 to Oct. 24, 2020 ... became sixth Cougar to start multiple bowl games as a Cougar with New Mexico Bowl outing ... twice named to AAC honor roll (Oct. 12 and Nov. 16) ... against USF, became first UH quarterback since 2018 to record multiple passing and rushing touchdowns in same game ... in same game, became first Houston player since Bryson Smith against UConn (2019) to have a completion, rush and reception in same game ... rushed for 120 yards against USF, the most by a UH quarterback in the Dana Holgorsen era ... threw for 300 yards in each of first three games including three-touchdown performance at Navy (Oct. 24) ... also tossed three touchdowns

2019: Started seven games at quarterback ... completed 106-of-179 passes (59.2%) for 1,533 yards and 11 touchdowns ... averaged 219.0 yards per game through the air ... added two rushing touchdowns and 244 rushing yards ... made 2019 debut with start at quarterback in win at North Texas (Sept. 28) ... completed 16-of-20 passes for 124 yards and one touchdown and had nine carries for 100 yards, including a 55-yard run, to become eighth QB in school history to rush for 100-plus yards and throw for 100-plus yards ... was 9-for-27 passing for 184 yards with two touchdowns and three interceptions vs. No. 25 Cincinnati (Oct. 12) ... threw for 407 yards and two touchdown, including a 96-yard strike, to one interception on 18-of-33 passes vs. SMU (Oct. 24) ... finished 18-for-30 passing for 179 yards with one touchdown and one interception at UCF (Nov. 2) ... also had nine keepers, including a 28-yard pickup ... finished 14-for-22 passing for 157 yards and one touchdown vs. Memphis (Nov. 16) ... also led team in rushing with 65 yards on 10 carries, including a 68-yard score ... completed 8-of-12 passes for 89 yards and recorded 52 yards on 14 keepers, including a 15-yard touchdown run, in win at Tulsa (Nov. 23) ... led team in passing and rushing in season finale vs. Navy (Nov. 30) ... recorded second 300-yard passing performance, going 23-for-35 for 393 yards with four touchdowns and four interceptions ... also finished with 61 yards on 11 carries.

2018: True freshman saw action in five games, stepping into the starting role for an injured D'Eriq King in the season's final two games ... made collegiate debut going 12-for-23 passing for 186 yards and two touchdowns in win against Texas Southern ... also had five rushes for 25 yards went 2-for-4 passing nine yards and had one rush for three yards in win at ECU ... entering after King's injury, went 6-for-15 for 108 yards with two touchdowns and one interception in win over Tulane ... made first collegiate start, going 18-for-43 passing for 256 yards with three touchdowns and one interception at Memphis ... also had 13 carries ... completed 21-of-32 passes for 230 yards and one touchdown while rushing 19 times for 16 yards and a score vs. Army in the Armed Forces Bowl.

High School: Three-star recruit by ESPN, Rivals and 247Sports ... No. 19 quarterback by ESPN ... No. 102 player in the state of Texas by 247Sports ... closed high school career with 6,686 passing yards and 1,074 rushing yards with 66 passing touchdowns and 20 rushing touchdowns ... completed 181-of-270 passes for 2,416 yards and 23 touchdowns as a senior while rushing for 368 yards and nine scores ... totaled 2,445 passing yards and 22 touchdowns with 512 rushing yards and eight rushing touchdowns as a junior ... had 1,825 passing yards and 21 touchdowns as a constant with 104 rushing touchdowns as a junior ... had 1,825 passing yards and 21 touchdowns as a sophomore with 194 rushing yards and three touchdowns ... signed with Houston over Kansas, Mississippi and FAU among others ... coached by Brian Brazil.



74 REUBEN **UNIJE** Bradenton, Fla. (Coahoma CC)

0L 6-5 305 So.

2020: Started final six games of season at left tackle and appeared in seven games ... was part of an offensive line that helped Houston rank fourth in the American in passing offense (265.8) and sixth in total offense (408.9) ... as starting left tackle, paved way for Cougars to rush for 319 yards, the most in the Dana Holgorsen era, and three touchdowns in win against USF (Nov. 14).

Prior to Houston: Originally signed with Illinois in 2018 ... 2018 four-star recruit by Rivals and three-star recruit by 247Sports ... Ranked No. 21 offensive tackle in the nation by Rivals, No. 31 by ESPN and No. 57 by 247Sports in Class of 2018 ... spent 2019 season at Coahoma (Miss.) Junior College ... Played senior season at IMG (Fla.) Academy.

63

HOUSTONFOOTBALL



THE COUGARS



33 GARRISON VAUGHN Belton, Texas (Belton HS)

198

So.

6-2

G-GS

11-0

8-0

Rushing

12-112

7-30

21-105

40-247

Avg

9.3

4.3

5.0

6.2

Year

2019

2020

2018 (RS) 2-0

Career 21-0

29 KELAN WALKER DeSoto, Texas (DeSoto HS)

Lg

72

30

RB 5-11 So. 230

Yards

Lg

5

Year 2018	G-GS	UT	AT		Loss ledshirted	Sacks d	INT	FF	FR	PBU
2019	11-5	24	11	35	-	-	-	-	-	5
2020	3-0	2	-	2	-	-	-	-	-	-
Career	14-5	26	11	37	-	-	-	-	-	5

2020: Safety who appeared in three games, posting two tackles ... logged one stop in Houston's New Mexico Bowl appearance against Hawai'i (Dec. 24) ... contributed one tackle in Cougars' season-opening victory against Tulane (Oct. 8).

2019: Made five starts at safety and appeared in 11 games ... recorded 35 tackles (24 solo) and five pass breakups ... finished with one tackle at No. 4/4 Oklahoma. (Sept. 1) ... had one tackle in win vs. Prairie View A&M (Sept. 7) ... made first career start and had six tackles in win at North Texas (Sept. 28) ... recorded six tackles and led Houston with two pass breakups vs. No. 25 Cincinnati (Oct. 12) ... posted eight tackles in win at UConn (Oct. 19) ... had four tackles vs. SMU (Oct. 24) ... finished with eight tackles and two pass breakups vs. Memphis (Nov. 16) ... had one tackle in win at Tulsa (Nov. 23).

2018: Redshirted.

 $\textbf{High School:} \ \textbf{Three-star recruit by Rivals and 247Sports } \dots \textbf{three-year starter for Belton High}$ School ... led Belton with 102 tackles, four interceptions and two forced fumbles his senior year ... earned AP First Team All-State honors in his junior season with 93 tackles and five interceptions, two of which were returned for touchdowns ... also had three pass breakups, one forced fumble, one fumble recovery and a sack en route to earning unanimous First Team All-District honors in 2016 ... had 97 tackles and four interceptions as a sophomore ... finished his high school career with 279 tackles, 13 interceptions, three forced fumbles, three fumble recoveries, 13 receptions for 170 yards and eight touchdowns and 10 carries for 67 yards ... also a regional qualifier in track ... signed with Houston over Air Force, Colorado State and Tulsa among others ... coached by head coach Sam Skidmore.

2020: Reserve running back who appeared in seven games ... rushed 21 times for 105 yards for an average of 5.0 yards per carry... caught one pass for five yards ... his 30-yard rush against USF (Nov. 14) was the longest for a Houston running back on the season ... carried the ball eight times for 61 yards against USF ... rushed six times for 32 yards against Tulane (Oct. 8).

2019: Played in 11 games as a reserve running back ... finished with seven carries and 30 rushing yards ... rushed for 29 yards on six carries in win vs. Prairie View A&M (Sept. 7) ... recorded a four-yard catch in win vs. Prairie View A&M (Sept. 7) ... had a one-yard rush in win at North Texas (Sept. 28).

2018: Redshirted after playing in two games ... made collegiate debut with nine carries for 105 yards rushing and one touchdown in win against Texas Southern ... had three carries for seven yards in win over Tulane.

 $\textbf{High School:} \ Three-star \ recruit \ by \ Rivals, 247 Sports \ and \ ESPN \dots No. \ 24 \ running \ back \ by \ Rivals \dots$ No. 31 running back by 247Sports ... No. 50 player in the state of Texas by Rivals ... named to Dave Campbell's Texas Football All-Texas Second Team ... ran for 1,760 yards and 28 touchdowns across career ... signed with Houston over Colorado, lowa State and SMU among others ... coached by Todd Peterman.





22 LAINE WILKINS

Perth, Australia (ProKick Australia)

6-2

2020: Appeared in all eight games as Houston's punter ... booted the ball 38 times for 1,583

yards, coming to an average of 41.7 yards per punt ... his punting average ranks 18th in Houston single-season history ... did not allow a positive punt return, helping the Cougars rank second nationally and first in the American Athletic Conference with -1.25 yards per return ... averaged 51.5 yards per punt at Navy (Oct. 24) including a season-best 62-yard punt ... downed five punts inside the 20-yard line at No. 6 Cincinnati (Nov. 7) including a 52-yarder.

Prior to Houston: Arrived at Houston after picking up the art of punting at ProKick Australia ...

trained at the same academy as former Cougar punter Dane Roy.

2021 Phil Steele Preseason All-American Athletic Conference Second Team

210

Fr.



6 DAMARION WILLIAMS Miami, Fla. (Highland CC)

Sr. CB 5-10 178

Year G-GS Total Loss INT FF FR **PBU** Sacks 2018 Highland CC 2019 12-12 19 73 5.5-10 7 54 2-36 2020 8-8 21 2.0-3 7 27 6 Career 25-1 75 25 100 7.5-13 2-36 14

- 2021 Phil Steele Preseason All-American Athletic Conference Second Team
- 2021 Athlon Preseason All-American Athletic Conference Fourth Team
- 2020 American Athletic Conference Honorable Mention

2020: Team captain who started all eight games for Houston at cornerback and was tabbed American Athletic Conference honorable mention all-conference ... contributed 27 tackles and a team-best seven pass breakups ... also returned two kickoffs for 42 yards (21.0 yards per return) and two punts for 25 yards (12.5 average) ... contributed six tackles against Tulane (Oct. 8) and UCF (Oct. 31) ... added five stops and a tackle for loss at No. 6 Cincinnati (Nov. 7) ... added two pass breakups on three occasions ... contributed a 25-yard punt return against No. 14 BYU (Oct. 16).

2019: Made 12 starts ... was second on the team with 73 tackles (54 solo) and 5.5 tackles for loss ... led team with two interceptions ... also had five pass breakups and one fumble recovery ... returned three punts for 53 yards (17.7 yards per return) ... finished with two tackles and one fumble recovery at No. 4/4 Oklahoma (Sept. 1) ... totaled two tackles, including 0.5 for loss, one pass breakup and one QB hurry in win vs. Prairie View A&M (Sept. 7) ... recorded five tackles vs. Washington State in the AdvoCare Texas Kickoff (Sept. 13) ... had five tackles at Tulane (Sept. 19) ... posted first double-digit tackle performance with 10 tackles, including 1.0 for loss, in win at North Texas (Sept. 28)... also recorded two pass breakups and one forced fumble ... recorded first career interception and had four tackles and one QB hurry vs. No. 25 Cincinnati (Oct. 12) ... recorded second double-digit tackle performance with 10, including 1.5 for loss, in win at UConn (Oct. 19) ... posted six tackles and had a 13-yard punt return vs. SMU (Oct. 24) ... tallied three tackles, including 1.0 for loss, and one pass breakup at UCF (Nov. 2) ... co-led team with nine tackles, recording one for loss, vs. Memphis (Nov. 16) ... returned an interception 25 yards for a pick six and had seven tackles in win at Tulsa (Nov. 23) ... also had two punt returns, including one for 40 yards ... eclipsed 10 tackles, including 0.5 for loss, with one pass breakup in season finale vs. Navy (Nov. 30).

At Highland Community College: Named to NJCAA All-America First Team at Highland Community College after leading the nation with seven interceptions and 17 pass breakups ... played in all 10 games in 2018, finishing the year with 48 tackles including 6.5 tackles for loss and 1.5 sacks ... led Highland with seven interceptions and 17 pass breakups, both leading the nation ... also had one fumble recovery, four kick returns for 73 yards and 10 punt returns for 88 yards ... had two defensive touchdowns, one interception return and one fumble return ... tied the Highland single-season record with the seven interceptions ... tied the Highland career record with 10 interceptions ... as a freshman had 25 tackles, three interceptions and two pass breakups also had four punt returns for 88 yards and one touchdown ... three-star recruit by Rivals and 247Sports ... No. 9 junior college cornerback by 247Sports.

High School: Played high school football at Community Christian School in Stockbridge, Ga.



THE COUGARS



27 AMAUD WILLIS-DALTON Cypress, Texas (Cypress Ranch HS)

LB 6-1 200 Jr.

47 DALTON WITHERSPOON

Moore, Okla. (Northeastern Oklahoma A&M)

K	5-8	182	Sr.

Year 2017	G-GS	UT	AT	Total Redsh		Sacks	INT	FF	FR	PBU
2018	5-0	1	0	1	-	-	-	-	-	-
2019	12-1	8	6	14	-	-	1-0	-	-	1
2020	8-0	1	0	1	-	-	-	-	-	-
Career	25-1	10	6	16	-	-	1-0	-	-	1

2020: Appeared in all eight games ... contributed one tackle, coming against No. 14 BYU (Oct. 16).

2019: Appeared in 12 games, making one start ... recorded one tackle in win vs. Prairie View A&M (Sept. 7) ... finished with two tackles vs. Washington State in the AdvoCare Texas Kickoff (Sept. 13) ... tallied three tackles in win at North Texas (Sept. 28) ... had one tackle vs. No. 25 Cincinnati (12) ... tallied one tackle in win at UConn (Oct. 19) ... recorded first career interception and finished with three tackles and one QB hurry vs. SMU (Oct. 24) ... had one tackle vs. Memphis (Nov. 16) ... posted two tackles in season finale vs. Navy (Nov. 30).

2018: Saw action in five games ... made collegiate debut in win over Tulsa ... had one tackle on special teams in win over No. 21/20 USF.

2017: Redshirted.

High School: Three-star recruit by Rivals, Scout and 247Sports ... No. 51 linebacker nationally by Rivals ... No. 16 linebacker in the state of Texas by Scout ... No. 100 player in the state of Texas by Rivals ... named to Dave Campbell's Super Team ... named to 6A-17 All-District First Team in both 2015 and 2016 ... had 87 tackles including 18 for loss and 14 sacks as a senior ... also added six forced fumbles, three fumble recoveries and three pass breakups as a senior ... totaled 248 tackles, 33 tackles for loss, 28 sacks, 13 forced fumbles, six fumble recoveries and five pass breakups throughout career ... coached by Gene Johnson ... signed with Houston over Arizona State, Baylor and Minnesota among others.

Year	G-GS	FG-Made	FG-Att	FG%	Long	PATS
2017		at l	Northeaster	n Oklahoma	a A&M	
2017		Red	dshirted			
2018	13-0	7	9	77.8	44	72-72
2019	12-0	20	24	83.3	46	40-40
2020	7-0	8	10	80.0	53	20-20
Career	32-0	35	43	81.4	53	132-132

- 2021 Athlon Preseason All-American Athletic Conference Second Team
- 2021 Phil Steele Preseason All-American Athletic Conference Third Team
- 2020 Lou Groza Award Watch List
- 2020 Phil Steele Magazine American Athletic Conference Third Team
- American Athletic Conference Special Teams Player of the Week (Oct. 26, 2020)
- 2020 Athlon Sports Preseason American Athletic Conference Third Team
 American Athletic Conference Special Teams Player of the Work (Sont O. 2010)
- American Athletic Conference Special Teams Player of the Week (Sept. 9, 2019)
 2019 Athlon Sports Preseason American Athletic Conference Third Team

2020: Houston's starting place kicker who appeared in seven of eight games ... hit 8-of-10 field goals and all 20 extra-point attempts while contributing a team-best 44 points ... made three field goals including tying the school record with a 53-yard field goal at Navy (Oct. 24) ... also added a 45-yard field goal against Navy ... was named American Athletic Conference Special Teams Player of the Week for his performance ... hit all four field goals inside 30 yards ... his 35 career field goals rank sixth in Houston history and his 132 consecutive PATs rank as the third-longest streak in the AAC ... his 80.0% field goal mark ranks tied for sixth in single-season school history ... his 237 career points rank fourth in kick scoring and eighth in overall scoring ... drilled seven extra-points.

2019: Set Houston single-season record with 15 consecutive field goals made ... was 20-of-24 in field goal attempts ... converted 83.3% of his attempts, the third-best mark in school history for a single season ... kicked a 34-yard field goal and went 4-for-4 in PATs at No. 4/4 Oklahoma (Sept. 1) ... also recorded five kickoffs with 292 yards and one touchback ... named The American Special Teams Player of the Week after recording first career three field goal game, connecting on 46-, 22-, and 29-yard attempts in win vs. Prairie View A&M (Sept. 7) ... also went 4-for-4 in PATs and recorded two kickoffs for 125 yards ... went 1-for-2 in field goals with a make from 42 yards vs. Washington State in the AdvoCare Texas Kickoff (Sept. 13) ... also converted all three PATs and had one kickoff for 56 yards ... recorded a 24-yard field goal and went 4-for-4 in PATs at Tulane (Sept. 19) ... also had one kickoff for 45 yards ... hit a 26-yard field goal and went 5-for-5 in PATs in win at North Texas (Sept. 28) ... connected on a 31-yard field goal and was 2-for-2 in PATs vs. No. 25 (Incinnati (Oct. 12) ... hit a 42-yard field goal for the first points of the game and was 3-for-3 in PATs in win at UConn (Oct. 19) ... also had one kickoff late in the fourth quarter ... connected ne field goals from 25, 34 and 40 yards and was 3-for-3 in PATs vs. SMU (Oct. 24) ... became first Houston kicker to make three or more field goals in a single half since 2016 with makes from 45, 37 and 41 yards at UCF (Nov. 2) ... also was 2-for-2 in PATs ... connected on field goals from 38 and 26 yards vs. Memphis (Nov. 16) ... recorded his 13th consecutive made field goal to tie Houston single-season record in win at Iulsa (Nov. 23) ... was also 3-for-3 in PATs ... posted record-setting 14th and 15th consecutive field goals, connecting from 27 and 29 yards, in season finale vs. Navy (Nov. 30) ... also had six kickoffs for 269 yards with one touchback.

2018: Took over starting placekicking duties in the second week of the season after entering the game in the second half of week one at Rice ... made Houston debut going 4-for-4 in PATs in win at Rice ... went 1-for-2 with a 35-yard field goal in win against Tarsan against Texas Southern ... 2-for-2 with 40- and 33-yard field goals in win against Tulsa ... also 5-for-5 in PATs ... went 6-for-6 in PATs in win at ECU ... went 7-for-7 in PATs in win at Navy ... 7-for-7 in PATs in win over No. 21/20 USF ... made a 27-yard field goal and 4-for-4 in PATs at SMU ... 7-for-7 in PATs against Temple ... also had a 30-yard kickoff ... went 2-for-2 with 29- and 27-yard field goals in win over Tulane ... also 6-for-6 in PATs ... connected on a 44-yard field goal at Memphis ... also went 4-for-4 in PATs ... 2-for-2 in PATs vs. Army in Armed Forces Bowl ... also had two kickoffs for 48 yards.

2017: Redshirted.

At Northeastern Oklahoma A&M: Earned Second-Team All-Conference honors in 2016 after setting NEO single-season records for longest field goal (58), most field goals in a season (17) and most points by a kicker (92) ... also connected on 41-of-42 extra point attempts.

High School: Earned All-State honors from The Oklahoman and The Tulsa World as a senior at Moore High School ... connected on 13- of-16 field goals as a senior ... had six field goals of at least 40 yards including a career-long 49-yard field goal ... also had 27 touchbacks on 36 kickoffs ... member of the soccer team.





50 HAKEEM **AJIJOLAIYA** Katy, Texas (Tompkins HS)

DL 6-2 320

96 NELSON CEASER Missouri City, Texas (Ridge Point HS)

DL 6-3 245 R-Fr.



54 JOSHUA **ATKINS** Mansfield, Texas (Mansfield Timberview HS)

0L

6-4

290

Fr.

R-Fr.



18 KELVIN **CLEMMONS**

Tampa, Fla. (Minnesota)

6-1

195

Fr.

Fr.



90 JUSTIN BEADLES

Tyrone, Ga. (Virginia Tech)

6-5 DL

235



62 GABE **COSSEY**

Klein, Texas (Klein HS)

6-6

330



46 DAVIS BEAL Austin, Texas (Vandegrift HS)

LS

6-0

220

R-Fr.

Fr.



52 ALMARION **CRIM**

Adamsville, Ala. (Minor HS)

0L

6-3

285

Fr.



53 DEREK BOWMAN

Magnolia, Texas (Magnolia HS)

6-5

270

Fr.



37 DEONDRE **DANSBY**

Dallas, Texas (South Oak Cliff HS)

5-8

170

R-Fr.



82 MATT BYRNES Chicago, III. (Iowa Western CC)

TE

6-6

235

Fr.



34 DYLAN DIXON Houston, Texas (St. Thomas HS)

CB

5-6

170

R-Fr.



2021 SEASON

COACHING STAFF

THE COUGARS

SEASON REVIEW

HISTORY & RECORD

THE COUGARS



81 DARIUS EDMONDS Atascocita, Texas (Atascocita HS)

6-4 205 Fr.



56 JACOB GARZA

Corpus Christi, Texas (Veterans Memorial HS)

6-3

200

Fr.



18 HOLMAN EDWARDS French Camp, Miss. (East Central CC)

QB

WR

6-3

200

Fr.



57 GAVIN **GATELY**

Milwaukie, Ore. (College of the Siskiyous)

6-5

225

So.



35 JALEN EMERY Pearland, Texas (Shadow Creek HS)

5-9

160

Fr.



29 DEMARCUS GRIFFIN-TAYLOR

Charlotte, N.C. (Independence CC)

5-9

185

Fr.



63 JAMES **FAMINU** London, England (London Academy)

350

Fr.



19 C.J. GUIDRY

Pearland, Texas (Shadow Creek HS)

5-9

165

Fr.



43 JAMES **FULLBRIGHT III** Waco, Texas (Midway HS)

200

R-Fr.



61 BENIL JOHNSON

Houston, Texas (Texas A&M-Commerce)

0L

6-3

290

So.



51 JALEN **GARNER** Norcross, Ga. (Norcross HS)

6-1

210

Fr.



18 MADDOX KOPP Houston, Texas (St. Thomas HS)

QB

6-5

210

Fr.





M COUGARFB

LB

#GOCOOGS



94 GARFIELD LAWRENCE

Tyler, Texas (Tyler Legacy HS)

DL

6-4

260 Fr.



HOUSTONFOOTBALL

54 BLAKE **OKOYE**

Spring, Texas (Klein Collins HS)

LB

6-2

205

Fr.



41 T.J. MARSHALL
Pearland, Texas (Shadow Creek HS)

LB

6-1

195

Fr.



51 KYLE **RAMSEY**Missouri City, Texas (Ridge Point HS)

K

6-3

180

So.



10 SOFIAN MASSOUD Katy, Texas (Cy Lakes HS)

QB

6-1

190

Fr.



82 DYLAN ROBINSON

Atascocita, Texas (Atascocita HS)

WR

6-1

205

Fr.



22 ALTON MCCASKILL Conroe, Texas (Oak Ridge HS)

RB

6-1

200

Fr.



52 KEN **SAVANAH**

Stafford, Texas (Stafford HS)

LB

5-11

220

R-Fr.



58 UGONNA NNANNA Arlington, Texas (Seguin HS)

OL

6-4

265

Fr.



83 PEYTON SAWYER
League City, Texas (Clear Springs HS)

WR

5-11

173

So.



14 IKE OGBOGU
San Jose, Calif. (Bellarmine College Prep)

QB

6-1

205

Jr.



27 RAYLEN **SHARPE**

Allen, Texas (Allen HS)

WR

5-8

150

Fr.



2021 SEASON

COACHING STAFF

THE COUGARS

THE COUGARS



21 STACY SNEED Arlington, Texas (Mansfield Timberview HS)

5-11

175



59 CARSON WALKER Midlothian, Texas (Heritage HS)

6-4

280

Fr.



35 JAMEL **STARKS** Decatur, Ga. (Louisville)

5-10

187

Fr.

Fr.



33 CASH WALKER

Argyle, Texas (Argyle HS)

WR

5-11

175

Fr.



38 THERON **STROOPS** Lancaster, Texas (Lancaster HS)

6-1

190

Fr.



36 MIKE WELCH Dickinson, Texas (Dickinson HS)

5-10

Fr.



87 TREVONTE **SYLVESTER**

Breaux Bridge, La. (Breaux Bridge HS)

TE

6-5

240

Fr.



13 SEDDRICK WILLIAMS

185

Houma, La. (Kilgore College)

DL

6-1

302

Jr.



98 RAFAL SZYMANSKI

Olsztyn, Poland (New Mexico Military Institute)

DL

230

Fr.



15 MARK WILSON Houston, Texas (Clear Lake HS)

6-0

170

Fr.



86 KHIYON WAFER Frisco, Texas (Independence HS)

WR

6-1

180

Fr.



69



2020 SEASON REVIEW

72
73-74
75
76
77-79
80
81
82-83
84-87
88

TEAM/INDIVIDUAL STATISTICS

2020	RESULTS	(OVERALL: 3-5 THE AMERICAN	: 3-3 HOME:	2-2 AWAY: 1-2 NE	EUTRAL: 0-1)					
Date	CFP/AP/C	Opponent (Rank)	TV	Site	Result	Attend.	Top Passer	Top Rusher	Top Receiver	Top Tackler
0ct. 8	(NA/NR/NR)	Tulane (NA/NR/NR)	ESPN	Houston	W, 49-31	8,164	Tune (319)	Porter (57)	Stevenson (118)	Stuard (14)
Oct. 16	(NA/RV/RV)	BYU (NA/14/13)	ESPN	Houston	L, 26-43	10,092	Tune (307)	Porter (94)	Trahan (69)	Mutin (10)
Oct. 24	(NA/NR/NR)	at Navy (NA/NR/NR)	CBS SN	Annapolis, Md.	W, 37-21	3,600	Tune (316)	Porter (52)	Stevenson (129)	Mutin, Turner (8)
Oct. 31	(NA/NR/RV)	UCF (NA/NR/RV)	ESPN+	Houston	L, 21-44	8,630	Tune (263)	Porter (52)	Dell (88)	Stuard (12)
Nov. 7	(NA/NR/NR)	at Cincinnati (NA/6/6)	ABC	Cincinnati, Ohio	L, 10-38		Tune (189)	Porter (69)	Dell (60)	Parish (9)
Nov. 14	(NA/NR/NR)	USF (NA/NR/NR)	ESPN+	Houston	W, 56-21	8,266	Tune (165)	Tune (120)	Corbin (67)	Stuard (9)
Dec. 12	(NA/NR/NR)	at Memphis (NA/NR/NR)	ESPN2	Memphis, Tenn.	L, 27-30	9,475	Tune (270)	Porter (70)	Trahan (84)	Stuard (11)
Dec. 24	(NA/NR/NR)	Hawai'i (New Mexico Bowl)	ESPN	Frisco, Texas	L, 14-28	2,060	Tune (216)	Car (47)	Dell (112)	Hypolite (10)

TEAM	CT	
IEMIV		 1163

UH	OPP
240	256
30.0	32.0
31	63
183	166
69	72
103	79
11	15
1145	1340
1318	1593
173	253
293	314
3.9	4.3
143.1	167.5
12	12
2126	1848
175-297-10	140-238-3
7.2	7.8
12.1	13.2
265.8	231.0
15	16
3271	3188
590	552
5.5	5.8
408.9	398.5
17-425	11-313
20-369	45
3-22	10-159
25.0	28.5
18.5	-1.2
7.3	15.9
7-6	9-3
61-546	41-360
68.2	45.0
38-1583	45-1946
41.7	43.2
40.2	33.3
45-2834	46-2848
63.0	61.9
38.8	38.5
31:17	28:43
48/120	44/116
40%	38%
14/19	7/13
74%	54%
24-152	18-108
0	0
31	33
8-11	8-12
0-1	1-2
	(27-31) 87%
	(21-31) 68%
(28-28) 100%	(30-31) 97%
` '	13075
	3/4358
*****	1/2060
	.,, _
	240 30.0 31 183 69 103 11 1145 1318 173 293 3.9 143.1 12 2126 175-297-10 7.2 12.1 265.8 15 3271 590 5.5 408.9 17-425 20-369 3-22 25.0 18.5 7.3 7-6 61-546 68.2 38-1583 41.7 40.2 45-2834 63.0 38.8 31:17 48/120 40% 14/19 74% 24-152 0 31 8-11 0-1 (23-26) 88% (18-26) 69%

n				ш	м	
		•	ш	ш	м	
n	u	ю.	п	ш	w	w

Name	G	Att	Gain	Loss	Net	Avg	TD	Long	Avg/G
PORTER, Kyle	7	105	444	20	424	4.0	4	18	60.6
TUNE, Clayton	8	72	358	105	253	3.5	5	26	31.6
CAR, Mulbah	7	52	203	11	192	3.7	2	26	27.4
SMITH, Chandler	8	25	123	4	119	4.8	0	26	14.9
WALKER, Kelan	8	21	112	7	105	5.0	0	30	13.1
FULLBRIGHT III, Jame	4	4	38	0	38	9.5	1	14	9.5
STEVENSON, Marquez	5	3	22	6	16	5.3	0	14	3.2
BROWN, Terrell	4	4	13	1	12	3.0	0	7	3.0
Team	2	2	0	2	-2	-1.0	0	0	-1.0
HOLGORSEN, Logan	4	2	5	8	-3	-1.5	0	5	-0.8
SMITH, Bryson	7	3	0	9	-9	-3.0	0	0	-1.3
Total	8	293	1318	173	1145	3.9	12	30	143.1
Opponents	8	314	1593	253	1340	4.3	12	72	167.5

PASSING

Name	G	Effic	Comp-Att-Int	Pct	Yds	TD	Long	Avg/G
TUNE, Clayton	8	130.36	170-285-10	59.6	2048	15	54	256.0
HOLGORSEN, Logan	4	97.64	4-9-0	44.4	57	0	33	14.2
Team	2	0.00	0-2-0	0.0	0	0	0	0.0
SMITH, Bryson	7	276.40	1-1-0	100.0	21	0	21	3.0
Total	8	128.98	175-297-10	58.9	2126	15	54	265.8
Opponents	8	143.71	140-238-3	58.8	1848	16	78	231.0

RECEIVING

Name	G	No	Yds	Avg	TD	Long	Avg/G
DELL, Nathaniel	8	29	428	14.8	3	54	53.5
CORBIN, Keith	7	27	352	13.0	1	33	50.3
TRAHAN, Christian	8	22	294	13.4	3	34	36.8
STEVENSON, Marquez	5	20	307	15.4	4	51	61.4
BRADLEY, Tre'Von	6	18	228	12.7	0	39	38.0
SMITH, Bryson	7	16	173	10.8	2	34	24.7
PORTER, Kyle	7	16	95	5.9	1	33	13.6
SINGLETON, Jeremy	4	10	95	9.5	0	21	23.8
CAR, Mulbah	7	6	32	5.3	0	19	4.6
SMITH, Chandler	8	3	29	9.7	0	11	3.6
SAWYER, Peyton	2	3	24	8.0	0	9	12.0
STREET, Ke'Andre	7	2	31	15.5	1	23	4.4
TUNE, Clayton	8	1	21	21.0	0	21	2.6
McGOWAN, Cole	6	1	12	12.0	0	12	2.0
WALKER, Kelan	8	1	5	5.0	0	5	0.6
Total	8	175	2126	12.1	15	54	265.8
Opponents	8	140	1848	13.2	16	78	231.0



INDIVIDUAL STATISTICS

PUNT RETURNS						
Name	No.	Yds	Avg	TD	Long	
JONES, Marcus	17	337	19.8	1	72	
WILLIAMS, Damarion	2	25	12.5	0	25	
DELL, Nathaniel	1	7	7.0	0	7	
Total	20	369	18.5	1	72	
Opponents	4	-5	-1.2	0	0	

KICK RETURNS

Name	No.	Yds	Avg	TD	Long	
JONES, Marcus	5	102	20.4	0	27	
DELL, Nathaniel	5	129	25.8	0	32	
STEVENSON, Marquez	4	145	36.2	1	97	
WILLIAMS, Damarion	2	42	21.0	0	21	
SMITH, Chandler	1	7	7.0	0	7	
Total	17	425	25.0	1	97	
Opponents	11	313	28.5	1	92	

INTERCEPTIONS

Name	No.	Yds	Avg	TD	Long	
HYPOLITE, Hasaan	1	0	0.0	0	0	
JONES, Marcus	1	22	22.0	0	22	
MWANIKI, Thabo	1	0	0.0	0	0	
Total	3	22	7.3	0	22	
Opponents	10	159	15.9	2	64	

FUMBLE RETURNS

Name	No.	Yds	Avg	TD	Long	
PARISH, Derek	1	85	85.0	1	85	
STUARD, Grant	1	34	34.0	1	34	
LEWIS, Shaun	1	2	2.0	0	2	
Total	3	121	40.3	2	85	
Opponents	2	86	43.0	2	85	

FIELD GOALS BY PLAYER

Name	FGM-FGA	Pct.	1-19	20-29	30-39	40-49	50-99	Lg	Blk
WITHERSPOON, Dalton	8-10	80.0	0-0	4-4	1-2	2-3	1-1	53	0
RAMSEY, Kyle	0-1	0.0	0-0	0-0	0-0	0-1	0-0	0	0

FIELD GOALS SEQUENCE

	Houston	Opponents
Tulane	47	(39)
BYU	(27),(49)	_
Navy	(33),(53),(45)	41,35
UCF	35	(34),(24),(38),28
Cincinnati	(27)	(32)
USF	47	_
Memphis	(28),(29)	(34),(49),(47)
Hawai'i	_	49

Numbers in (parentheses) indicate field goal was made

PUNTING

Name	No.	Yds.	Avg	Long	TB	FC	120	50+	Blkd
WILKINS, Laine	38	1583	41.7	62	3	13	18	7	0
Total	38	1583	41.7	62	3	13	18	7	0
Opponents	45	1946	43.2	63	4	12	11	12	0

KICKOFFS

Name	No.	Yds.	Avg	TB	OB	Ret.	Net	YdLn
BAXA, Bubba	44	2769	62.9	30	1	_	_	_
RAMSEY, Kyle	1	65	65.0	1	0	_	_	_
Total	45	2834	63.0	31	1	313	38.8	26
Opponents	46	2848	61.9	26	1	425	38.5	26

SCORING

			• • • • •	• • • • • • • • • • • • • • • • • • • •		• • • • •			
Name	TD	FGs	Kick	Rush	Rcv	Pass	DXP	Saf	Points
WITHERSPOON, Dalton	0	8-10	20-20	0-0	0	0-0	0	0	44
PORTER, Kyle	5	0-0	0-0	0-0	0	0-0	0	0	30
TUNE, Clayton	5	0-0	0-0	0-0	0	1-3	0	0	30
STEVENSON, Marquez	5	0-0	0-0	0-0	0	0-0	0	0	30
TRAHAN, Christian	3	0-0	0-0	0-0	0	0-0	0	0	18
DELL, Nathaniel	3	0-0	0-0	0-0	0	0-0	0	0	18
CAR, Mulbah	2	0-0	0-0	0-0	0	0-0	0	0	12
SMITH, Bryson	2	0-0	0-0	0-0	0	0-0	0	0	12
RAMSEY, Kyle	0	0-1	8-8	0-0	0	0-0	0	0	8
JONES, Marcus	1	0-0	0-0	0-0	0	0-0	0	0	6
FULLBRIGHT III, Jame	1	0-0	0-0	0-0	0	0-0	0	0	6
CORBIN, Keith	1	0-0	0-0	0-0	0	0-0	0	0	6
STREET, Ke'Andre	1	0-0	0-0	0-0	0	0-0	0	0	6
STUARD, Grant	1	0-0	0-0	0-0	0	0-0	0	0	6
PARISH, Derek	1	0-0	0-0	0-0	0	0-0	0	0	6
SMITH, Chandler	0	0-0	0-0	0-0	1	0-0	0	0	2
Total	31	8-11	28-28	0-0	1	1-3	0	0	240
Opponents	33	8-12	30-31	1-1	1	1-1	0	0	256

PAT

PAT PAT

ALL-PURPOSE YARDS

Name	G	Rush	Rec	PR	KOR	IR	Tot	Avg/G
DELL, Nathaniel	8	0	428	7	129	0	564	70.5
PORTER, Kyle	7	424	95	0	0	0	519	74.1
STEVENSON, Marquez	5	16	307	0	145	0	468	93.6
JONES, Marcus	7	0	0	337	102	22	461	65.9
CORBIN, Keith	7	0	352	0	0	0	352	50.3
TRAHAN, Christian	8	0	294	0	0	0	294	36.8
TUNE, Clayton	8	253	21	0	0	0	274	34.2
BRADLEY, Tre'Von	6	0	228	0	0	0	228	38.0
CAR, Mulbah	7	192	32	0	0	0	224	32.0
SMITH, Bryson	7	-9	173	0	0	0	164	23.4
SMITH, Chandler	8	119	29	0	7	0	155	19.4
WALKER, Kelan	8	105	5	0	0	0	110	13.8
SINGLETON, Jeremy	4	0	95	0	0	0	95	23.8
WILLIAMS, Damarion	8	0	0	25	42	0	67	8.4
FULLBRIGHT III, Jame	4	38	0	0	0	0	38	9.5
STREET, Ke'Andre	7	0	31	0	0	0	31	4.4
SAWYER, Peyton	2	0	24	0	0	0	24	12.0
BROWN, Terrell	4	12	0	0	0	0	12	3.0
McGOWAN, Cole	6	0	12	0	0	0	12	2.0
Team	2	-2	0	0	0	0	-2	-1.0
HOLGORSEN, Logan	4	-3	0	0	0	0	-3	-0.8
Total	8	1145	2126	369	425	22	4087	510.9
Opponents	8	1340	1848	-5	313	159	3655	456.9

TOTAL OFFENSE

Name	G	Plays	Rush	Pass	Total	Avg/G
TUNE, Clayton	8	357	253	2048	2301	287.6
PORTER, Kyle	7	105	424	0	424	60.6
CAR, Mulbah	7	52	192	0	192	27.4
SMITH, Chandler	8	25	119	0	119	14.9
WALKER, Kelan	8	21	105	0	105	13.1
HOLGORSEN, Logan	4	11	-3	57	54	13.5
FULLBRIGHT III, Jame	4	4	38	0	38	9.5
STEVENSON, Marquez	5	3	16	0	16	3.2
BROWN, Terrell	4	4	12	0	12	3.0
SMITH, Bryson	7	4	-9	21	12	1.7
Team	2	4	-2	0	-2	-1.0
Total	8	590	1145	2126	3271	408.9
Opponents	8	552	1340	1848	3188	398.5





INDIVIDUAL STATISTICS

OFFENSIVE GAME-BY-GAME

ID III	CCINI	e .	
ימש	^	🖫 (Only OBs Listed	4١

Clayton Tune	Att	Comp	INT	Pct	Yards	TD	Long	Sack	Yds	Effic
Tulane	33	20	2	60.6	319	2	41	4	17	149.7
BYU	31	21	0	67.7	310	2	26	3	14	173.0
Navy	34	24	0	70.6	316	3	51	1	3	177.8
UCF	41	21	2	51.2	263	1	32	3	21	103.4
Cincinnati	34	20	1	58.8	189	0	54	1	9	99.6
USF	25	14	1	56.0	165	3	33	0	0	143.0
Memphis	49	30	1	61.2	270	2	34	1	7	116.9
Hawai'i	38	20	3	52.6	216	2	39	4	29	102.0
TOTALS	285	170	10	59.6	2048	15	54	17	100	130.4

Logan Holgorsen	Att	Comp	INT	Pct	Yards	TD	Long	Sack	Yds	Effic
Navy	3	2	0	66.7	18	0	13	0	0	117.1
UCF	1	1	0	100.0	6	0	6	0	0	150.4
Hawai'i	5	1	0	20.0	33	0	33	1	8	75.4
TOTALS	9	4	0	44.4	57	0	33	1	8	97.6

RUSHING

RUSHING	No-Yds/TD	TULANE	BYU	NAVY	UCF	CIN	USF	MEM	HAWAI'I
PORTER, Kyle	105-424/4	11-57/1	20-94/0	21-52/1	13-52/1	16-69/1	DNP	15-70/0	9-30/0
TUNE, Clayton	72-253/5	12-15/1	10-25/1	6-35/0	10-37/0	4-1/0	10-120/2	10-36/1	1016/0
CAR, Mulbah	52-192/2	7-30/2	3-7/0	DNP	8-33/0	5-14/0	8-49/0	6-12/0	15-47/0
SMITH, Chandler	25-119/0	2-3/0	3-1/0	-	3-19/0	3-9/0	8-75/0	3-7/0	3-5/0
WALKER, Kelan	21-105/0	6-32/0	6-7/0	1-5/0	-	-	8-61/0	-	-
FULLBRIGHT III, James	4-38/1	1-7/0	DNP	DNP	1-12/0	DNP	2-19/1	DNP	-
STEVENSON, Marquez	3-16/0	1-8/0	16/0	-	-	DNP	DNP	1-14/0	DNP
BROWN, Terrell	4-12/0	3-5/0	-	-	1-7/0	DNP	DNP	DNP	DNP
Team	22/0	DNP	-	22/0	DNP	DNP	DNP	DNP	DNP
HOLGORSEN, Logan	23/0	-	DNP	-	1-5/0	DNP	DNP	DNP	18/0
SMITH, Bryson	39/0	-	1-0/0	14/0	-	-	15/0	-	DNP
TOTALS	293-1145/12	43-157/4	44-128/1	31-86/1	37-165/1	28-93/1	37-319/3	35-139/1	38-58/0

RECEIVING

RECEIVING	No-Yds/TD	TULANE	BYU	NAVY	UCF	CIN	USF	MEM	HAWAI'I	
DELL, Nathaniel	29-428/3	1-26/0	3-37/1	1-13/0	6-88/1	3-60/0	3-28/0	6-64/0	6-112/1	
CORBIN, Keith	27-352/1	4-46/0	4-58/0	5-58/0	4-51/0	3-53/0	4-67/1	3-19/0	DNP	
STEVENSON, Marquez	20-307/4	5-118/1	1-19/0	9-129/2	1-12/0	DNP	DNP	4-29/1	DNP	
TRAHAN, Christian	22-294/3	1-3/0	3-69/1	1-6/0	-	4-21/0	3-23/1	5-84/0	5-88/1	
BRADLEY, Tre'von	18-228/0	2-45/0	2-32/0	5-49/0	6-76/0	DNP	DNP	1-12/0	2-14/0	
SMITH, Bryson	16-173/2	1-6/0	1-16/0	-	3-38/0	3-31/0	3-45/1	5-37/1	DNP	
SINGLETON, Jeremy	10-95/0	2-23/0	2-34/0	DNP	DNP	2-14/0	DNP	4-24/0	DNP	
PORTER, Kyle	16-95/1	-	2-16/0	5-79/1	16/0	2-2/0	DNP	2-1/0	4-3/0	
CAR, Mulbah	6-32/0	2-21/0	1-12/0	DNP	-	23/0	1-2/0	-	-	
STREET, Ke'Andre	2-31/1	1-23/1	-	-	-	-	-	DNP	1-8/0	
SMITH, Chandler	3-29/0	1-8/0	-	-	1-10/0	1-11/0	-	-	-	
SAWYER, Peyton	3-24/0	DNP	DNP	DNP	DNP	DNP	DNP	-	3-24/0	
TUNE, Clayton	1-21/0	-	-	-	-	-	1-21/0	-	-	
McGOWAN, Cole	1-12/0	-	1-12/0	DNP	DNP	-	-	-	-	
WALKER, Kelan	1-5/0	-	1-5/0	-	-	-	-	-	-	
TOTALS	175-2126/15	20-319/2	21-310/2	26-334/3	22-269/1	20-189/0	15-186/3	30-270/2	21-249/2	



TEAM STATS/STARTERS

TEAM TOTALS

	Score	1st Downs	Rushing No-Yds-TD	Passing (C-A-I-Yds-TD)	Total Offense (Play-Yds)	Punts NoAvg.	Fumbles NoLost	Penalties NoYds	KO Ret. NoYds	Punt Ret. NoYds	Int. Ret. NoYds.	3rd-Down Convrsn.	Time of Poss.
Tulane	31	16	45-70-1	11-25-0-141-1	70-211	8-51.2	1-0	8-66	2-57	0-0	2-73	4-16	28:47
Houston	49	22	43-157-4	20-33-2-319-2	76-476	3-41.7	3-3	10-84	1-97	7-108	0-0	6-13	31:13
BYU	43	23	24-78-2	25-35-0-400-4	59-478	5-45.8	1-0	9-73	1-21	1-0	0-0	3-10	25:48
Houston	26	26	44-128-1	21-33-0-310-2	77-438	5-35.2	1-0	10-113	3-48	1-25	0-0	8-16	34:12
Houston	37	23	31-86-1	26-37-334-3	68-420	2-51.5	1-1	9-77	1-14	1-20	1-0	6-13	29:11
at Navy	21	16	50-166-1	10-18-206-2	68-372	4-34.8	0-0	6-55	0-0	0-0	0-0	8-17	30:49
UCF	44	32	51-353-3	19-33-0-328-2	84-681	3-44.0	2-1	8-70	2-44	0-0	2-41	8-15	27:19
Houston	21	26	37-165-1	22-42-2-269-1	79-434	6-45.0	0-0	7-60	3-79	1-17	0-0	6-16	32:41
Houston	10	15	28-93-1	20-34-1-189-0	62-282	7-39.4	1-1	5-37	3-67	1-13	1-0	5-15	27:31
at Cincinnati	38	24	39-342-4	20-30-1-168-1	69-510	4-43.5	0-0	5-35	1-45	0-0	1-2	5-12	32:29
USF	21	24	41-136-1	18-39-0-223-1	80-359	8-46.6	2-2	2-21	2-34	14	1-38	5-17	31:01
Houston	56	25	37-319-3	15-26-1-186-3	63-505	4-42.0	0-0	8-75	0-0	5-145	0-0	5-12	28:59
Houston	27	26	25-139-1	30-49-270-2	84-409	4-39.8	1-1	7-75	4-92	1-14	1-22	5-16	33:29
at Memphis	30	20	30-64-0	22-35-246-2	65-310	5-36.4	1-0	0-0	1-8	1-0	1-0	7-15	26:31
Houston	14	20	38-58-0	21-43-3-249-2	81-307	7-306	0-0	5-25	2-28	3-27	0-0	7-19	33:04
vs. Hawai'i	28	11	34-131-0	15-23-136-3	56-267	8-38.4	1-0	3-40	2-104	11	3-5	4-14	26:56

STARTING LINEUPS

OFFENSE	LT	LG	C	RG	RT	QB	RB	WR	TE	WR	WR
Tulane	Paul	Murphy	Freeman	Jones	Bardwell	Tune	Porter	Singleton	Corbin^	Stevenson	Dell
BYU	Paul	Murphy	B. Jones	Banes	Bardwell	Tune	Porter	Singleton	Corbin^	Stevenson	Bradley
Navy	Unije	Murphy	B. Jones	Banes	Bardwell	Tune	Porter	Dell	Corbin^	Stevenson	Bradley
UCF	Unije	Murphy	Freeman	Jones	Bardwell	Tune	Corbin^	Dell	Trahan	Stevenson	Bradley
at Cincinnati	Unije	Murphy	Freeman	Jones	Bardwell	Tune	Porter	Singleton	Trahan	Corbin	Dell
USF	Unije	Murphy	B. Jones	Banes	Bardwell	Tune	Car	B. Smith	Trahan	Corbin	Dell
at Memphis	Unije	Murphy	Freeman	Banes	Jones	Tune	Porter	Singleton	Corbin^	Stevenson	Dell
vs. Hawai'i	Unije	Murphy	Freeman	Banes	Boatman	Tune	Porter*	Parish*	Trahan	Bradley	Dell

^{* -} Started two running backs | \land - Started four wide receivers | ! - Started five wide receivers

DEFENSE	BANDIT	DT	NG	DE	WILL	MIKE	СВ	FS	BS	СВ	SAM
Tulane	Turner	Bell	Nwankwo	Anenih	Mutin	Stuard	M. Jones	0wens	Anderson	Williams	Stewart
BYU	Turner	Hall	Nwankwo	Anenih	Mutin	Stuard	S. Lewis	0wens	Hypolite	Williams	Stewart
Navy	Turner	Hall	Nwankwo	Parish	Mutin	Stuard	M. Jones	0wens	Hypolite	Williams	Stewart
UCF	Turner	Hall	Nwankwo	Anenih	Carmouche	Stuard	M. Jones	0wens	Anderson	Williams	Rogers ^
at Cincinnati	Parish	Hall	Nwankwo	Anenih	Carmouche	Stuard	M. Jones	0wens	Anderson	Williams	Stewart
USF	Parish	Hall	Nwankwo	Anenih	Stuard	Nunnery	M. Jones	Mwaniki	Hypolite	Williams	Anderson
at Memphis	Parish	Hall	Neal	Anenih	Stuard	Carmouche	M. Jones	Mwaniki	Hypolite	Williams	Anderson
vs. Hawai'i	Parish	Hall	Neal	Anenih	Anderson	Carmouche	M. Jones	Mwaniki	Hypolite	Williams	Stewart

^{* -} Started six defensive backs





TEAM STATS

3RD-DOWN CONVERSIONS

Date	Opponent	Score	0ve	rall	1s	t Qtr	2nc	l Qtr	3rd	l Qtr	4th	Qtr	0	T
0ct. 8	Tulane	W, 49-31	6-13	46.2%	0-2	0.0%	4-6	66.7%	2-3	66.7%	0-2	0.0	_	
Oct. 16	BYU	L, 26-43	8-16	50.0%	1-4	25.0%	4-4	100.0%	2-2	100.0%	1-6	16.6%	_	_
0ct. 24	at Navy	W, 37-31	6-13	46.2%	0-4	0.0%	1-3	33.3%	2-3	66.7%	3-3	100.0%	_	_
0ct. 31	UCF	L, 21-44	6-16	37.5%	2-4	50.0%	2-5	40.0%	1-5	20.0%	1-2	50.0%	_	_
Nov. 7	at Cincinnati	L, 10-38	5-15	33.3%	1-4	25.0%	2-5	40.0%	1-2	50.0%	1-4	25.0%	_	
Nov. 14	USF	W, 56-21	5-12	41.7%	2-3	66.7%	2-5	40.0%	0-2	0.0%	1-2	50.0%	_	_
Dec. 12	at Memphis	L, 27-30	5-16	31.2%	0-3	0.0%	2-4	50.0%	2-3	66.7%	1-6	16.7%	_	_
Dec. 24	vs. Hawaii	L, 14-28	7-19	36.8%	1-4	25.0%	1-5	20.0%	5-5	100.0%	0-5	0.0%		

4TH-DOWN CONVERSIONS

Date	Opponent	Score	0ve	erall	1s	t Qtr	2nd	l Qtr	3rd	Qtr	4th	Qtr	0	Γ
0ct. 8	Tulane	W, 49-31	2-3	66.7%	0-1	0.0%	1-1	100.0%	1-1	100.0%	0-0	0.0%	_	
Oct. 16	BYU	L, 26-43	0-1	0.0%	0-0	0.0%	0-0	0.0%	0-0	0.0%	0-1	0.0%	_	
Oct. 24	at Navy	W, 37-21	2-2	100.0%	2-2	100.0%	0-0	0.0%	0-0	0.0%	0-0	0.0%	_	_
Oct. 31	UCF	L, 21-44	1-1	100.0%	0-0	0.0%	0-0	0.0%	1-1	100.0%	0-0	0.0%	_	_
Nov. 7	at Cincinnati	L, 10-38	2-2	100.0%	0-0	0.0%	1-1	100.0%	0-0	0.0%	1-1	100.0%	_	
Nov. 14	USF	W, 56-21	0-1	0.0%	0-1	0.0%	0-0	0.0%	0-0	0.0%	0-0	0.0%	_	
Dec. 12	at Memphis	L, 27-30	5-5	100.0%	1-1	100.0%	0-0	0.0%	0-0	0.0%	4-4	100.0%	_	_
Dec. 24	vs Hawai'i	L, 14-28	2-4	50.0%	0-0	0.0%	0-0	0.0%	0-0	0.0%	2-4	50.0%	_	

TIME OF POSSESSION

	01 1 0000							
Date	Opponent	Score	Overall	1st Qtr	2nd Qtr	3rd Qtr	4th Qtr	
0ct 8	Tulane	W, 49-31	31:13	5:55	9:07	8:47	7:24	
0ct 16	BYU	L, 26-43	34:12	10:43	8:35	6:48	8:06	
0ct 24	at Navy	W, 37-21	29:11	7:08	7:45	7:09	7:09	
0ct 31	UCF	L, 21-44	32:41	8:52	8:15	7:39	7:55	
Nov 7	at Cincinnati	L, 10-38	27:31	8:39	7:49	2:44	8:19	
Nov 14	USF	W, 56-21	28:59	8:59	8:01	4:51	7:08	
Dec 12	at Memphis	L, 27-30	33:29	8:33	9:48	5:16	9:52	
Dec 24	vs Hawai'i	L, 14-28	33:04	7:48	7:16	11:20	6:40	

GAME OPENING DRIVES

		Но	Opponent					
Opp.	Plays	Yds.	TOP	Result	Plays	Yds.	TOP	Result
Tulane	5	36	1:18	Interception	3	7	1:06	Punt
BYU	10	65	5:07	FG	1	78	0:19	TD
at Navy	5	13	2:29	Punt	3	6	1:56	Punt
UCF	7	22	4:06	Punt	9	63	2:55	Field Goal
at Cincinnati	7	30	3:49	Punt	5	84	2:20	Touchdown
USF	3	75	0:56	TD	6	37	2:08	Punt
at Memphis	15	64	7:03	FG	3	-7	1:28	Punt

SECOND HALF OPENING DRIVES

		Но	Opponent					
Opp.	Plays	Yds.	TOP	Result	Plays	Yds.	TOP	Result
Tulane	10	75	4:03	Touchdown	5	7	1:58	Punt
BYU	8	9	4:01	Touchdown	3	0	0:57	Punt
at Navy	4	18	1:50	Punt	9	51	4:02	Missed FG
UCF	4	21	1:53	Punt	8	64	2:15	Missed FG
at Cincinnati	7	25	2:44	Punt	17	60	9:12	Field Goal
USF	5	19	2:29	Punt	3	4	1:09	Punt
at Memnhis	8	34	2.55	Punt	9	75	3.14	Touchdown

77

HOUSTONFOOTBALL



DEFENSIVE STATS

Nan	1e	GP	Solo	Ast	Total	TFL/Yds	Sacks-Yards	Int-Yds	BrUp	QBH	Rcv-Yds	FF	Kick	Saf
)	STUARD, Grant	7	35	26	61	5.0-21	1.0-14			1	1-34			
8	MWANIKI, Thabo	8	25	8	33	1.0-1		1-0	2					
7	HYPOLITE, Hasaan	8	17	13	30	2.0-5		1-0	1					-
2	OWENS, Gervarrius	8	18	10	28	2.0-3			2					
<u>.</u>	WILLIAMS, Damarion	8	21	6	27	2.0-3			7	1				
2	ANDERSON, Deontay	6	14	12	26	1.0-2	1.0-2		3					
98	TURNER, Payton	5	17	8	25	10.5-45	5.0-33			1		1	1	
31	PARISH, Derek	8	11	14	25	5.5-24	3.5-19			4	1-85			
3	JONES, Marcus	7	18	6	24	2.0-3		1-22	4					
92	HALL, Logan	8	9	14	23	2.0-4	1.0-2		1	3				
BA.	MUTIN, Donavan	3	16	6	22	2.0-2	1.0-1			1				
2	ANENIH, David	8	13	4	17	6.5-46	4.5-42		1	5		1		
)	STEWART, JoVanni	7	9	8	17	3.5-5								
4	NUNNERY, Mannie	8	11	4	15	2.5-14	1.5-10			1				
10	CARMOUCHE, Jordan	7	3	9	12	1.0-1			<u> </u>	<u> </u>	<u>:</u>	<u> </u>		
93	BELL, Atlias	7	6	6	12	2.0-6	1.5-6	-						
6	ROGERS, Jayce	7	9	3	12		0	•	1		•			<u>_</u>
0	NWANKWO, Chidozie	8	8	3	11	1.5-2	•	•		•	•	•	•	<u> </u>
3	GREEN, Art	8	8	2	10	1.5 2	•	•	2	•		•	•	
.4	ROBINSON, Malik	4	7	2	9	1.0-6	•	•		•	•	1	•	
4	JONES, D'Anthony	4	7	2	9	1.5-4	1.0-2	· · ·	· · ·	1	•		· · ·	·
21	SPREWELL, Gleson	5	6	2	8		1.0 2	•	•	'	•		•	
99	CHARLES-PIERRE, Oliv	8	2	6	8	0.5-0	•	•	•	•	•	•	•	
95	NEAL, Jamykal	7	2	5	7	0.5-0	0.5-1	•	· ·	1	•		<u> </u>	
19	PAYNE, Taures	- 8	4	3	7	1.0-9	1.0-9	•			•		•	<u> </u>
30	DUKE, Alexander	8	2	4	6	1.0-9	1.0-3	•	•	2	•	•	•	<u> </u>
19 19	LEWIS, Shaun	8	4	4	4	-	•	•	2		1-2	•	•	<u> </u>
3	TUNE, Clayton	8	2	1	3	•	•	•		•	1-2	•	•	<u> </u>
20	MOORE, Jordan	6	3	ı	3	1.0-9	1.0-9			•	•	•	•	<u> </u>
15	KIRVEN, Zamar	3	2	•	2	1.0-9	1.0-9	•	•		•	•	•	
3	VAUGHN, Garrison	3	2	•	2	1.0-0	•	•		•	•	•	•	
34 34		6	2	•	2	•	•	•	•			•	•	
94 2E	McGOWAN, Cole GOODEN, Elijah	2	2	•	2	•	•	•	•		•	•	•	
			<u>Z</u>	•		•	•	•	•	· · ·	•		•	<u> </u>
13 34	FULLBRIGHT III, Jame	7		•	1	•	•	•		•		1		
	CAR, Mulbah		1	1		0.5.2	0.5.2							<u> </u>
96	CEASER, Nelson	2		1	1	0.5-2	0.5-2	•	•	•	•	•	•	<u> </u>
15	TRAHAN, Christian	8	1				•				•			
0	BOATMAN, Jordan	2		11	1	•	•	•	•		•	•	•	<u> </u>
26	MORGAN, Ja'Kori	3		1	1	•	•							
27	WILLIS-DALTON, Amaud	8	1		1	•	•							
	SINGLETON, Jeremy	4	1		11	•				•				
ļ	DELL, Nathaniel	8	1		1									
25	SMALL, D.J. Total	8				-			2					
			321	190	511	59-224	24-152	3-22	28	21	3-121	4	1	

HOUSTON GIVEAWAYS/TAKEAWAYS

		Givea	ways		Takeaways					
Game	Fum	Int	Tot	Fum	Int	Tot	Dif.			
Tulane	3	2	5	0	0	0	-5			
BYU	0	0	0	0	0	0	0			
at Navy	1	0	1	0	1	1	0			
UCF	0	2	2	1	0	1	-1			
at Cincinnati	1	1	2	0	1	1	-1			
USF	0	1	1	2	0	2	+1			
at Memphis	1	1	2	0	1	1	-1			
Hawai'i	0	3	3	0	0	0	-3			

OPENING DRIVES — **OFFENSE**

1st Half	2nd Half
Interception	Touchdown
Field Goal	Touchdown
Punt	Punt
Punt	Punt
Punt	Punt
Touchdown	Punt
Field Goal	Punt
Interception	Touchdown
	Interception Field Goal Punt Punt Punt Touchdown Field Goal

OPENING DRIVES — DEFENSE

Game	1st Half	2nd Half
Tulane	Punt	Punt
BYU	Touchdown	Punt
at Navy	Punt	Missed FG
UCF	Field Goal	Missed FG
at Cincinnati	Touchdown	Field Goal
USF	Punt	Punt
at Memphis	Punt	Touchdown
Hawaii	Punt	Punt

OPENING DRIVES — **OFFENSE**

Game	Result	Score
Tulane	Won (Received)	W, 49-31
BYU	Lost (Received)	L, 26-43
at Navy	Won (Received)	W, 37-21
UCF	Won (Received)	L, 21-44
at Cincinnati	Lost (Received)	L, 10-38
USF	Lost (Received)	W, 56-21
at Memphis	Won (Received)	L, 30-27
vs. Hawai'i	Won (Kicked)	L, 14-28







DEFENSIVE STATS

DEFENSIVE GAME-BY-GAME

IACKLLS										
TOTAL TACKLES	UA-A	TOT	TULANE	BYU	NAVY	UCF	CIN	USF	MEM	HAWAI'I
STUARD, Grant	35-26	61	2-7	4-1	5-2	6-6	3-5	5-4	10-1	DNP
MWANIKI, Thabo	25-8	33	4-2	2-2	2-0	3-1	3-0	7-0	2-1	2-2
HYPOLITE, Hasaan	17-13	30	2-3	1-0	1-0	0-1	1-1	1-2	6-1	5-5
OWENS, Gervarrius	18-10	28	1-4	4-2	5-1	6-0	2-1	-	-	0-2
WILLIAMS, Damarion	21-6	27	4-2	2-1	2-0	5-1	3-2	-	4-0	1-0
ANDERSON, Deontay	14-12	26	1-0	DNP	DNP	3-6	1-3	1-0	1-1	7-2
TURNER, Payton	17-8	25	5-2	5-1	3-5	3-0	DNP	DNP	1-0	DNP
PARISH, Derek	11-14	25	1-2	-	3-0	-	4-5	1-4	1-0	1-3
JONES, Marcus	18-6	24	-	DNP	3-4	2-1	6-1	1-0	5-0	1-0
HALL, Logan	9-14	23	2-2	0-1	2-2	0-1	1-3	1-5	-	3-0
MUTIN, Donavan	16-6	22	2-2	8-2	6-2	DNP	DNP	DNP	DNP	DNP
ANENIH, David	13-4	17	4-0	1-0	-	3-0	0-2	1-1	2-0	2-1
STEWART, JoVanni	9-8	17	1-2	1-1	1-1	3-2	2-1	DNP	-	1-1
NUNNERY, Mannie	11-4	15	3-0	-	-	2-0	-	6-2	-	0-2
ROGERS, Jayce	9-3	12	-	3-1	1-0	0-2	2-0	DNP	-	3-0
CARMOUCHE, Jordan	3-9	12	-	-	0-1	1-2	0-4	DNP	2-0	0-2
BELL, Atlias	6-6	12	0-3	0-1	2-0	1-1	1-1	DNP	2-0	-
NWANKWO, Chidozie	8-3	11	1-0	1-1	2-0	2-0	1-0	1-1	-	0-1
GREEN, Art	8-2	10	-	1-0	2-0	1-1	1-1	2-0	-	1-0
ROBINSON, Malik	7-2	9	DNP	DNP	DNP	3-1	-	DNP	1-0	3-1
JONES, D'Anthony	7-2	9	3-1	-	DNP	3-1	1-0	DNP	DNP	DNP
CHARLES-PIERRE, Olivier	2-6	8	0-1	0-1	1-0	0-2	1-0	0-2	-	-
SPREWELL, Gleson	6-2	8	DNP	DNP	DNP	0-1	1-0	5-1	-	-
NEAL, Jamykal	2-5	7	-	0-1	DNP	0-1	-	1-2	1-0	0-1
PAYNE, Taures	4-3	7	1-1	-	2-0	-	0-1	0-1	1-0	-
DUKE, Alexander	2-4	6	-	-	-	-	0-1	2-3	-	-
LEWIS, Shaun	4-0	4	-	1-0	-	2-0	-	1-0	-	-
TUNE, Clayton	2-1	3	-	-	-	1-0	-	-	-	1-1
MOORE, Jordan	3-0	3	-	DNP	-	-	1-0	2-0	-	DNP
GOODEN, Elijah	2-0	2	DNP	DNP	DNP	DNP	DNP	DNP	1-0	1-0
VAUGHN, Garrison	2-0	2	1-0	DNP	DNP	DNP	DNP	DNP	-	1-0
McGOWAN, Cole	2-0	2	-	-	DNP	DNP	-	1-0	-	1-0
KIRVEN, Zamar	2-0	2	DNP	DNP	DNP	-	-	2-0	DNP	DNP
CAR, Mulbah	1-0	1	-	-	DNP	1-0		-	-	-
DELL, Nathaniel	1-0	1	-	-	-	-	-	-	-	1-0
BOATMAN, Jordan	0-1	1	DNP	DNP	DNP	DNP	DNP	DNP	_	0-1
FRAHAN, Christian	1-0	1	-	-	-	-	1-0	-	-	-
FULLBRIGHT III, James	1-0	1	_	DNP	DNP	-	DNP	1-0	DNP	-
SINGLETON, Jeremy	1-0	1	1-0	-	DNP	DNP	-	DNP	- DIVI	DNP
MORGAN, Ja'Kori	0-1	1	DNP	DNP	- DIVI	0-1		DNP	DNP	DNP
WILLIS-DALTON, Amaud	1-0	1	- UNP	1-0	-	V-1		DINE -	DINE -	- PITE
CEASER, Nelson	0-1	1	-	DNP	DNP	DNP	DNP	DNP	DNP	0-1
CLASER, NEISOII	U- I	- 1	-	אוע	UNY	אוע	UNY	UNP	υNP	U-1



DEFENSIVE STATS

DEFENSIVE GAME-BY-GAME

TACKLES FOR LOSS

TACKLES FOR LOSS	UA-A	TOT	TULANE	BYU	NAVY	UCF	CIN	USF	MEM	HAWAI'I	
TURNER, Payton DL	9-3	10.5	4.5-16	1.5-9	2.5-7	1.0-8	DNP	DNP	1.0-5	DNP	
ANENIH, David DL	6-1	6.5	1.0-11	1.0-13		1.0-6		1.5-12	1.0-1	1.0-3	
PARISH, Derek DL	4-3	5.5	1.0-6	_	1.0-3		_	2.0-8	1.0-6	0.5-1	
STUARD, Grant LB	5-0	5.0		1.0-1		1.0-14		1.0-1	2.0-5	DNP	
STEWART, JoVann	3-1	3.5	1.0-1	0.5-1		1.0-1		DNP		1.0-2	
NUNNERY, Mannie LB	1-3	2.5	1.0-7	_			_	0.5-2	_	1.0-5	
BELL, Atlias DL	1-2	2.0	0.5-0			1.5-6		DNP			
JONES, Marcus CB	2-0	2.0		DNP					2.0-3	-	
OWENS, Gervarri	1-2	2.0	_	_	1.0-2	_	_	_	_	1.0-1	
WILLIAMS, Damar CB	2-0	2.0					1.0-2		1.0-1	-	
HYPOLITE, Hasaa	2-0	2.0	1.0-3	_	_	_	_	_	1.0-2	_	
MUTIN, Donavan LB	2-0	2.0	_	1.0-1	1.0-1	DNP	DNP	DNP	DNP	DNP	
HALL, Logan DL	1-2	2.0	0.5-1		1.5-3				_		
JONES, D'Anthon DL	1-1	1.5	0.5-2		DNP	1.0-2		DNP	DNP	DNP	
NWANKWO, Chido DL	1-1	1.5	_	0.5-1			1.0-1		_		
PAYNE, Taures DL	1-0	1.0	1.0-9	_					_		
MOORE, Jordan	1-0	1.0		DNP				1.0-9		DNP	
KIRVEN, Zamar LB	1-0	1.0	DNP	DNP	DNP	_	_	1.0-6	DNP	DNP	
ROBINSON, Malik LB	1-0	1.0	DNP	DNP	DNP	_	_	DNP	_	1.0-6	
ANDERSON, Deont	1-0	1.0	_	DNP	DNP	_	_	_	_	1.0-2	
CARMOUCHE, Jord LB	1-0	1.0	_	_	_	_	_	DNP	1.0-1	_	
MWANIKI, Thabo	1-0	1.0	_	_	_	_	_	_	_	1.0-1	
CEASER, Nelson DL	0-1	0.5	_	DNP	DNP	DNP	DNP	DNP	DNP	0.5-2	
CHARLES-PIERRE DL	0-1	0.5	_	0.5-0	_	_	_		_		
NEAL, Jamykal DL	0-1	0.5			DNP	0.5-1					

SACKS

SACKS	UA-A	TOT	TULANE	BYU	NAVY	UCF	CIN	USF	MEM	HAWAI'I	
TURNER, Payton	5-0	5.0	2.0-11	1.0-9		1.0-8	DNP	DNP	1.0-5	DNP	
ANENIH, David	4-1	4.5	1.0-11	1.0-13	_	1.0-6	_	1.5-12	_	_	
PARISH, Derek	3-1	3.5	1.0-6	_	_	_	_	1.5-7	1.0-6	_	
NUNNERY, Mannie	1-1	1.5	1.0-7	_	_	_	_	_	_	0.5-3	
BELL, Atlias	1-1	1.5	_	_	_	1.5-6	_	DNP	_	_	
ANDERSON, Deontay	1-0	1.0	_	DNP	DNP	_	_	_	_	1.0-2	
HALL, Logan	1-0	1.0	_	_	1.0-2	_	_	_	_	_	
JONES, D'Anthony	1-0	1.0	_	_	DNP	1.0-2	_	DNP	DNP	DNP	
PAYNE, Taures	1-0	1.0	1.0-9	_	_	_	_	_	_	_	
MOORE, Jordan	1-0	1.0	_	DNP	_	_	_	1.0-9	-	DNP	
MUTIN, Donavan	1-0	1.0	_	_	1.0-1	DNP	DNP	DNP	DNP	DNP	
STUARD, Grant	1-0	1.0	_	_	_	1.0-14	_	_	_	DNP	
NEAL, Jamykal	0-1	0.5	_	_	DNP	0.5-1	_	_	_	_	_
CEASER, Nelson	0-1	0.5		DNP	DNP	DNP	DNP	DNP	DNP	0.5-2	





2020 PARTICPATION

	Name	GP/GS	TULANE	BYU	NAVY	UCF	CIN
50	AJIJOLAIYA, Hakeem	3/-					
2	ANDERSON, Deontay	6/6	START			START	START
12	ANENIH, David	8/7	START	START	XXX	START	START
71	BANES, Max	8/5	XXX	START	START	XXX	XXX
64	BARDWELL, Dennis	6/6	START	START	START	START	START
4C	BAXA, Bubba	8/-	XXX	XXX	XXX	XXX	XXX
93	BELL, Atlias	7/1	START	XXX	XXX	XXX	XXX
70	BOATMAN, Jordan	2/1					
53	BOWMAN, Derek	1/-					
81	BRADLEY, Tre'Von	6/4	XXX	START	START	START	
37	BROWN, Terrell	4/-	XXX	XXX	XXX	XXX	
34	CAR, Mulbah	7/1	XXX	XXX		XXX	XXX
40	CARMOUCHE, Jordan	7/4	XXX	XXX	XXX	START	START
96	CEASER, Nelson	2/-	XXX				
99	CHARLES-PIERRE, Olivier	8/-	XXX	XXX	XXX	XXX	XXX
18	CLEMMONS, Kelvin	1/-					
2A	CORBIN, Keith	7/7	START	START	START	START	START
88	CREAMER, Shane	8/-	XXX	XXX	XXX	XXX	XXX
59	DAULONG, Jacob	4/-	XXX			XXX	XXX
4	DELL, Nathaniel	8/7	START	XXX	START	START	START
3C	DIXON, Dylan	1/-					
30	DUKE, Alexander	8/-	XXX	XXX	XXX	XXX	XXX
1D	EDMONDS, Darius	2/-					
89	EICHENBERGER, Parker	8/-	XXX	XXX	XXX	XXX	XXX
75	FREEMAN, Jack	7/5	START		XXX	START	START
56	GARZA, Jacob	4/-	XXX				
57	GATELEY, Gavin	7/-		XXX	XXX	XXX	XXX
2E	GOODEN, Elijah	2/-					
80	GOODSON, Dekalen	8/-	XXX	XXX	XXX	XXX	XXX
36	GREEN, Art	8/-	XXX	XXX	XXX	XXX	XXX

2021 SEASON

COACHING STAFF

PA	RTICIPATION G	AME-	BY-GA	ME							
	Name	GP/GS	TULANE	BYU	NAVY	UCF	CIN	USF	MEM	HAWAI'I	
50	AJIJOLAIYA, Hakeem	3/-						XXX	XXX	XXX	
<u>2</u> 12	ANDERSON, Deontay ANENIH, David	6/6 8/7	START START	START	XXX	START START	START START	START START	START START	START START	
71	BANES, Max	8/5	XXX	START	START	XXX	XXX	START	START	START	
64	BARDWELL, Dennis	6/6	START	START	START	START	START	START			
4C	BAXA, Bubba	8/-	XXX								
93	BELL, Atlias	7/1	START	XXX	XXX	XXX	XXX		XXX	XXX	
70 53	BOATMAN, Jordan BOWMAN, Derek	2/1 1/-						XXX	XXX	START	
81	BRADLEY, Tre'Von	6/4	XXX	START	START	START			XXX	START	
37	BROWN, Terrell	4/-	XXX	XXX	XXX	XXX					
34	CAR, Mulbah	7/1	XXX	XXX		XXX	XXX	START	XXX	XXX	
40 96	CARMOUCHE, Jordan CEASER, Nelson	7/4 2/-	XXX	XXX	XXX	START	START		START	START XXX	
99	CHARLES-PIERRE, Olivier	8/-	XXX								
18	CLEMMONS, Kelvin	1/-						XXX			
2A	CORBIN, Keith	7/7	START								
88 59	CREAMER, Shane DAULONG, Jacob	8/- 4/-	XXX								
4	DELL, Nathaniel	8/7	START	XXX	START	START	START	START	START	START	
3C	DIXON, Dylan	1/-						XXX			
30	DUKE, Alexander	8/-	XXX								
1D 89	EDMONDS, Darius EICHENBERGER, Parker	2/- 8/-	XXX								
75	FREEMAN, Jack	7/5	START		XXX	START	START	XXX	START	START	
56	GARZA, Jacob	4/-	XXX					XXX	XXX	XXX	
57	GATELEY, Gavin	7/-		XXX							
2E	GOODEN, Elijah	2/-							XXX	XXX	
80 36	GOODSON, Dekalen GREEN, Art	8/-	XXX								
92	HALL, Logan	8/7	XXX	START							
6A	HOLGORSEN, Logan	4/-	XXX		XXX	XXX				XXX	
17	HYPOLITE, Hasaan	8/5	XXX	START	START	XXX	XXX	START	START	START	
2D	FULLBRIGHT III	4/-	XXX			XXX		XXX		XXX	
67 52	JOHNSON, Cam'Ron JONES, Braylon	1/- 7/7	START	START	START	START	START	XXX START	START		
44	JONES, D'Anthony	4/-	XXX	XXX	JIAIII	XXX	XXX	JIANI	JIAIII		
8	JONES, Marcus	7/7	START		START	START	START	START	START	START	
15	KIRVEN, Zamar	3/-				XXX	XXX	XXX			
39 84	LEWIS, Shaun McGOWAN, Cole	8/1 6/-	XXX	START XXX	XXX	XXX	XXX	XXX	XXX	XXX	
20	MOORE, Jordan	6/-	XXX		XXX	XXX	XXX	XXX	XXX		
26	MORGAN, Ja'Kori	3/-			XXX	XXX	XXX				
77	MURPHY, Keenan	8/8	START								
3A	MUTIN, Donavan	3/3	START	START	START						
28 95	MWANIKI, Thabo NEAL, Jamykal	8/3 7/2	XXX	XXX	XXX	XXX	XXX	START XXX	START START	START START	
58	NNANNA, Ugonna	1/-					,,,,,	XXX			
14	NUNNERY, Mannie	8/1	XXX	XXX	XXX	XXX	XXX	START	XXX	XXX	
10	NWANKWO, Chidozie	8/6	START	START	START	START	START	START	XXX	XXX	
32 65	OWENS, Gervarrius PANCOTTI, Gio	8/5 8/-	START XXX	START XXX	START XXX	START XXX	START XXX	XXX	XXX	XXX	
31	PARISH, Derek	8/5	XXX	XXX	START	XXX	START	START	START	START	
76	PAUL, Patrick	2/2	START	START							
49	PAYNE, Taures	8/-	XXX								
22	PORTER, Kyle	7/6	START	START	START	XXX	START		START	START	
51 82	RAMSEY, Kyle ROBINSON, Dylan	2/- 1/-					XXX	XXX			
24	ROBINSON, Malik	4/-				XXX	XXX		XXX	XXX	
16	ROGERS, Jayce	7/1	XXX	XXX	XXX	START	XXX		XXX	XXX	
83	SAWYER, Peyton	2/-							XXX	XXX	
1E 13	SEGOVIA, Andrew SINGLETON, Jeremy	4/-	XXX START	START	XXX	XXX	START	XXX	XXX		
25	SMALL, D.J.	8/-	XXX								
1	SMITH, Bryson	7/1	XXX	XXX	XXX	XXX	XXX	START	XXX		
8A	SMITH, Chandler	8/-	XXX								
21	SPREWELL, Gleson	5/-				XXX	XXX	XXX	XXX	XXX	
<u>5</u>	STEVENSON, Marquez STEWART, JoVanni	5/5 7/5	START START	START START	START START	START XXX	START		START XXX	START	
1B	STREET, Ke'Andre	7/-	XXX	XXX	XXX	XXX	XXX	XXX		XXX	
0	STUARD, Grant	7/7	START								
79	TODD, Chayse	1/-						XXX			
85	TRAHAN, Christian	8/5	XXX	XXX	XXX	START	START	START	START	START	
3 98	TUNE, Clayton TURNER, Payton	8/8 5/4	START START	START START	START START	START START	START	START	START XXX	START	
74	UNIJE, Reuben	7/6		XXX	START	START	START	START	START	START	
33	VAUGHN, Garrison	3/-	XXX						XXX	XXX	
29	WALKER, Kelan	8/-	XXX								
35 2C	WELCH, Mike WILKINS, Laine	1/- 8/-	XXX								
6	WILKINS, Laine WILLIAMS, Damarion	8/8	START								
27	WILLIS-DALTON, Amaud	8/-	XXX								
47	WITHERSPOON, Dalton	7/-	XXX	XXX	XXX	XXX	XXX		XXX	XXX	

SEASON SUPERLATIVES

HOUSTON S	EASON	HIGHS
Rushes	21	PORTER, Kyle at Navy (Oct 24, 2020
Yards Rushing	120	TUNE, Clayton vs USF (Nov 14, 2020
TD Rushes	2	CAR, Mulbah vs Tulane (Oct 8, 2020
		TUNE, Clayton vs USF (Nov 14, 2020
Long Rush	30	WALKER, Kelan vs USF (Nov 14, 2020
Pass attempts	49	TUNE, Clayton at Memphis (Dec 12, 2020
Pass completions	30	TUNE, Clayton at Memphis (Dec 12, 2020
Yards Passing	319	TUNE, Clayton vs Tulane (Oct 8, 2020
TD Passes	3	TUNE, Clayton at Navy (Oct 24, 2020
		TUNE, Clayton vs USF (Nov 14, 2020
Long Pass	54	TUNE, Clayton at Cincinnati (Nov 7, 2020
Receptions	9	STEVENSON, Marquez at Navy (Oct 24, 2020
Yards Receiving	129	STEVENSON, Marquez at Navy (Oct 24, 2020
TD Receptions	2	STEVENSON, Marquez at Navy (Oct 24, 2020
Long Reception	54	DELL, Nathaniel at Cincinnati (Nov 7, 2020
Field Goals	3	WITHERSPOON, Dalton at Navy (Oct 24, 2020
Long Field Goal	53	WITHERSPOON, Dalton at Navy (Oct 24, 2020
Punts	7	WILKINS, Laine vs Hawaii (Dec 24, 2020
	7	WILKINS, Laine at Cincinnati (Nov 7, 2020
Punting Avg	51.5	WILKINS, Laine at Navy (Oct 24, 2020
Long Punt	62	WILKINS, Laine at Navy (Oct 24, 2020
Punts inside 20	5	WILKINS, Laine at Cincinnati (Nov 7, 2020
Long Punt Return	72	JONES, Marcus vs USF (Nov 14, 2020
Long Kickoff Return	97	STEVENSON, Marquez vs Tulane (Oct 8, 2020
Tackles	12	STUARD, Grant vs UCF (Oct 31, 2020
Sacks	2.0	TURNER, Payton vs Tulane (Oct 8, 2020
Tackles For Loss	4.5	TURNER, Payton vs Tulane (Oct 8, 2020
Interceptions	1	MWANIKI, Thabo at Navy (Oct 24, 2020
		HYPOLITE, Hasaan at Cincinnati (Nov 7, 2020
		JONES, Marcus at Memphis (Dec 12, 2020

ЦΛΙ	JSTON	1 <i>C</i> A I		I C LI C
-			VIP PI	
	,,,,,,,,,,,,,,,,,,,,,,,,,,,,,,,,,,,,,,,		VI - II	

Rushes	44	vs BYU (Oct 16, 2020)
Yards Rushing	319	vs USF (Nov 14, 2020)
Yards Per Rush	8.6	vs USF (Nov 14, 2020)
TD Rushes	4	vs Tulane (Oct 8, 2020)
Pass attempts	49	at Memphis (Dec 12, 2020)
Pass completions	30	at Memphis (Dec 12, 2020)
Yards Passing	334	at Navy (Oct 24, 2020)
Yards Per Pass	9.7	vs Tulane (Oct 8, 2020)
TD Passes	3	at Navy (Oct 24, 2020)
		vs USF (Nov 14, 2020)
Total Plays	84	at Memphis (Dec 12, 2020)
Total Offense	505	vs USF (Nov 14, 2020)
Yards Per Play	8.0	vs USF (Nov 14, 2020)
Points	56	vs USF (Nov 14, 2020)
Sacks By	6	vs Tulane (Oct 8, 2020)
		vs UCF (Oct 31, 2020)
First Downs	26	vs BYU (Oct 16, 2020)
-		vs UCF (Oct 31, 2020)
		at Memphis (Dec 12, 2020)
Penalties	10	vs Tulane (Oct 8, 2020)
		vs BYU (Oct 16, 2020)
Penalty Yards	113	vs BYU (Oct 16, 2020)
Turnovers	5	vs Tulane (Oct 8, 2020)
Interceptions By	1	at Navy (Oct 24, 2020)
		at Cincinnati (Nov 7, 2020)
		at Memphis (Dec 12, 2020)
Punts	7	vs Hawaii (Dec 24, 2020)
		at Cincinnati (Nov 7, 2020)
Punting Avg	51.5	at Navy (Oct 24, 2020)
Long Punt	62	at Navy (Oct 24, 2020)
Punts inside 20	5	at Cincinnati (Nov 7, 2020)
Long Punt Return	72	vs USF (Nov 14, 2020)

HOUSTON'S LONGEST PLAYS

Rushing	30	Kelan Walker, vs USF (Nov 14, 2020)
Passing	54	Clayton Tune to Nathaniel Dell, at Cincinnati (Nov 7, 2020)
Field Goal	53	Dalton Witherspoon, at Navy (Oct 24, 2020)
Punt	62	Laine Wilkins, at Navy (Oct 24, 2020)
Punt Return	72	Marcus Jones, vs USF (Nov 14, 2020)
Kickoff Return	97	Marquez Stevenson, vs Tulane (Oct 8, 2020)
Interception Return	22	Marcus Jones, at Memphis (Dec 12, 2020)
Fumble Return	85	Derek Parish, vs USF (Nov 14, 2020)

OPPONENT SEASON HIGHS

Rushes	20	MORRIS, Dalen, at Navy (Oct 24, 2020)
Yards Rushing	184	DOAKS, Gerrid, at Cincinnati (Nov 7, 2020
TD Rushes	3	RIDDER, Desmond, at Cincinnati (Nov 7, 2020
Long Rush	72	DOAKS, Gerrid, at Cincinnati (Nov 7, 2020
Pass attempts	35	WILSON, Zach, vs BYU (Oct 16, 2020
		WHITE, Brady, at Memphis (Dec 12, 2020
Pass completions	25	WILSON, Zach, vs BYU (Oct 16, 2020)
Yards Passing	400	WILSON, Zach, vs BYU (Oct 16, 2020)
TD Passes	4	WILSON, Zach, vs BYU (Oct 16, 2020)
Long Pass	78	WILSON, Zach, vs BYU (Oct 16, 2020)
Receptions	9	MILNE, Dax, vs BYU (Oct 16, 2020)
Yards Receiving	184	MILNE, Dax, vs BYU (Oct 16, 2020)
TD Receptions	3	MILNE, Dax, vs BYU (Oct 16, 2020)
Long Reception	78	MILNE, Dax, vs BYU (Oct 16, 2020)
Field Goals	3	OBARSKI, Daniel, vs UCF (Oct 31, 2020)
		PATTERSON, R., at Memphis (Dec 12, 2020)
Long Field Goal	49	PATTERSON, R., at Memphis (Dec 12, 2020)
Punts	8	Wright,R., vs Tulane (Oct 8, 2020)
		SCHNEIDER, T, vs USF (Nov 14, 2020
Punting Avg	51.2	Wright,R., vs Tulane (Oct 8, 2020)
Long Punt	63	Wright,R., vs Tulane (Oct 8, 2020)
		WILLIAMS, Adam, at Memphis (Dec 12, 2020)
Punts inside 20	3	REHKOW, Ryan, vs BYU (Oct 16, 2020)
		STACK, Adam, vs Hawai'i (Dec 24, 2020)
Long Punt Return	0	
Long Kickoff Return	92	TURNER, Calvin, vs Hawai'i (Dec 24, 2020)
Tackles	14	BETHLEY, Khoury, vs Hawai'i (Dec 24, 2020)
Sacks	2.0	PRITCHARD, J., vs Hawai'i (Dec 24, 2020
		BETHLEY, Khoury, vs Hawai'i (Dec 24, 2020)
Tackles For Loss	3.0	Williams, Do., vs Tulane (Oct 8, 2020)
		DAWE, Zac, vs BYU (Oct 16, 2020)
		VAN FOSSEN, Ty, at Cincinnati (Nov 7, 2020)
		PRITCHARD, J., vs Hawai'i (Dec 24, 2020)
		BETHLEY, Khoury, vs Hawai'i (Dec 24, 2020
Interceptions	2	Clark,M., vs Tulane (Oct 8, 2020
		<u> </u>

OPPONENT GAME HIGHS

Rushes	51	vs UCF (Oct 31, 2020)
Yards Rushing	353	vs UCF (Oct 31, 2020)
Yards Per Rush	8.8	at Cincinnati (Nov 7, 2020)
TD Rushes	4	at Cincinnati (Nov 7, 2020)
Pass attempts	39	vs USF (Nov 14, 2020)
Pass completions	25	vs BYU (Oct 16, 2020)
Yards Passing	400	vs BYU (Oct 16, 2020)
Yards Per Pass	11.4	at Navy (Oct 24, 2020)
TD Passes	4	vs BYU (Oct 16, 2020)
Total Plays	84	vs UCF (Oct 31, 2020)
Total Offense	681	vs UCF (Oct 31, 2020)
Yards Per Play	8.1	vs UCF (Oct 31, 2020)
Points	44	vs UCF (Oct 31, 2020)
Sacks By	5	Hawaii (Dec 24, 2020)
First Downs	32	vs UCF (Oct 31, 2020)
Penalties	9	vs BYU (Oct 16, 2020)
Penalty Yards	73	vs BYU (Oct 16, 2020)
Turnovers	2	vs USF (Nov 14, 2020)
Interceptions By	3	vs Hawaii (Dec 24, 2020)
Punts	8	vs Tulane (Oct 8, 2020)
		vs USF (Nov 14, 2020)
Punting Avg	51.2	vs Tulane (Oct 8, 2020)
Long Punt	63	vs Tulane (Oct 8, 2020)
Punts inside 20	3	vs Hawaii (Dec 24, 2020)
		vs BYU (Oct 16, 2020)
Long Punt Return	0	

OPPONENTS' LONGEST PLAYS

Rushing	72	Gerrid Oaks, at Cincinnati (Nov 7, 2020)
Passing	78	Zach Wilson to Dax Milne, vs BYU (Oct 16, 2020)
Field Goal	47	R. Patterson, at Memphis (Dec 12, 2020)
Punt	63	Ryan Wright, vs. Tulane (Oct. 8, 2020)
		Adam Williams, at Memphis (Dec 12, 2020)
Punt Return		
Kickoff Return	92	Calvin Turner, vs. Hawaii (Dec 24, 2020)
Interception Return	64	Macon Clark, vs. Tulane (Oct. 8, 2020)
Fumble Return	85	Jaylen Allen, at Memphis (Dec 12, 2020)





SCORING DRIVES

2021 SEASON

HOU	STON						
Otr.	Opp.	Time	Scoring Play	Conversion	Play-Yards	TOP	Score (UH-Opp)
1	Tulane	11:07	Mulbah Car 5 yd run	Dalton Witherspoon kick	6-75	2:35	7-7
2	Tulane	9:23	Clayton Tune 1 yd run	Dalton Witherspoon kick	10-75	4:03	14-24
2	Tulane	3:53	Ke'Ándre Street 23 yd pass from Clayton Tune	Dalton Witherspoon kick	11-68	3:48	21-24
3	Tulane	7:53	Mulbah Car 3 yd run	Dalton Witherspoon kick	10-57	5:09	28-24
3	Tulane	5:36	Marquez Stevénson 97 yd kickoff return	Dalton Witherspoon kick			35-31
3	Tulane	0:46	Kyle Porter 1 yd run	Dalton Witherspoon kick	8-60	3:21	42-31
4	Tulane	14:03	Marquez Stevenson 41 yd pass from Clayton Tune	Dalton Witherspoon kick	2-43	0:38	49-31
1	BYU	9:53	Dalton Witherspoon 27 yd field goal		10-65	5:07	3-0
2	BYU	9:01	Christian Trahan 20 yd pass from Clayton Tune	Dalton Witherspoon kick	8-91	4:01	14-10
2	BYU	4:42	Nathaniel Dell 5 yd pass from Clayton Tune	Dalton Witherspoon kick	7-61	3:22	17-14
2	BYU	0:00	Dalton Witherspoon 49 yd kick	builton Willerspoon Rick	9-66	1:12	20-14
3	BYU	3:05	Clayton Tune 5 yd run	2-point conversion failed	16-98	6:48	26-14
1	Navy	6:04	Dalton Witherspoon 33 yd field goal		13-33	4:31	3-0
2	Navy	10:47	Dalton Witherspoon 53 yd field goal		11-39	4:21	6-7
2	Navy	6:37	Dalton Witherspoon 45 yd field goal		5-22	2:39	9-7
2	Navy	1:53	Marguez Stevenson 51 yd pass from Clayton Tune	Dalton Witherspoon kick	3-79	0:44	16-13
3	Navy	6:32	Kyle Porter 1 vd run	Dalton Witherspoon kick	5-20	2:27	23-13
4	Navy	14:06	Kyle Porter 33 yd pass from Clayton Tune	Dalton Witherspoon kick	10-77	3:46	30-13
4	Navý	5:24	Marquez Stevenson 24 yd pass from Clayton Tune	Dalton Witherspoon kick	12-80	5:08	37-13
1	UCF	4:03	Grant Stuard 34 yd fumble recovery	Dalton Witherspoon kick			7-3
3	UCF	6:16	Kyle Porter 1 yd run	Dalton Witherspoon kick	11-85	3:20	23-13
4	UCF	4:17	Nathaniel Dell 10 yd pass from Clayton Tune	Chandler Smith pass	8-82	2:46	37-21
2	Cincinnati	4:17	Kyle Porter 3 yd run	Dalton Witherspoon	8-65	3:29	7-14
2	Cincinnati	0:38	Dalton Witherspoon 28 yd field goal	<u> </u>	5-55	1:02	10-21
1	USF	14:04	Bryson Smith 28 yd pass from Clayton Tune	Kyle Ramsey kick	3-75	0:56	7-0
1	USF	2:05	Cláyton Tune 26 ýd run	Kýle Ramseý kick	6-80	3:05	14-0
2	USF	10:06	Clayton Tune 13 yd run	Kýle Ramseý kick	6-56	2:19	21-0
2	USF	7:16	Keith Corbin 33 yd pass from Clayton Tune	Kýle Ramseý kick	3-53	1:05	28-0
3	USF	13:51	Marcus Jones 72 yd punt return ´	Kýle Ramseý kick			35-0
3	USF	6:07	Derek Parish 85 yd fumble return	Kyle Ramsey kick			42-0
4	USF	5:35	Christian Trahan 6 yd pass from Clayton Tune	Kyle Ramsey kick	7-75	5:00	49-21
4	USF	5:15	James Fullbright IIİ 14 yd run	Kyle Ramsey kick	1-14	0:07	56-21
1	Memphis	7:57	Dalton Witherspoon 28 yd field goal		15-64	7:03	3-0
2	Memphis	8:14	Dalton Witherspoon 29 yd field goal		10-60	4:32	6-3
4	Memphis	13:01	Marquez Stevenson 13 yd pass from Clayton Tune	Dalton Witherspoon kick	11-75	4:09	13-27
4	Memphis	8:07	Clayton Tune 19 yd run	Dalton Witherspoon kick	6-40	1:33	20-27
4	Memphis	0:28	Bryson Smith 18 yd pass from Clayton Tune	Dalton Witherspoon kick	15-70	4:46	27-27
3	Hawaii	7:39	Nathaniel Dell 7 yd pass from Clayton Tune	Dalton Witherspoon kick	17-75	7:21	7-21
3	Hawaii	3:45	Christian Trahan 26 yd pass from Clayton Tune	Dalton Witherspoon kick	5-83	2:03	14-21
-							



SCORING DRIVES

OPP	ONENT						
Qtr.	Орр.	Time	Scoring Play	Conversion	Play-Yards	TOP	Score (UH-Opp)
1	Tulane	13:42	Macon Clark 64 vd interception return	Merek Glover kick			0-7
1	Tulane	9:23	Jeffrey Johnson 1 yd fumble recovery	Merek Glover kick			7-14
1	Tulane	3:50	Merek Glover 39 yd field goal		10-36	4:43	7-17
2	Tulane	13:50	Michael Pratt 1 yd run	Merek Glover kick	9-50	4:26	7-24
3	Tulane	5:53	Jha'Quan Jackson 8 yd pass from Michael Pratt	Merek Glover kick	6-75	2:00	28-31
1	BYU	9:34	Dax Milne 78 yd pass from Zach Wilson	Jake Oldroyd kick	1-78	0:19	3-7
1	BYU	4:42	Lopini Katoa 1 yd run	Jake Oldroyd kick	7-85	3:23	3-14
3	BYU	0:53	Dax Milne 2 yd pass from Zach Wilson	Jake Oldroyd kick	5-75	2:12	26-21
4	BYU	10:35	Masen Ware 8 vd pass from Zach Wilson	Tyler Allgeier pass	3-23	1:15	26-29
4	BYU	3:06	Dax Milne 18 yd pass from Zach Wilson	Jáke Oldroyd kick	6-57	1:37	26-36
4	BYU	1:40	Tyler Allgeier 14 yd run	Jake Oldroyd kick	2-17	0:13	26-43
1	Navv	8:08	Dalen Morris 6 vd run	Biian Nichols kick	11-75	5:56	3-7
2	Navy	4:02	Ryan Mitchell 60 pass from Dalen Morris	PAT blocked	6-75	2:35	9-13
4	Navý	1:07	CJ Williams 5 yd pass from Dalen Morris	Dalen Morris rush	14-75	4:17	21-37
1	UCF	7:59	Daniel Obarski 34 yd field goal		9-63	2:55	0-3
i	ÜCF	2:15	Ryan O'Keefe 34 yd pass from Dillon Gabriel	Daniel Obarski kick	4-78	1:48	7-10
2	ÜCF	10:59	Bentavious Thompson 1 yd run	Daniel Obarski kick	7-70	1:40	7-17
2	ÜCF	5:20	Daniel Obarski 24 yd field goal	banier obarski kiek	13-89	3:46	7-20
2	ÜCF	0:19	Daniel Obarski 38 yd field goal		9-59	1:19	7-23
4	ÜCF	14:38	Ryan O'Keefe 36 yd pass from Dillon Gabriel	Daniel Obarski kick	6-58	1:40	13-30
4	ÜCF	7:03	Greg McCrae 1 yd run	Daniel Obarski kick	9-75	4:02	13-37
4	UCF	1:36	Otis Anderson 28 yd run	Daniel Obarski kick	6-47	2:41	21-44
1	Cincinnati	8:51	Gerrid Doaks 2 yd run	Cole Smith kick	5-84	2:20	0-7
2	Cincinnati	7:53	Desmond Ridder 10 vd run	Cole Smith kick	10-75	3:56	0-14
2	Cincinnati	1:40	Desmond Ridder 32 vd run	Cole Smith kick	6-75	2:37	7-21
2	Cincinnati	0:13	Josh Whyle 4 yd pass from Desmond Ridder	Cole Smith kick	3-55	0:28	10-28
3	Cincinnati	5:48	Cole Smíth 32 yd field goal		17-60	9:12	10-31
4	Cincinnati	14:15	Desmond Ridder 12 yd run	Cole Smith kick	10-85	3:49	10-38
3	USF	3:37	Leonard Parker 2 yd run	Spencer Shrader kick	6-75	2:30	42-7
4	USF	11:50	Omarion Dollison 2 yd pass from Jordan McCloud	Spencer Shrader kick	11-83	4:25	42-14
4	ÜSF	10:22	Bentlee Sanders 38 yd interception return	Spencer Shrader kick			42-21
1	Memphis	0:22	Riley Patterson 34 yd field goal		14-56	4:59	3-3
2	Memphis	5:21	Tahi Washington 18 yd pass from Brady White	Rilev Patterson kick	8-75	2:53	6-10
2	Memphis	0:31	Jaylon Austin 85 yd fumble recovery	Riley Patterson kick	0.75	2.55	6-17
3	Memphis	11:46	Calvin Austin 15 yd pass from Brady White	Riley Patterson kick	9-75	3:14	6-24
3	Memphis	2:15	Riley Patterson 49 yd field goal	,	12-55	6:30	6-27
4	Memphis	0:00	Riley Patterson 47 yd field goal		5-46	0:28	27-30
1	Hawaii	10:43	Dae Dae Hunter 3 yd pass from Chevan Cordeiro	Matthew Shiple kick	2-8	0:35	7-0
i	Hawaii	3:35	Calvin Turner 75 yd pass from Chevan Cordeiro	Matthew Shipley kick	1-75	0:12	14-0
2	Hawaii	8:05	Jonah Laulu 4 yd pass from Chevan Cordeiro	Matthew Shipley kick	7-80	3:17	21-0
3	Hawaii	3:29	Calvin Turner 92 yd kickoff return	Matthew Shipley kick			28-14
			· · · · · · · · · · · · · · · · · · ·				

HOUSTON FOOTBALL





GAME RECAPS

Oct. 8 • TDECU Stadium (8,164) • Houston, Texas

Oct. 16 • TDECU Stadium (10,092) • Houston, Texas



TULANE	31
HOUSTON	49

HOUSTON FOOTBALL

#14 BYU	43
HOUSTON	26

HOUSTON - In its long awaited first game of the 2020 season, the Houston Cougars erased a 17-point deficit

Houston's 49 points were the most by a Cougar team under Head Coach Dana Holgorsen. The 17-point deficit is tied for the sixth-largest that a Houston squad has erased in program history and its largest comefrom-behind victory since Oct. 29, 2016 against UCF.

Senior quarterback Clayton Tune completed 20-of-33 passes for 319 yards, finishing with two passing touchdowns. Senior wide receiver Marquez Stevenson became the 14th Cougar to rack up 2,000 career receiving yards, finishing the game with five catches for 118 yards. The Shreveport, La., native also set a TDECU Stadium record with a 97-yard kickoff return touchdown after the Green Wave took a 31-28 lead late in the third quarter.

On the defensive end, senior linebacker Grant Stuard led Houston with nine total tackles. Senior defensive lineman Payton Turner was a force for the Cougars, recording two sacks and 4.5 tackles for loss. The Green Wave converted only four of its 16 third-down conversions, while its 211 total offense yards were the fewest Houston allowed since Oct. 29, 2016 against UCF (195 yards).

Turnovers plagued the Cougars in the first half resulting in three first-quarter touchdowns for Tulane. Houston found its rhythm, scoring three touchdowns of its own starting with a quarterback sneak into the end zone from Tune to cap a 75-yard drive for the Cougars.

Score by Quarters	1	2	3	4		Score	
Tulane	17	7	7	0	_	31	Record: (0-1)
Houston	7	14	21	7	-	49	Record: (1-0)

19

2r

3r

coring	g Summary:
st	12:43 TUL — Clark, Macon 64 yd interception return (Glover, Merek kick), TUL 7, UH 0
	11:07 UH — Car, Mulbah 5 yd run (Witherspoon, Dalton kick), 6-75 2:35, TUL 7, UH 7
	9:23 TUL – Johnson, Jeffery 1 yd fumble recovery (Glover, Merek kick), TUL 14, UH 7
	3:50 TUL — Glover, Merek 39 yd field goal, 10-36 4:43, TUL 17, UH 7
nd .	13:50 TUL — Pratt, Michael 1 yd run (Glover, Merek kick), 11-68 3:48, TUL 24, UH 7
	9:47 UH — Tune, Clayton 1 yd run (Witherspoon, Dalton kick), 10-75 4:03, TUL 24, UH 14
	3:53 UH — Street, Ke'Andre 23 yd run (Witherspoon, Dalton kick), 11-68 3:48, TUL 24, UH 21
rd	7:53 UH — Car, Mulbah 3 yd run (Witherspoon, Dalton kick), 10-57 5:09, TUL 24, UH 28
	5:53 TUL — Jackson, Ja'Quan 8 yd pass from Pratt, Michael (Glover, Merek kick), 6-75 2:00, TUL 31, UH 28
	5:36 UH — Stevenson, Marquez 97 yd kickoff return (Witherspoon, Dalton kick), TUL 31, UH 35
	0:46 UH — Porter, Kyle 1 yd run (Witherspoon, Dalton kick), 8-60 3:21, TUL 31, UH 42

14:03 UH - Stevenson, Marquez 41 yd pass from Clayton Tune, 2-43 0:38, TUL 31, UH 49

	IULANE	UH	
FIRST DOWNS	16	22	
RUSHES-YARDS (NET)	45-70	43-157	
PASSING YDS (NET)	141	319	
Passes Att-Comp-Int	11-25-0	20-33-2	
TOTAL OFFENSE PLAYS-YARDS	70-211	76-476	
Fumble Returns-Yards	1-1	0-0	
Punt Returns-Yards	0-0	7-108	
Kickoff Returns-Yards	2-57	1-97	
Interception Returns-Yards	2-73	0-0	
Punts (Number-Avg)	8-51.2	3-41.7	
Fumbles-Lost	1-0	3-3	
Penalties-Yards	8-66	10-84	
Possession Time	28:47	31:13	
Third-Down Conversions	4-16	6-13	
Fourth-Down Conversions	0-3	2-3	
Red-Zone Scores-Chances	3-3	4-4	
Sacks By: Number-Yards	3-15	6-44	

RUSHING: TULANE - Carroll, Cameron 18-34, Huderson, Stephon 7-31, Jones, Amare 7-14, Pratt. Michael 13-minus-9. UH - Porter, Kyle 11-57, Walker, Kelan 6-32, Car, Mulbah 7-30, Tune, Clayton 12-15, Stevenson, Marquez 1-8, Fullbright III, James 1-7, Brown, Terrell 3-5, Smith, Chandler 2-3.

PASSING: TULANE – Pratt, Michael 11-25-0-141. **UH** – Tune, Clayton 20-33-2-319.

RECEIVING: TULANE – Watts, Duece 2-50, Huderson, Stephen 2-20, Jones, Amare 2-19, Roberson, Jr., Jacob 1-14, Watts, Phat 1-13, Daniels, Christian 1-9, Jackson, Jha'Quan 1-8, James, Tyrick 1-8. UH - Stevenson, Marquez 5-118, Corbin, Keith 4-46, Bradley, Tre'von 2-45, Singleton, Jeremy 2-23, Car, Mulbah 2-21, Dell, Nathaniel 1-26, Street, Ke'Andre 1-23, Smith, Chandler 1-8, Smith, Bryson 1-6, Trahan, Christian 1-3.

INTERCEPTIONS: TULANE - Clark, Macon 2-73. Houston - None.

FUMBLES FORCED: TULANE – Johnson, Jeffrey 1-1, Hodges, Darius 1-0, Kuerschen, Chase 1-0. UH – None.

HOUSTON - Zach Wilson threw four touchdowns and finished 25 of 35 for 400 yards as No. 14 BYU rallied for a 43-26 win over Houston inside TDECU Stadium.

Dax Milne caught nine passes for 184 yards and three touchdowns to help BYU improve to 5-0 for the first time since 2008. Down 12, Wilson found Milne for a 2-yard touchdown pass with 53 seconds remaining in the third. Wilson gave BYU the lead back with an 8-yard touchdown pass to Masen Wake with 10:35 left to make it 29-26 following a 2-point conversion pass from Wilson to Tyler Allgeier.

Wilson threw an 18-yard touchdown pass to Milne with three minutes remaining before Allgeier iced it with a 14-yard touchdown run with 1:40 left.

Clayton Tune finished 21 of 31 for 310 yards and two touchdowns to lead Houston (1-1). Kyle Porter had 20 carries for 94 yards. Christian Trahan caught three passes for 69 yards and a touchdown, and Keith Corbin caught four passes for 58 yards. Trailing by 11 to start the second quarter, Houston scored 23 straight points to take a 26-14 lead with three minutes left in the third.

Tune threw touchdown passes of 20 and 5 yards to Trahan and Nathaniel Dell, respectively, and Dalton Witherspoon hit a 49-yard field goal to give Houston a 20-14 lead at the half. Witherspoon also had a 27-yard field goal in the first.

Tune increased the lead to 12 on a 5-vard rushing touchdown that capped a 16-play, 98-vard drive. Tune was nearly sacked before breaking the tackle, juking out a defender and diving for the goal line.

Score by Quarters	1	2	3	4		Score	
BYU	14	0	7	22	-	43	Record: (1-1)
Houston	3	17	6	0	_	26	Record: (1-1)

Scoring Summary:

1st	9:53 UH — Witherspoon, Dalton 27 yd field goal, 10-65 5:07, UH 3, BYU 0
	9:34 BYU - Milne, Dax 78 yd pass from Wilson, Zach, 1-78 0:19, UH 3, BYU 7
	4-42 BYLL - Katoa, Lonini 1 vd run (Oldrovd, Jake kick), 7-85 3-23, JJH 3, BYLL1

 $9:01\,UH-Trahan, Christian\,20\,yd\,pass\,from\,Tune, Clayton\,(Witherspoon, Dalton\,kick)\,8-91\,4:01,\,UH\,10,\,BYU\,14$ 4:42 UH — Dell, Nathaniel Dell 5 yd pass from Tune, Clayton (Witherspoon, Dalton kick) 7-61 3:22, UH 17, BYU 14

0:00 UH - Witherspoon, Dalton 49 yd field goal, 9-66 1:12, UH 20, BYU 14 3:05 UH - Tune, Clayton 1 yd run (2-point conversion failed), 7-61 3:22, UH 26, BYU 14 3rd

0:53 BYU - Milne, Dax 2 yd pass from Wilson, Zach (Oldroyd, Jake kick), 5-75 2:12, UH 26, BYU 21 10:35 BYU — Wake, Masen 8 yd pass from Wilson, Zach (Allgeiger, Tyler from Wilson, Zach), 3-23 1:15, UH 26, BYU 29

3:06 BYU – Milne, Dax 18 yd pass from Wilson, Zach (Oldroyd, Jake kick), 6-57 1:37, UH 26, BYU 36 1:40 BYU - Allgeier, Tyler 14 yd run (Oldroyd, Jake kick), 2-17, 0:13, UH 26, BYU 43

	BYU	UH
FIRST DOWNS	23	26
RUSHES-YARDS (NET)	24-78	44-128
PASSING YDS (NET)	400	21-33
Passes Att-Comp-Int	25-35-0	21-33-0
TOTAL OFFENSE PLAYS-YARDS	59-478	77-438
Fumble Returns-Yards	0-0	0-0
Punt Returns-Yards	1-0	1-25
Kickoff Returns-Yards	1-21	3-48
Interception Returns-Yards	0-0	0-0
Punts (Number-Avg)	5-45.8	5-35.2
Fumbles-Lost	1-0	1-0
Penalties-Yards	9-73	10-113
Possession Time	25:48	34:13
Third-Down Conversions	3-10	8-16
Fourth-Down Conversions	00-1	0-1
Red-Zone Scores-Chances	5-6	4-4
Sacks By: Number-Yards	3-14	2-22

RUSHING: BYU — Wilson, Zach 9-40, Allgeier, Tyler 10-25, Katoa, Lopini 3-11, Milne, Dax 1-3, Wake, Masen 1-minus-1. **UH** — Porter, Kyle 20-94, Tune, Clayton 10-25, Car, Mulbah 3-7, Walker, Kelan 6-7, Smith, Chandler 3-1, Smith, Bryson 1-0, Stevenson, Marquez 1-minus-6.

PASSING: BYU - Wilson, Zach. UH - Tune, Clayton 20-33-2-319.

RECEIVING: BYU - Milne, Dax 9-184, Allgeier, Tyler 5-61, Wake, Masen 3-42, Pau'u, Neil 3-37, Rex, Isaac 2-55, Hill, Keanu 1-9, Katoa, Lopini 1-9, Romney, Gunner 1-3. UH – Corbin, Keith 4-58, Trahan 3-69, Dell, Nathaniel 3-37, Singleton, Jeremy 2-34, Bradley, Tre'von 2-32, Porter, Kyle 2-16, Stevenson, Marquez 1-19, Smith, Bryson 1-16, Car, Mulbah 1-12, McGowan, Cole 1-12, Walker, Kelan 1-5.

INTERCEPTIONS: BYU - None. UH - None.

FUMBLES FORCED: BYU – Johnson, Jeffrey 1-1, Hodges, Darius 1-0, Kuerschen, Chase 1-0. UH – None.



44

21

GAME RECAPS

Oct. 31 • TDECU Stadium (8,630) • Houston, Texas

Oct. 24 · Navy-Marine Corps Memorial Stadium (3,600) · Annapolis, Md.

HOUSTON 37 UCF
NAVY 21 HOUSTON

ANNAPOLIS, Md. – Junior quarterback Clayton Tune threw for 316 yards and three touchdowns, and senior wide receiver Marquez Stevenson hauled in nine passes for 129 yards and a pair of scores to lead Houston to a 37-21 win over Navy inside Navy-Marine Corps Memorial Stadium.

The Cougars used an all-around effort from each facet of the game. Houston's defense limited the Midshipmen to 166 rushing yards and only one touchdown on the ground as the Cougars rallied from a 13-9 deficit late in the second quarter.

Senior defensive lineman Payton Turner finished with eight tackles, including 2.5 tackles for a loss, and blocked a Navy PAT, while junior linebacker Donavan Mutin eight tackles, including six solo stops, with a sack.

Senior kicker Dalton Witherspoon drilled all three of his field goal attempts, including a school-recordtying 53-yard effort to move the Cougars to within 7-6 in the first quarter, and all four PAT tries. After the two teams traded punts on their opening drives, Witherspoon nailed a 33-yard field goal with 6:04 left in the opening quarter to give the Cougars a 3-0 lead.

Navy took advantage of a 41-yard pass to Mychal Cooper to move deep into Houston territory on its next possession and grabbed a 7-3 lead on quarterback Dalen Morris' 6-yard run into the end zone with eight seconds remaining in the first quarter.

Witherspoon moved the Cougars to within 7-6 on the next drive with his 53-yard field goal. He joined Dustin Bell (at Southern Miss, Oct. 7, 2004) and Roman Anderson (at Texas A&M, Oct. 26, 1991) as the only Houston kickers to boot 53-yard field goals.

Stevenson recorded the 20th receiving touchdown of his career, becoming only the 10th player in school history to reach that milestone. Tune recorded his fourth straight 300-yard passing game, the first Cougar signal-caller to accomplish that feat since All-American Case Keenum hit that total in all 14 games during the 2011 season

The Cougar defense forced Navy into a missed field goal on its opening possession of the second half and set up a short field for the offense when junior safety Thabo Mwaniki intercepted a Morris pass.

Score by Quarters	1	2	3	4		Score	
Houston	3	13	7	14	_	37	Record: (2-1, 2-0 American)
Navv	7	6	Λ	8	_	21	Record: (3_3 3_1 American)

Scoring Summary:

1st 6:04 UH – Witherspoon, Dalton 33 yd field goal, 13-33 4:31, UH 3, Navy 0
0:08 NAVY – Morris, Dalen 6 yd run (Nichols, Bijan kick), 11-75 5:56, UH 3, Navy 7
10:47 UH – Witherspoon, Dalton 53 yd field goal, 11-39 4:21, UH 6, Navy 7
6:37 UH – Witherspoon, Dalton 45 yd field goal, 5-22 2:39, UH 9, Navy 7
4:02 NAVY – Mitchell, Ryan 60 yd pass from Morris, Dalen (Nichols, Bijan kick), 6-75 2:35, Navy 13, UH 9
1:53 UH – Stevenson, Marquez 51 yd pass from Tune, Clayton (Witherspoon, Dalton kick), 3-79 0:44, UH 16, Navy 13
3rd 6:32 UH – Porter, Kyle 1 yd run (Witherspoon, Dalton kick) 5-20, 2:27, UH 23, Navy 13
1:07 NAVY – Williams, C.J. 5 yd pass from Tune, Clayton (Witherspoon, Dalton kick) 10-77 3:46, UH 30, Navy 13
1:07 NAVY – Williams, C.J. 5 yd pass from Morris, Dalen (Morris, Dalen rush) 14-75 4:17, UH 37, Navy 21

	UH	NAVY
FIRST DOWNS	23	16
RUSHES-YARDS (NET)	31-86	50-166
PASSING YDS (NET)	334	206
Passes Att-Comp-Int	26-37-0	10-18-1
TOTAL OFFENSE PLAYS-YARDS	68-420	68-372
Fumble Returns-Yards	0-0	0-0
Punt Returns-Yards	1-20	0-0
Kickoff Returns-Yards	1-14	1-14
Interception Returns-Yards	1-0	0-0
Punts (Number-Avg)	2-51.5	4-34.8
Fumbles-Lost	1-1	0-0
Penalties-Yards	9-77	6-55
Possession Time	29:11	30:49
Third-Down Conversions	6-13	8-17
Fourth-Down Conversions	2-2	3-3
Red-Zone Scores-Chances	2-2	2-3
Sacks By: Number-Yards	2-3	1-3

RUSHING: UH — Porter, Kyle 21-52, Tune, Clayton 6-38, Walker, Kelan 1-5, TEAM 2-minus-2, Smith, Bryson 1-minus-4. Navy — Smith, Nelson 11-51, Morris, Dalen 20-46, Fells, Myles 3-2, Carothers, Jamale 8-13, High, Devon 1-10, Acie, Carlinos 4-10, Williams, CJ 3-8.

PASSING: UH — Tune, Clayton 24-34-0-316, Holgorsen, Logan 2-3-0-18. **Navy** — Morris, Dalen 10-18-1-206.

RECEIVING: UH — Stevenson, Marquez 9-129, Porter, Kyle 5-79, Corbin, Keith 5-58, Bradley, Tre'von Bradley 5-49, Dell, Nathaniel 1-13, Trahan, Christian 1-6. **Navy** — Williams, CJ 3-20, Mitchell, Ryan 2-94, Cooper, Mychal 2-52, Fells, Myles 1-29, Walker, Makr 1-8, Mathews, Devin 1-3.

INTERCEPTIONS: UH — Mwaniki, Thabo 1-0. Navy — None.

FUMBLES FORCED: UH — None. Navy — Marshall, John 1-0.

HOUSTON – Houston fell to UCF, 44-21, inside TDECU Stadium. The Cougars fell to 2-2 overall and 2-1 in The American Athletic Conference, as the Knights moved to 4-2 overall and 3-2 in league play.

Junior quarterback Clayton Tune completed 21-of-41 passes for 263 yards and one touchdown. Senior running back Kyle Porter rushed for a team-high 52 yards on 13 attempts and scored his third rushing touchdown of the season. Sophomore wide receiver Nathaniel Dell pulled down six catches for 88 yards and seasons.

Senior linebacker Grant Stuard led UH's defense with 12 tackles and a fumble recovery for the first touchdown of his career and Houston's first defensive score of the season. Stuard, D'Anthony Jones, Atlias Bell, David Anenih, Payton Turner and Jamykal Neal combined for six total sacks, tying a season-high for Houston. The Cougars fell behind early before Turner forced a fumble late in the first quarter that resulted in a 34-yard touchdown run by Stuard. Minutes later, UCF answered with its first touchdown of the game, taking a 10-7 lead at the end of the frame. After a touchdown and two field goals in the second quarter, UCF widened its lead to 23-7 heading into the locker room at halftime.

The Houston offense mustered two scoring drives in the second half, as Porter rushed for a 1-yard touchdown for the only score of the third quarter between the two teams. UCF started the final frame with back-to-back touchdowns, and Houston responded with a score of its own, but the deficit proved to be too much to overcome, as the Knights took the win.

Score by Quarters	1	2	3	4		Score	
UCF	10	13	0	21	-	44	Record: (4-2, 3-2 American)
Houston	7	0	6	8	-	21	Record: (2-2, 2-1 American)

Scoring Summary:

1st 7:59 UCF – Obarski, Daniel 34 yd field goal, 9-63, 2:55, UCF 3, UH 0 4:03 UH – Stuard, Grant 34 yd fumble recovery, UCF 3, UH 7

2:59 UCF – O'Keefe 34 yd pass from Gabriel, Dillon (Obarski, Daniel kick), 4-78 1:48, UCF 10, UH 7
 2nd 10:59 UCF – Thompson, Bentavious 1 yd run (Obarski, Daniel kick), 7-70 1:40, UCF 17, UH 7
 5:20 UCF – Obarski, Daniel 24 yd field goal, 13-89 3:46, UCF 20, UH 7

0:19 UCF — Obarski, Daniel 38 yd field goal, 9-59 1:19, UCF 23, UH 7

8rd 6:16 UH — Porter, Kyle 1 yd run (Tune, Clayton pass failed), 11-85 3:20, UCF 23, UH 13

th 14:38 UH – O'Keefe, Ryan 36 yd pass from Gabriel, Dillon (Obarski, Daniel kick), 6-58 1:40. UCF 30, UH 13 7:03 UH – McCrae, Greg 1 yd run (Obarski, Daniel kick), 9-75 4:02, UCF 37, UH 13 4:17UH – Dell, Nathaniel 10ydpassfromTune, Clayton (Smith, Chandler passfromTunGayton), 8-82.246, UCF 37, UH 21 1:36 UCF – Anderson, Otis 28 yd run (Obarski, Daniel kick), 6-47 2:41, UCF 44, UH 21

	UCF	UH
FIRST DOWNS	32	26
RUSHES-YARDS (NET)	51-353	37-165
PASSING YDS (NET)	328	269
Passes Att-Comp-Int	19-33-0	22-42-2
TOTAL OFFENSE PLAYS-YARDS	84-681	79-434
Fumble Returns-Yards	0-0	1-34
Punt Returns-Yards	0-0	1-17
Kickoff Returns-Yards	2-44	3-79
Interception Returns-Yards	2-41	0-0
Punts (Number-Avg)	3-44.0	6-45.0
Fumbles-Lost	2-1	0-0
Penalties-Yards	8-70	7-60
Possession Time	27:19	32:41
Third-Down Conversions	8-15	6-16
Fourth-Down Conversions	0-0	1-1
Red-Zone Scores-Chances	5-6	2-4
Sacks By: Number-Yards	3-21	6-37

RUSHING: UCF — Anderson, Otis 16-170, McCrae, Greg 16-107, Thompson, Bentavious 8-87, Gabriel, Dillon 11-minus-11. UH — Porter, Kyle 13-52, Tune, Clayton 10-37, Car, Mulbah 8-33, Smith, Chandler 3-19, Fullbright III, James 1-12, Brown, Terrell 1-7, Holgorsen, Logan 1-5.

PASSING: UCF — Gabriel, Dillon 19-33-0-328. **UH** — Tune, Clayton 21-41-2-263, Holgorsen, Logan 1-1-0-6.

RECEIVING: UCF — Stevenson, Marquez 9-129, Porter, Kyle 5-79, Corbin, Keith 5-58, Bradley, Tre'von Bradley 5-49, Dell, Nathaniel 1-13, Trahan, Christian 1-6. UH — Dell, Nathaniel 6-88, Bradley, Tre'von 6-76, Corbin, Keith 4-51, Smith, Bryson 3-38, Stevenson, Marquez 1-12, Smith, Chandler 1-10, Porter, Kyle 1-minus-6.

 $\textbf{INTERCEPTIONS: UCF}-\text{Grant, Richie 1-25, Gilyard, Eriq 1-16.} \ \textbf{UH}-\text{None.}$

FUMBLES FORCED: UCF-None.~UH-Stuard,~Grant~1-34.





GAME RECAPS

HOUSTON

Nov. 7 • Nippert Stadium • Cincinnati, Ohio

Nov. 14 · TDECU Stadium (8,266) · Houston, Texas 10 38

HOUSTONFOOTBALL

USF 21

HOUSTON

56

CINCINNATI – Gerrid Doaks rushed for a career-high 184 yards and one touchdown, Desmond Ridder ran for three scores and threw for another, and No. 6 Cincinnati rolled past Houston 38-10.

#6 CINCINNATI

Doaks ran for the most yards by a Bearcats player since Mike Boone's 212 in 2014 against South Florida. It was Doaks' best total since he had 149 on Nov. 4, 2017, at Tulane.

Ridder rushed for 103 yards and threw for 162. He has accounted for 13 touchdowns (eight running, five passing) in the past three games.

The Bearcats extended their school-record home winning streak to 18 games

 $Doaks found \ a \ huge \ hole \ on \ a \ third-and-1 \ play \ in \ the \ first \ quarter \ and \ raced \ 72 \ yards, setting \ up \ his \ 2-yard$ touchdown run two plays later.

Doaks had 109 all-purpose yards in the first quarter. He had 11 carries for 166 yards by halftime. Ridder capped a 10-play, 75-yard drive with a 10-yard TD run to make it 14-0 in the second quarter. Houston had 187 total yards in the first half, and 65 came on one drive. An acrobatic 34-yard catch by Bryson Smith led to Kyle Porter's 3-yard TD run to cut the Cougars' deficit to 14-7.

Cincinnati scored twice in the final two minutes of the first half for a 28-10 lead, starting with Ridder's 32yard touchdown run. A 48-yard run by Doaks led to a 4-yard TD pass from Ridder to tight end Josh Whyle, who made a leaping catch in the end zone.

Ridder added a 12-yard TD run early in the fourth quarter.

Score by Quarters	1	2	3	4		Score	
Houston	0	10	0	0	_	10	Record: (2-3, 2-2 American)
Cincinnati	7	21	3	7	_	38	Record: (6-0, 4-0 American)

Ccaring Cumman

SCOIL	nig Juninary.
1st	8:51 UC — Doaks, Gerrid 2 yd run (Smith, Cole kick), 5-88 2:20, UH 0, UC 7
2nd	7:53 UC — Ridder, Desmond 10 yd run (Smith, Cole kick), 10-75 3:56, UH 0, UC 14
	4:17 UH — Porter, Kyle 3 yd run (Witherspoon, Dalton kick) 8-65 3:29, UH 7, UC 14
	1:40 UC — Ridder, Desmond 32 yd run (Smith, Cole kick) 6-75 2:37, UH 7, UC 21
2nd	0:38 UH — Witherspoon, Dalton 27 yd field goal (Smith, Cole kick) 5-55 1:02, UH 10, UC 21
	0:13 UC – Whyle, Josh 4 yd pass from Ridder, Desmond (Smith, Cole kick) 3-55 0:28, UH 10, UC 28
3rd	5:48 UC — Smith, Cole 32 yd field goal, 17-60 9:12, UH 10, UC 31
4th	14:15 UC - Ridder, Desmond 12 yd run (Smith, Cole kick), 10-85 3:49, UH 10, UC 38

	UH	CIN
FIRST DOWNS	15	24
RUSHES-YARDS (NET)	28-93	39-342
PASSING YDS (NET)	189	168
Passes Att-Comp-Int	20-34-1	20-30-1
TOTAL OFFENSE PLAYS-YARDS	62-282	69-510
Fumble Returns-Yards	0-0	0-0
Punt Returns-Yards	1-13	0-0
Kickoff Returns-Yards	3-67	1-45
Interception Returns-Yards	1-0	1-2
Punts (Number-Avg)	7-39.4	4-43.5
Fumbles-Lost	1-1	1-0
Penalties-Yards	5-37	5-35
Possession Time	27:31	32:29
Third-Down Conversions	5-15	5-12
Fourth-Down Conversions	2-2	2-2
Red-Zone Scores-Chances	2-2	5-5
Sacks By: Number-Yards	0-0	1-9

RUSHING: UH - Porter, Kyle 13-69, Car, Mulbah 5-14, Smith, Chandler 3-9, Tune, Clayton 4-1. Cincinnati -Doaks, Gerrid 16-184, Ridder, Desmond 12-103, Ford, Jerome 6-43, Tucker, Tre 1-9, Montgomery, R. 3-5, TEAM

PASSING: UH - Tune, Clayton 20-34-1-189. Cincinnati - Ridder, Desmond 17-27-1-162, Bryant, Ben 3-3-0-6.

RECEIVING: UH - Trahan, Christian 4-21, Dell, Nathaniel 3-60, Corbin, Keith 3-53, Smith, Bryson 3-31, Singleton, Jeremy 2-14, Porter, Kyle 2-2, Car, Mulbah 2-minus-3, Smith, Chandler 1-11. Cincinnati – Whyle, Josh 5-38, Young, Michael 4-47, Doaks, Gerrid 3-30, Tucker, Tre 2-17, Taylor, Leonard 1-16, Jackson, J. 1-9, Montgomery, R. 1-2, Ford, Jerome 1-2.

INTERCEPTIONS: UH - Hypolite, Hasaan 1-0. Cincinnati - Forrest, D. 1-2.

FUMBLES FORCED: UH - None, Cincinnati - Hicks, Ja'Von 1-2.

HOUSTON – The University of Houston Football team scored in all three phases of the game in a 56-21 win over USF inside TDECU Stadium for Homecoming.

 $Houston\ improves\ to\ 3-3\ overall\ and\ 3-2\ in\ American\ Athletic\ Conference\ play.\ USF\ fell\ to\ 1-7\ overall\ and\ 0-6$ in The American.

The Cougars combined for 505 total yards of offense, scoring the most points in a single game since Oct. 27, 2018 against USF when Houston won 57-36.

Junior quarterback Clayton Tune completed 14-of-25 passes for 163 yards, while throwing for a season $high three touchdowns. \ On the ground, Tune \ led \ UH \ with 120 \ yards \ and \ scored \ twice, marking \ the \ first$ $time\ in\ his\ career\ he\ rushed\ for\ multiple\ touchdowns\ in\ a\ single\ game.\ Senior\ running\ back\ Chandler\ Smith$ finished the day with 75 yards on eight attempts, while redshirt freshman running back James Fullbright III scored the first touchdown of his career in the fourth quarter.

Defensively, the Cougars were led by senior linebacker Grant Stuard who registered nine tackles, including one tackle for loss. The UH defense combined for four sacks, seven tackles for loss and two fumbles, which was highlighted by an 85-yard fumble recovery for a touchdown by junior defensive end Derek Parish.

Houston's special teams unit made plays when it counted as junior Marcus Jones recorded the first true punt return touchdown in TDECU Stadium history on a 72-yard return for a score in the third quarter.

Score by Quarters	1	2	3	4		Score	
USF	0	0	7	14	-	21	Record: (1-7, 0-6 American)
Houston	14	14	14	14	-	56	Record: (3-3, 3-2 American)

Scoring Summary:

. 14:04 UH – Smith, Bryson 28 yd pass from Tune, Clayton (Ramsey, Kyle kick), 3-75 0:56, UH 7, USF 0 2:05 UH - Tune, Clayton 26 yd run (Ramsey, Kyle kick), 6-80 3:05, UH 14, USF 0

10:06 UH - Tune, Clayton 13 yd run (Ramsey, Kyle kick), 6-56 2:19, UH 21, USF 0

7:16 UH - Corbin, Keith 33 yd pass from Tune, Clayton (Ramsey, Kyle kick), 3-53 1:05, UH 28, USF 0 13:51 UH – Jones, Marcus 72 yd punt return (Ramsey, Kyle kick), UH 35, USF 0

6:07 UH - Parish, Derek 85 yd fumble recovery return (Ramsey, Kyle kick), UH 42, USF 0 3:37 USF - Parker, Leonard 2 yd run (Shrader, Spencer kick), 6-75 2:30, UH 42, USF 7

11:50 USF - Dollison, Omarion 2 yd pass from McCloud, Jordan (Shrader, Spencer kick), 11-83 4:25, UH 42, USF 14 10:22 USF - Sanders, Bentlee 38 yd interception return (Shrader, Spencer kick), UH 42, USF 21 5:35 UH – Trahan, Christian 6 yd pass from Tune, Clayton (Ramsey, Kyle kick), 7-75 5:00, UH 49, USF 21 5:15 UH – Fullbright, James 14 yd run (Ramsey, Kyle kick), 1-14 0:07, UH 49, USF 21

	USF	UH
FIRST DOWNS	24	25
RUSHES-YARDS (NET)	41-136	37-319
PASSING YDS (NET)	223	186
Passes Att-Comp-Int	18-39-0	15-26-1
TOTAL OFFENSE PLAYS-YARDS	80-359	63-505
Fumble Returns-Yards	0-0	2-87
Punt Returns-Yards	1-minus-4	5-145
Kickoff Returns-Yards	2-34	0-0
Interception Returns-Yards	1-38	0-0
Punts (Number-Avg)	8-46.6	2-42.0
Fumbles-Lost	2-2	0-0
Penalties-Yards	2-21	8-75
Possession Time	31:01	28:59
Third-Down Conversions	5-17	5-12
Fourth-Down Conversions	0-2	0-1
Red-Zone Scores-Chances	2-3	3-3
Sacks By: Number-Yards	0-0	4-28

RUSHING: USF - Battie, Brian 13-86, McCloud, Jordan 14-38, Parker, Leonard 7-23, Joiner, Kelly 3-10, Seriki, Odunayo 1-minus-6, TEAM 1-minus-7, Marsh, Katravis 2-minus-8. UH - Tune, Clayton 10-120, Smith, Chandler 8-75, Walker, Kelan 8-61, Car, Mulbah 8-49, Fullbright III, James 2-19, Smith, Bryson 1-minus-5.

PASSING: USF - McCloud, Jordan 14-29-0-180, Marsh, Katravis 4-10-0-43. UH - Tune, Clayton 14-25-1-165, Smith, Bryson 1-1-0-21.

RECEIVING: USF - Miller, Bryce 5-53, Dollison, Omarion 3-29, Battie, Brian 2-27, Atkins, Sean, Horne Terrence, 2-12, Weaver, Xavier 1-26, Williams, Latrell 1-25, Dukes, DeVontres 1-17, Carter, Chris 1-12. UH -Corbin, Keith 4-67, Smith, Bryson 3-45, Dell, Nathaniel 3-28, Trahan, Christian 3-23, Tune, Clayton 1-21, Car, Mulbah 1-2.

INTERCEPTIONS: USF - Sanders, Bentlee 1-38. UH - None

FUMBLES FORCED: USF - None UH - Parish, Derek 1-85, Lewis, Shaun 1-2



28

14

GAME RECAPS

Dec. 12 • Liberty Bowl (9,475) • Memphis, Tenn.		Dec. 24 • Toyota Stadium (2,060) • Frisco, Texas				
HOUSTON	27		HAWAI'I			
The second secon						

30

MEMPHIS, Tenn. - The University of Houston Football program rallied from 21 points down in the final guarter to tie the game with 28 seconds remaining, but a Memphis field goal on the final play lifted the Tigers to a 30-27 victory inside Liberty Bowl Memorial Stadium.

MEMPHIS

Trailing 27-6 entering the final period, the Cougars began their comeback with a 13-yard touchdown pass from junior guarterback Clayton Tune to senior wide receiver Marguez Stevenson with 13:01 remaining. After Houston's defense forced Memphis to punt with 9:40 left, Tune moved Houston to within 27-20 after scampering into the end zone from 19 yards out.

The Cougar defense again held and forced Memphis to punt on its next possession. From there, Tune led the Cougars on a 15-play drive to the Memphis 18. Facing 4th-and-8 with about 32 seconds left, Tune connected with junior wide receiver Bryson Smith for a touchdown to knot the game at 27-27.

Unfortunately, that would be as close as Houston would get. The Tigers took advantage of two passes from quarterback Brady White for 34 yards and a pass interference penalty to move deep into Houston territory. On the final play of the game, kicker Riley Patterson drilled a 47-yard field goal to lift the Tigers to the win.

Tune finished the game with 270 yards and a pair of touchdowns on 30-of-49 passing. Nathaniel Dell hauled in six catches for 64 yards, while tight end Christian Trahan posted five catches for a game-high 84 yards. Senior running back Kyle Porter led Houston with 70 rushing yards on 15 carries.

The Cougars outgained the Tigers, 409-310, in total offense and enjoyed two sacks and 10 tackles for

White led Memphis with 246 yards and a pair of touchdowns on 22-of-35 passing, while Calvin Austin finishing with seven receptions for 74 yards and a score.

Score by Quarters	1	2	3	4		Score	
Houston	3	3	0	21	-	27	Record: (3-4, 3-3 American)
Memphis	3	14	10	3	_	30	Record: (7-3, 5-3 American)

Scoring Summary:

1st	6:04 UH – Witherspoon, Dalton 28 yd field goal, 15-64 7:03, UH 3, UM 0
	0:22 UM — Patterson, Riley 34 yd field goal, 14-56 4:59, UH 3, UM 3
2nd	8:14 UH — Witherspoon, Dalton 29 vd field goal, 10-60 4:32, UH 6, UM 3

5:21 UM – Washington, Tahi 4 yd pass from White, Brady (Patterson, Riley kick), 8-75 2:53, UM 10, UH 6 0:31 UM - Austin, Jaylon 85 yd fumble recovery (Patterson, Riley kick), UM 17, UH 6

11:46 UM — Austin, Calvin 15 yd pass from White, Brady (Patterson, Riley kick), 9-75 3:14, UM 24, UH 6 2:15 UM - Patterson, Riley 49 yd field goal, 12-55 6:30, UM 27, UH 6

13:01 UH — Stevenson, Marquez 13 yd pass from Tune, Clayton (Witherspoon, Dalton kidk), 11-75 4:09, UM 27, UH 13 8:07 UH - Tune, Clayton 19 yd run (Witherspoon, Dalton kick), 6-40 1:33, UM 27, UH 20 0:28 UH - Smith, Bryson 18 yd pass from Tune, Clayton (Witherspoon, Dalton kick) 15-70 4:46, UH 27, UM 27 0:00 UM - Patterson, Riley 47 yd field goal, 5-46 0:28, UM 30, UH 27

UH	UM
26	20
35-139	30-64
270	246
30-49-1	22-35-1
84-409	65-310
0-0	1-85
1-14	1-0
4-92	1-8
1-22	1-0
4-39.8	5-36.4
1-1	1-0
7-75	0-0
33:29	26:31
5-16	8-17
5-5	3-3
5-6	2-3
2-11	1-3
	26 35-139 270 30-49-1 84-409 0-0 1-14 4-92 1-22 4-39.8 1-1 7-75 33:29 5-16 5-5

RUSHING: UH - Porter, Kyle 15-70, Tune, Clayton 10-36, Stevenson, Marquez 1-14, Car, Mulbah 6-12, Smith, Chandler 3-7. Memphis – Martin, Asa 11-27, Clark, Rodrigues 8-23, White, Brady 5-12, Watkins, Kylan 4-7, Washington, Tahj 1-minus-2, TEAM 1-minus-3.

PASSING: UH - Tune, Clayton 30-49-1-270. Memphis - White, Brady 22-35-1-246.

RECEIVING: UH - Trahan, Christian 5-84, Dell, Nathaniel 6-64, Smith, Bryson 5-37, Stevenson, Marquez 4-29. Singleton, Jeremy 4-24, Corbin, Keith 3-19, Bradley, Tre'von 1-12, Porter, 2-0. Memphis – Austin, Calvin 7-74, Dyke, Sean 4-54, Washington, Tahj 3-46, Brieskorn, Caden 3-33, Martin, Asa 2-18, Ivory, Javon 1-11, Clark, Rodrigues 1-5, Watkins, Kylan 1-5.

INTERCEPTIONS: UH - Jones, Marcus 1-22. Memphis - Johnson, Kendell 1-0.

FUMBLES FORCED: UH - None. Memphis - Austin, Jaylon 1-85.

HAWAI'I
HOUSTON

FRISCO, Texas — Houston sophomore wide receiver Nathaniel Dell posted six catches for 112 yards and a touchdown, but it would not be enough as Hawai'i took advantage of a quick start to claim a 28-14 win in the New Mexico Bowl inside Toyota Stadium.

Hawai'i took advantage of two Houston turnovers to score 14 points in the first quarter and built a 21-0 lead at the halftime break.

However, the Cougars mounted a comeback in the second half and moved to within a touchdown in the

After compiling only 87 yards in the entire first half, Houston took the second-half kickoff and embarked on a 17-play, 75-yard drive that was capped when junior quarterback hit Dell on a 7-yard touchdown strike for a

Forcing a 3-and-out on Hawai'i's next possession, the Cougars made it a one-score game at 21-14 when Tune connected with junior tight end Christian Trahan on a 26-yard touchdown with 3:45 remaining.

Unfortunately, that would be as close as Houston would get the rest of the way. On the ensuing kickoff, Hawai'i's Calvin Turner outraced the Cougar defenders to the end zone on a 92-yard touchdown return.

Tune finished with 216 yards and a pair of touchdowns on 20-of-38 passing but was picked off three times. Trahan posted five catches for 88 yards and a score, while senior running back Mulbah Car led the Houston ground attack with 47 rushing yards on 15 carries.

Score by Quarters	1	2	3	4	Score	
Hawai'i	14	7	7	0	- 28	Record: (4-4)
Houston	0	13	7	11	- 14	Record: (3-5)

Scoring Summary:

10:43 HAW – Hunter, Dae Dae 3 yd pass from Cordeiro, Chevan (Shipley, Matthew kick), 2-8 0:36, HAWAII 7, UH 0 3:35 HAW – Turner, Calvin 75 yd pass from Cordeiro, Chevan (Shipley, Matthew kick), 1-75 0:12, HAW 14, UH 0

8:05 HAW — Laulu, Jonah 4 yd pass from Cordeiro, Chevan (Shipley, Matthew kick), 7-80 3:17, HAW 21, UH 0 2nd 7:39 UH — Dell, Nathaniel Dell 7 yd pass from Tune, Clayton (Witherspoon, Dalton kick) 17-75 7:21, HAW 21, UH 7

3:45 UH - Trahan, Christian 26 yd pass from Clayton Tune (Witherspoon, Dalton kick) 5-83 2:03, HAW 21, UH 14 3:29 HAW - Turner, Calvin 92 yd kickoff return (Shipley, Matthew kick) HAW 28, UH 14

	HAWAI'I	UH
FIRST DOWNS	11	20
RUSHES-YARDS (NET)	34-131	38-58
PASSING YDS (NET)	136	249
Passes Att-Comp-Int	15-23-0	21-43-3
TOTAL OFFENSE PLAYS-YARDS	56-267	81-307
Fumble Returns-Yards	0-0	0-0
Punt Returns-Yards	11	3-27
Kickoff Returns-Yards	2-104	2-28
Interception Returns-Yards	3-5	0-0
Punts (Number-Avg)	8-38.4	7-43.7
Fumbles-Lost	1-0	0-0
Penalties-Yards	3-40	5-25
Possession Time	26:56	33:04
Third-Down Conversions	4-14	7-19
Fourth-Down Conversions	1-1	2-4
Red-Zone Scores-Chances	2-2	1-1
Sacks By: Number-Yards	5-37	2-7

RUSHING: Hawai'i – Turner, Calvin 12-60, Hunter, Dae Dae 12-44, Cordeiro, Chevan 8-33, UH – Car, Mulbah 15-47, Porter, Kyle 9-30, Smith, Chandler 3-5, Holgorsen, Logan 1-minus-8, Tune, Tune, Clayton 10-minus-16.

PASSING: Hawai'i - Tune, Clayton 320-38-3-216. UH - Cordeiro, Chevan 15-23-1-136.

RECEIVING: Hawai'i – Turner, Calvin 4-88, Smart, Jared 3-33, Hunter, Dae Dae, Laulu, Jonah 2-4, Stovall, M. 2-1, Eletise, M. 1-1. UH – Dell, Nathaniel 6-112, Trahan, Christian 5-88, Sawyer, Peyton 3-24, Bradley, Tre'von 2-14, Street, Ke'Andre 1-8, Porter, Kyle 4-3.

INTERCEPTIONS: Hawai'i — Pavihi, Penei 1-2, Washignton, M. 1-2, Muasau, Darius 1-1. UH — None.

FUMBLES FORCED: Hawai'i - None. UH - None.



AMERICAN/NCAA STATS

INDIVIDUAL

Category	Player	Stat	AAC Rank	NCAA Rank
Rushing Yards	Kyle Porter	424	16	155
Rushing Yards/Game	Kyle Porter	60.6	10	101
Rush Yards/Carry	Kyle Porter	4.04	13	129
Rush Touchdowns	Clayton Tune	5	9	96
	Kyle Porter	4	12	130
ompletion Percentage	Clayton Tune	59.6	7	72
Completions/Game	Clayton Tune	21.25	4	20
ass Efficiency	Clayton Tune	130.4	8	65
ass Yards	Clayton Tune	2,048	5	41
Pass Yards/Game	Clayton Tune	256.0	4	25
ass Yards/Completion	Clayton Tune	12.05	7	63
Pass Touchdowns	Clayton Tune	15	7	40
ards/Pass Attempt	Clayton Tune	7.19	6	63
eceiving Touchdowns	Marguez Stevenson	4	17	101
3	Nathaniel Dell	3	22	158
	Christian Trahan	3	22	158
eceiving Yards	Nathaniel Dell	428	17	155
Receiving Yards/Game	Nathaniel Dell	53.5	15	132
cecining raras, came	Keith Corbin	44.0	19	185
eceptions/Game	Nathanial Dell	3.6	17	169
ecceptions/ duffic	Keith Corbin	3.4	19	197
ards/Reception	Nathaniel Dell	14.76	11	119
агиз/песериоп	Christian Trahan	13.36	17	180
	Keith Corbin	13.50	20	193
otal Offense/Game	Clayton Tune	287.6	5	25
II Purpose Yards	Kyle Porter	74.14	17	195
oints Responsible For	Clayton Tune	122	6	38
oints Responsible For/Game	Clayton Tune	15.2	5	26
otal Touchdowns	Clayton rune	13.2		20
coring/Game	Dalton Witherspoon	6.3	13	118
otal Tackles/Game	Grant Stuard	8.7	13	51
ocar rackies/Game acks/Game	David Anenih	0.56	5	79
acks/Game	David / III ciliii		•	
	Derek Parish	0.44	10	139
nterceptions				
nterceptions/Game				
umbles	ci i i			
umble Recovered	Shaun Lewis	1	11	89
	Grant Stuard	1	11	89
	Derek Parish	1	11	89
ield Goals/Game	Dalton Witherspoon	1.14	6	53
ield Goal Percentage	Dalton Witherspoon	80.0	2	25
unt Average	Laine Wilkins	7	58	41.7
ickoff Return Touchdowns	Marquez Stevenson	1	1	5
unt Return Average	Marcus Jones	19.8	1	1
unt Return Touchdowns	Marcus Jones	1	1	4
Combined Kick Returns	Marcus Jones	439	3	18
	Nathaniel Dell	136	16	145
Blocked Kicks				

TEAM

Category	Stat	AAC Rank	NCAA Rank
Scoring Offense	30.0	7	53
Scoring Defense	32.0	7	80
Total Offense	408.9	6	55
Total Defense	398.5	4	55
Rushing Offense	143.1	10	83
Rushing Defense	167.5	5	66
Pass Offense	265.8	4	34
Pass Defense	231.0	6	62
Pass Efficiency	128.98	6	72
Pass Defense Efficiency	143.71	8	90
Interceptions	3	9	102
Sacks/Game	3.00	2	16
Sacks Allowed/Game	2.25	6	66
First Downs	183	9	65
First Downs Allowed	166	2	53
3rd-Down Conversion Pct.	40.0	6	66
Opp. 3rd-Down Conversion Pct.	37.9	5	42
4th-Down Conversion Pct.	73.7	1	12
Opp. 4th-Down Conversion Pct.	53.8	5	58
Red Zone Offense Pct.	88.5	3	32
Red Zone Defense Pct.	87.1	9	94
Penalties/Game	7.62	8	109
Penalty Yards/Game	68.25	8	111
Time of Possession	31:18	3	36
Turnover Margin/Game	-1.25	11	120
Net Punt Average	40.21	3	32
Kick Return Average	25.00	2	19
Kickoff Coverage	28.45	11	124
Punt Return Average	18.45	1	6
Punt Coverage	-1.25	1	2



HISTORY

in Professional Football	92-93
NFL Draft History	94
National Award Winners	95
Honor Roll	96-101
Bowl History/Recaps	102-115
Year-by-Year History	116
Coaching History	117
Assistant Coaches	118
Miscellaneous History	119
All-Time Lettermen	120-123
Jersey Numbers	124-127
Television History	128-129
Series Records	130
Series History	131-133
All-Time Results	134-140
Attendance Records	142-143

92



IN THE PROS

NATIONAL FOOTBALL LEAGUE

Arizona Cardinals

Player, Pos.	Last UH Yr. (NFL Yrs.)
Rex Hadnot, OL	2003 (2010-11)
Chuck Brown, C/G	1978 (1979-80)
Steve George, DT	1972 (1974)
Robert Giblin, DB	1974 (1977)
Josh Jones, OL	2019 (2019 –)
Kevin Kolb, QB	2006 (2011-12)
Richie Leone, P	2014 (2017)
Randy Love, RB	1978 (1979-85)
Cameron Malveaux,	DE 2016 (2018)
Hanik Milligan, FS	2002 (2006-07)
Hal Roberts, K	1973 (1974)
Earl Thomas, WR/TE	1970 (1974-75)

Atlanta Falcons

Greg Brezina, LB	1967 (1968-79)
Steve George, DT	1972 (1976)
Paul Gipson, FB	1968 (1969-70)
Errol Linden, OT	1960 (1966-68)
Cameron Malveaux, DE	2016 (2018)
Leonard Mitchell, DL	1980 (1987)
Joey Mbu, DT	2014 (2015-16)
Alton Montgomery, DB	1989 (1993-95)
Jason Phillips, WR	1988 (1991-93)

Baltimore Ravens

Willie Gaston, CB	2006 (2007
Tyus Bowser, LB	2016 (2017 –

Ruffalo Rille

Dullaly Di	113
Bill Bridges, OG	1969 (1970)
Charles Ford, DB	1970 (1975)
Kevin Kolb, QB	2006 (2013)
Harold Lewis, HB/DB	1958 (1960)
Adrian McDonald, DB	2015 (2017)
Don McDonald, HB	1959 (1961)
Ed Oliver, DL	2018 (2019 -)
Fendi Onobun, TE	2009 (2010)
Antowain Smith, RB	1996 (1997-00)
Marcus Spriggs, OL	1996 (1997-00)
Marquez Stevenson, WR	2020 (2021 –)

Carolina Panthers

Kyle Allen, QB	2017 (2018 –
Lamar Lathon, LB	1989 (1995-98
Lamar Smith, RB	1993 (2002)

Cincinnati Bengals

Don Bass, TE	1977 (1978-81)
Royce Berry, LB	1968 (1969-75)
Mike Green, RB	1999 (2003)
William Jackson III, CB	2015 (2016-20)
David Klingler, QB	1991 (1992-95)
Warren McVea, WR/KR	1967 (1968)
Ostell Miles, RB	1991 (1992-93)
Mack Mitchell, DT	1974 (1979)
Alfred Oglesby, DT	1990 (1995)
Wilson Whitley, DT	1976 (1977-82)
Brandon Wilson, DB	2016 (2017 –

Cleveland Browns

	ele velui	IM DI VIVIIJ
Wil	lis Adams, WR	1978 (1979-85)
Rex	Hadnot, OL	2003 (2008-09)
Cha	rlie Hall, LB	1967 (1971-80)
DΊι	ıan Hines, LB	2017 (2018-19)
Phi	llip Hunt, LB	2008 (2009)
Joe	Bob Isbell, OG	1961 (1966)
Cas	e Keenum, QB	2011 (2020 –)
Erro	ol Linden, OT	1960 (1961)
Ma	ck Mitchell, DT	1974 (1975-78)
Ger	ome Williams, S	1995 (1999)
Hov	vard Wilson, CB	2016 (2017-19)

Chicago Bears

Demarcus Ayers, WR	2015 (2017)
Royce Berry, LB	1968 (1976)
Charles Ford, DB	1970 (1971-73)
Thomas Gafford	2004 (2008, 2015)
Brandon Hartson, LS	2012 (2013)
Jimmy Herndon, OL	1995 (1997-98, 00-01)
Braylon Jones, OL	2020 (2021 –)
Braylon Jones, OL Donald Jordan, RB	2020 (2021 –) 1983 (1984)
	1983 (1984) 1960 (1961-62)
Donald Jordan, RB	1983 (1984)
Donald Jordan, RB Don Mullins, DB	1983 (1984) 1960 (1961-62)
Donald Jordan, RB Don Mullins, DB Willie Roberts, CB	1983 (1984) 1960 (1961-62) 1969 (1973)

Dallas Cowboys

Alois Blackwell, RB	1977 (1978-79)
Guy Brown, LB	1976 (1977-82)
Jim Colvin, DL/OG	1959 (1964-66)
James Dixon, WR	1988 (1989-91)
Ben Fricke, C	1997 (1999-2001)
Rodney Hannah, TE	2006 (2008)
Joe Bob Isbell, OG	1961 (1962-65)
Eugene Lockhart, LB	1983 (1984-90)
Robert Newhouse, FB	1971 (1972-83)

Denver Broncos

Delivei Di	OHCOS
Allen Aldridge, LB	1993 (1994-97)
Anthony Alridge, RB	2007 (2008)
Tom Beer, TE/OG	1966 (1967-69)
Glenn Cadrez, LB	1991 (1995-2000)
Mike Clendenen, K	1984 (1987)
Carl Cunningham, LB	1966 (1967-70)
Simon Fletcher, DE	1984 (1985-95)
Thomas Gafford	2004 (2016)
Dennis Furjanic, DE	1966 (1967)
Gus Hollomon, DB	1967 (1968-69)
Case Keenum, QB	2011 (2018)
Alton Montgomery, DB	1989 (1990-92)
Riley Odoms, TE	1971 (1972-83)
Dick Post, HB	1966 (1971)
Bryant Winn, LB	1984 (1987)

Detroit Lions

Allen Aldridge, LB	1993 (1998-2001)
Patrick Edwards, WR	2011 (2012-14)
Paul Gipson, FB	1968 (1971)
D.J. Hayden, CB	2012 (2017-18)
Josh Lovelady, OG	2000 (2001-04)
Brandon Middleton, WR	2003 (2007-08)
Jason Phillips, WR	1988 (1989-90)
Wayne Rogers, LB	2000 (2001-02)
Pat Studstill, WR	1959 (1961-67)
André Ware, QB	1989 (1990-93)

Green Bay Packers

. aditals
1971 (1973)
1990 (1991)
2004 (2006, 2008)
1988 (1992)
1952 (1958)
2014 (2016-17)
2014 (2017)
1990 (1992)
1996 (2003)
2000 (2002)

Houston Texans

2003 (2004)
1995 (2002-03)
2011 (2012-14)
2011 (2012-14)
2004 (2012)

Indianapolis Colts

Matthew Adams, LB	2017 (2018 –
Donnie Avery, WR	2007 (2012)
Joey Banes, OT	1989 (1990)
Jim Colvin, DL/OG	1959 (1960-63)
Wiley Feagin, OG	1960 (1961-62)
Lee Hightower, DB	2015 (2016, 2017)
Marshall Johnson, WR	1974 (1975-80)
Harold Lewis, HB/DB	1958 (1959)
Dedric Mathis, DB	1995 (1996-97)
Joey Mbu, DT	2014 (2017)
Delmonico Montgomery	, DB 1996 (1997-99
Hosea Taylor, NG/DT	1980 (1981, 1983)
Daryl Wilkerson, DT	1979 (1981)
George Wright, DT	1969 (1970-71)

Jacksonville Jaquars

D.J. Hayden, CB	2012 (2018-20)
Jimmy Herndon, OL	1995 (1996)
Ryan McCoy, LB	1993 (1995-97)
Jérmaine Williams, RB	1996 (2000-01)

Kansas City Chiefs

Kimble Andres, RB	1989 (1991-2000)
Donnie Avery, WR	2007 (2013-14)
Jackie Battle, RB	2006 (2007-11)
Glenn Cadrez, LB	1991 (2001-02)
Tom Dimmick, OL/LB	1955 (1960)
Don Flynn, DB	1956 (1960-61)
Thomas Gafford, LS	2004 (2008-14)
Curley Johnson, E/HB/K	1956 (1961-62)
Warren McVea, WR/KR	1967 (1969-73)
Stanford Routt, CB	2004 (2012)
Antoine Simpson, DL	1997 (1999)
Elmo Wright, WR	1970 (1971-74)

Los Angeles Chargers

Jackie Battle, RB	2006 (2012)
Emeke Egbule, LB	2018 (2019 –)
Kenneth Farrow, RB	2004 (2017-18)
Rex Hadnot, OL	2003 (2012)
Adrian McDonald, DB	2015 (2016-17)
Hanik Milligan, FS	2002 (2003-06)
Dick Post, HB	1966 (1967-70)
Gerome Williams S	1995 (1998)

Miami Dolphins

/111113
1966 (1967-68)
2003 (2004-07)
2006 (2007)
2016 (2017-18)
1994 (1995)
1990 (1991-92)
2015 (2019 –)
1993 (2000-01)
1996 (2001-02)
1985 (1986-92)
1989 (1994)

Minnesota Vikings

Carl Hilton, TE	1985 (1986-89
Case Keenum, QB	2011 (2017
Errol Linden, OT	1960 (1962-65
Audray McMillian, FS	1984 (1989-93

New England Patriots

Iom Beer, IE/OG	1966 (1970-72)
Wilbert Brown, OL	1998 (2003-04)
Paul Gipson, FB	1968 (1973)
Mike Gisler, OG	1991 (1993-97)
Claude King, HB	1959 (1962)
Eugene Lockhart, LB	1983 (1991-92)
Elandon Roberts, LB	2015 (2016-19)
Antowain Smith, RB	1996 (2001-03)
Pat Studstill, WR	1959 (1972)
Sebastian Vollmer, OT	2008 (2009-16)
Elmo Wright, WR	1970 (1975)

New Orleans Saints

Payton Turner	2020 (2021 –)
Jim Strong, HB/FB	1969 (1971-72)
Lamar Smith, RB 1993	
Antowain Smith, RB	1996 (2005)
Craig Robinson, OT	1970 (1972-73)
Delmonico Montgomery,	DB 1996 (2004)
Errol Linden, OT	1960 (1969-70)
Phillip Hunt, DE	2008 (2015)
Thomas Gafford, LS	2004 (2017)
Carl Cunningham, LB	1966 (1971)
Bo Burris, DB	1966 (1967-69)
Carlos Bell, TE	1968 (1971)
Don Bass, IE	19// (1982)

New York Giants

Bobby Clatterbuck, QB	1953 (1954-57)
Jim Colvin, DL/OG	1959 (1967)
Charles Ford, DB	1970 (1975-76)
Robert Giblin, DB	1974 (1975-76)
Curley Johnson, E/HB/K	1956 (1969)
Derrick Mathews, LB	2014 (2017-18)

New York Jets

Glenn Cadrez, LB	1991 (1992-95
Chuck Clements, QB	1996 (1997
Don Flynn, DB	1956 (1961
Mike Gisler, OG	1991 (1998-99
Gus Hollomon, DB	1967 (1970-72
Curley Johnson, E/HB/K	1956 (1962-68
Larry Keller, LB	1974 (1976-78
Alfred Oglesby, DT	1990 (1994-95

Las Vegas/Oakland Raiders

Dalva Allen, DE	1956 (1962-64)
Dan Birdwell, DT/DE	1961 (1962-69)
Charlie Brown, WR	1958 (1962)
Thomas Gafford	2004 (2015)
D.J. Hayden, CB	2012 (2013-16)
Isaiah Johnson, CB	2018 (2019 –)
David Klingler, QB	1991 (1996-97)
Harold Lewis, HB/DB	1958 (1962)
Jim Norris, DT/OT	1961 (1962-63)
Charles Rieves, LB	1960 (1962-63)
Stanford Routt, CB	2004 (2005-11)
André Ware, QB	1989 (1999)
Jermaine Williams, RB	1996 (1999, 01-02)

Philadelphia Eagles

Tom Dimmick, OL/LB	1955 (1956)
Charles Ford, DB	1970 (1974)
Phillip Hunt, DE	2008 (2011-13)
Kevin Kolb, QB	2006 (2007-10)
Leonard Mitchell, DL	1980 (1981-86)
Delmonico Montgomery, DB	1996 (2001)
Greg Ward Jr., WR	2016 (2017)

Pittsburgh Steelers

Demarcus Ayers, WR	2015 (2016-17)
Ken Hebert, WR	1967 (1968)
Craig Veasey, DT	1989 (1990-91)

St. Louis/Los Angeles Rams

Oonnie Avery, WR	2007 (2008-10)
Sammy Brown, DE	2011 (2012-14)
ase Keenum, QB	2011 (2015-16)
Brandon Middleton, WR	2003 (2006)
lanik Milligan, SS	2002 (2007)
Billy Milner, OT	1994 (1996)
endi Onobun, TE	2009 (2010)
offrey Reynolds, RB	2002 (2003)
hillip Steward, LB	2012 (2013-14)
Pat Studstill WR	1959 (1971)

IN THE PROS

San Francisco 49ers

Paul Carr, DB/LB	1953 (1955-58)
Johnny Jackson, DB	1988 (1989-92)
Tyler McCloskey FB	2016 (2017)
Delmonico Montgomery, DB	1996 (2000)
Mike Simpson, DB	1968 (1970-72)
Jim Strong, HB/FB	1969 (1970)

Seattle Seahawks

Patrick Carr, RB	2019 (2020)
Thomas Gafford, LS	2004 (2007)
Glenn Montgomery, DT	1988 (1996)
Lamar Smith, RB	1993 (1994-97)
Nolan Frese, LS	2015 (2016)

Tampa Bay Buccaneers

David Barrett, FB	1980 (1982)
Wilbert Brown, OL	1998 (2000)
Reggie Burnette, LB	1990 (1992-93)
Everett Little, OT	1975 (1976)
Grant Stuard, LB	2020 (2021 –)
Grant Stuard, LB Ed Thomas, TE	2020 (2021 –) 1989 (1991-92)
	. ,

Tennessee Titans (Houston Oilers)

(110456011	U11C13/
Dalva Allen, DE	1956 (1960-61)
Donnie Avery, WR	2007 (2011)
Jackie Battle, RB	2006 (2013-14)
Bobby Brezina, HB	1962 (1963)
Don Brown, HB	1957 (1960)
Ken Chancelor, C	1962 (1964)
Biren Ealy, WR	2006 (2007-08)
Eddie Foster, SE	1976 (1977-78)
Mike Green, RB	1999 (2000-02)
Claude King, HB	1959 (1961)
Lamar Lathon, LB	1989 (1990-94)
Audray McMillian, FS	1984 (1985-87)
Glenn Montgomery, DT	1988 (1989-95)
Johnny Peacock, DB	1968 (1969-70)
Dick Post, HB	1966 (1971)
Charles Rieves, LB	1960 (1964)
Antowain Smith, RB	1996 (2004)
Rich Stotter, LB	1967 (1968)
Earl Thomas, WR/TE	1970 (1976)
Craig Veasey, DT	1989 (1992-93, 95)
Hogan Wharton, OG	1958 (1960-63)
Wilson Whitley, DT	1976 (1983)
Elmo Wright, WR	1970 (1975)

Washington Football Team

Anthony Alridge, RB	2007 (2009-10)
Wilbert Brown, OL	1998 (2002-03)
Wiley Feagin, OG	1960 (1963)
Lee Hightower, DB	2015 (2016)
William Jackson III, CB	2015 (2021 –)
Melvin Jones, OG	1979 (1981)
Melvin Jones, OG Case Keenum, QB	1979 (1981) 2011 (2019)
Case Keenum, QB	2011 (2019)
Case Keenum, QB J.D. Kimmel, DT	2011 (2019) 1952 (1955-56)

ARENA FOOTBALL LEAGUE

Anaheim Piranhas

Steve Clarke, OL/DL 1992 (1997)

Arizona Rattlers

Nikia Adderson, OL/DL	2000 (2002-03,005)
Maurice Bryant, OS	1997 (2000-03)
William Fields, DS	1999 (2007)
Jerrian James, WR/LB	1998 (2008-10)
Hamin Milligan, DS	2001 (2003-04)
Sir Vincent Rogers, OL	2008 (2012)

Chicago Rush

Hamin Milligan, DS 2001 (2004)

Dallas Desperados

Dustin Bell, K	2004 (2007)
Hamin Milligan, DS	2001 (2005-06)

Dallas Texans

Steve Clarke, OL/DL	1992 (1993)
Steve Harris, WR/DB	1992 (1993)
Sloan Hood, FB/LB	1986 (1991)

Detroit Drive

Florida Bobcats

Steve Clarke, OL/DL 199.

Fort Worth Cavalry

James Bevil, OL/DL	1991 (1994)
James Dixon, WR/DB	1988 (1994)
Chuck Weatherspoon, FB/LB	1990 (1994)

Georgia Force

Nikia Adderson, OL/DL	2000 (2004)
Hamin Milligan, DS	2001 (2007-10)

Houston Thunderbears

Thomas Mc	Gaughey, V	VR/DB 1	1995 (1998

Iowa Barnstormers

Matangi Tonga.	DI	2010 (2012-14

Jacksonville Sharks

Sir vincent kogers, UL 2008 (201	Sir Vincent Rogers, OL	2008 (2013
----------------------------------	------------------------	------------

Kansas City Brigade

Delmonico Montgomery, DS 1996 (2008)

Las vegas	diadiators
Maurice Bryant, OS	1997 (2004

Las Vegas Sting

Eus v	cgus s	····y	
Steve Clarke, OL/D	L	1992 (199	94-95)

Los Angeles Avengers

Patterson Owens, OL/DL	1998 (2000
------------------------	------------

Nashville Kats

Delmonico Montgomery, DS 1996 (2006-07) Brian Robinson, WR/LB 2002 (2006)

New Orleans VooDoo

Delmonico Montgomery, DS 1996 (2004-05)

New York Dragons

Farouk Adelekan, OL/DL	2003 (2008)
Delmonico Montgomery, DS	1996 (2008)

Orlando Predators

Jerrian James, WR/LB	1998 (2006-07)
Dedric Mathis, DS	1995 (2000)
Matangi Tonga, DL	2010 (2014-15)

Philadelphia Soul

Maurice Bryant, OS	1997 (2005)
Jerrian James, WR/LB	1998 (2007)

St. Louis Stampede

Chave Hawis M/D/DD	1002 /1005
Steve Harris, WR/DB	1992 (1995

San Jose Sabercats

Kenneth Fontenette, DB	2008 (2013)
Hamin Milligan, DS	2001 (2003)

Spokane Shock

Matangi Tonga, DL 2010 (2014-15)

Texas Terror

Steve Clarke, OL/DL	1992 (1996)
Jimmy Klingler, QB	1993 (1996)
Thomas McGaughey, WR/DB	1995 (1996)
Patterson Owens, OL/DL	1998 (2000)

CANADIAN FOOTBALL LEAGUE Baltimore Stallions

Jason Youngblood, OL

Birmingham Barracudas

Marcus Grant, WR	1991 (1995)
Manny Hazard, WR	1990 (1995)
Jimmy Klingler, QB	1993 (1995)
Jason Phillips, WR	1988 (1995)

British Columbia Lions

Adriano Belli, DL	1999 (2001
Rusty Clark, QB	1969 (1971
André Ware, QB	1999 (1996
Richie Leone, P	2014 (2015-16

Calgary Stampeders

Will Fields, CB	1999 (2001-04)
Wayne Geddes, OT	1955 (1956)
Vincent Marshall, WR	2006 (2009)
Scott Regimbald, RB	1999 (2000-04)
Joffrey Reynolds, RB	2002 (2004-11)
Shomari Williams, LB	2012 (2015)

Edmonton Eskimos

1958 (1964-65)
1969 (1970-71)
2008 (2019 –)
1956 (1958-61)

Hamilton Tiger-Cats

Adriano Belli, DE	1999 (2004-06)
Don Caraway, LB	1956 (1961)
Marcus Grant, WR	1991 (1996)
Manny Hazard, WR	1990 (1995-96)
Keith Jack, WR	1993 (1994)
Dedric Mathis, DB	1995 (2001-04)
Jason Phillips, WR	1988 (1996)
Shomari Williams, LB	2007 (2013)

Montreal Alouettes

Adriano Belli, DL	1999 (2001-03)
Dedric Mathis DB	1995 (2005-06)

Ottawa Redblacks

D'Juan Hines, LB	2017 (2021 –)
Richie Leone, P	2014 (2018 –)
SirVincent Rogers, OL	2008 (2015-18)

Ottawa Renegades

Chuck Clements, OB

Ottawa Rough Riders

/al Belcher, OG	1976 (1979-82)
Bob Borah, SE	1958 (1959)
Eddie Foster, WR	1976 (1981)
Emmett King, RB	1978 (1979-80)

Sacramento Gold Miners

Roman Anderson, K 1991 (1994)

San Antonio Texans

Roman Anderson, K	1991 (1995)
Lerov Truitt, OT	1990 (1995)

Saskatchewan Roughriders

Claude King, HB	1959 (1963)
Vincent Marshall, WR	2006 (2007-08)
Shomari Williams, LB	2007 (2010-12, 14)
Phillip Steward, LB	2012 (2015)

Shreveport Pirates

Randy Thornton, DE 1987 (1994-95)

Toronto Argonauts

Dalva Allen, DE	1956 (1957)
Adriano Belli, DE	1999 (2007-10)
Eric Blount, LB	1992 (1994-95)
Don Caraway, LB	1956 (1958-59, 1961)
SirVincent Rogers, OL	2008 (2013-14)
André Ware, QB	1989 (1997)
Markeith Ambles, WR	2014 (2016)

Winnipea Blue Bombers

Val Belcher, OG	1976 (1983-84)
Eric Blount, LB	1992 (1998, 2000-01)
Burr Davis, LB	1958 (1959-60)
Will Fields, CB	1999 (2005-06)
Phillip Hunt, DE	2008 (2010)
Vincent Marshall, WR	2006 (2010)
Donnie McGraw, RB	1975 (1977)
Scott Regimbald RR	1999 (2004-06)

Current players in **BOLD**

SEASON REVIEW





NFL DRAFT HISTORY

Year		Player	Round	Team
1951		Max Clark, RB	8th	Cleveland Browns
1952		Gene Shannon, RB	3rd	San Francisco 49ers
		John Carroll, T	17th	Chicago Bears
1953		Frank James, G	14th	Los Angeles Rams
		Vic Hampel, E	25th	Pittsburgh Steelers
		James McConaughey, I	E 27th	Green Bay Packers
1954		Paul Carr, LB	7th	San Francisco 49ers
		Robert Chuoke, T/E	16th	Detroit Lions
		Thomas Bailes, B	20th	Philadelphia Eagles
		Bobby Clatterbuck, QB	27th	New York Giants
		Donald Folks, E	30th	San Francisco 49ers
1955		Lavell Isbell, T	21st	Green Bay Packers
1956		Don Caraway, B	7th	Washington Redskins
		Tom Dimmick, T	10th	Philadelphia Eagles
		Ken Wind, E	17th	Detroit Lions
1957		Curley Johnson, B/P	7th	Pittsburgh Steelers
		Rudy Spitzenburger, G	12th	Cleveland Browns
		Earl Kaiser, B	15th	San Francisco 49ers
		Don Boudreaux, T	17th	Green Bay Packers
		Buddy Terry, T	17th	Chicago Cardinals
		Dalva Allen, T	23rd	Los Angeles Rams
		Joe Smith, B	28th	Detroit Lions
		Don Caraway, B	29th	Chicago Bears
1958		Don Caraway, B	4th	New York Giants
		Hogan Wharton, T	11th	San Francisco 49ers
		Don McDonald, QB	29th	Philadelphia Eagles
		John Peters, T	30th	Green Bay Packers
1959		Don Brown, B	2nd	Los Angeles Rams
		Harold Lewis, B	7th	Baltimore Colts
		Harold Davis, G	9th	Pittsburgh Steelers
		Walter Kelly, B	15th	Los Angeles Rams
		Bob Davis, B	23rd	Baltimore Colts
1960	(N)	Jim Colvin, OL	8th	Baltimore Colts
		Claude King, B	18th	Chicago Bears
	(A)	Claude King, B	NA	Denver Broncos
		Jim Colvin, T	NA	Denver Broncos
		Harold Evans, B	NA	Oakland Raiders
1961	(N)	Errol Linden, E	10th	Detroit Lions
	(A)	Errol Linden, E	29th	Houston Oilers
1962	(N)	Dan Birdwell, C	5th	Detroit Lions
		Murdock Hooper, T	8th	Detroit Lions
		James Norris, T	10th	Los Angeles Rams
		Walter Nikirk, T	15th	Los Angeles Rams
	(A)	Dan Birdwell	6th	Oakland Raiders
		Jim Norris, T	7th	Oakland Raiders
		Joe Bob Isbell, L	20th	Houston Oilers
		Ken Bolin, B	22nd	Houston Oilers
		Walter Nikirk, T	28th	New York Titans
1963	(N)	Bobby Brezina, B	20th	Green Bay Packers
1965	(A)	Gus Brezina, B	20th	Houston Oilers
1967	(N)	Bo Burris, DB	2nd	New Orleans Saints
		Paul Otis, DT	9th	Pittsburgh Steelers
		Charles Fowler, T	12th	Cleveland Browns
	(A)	Tom Beer, TE	2nd	Denver Broncos
		Carl Cunningham, DE	4th	Denver Broncos
		Dick Post, RB	4th	San Diego Chargers
		Dennis Furjanic, DE	13th	Denver Broncos
1968	(N)	Ken Hebert, FL/K	3rd	Pittsburgh Steelers
		Greg Brezina, LB	11th	Atlanta Falcons
		Bill Pickens, G	11th	Baltimore Colts
		Don Bean, FL	15th	Atlanta Falcons
		George Nordgren, FB	17th	Dallas Cowboys

Year	Player	Round	Team
1968 (A)	Warren McVea, FL	4th	Cincinnati Bengals
	Gus Hollomon, DB	4th	Denver Broncos
	Tom Paciorek, DB	9th	Miami Dolphins
	Rich Stotter, G	14th	Houston Oilers
1969 (N)	Paul Gipson, RB	2nd	Atlanta Falcons
	Ken Spain, DE	16th	Detroit Lions
(A)	John Peacock, DB	5th	Houston Oilers
	Royce Berry, DE	7th	Cincinnati Bengals
	Cliff Larson, DE	7th	New York Jets
	Mike Simpson, DB	13th	San Diego Chargers
1970	Bill Bridges, OG	5th	Buffalo Bills
	Rusty Clark, QB	6th	San Francisco 49ers
	Jim Strong, RB	7th	San Francisco 49ers
1971		1st (16)	•
	Charles Ford, DB	2nd	Chicago Bears
	Charles Hall, LB	3rd	Cleveland Browns
	Carlos Bell, RB	4th	New Orleans Saints
	Earl Thomas, TE	6th	Chicago Bears
	L. D. Rowden, LB	10th	Chicago Bears
	Bennie Frye, C	13th 15th	Minnesota Vikings St. Louis Cardinals
	Ted Heiskell, RB	15th 16th	New Orleans Saints
	Craig Robinson, T Rich Harrington, QB	16th	Baltimore Colts
1972	Riley Odoms, TE	1st (5)	Denver Broncos
1972	Robert Newhouse, RB	2nd	Dallas Cowboys
	Tom Mozisek, RB	3rd	New York Giants
	Kent Branstetter, DT	9th	New Orleans Saints
	Willie Roberts, DB	13th	Houston Oilers
1974	Steve George, DT	3rd	St. Louis Cardinals
1975	Mack Mitchell, DE		Cleveland Browns
	Gerald Hill, LB	3rd	Miami Dolphins
	Robert Giblin, DB	4th	New York Giants
		4th	Baltimore Colts
	Marshall Johnson, KD		
	Marshall Johnson, RB Harold Evans, LB	4th	Pittsburgh Steelers
	,		
	Harold Evans, LB	4th	Pittsburgh Steelers
	Harold Evans, LB Bubba Broussard, LB	4th 6th	Pittsburgh Steelers Minnesota Vikings
	Harold Evans, LB Bubba Broussard, LB Reggie Cherry, RB	4th 6th 7th	Pittsburgh Steelers Minnesota Vikings Buffalo Bills
1976	Harold Evans, LB Bubba Broussard, LB Reggie Cherry, RB Larry Keller, LB	4th 6th 7th 9th 16th	Pittsburgh Steelers Minnesota Vikings Buffalo Bills San Diego Chargers Pittsburgh Steelers Tampa Bay Buccaneers
1976 1977	Harold Evans, LB Bubba Broussard, LB Reggie Cherry, RB Larry Keller, LB Miller Bassler, TE	4th 6th 7th 9th 16th	Pittsburgh Steelers Minnesota Vikings Buffalo Bills San Diego Chargers Pittsburgh Steelers
	Harold Evans, LB Bubba Broussard, LB Reggie Cherry, RB Larry Keller, LB Miller Bassler, TE Everett Little, G Wilson Whitley, DT Val Belcher, G	4th 6th 7th 9th 16th 4th 1 1st (8) 3rd	Pittsburgh Steelers Minnesota Vikings Buffalo Bills San Diego Chargers Pittsburgh Steelers Tampa Bay Buccaneers Cincinnati Bengals Dallas Cowboys
	Harold Evans, LB Bubba Broussard, LB Reggie Cherry, RB Larry Keller, LB Miller Bassler, TE Everett Little, G Wilson Whitley, DT Val Belcher, G Guy Brown, LB	4th 6th 7th 9th 16th 4th 1	Pittsburgh Steelers Minnesota Vikings Buffalo Bills San Diego Chargers Pittsburgh Steelers Tampa Bay Buccaneers Cincinnati Bengals Dallas Cowboys Dallas Cowboys
1977	Harold Evans, LB Bubba Broussard, LB Reggie Cherry, RB Larry Keller, LB Miller Bassler, TE Everett Little, G Wilson Whitley, DT Val Belcher, G Guy Brown, LB Eddie Foster, WR	4th 6th 7th 9th 16th 4th 1st (8) 3rd 4th 8th	Pittsburgh Steelers Minnesota Vikings Buffalo Bills San Diego Chargers Pittsburgh Steelers Tampa Bay Buccaneers Cincinnati Bengals Dallas Cowboys Dallas Cowboys Houston Oilers
	Harold Evans, LB Bubba Broussard, LB Reggie Cherry, RB Larry Keller, LB Miller Bassler, TE Everett Little, G Wilson Whitley, DT Val Belcher, G Guy Brown, LB Eddie Foster, WR Don Bass, TE	4th 6th 7th 9th 16th 4th 1 1st (8) 3rd 4th 8th 3rd	Pittsburgh Steelers Minnesota Vikings Buffalo Bills San Diego Chargers Pittsburgh Steelers Tampa Bay Buccaneers Cincinnati Bengals Dallas Cowboys Dallas Cowboys Houston Oilers Cincinnati Bengals
1977	Harold Evans, LB Bubba Broussard, LB Reggie Cherry, RB Larry Keller, LB Miller Bassler, TE Everett Little, G Wilson Whitley, DT Val Belcher, G Guy Brown, LB Eddie Foster, WR Don Bass, TE Alois Blackwell, RB	4th 6th 7th 9th 16th 4th 1 1st (8) 3rd 4th 8th 3rd 4th	Pittsburgh Steelers Minnesota Vikings Buffalo Bills San Diego Chargers Pittsburgh Steelers Tampa Bay Buccaneers Cincinnati Bengals Dallas Cowboys Houston Oilers Cincinnati Bengals Dallas Cowboys
1977	Harold Evans, LB Bubba Broussard, LB Reggie Cherry, RB Larry Keller, LB Miller Bassler, TE Everett Little, G Wilson Whitley, DT Val Belcher, G Guy Brown, LB Eddie Foster, WR Don Bass, TE Alois Blackwell, RB Willis Adams, WR	4th 6th 7th 9th 16th 4th 1 1st (8) 3rd 4th 8th 3rd 4th 1st (20)	Pittsburgh Steelers Minnesota Vikings Buffalo Bills San Diego Chargers Pittsburgh Steelers Tampa Bay Buccaneers Cincinnati Bengals Dallas Cowboys Houston Oilers Cincinnati Bengals Dallas Cowboys Houston Oilers Cincinnati Bengals Dallas Cowboys
1977	Harold Evans, LB Bubba Broussard, LB Reggie Cherry, RB Larry Keller, LB Miller Bassler, TE Everett Little, G Wilson Whitley, DT Val Belcher, G Guy Brown, LB Eddie Foster, WR Don Bass, TE Alois Blackwell, RB Willis Adams, WR Emmett King, RB	4th 6th 7th 9th 16th 4th 1st (8) 3rd 4th 8th 3rd 4th 1st (20) 7th	Pittsburgh Steelers Minnesota Vikings Buffalo Bills San Diego Chargers Pittsburgh Steelers Tampa Bay Buccaneers Cincinnati Bengals Dallas Cowboys Houston Oilers Cincinnati Bengals Dallas Cowboys Houston Oilers Cincinnati Bengals Dallas Cowboys Cleveland Browns New York Jets
1977	Harold Evans, LB Bubba Broussard, LB Reggie Cherry, RB Larry Keller, LB Miller Bassler, TE Everett Little, G Wilson Whitley, DT Val Belcher, G Guy Brown, LB Eddie Foster, WR Don Bass, TE Alois Blackwell, RB Willis Adams, WR Emmett King, RB Randy Love, RB	4th 6th 7th 9th 16th 4th 1 1st (8) 3rd 4th 8th 3rd 4th 1st (20) 7th 8th	Pittsburgh Steelers Minnesota Vikings Buffalo Bills San Diego Chargers Pittsburgh Steelers Tampa Bay Buccaneers Cincinnati Bengals Dallas Cowboys Houston Oilers Cincinnati Bengals Dallas Cowboys Houston Oilers Cincinnati Bengals Dallas Cowboys Cleveland Browns New York Jets New England Patriots
1977 1978 1979	Harold Evans, LB Bubba Broussard, LB Reggie Cherry, RB Larry Keller, LB Miller Bassler, TE Everett Little, G Wilson Whitley, DT Val Belcher, G Guy Brown, LB Eddie Foster, WR Don Bass, TE Alois Blackwell, RB Willis Adams, WR Emmett King, RB Randy Love, RB Grady Ebensberger, DT	4th 6th 7th 9th 16th 4th 1 1st (8) 3rd 4th 8th 3rd 4th 1st (20) 7th 8th 10th	Pittsburgh Steelers Minnesota Vikings Buffalo Bills San Diego Chargers Pittsburgh Steelers āmpa Bay Buccaneers Cincinnati Bengals Dallas Cowboys Dallas Cowboys Houston Oilers Cincinnati Bengals Dallas Cowboys Houston Viers Cincinnati Bengals Dallas Cowboys Cleveland Browns New York Jets New England Patriots Los Angeles Rams
1977	Harold Evans, LB Bubba Broussard, LB Reggie Cherry, RB Larry Keller, LB Miller Bassler, TE Everett Little, G Wilson Whitley, DT Val Belcher, G Guy Brown, LB Eddie Foster, WR Don Bass, TE Alois Blackwell, RB Willis Adams, WR Emmett King, RB Randy Love, RB Grady Ebensberger, DT David Hodge, LB	4th 6th 7th 9th 16th 4th 1st (8) 3rd 4th 8th 3rd 4th 1st (20) 7th 8th 10th 4th	Pittsburgh Steelers Minnesota Vikings Buffalo Bills San Diego Chargers Pittsburgh Steelers Tampa Bay Buccaneers Cincinnati Bengals Dallas Cowboys Dallas Cowboys Houston Oilers Cincinnati Bengals Dallas Cowboys Cincinnati Bengals Dallas Cowboys Wester Cincinnati Bengals Dallas Cowboys Cleveland Browns New York Jets New England Patriots Los Angeles Rams San Fransisco 49ers
1977 1978 1979	Harold Evans, LB Bubba Broussard, LB Reggie Cherry, RB Larry Keller, LB Miller Bassler, TE Everett Little, G Wilson Whitley, DT Val Belcher, G Guy Brown, LB Eddie Foster, WR Don Bass, TE Alois Blackwell, RB Willis Adams, WR Emmett King, RB Randy Love, RB Grady Ebensberger, DT David Hodge, LB Melvin Jones, G	4th 6th 7th 9th 16th 4th 1 1st (8) 3rd 4th 8th 3rd 4th 1tst (20) 7th 8th 10th 4th 7th	Pittsburgh Steelers Minnesota Vikings Buffalo Bills San Diego Chargers Pittsburgh Steelers Tampa Bay Buccaneers Cincinnati Bengals Dallas Cowboys Houston Oilers Cincinnati Bengals Dallas Cowboys Houston Oilers Cincinnati Bengals Dallas Cowboys Houston Viers Verland Browns New York Jets New England Patriots Los Angeles Rams San Fransisco 49ers Washington Redskins
1977 1978 1979	Harold Evans, LB Bubba Broussard, LB Reggie Cherry, RB Larry Keller, LB Miller Bassler, TE Everett Little, G Wilson Whitley, DT Val Belcher, G Guy Brown, LB Eddie Foster, WR Don Bass, TE Alois Blackwell, RB Willis Adams, WR Emmett King, RB Randy Love, RB Grady Ebensberger, DT David Hodge, LB Melvin Jones, G Delrick Brown, DB	4th 6th 7th 9th 16th 4th 1 1st (8) 3rd 4th 8th 3rd 4th 1tst (20) 7th 8th 10th 4th 7th 11th	Pittsburgh Steelers Minnesota Vikings Buffalo Bills San Diego Chargers Pittsburgh Steelers Tempa Bay Buccaneers Cincinnati Bengals Dallas Cowboys Dallas Cowboys Houston Oilers Cincinnati Bengals Dallas Cowboys Cincinnati Bengals Dallas Cowboys Houston Oilers Cincinnati Bengals Dallas Cowboys Houston Oilers Cincinnati Bengals Dallas Cowboys Houston Oilers Cincinnati Bengals Dallas Cowboys About Oilers Albas Cowboys Alba
1977 1978 1979	Harold Evans, LB Bubba Broussard, LB Reggie Cherry, RB Larry Keller, LB Miller Bassler, TE Everett Little, G Wilson Whitley, DT Val Belcher, G Guy Brown, LB Eddie Foster, WR Don Bass, TE Alois Blackwell, RB Willis Adams, WR Emmett King, RB Randy Love, RB Grady Ebensberger, DT David Hodge, LB Melvin Jones, G Delrick Brown, DB Leonard Mitchell, DE	4th 6th 7th 9th 16th 1st (8) 3rd 4th 8th 1st (20) 7th 8th 10th 4th 7th 11th 1st (27)	Pittsburgh Steelers Minnesota Vikings Buffalo Bills San Diego Chargers Pittsburgh Steelers Tempa Bay Buccaneers Cincinnati Bengals Dallas Cowboys Houston Oilers Cincinnati Bengals Dallas Cowboys Houston Oilers Cincinnati Bengals Dallas Cowboys Cleveland Browns New York Jets New England Patriots Los Angeles Rams San Fransisco 49ers Washington Redskins St. Louis Cardinals Philadelphia Eagles
1977 1978 1979 1980	Harold Evans, LB Bubba Broussard, LB Reggie Cherry, RB Larry Keller, LB Miller Bassler, TE Everett Little, G Wilson Whitley, DT Val Belcher, G Guy Brown, LB Eddie Foster, WR Don Bass, TE Alois Blackwell, RB Willis Adams, WR Emmett King, RB Randy Love, RB Grady Ebensberger, DT David Hodge, LB Melvin Jones, G Delrick Brown, DB Leonard Mitchell, DE Hosea Taylor, NG	4th 6th 7th 9th 16th 4th 1 1st (8) 3rd 4th 8th 3rd 4th 11st (20) 7th 8th 10th 4th 7th 11th 1st (27) 8th	Pittsburgh Steelers Minnesota Vikings Buffalo Bills San Diego Chargers Pittsburgh Steelers Tempa Bay Buccaneers Cincinnati Bengals Dallas Cowboys Houston Oilers Cincinnati Bengals Dallas Cowboys Houston Vilers Cincinnati Bengals Dallas Cowboys Houston Vilers Verland Browns New York Jets New England Patriots Los Angeles Rams San Fransisco 49ers Washington Redskins St. Louis Cardinals Philadelphia Eagles Baltimore Colts
1977 1978 1979	Harold Evans, LB Bubba Broussard, LB Reggie Cherry, RB Larry Keller, LB Miller Bassler, TE Everett Little, G Wilson Whitley, DT Val Belcher, G Guy Brown, LB Eddie Foster, WR Don Bass, TE Alois Blackwell, RB Willis Adams, WR Emmett King, RB Randy Love, RB Grady Ebensberger, DT David Hodge, LB Melvin Jones, G Delrick Brown, DB Leonard Mitchell, DE	4th 6th 7th 9th 16th 4th 1 1st (8) 3rd 4th 8th 1st (20) 7th 8th 10th 4th 1th 1st (27) 8th	Pittsburgh Steelers Minnesota Vikings Buffalo Bills San Diego Chargers Pittsburgh Steelers Tempa Bay Buccaneers Cincinnati Bengals Dallas Cowboys Houston Oilers Cincinnati Bengals Dallas Cowboys Houston Oilers Cincinnati Bengals Dallas Cowboys Cleveland Browns New York Jets New England Patriots Los Angeles Rams San Fransisco 49ers Washington Redskins St. Louis Cardinals Philadelphia Eagles
1977 1978 1979 1980	Harold Evans, LB Bubba Broussard, LB Reggie Cherry, RB Larry Keller, LB Miller Bassler, TE Everett Little, G Wilson Whitley, DT Val Belcher, G Guy Brown, LB Eddie Foster, WR Don Bass, TE Alois Blackwell, RB Willis Adams, WR Emmett King, RB Randy Love, RB Grady Ebensberger, DT David Hodge, LB Melvin Jones, G Delrick Brown, DB Leonard Mitchell, DE Hosea Taylor, NG David Barrett, FB	4th 6th 7th 9th 16th 4th 1 1st (8) 3rd 4th 8th 1 1st (20) 7th 4th 1 1st (21) 8th 4th 1 1st (27) 8th 4th 1 1st (27)	Pittsburgh Steelers Minnesota Vikings Buffalo Bills San Diego Chargers Pittsburgh Steelers ampa Bay Buccaneers Cincinnati Bengals Dallas Cowboys Houston Oilers Cincinnati Bengals Dallas Cowboys Houston Viers Cincinnati Bengals Dallas Cowboys Houston Oilers Cincinnati Bengals Dallas Cowboys Houston Oilers Cincinnati Bengals Dallas Cowboys Leveland Browns New York Jets New England Patriots Los Angeles Rams San Fransisco 49ers Washington Redskins St. Louis Cardinals Philadelphia Eagles Baltimore Colts Tampa Bay Buccaneers
1977 1978 1979 1980	Harold Evans, LB Bubba Broussard, LB Reggie Cherry, RB Larry Keller, LB Miller Bassler, TE Everett Little, G Wilson Whitley, DT Val Belcher, G Guy Brown, LB Eddie Foster, WR Don Bass, TE Alois Blackwell, RB Willis Adams, WR Emmett King, RB Randy Love, RB Grady Ebensberger, DT David Hodge, LB Melvin Jones, G Delrick Brown, DB Leonard Mitchell, DE Hosea Taylor, NG David Barrett, FB Lonell Phea, SE Alvin Ruben, TE	4th 6th 7th 9th 16th 4th 1 1st (8) 3rd 4th 8th 1 1st (20) 7th 4th 1 1st (21) 8th 4th 1 1st (21) 8th 4th 1 6th 6th 1 1 1 1 1 1 1 1 1 1 1 1 1 1 1 1 1 1 1	Pittsburgh Steelers Minnesota Vikings Buffalo Bills San Diego Chargers Pittsburgh Steelers Tempa Bay Buccaneers Cincinnati Bengals Dallas Cowboys Houston Oilers Cincinnati Bengals Dallas Cowboys Houston Vilers Cincinnati Bengals Dallas Cowboys Cleveland Browns New York Jets New England Patriots Los Angeles Rams San Fransisco 49ers Washington Redskins St. Louis Cardinals Philadelphia Eagles Baltimore Colts Tampa Bay Buccaneers New York Jets
1977 1978 1979 1980 1981 1982	Harold Evans, LB Bubba Broussard, LB Reggie Cherry, RB Larry Keller, LB Miller Bassler, TE Everett Little, G Wilson Whitley, DT Val Belcher, G Guy Brown, LB Eddie Foster, WR Don Bass, TE Alois Blackwell, RB Willis Adams, WR Emmett King, RB Randy Love, RB Grady Ebensberger, DT David Hodge, LB Melvin Jones, G Delrick Brown, DB Leonard Mitchell, DE Hosea Taylor, NG David Barrett, FB Lonell Phea, SE	4th 6th 7th 9th 16th 4th 1 1st (8) 3rd 4th 8th 1 1st (20) 7th 8th 10th 4th 7th 11th 4th 7th 6th 7th 7th	Pittsburgh Steelers Minnesota Vikings Buffalo Bills San Diego Chargers Pittsburgh Steelers ampa Bay Buccaneers Cincinnati Bengals Dallas Cowboys Houston Oilers Cincinnati Bengals Dallas Cowboys Houston Viers Cincinnati Bengals Dallas Cowboys Cleveland Browns New York Jets New England Patriots Los Angeles Rams San Fransisco 49ers Washington Redskins St. Louis Cardinals Philadelphia Eagles Baltimore Colts Tampa Bay Buccaneers New York Jets Denver Broncos
1977 1978 1979 1980 1981 1982	Harold Evans, LB Bubba Broussard, LB Reggie Cherry, RB Larry Keller, LB Miller Bassler, TE Everett Little, G Wilson Whitley, DT Val Belcher, G Guy Brown, LB Eddie Foster, WR Don Bass, TE Alois Blackwell, RB Willis Adams, WR Emmett King, RB Randy Love, RB Grady Ebensberger, DT David Hodge, LB Melvin Jones, G Delrick Brown, DB Leonard Mitchell, DE Hosea Taylor, NG David Barrett, FB Lonell Phea, SE Alvin Ruben, TE Weedy Harris, LB	4th 6th 7th 9th 16th 4th 1 1st (8) 3rd 4th 3rd 4th 1st (20) 7th 8th 10th 4th 11th 1st (27) 8th 4th 15th 5th 5th	Pittsburgh Steelers Minnesota Vikings Buffalo Bills San Diego Chargers Pittsburgh Steelers Tempa Bay Buccaneers Cincinnati Bengals Dallas Cowboys Houston Oilers Cincinnati Bengals Dallas Cowboys Houston Oilers Cincinnati Bengals Dallas Cowboys Cleveland Browns New York Jets New England Patriots Los Angeles Rams San Fransisco 49ers Washington Redskins St. Louis Cardinals Philadelphia Eagles Baltimore Colts Tampa Bay Buccaneers New York Jets Denver Broncos Denver Broncos
1977 1978 1979 1980 1981 1982	Harold Evans, LB Bubba Broussard, LB Reggie Cherry, RB Larry Keller, LB Miller Bassler, TE Everett Little, G Wilson Whitley, DT Val Belcher, G Guy Brown, LB Eddie Foster, WR Don Bass, TE Alois Blackwell, RB Willis Adams, WR Emmett King, RB Randy Love, RB Grady Ebensberger, DT David Hodge, LB Melvin Jones, G Delrick Brown, DB Leonard Mitchell, DE Hosea Taylor, NG David Barrett, FB Lonell Phea, SE Alvin Ruben, TE Weedy Harris, LB James Durham, DB	4th 6th 7th 9th 16th 4th 1 1st (8) 3rd 4th 8th 3rd 4th 1st (20) 7th 8th 10th 4th 11th 11th 1st (27) 8th 4th 1 5th 8th 8th 8th 1th 1th 1th 1th 1th 1th 1th 1th 1th 1	Pittsburgh Steelers Minnesota Vikings Buffalo Bills San Diego Chargers Pittsburgh Steelers Tempa Bay Buccaneers Cincinnati Bengals Dallas Cowboys Houston Oilers Cincinnati Bengals Dallas Cowboys Houston Oilers Cincinnati Bengals Dallas Cowboys Cleveland Browns New York Jets New England Patriots Los Angeles Rams San Fransisco 49ers Washington Redskins St. Louis Cardinals Philadelphia Eagles Baltimore Colts Tampa Bay Buccaneers New York Jets Denver Broncos Denver Broncos Buffalo Bills
1977 1978 1979 1980 1981 1982	Harold Evans, LB Bubba Broussard, LB Reggie Cherry, RB Larry Keller, LB Miller Bassler, TE Everett Little, G Wilson Whitley, DT Val Belcher, G Guy Brown, LB Eddie Foster, WR Don Bass, TE Alois Blackwell, RB Willis Adams, WR Emmett King, RB Randy Love, RB Grady Ebensberger, DT David Hodge, LB Melvin Jones, G Delrick Brown, GB Leonard Mitchell, DE Hosea Taylor, NG David Barrett, FB Lonell Phea, SE Alvin Ruben, TE Weedy Harris, LB James Durham, DB Calvin Eason, DB	4th 6th 7th 9th 16th 4th 1 1st (8) 3rd 4th 8th 1st (20) 7th 8th 10th 1st (27) 8th 11th 4th 7th 1th 5th 8th 11th 1th 1th 1th 1th 1th 1th 1th 1th	Pittsburgh Steelers Minnesota Vikings Buffalo Bills San Diego Chargers Pittsburgh Steelers Tempa Bay Buccaneers Cincinnati Bengals Dallas Cowboys Dallas Cowboys Houston Oilers Cincinnati Bengals Dallas Cowboys Cleveland Browns New York Jets New England Patriots Los Angeles Rams San Fransisco 49ers Washington Redskins St. Louis Cardinals Philadelphia Eagles Baltimore Colts Tempa Bay Buccaneers New York Jets Denver Broncos Denver Broncos Buffalo Bills New England Patriots
1977 1978 1979 1980 1981 1982	Harold Evans, LB Bubba Broussard, LB Reggie Cherry, RB Larry Keller, LB Miller Bassler, TE Everett Little, G Wilson Whitley, DT Val Belcher, G Guy Brown, LB Eddie Foster, WR Don Bass, TE Alois Blackwell, RB Willis Adams, WR Emmett King, RB Randy Love, RB Grady Ebensberger, DT David Hodge, LB Melvin Jones, G Delrick Brown, DB Leonard Mitchell, DE Hosea Taylor, NG David Barrett, FB Lonell Phea, SE Alvin Ruben, TE Weedy Harris, LB James Durham, DB Calvin Eason, DB Eugene Lockhart, LB	4th 6th 7th 9th 16th 4th 1 1st (8) 3rd 4th 8th 1st (20) 7th 8th 10th 4th 7th 1st (27) 8th 7th 5th 8th 11th 6th 6th	Pittsburgh Steelers Minnesota Vikings Buffalo Bills San Diego Chargers Pittsburgh Steelers ampa Bay Buccaneers Cincinnati Bengals Dallas Cowboys Dallas Cowboys Houston Oilers Cincinnati Bengals Dallas Cowboys Houston Oilers Cincinnati Bengals Dallas Cowboys Houston Oilers Cincinnati Bengals Dallas Cowboys Weeland Browns New York Jets New England Patriots Los Angeles Rams San Fransisco 49ers Washington Redskins St. Louis Cardinals Philadelphia Eagles Baltimore Colts ampa Bay Buccaneers New York Jets Denver Broncos Denver Broncos Buffalo Bills New England Patroits
1977 1978 1979 1980 1981 1982	Harold Evans, LB Bubba Broussard, LB Reggie Cherry, RB Larry Keller, LB Miller Bassler, TE Everett Little, G Wilson Whitley, DT Val Belcher, G Guy Brown, LB Eddie Foster, WR Don Bass, TE Alois Blackwell, RB Willis Adams, WR Emmett King, RB Randy Love, RB Grady Ebensberger, DT David Hodge, LB Melvin Jones, G Delrick Brown, DB Leonard Mitchell, DE Hosea Taylor, NG David Barrett, FB Lonell Phea, SE Alvin Ruben, TE Weedy Harris, LB James Durham, DB Calvin Eason, DB Eugene Lockhart, LB Dwyane Love, FB	4th 6th 7th 9th 16th 4th 1 1st (8) 3rd 4th 8th 1st (20) 7th 8th 10th 4th 7th 1st (27) 8th 4th 1 1st (27) 8th 11th 6th 11th 6th 11th	Pittsburgh Steelers Minnesota Vikings Buffalo Bills San Diego Chargers Pittsburgh Steelers ampa Bay Buccaneers Cincinnati Bengals Dallas Cowboys Dallas Cowboys Houston Oilers Cincinnati Bengals Dallas Cowboys Los Angeles Rams San Fransisco 49ers Washington Redskins St. Louis Cardinals Philadelphia Eagles Baltimore Colts ampa Bay Buccaneers New York Jets Denver Broncos Denver Broncos Buffalo Bills New England Patroits Dallas Cowboys Los Angeles Rams
1977 1978 1979 1980 1981 1982	Harold Evans, LB Bubba Broussard, LB Reggie Cherry, RB Larry Keller, LB Miller Bassler, TE Everett Little, G Wilson Whitley, DT Val Belcher, G Guy Brown, LB Eddie Foster, WR Don Bass, TE Alois Blackwell, RB Willis Adams, WR Emmett King, RB Randy Love, RB Grady Ebensberger, DT David Hodge, LB Melvin Jones, G Delrick Brown, DB Leonard Mitchell, DE Hosea Taylor, NG David Barrett, FB Lonell Phea, SE Alvin Ruben, TE Weedy Harris, LB James Durham, DB Calvin Eason, DB Eugene Lockhart, LB Dwyane Love, FB David Roberson, FL	4th 6th 7th 9th 16th 4th 1 1st (8) 3rd 4th 8th 1st (20) 7th 8th 10th 4th 7th 11th 1st (27) 8th 11th 6th 11th 12th 12th	Pittsburgh Steelers Minnesota Vikings Buffalo Bills San Diego Chargers Pittsburgh Steelers Tempa Bay Buccaneers Cincinnati Bengals Dallas Cowboys Dallas Cowboys Houston Oilers Cincinnati Bengals Dallas Cowboys Houston Oilers Cincinnati Bengals Dallas Cowboys Cleveland Browns New York Jets New England Patriots Los Angeles Rams San Fransisco 49ers Washington Redskins St. Louis Cardinals Philadelphia Eagles Baltimore Colts Tampa Bay Buccaneers New York Jets Denver Broncos Denver Broncos Denver Broncos Buffalo Bills New England Patroits Dallas Cowboys Los Angeles Rams New York Jets

			_
Year	Player	Round	
1985	Simon Fletcher, DE	2nd	Denver Broncos
	Audray McMillian, FS	3rd	New England Patriots
1006	Bryant Winn, LB	12th	Washington Redskins
1986	T. J. Turner, DT	3rd	Miami Dolphins
	Carl Hilton, TE	7th	Minnesota Vikings
1000	Larry Shepherd, WR	12th	Los Angeles Raiders
1989	Johnny Jackson, DB	5th	San Francisco 49ers
	Glenn Montgomery, Di		Houston Oilers
1000	Jason Phillips, WR André Ware, OB	10th	Detroit Lions
1990		1st (7)	
	Alton Montgomery, SS	1 st (15) 2nd	Denver Broncos
	Alfred Oglesby, DT	3rd	Miami Dolphins
	Craig Veasey, DE	3rd	Pittsburgh Steelers
	Chris Ellison, FS	11th	Atlanta Falcons
	Joey Banes, OT	11th	Houston Oilers
1991	Reggie Burnette, LB	7th	Green Bay Packers
1771	Chuck Weatherspoon, SB	9th	Philadelphia Eagles
1992	David Klingler, QB	1st (6)	Cincinnati Bengals
1772	Glenn Cadrez, DE	6th	New York Jets
	John Brown, WR	7th	Chicago Bears
	Ostell Miles, RB	9th	Cincinnati Bengals
	Mike Gisler, OG	11th	New Orleans Saints
1993	Allen Aldridge, LB	2nd	Denver Broncos
	Lamar Smith, RB	4th	Seattle Seahawks
	Ryan McCoy, LB	6th	Philadelphia Eagles
1994	, ,	1st (25	
1996	Dedric Mathis, DB	2nd	Indianapolis Colts
	Jimmy Herndon, OL	5th	Jacksonville Jaguars
1997	Antowain Smith, RB	1-4/22	Buffalo Bills
	Alitowalli Jillitii, ND	150 (23)	Dullaly Dills
1,,,,	Delmonico Montgomery, Cl		Indianapolis Colts
1227			
	Delmonico Montgomery, Cl	B 4th	Indianapolis Colts Buffalo Bills New York Jets
1998	Delmonico Montgomery, Cl Marcus Spriggs, OL	B 4th 6th	Indianapolis Colts Buffalo Bills
	Delmonico Montgomery, Cl Marcus Spriggs, OL Chuck Clements, QB Leonta Rheams, DL Ben Fricke, OL	8 4th 6th 6th	Indianapolis Colts Buffalo Bills New York Jets
	Delmonico Montgomery, Cl Marcus Spriggs, OL Chuck Clements, QB Leonta Rheams, DL Ben Fricke, OL Mike Green, FB	8 4th 6th 6th 4th	Indianapolis Colts Buffalo Bills New York Jets New England Patriots
1998	Delmonico Montgomery, Cl Marcus Spriggs, OL Chuck Clements, QB Leonta Rheams, DL Ben Fricke, OL Mike Green, FB Hanik Milligan, S	8 4th 6th 6th 4th 7th 7th 6th	Indianapolis Colts Buffalo Bills New York Jets New England Patriots New York Giants Tennessee Titans San Diego Chargers
1998 2000 2003 2004	Delmonico Montgomery, Cl Marcus Spriggs, OL Chuck Clements, QB Leonta Rheams, DL Ben Fricke, OL Mike Green, FB Hanik Milligan, S Rex Hadnot, C	8 4th 6th 6th 4th 7th 7th 6th	Indianapolis Colts Buffalo Bills New York Jets New England Patriots New York Giants Tennessee Titans San Diego Chargers Miami Dolphins
1998 2000 2003	Delmonico Montgomery, Cl Marcus Spriggs, OL Chuck Clements, QB Leonta Rheams, DL Ben Fricke, OL Mike Green, FB Hanik Milligan, S Rex Hadnot, C Stanford Routt, DB	8 4th 6th 6th 4th 7th 7th 6th 6th	Indianapolis Colts Buffalo Bills New York Jets New England Patriots New York Giants Tennessee Titans San Diego Chargers Miami Dolphins Oakland Raiders
1998 2000 2003 2004 2005 2007	Delmonico Montgomery, Cl Marcus Spriggs, OL Chuck Clements, QB Leonta Rheams, DL Ben Fricke, OL Mike Green, FB Hanik Milligan, S Rex Hadnot, C Stanford Routt, DB Kevin Kolb, QB	8 4th 6th 6th 4th 7th 7th 6th 6th 2nd	Indianapolis Colts Buffalo Bills New York Jets New England Patriots New York Giants Tennessee Titans San Diego Chargers Miami Dolphins Oakland Raiders Philadelphia Eagles
1998 2000 2003 2004 2005 2007 2008	Delmonico Montgomery, Cl Marcus Spriggs, OL Chuck Clements, QB Leonta Rheams, DL Ben Fricke, OL Mike Green, FB Hanik Milligan, S Rex Hadnot, C Stanford Routt, DB Kevin Kolb, QB Donnie Avery, WR	8 4th 6th 6th 4th 7th 7th 6th 6th 2nd 2nd	Indianapolis Colts Buffalo Bills New York Jets New England Patriots New York Giants Tennessee Titans San Diego Chargers Miami Dolphins Oakland Raiders Philadelphia Eagles St. Louis Rams
1998 2000 2003 2004 2005 2007 2008 2009	Delmonico Montgomery, Cl Marcus Spriggs, OL Chuck Clements, QB Leonta Rheams, DL Ben Fricke, OL Mike Green, FB Hanik Milligan, S Rex Hadnot, C Stanford Routt, DB Kevin Kolb, QB Donnie Avery, WR Sebastian Vollmer, OT	8 4th 6th 6th 4th 7th 7th 6th 2nd 2nd 2nd	Indianapolis Colts Buffalo Bills New York Jets New England Patriots New York Giants Tennessee Titans San Diego Chargers Miami Dolphins Oakland Raiders Philadelphia Eagles St. Louis Rams New England Patriots
2000 2003 2004 2005 2007 2008 2009 2010	Delmonico Montgomery, CI Marcus Spriggs, OL Chuck Clements, QB Leonta Rheams, DL Ben Fricke, OL Mike Green, FB Hanik Milligan, S Rex Hadnot, C Stanford Routt, DB Kevin Kolb, QB Donnie Avery, WR Sebastian Vollmer, OT Fendi Onobun, TE	8 4th 6th 6th 4th 7th 7th 6th 2nd 2nd 2nd 6th	Indianapolis Colts Buffalo Bills New York Jets New England Patriots New York Giants Tennessee Titans San Diego Chargers Miami Dolphins Oakland Raiders Philadelphia Eagles St. Louis Rams New England Patriots St. Louis Rams
2000 2003 2004 2005 2007 2008 2009 2010 2013	Delmonico Montgomery, Cl Marcus Spriggs, OL Chuck Clements, QB Leonta Rheams, DL Ben Fricke, OL Mike Green, FB Hanik Milligan, S Rex Hadnot, C Stanford Routt, DB Kevin Kolb, QB Donnie Avery, WR Sebastian Vollmer, OT Fendi Onobun, TE DJ. Hayden, CB	8 4th 6th 6th 7th 7th 6th 2nd 2nd 2nd 2nd 6th	Indianapolis Colts Buffalo Bills New York Jets New England Patriots New York Giants Tennessee Titans San Diego Chargers Miami Dolphins Oakland Raiders Philadelphia Eagles St. Louis Rams New England Patriots St. Louis Rams) Oakland Raiders
2000 2003 2004 2005 2007 2008 2009 2010	Delmonico Montgomery, Cl Marcus Spriggs, OL Chuck Clements, QB Leonta Rheams, DL Ben Fricke, OL Mike Green, FB Hanik Milligan, S Rex Hadnot, C Stanford Routt, DB Kevin Kolb, QB Donnie Avery, WR Sebastian Vollmer, OT Fendi Onobun, TE D.J. Hayden, CB William Jadsson III, CB	8 4th 6th 6th 4th 7th 7th 6th 2nd 2nd 2nd 2nd 6th 1st (12	Indianapolis Colts Buffalo Bills New York Jets New England Patriots New Fork Giants Tennessee Titans San Diego Chargers Miami Dolphins Oakland Raiders Philadelphia Eagles St. Louis Rams New England Patriots St. Louis Rams) Oakland Raiders Cindinnati Bengals
2000 2003 2004 2005 2007 2008 2009 2010 2013	Delmonico Montgomery, Cl Marcus Spriggs, OL Chuck Clements, QB Leonta Rheams, DL Ben Fricke, OL Mike Green, FB Hanik Milligan, S Rex Hadnot, C Stanford Routt, DB Kevin Kolb, QB Donnie Avery, WR Sebastian Vollmer, OT Fendi Onobun, TE D.J. Hayden, CB William Jadsson III, CB Elandon Roberts, LB	8 4th 6th 6th 7th 7th 6th 2nd 2nd 2nd 2nd 6th 1st (12	Indianapolis Colts Buffalo Bills New York Jets New England Patriots New Fork Giants Tennessee Titans San Diego Chargers Miami Dolphins Oakland Raiders Philadelphia Eagles St. Louis Rams New England Patriots St. Louis Rams Oakland Raiders Cincinnati Bengals New England Patriots
2000 2003 2004 2005 2007 2008 2009 2010 2013 2016	Delmonico Montgomery, Cl Marcus Spriggs, OL Chuck Clements, QB Leonta Rheams, DL Ben Fricke, OL Mike Green, FB Hanik Milligan, S Rex Hadnot, C Stanford Routt, DB Kevin Kolb, QB Donnie Avery, WR Sebastian Vollmer, OT Fendi Onobun, TE D.J. Hayden, CB William Jadson III, CB Elandon Roberts, LB Demarcus Ayers, WR	8 4th 6th 6th 4th 7th 7th 6th 2nd 2nd 2nd 2nd 1st (12 6th 7th	Indianapolis Colts Buffalo Bills New York Jets New England Patriots New York Giants Tennessee Titans San Diego Chargers Miami Dolphins Oakland Raiders Philadelphia Eagles St. Louis Rams New England Patriots St. Louis Rams Oakland Raiders Cincinnati Bengals New England Patriots Pittsburgh Steelers
2000 2003 2004 2005 2007 2008 2009 2010 2013	Delmonico Montgomery, Cl Marcus Spriggs, OL Chuck Clements, QB Leonta Rheams, DL Ben Fricke, OL Mike Green, FB Hanik Milligan, S Rex Hadnot, C Stanford Routt, DB Kevin Kolb, QB Donnie Avery, WR Sebastian Vollmer, OT Fendi Onobun, TE D.J. Hayden, CB William Jadsson III, CB Elandon Roberts, LB Demarcus Ayers, WR Tyus Bowser, LB	8 4th 6th 6th 4th 7th 7th 6th 2nd 2nd 2nd 6th 1st (12 1st(24) 6th 7th	Indianapolis Colts Buffalo Bills New York Jets New England Patriots New York Giants Tennessee Titans San Diego Chargers Miami Dolphins Oakland Raiders Philadelphia Eagles St. Louis Rams New England Patriots St. Louis Rams Oakland Raiders Cincinnati Bengals New England Patriots Pittsburgh Steelers Baltimore Ravens
2000 2003 2004 2005 2007 2008 2009 2010 2013 2016	Delmonico Montgomery, Cl Marcus Spriggs, OL Chuck Clements, QB Leonta Rheams, DL Ben Fricke, OL Mike Green, FB Hanik Milligan, S Rex Hadnot, C Stanford Routt, DB Kevin Kolb, QB Donnie Avery, WR Sebastian Vollmer, OT Fendi Onobun, TE D.J. Hayden, CB William Jackson III, CB Elandon Roberts, LB Demarcus Ayers, WR Tyus Bowser, LB Howard Wilson, CB	8 4th 6th 6th 4th 7th 7th 6th 6th 2nd 2nd 2nd 6th 1st (12 1st(24) 6th 7th 2nd 4th	Indianapolis Colts Buffalo Bills New York Jets New England Patriots New York Giants Tennessee Titans San Diego Chargers Miami Dolphins Oakland Raiders Philadelphia Eagles St. Louis Rams New England Patriots St. Louis Rams) Oakland Raiders I Cincinnati Bengals New England Patriots Pittsburgh Steelers Baltimore Ravens Cleveland Browns
2000 2003 2004 2005 2007 2008 2009 2010 2013 2016	Delmonico Montgomery, Cl Marcus Spriggs, OL Chuck Clements, QB Leonta Rheams, DL Ben Fricke, OL Mike Green, FB Hanik Milligan, S Rex Hadnot, C Stanford Routt, DB Kevin Kolb, QB Donnie Avery, WR Sebastian Vollmer, OT Fendi Onobun, TE D.J. Hayden, CB William Jadcson III, CB Elandon Roberts, LB Demarcus Ayers, WR Tyus Bowser, LB Howard Wilson, CB Brandon Wilson, CB	8 4th 6th 6th 4th 7th 7th 6th 6th 2nd 2nd 2nd 6th 1st (12 7th 6th 6th 2nd 4th 6th	Indianapolis Colts Buffalo Bills New York Jets New England Patriots New York Giants Tennessee Titans San Diego Chargers Miami Dolphins Oakland Raiders Philadelphia Eagles St. Louis Rams New England Patriots St. Louis Rams) Oakland Raiders Cincinnati Bengals New England Patriots Pittsburgh Steelers Baltimore Ravens Cleveland Browns Cincinnati Bengals
2000 2003 2004 2005 2007 2008 2009 2010 2013 2016	Delmonico Montgomery, Cl Marcus Spriggs, OL Chuck Clements, QB Leonta Rheams, DL Ben Fricke, OL Mike Green, FB Hanik Milligan, S Rex Hadnot, C Stanford Routt, DB Kevin Kolb, QB Donnie Avery, WR Sebastian Vollmer, OT Fendi Onobun, TE D.J. Hayden, CB William Jackson III, CB Elandon Roberts, LB Demarcus Ayers, WR Tyus Bowser, LB Howard Wilson, CB Brandon Wilson, DB Matthew Adams, LB	8 4th 6th 6th 4th 7th 7th 6th 2nd 2nd 2nd 6th 1st (12 1st (24) 4th 6th 7th	Indianapolis Colts Buffalo Bills New York Jets New England Patriots New York Giants Tennessee Titans San Diego Chargers Miami Dolphins Oakland Raiders Philadelphia Eagles St. Louis Rams New England Patriots St. Louis Rams) Oakland Raiders Cincinnati Bengals New England Patriots Pittsburgh Steelers Baltimore Ravens Cleveland Browns Cincinnati Bengals Indianapolis Colts
2000 2003 2004 2005 2007 2008 2009 2010 2013 2016	Delmonico Montgomery, Cl Marcus Spriggs, OL Chuck Clements, QB Leonta Rheams, DL Ben Fricke, OL Mike Green, FB Hanik Milligan, S Rex Hadnot, C Stanford Routt, DB Kevin Kolb, QB Donnie Avery, WR Sebastian Vollmer, OT Fendi Onobun, TE D.J. Hayden, CB William Jackson III, CB Elandon Roberts, LB Demarcus Ayers, WR Tyus Bowser, LB Howard Wilson, CB Brandon Wilson, DB Matthew Adams, LB Ed Oliver, DL	8 4th 6th 6th 4th 7th 7th 6th 2nd 2nd 2nd 6th 1st (12 1st (24) 6th 7th 1st (15 1st (24) 1st (21) 1st (21)	Indianapolis Colts Buffalo Bills New York Jets New England Patriots New York Giants Tennessee Titans San Diego Chargers Miami Dolphins Oakland Raiders Philadelphia Eagles St. Louis Rams New England Patriots St. Louis Rams) Oakland Raiders Cindnnati Bengals New England Patriots Pittsburgh Steelers Baltimore Ravens Cleveland Browns Cincinnati Bengals Indianapolis Colts Buffalo Bills
2000 2003 2004 2005 2007 2008 2009 2010 2013 2016	Delmonico Montgomery, Cl Marcus Spriggs, OL Chuck Clements, QB Leonta Rheams, DL Ben Fricke, OL Mike Green, FB Hanik Milligan, S Rex Hadnot, C Stanford Routt, DB Kevin Kolb, QB Donnie Avery, WR Sebastian Vollmer, OT Fendi Onobun, TE D.J. Hayden, CB William Jadson III, CB Elandon Roberts, LB Demarcus Ayers, WR Tyus Bowser, LB Howard Wilson, CB Brandon Wilson, DB Matthew Adams, LB Ed Oliver, DL Isaiah Johnson, CB	8 4th 6th 6th 4th 7th 7th 6th 2nd 2nd 2nd 2nd 4th 1st (12 2nd 4th 7th 1st (24) 4th 4th 4th	Indianapolis Colts Buffalo Bills New York Jets New England Patriots New York Giants Tennessee Titans San Diego Chargers Miami Dolphins Oakland Raiders Philadelphia Eagles St. Louis Rams New England Patriots St. Louis Rams) Oakland Raiders Cindnati Bengals New England Patriots Pittsburgh Steelers Baltimore Ravens Cleveland Browns Cincinnati Bengals Indianapolis Colts Buffalo Bills Oakland Raiders
2000 2003 2004 2005 2007 2008 2009 2010 2013 2016 2017	Delmonico Montgomery, Cl Marcus Spriggs, OL Chuck Clements, QB Leonta Rheams, DL Ben Fricke, OL Mike Green, FB Hanik Milligan, S Rex Hadnot, C Stanford Routt, DB Kevin Kolb, QB Donnie Avery, WR Sebastian Vollmer, OT Fendi Onobun, TE D.J. Hayden, CB William Jadson III, CB Elandon Roberts, LB Demarcus Ayers, WR Tyus Bowser, LB Howard Wilson, CB Brandon Wilson, CB Brandon Wilson, DB Matthew Adams, LB Ed Oliver, DL Isaiah Johnson, CB Emeke Egbule, LB	8 4th 6th 6th 4th 7th 7th 6th 2nd 2nd 2nd 6th 1st (12 2nd 4th 7th 1st (24) 6th 7th 4th 6th	Indianapolis Colts Buffalo Bills New York Jets New England Patriots New York Giants Tennessee Titans San Diego Chargers Miami Dolphins Oakland Raiders Philadelphia Eagles St. Louis Rams New England Patriots St. Louis Rams) Oakland Raiders Cindinnati Bengals New England Patriots Pitsburgh Steelers Baltimore Ravens Cleveland Browns Cleveland Browns Cincinnati Bengals Indianapolis Colts Buffalo Bills Oakland Raiders Los Angeles Chargers
2000 2003 2004 2005 2007 2008 2009 2010 2013 2016 2017	Delmonico Montgomery, Cl Marcus Spriggs, OL Chuck Clements, QB Leonta Rheams, DL Ben Fricke, OL Mike Green, FB Hanik Milligan, S Rex Hadnot, C Stanford Routt, DB Kevin Kolb, QB Donnie Avery, WR Sebastian Vollmer, OT Fendi Onobun, TE D.J. Hayden, CB William Jadson III, CB Elandon Roberts, LB Demarcus Ayers, WR Tyus Bowser, LB Howard Wilson, CB Brandon Wilson, CB Brandon Wilson, DB Matthew Adams, LB Ed Oliver, DL Isaiah Johnson, CB Emeke Egbule, LB Josh Jones, OL	8 4th 6th 6th 4th 7th 7th 6th 2nd 2nd 2nd 6th 7th 7th 2th 2th 6th 7th 1st (12 1st (24) 6th 7th 2th 6th 3th 3th 3th 3th 3th 3th 4th 6th 3th 3th 3th 3th 6th 3th 3th 3th 6th 3th 6th 3th 3th 3th 6th 6th 3th 3th 3th 6th 3th 6th 3th 6th 3th 3th 3th 6th 6th 3th 3th 3th 3th 3th 3th 3th 3th 3th 3	Indianapolis Colts Buffalo Bills New York Jets New England Patriots New Fork Giants Tennessee Titans San Diego Chargers Miami Dolphins Oakland Raiders Philadelphia Eagles St. Louis Rams New England Patriots St. Louis Rams) Oakland Raiders Cindnati Bengals New England Patriots Pittsburgh Steelers Baltimore Ravens Cleveland Browns Cincinnati Bengals Indianapolis Colts Buffalo Bills Oakland Raiders Los Angeles Chargers Arizona Cardinals
2000 2003 2004 2005 2007 2008 2009 2010 2013 2016 2017	Delmonico Montgomery, Cl Marcus Spriggs, OL Chuck Clements, QB Leonta Rheams, DL Ben Fricke, OL Mike Green, FB Hanik Milligan, S Rex Hadnot, C Stanford Routt, DB Kevin Kolb, QB Donnie Avery, WR Sebastian Vollmer, OT Fendi Onobun, TE D.J. Hayden, CB William Jadson III, CB Elandon Roberts, LB Demarcus Ayers, WR Tyus Bowser, LB Howard Wilson, CB Brandon Wilson, CB Brandon Wilson, CB Matthew Adams, LB Ed Oliver, DL Isaiah Johnson, CB Emeke Egbule, LB Josh Jones, OL	8 4th 6th 6th 4th 7th 7th 6th 2nd 2nd 2nd 6th 1st (12 1st (24) 6th 7th 1st (9) 1st (9)	Indianapolis Colts Buffalo Bills New York Jets New England Patriots New Fork Giants Tennessee Titans San Diego Chargers Miami Dolphins Oakland Raiders Philadelphia Eagles St. Louis Rams New England Patriots St. Louis Rams Oakland Raiders Cindnati Bengals New England Patriots Pittsburgh Steelers Baltimore Ravens Cleveland Browns Cincinnati Bengals Indianapolis Colts Buffalo Bills Oakland Raiders Los Angeles Chargers Arizona Cardinals
2000 2003 2004 2005 2007 2008 2009 2010 2013 2016 2017	Delmonico Montgomery, Cl Marcus Spriggs, OL Chuck Clements, QB Leonta Rheams, DL Ben Fricke, OL Mike Green, FB Hanik Milligan, S Rex Hadnot, C Stanford Routt, DB Kevin Kolb, QB Donnie Avery, WR Sebastian Vollmer, OT Fendi Onobun, TE DJ. Hayden, CB William Jadsson III, CB Elandon Roberts, LB Demarcus Ayers, WR Tyus Bowser, LB Howard Wilson, CB Brandon Wilson, DB Matthew Adams, LB Ed Oliver, DL Isaiah Johnson, CB Emeke Egbule, LB Josh Jones, OL Payton Turner, DL Marquez Stevenson, WR	8 4th 6th 6th 4th 7th 7th 6th 2nd 2nd 2nd 6th 1st (12 1st (24) 6th 7th 1st (9) 4th 6th 3rd 6th	Indianapolis Colts Buffalo Bills New York Jets New England Patriots New Fork Giants Tennessee Titans San Diego Chargers Miami Dolphins Oakland Raiders Philadelphia Eagles St. Louis Rams New England Patriots St. Louis Rams) Oakland Raiders Cindnati Bengals New England Patriots Pittsburgh Steelers Baltimore Ravens Cleveland Browns Cincinnati Bengals Indianapolis Colts Buffalo Bills Oakland Raiders Los Angeles Chargers Arizona Cardinals New Orleans Saints Buffalo Bills
2000 2003 2004 2005 2007 2008 2009 2010 2013 2016 2017	Delmonico Montgomery, Cl Marcus Spriggs, OL Chuck Clements, QB Leonta Rheams, DL Ben Fricke, OL Mike Green, FB Hanik Milligan, S Rex Hadnot, C Stanford Routt, DB Kevin Kolb, QB Donnie Avery, WR Sebastian Vollmer, OT Fendi Onobun, TE D.J. Hayden, CB William Jadson III, CB Elandon Roberts, LB Demarcus Ayers, WR Tyus Bowser, LB Howard Wilson, CB Brandon Wilson, CB Brandon Wilson, CB Matthew Adams, LB Ed Oliver, DL Isaiah Johnson, CB Emeke Egbule, LB Josh Jones, OL	8 4th 6th 6th 4th 7th 7th 6th 2nd 2nd 2nd 6th 1st (12 1st (24) 6th 7th 1st (9) 1st (9)	Indianapolis Colts Buffalo Bills New York Jets New England Patriots New Fork Giants Tennessee Titans San Diego Chargers Miami Dolphins Oakland Raiders Philadelphia Eagles St. Louis Rams New England Patriots St. Louis Rams Oakland Raiders Cindnati Bengals New England Patriots Pittsburgh Steelers Baltimore Ravens Cleveland Browns Cincinnati Bengals Indianapolis Colts Buffalo Bills Oakland Raiders Los Angeles Chargers Arizona Cardinals

First-round selections in **bold** Number indicates First-Round selection number (N) and (A) indicate NFL or AFL drafts from 1960-69.



ANDRÉ WARE 1989 • HEISMAN TROPHY



In 1989 University of Houston junior quarterback André Ware was the recipient of the 55th annual Heisman Trophy.

The award, presented by the Downtown Athletic Club of New York, culminated a record-setting season in

which Ware set 26 NCAA and 15 Southwest Conference records for passing and total offense.

He became the first Cougar and the fifth player from the Southwest Conference to win the Heisman, and he did it without playing a single game before live national television cameras.

Despite playing just a little more than the first half of most games, Ware completed 365-of-578 pass attempts (.631) for 4,699 yards and 46 touchdowns to lead the Cougars to a 9-2 season record and a No.14 national ranking.

The soft-spoken native of Dickinson, Texas, captured the nation's imagination in his first full season as a starting quarterback, averaging over 427 yards passing per game and at one point attempting 154 straight passes without an interception.

A consensus First-Team All-American, Ware left Houston following his junior season to enter the NFL Draft, where he was a first-round and seventh overall pick by the Detroit Lions. He also played in the Canadian Football League before retiring.


In 1996, Ware returned to UH to earn his bachelor's degree in marketing. Of that accomplishment Ware said, "This ranks right up there with receiving the Heisman Trophy."

Ware was inducted into the College Football Hall of Fame in 2004.

Today, he can be heard as an analyst for ESPN college football on Saturdays and for Houston Texans radio broadcasts on Sundays during the NFL season.

Year	G	C	Α	Int	TD	Pct	Yds	YPG	LP	Rtg
1987	5	83	140	5	4	59.3	996	199.2	74	121.3
1988	11	212	356	8	25	59.6	2,507	227.4	70	137.4
1989	11	365	578	15	46	63.1	4,699	427.2	87	152.5
Totals	27	660	1,074	28	75	61.4	8,202	303.7	87	143.5

WILSON WHITLEY 1976 • LOMBARDI AWARD



After leading the University of Houston to the 1976 Southwest Conference Championship in the Cougars' first season in the league, Wilson Whitley was honored with the Lombardi Award as the nation's most

outstanding college lineman.

Though double-teamed and often triple-teamed during the season, the 6-3, 268-pound Whitley routinely dominated the line of scrimmage from his defensive tackle position. He led the team in quarterback sacks, fumbles caused and fumbles recovered, anchoring a defense that held the opposition to 10 or fewer points five times during the regular season.

In a near perfect defensive performance on the road against the University of Texas, Whitley and the Cougar defense held the Longhorns to eight total first downs and 24 net yards rushing en route to a 30-0 victory. Houston went on to defeat previously unbeaten Maryland in the Cotton Bowl to cap a 10-2 season.

Though 1976 was his one and only year of competition in the Southwest Conference, Whitley was named the league's Player of the Decade for the 1970s. The native of Brenham, Texas, was the first and just one of three league players ever to win the Lombardi Award.

In the spring of 1976, Whitley was the eighth overall selection in the NFL Draft by the Cincinnati Bengals, with whom he played for six seasons.

After a seven-year professional football career, which also included one season with the Houston Oilers, Whitley served as the National Director of Sports Marketing with Holiday Inn, Inc., until he suffered a fatal heart attack in 1992.

He was inducted into the University's Hall of Honor in 1998, the Texas High School Football Hall of Fame in 1985, and was a member of the *Texas Football Magazine*'s Silver Anniversary Team as both a high school and collegiate player.

He was enshrined in the College Football Hall of Fame in July 2008.

Year	G	UA	Α	Total	Sacks	TFLs	PD	FF	FR
1973	11			Stat	istics unav	ailable			
1974	11	47	38	85	6	NA	1	0	2
1975	9	63	16	79	3	NA	1	2	3
1976	11	50	65	115	4	NA	5	3	3
Totals	42	160	119	279	13	NA	7	5	8

ED OLIVER 2017 • OUTLAND TROPHY



Emerging as one of the nation's premier players on either side of the ball, Ed Oliver became the Cougars' first recipient of the Outland Trophy in 2017.

Also The American Athletic Conference's

Defensive Player of the Year and a finalist for the Nagurski Trophy, Oliver became Houston's third major award winner.

The American's Defensive Player of the Year, Oliver led the nation with a career average of 1.58 tackles for loss per game through his first two seasons, totaling 39.5 tackles for loss in only 25 games.

Playing the nose spot in a three-man front, Oliver totaled 73 tackles in 12 games in 2017 despite missing three quarters of one game and being limited in the next four with a knee injury.

His average of 6.1 tackles per game in 2017 ranked fourth nationally among all defensive linemen. Oliver's 73 total tackles rank second nationally among defensive tackles.

Oliver's 14.5 tackles for loss are fourth among defensive tackles while his average of 1.38 tackles for loss per game led all defensive linemen in The American.

The Houston native led UH in tackles for loss (16.5), sacks (5.5), quarterback hurries (7), forced fumbles (2) and blocked kicks (1). He also had three pass breakups and one fumble recovery on the year.

Oliver recorded two double-digit tackle games in 2017, part of seven games with at least five tackles. He had four games in 2017 with multiple tackles for loss and now has 12 career games with the distinction.

Oliver closed out the regular season in style with a career-high 14 tackles, including 3.5 tackles for loss and two sacks as he led a Houston defense that held Navy to its lowest point total (14), total yards (291) and rushing output (217) of the season in the 24-14 win.

Year	G	UA	Α	Total	Sacks	TFLs	PD	FF	FR
2017	13	47	19	66	5.0-35	23.0-74	9	3	0
2018	12	47	26	73	5.5-26	16.5-60	3	2	1
2019	8	29	25	54	3-29	14.5-58	2	1	0
Totals	33	123	70	193	13.5-90	54-192	14	6	1





Final Ranking

(AP/Coaches)

#8/#8

#5/#5

#4/#4

Coach

Tom Herman

Art Briles

Kim Helton

Bill Yeoman

Bill Yeoman

Bill Yeoman

Runner-Up

Temple

Southern Miss

Tied with Southern Miss

Tied with SMU

Tied with Arkansas

Arkansas

HONOR ROLL

11)

Overall

Record

13-1

10-4

7-5

7-5

11-1

9-3

10-2

3-7

5-4-1

Pct.

.929

.714

.583

.583

.917

.750

.833

.300

.550

CON	FERENCE CHAI	MPIONSH	IPS
.,		Conference	
Year	Conference	Record	Pct.
2015	American Athletic	7-1	.875
2006	Conference USA	7-1	.875
1996	Conference USA	4-1	.800
1984	Southwest	6-2	.750
1979	Southwest	7-1	.875
1978	Southwest	7-1 7-1	.875
1976	Southwest	, ·	.875
1959	Missouri Valley	3-1 3-0-1	.750
1957	Missouri Valley		.875
1956 1952	Missouri Valley	4-0 3-0	1.000
1952	Missouri Valley	3-0	1.000
COLL 2020	EGE FOOTBALL HA Elmo Wright, Player	LL OF FAME	20
2020	Wilson Whitley, Pla	VAT	- 2
2007	André Ware, Player	ycı	- 2
2001	Bill Yeoman, Coach		- =
1989	HEISMAN TRO André Ware, QB	PHY	2
		ADD	20
1976	LOMBARDI AW Wilson Whitley, DL	AKU	_
	OUTLAND TRO	РНУ	-
2017	Ed Oliver, DT		
9	SAMMY BAUGH T	ROPHY	20
2011	Case Keenum, QB		
2009	Case Keenum, QB		
1990	David Klingler, QB		-
	DAVEY O'BRIEN A		
2015	Greg Ward Jr., QB	Semifinalis	1 -
2011 2009	Case Keenum, QB	Finalist	
1990	Case Keenum, QB David Klingler, QB	Finalis Finalis	
1989	André Ware, QB	Tillalis	-
	COLLEGE FOOT	RVII	2
P	ERFORMANCE NA	TIONAL	2
	QUARTERBACK A	WARD	2
2009	Case Keenum, QB		- 20 19
	ARL CAMPBELL		
2015	Greg Ward Jr., QB		_ 19
	MANNING AW		_
2015	Greg Ward Jr., QB	Finalis	<u>t</u> 19
2015	MAXWELL AW		19
2015	Greg Ward Jr., QB	Semifinalis	
2017	NAGURSKI TRO		19 19
2017	Ed Oliver, DT	Finalis	19
	DNARIK AWARD		
2018 2017	Ed Oliver, DT	Semifinalis	<u>t</u>

2019 Dane Roy, P PSM (3rd) 2018 Ed Oliver, DT CONSENSUS 2016 Ed Oliver, DT CONSENSUS 2016 Ed Oliver, DT Scout; ESPN; CBS Sports; Sports Illustrated; AP; USA TODAY; TSN; PSM (2nd); AFCA (2nd); FWAA (2nd) 2011 Richie Leone, P FWAA (2nd) 2011 Patrick Edwards, WR PSM (3rd), Sl.com (HM) Sammy Brown, LB PSM (3rd) Sammy Brown, LB PSM (3rd) Case Keenum, QB PSM (4th) 2010 Patrick Edwards, WR Sl.com (HM) 2010 Patrick Edwards, WR Sl.com (HM) 2009 Case Keenum, QB CFN, CBS Sports.com (2nd), PSM (2nd), Camp (2nd), Rivals.com (2nd), CFN (HM) 2008 Phillip Hunt, DE PSM (4th) 2007 Donnie Avery, WR Sl.com (HM) 2008 Phillip Hunt, DE PSM (4th), CFN (HM) 2006 Kevin Kolb, QB PSM (4th), CFN (HM) 2007 Greg Brown, OG FSM (4th) 2008 Wayne Rogers, LB FSN (HM) 2000 Wayne Rogers, LB FSN (HM) 2000 Wayne Rogers, LB FSN (HM) 2000 Wayne Rogers, LB FSN (HM) 2001 Serandon Middleton, WRSI.com (HM) 2002 Lorifrey Reynolds, RB CNNSI (HM) 2003 Brandon Middleton, WRSI.com (HM) 2004 Wayne Rogers, LB FSN (HM) 2005 FSN (2nd), FN (HM) 2006 FSN (HM) 2007 Darrell Clapp, OT FSN (2nd), FN (HM) 2008 FSN (2nd), FN (HM) 2009 Barnan Anderson, PK FSN (HM) 3209 Darrell Clapp, OT FSN (HM) 3209 Ryan McCoy, LB FSN (HM) 3209 Darrell Clapp, OT FSN (HM) 3209 FSN (HM) 3200 FSN (H	000	7-2-1	.750	
2018 Ed Oliver, DT CONSENSUS 2016 Ed Oliver, DT CONSENSUS 2016 Ed Oliver, DT Scout; ESPN; CBS Sports; Sports Illustrated; AP; USA TODAY; TSN; PSM (2nd); AFCA (2nd); FWAA (2nd) 2013 Richie Leone, P FWAA (2nd) 2011 Patrick Edwards, WR PSM (3rd), SL.com (HM) Sammy Brown, LB PSM (3rd) SI.com (HM) 2010 Patrick Edwards, WR SI.com (HM) 2010 Patrick Edwards, WR SI.com (HM) 2009 Case Keenum, QB CFN, CBS Sports.com (2nd), PSM (2nd), Camp (2nd), Rivals.com (2nd), SI.com (HM) James Cleveland, WR SI.com (HM) James Cleveland, WR SI.com (HM) 2008 Phillip Hunt, DE PSM (4th) 2007 Donnie Avery, WR PSM (2nd), CFN (HM) Anthony Alridge, RB PSM (4th) 2008 Revin Kolb, QB CFN (HM) 2000 Wayne Rogers, LB FBN (HM) 2002 Joffrey Reynolds, RB CNNSI (HM) 2003 Brandon Middleton, WRSI.com (HM) 2004 Serin Kolb, QB CFN (HM) 2005 Revin Kolb, QB CFN (HM) 2006 Kevin Kolb, QB CFN (HM) 2007 Donnie Avery, WR SI.com (HM) 2008 Phillip Hunt, DE PSM (2nd), CFN (HM) 2009 GFP Reynolds, RB CNNSI (HM) 2000 Wayne Rogers, LB FBN (HM) 2001 FFN (HM) 2002 Joffrey Reynolds, RB CNNSI (HM) 2003 Brandon Middleton, WRSI.com (HM) 2004 FFN (HM) 2005 FFN (HM) 2006 Kevin Kolb, QB CFN (HM) 2007 Donnie Avery, WR FBN (HM) 2008 FFN (HM) 2009 GFPN (HM) 2009 GFPN (HM) 2000 Wayne Rogers, LB FBN (HM) 2001 FFN (HM) 2002 Joffrey Reynolds, RB CNNSI (HM) 2003 Brandon Middleton, WRSI.com (HM) 2004 GFN (HM) 2005 FFN (HM) 2006 FFN (HM) 2007 Donnie Avery, WR FBN (HM) 2008 FFN (HM) 2009 GFN (HM) 2009 GFN (HM) 2009 GFN (HM) 2000 Wayne Rogers, LB FBN (HM) 2000 Hampton, DL FBN (HM) 2001 FFN (HM) 2001 FFN (HM) 2002 Joffrey Reynolds, RB CNNSI (HM) 2003 FFN (HM) 2004 FFN (HM) 2005 FFN (HM) 2006 FFN (HM) 2007 FFN (HM) 2008 FFN (HM) 2009 F	000	8-2	.800	NA/#19 (UPI)
2018 Ed Oliver, DT CONSENSUS 2016 Ed Oliver, DT CONSENSUS 2016 Ed Oliver, DT Scout; ESPN; CBS Sports; Sports Illustrated; AP; USA TODAY; TSN; PSM (2nd); AFCA (2nd); FWAA (2nd) 2013 Richie Leone, P FWAA (2nd) 2011 Patrick Edwards, WR PSM (3rd), SL.com (HM) Sammy Brown, LB PSM (3rd) SI.com (HM) 2010 Patrick Edwards, WR SI.com (HM) 2010 Patrick Edwards, WR SI.com (HM) 2009 Case Keenum, QB CFN, CBS Sports.com (2nd), PSM (2nd), Camp (2nd), Rivals.com (2nd), SI.com (HM) James Cleveland, WR SI.com (HM) James Cleveland, WR SI.com (HM) 2008 Phillip Hunt, DE PSM (4th) 2007 Donnie Avery, WR PSM (2nd), CFN (HM) Anthony Alridge, RB PSM (4th) 2008 Revin Kolb, QB CFN (HM) 2000 Wayne Rogers, LB FBN (HM) 2002 Joffrey Reynolds, RB CNNSI (HM) 2003 Brandon Middleton, WRSI.com (HM) 2004 Serin Kolb, QB CFN (HM) 2005 Revin Kolb, QB CFN (HM) 2006 Kevin Kolb, QB CFN (HM) 2007 Donnie Avery, WR SI.com (HM) 2008 Phillip Hunt, DE PSM (2nd), CFN (HM) 2009 GFP Reynolds, RB CNNSI (HM) 2000 Wayne Rogers, LB FBN (HM) 2001 FFN (HM) 2002 Joffrey Reynolds, RB CNNSI (HM) 2003 Brandon Middleton, WRSI.com (HM) 2004 FFN (HM) 2005 FFN (HM) 2006 Kevin Kolb, QB CFN (HM) 2007 Donnie Avery, WR FBN (HM) 2008 FFN (HM) 2009 GFPN (HM) 2009 GFPN (HM) 2000 Wayne Rogers, LB FBN (HM) 2001 FFN (HM) 2002 Joffrey Reynolds, RB CNNSI (HM) 2003 Brandon Middleton, WRSI.com (HM) 2004 GFN (HM) 2005 FFN (HM) 2006 FFN (HM) 2007 Donnie Avery, WR FBN (HM) 2008 FFN (HM) 2009 GFN (HM) 2009 GFN (HM) 2009 GFN (HM) 2000 Wayne Rogers, LB FBN (HM) 2000 Hampton, DL FBN (HM) 2001 FFN (HM) 2001 FFN (HM) 2002 Joffrey Reynolds, RB CNNSI (HM) 2003 FFN (HM) 2004 FFN (HM) 2005 FFN (HM) 2006 FFN (HM) 2007 FFN (HM) 2008 FFN (HM) 2009 F	2019	Dane Roy,	Р	PSM (3rd)
2017 Ed Oliver, DT Scout; ESPN;	2018	Ed Oliver	, DT	CONSENSUS
CEN	2017	Ed Oliver	, DT	
CBS Sports; Sports Illustrated; AP; USA TODAY; TSN; PSM (2nd); AFCA (2nd); FWAA (2nd) 2011 Patrick Edwards, WR AP (3rd); PSM (3rd), SJ.com (HM) Sammy Brown, LB PSM (3rd) SJ.com (HM) Case Keenum, QB PSM (4th) SJ.com (HM) 2010 Patrick Edwards, WR SJ.com (HM) 2009 Case Keenum, QB CFN, CBSSports.com (2nd), PSM (2nd), Camp (2nd), Rivals.com (2nd), SJ.com (HM) James Cleveland, WR CFN (HM) James Cleveland, WR CFN (HM) 2008 Phillip Hunt, DE PSM (4th) 2007 Donnie Avery, WR PSM (2nd), CFN (HM) Anthony Alridge, RB PSM (4th), CFN (HM) 2008 Evenin Kolb, QB CFN (HM) 2009 Greg Brown, OG FSM (HM) 2000 Wayne Rogers, LB FSM (HM) 2000 Wayne Rogers, LB FSM (HM) 2000 Wayne Rogers, LB FSM (HM) 2001 Jeffrey Reynolds, RB CNNSI (HM) 2002 Lois Hampton, DL FSM (HM) Setric Sanford, RB FSM (HM) 1999 Greg Brown, OG FSM (HM) Setric Sanford, RB FSM (HM) 1990 FRE FICKE, C FWAA, AP, TSN (2nd), FN(HM) 1991 Ben Fricke, C FWAA, AP, TSN (2nd), FN(HM) 1993 Ryan McCoy, LB UPI (3rd) 1994 Billy Milner, OT FSM (HM) Steve Harris, DB FSM (HM) 1995 David Klingler, QB FSM (HM) Sherman Smith, WR FSM (HM) Ason Youngblood, OG FSM (HM) 1991 Roman Anderson, PK FSM (HM) Marcus Grant, WR FSM (HM) 1991 Roman Anderson, PK FSM (HM) Reggie Burnette, LB FSM (HM)	2016	Ed Oliver,	DT	Scout; ESPN;
PSM (2nd); AFCA (2nd); FWAA (2nd) 2011 Richie Leone, P FWAA (2nd) 2011 Patrick Edwards, WR AP (3rd);		CB:		orts Illustrated;
PSM (2nd); AFCA (2nd); FWAA (2nd) 2011 Richie Leone, P FWAA (2nd) 2011 Patrick Edwards, WR AP (3rd);			AP; <i>U</i> .	SA TODAY; TSN;
Patrick Edwards, WR		PSM (2nd)); AFCA (2nd	d); FWAA (2nd)
PSM (3rd), S1.com (HM)		Richie Leo	ne, P	FWAA (2nd)
Sammy Brown, LB PSM (3rd) Sl.com (HM) Case Keenum, QB PSM (4th) 2010 Patrick Edwards, WR Sl.com (HM) 2009 Case Keenum, QB CFN, CBSSports.com (2nd), PSM (2nd), Camp (2nd), Rivals.com (2nd), Sl.com (HM) James Cleveland, WR CFN (HM) James Cleveland, WR Sl.com (HM) 2008 Phillip Hunt, DE PSM (4th) 2007 Donnie Avery, WR PSM (2nd), CFN (HM) Anthony Alridge, RB PSM (4th), CFN (HM) 2008 Revin Kolb, QB CFN (HM) 2000 Kevin Kolb, QB CFN (HM) 2001 Joffrey Reynolds, RB CNSI (HM) 2002 Joffrey Reynolds, RB CNSI (HM) 2009 Wayne Rogers, LB FBN (HM) 1999 Greg Brown, OG FBN (HM) Ketric Sanford, RB FBN (HM) 1998 Louis Hampton, DL FBN (HM) Ketric Sanford, RB CS (HM) Ketric Sanford, RB FBN (HM) 1997 Ben Fricke, C FWAA, AP, TSN (2nd), FN(HM) 1998 Jilly Milner, OT FBN (HM) 1999 Billy Milner, OT FBN (HM) 1991 Ryan McCoy, LB FBN (HM) 1992 Darrell Clapp, OT AP (HM) Freddie Gilbert, WR FBN (HM) 1993 Ryan McCoy, LB FBN (HM) Steve Harris, DB FBN (HM) Sherman Smith, WR FBN (HM) Jimmy Klingler, QB FBN (HM) Ason Youngblood, OG FBN (HM) Ryan McCoy, LB FBN (HM) Roman Anderson, PK FBN (HM) 1991 Roman Anderson, PK FBN (HM) Reggie Burnette, LB FBN (HM) Reggie Burnette, LB FBN (HM) Mike Gisler, OG FBN (HM)	2011	Patrick Ed		
Case Keenum, QB PSM (4th) 2010 Patrick Edwards, WR Sl.com (HM) 2009 Case Keenum, QB CFN,			PSM (3rd	1), SI.com (HM)
Case Keenum, QB PSM (4th) Sl.com (HM) 2010 Patrick Edwards, WR Sl.com (HM) 2009 Case Keenum, QB CFN, CBSSports.com (2nd), PSM (2nd), Camp (2nd), Rivals.com (2nd), James Cleveland, WR Sl.com (HM) James Cleveland, WR Sl.com (HM) Tyron Carrier, WR Sl.com (HM) 2008 Phillip Hunt, DE PSM (4th) 2007 Donnie Avery, WR PSM (2nd), CFN (HM) Anthony Alridge, RB PSM (4th) 2008 Revin Kolb, QB CFN (HM) 2000 Brandon Middleton, WRSI.com(HM) 2002 Joffrey Reynolds, RB CNNSI (HM) 2000 Wayne Rogers, LB FBN (HM) 2000 Wayne Rogers, LB FBN (HM) 1999 Greg Brown, OG FBN (HM) 1990 Fetric Sanford, RB FBN (HM) 1991 Louis Hampton, DL FBN (HM) Lerrian James, WR CS (HM) Ketric Sanford, RB CS (HM) 1996 Antowain Smith, TB FBN (HM) 1997 Ben Fricke, C TSN (2nd), FN(HM) 1998 Darrell Clapp, OT FBN (HM) 1999 Darrell Clapp, OT FBN (HM) 1990 Darrell Clapp, OT FBN (HM) 1991 Ryan McCoy, LB FBN (HM) 1992 Darrell Clapp, OT FBN (HM) Steve Harris, DB FBN (HM) Sherman Smith, WR FBN (HM) Sherman Smith, WR FBN (HM) Asson Youngblood, OG FBN (HM) 1991 Roman Anderson, PK FBN (HM) 1991 Roman Anderson, PK FBN (HM) Reggie Burnette, LB FBN (HM) Reggie Burnette, LB FBN (HM) Mike Gisler, OG FBN (HM)		Sammy Bi	own, LB	
2010		C 1/	AD	SI.com (HM)
2010 Patrick Edwards, WR Sl.com (HM) 2009 Case Keenum, QB CFN, CBSSports.com (2nd), Rivals.com (2nd), Sl.com (HM) Sl.com (HM) James Cleveland, WR CFN (HM) 2008 Phillip Hunt, DE PSM (4th) 2007 Donnie Avery, WR PSM (2nd), CFN (HM) 2008 Anthony Alridge, RB PSM (4th), CFN (HM) 2006 Kevin Kolb, QB CFN (HM) 2003 Brandon Middleton, WR Sl.com (HM) 2000 Joffrey Reynolds, RB CNNSI (HM) 2000 Wayne Rogers, LB FBN (HM) 2000 Wayne Rogers, LB FBN (HM) 2000 Wayne Rogers, LB FBN (HM) 1999 Greg Brown, OG FBN (HM) 1999 Greg Brown, OG FBN (HM) Jerrian James, WR CS (HM) Ketric Sanford, RB CS (HM) 1997 Ben Fricke, C FWAA, AP, TSN (2nd), FN(HM) TSN (2nd), FN(HM) 1995 Jimmy Herndon, OT CS (3rd), UPI (HM) TSN (2nd), FN(HM)<		case keen	um, QB	PSM (4tn)
2009 Case Keenum, QB CBSSports.com (2nd), PSM (2nd), Camp (2nd), Rivals.com (2nd), James Cleveland, WR CFN (HM) James Cleveland, WR CFN (HM) Tyron Carrier, WR SI.com (HM) 2008 Phillip Hunt, DE 2007 Donnie Avery, WR Anthony Alridge, RB PSM (2nd), CFN (HM) 2008 Kevin Kolb, QB CFN (HM) 2000 Brandon Middleton, WRSI.com(HM) 2000 Wayne Rogers, LB PSM (HM) 2000 Wayne Rogers, LB PSM (HM) 1999 Greg Brown, OG FBN (HM) Ketric Sanford, RB FBN (HM) Jerrian James, WR CS (HM) Ketric Sanford, RB SC (HM) Serric Sanford, RB SI (S (HM) FROM (1994) FIN (1995) FIN (1996) FIN (HM) 1997 Ben Fricke, C FWAA, AP, TSN (2nd), FN(HM) 1998 Antowain Smith, TB FBN (HM) 1999 Billy Milner, OT FBN (HM) 1991 Billy Milner, OT FBN (HM) Freddie Gilbert, WR Steve Harris, DB FBN (HM) Freddie Gilbert, WR Steve Harris, DB FBN (HM) FROM (1994) FBN (HM) FROM (1995) FBN (HM) FROM (1996) FBN (HM) FROM (1997) FBN (HM) FROM (1997) FBN (HM) FROM (1998) FBN (HM) FROM (1998) FBN (HM) FROM (1999) FBN (HM) FBN (HM) FROM (1999) FBN (HM	2010	Dataial, Ed	warda WD	
CBSSports.com (2nd), PSM (2nd), Camp (2nd), Rivals.com (2nd), Sl.com (HM) James Cleveland, WR Tyron Carrier, WR Sl.com (HM) 2008 Phillip Hunt, DE PSM (4th) 2007 Donnie Avery, WR Anthony Alridge, RB PSM (2nd), CFN (HM) 2008 EFN (HM) Anthony Alridge, RB CFN (HM) 2000 Kevin Kolb, QB CFN (HM) 2001 Doffrey Reynolds, RB CHNSI (HM) 2002 Joffrey Reynolds, RB CHNSI (HM) 2000 Wayne Rogers, LB FBN (HM) 1999 Greg Brown, OG Ketric Sanford, RB Seric Sanford, RB CS (HM) FBN (HM) 1996 Antowain Smith, TB FBN (HM) 1997 Ben Fricke, C SN (2nd), FN(HM) 1998 Billy Milner, OT FBN (HM) 1999 Darrell Clapp, OT FRO (HM) FREddie Gilbert, WR Steve Harris, DB Jarrell Clapp, OT FRO (HM) FRO (HM) FRO (HM) FRO (FN (HM) FRO (FN (HM) FRO (FN (HM) FBN (HM) FBN (HM) FRO (FN (HM) FBN (HM) FRO (FN (HM) FBN (HM) FBN (HM) FRO (FN (HM) FBN (HM) Reggie Burnette, LB FBN (HM) FBN (
Camp (2nd), Rivals.com (2nd), Sl.com (HM) James Cleveland, WR Tyron Carrier, WR Sl.com (HM) 2008 Phillip Hunt, DE PSM (4th) 2007 Donnie Avery, WR Anthony Alridge, RB PSM (2nd), CFN (HM) 2006 Kevin Kolb, QB CFN (HM) 2003 Brandon Middleton, WRSl.com(HM) 2000 Wayne Rogers, LB PSM (4th) 2000 Wayne Rogers, LB PSM (4th) 2001 Firey Reynolds, RB PSM (4th) 2002 Joffrey Reynolds, RB PSM (HM) 2009 Wayne Rogers, LB PSM (HM) 1999 Greg Brown, OG Retric Sanford, RB PSM (HM) PSM (CS (HM) 1998 Louis Hampton, DL PRENA, AP, STSN (2nd), FN(HM) 1997 Ben Fricke, C PSN (2nd), FN(HM) 1998 Antowain Smith, TB PSN (HM) 1999 Billy Milner, OT PSN (2nd), FN(HM) 1991 Darrell Clapp, OT PREN (HM) PSN (HM	2009			
James Cleveland, WR James Cleveland, WR Tyron Carrier, WR Sl.com (HM) 2008 Phillip Hunt, DE PSM (4th) CFN (HM) Anthony Alridge, RB PSM (2nd), CFN (HM) Anthony Alridge, RB PSM (4th), CFN (HM) 2006 Kevin Kolb, QB CFN (HM) 2003 Brandon Middleton, WRSL.com(HM) 2002 Joffrey Reynolds, RB CNNSI (HM) 2000 Wayne Rogers, LB FBN (HM) 1999 Greg Brown, OG Ketric Sanford, RB FBN (HM) Jerrian James, WR Ketric Sanford, RB CS (HM) Ketric Sanford, RB CS (HM) 1997 Ben Fricke, C FWAA, AP, TSN (2nd), FN(HM) 1998 Antowain Smith, TB FBN (HM) 1999 Billy Milner, OT FBN (HM) 1991 Darrell Clapp, OT Freddie Gilbert, WR Steve Harris, DB Jimmy Klingler, QB Ryan McCoy, LB Jason Youngblood, OG FBN (HM) 1991 Roman Anderson, PK Marcus Grant, WR Reggie Burnette, LB FBN (HM) Reggie Burnette, LB FBN (HM) Reggie Burnette, LB FBN (HM)				
James Cleveland, WR Joon (HM) Tyron Carrier, WR Joon (HM) Joon (HM) Sl.com (HM) PSM (4th) CFN (HM) Anthony Alridge, RB PSM (4th), CFN (HM) PSM (4th), CFN (HM) PSM (4th), CFN (HM) CFN (HM) PSM (4th), CFN (HM) FBN (HM) FBN (HM) FBN (HM) FBN (HM) FBN (HM) TSN (2nd), FN(HM) TSN (2nd) TSN (2nd) T		Call	ip (Ziiu), niv	
Tyron Carrier, WR SI.com (HM) 2008 Phillip Hunt, DE 2007 Donnie Avery, WR PSM (2nd), CFN (HM) Anthony Alridge, RB PSM (4th) CFN (HM) 2008 Revin Kolb, QB CFN (HM) 2003 Brandon Middleton, WRSI.com(HM) 2000 Wayne Rogers, LB FBN (HM) 2000 Wayne Rogers, LB FBN (HM) 1999 Greg Brown, OG Ketric Sanford, RB FBN (HM) Jerrian James, WR Ketric Sanford, RB CS (HM) 1997 Ben Fricke, C FWAA, AP, TSN (2nd), FN(HM) 1998 Antowain Smith, TB FBN (HM) 1999 Billy Milner, OT FBN (HM) 1991 Billy Milner, OT FBN (HM) 1992 Darrell Clapp, OT FROM (HM) Freddie Gilbert, WR Steve Harris, DB Sherman Smith, WR FBN (HM) 1991 Roman Anderson, PK Marcus Grant, WR Reggie Burnette, LB ROM (1M) FBN (HM) Reggie Burnette, LB FBN (HM) Reggie Burnette, LB FBN (HM) FBN (HM) Reggie Burnette, LB FBN (HM) FBN (HM) Reggie Burnette, LB FBN (HM) FBN		lames (le	veland WR	
Tyron Carrier, WR 2008 Phillip Hunt, DE 2007 Donnie Avery, WR Anthony Alridge, RB 2006 Kevin Kolb, QB 2003 Brandon Middleton, WRSI.com(HM) 2000 Wayne Rogers, LB 1999 Greg Brown, OG Ketric Sanford, RB 1998 Louis Hampton, DL Jerrian James, WR Ketric Sanford, RB 1997 Ben Fricke, C TSN (2nd), FN(HM) 1998 Antowain Smith, TB 1998 FBN (HM) 1999 Billy Milner, OT 1990 Bryl (Alba) 1991 Bryl (Alba) 1992 Darrell Clapp, OT Freddie Gilbert, WR Steve Harris, DB Jimmy Klingler, QB Sherman Smith, WR Jason Youngblood, OG 1991 Roman Anderson, PK Marcus Grant, WR Reggie Burnette, LB ROM (2nd), FN(HM) 1990 David Klingler, QB Roman Anderson, PK Reggie Burnette, LB ROM (2nd), FN(HM) Reggie Burnette, LB ROM (2nd), FN(HM) FBN (HM) Reggie Burnette, LB ROM (2nd), FN(HM) FBN (HM) Reggie Burnette, LB FBN (HM) FBN (HM) Reggie Burnette, LB FBN (HM) FBN (HM) RESID (HM) FBN (HM) Reggie Burnette, LB FBN (HM) FBN (HM) FBN (HM) FBN (HM) FBN (HM) Reggie Burnette, LB FBN (HM) FBN (HM) FBN (HM) FBN (HM) FBN (HM) Reggie Burnette, LB FBN (HM) FBN (HM		Janies Cic	vciana, vvii	
2008 Phillip Hunt, DE PSM (4th) 2007 Donnie Avery, WR PSM (2nd), CFN (HM) Anthony Alridge, RB PSM (4th), CFN (HM) 2006 Kevin Kolb, QB CFN (HM) 2003 Brandon Middleton, WRS1.com(HM) 2002 Joffrey Reynolds, RB CNNSI (HM) 2009 Wayne Rogers, LB FBN (HM) 1999 Greg Brown, OG FBN (HM) 2009 Ketric Sanford, RB FBN (HM) 2009 Joffrey Reynolds, RB FBN (HM) 2009 Greg Brown, OG FBN (HM) 2000 Wayne Rogers, LB FBN (HM) 2000 Wayne Rogers, LB FBN (HM) 2001 FBN (HM) 2002 Joffrey Reynolds, RB CNNSI (HM) 2003 Brandon Middleton, WRS1.com(HM) 2004 Grey RBN (HM) 2005 FBN (HM) 2006 FBN (HM) 2007 Grey RBN (HM) 2008 FBN (HM) 2009 Brillip Hunt, DE FBN (HM) 2009 Darrell Clapp, OT FBN (HM) 2009		Tyron Carr	ier. WR	
2007 Donnie Avery, WR PSM (2nd), CFN (HM) Anthony Alridge, RB PSM (4th), CFN (HM) 2006 Kevin Kolb, QB CFN (HM) 2003 Brandon Middleton, WRS1.com(HM) 2002 Joffrey Reynolds, RB CNNSI (HM) 2000 Wayne Rogers, LB FBN (HM) 1999 Greg Brown, OG FBN (HM) 2001 FBN (HM) 2002 FBN (HM) 2002 Joffrey Reynolds, RB CNNSI (HM) 2003 Brandon Middleton, WRS1.com(HM) 2004 Wayne Rogers, LB FBN (HM) 1996 Greg Brown, OG FBN (HM) 2007 FBN (HM) 2008 FBN (HM) 2009 FBN (HM) 2	2008			
Anthony Alridge, RB PSM (4th), CFN (HM) 2006 Kevin Kolb, QB CFN (HM) 2003 Brandon Middleton, WRSL.com(HM) 2000 Wayne Rogers, LB FBN (HM) 1999 Greg Brown, OG FBN (HM) Ketric Sanford, RB FBN (HM) 1998 Louis Hampton, DL FBN (HM) Jerrian James, WR CS (HM) 1997 Ben Fricke, C FWAA, AP, TSN (2nd), FN(HM) 1998 Antowain Smith, TB FBN (HM) 1995 Jimmy Herndon, OT CS (3rd), UPI (HM) 1996 Antowain Smith, TB FBN (HM) 1997 Billy Milner, OT FBN (HM) 1998 Billy Milner, OT FBN (HM) 1999 Darrell Clapp, OT AP (HM) Freddie Gilbert, WR FBN (HM) Steve Harris, DB FBN (HM) Steve Harris, DB FBN (HM) Sherman Smith, WR FBN (HM) Jason Youngblood, OG FBN (HM) 1991 Roman Anderson, PK FBN (HM) Marcus Grant, WR FBN (HM) Reggie Burnette, LB FBN (HM) Reggie Burnette, LB FBN (HM) Mike Gisler, OG FBN (HM)	2007			PSM (2nd),
2006 Kevin Kolb, QB CFN (HM) 2003 Brandon Middleton, WRSI.com(HM) 2002 Joffrey Reynolds, RB CNNSI (HM) 2000 Wayne Rogers, LB FBN (HM) 1999 Greg Brown, OG FBN (HM) Ketric Sanford, RB FBN (HM) 1998 Louis Hampton, DL FBN (HM) Jerrian James, WR CS (HM) Ketric Sanford, RB CS (HM) 1997 Ben Fricke, C FWAA, AP, TSN (2nd), FN(HM) 1996 Antowain Smith, TB FBN (HM) 1995 Jimmy Herndon, OT CS (3rd), UPI (HM) 1995 Billy Milner, OT FBN (HM) 1996 Ryan McCoy, LB UPI (3rd) 1997 Ben Fricke, C FWAA, AP, TSN (2nd), FN(HM) 1998 TBN (HM) 1999 Jimmy Herndon, OT CS (3rd), UPI (HM) 1990 Darrell Clapp, OT AP (HM) Freddie Gilbert, WR FBN (HM) Steve Harris, DB FBN (HM) Steve Harris, DB FBN (HM) Sherman Smith, WR FBN (HM) Jimmy Klingler, QB FBN (HM) Jason Youngblood, OG FBN (HM) 1990 David Klingler, QB AP (3rd) Manny Hazard, WR FBN (HM) Reggie Burnette, LB FBN (HM) Mike Gisler, OG FBN (HM)			•	
2006 Kevin Kolb, QB CFN (HM) 2003 Brandon Middleton, WRS1.com(HM) 2002 Joffrey Reynolds, RB CNISI (HM) 2000 Wayne Rogers, LB FBN (HM) 1999 Greg Brown, OG FBN (HM) 8 Ketric Sanford, RB FBN (HM) 1998 Louis Hampton, DL FBN (HM) 1997 Ben Fricke, C FWAA, AP, 1997 Ben Fricke, C FWAA, AP, 1996 Antowain Smith, TB FBN (HM) 1995 Jimmy Herndon, OT CS (3rd), 1994 Billy Milner, OT FBN (HM) 1995 Ryan McCoy, LB UPI (3rd) 1992 Darrell Clapp, OT AP (HM) 1993 Ryan McCoy, LB FBN (HM) 1994 Silv Milner, OT FBN (HM) 1995 FROM (HM) 1996 FBN (HM) 1997 Redie Gilbert, WR FBN (HM) 1998 FBN (HM) 1999 Darrell Clapp, OT AP (HM) 1990 Darrell Clapp, OT FBN (HM) 1991 Roman Anderson, PK FBN (HM) 1991 Roman Anderson, PK FBN (HM) 1990 David Klingler, QB AP (3rd) 1991 Roman Anderson, PK FBN (HM) 1990 David Klingler, QB AP (3rd) 1991 Roman Anderson, PK FBN (HM) 1991 Roman Anderson, PK FBN (HM) 1992 Reggie Burnette, LB FBN (HM) 1993 Reggie Burnette, LB FBN (HM) 1994 FBN (HM) 1996 FBN (HM) 1997 Reggie Burnette, LB FBN (HM) 1998 FBN (HM) 1998 FBN (HM) 1999 FBN (HM) 1999 FBN (HM) 1999 FBN (HM) 1990 FBN (HM) 1991 FBN (HM) 1991 FBN (HM) 1991 FBN (HM) 1991 FBN (HM) 1992 FBN (HM) 1993 FBN (HM) 1994 FBN (HM) 1995 FBN (HM) 1996 FBN (HM) 1997 FBN (HM) 1997 FBN (HM) 1998 FBN (HM) 1998 FBN (HM) 1999 FBN (H		Anthony A	Alridge, RB	
2003 Brandon Middleton, WRS1.com(HM) 2002 Joffrey Reynolds, RB CNNS1 (HM) 2000 Wayne Rogers, LB FBN (HM) 1999 Greg Brown, OG FBN (HM) 1998 Louis Hampton, DL FBN (HM) Jerrian James, WR CS (HM) Ketric Sanford, RB CS (HM) Ketric Sanford, RB CS (HM) 1997 Ben Fricke, C FWAA, AP, TSN (2nd), FN(HM) 1996 Antowain Smith, TB FBN (HM) 1995 Jimmy Herndon, OT CS (3rd), UPI (HM) 1995 Billy Milner, OT FBN (HM) 1996 Antowain Smith, TB FBN (HM) 1997 Darrell Clapp, OT FBN (HM) 1998 Ryan McCoy, LB UPI (3rd) 1999 Darrell Clapp, OT AP (HM) 1990 Teredice Gilbert, WR FBN (HM) 1991 Roman Anderson, PK FBN (HM) 1991 Roman Anderson, PK FBN (HM) 1991 Roman Anderson, PK FBN (HM) 1990 David Klingler, QB AP (3rd) Manny Hazard, WR FBN (HM) Reggie Burnette, LB FBN (HM) Mike Gisler, OG FBN (HM)				
2002 Joffrey Reynolds, RB CNNSI (HM) 2000 Wayne Rogers, LB FBN (HM) 1999 Greg Brown, OG FBN (HM) 1998 Louis Hampton, DL FBN (HM) 1998 Louis Hampton, DL FBN (HM) 1997 Ben Fricke, C FWAA, AP, 1997 TSN (2nd), FN(HM) 1996 Antowain Smith, TB FBN (HM) 1995 Jimmy Herndon, OT CS (3rd), 1994 Billy Milner, OT FBN (HM) 1993 Ryan McCoy, LB UPI (3rd) 1994 Darrell Clapp, OT AP (HM) 1995 Darrell Clapp, OT AP (HM) 1996 Steve Harris, DB FBN (HM) 1997 Steve Harris, DB FBN (HM) 1998 Sherman Smith, WR FBN (HM) 1990 David Klingler, QB FBN (HM) 1991 Roman Anderson, PK FBN (HM) 1991 Roman Anderson, PK FBN (HM) 1990 David Klingler, QB AP (3rd) 1991 Roman Anderson, PK FBN (HM) 1990 David Klingler, QB AP (3rd) 1991 Roman Anderson, PK FBN (HM) 1990 Roman Anderson, PK FBN (HM) 1991 Roman Anderson, PK FBN (HM) 1991 Roman Anderson, PK FBN (HM) 1991 Roman Anderson, PK FBN (HM) 1992 Reggie Burnette, LB FBN (HM) 1993 FBN (HM) 1994 Reggie Burnette, LB FBN (HM) 1995 FBN (HM) 1996 FBN (HM) 1997 FBN (HM) 1998 FBN (HM) 1999 FBN (HM) 1999 FBN (HM) 1999 FBN (HM) 1999 FBN (HM) 1990 FBN (HM) 1991 FBN (HM) 1991 FBN (HM) 1991 FBN (HM) 1993 FBN (HM) 1995 FBN (HM) 1996 FBN (HM) 1997 FBN (HM) 1998 FBN (HM) 1999 FBN (HM) 1990 FBN (HM)				
2000 Wayne Rogers, LB FBN (HM) 1999 Greg Brown, OG FBN (HM) Ketric Sanford, RB FBN (HM) 1998 Louis Hampton, DL FBN (HM) Jerrian James, WR CS (HM) Ketric Sanford, RB CS (HM) 1997 Ben Fricke, C FWAA, AP, TSN (2nd), FN(HM) 1996 Antowain Smith, TB FBN (HM) 1995 Jimmy Herndon, OT CS (3rd), UPI (HM) 1994 Billy Milner, OT FBN (HM) 1998 Ryan McCoy, LB UPI (3rd) 1999 Darrell Clapp, OT AP (HM) Freddie Gilbert, WR FBN (HM) Steve Harris, DB FBN (HM) Jimmy Klingler, QB FBN (HM) Sherman Smith, WR FBN (HM) Sherman Smith, WR FBN (HM) Jason Youngblood, OG FBN (HM) 1991 Roman Anderson, PK FBN (HM) Marcus Grant, WR FBN (HM) 1990 David Klingler, QB AP (3rd) Manny Hazard, WR Roman Anderson, PK FBN (HM) Reggie Burnette, LB FBN (HM) Mike Gisler, OG FBN (HM)				
1999 Greg Brown, OG Ketric Sanford, RB FBN (HM) 1998 Louis Hampton, DL Jerrian James, WR Ketric Sanford, RB CS (HM) 1997 Ben Fricke, C FWAA, AP, 1996 Antowain Smith, TB FBN (HM) 1995 Jimmy Herndon, OT CS (3rd), 1994 Billy Milner, OT FBN (HM) 1993 Ryan McCoy, LB UPI (3rd) 1992 Darrell Clapp, OT AP (HM) 1993 Freddie Gilbert, WR Freddie Gilbert, WR Steve Harris, DB FBN (HM) 1990 Sherman Smith, WR Sherman Smi				
Ketric Sanford, RB FBN (HM) 1998 Louis Hampton, DL FBN (HM) Jerrian James, WR CS (HM) 1997 Ben Fricke, C FWAA, AP, TSN (2nd), FN(HM) 1996 Antowain Smith, TB FBN (HM) 1995 Jimmy Herndon, OT CS (3rd), UPI (HM) 1994 Billy Milner, OT FBN (HM) 1993 Ryan McCoy, LB UPI (3rd) 1992 Darrell Clapp, OT AP (HM) Freddie Gilbert, WR FBN (HM) Steve Harris, DB FBN (HM) Jimmy Klingler, QB FBN (HM) Ryan McCoy, LB FBN (HM) Sherman Smith, WR FBN (HM) Jason Youngblood, OG FBN (HM) 1991 Roman Anderson, PK FBN (HM) Marcus Grant, WR FBN (HM) 1990 David Klingler, QB AP (3rd) Manny Hazard, WR FBN (HM) Reggie Burnette, LB FBN (HM) Mike Gisler, OG FBN (HM)				
1998 Louis Hampton, DL Jerrian James, WR Ketric Sanford, RB CS (HM) Ketric Sanford, RB CS (HM) 1997 Ben Fricke, C FWAA, AP, TSN (2nd), FN(HM) 1996 Antowain Smith, TB FBN (HM) 1995 Jimmy Herndon, OT CS (3rd), UPI (HM) 1994 Billy Milner, OT FBN (HM) 1993 Ryan McCoy, LB UPI (3rd) 1994 Darrell Clapp, OT FREddie Gilbert, WR Freddie Gilbert, WR Steve Harris, DB FBN (HM) Jimmy Klingler, QB FBN (HM) Ryan McCoy, LB Sherman Smith, WR Jason Youngblood, OG FBN (HM) 1991 Roman Anderson, PK Marcus Grant, WR FBN (HM) 1990 David Klingler, QB Roman Anderson, PK Reggie Burnette, LB ROMAN Mike Gisler, OG FBN (HM) Mike Gisler, OG FBN (HM)	1,,,,			
Jerrian James, WR Ketric Sanford, RB CS (HM) 1997 Ben Fricke, C TSN (2nd), FN(HM) 1996 Antowain Smith, TB FBN (HM) 1995 Jimmy Herndon, OT CS (3rd), UPI (HM) 1994 Billy Milner, OT FBN (HM) 1993 Ryan McCoy, LB UPI (3rd) 1992 Darrell Clapp, OT Freddie Gilbert, WR Steve Harris, DB FBN (HM) Steve Harris, DB FBN (HM) Jimmy Klingler, QB FBN (HM) Ryan McCoy, LB Sherman Smith, WR Jason Youngblood, OG FBN (HM) 1991 Roman Anderson, PK Marcus Grant, WR FBN (HM) 1990 David Klingler, QB ROMAN HAZARD, WR Reggie Burnette, LB FBN (HM) Reggie Burnette, LB FBN (HM) Mike Gisler, OG FBN (HM)	1998	Louis Ham	pton. DL	
Ketric Sanford, RB CS (HM) 1997 Ben Fricke, C FWAA, AP, TSN (2nd), FN(HM) 1996 Antowain Smith, TB FBN (HM) 1995 Jimmy Herndon, OT CS (3rd), UPI (HM) 1994 Billy Milner, OT FBN (HM) 1993 Ryan McCoy, LB UPI (3rd) 1992 Darrell Clapp, OT Freddie Gilbert, WR Steve Harris, DB FBN (HM) Steve Harris, DB FBN (HM) Ayan McCoy, LB FBN (HM) Sherman Smith, WR Jason Youngblood, OG FBN (HM) 1991 Roman Anderson, PK Marcus Grant, WR ROMANN Hazard, WR ROMANN HAZARD, WR Reggie Burnette, LB FBN (HM) Mike Gisler, OG FBN (HM)				
1997 Ben Fricke, C FWAA, AP, TSN (2nd), FN(HM) 1996 Antowain Smith, TB FBN (HM) 1995 Jimmy Herndon, OT CS (3rd), UPI (HM) 1994 Billy Milner, OT FBN (HM) 1993 Ryan McCoy, LB UPI (3rd) 1992 Darrell Clapp, OT AP (HM) Freddie Gilbert, WR FBN (HM) Steve Harris, DB FBN (HM) Jimmy Klingler, QB FBN (HM) Sherman Smith, WR FBN (HM) Sherman Smith, WR FBN (HM) Jason Youngblood, OG FBN (HM) 1991 Roman Anderson, PK FBN (HM) Marcus Grant, WR FBN (HM) 1990 David Klingler, QB AP (3rd) Manny Hazard, WR Roman Anderson, PK FBN (HM) Reggie Burnette, LB FBN (HM) Mike Gisler, OG FBN (HM)				CS (HM)
TSN (2nd), FN(HM) 1996 Antowain Smith, TB FBN (HM) 1995 Jimmy Herndon, OT CS (3rd),	1997		, C	FWAA, AP,
1995 Jimmy Herndon, OT CS (3rd), UPI (HM) 1994 Billy Milner, OT FBN (HM) 1993 Ryan McCoy, LB UPI (3rd) 1992 Darrell Clapp, OT AP (HM) Freddie Gilbert, WR Steve Harris, DB FBN (HM) Jimmy Klingler, QB FBN (HM) Ryan McCoy, LB FBN (HM) Ason Youngblood, OG FBN (HM) 1991 Roman Anderson, PK Marcus Grant, WR FBN (HM) 1990 David Klingler, QB AP (3rd) Manny Hazard, WR Roman Anderson, PK FBN (HM) Reggie Burnette, LB FBN (HM) Mike Gisler, OG FBN (HM)			TSN	(2nd), FN(HM)
1994 Billy Milner, OT FBN (HM) 1993 Ryan McCoy, LB UPI (3rd) 1992 Darrell Clapp, OT AP (HM) Freddie Gilbert, WR FBN (HM) Steve Harris, DB FBN (HM) Jimmy Klingler, QB FBN (HM) Ryan McCoy, LB FBN (HM) Sherman Smith, WR FBN (HM) Jason Youngblood, OG FBN (HM) 1991 Roman Anderson, PK Marcus Grant, WR FBN (HM) 1990 David Klingler, QB AP (3rd) Manny Hazard, WR ROman Anderson, PK Reggie Burnette, LB FBN (HM) Mike Gisler, OG FBN (HM)				FBN (HM)
1994 Billy Milner, OT FBN (HM) 1993 Ryan McCoy, LB UPI (3rd) 1992 Darrell Clapp, OT AP (HM) Freddie Gilbert, WR FBN (HM) Steve Harris, DB FBN (HM) Jimmy Klingler, QB FBN (HM) Ryan McCoy, LB FBN (HM) Sherman Smith, WR Jason Youngblood, OG FBN (HM) Marcus Grant, WR FBN (HM) 1990 David Klingler, QB Manny Hazard, WR Roman Anderson, PK ROMAN Reggie Burnette, LB FBN (HM) Reggie Burnette, LB FBN (HM) Mike Gisler, OG FBN (HM)	1995	Jimmy He	rndon, OI	
1993 Ryan McCoy, LB 1992 Darrell Clapp, OT Freddie Gilbert, WR Steve Harris, DB Jimmy Klingler, QB Ryan McCoy, LB Sherman Smith, WR Jason Youngblood, OG 1991 Roman Anderson, PK Marcus Grant, WR Manny Hazard, WR Roman Anderson, PK Reggie Burnette, LB Mike Gisler, OG FBN (HM)	1004	Dilly Miles	ou OT	
1992 Darrell Clapp, OT AP (HM) Freddie Gilbert, WR FBN (HM) Steve Harris, DB FBN (HM) Jimmy Klingler, QB FBN (HM) Sherman Smith, WR FBN (HM) Jason Youngblood, OG FBN (HM) 1991 Roman Anderson, PK FBN (HM) Marcus Grant, WR FBN (HM) 1990 David Klingler, QB AP (3rd) Manny Hazard, WR Roman Anderson, PK FBN (HM) Reggie Burnette, LB FBN (HM) Mike Gisler, OG FBN (HM)				LDIA (LIMI)
Freddie Gilbert, WR Steve Harris, DB Jimmy Klingler, QB Ryan McCoy, LB Sherman Smith, WR Jason Youngblood, OG FBN (HM) 1991 Roman Anderson, PK Marcus Grant, WR FBN (HM) 1990 David Klingler, QB Manny Hazard, WR Roman Anderson, PK Reggie Burnette, LB Mike Gisler, OG FBN (HM) FBN (HM) FBN (HM) FBN (HM) FBN (HM)				ΔD (HW)
Steve Harris, DB Jimmy Klingler, QB FBN (HM) Ryan McCoy, LB FBN (HM) Sherman Smith, WR Jason Youngblood, OG FBN (HM) 1991 Roman Anderson, PK Marcus Grant, WR FBN (HM) 1990 David Klingler, QB AP (3rd) Manny Hazard, WR Roman Anderson, PK Reggie Burnette, LB FBN (HM) Mike Gisler, OG FBN (HM)	1772			FRN (HM)
Jimmy Klingler, QB Ryan McCoy, LB Sherman Smith, WR Jason Youngblood, OG FBN (HM) 1991 Roman Anderson, PK Marcus Grant, WR FBN (HM) 1990 David Klingler, QB Manny Hazard, WR Roman Anderson, PK Reggie Burnette, LB KHM) Mike Gisler, OG FBN (HM) FBN (HM) FBN (HM) FBN (HM)				FBN (HM)
Ryan McCoy, LB Sherman Smith, WR Jason Youngblood, OG 1991 Roman Anderson, PK Marcus Grant, WR PSN (HM) 1990 David Klingler, QB Manny Hazard, WR Roman Anderson, PK Roggie Burnette, LB Mike Gisler, OG FBN (HM) FBN (HM) FBN (HM)				FBN (HM)
Sherman Smith, WR Jason Youngblood, OG 1991 Roman Anderson, PK Marcus Grant, WR FBN (HM) 1990 David Klingler, QB Manny Hazard, WR Roman Anderson, PK Reggie Burnette, LB Mike Gisler, OG FBN (HM)				
1991 Roman Anderson, PK FBN (HM) Marcus Grant, WR FBN (HM) 1990 David Klingler, QB AP (3rd) Manny Hazard, WR AP (3rd) Roman Anderson, PK FBN (HM) Reggie Burnette, LB FBN (HM) Mike Gisler, OG FBN (HM)				FBN (HM)
1991 Roman Anderson, PK FBN (HM) Marcus Grant, WR FBN (HM) 1990 David Klingler, QB AP (3rd) Manny Hazard, WR AP (3rd) Roman Anderson, PK FBN (HM) Reggie Burnette, LB FBN (HM) Mike Gisler, OG FBN (HM)		Jason You	ngblood, 00	FBN (HM)
1990 David Klingler, QB AP (3rd) Manny Hazard, WR AP (3rd) Roman Anderson, PK FBN (HM) Reggie Burnette, LB FBN (HM) Mike Gisler, OG FBN (HM)	1991			
Manny Hazard, WR AP (3rd) Roman Anderson, PK FBN (HM) Reggie Burnette, LB FBN (HM) Mike Gisler, OG FBN (HM)	1000	Marcus Gr	ant, WK	FRN (HW)
Roman Anderson, PK FBN (HM) Reggie Burnette, LB FBN (HM) Mike Gisler, OG FBN (HM)	1990	David Klin	gier, QB	
Reggie Burnette, LB FBN (HM) Mike Gisler, OG FBN (HM)				
Mike Gisler, OG FBN (HM)				FRN (HM)
				FRN (HM)
,,				
		,	. , = :	()

Bill	Yeoman	Tied with	Texas Tech
	l Lahar	North	Texas
Ha	l Lahar	North	Texas
	l Meek	Tulsa, Oklal	homa State
Clv	de Lee	Tu	
	Jason Jessi		FBN (HM)
	Jerry Parks		FBN (HM)
	Ryan McCo		FBN (HM)
1989		therspoon, RI	ONSENSUS
1707	Manny Haz		P, FBN (2nd)
	Chuck Wea	therspoon, RI	
	Craig Vease		TSN
	Cornelius P	rice, CB	TSN (2nd)
	Joey Banes		TSN (HM)
	Byron Forsy	ythe, C	TSN (HM)
	Kimble And		TSN (HM)
	Alfred Ogle	esby, DT	TSN (HM)
4000	Alton Mon	tgomery, S	AP (HM)
1988	Jason Phi		ONSENSUS
	Johnny Jac	KSOII, DB	AP (2nd), TSN (2nd)
	James Dixo	n WR	TSN (2110)
	Jailles Dixu	,, vvit	AP (HM)
	Chuck Weat	herspoon, SB	TSN (2nd),
	chack freat		AP (HM)
	Glenn Mon	tgomery, DT	AP (HM),
			TSN (HM)
		e, QB AP (HM	
	Joey Banes		AP (HM)
	Byron Forsy		AP (HM)
	Lamar Lath		AP (HM) AP (HM)
1987	Jason Phill	tgomery, DB	UPI (HM)
1707	Johnny Jac	kson DR	UPI (HM)
1986	Gary McGu	ire, LB	AP (HM)
1985	Carl Hilton	, TE	AP (HM)
	Todd Schop	pe, C	AP (HM)
1984	Carl Hilton	, TE	TSN
	Audrey Mc		AP (HM)
	T.J. Turner,	VD/HV	TSN (2nd), N), UPI (HM)
1982	Maceo Fife	r OT	UPI (2nd)
.,,,,	Weedy Har		AP (HM)
	T.J. Turner,	DT	FBN (Fr.)
1981	Maceo Fife	r, OT AP (2nd	d), UPI (HM)
	Mark Ford,	TE AP (HN	л), UPI (НМ)
	Butch LaCr		AP (HM)
	Terry Monr		AP (HM)
1980	Grady Turn		AP (HM) CONSENSUS
1700	Hosea Taylo		AMP, FWAA,
		2nd), NEA (2n	
	Steve Brad		AP (HM)
	Lonell Phe		AP (HM)
	Randy Swis	sher, C	AP (HM)
1979	David Hode	ge, LB KO	D, AP (2nd),
		FBN (2nd	d), TSN (HM)
	Melvin Jon		CAMP, FBN,
	AP ((3rd), UPI (HM	1), ISN (HM)
	Hosea Taylo	or, VI NE	A, UPI (HM),
1978	Willis Adar	ns WR	TSN (HM) TSN (HM)
19/0	vviiiis Audi	IIS, VVIN	(ואום) אוכו

	Elvis Bradley, DB TSN (HM)
	Chuck Brown, C AP (3rd)
	Danny Davis OR AP (HM) TSN (HM)
	David Hodge, LB AP (HM), TSN (HM)
	Hosea Taylor, DT AP (HM), TSN (HM)
	Hosea Taylor, DT AP (HM), TSN (HM) Dennis Greenawalt, OG AP (HM) Emmett King, RB AP (HM)
	Emmett King, RB AP (HM)
1977	Don Bass, WR AP (HM), UPI (HM),
	TSN (HM)
	Alois Blackwell, RB TSN (HM)
	Chuck Brown, C AP (HM)
	Anthony Francis, DB AP (HM), UPI
4076	(HM), TSN (HM)
1976	Wilson Whitley, DT CONSENSUS
	Don Bass, TE AP (HM) Val Belcher, OG AP (HM), UPI (HM),
	TSN (HM)
	Alois Blackwell, RB TSN (HM)
	Danny Davis, QB AP (HM), TSN (HM)
	Anthony Francis, DB AP (HM), UPI
	(HM), TSN (HM)
	Vincent Greenwood, DE AP (HM)
1974	Robert Giblin, DB KOD, Time,
	AP (HM), UPI (HM), TSN (HM)
	John Housman, RB AP (HM)
	Mack Mitchell, DE Time, AP (2nd)
1973	Robert Giblin, DB AP (HM)
1071	Deryl McGallion, LB AP (3rd)
1971	Robert Newhouse, RB AP (2nd) Rilev Odoms, TE TSN
1970	Riley Odoms, TE TSN CONSENSUS
1770	Charlie Hall, LB AP (3rd)
	Richard Harrington, DB AP (HM)
1969	Bill Bridges, OG CONSENSUS
	Jim Strong, RB AP (2nd)
	Elmo Wright, WR AP (2nd),
	UPI (2nd)
	Jerry Drones, DE AP (HM)
1000	Glenn Graef, LB AP (HM)
1968	Paul Gipson, FB AFCA, AP (2nd), TSN (2nd)
	Johnny Peacock, DB AP (3rd)
	Elmo Wright, WR AP (HM)
1967	Rich Stotter, OG CONSENSUS
	Greg Brezina, LB Sports Extra
	Paul Gipson, FB AP (2nd)
	Ken Hebert, SE Look,
	Sports Extra, AP (HM)
	Warren McVea, RB Sports Extra,
4044	UPI (2nd), AP (HM)
1966	Warren McVea, RB UPI (HM)
	Dick Post, RB AP (HM) Ken Hebert, SE AP (HM)
1958	Ken Hebert, SE AP (HM) Hogan Wharton, T FWAA, AP (HM)
1730	Bob Borah, E AP (HM)
1952	J.D. Kimmel, DT AP,
	Chicago Tribune (HM)
	Paul Carr AP (HM),
40	Chicago Tribune (HM)

AP - Associated Press; UPI - United Press International; TSN - The Sporting News; FBN – Football News; FWAA – Football Writer's Association of America; KOD – Kodak; CAMP – Walter Camp; Time Time Magazine; AFCA – American Football Coaches Association; CS — College Sports Magazine; PSM — Phil Steele's College Football Magazine; CFN — College Football News; FN — Football News; NEA — Newpaper Editors Association; LOOK — Look Magazine; CBS/247 – CBS/247Sports ; **PFF**– Pro Football Focus.

Paul Carr, LB

Vic Hampel, OE Buck Miller, OT

Gene Shannon, RB

Consensus All-Americans in **bold**

Finalist

PSM, FWAA, CBS/247 (1st); PFF (3rd)

JIM THORPE AWARD

RAY GUY AWARD

ALL-AMERICANS First Team unless noted

2019 Dane Roy, P

2020 Marcus Jones, Ret.

Adrian McDonald, S Semifinalist

AP (HM) AP (HM)

AP (HM) AP (HM)

2021 SEASON

COACHING STAFF

Ħ

COUGARS

SEASON REVIEW

HONOR ROLL

DIVISION I-A NATIONAL COACH OF THE	VE	ΔR

2006 Art Briles SportExe

NATIONAL FIRST-YEAR COACH OF THE YEAR

FWAA 2015 Tom Herman

BEAR BRYANT COACH OF THE YEAR

2015 Tom Herman **Finalist**

EDDIE ROBINSON COACH OF THE YEAR

2015 Tom Herman **Finalist**

CHRIS SAILER KICKING & RUBIO LONG SNAPPING ALL-AMERICANS

Nolan Frese 3rd 2015

NATIONAL FRESHMAN of the YEAR

2016 Ed Oliver, DT

FRESHMAN ALL-AMERICANS First Team unless noted

	i ii st i caiii t	1111633 1	ioteu
2016	Ed Oliver, DT	FW	IAA, Scout.com
		USA TO	DAY, ESPN.com
2015	Will Noble, C	FW	AA, Scout.com
		USA TO	DAY, ESPN.com
2013	John O'Korn, O	(B	Athlon (3rd)
2012	Trevon Stewar	t, DB	FWAA, SN
2011	Rowdy Harper	, OL	PSM (2nd)
			CFN (HM)
	Derrick Matth	ews, LB	PSM (2nd)

ACADEMIC ALL-AMERICANS

CFN (HM)

1988	Keith Jenkins, DE
1977	Kevin Rollwage, OT
1976	Kevin Rollwage, OT
	Mark Mohr, CB
1969	Elmo Wright, WR
1968	Chuck Odom, OT
1967	Rich Stotter, OG
1964	Horst Paul, E

CONFERENCE COACH of the YEAR

2015	Tom Herman (Co)	American
2011	Kevin Sumlin	C-USA
2009	Kevin Sumlin	C-USA
2006	Art Briles	C-USA
1996	Kim Helton	C-USA

CONFERENCE MOST VALUABLE PLAYER

2011	Case Keenum, QB	C-USA
2009	Case Keenum, QB	C-USA

CONFERENCE OFFENSIVE PLAYER of the YEAR

2011	Patrick Edwards, WR	C-USA
2008	Case Keenum, QB	C-USA
2006	Kevin Kolb, QB	C-USA
1996	Antowain Smith, RB	C-USA
1990	David Klingler, QB	SWC
1989	André Ware, QB	SWC
1987	Jason Phillips, WR	SWC

1978	Danny Davis, QB	SWC
CONFERENCE DEFENSIVE PLAYER of the YEAR		

2017	Ed Oliver, DL	American
2008	Phillip Hunt, DE	C-USA
2000	Wayne Rogers (Co), LB	C-USA

CONFERENCE SPECIAL TEAMS PLAYER OF THE YEAR

2019	Dane Roy, P (Co)	American
2013	Demarcus Ayers, KR	American

CONFERENCE NEWCOMER of the YEAR

01 till 12/111		
2011	D.J. Hayden, CB	C-USA
2009	James Cleveland, WR	C-USA

CONFERENCE OFFENSIVE NEWCOMER of the YEAR

1991	Freddie Gilbert,WR	SWC
	(Houston Post, Fort Worth Star	-Telegram)
1989	Manny Hazard, WR	SWC

CONFERENCE DEFENSIVE NEWCOMER of the YEAR

1988	Alton Montgomery, SS	SWC

CONFERENCE BACK of the YEAR

1955 Curley Johnson, RB	MVC
-------------------------	-----

CONFERENCE OFFENSIVE LINEMAN of the YEAR

1978	Chuck Brown (DTH), C	SWC
1958	Hogan Wharton, T	MVC
1957	Hogan Wharton, T	MVC
	DTH — Dallas Time Herald	

CONFERENCE **ROOKIE of the YEAR**

2016 Ed Oliver, DT Ameri	can
---------------------------------	-----

CONFERENCE FRESHMAN of the YEAR

2013	John O'Korn, QB	American
2009	Charles Sims, RB	C-USA
2008	Bryce Beall, RB	C-USA
2007	Case Keenum, QB	C-USA
2003	Kevin Kolb, QB	C-USA
1997	Jason McKinley, QB	C-USA
1996	Ketric Sanford, RB	C-USA

SOUTHWEST CONFERENCE

	ALL-DECADE LEAM
1980s	André Ware, QB
	Jason Phillips, WR
1970s	Wilson Whitley, DL

SOUTHWEST CONFERENCE PLAYER of the DECADE

1980s	André Ware, QB
1970s	Wilson Whitley, DL

SOUTHWEST CONFERENCE **POST-WAR ALL-TIME TEAM** (Texas Football Magazine)

Wilson Whitley, DL

BILL WILLIS AWARD

Ed Oliver, DL 2016

COLUMBUS TOUCHDOWN CLUB PLAYER of the YEAR

1990	David Klingler, QB
1970	Flmo Wright WR

DANA X. BIBLE AWARD

(pres	ented by	Texas	Football	Magazine)
978	Danny	Davis.	OB	

1978	Danny Davis, QB	
1971	Robert Newhouse, RB	

HOUSTON CHRONICLE PLAYER of the YEAR

1971	Robert Newhouse, RB
1969	Bill Bridges, OG
1966	Dick Post, RB

HOUSTON POST MOST VALUABLE PLAYER

	IOSI TALUADEL I LA
1989	André Ware, QB
1978	Danny Davis, QB
1976	Wilson Whitley, DT

FORT WORTH KIWANIS CLUB SPORTSMANSHIP AWARD

1991	David Klingler, QE
1978	Danny Davis, QB

WASHINGTON TOUCHDOWN CLUB PLAYER of the YEAR

1990	David Klingler, QB (Offensive)
1989	André Ware, QB (Offensive)
1976	Wilson Whitley, DT (Defensive)

NFLPA COLLEGIATE BOWL

2017	Cameron Malveaux, DL
	Greg Ward Jr., WR
	Brandon Wilson, DB
2016	Elandon Roberts, LB

BLUE-GRAY ALL-STAR GAME

	OF GUAL VEF STAN GAME
2000	Jason McKinley, QB
1999	Mike Green, FB
1998	Wilbert Brown, OL
	Patterson Owens, DL
1997	Leonta Rheams, DT
1995	Jimmy Herndon, OT
	Dedric Mathis, DB
1994	Billy Milner, OT
1993	Allen Aldridge, LB
	Ryan McCoy, LB
1992	Jason Youngblood, OG
1991	Roman Anderson, PK
	John Brown III, WR
1990	Reggie Burnette, LB
	Manny Hazard, WR
	Chuck Weatherspoon, RB
1989	Craig Veasey, DE

	T. J. Turner, DT
1983	Maceo Fifer, OT
1970	Charles Ford, DB
	L. D. Rowden, DB
1968	Paul Gipson, RB
	Cliff Larson, DT
	Chuck Odom, OT
	Johnny Peacock, DB
1967	Greg Brezina, LB
	Bill Pickens, OG
1954	Jack Patterson, HB
1953	Bob Chuoke, T
	Buddy Gillioz, T
1952	John Carroll, T
	Vic Hampel, E

UIII A RAWI ALL-STAR GAMI

Frank James, G

HU	LA BOWL ALL-STAK GAME
2007	Willie Gaston, CB
	Will Gulley, S
	Marquay Love, DT
	Vincent Marshall, WR
2004	Rex Hadnot, OL
2000	Jason McKinley, QB
1999	Adriano Belli, DL
1997	Mike Parker, LB
1993	Ryan McCoy, LB
1991	Mike Gisler, OG
	David Klingler, QB
	John Brown III, WR
1990	Manny Hazard, WR
1989	Joey Banes, OT
	Alton Montgomery, SS
1988	Johnny Jackson, DB
1986	Carl Hilton, TE

	Dwyane Love, FB
1983	Maceo Fifer, OT
1982	Lonell Phea, SE
1981	Hosea Taylor, NG
1980	Sam Proctor, DE
1979	Chuck Brown, C

T. J. Turner, DT

Audrey McMillian, DB

Donald Jordan, RB

1985

1984

1978	Don Bass, TE
1977	Val Belcher, OT
	Wilson Whitley, DT
1976	Everett Little, OG

1270	Lverett Little, od
1975	Robert Giblin, DB
	Larry Keller, DE
	Mack Mitchell, DE
1974	Ken Baugh, OT

	Deryl McGallion, LB
1972	Robert Newhouse, Fl
1971	Elmo Wright, SE
1070	David Schnoidor OG

.,,,	Limb Tringing 3L
1970	David Schneider, OG
1969	Paul Gipson, FB
	Johnny Peacock, DB
1968	Ken Hebert, SE

	Warren McVea, RE
1967	Tom Beer, TE
1959	Hogan Wharton, T

Carl Hilton, TE 1985 Todd Schoppe, C

Alfred Oglesby, DT

Kimble Anders, RB

Alton Montgomery, SS



97



HONOR ROLL

S
22
¥
Щ
S
맺
\approx
·u

REESE'S SENIOR BOWL ALL-STAR GAME Marquez Stevenson, WR Grant Stuard, LB **Payton Turner** 2019 Josh Jones, OL 2018 Isaiah Johnson, CB 2017 Tyus Bowser, LB 2016 William Jackson, III, CB 2015 Joey Mbu,DL Donnie Avery, WR 2008 Kevin Kolb, QB 2007 1998 Patterson Owens, DL Delmonico Montgomery, DB Antowain Smith, RB Marcus Spriggs, OT 1995 Jimmy Herndon, OT 1994 Billy Milner, OT David Klingler, QB 1991 Chuck Weatherspoon, RB 1990 Reggie Burnette, LB 1989 Alton Montgomery, SS Todd Schoppe, C 1986 1985 Bryant Winn, LB Maceo Fifer, OT 1983 1982 Terry Monroe, DT Leonard Mitchell, DT 1981 Hosea Taylor, NG 1980 David Hodge, LB Melvin Jones, OT 1978 Alois Blackwell, RB 1975 Mack Mitchell, DE 1971 Riley Odoms, TE Paul Gipson, FB Johnny Peacock, DB Byron Beaver, DB 1962 1959 Jim Colvin, T Don Brown, HB 1958 Ken Pridgeon, HB 1952 Max Clark, HB 1950 **EAST-WEST SHRINE ALL-STAR GAME** 2018 Steven Dunbar, WR B.J. Singleton, DL 2017 Steven Taylor, LB 2015 Joey Mbu,DL 2014 Richie Leone, P 2009 Mark Hafner, TE Phillip Hunt, DE Sebastian Vollmer, OT Anthony Alridge, RB 2008 2002 Hanik Milligan, FS 2000 Wayne Rogers, LB 1999 Greg Brown, OG Manny Hazard, WR 1990 1989 Joey Banes, OT James Dixon, WR 1988 1980 Tommy Ebner, DB Melvin Jones, OT 1979 Willis Adams, SE 1977 Don Bass, TE 1972 David Bourquin, OT Puddin' Jones, FB Elmo Wright, SE 1970 Bill Cloud, OT

1967	Warren McVea, RB	
1958	Burr Davis, G	
1952	J. D. Kimmel, DT	
	GRIDIRON CLASSIC	
	ALL-STAR GAME	
2002	Orlando Iglesias, WR	
	Hamin Milligan, FS	
PAR	ADISE BOWL ALL-STAR (SAME
2005	Joe Clay, DT	
	Stephen Cucci, TE	
2003	Joffrey Reynolds, RB	
	Jesse Sowells, SS	
	Rufus Williams, OT	
	JAPAN ALL-STAR GAME	
1988	Jason Phillips, WR	
<u>1981</u>	Terald Clark, RB	
1980	Kenny Hatfield, DB/L	
	Garrett Jurgajtis, TE	
1979	Willis Adams, SE	
	Chuck Brown, C	
4000	Danny Davis, QB	
1977	Val Belcher, OT	
1076	Wilson Whitley, DT	
<u>1976</u>	Everett Little, OG	
	ALL-CONFERENCE	
Ameri	can Athletic Conference	
2020	Marcus Jones, Returns	1s1
	Grant Stuard, LB	1st
	Payton Turner, DE	2nc
	Braylon Jones, OL	HN
2010	Damarion Williams, CB	HN
2019	Marquez Stevenson, WR	1st
	Dane Roy, P Grant Stuard, S	1st 2nd
	Josh Jones, OL	2nc
2018	Ed Oliver, DT	1st
2010	Austin Robinson, LB	1st
	Marquez Stevenson, WR	1st
	D'Eriq King, QB	2nd
	Mason Denley, OL	HN
2017	Ed Oliver, DT	1s1
	D'Juan Hines, LB	1st
	Khalil Williams, S	2nc
	Steven Dunbar, WR	HN
	Terrell Williams, S	HN
2016	Steven Taylor, LB	1s1
	Howard Wilson, CB	1s1
	Ed Oliver, DL	1st
	Greg Ward Jr., QB	2nd
	Tyus Bowser, LB	2nd
	Brandon Wilson, CB Garrett Davis, S	2nd 2nd
	Linell Bonner, WR	HN
2015	Demarcus Ayers, WR	1st
_013	Demarcus Ayers, RS	1st
	Elandon Roberts, LB	1st
	Trevon Stewart, S	1st
	Alex Cooper, OT	2nd
	Greg Ward, Jr, QB	2nd
	Kenneth Farrow, RB	2nd
	B.J. Singleton DL	2nc
		_
	Steven Taylor, LB	2nd

Adrian McDonald, S

Will Noble, C

2nd

2014	Rowdy Harper, OG	1st
	Joey Mbu, DL	1st
	Adrian McDonald, S	1st
	Deontay Greenberry, WR	2nd 2nd
	Kenneth Farrow, RB Efrem Oliphant, LB	211d 2nd
	William Jackson, CB	2nd
2013	Deontay Greenberry, WR	1st
2013	Demarcus Ayers, KR	1st
	DeAnthony Sims, OT	2nd
	Zach McMillian, CB	2nd
	Trevon Stewart, FS	2nd
	Richie Leone, P	2nd
Confer	ence USA	
2012	Jacolby Ashworth, OL	1st
	Phillip Steward, LB	1st
	D.J. Hayden, CB	1st
	Richie Leone, P	1st
	Charles Sims, RB	2nd
	Brandon Hartson, LS	2nd
	Bryce Redman, OL	HM
	Derrick Mathews	НМ
	Zach McMillian	HM
	Matt Hogan	HM
2011	Case Keenum, QB	1st
	Charles Sims, RB	1st
	Chris Thompson, OL	1st
	Justin Johnson, TE	1st
	Patrick Edwards, WR	1st
	Sammy Brown, LB	1st 2nd
	Jacolby Ashworth, OL Tyron Carrier, WR	2nd
	Tyron Carrier, KR	2nd
	Marcus McGraw, LB	2nd
	D.J. Hayden, CB	2nd
	Patrick Edwards, PR	2nd
2010	Bryce Beall, RB	1st
	Patrick Edwards, WR	1st
	Chris Thompson, OL	1st
	Patrick Edwards, PR	2nd
	Marcus McGraw, LB	2nd
	Isaiah Thompson, OL	2nd
	James Cleveland, WR	HM
	Sammy Brown, LB	HM
2009	Case Keenum, QB	1st
	James Cleveland, WR	1st
	Tyron Carrier, KR	1st
	Jarve Dean, OL	2nd
	Patrick Edwards, WR	2nd
	Tyrell Graham, DL	2nd
	Marcus McGraw, LB	2nd
	Brandon Brinkley, DB	2nd
	Carl Barnett, OL	HM
	Chris Thompson, OL	HM
2000	Tyron Carrier, WR	HM 1-4
2008	Phillip Hunt, DE	1st
	Sebastian Vollmer, OT Tyron Carrier, WR	1st
	DOLLING ALLIER VVK	2nd
	•	Ind
	Kenneth Fontenette, S	2nd 2nd
	Kenneth Fontenette, S Mark Hafner, TE	2nd
	Kenneth Fontenette, S Mark Hafner, TE Case Keenum, QB	2nd 2nd
	Kenneth Fontenette, S Mark Hafner, TE Case Keenum, QB Bryce Beall, RB	2nd 2nd HM
	Kenneth Fontenette, S Mark Hafner, TE Case Keenum, QB	2nd 2nd

2007	Jeff Akeroyd, OT (HC &M)	1st
2007	Donnie Avery, WR (HC & M)	1st
	Phillip Hunt, DE (HC & M)	1st
	Anthony Alridge, RB (HC & N	
	Donnie Avery, KOR (HC & M)	
	Kenneth Fontenette, SS (HC &	
	Norbie Juist, LS (HC)	2nd
	Trent Allen, LB (HC)	НМ
	Ell Ash, DT (HC)	НМ
	Carl Barnett, C (HC)	НМ
	Michael Bloesch, OG (HC)	НМ
	Dustin Dickinson, OG (HC)	НМ
	Mark Hafner, TE (HC)	НМ
	Jeron Harvey, WR (HC)	НМ
	Case Keenum, QB (HC)	НМ
	T.J. Lawrence, K (HC)	НМ
	Brendan Pahulu, LB (HC)	НМ
	Rocky Schwartz, FS (HC)	НМ
	Chase Turner, P (HC)	НМ
	Sebastian Vollmer, OT (HC)	НМ
2006	Sterling Doty, C (HC & M)	1st
	Will Gulley, DB (HC & M)	1st
	Wade Koehl, OLB (HC)	1st
	Kevin Kolb, QB (HC & M)	1st
	Jeff Akeroyd, OL (HC & M)	2nd
	Anthony Alridge, RB (HC & N	
	Ben Bell, K (M)	2nd
	Willie Gaston, CB (HC)	2nd
	Phillip Hunt, DE (M)	2nd
	Marquay Love, NT (HC)	2nd
	Vincent Marshall, WR (HC & N	
	Trent Allen, ILB (HC & M)	3rd
	Donnie Avery, WR (HC & M)	3rd
	Jackie Battle, RB (HC & M)	3rd
	Dustin Dickinson, OL (M)	3rd
	Phillip Hunt, DE (HC)	3rd
	Marquay Love, NT (M)	3rd
2005	Ryan Gilbert, RB	1st
	Vincent Marshall, WR	1st
	Kade Lane, DE	2nd
	Kevin Kolb, QB	3rd
	SirVincent Rogers, OL	3rd
	David Douglas, OL	3rd
	Wake Koehl, LB	3rd
	Rocky Schwartz, DB	3rd
	Vincent Marshall, PR	3rd
2004	Joe Clay, DL	2nd
	Vincent Marshall, WR	2nd
2003	Rex Hadnot, OL	1st
	Brandon Middleton, WR	1st
	Joe Clay, DL	2nd
	Matt Mattox, OL	2nd
2002	Joffrey Reynolds, RB	1st
	Hanik Milligan, DB	1st
	Stephen Cucci, TE	2nd
	Rex Hadnot, OL	2nd
	Chris Redding, OL	2nd
	Orlando Iglesias, WR	2nd
2001		2nd
2001	Hanik Milligan, DB	ZIIU
2001	Hanik Milligan, DB Josh Lovelady, OT	1st

HONOR ROLL

1999	Greg Brown, OG	1st
	Kenny Hill, S	1st
	Mike James, S	1st
	Ketric Sanford, RB	1st
	Nikia Adderson, DL	2nd
	Josh Lovelady, OT	2nd
	Wayne Rogers, LB	2nd
1998	Ketric Sanford, RB	2nd
	Louis Hampton, DL	2nd
	Wilbert Brown, OL	2nd
	Mike James, DB	2nd
1997	Ben Fricke, C	1st
	Ketric Sanford, RB	2nd
	Sebastian Villarreal, K	2nd
1006	Leonta Rheams, DE	2nd
1996	Antowain Smith, RB	1st
	Chuck Clements, QB	1st
	Marcus Spriggs, OT Ben Fricke, C	1st 1st
	Delmonico Montgomery, CB	1st
	Damion Johnson, WR	1st
	Ketric Sanford, RB	2nd
	Charles West, WR	2nd
	Mike Parker, LB (HC)	2nd
Southw	vest Conference	ZIIU
1995	Jimmy Herndon, OT	1st
	Chuck Clements, QB	2nd
	Gerome Williams, FS (AAS)	2nd
1994	Jason Stoft, P	1st
	Jimmy Herndon, OT	2nd
	Billy Milner, OT	2nd
1993	Ryan McCoy, LB	1st
	Darrell Clapp, OL (HC)	1st
	Jimmy Herndon, OL (HP)	2nd
	John W. Brown, CB (HC, HP)	2nd
	Allen Aldridge, LB (HC)	2nd
1992	Ryan McCoy, LB	1st
	Sherman Smith, WR	1st
	Jason Youngblood, OG (FN)	1st
	Darrell Clapp, OT (FW, AP)	1st
	Jamie Mouton, PR (WTH)	1st
	Eric Blount, LB (HC)	2nd
	Freddie Gilbert, WR (HC)	2nd
	Jimmy Klingler, QB (AAS) Allen Aldridge, DE (HC)	2nd 2nd
	John W. Brown, DB (HC)	2nd
1991	Marcus Grant, WR	1st
1,,,,	Roman Anderson, PK	1st
	David Klingler, QB	2nd
	Mike Gisler, OL (AP)	2nd
	Freddie Gilbert, WR	2nd
	Ryan McCoy, LB (AAS)	2nd
	Charles Langston, P (HP, AP)	2nd
1990	David Klingler, QB	1st
	Chuck Weatherspoon, RB	1st
	Manny Hazard, WR	1st
	Roman Anderson, PK (DTH, FST)	
	Jason Jessup, OT (UPI, AAS)	1st
	Jerry Parks, DB (WTH)	1st
	Reggie Burnette, LB (AP, UPI)	2nd
	Tray Hooper, DT	2nd
	Leroy Truitt, OT (AAS)	2nd
	Eric Blount , LB (FST, WTH)	2nd

1989	André Ware, QB	1st
	Manny Hazard, WR	1st
	Chuck Weatherspoon, RB	1st
	Joey Banes, OT (AP)	1st
	Craig Veasey, DE	1st
	Alfred Oglesby, DT	1st
	Cornelius Price, DB	1st
	Alton Montgomery, DB (AP)	1st
	Kimble Anders, SB	2nd
	Byron Forsythe, C	2nd
	Mike Gisler, OG	2nd
	Mike Holley, OG	2nd
	Reggie Burnette, LB	2nd
	Chris Ellison, DB	2nd
	Roman Anderson, PK	2nd
1988		
1700	Jason Phillips, WR	1st
	James Dixon, WR	1st
	Johnny Jackson, DB	1st
	Glenn Montgomery, DT	1st
	Lamar Lathon, LB (AP)	2nd
	Chuck Weatherspoon, RB	2nd
	Alfred Oglesby, DT (UPI)	2nd
	Roman Anderson, PK (UPI)	2nd
	Joey Banes, OT (AP)	2nd
	Byron Forsythe, OG (AP)	2nd
	André Ware, QB (AP)	2nd
	Alton Montgomery, DB (AP)	2nd
1987	Jason Phillips, WR	1st
	Johnny Jackson, CB	1st
	Chip Browndyke, PK (UPI)	1st
	Gary McGuire, LB (AP)	1st
1006	Kimble Anders, RB (UPI)	2nd
1986	Gary McGuire, LB	1st
1985	Carl Hilton, TE	1st
	T. J. Turner, DT (UPI)	1st
	Todd Schoppe, C (AP)	2nd
1984	Raymond Tate, RB (AP)	2nd
1704	Audrey McMillian, DB (AP) T. J. Turner, DT	1st 1st
	DeWayne Bowden, DB (UPI)	2nd
	Mike Clendenen, PK	2nd
	Carl Hilton, TE	2nd
	Gerald Landry, QB	2nd
	Audrey McMillian, DB (UPI)	2nd
	Ray Rogers, OG Larry Shepherd, SE (UPI)	2nd
		2nd
	Raymond Tate, RB (AP)	2nd
1983	Bryant Winn, LB Donald Jordan, RB	2nd
1703	Eugene Lockhart, LB (UPI)	1st
	T. J. Turner, DT (AP)	2nd 2nd
1982	Weedy Harris, LB	1st
1702	Maceo Fifer, OT (UPI)	1st
	Calvin Eason, DB	2nd
	HAVIO KODERSOD WK	
	David Roberson, WR	2nd 2nd
	Reggie Vonner, DB (UPI)	2nd
1981	Reggie Vonner, DB (UPI) Dallas Wiggins, RB (UPI)	2nd 2nd
1981	Reggie Vonner, DB (UPI) Dallas Wiggins, RB (UPI) Mark Ford, TE	2nd 2nd 1st
1981	Reggie Vonner, DB (UPI) Dallas Wiggins, RB (UPI) Mark Ford, TE Maceo Fifer, OT	2nd 2nd 1st 1st
1981	Reggie Vonner, DB (UPI) Dallas Wiggins, RB (UPI) Mark Ford, TE Maceo Fifer, OT Butch LaCroix, DB	2nd 2nd 1st 1st 1st
1981	Reggie Vonner, DB (UPI) Dallas Wiggins, RB (UPI) Mark Ford, TE Maceo Fifer, OT Butch LaCroix, DB Terry Monroe, DT (AP)	2nd 2nd 1st 1st 1st 1st
1981	Reggie Vonner, DB (UPI) Dallas Wiggins, RB (UPI) Mark Ford, TE Maceo Fifer, OT Butch LaCroix, DB Terry Monroe, DT (AP) Grady Turner, LB (AP)	2nd 2nd 1st 1st 1st
1981	Reggie Vonner, DB (UPI) Dallas Wiggins, RB (UPI) Mark Ford, TE Maceo Fifer, OT Butch LaCroix, DB Terry Monroe, DT (AP) Grady Turner, LB (AP) Lonell Phea, SE	2nd 2nd 1st 1st 1st 1st 1st
1981	Reggie Vonner, DB (UPI) Dallas Wiggins, RB (UPI) Mark Ford, TE Maceo Fifer, OT Butch LaCroix, DB Terry Monroe, DT (AP) Grady Turner, LB (AP)	2nd 2nd 1st 1st 1st 1st 2nd

1980	Leonard Mitchell, DT	1st
	Lonell Phea, SE	2nd
	Jack Faniel, G	2nd
	Steve Bradham, LB	2nd
	Randy Swisher, C (AP)	2nd
	Hosea Taylor, NG (AP)	2nd
1979	Dennis Greenawalt, OG (UPI)	1st
	David Hodge, LB	1st
	Melvin Jones, OT	1st
	Leonard Mitchell, DT (AP)	1st
	Robert Oglesby, NG	1st
	Hosea Taylor, DT	1st
	Elvis Bradley, DB	2nd
	Terald Clark, RB	2nd
	Robert Jones, OT (WTH)	2nd
	Donnie Love, DB	2nd
	Garrett Jurgajtis, TE	2nd
1070	Willia Adams CF (DMN)	
1978	Willis Adams, SE (DMN)	1st
	Chuck Brown, C	1st
	Danny Davis, QB (AP)	1st
	Dennis Greenawalt, OG	1st
	David Hodge, LB	1st
	Melvin Jones, OT (WTH)	1st
	Randy Love, RB (WTH)	1st
	Emmett King, RB (AP)	1st
	Hosea Taylor, DT (AP)	1st
	Elvis Bradley, DB	2nd
	Danny Davis, QB (UPI)	2nd
	Alton Harvey, DE (DTH)	2nd
1977		
19//	Don Bass, TE	1st
	Chuck Brown, C	1st
	Anthony Francis, DB	1st
	Reid Hansen, DE	1st
	Kevin Rollwage, OT	1st
	Alois Blackwell, RB	2nd
1976	Val Belcher, OT	1st
1970		
	Anthony Francis, DB	1st
	Paul Humphreys, LB	1st
	Wilson Whitley, DT	1st
	Alois Blackwell, RB	2nd
	Robert Oglesby, NG	2nd
Missou	ri Valley	
1959	Jim Colvin, T	1st
1737	Jim Windham, G	1st
	Howard Evans, C	1st
	Randall Dorsett, E	1st
1958	Burr Davis, G	1st
	Bob Borah, E	1st
	Hogan Wharton, T	1st
1957	Burr Davis, G	1st
1757	Hogan Wharton, T	1st
4074	Harold Lewis, FB	1st
1956	Don Flynn, QB	1st
	Don Caraway, FB	1st
	Dalva Allen, T	1st
	Rudy Spitzenberger, G	1st
1955	Jimmy Dickey, QB	1st
	Curley Johnson, FB	1st
1053	Lavell Isbell, T	1st
1953	Buddy Gillioz, T	1st
	Bob Chuoke, T	1st
1952	Vic Hampel, OE	1st
	Bob Chuoke, OG	1st
	S. M. Meeks, RB	1st
	I D Kimmel DT	1ct

J. D. Kimmel, DT

1st

	Buddy Gillioz, DT	1st
	Paul Carr, LB	1st
	Sam Hopson, DB	1st
	Jackie Howton, DB	1st
Gulf Co		
1951	Gene Shannon, RB	1st
	Buck Miller, OG	1st
	Paul Carr, LB	1st
	lvis Rister, DL	1st
	Chester Sugarek, DG	1st
Lone St	ar	
1950	Gene Shannon, RB	1st
	Max Clark, RB	1st
	Buck Miller, OG	1st
	John O'Hara, DB	1st
	Leo Van Haverbeke, LB	1st
1949	Cecil Towns, T	1st
	Bill Myers, G	1st
	Alan Neveux, QB	1st
	Aubrey Baker, FB	1st
1948	Cecil Towns, T	1st
1946	Charlie Manichia, QB	1st
	, ,	

HC — Head Coach's Poll; M — Media Poll; AAS — Austin-American Statesman; HP — Houston Post; FN — Football News; FST — Fort Worth Star Telegram; AP — Associated Press; WTH — Waco Tribune Herald; DTH — Dallas Times Herald; UPI — United Press International; DMN — Dallas Margina News Morning News

CONFERENCE USA

	CONFERENCE USA
	ALL-FRESHMAN TEAM
2012	Deontay Greenberry, WR
	Larry McDuffey, WR
	Trevon Stewart, DB
2011	Rowdy Harper, OL
	Eric Braswell, DL
	Derrick Mathews, LB
2010	Efrem Oliphant, LB
2009	Charles Sims, RB
	Phillip Steward, LB
	Matt Hogan, K
2008	Bryce Beall, RB
	Chris Thompson, OL
	Tyron Carrier, WR
	Marcus McGraw, LB
	Tyron Carrier, KR
	Tyron Carrier, PR
2007	Case Keenum, QB
	Loyce Means, DB
2006	Brandon Brinkley, DB
2005	Cody Pree, DL
	Phillip Hunt, DL
	Cody Lubojasky, LB
	Kenneth Fontenette, DB
	Ben Bell, K
2004	Byron Alfred, OL
	SirVincent Rogers, OL
	Donnie Avery, WR
	Rocky Schwartz, DB
2003	Kevin Kolb, QB
	Leonard Gibson, WR
	Marquay Love, DL
	Wade Koehl, LB
	Ricky Wilson, DB
	Ricky Wilson, KR



2002 Roy Swan, OL Matthew Bentley, DL 2001 Jermain Woodard, DL Al James, OL 2000 Josh Tubbs, DL Heard Robinson, DB 1999 Brandon Middleton, WR Ivan Fields, DB 1998 Jonathan Pritchett, TE Jeremy Griffith, DL Arthur Gissendanner, LB Jason Parker, DB Leif Penn, RS 1997 Jason McKinley, QB Josh Lovelady, OL Orlando Iglesias, WR Kendall Williams, WR NCAA POSTGRADUATE SCHOLARSHIP RECIPIENT 1998 Jason deGroot, WR COLLEGE FOOTBALL ASSOCIATION GOOD WORKS TEAM Brian Smelek, TE Chris Pezman, MLB 1992

	NAL FOOTBALL FOUNDATION MPSHIRE HONOR SOCIETY
2020	Kyle Porter, RB
	Payton Turner, DL
2019	Dane Roy, P
2018	Zach Vaughan, DE
2016	Tyler McCloskey, TE
2015	Logan Piper, P
2014	Kevin Forsch, OL
2013	Matt Hogan, K
2010	Brian Smelek, TE
	COSIDA CAPITAL ONE

ACADEMIC ALL-DISTRICT TEAM 2014 Logan Piper, P

WILLIAM V. CAMPBELL TROPHY 2018 Zach Vaugan, DE Semifinalist

Logan Piper, P Semifinalist

AME	RICAN ATHLETIC ALL-ACADEMI	
2020	Bubba Baxa	Davis Beal
	Atlias Bell	Jordan Boatman
	Derek Bowman	Mulbah Car
	Shane Creamer	Deondre Dansby
	Parker Eichenberg	er Jack Freeman
	Jacob Garza	Gavin Gately
	Dekalen Goodson	Ta'Zhawn Henry
	Hasaan Hypolite	Benil Johnson
	D'Anthony Jones	Marcus Jones
	T.J. Marshall	Sofian Massoud
	Donavan Mutin	Thabo Mwaniki
	Ugonna Nnanna	Mannie Nunnery
	Chidozie Nwanky	vo Ike Ogbogu
	Kyle Ramsey	Jake Ruiz
	Ken Savanah	Peyton Sawyer

Jeremy Singleton

	Ke'Andre Street Tre'Vonte Sylvester
	Laine Wilkins Damarion Williams
	Dalton Witherspoon
2019	Bo Alexander Brody Anderson
	Davis Beal Jordan Carmouche
	Jordan Cooper Jacob Daulong
	Jaylen Davis James Faminu
	James Fullbright Logan Holgorsen Benil Johnson Marcus Jones
	Sofian Massoud Donovan Mutin
	Ike Ogbogu Gio Pancotti
	Kyle Porter Kyle Ramsey
	Malik Robinson Jayce Rogers
	Colin Samuel Andrew Segovia
	Chandler Smith Jovanni Stewart Payton Turner Laine Wilkins
	Sedrick Williams
2018	Jacob Daulong Tariq Freeny
	Leroy Godfrey Payton Haslam
	Andy Igwe Melvin Larkins
	Jay Misra Donavan Mutin
	Will Noble Ike Ogbogu
	Payton Turner Darryl Robinson Dane Roy Andrew Segovia
	Chandler Smith Zach Vaughan
2017	Matthew Adams Patrick Carr
	Jacob Daulong Payton Haslam
	Mason McClendon Will Noble
	Ike Ogbogu Payton Pardee
	Dane Roy Andrew Segovia
2016	Chandler Smith Matthew Adams Kyle Allen
2010	Linell Bonner D'Juan Hines
	Chris Johnson Mason McClendon
	Cole Miller Payton Pardee
	Dane Roy Mason Tobola
2015	Zach Vaughan Linell Bonner Josh Burrell
2013	Linell Bonner Josh Burrell Colton Cerday Ty Cummings
	Ben Dew Khari Dotson
	Cedric Edwards Zach Faires
	D'Juan Hines Mason McClendon
	Tyler McCloskey Payton Pardee
	Logan Piper Adam Schulz
	Byron Simpson Keisland Smalls Zach Vaughan
2014	Markeith Ambles Linnell Bonner
	Jerard Carter Ty Cummings
	Ben Dew Khari Dotson
	Cameron Doubenmeier
	Kelechi Ejekam Nolan Frese
	Alvin Ibeabuchi Mason McClendon Tyler McCloskey Max Munoz
	Eric Parker Logan Piper
	Dylan Seibert Byron Simpson
	Rasheed Tynes Zachary Vaughan
2013	Kevin Forsch Austin Wilson
	Markeith Ambles Logan Piper
	Nolan Frese Casey Martin
	Dylan Seibert Demarcus Ayers Ty Cummings D'Juan Hines
	Tylor McClockov

COM	CONFERENC MISSIONER'S	E USA
2012	Jacob Abels	Chris Cermin
2012	Kevin Forsch	Nolan Frese
	Brandon Hartson	n Matt Hogan Justin Limbrick
	Zach Johnson	
	Mac Long	Avery Love
	Casey Martin	Adrian McDonald
	Chance Moser	Nicholas Nelson
	Austin Potter	Luke Stice
	Isaiah Sweeney	Jontrey Tillman
	Luke Tomas	Ronnie Williams
	Austin Wilson	Brandon Wilson
2011	Doug Winfield	' DI 'I' C
2011	Ameen Behbaha	' '
	Chris Cermin	Alex Cooper
	Austin Elrod	Earl Foster
	Nolan Frese	Matt Hogan
	Vernon Jefferies	Byron Johnson
	Zachary Johnson	
	Austin Lunsford	Casey Martin
	Joey Mbu	John McIntyre
	Bo Mosley	Joseph Nasser
	Ralph Oragwu	Logan Piper
	Charles Sims	Ronnie Williams
	Doug Winfield	Hunter Wylie
2010		Chadrick Colloway
	Jeremiah Farley	Kevin Forsch
	Rowdy Harper	Brandon Hartson
	James Jones	Taylor Jordan
	Case Keenum	Austin Lunsford
	John McIntyre	Zach McMillian
	Loyce Means	Marcus Moody
	David Piland	Nathan Ramirez
	Bryce Redman	Zeke Riser
	Matangi Tonga	Zachary Velliquette
	Patrick West	Ronnie Williams
	Doug Winfield	
2009	George Bamfo	Thomas Bates
	Chris Cermin	Tyler Cloud
	Kevin Forsch	Brandon Hartson
	Case Keenum	Miles Lacy
	John McIntyre	Loyce Means
	Fendi Onobun	Zeke Riser
	Brian Smelek	Jeremy Uluocha
	Ronnie Williams	Doug Winfield
2008	Gino Collins	Jake Ebner
	Billy Hartford	Brandon Hartson
	Case Keenum	John McIntyre
	Jordan Mannisto	Loyce Means
	Blake Patton	Brian Smelek
	Doug Winfield	
2007	Jordan Brown	Jake Ebner
	Jose Flores	Joseph Gonzales
	Billy Hartford	Casey Keenum
	Wade Koehl	Steven Maki
	Perry McDaniel	Tim Mercer
	,	atthew Tarbutton
2006	Blade Bassler	Jordan Brown
	Jake Ebner	James Fitch
	Joseph Gonzalez	
	Is as a sellen a	, martiold

James Hong

Steven Maki

Patrick Riley

Tyler McCloskey

HOUSTONFOOTBALL

	2005	Blade Bassler James Fitch Billy Hartford Wade Koehl	Jake Ebner Joseph Gonzalez Brian Hodges Drew Zoromsky			
JIM THORPE AWARD PLAYER of the WEEK						

Oct. 11, 2017 Terrell Williams

EARL CAMPBELL AWARD PLAYER of the WEEK

Greg Ward Jr. Dec. 1, 2015

MANNING AWARD STAR OF THE WEEK

Nov. 30, 2015 Greg Ward Jr. Greg Ward Jr. Oct. 5, 2015 **Sept. 14, 2015** Greg Ward Jr.

AUTONATION NATIONAL DEFENSIVE PLAYER of the WEEK

Nov. 17, 2015 Elandon Roberts

CONFERENCE PLAYERS

OF THE WEEK				
American Athletic Conference				
Nov. 16, 2020	Marcus Jones	ST		
Oct. 26, 2020	Dalton Witherspoor	n ST		
Oct. 12, 2020	Marquez Stevensor	Off.		
Nov. 25, 2019	Dane Roy	ST		
Oct. 21, 2019	Dane Roy	ST		
Sept. 9, 2019	Dalton Witherspoor	n ST		
Oct. 29, 2018	D'Eriq King	Off.		
Oct 22, 2018	Austin Robinson	Def.		
Oct. 22, 2018	D'Eriq King	Off.		
Oct. 15, 2018	Ed Oliver	Def.		
Sept. 10, 2018	D'Eriq King	Off.		
Sept. 3, 2018	Ed Oliver	Def.		
Nov. 27, 2017	Ed Oliver	Def.		
Oct. 30, 2017	D'Eriq King	Off.		
Oct. 9, 2017	Terrell Williams	Def.		
Sept. 18, 2017	Dane Roy	ST		
Sept. 11, 2017	Ed Oliver	Def.		
Nov. 21, 2016	Steven Taylor	Def.		
	Ty Cummings	ST		
Nov. 13, 2016	Dane Roy	ST		
Oct. 3 , 2016	Greg Ward Jr.	Off.		
Sept. 19, 2016	Greg Ward Jr.	Off.		
	Steven Taylor	Def.		
Sept. 5, 2016	Greg Ward Jr.	Off.		
	Brandon Wilson	ST		
Nov. 16, 2015	Elandon Roberts	Def.		
Nov. 2, 2015	Steven Taylor	Def.		
Oct. 19, 2015	Demarcus Ayers	ST		
Oct. 12, 2015	Greg Ward Jr.	Off.		
	Steven Taylor	Def.		
Oct. 5, 2015	Greg Ward Jr.	Off.		
Sept. 28, 2015	William Jackson, III	Def.		
Sept. 14, 2015	Greg Ward Jr.	Off.		

Chandler Smith JoVanni Stewart

D.J. Small

Brandon Wilson (Co) ST

Off.

Def.

ST

Kenneth Farrow

Steven Taylor

Kyle Bullard

Nov. 24, 2014

Oct. 20, 2014

Oct. 13, 2014

Wade Koehl

Tim Mercer

Harry Simon

Demario Williams Drew Zoromsky



HONOR ROLL

Nov. 25, 2013	Richie Leone	ST
Oct. 28, 2013	Trevon Stewart	Def.
Oct. 21, 2013	Derrick Mathews	Def.
Sept. 30, 2013	John O'Korn	Off.
Sept. 30, 2013	William Jackson	Def.
Sept. 30, 2013	Brandon Wilson	ST.
Sept. 9, 2013	Deontay Greenberr	
Sept. 2, 2013	Richie Leone	ST
	ference USA	
Oct. 29, 2012	D.J. Hayden	Def.
Oct. 15, 2012	Phillip Steward	Def.
000. 13, 2012	Matt Hogan	ST
Oct. 8, 2012	Charles Sims	Off.
Sept. 10, 2012	David Piland	Off.
Nov. 28, 2011	Case Keenum	Off.
1101. 20, 2011	Marcus McGraw	Def.
Nov. 21 2011	Sammy Brown	Def.
Nov. 14, 2011	Charles Sims	Off.
Oct. 31, 2011	Case Keenum	QB
000.31,2011	Tyron Carrier	ST
Oct. 10, 2011	Phillip Steward	Def.
Sept. 19, 2011	Case Keenum (Co)	Off.
Sept. 12, 2011	Patrick Edwards	Off.
Sept. 5, 2011	Case Keenum	Off.
Oct. 25, 2010	Sammy Brown	Def.
011127,2010	Tyron Carrier	ST
Sept. 27, 2010	Loyce Means	Def.
Sept. 13, 2010	Bryce Beall	Off.
Nov. 23, 2009	Case Keenum, QB	Off.
Nov. 9, 2009	Case Keenum, QB	Off.
,	Matt Hogan, K	ST
Nov. 2, 2009	Case Keenum, QB	Off.
,,	Fendi Onobun, TE	ST
Oct. 26, 2009	C.J. Cavness, LB	Def.
•	Tyron Carrier, WR	ST
Oct. 19, 2009	Case Keenum, QB	Off.
Oct. 12, 2009	Brandon Brinkley, DB	Def.
Sept. 28, 2009	Case Keenum, QB	Off.
•	David Hunter, DT	Def.
Sept. 14, 2009	Case Keenum, QB	Off.
	Jamal Robinson, DB	Def.
Nov. 24, 2008	Case Keenum, QB	Off.
Nov. 17, 2008	Case Keenum, QB	Off.
	Loyce Means, DB	Def.
	Tyron Carrier, KR	ST
Oct. 13, 2008	Case Keenum, QB	Off.
_	Phillip Hunt, DE	Def.
Sept. 22, 2008	Wesley Scourten, T	
Nov. 5, 2007	Phillip Hunt, DE	Def.
Oct. 22, 2007	Rocky Schwartz, S	Def.
Oct. 15, 2007	Donnie Avery, WR	Off.
Oct. 1, 2007	Donnie Avery, WR	ST
Sept. 24, 2007	T.J. Lawrence, K	ST
N 42 222	Kenneth Fontenette, DB	Def.
Nov. 13, 2006	Phillip Hunt, DE	Def.
Oct. 23, 2006	Marquay Love, DL	Def.
Com4 35 3001	Ben Bell, K	ST
Sept. 25, 2006	Kevin Kolb, QB	Off.
f 44	Justin Laird, P	ST
Sept. 11, 2006	Ben Bell, K	ST
Sept. 5, 2006	Kevin Kolb, QB	Off.
Nov 14 2005	Marquay Love, DL	ST
Nov. 14, 2005	Kade Lane, DL	Def.
Oct. 14, 2005 Nov. 8, 2004	Vincent Marshall, WI Will Gulley, S	Def.

Sept. 20, 2004	Anthony Evans, RB	Off.
Dec. 1, 2003	Anthony Evans, RB	Off.
	Dustin Bell, K	ST
Nov. 17, 2003	Joe Clay, DE	Def.
Oct. 27, 2003	Kevin Kolb, QB	Off.
Oct. 6, 2003	Brandon Middleton, WR	Off.
Sept. 22, 2003	Kevin Kolb, QB	Off.
Sept. 2, 2003	Lance Everson, LB	Def.
Dec. 2, 2002	Dustin Bell, K	ST
Nov. 11, 2002	Joffrey Reynolds, RB	Off.
Sept. 16, 2002	Dustin Bell, K	ST
Sept. 3, 2002	Hanik Milligan, S	Def.
Oct. 30, 2000	Wayne Rogers, LB	Def.
Oct. 23, 2000	Wayne Rogers, LB	Def.
Sept. 18, 2000	Joffrey Reynolds, RB	Off.
Nov. 15, 1999	Jason McKinley, QB	Off.
Nov. 8, 1999	Ketric Sanford, RB	Off.
Oct. 18, 1999	Ketric Sanford, RB	Off.
	Wayne Rogers, LB	Def.
Sept. 7, 1999	Mike James, DB	Def.
Nov. 2, 1998	David Williams, FS	Def
	Louis Hampton, LB	ST
Oct. 26, 1998	Mike Smith, DB	ST
Sept. 7, 1998	Arthur Gissendanner, LB	Def.
Oct. 27, 1997	Jason McKinley, QB	Off.
Oct. 20, 1997	Vaughn Washington, LB	Def.
	Sebastian Villarreal, K	
Sept. 29, 1997	Orlando Iglesias, WR	Off.
Nov. 18, 1996	Chuck Clements, QB	Off.
Nov. 11, 1996	Antowain Smith, RB	Off.
Nov. 4, 1996	Sebastian Villarreal, K	
Oct. 7, 1996	Antowain Smith, RB	Off.
	Louis Hampton, LB	Def.
Sept. 16, 1996	Antowain Smith, RB	Off.
Nov. 13, 1995	Robbie Wheeler, WF	
Oct. 23, 1995	Antowain Smith, RB	
Oct. 9, 1995	Chuck Clements, QB	Off.
Sept. 25, 1995	Charles West, WR	Off.

2021 SEASON

101

Nov. 8, 2004





Will Gulley, S



BOWL HISTORY

HOU	STON i	in BOWL GA	MES (11-15-1)			ranking	s listed by Associa	nted Press/Coaches
	UH					,	•	
Season	Rank	Bowl	Opponent	W/L	Score	Head Coach	Date	Individual Honors
1951		Salad	Dayton	W	26-21	Clyde Lee	Jan. 1, 1952	Gene Shannon, RB • MVP
1962		Tangerine	Miami (Ohio)	W	49-21	Bill Yeoman	Dec. 22, 1962	Billy Roland, QB • MVP
1969	#17/	Bluebonnet	#12 Auburn	W	36-7	Bill Yeoman	Dec. 31, 1969	Jim Strong, RB, Most Outstanding Back • Jerry Drones, OL, Most Outstanding Lineman
1971	#15/	Bluebonnet	#8 Colorado	L	17-29	Bill Yeoman	Dec. 31, 1971	Butch Brezina, DL • Most Outstanding Lineman
1973	#14/	Bluebonnet	Tulane	W	47-7	Bill Yeoman	Dec. 29, 1973	Deryl McGallion, DL, Defensive MVP • D.C. Nobles, QB, Offensive MVP
1974	#15/	Bluebonnet	#13 NC State	T	31-31	Bill Yeoman	Dec. 23, 1974	John Housman, RB • Offensive MVP
1976	#6/	Cotton	#4 Maryland	W	30-21	Bill Yeoman	Jan. 1, 1977	Alois Blackwell, RB, Offensive MVP • Mark Mohr, CB, Defensive MVP
1978	#9/	Cotton	#10 Notre Dame	L	34-35	Bill Yeoman	Jan. 1, 1979	David Hodge, LB • Defensive MVP
1979	#8/	Cotton	#7 Nebraska	W	17-14	Bill Yeoman	Jan. 1, 1980	Terry Elston, QB • Offensive MVP
1980		Garden State	Navy	W	35-0	Bill Yeoman	Dec. 22, 1980	Terald Clark, RB • Most Outstanding Player
1981		Sun	Oklahoma	L	14-40	Bill Yeoman	Dec. 26, 1981	
1984		Cotton	#8 Boston College	L	28-45	Bill Yeoman	Jan. 1, 1985	
1988	#14/	Aloha	#18 Washington State	L	22-24	Jack Pardee	Dec. 25, 1988	
1996		Liberty	#23 Syracuse	L	17-30	Kim Helton	Dec. 26, 1996	
2003		Hawai'i	Hawai'i	L	48-54 (30T)	Art Briles	Dec. 25, 2003	Jackie Battle, RB • MVP
2005		Fort Worth	Kansas	L	13-42	Art Briles	Dec. 23, 2005	Kevin Kolb, QB • MVP
2006		Liberty	South Carolina	L	36-44	Art Briles	Dec. 29, 2006	Kevin Kolb, QB, Offensive MVP • Willie Gaston, CB, Defensive MVP
2007		Texas	TCU	L	13-20	Chris Thurmond	Dec. 28, 2007	
2008		Armed Forces	Air Force	W	34-28	Kevin Sumlin	Dec. 31, 2008	Bryce Beall, RB • MVP
2009	nr/#25	Armed Forces	Air Force	L	20-47	Kevin Sumlin	Dec. 31, 2009	Tyron Carrier, WR/KR • MVP
2011	#20/17	TicketCity	#24/23 Penn State	W	30-14	Tony Levine	Jan. 2, 2012	Case Keenum, QB •MVP
2013		BBVA Compass	Vanderbilt	L	24-41	Tony Levine	Jan. 4, 2014	
2014		Armed Forces	Pittsburgh	W	35-34	David Gibbs	Jan. 2, 2015	Kenneth Farrow, RB • MVP
2015	#14/16	Chick-fil-A Peach	#9/8 Florida State	W	38-24	Tom Herman	Dec. 31, 2015	Greg Ward Jr., QB • Offensive MVP; William Jackson, III • Defensive MVP
2016	rv/rv	Las Vegas	rv/rv San Diego State	L	10-34	Major Applewhite	Dec. 17, 2016	
2017		Hawai'i	rv/rv Fresno State	L	27-33	Major Applewhite	Dec. 24, 2017	Steven Dunbar, WR • MVP
2018		Armed Forces	#22/25 Army	L	14-70	Major Applewhite	Dec. 22, 2018	Romello Brooker, TE • MVP
2021		New Mexico	Hawai'i	L	14-28	Dana Holgorsen	Dec. 24, 2020	

HOUSTONFOOTBALL

BOWL RECAPS

1952 SALAD BOWL Houston 26, Dayton 21 Jan. 1, 1952 • Montgomery Stadium • Phoenix

A crowd of 17,000 saw Houston defeat Dayton, 26-21, in the Fifth Annual Salad Bowl in Phoenix, Ariz., the Cougars' first-ever bowl appearance. Houston's Gene Shannon, a 1,000-yard rusher during the regular season, scored all four of the Cougars' touchdowns and was named MVP of the contest.

Shannon rushed for 175 yards on 28 carries, including 129 yards in the first half. Behind the blocking of fellow running backs Randy Owens (who gained 76 yards on the Martin and Warren Ramsey (83 yards), and linemen Howard Clapp, Buck Miller and Lloyd Holloway, Shannon gained more yards than the entire Dayton team.

Dayton took a 7-0 lead in the first quarter on a seven-yard run by Bobby Recker and Paul Spakowski's extra point. Houston responded immediately with a 65-yard, six-play drive, with Shannon scoring on a 15-yard run with 10 seconds left in the first. Owens' extra point try failed, and UH trailed 7-6 after one.

The Flyers added two more scores in the second period, including a touchdown with 44 seconds left in the half on a 36-yard pass formarank Siggins to Ed Currin to cap a 70-yard drive. Houston countered with one score, on a Shannon 19-yard gallop, and the Cougars trailed 21-13 at the half.

GAME STATISTICS					
Dayton	7	14	0	0	21
Houston	6	7	13	0	26

UD – Recker 7 run (Spakowski kick), 1Q –3:15 **UH – Shannon 15 run (kick failed), 1Q –0:10**

UD – Recker 25 pass from Siggins (Spakowski kick), 2Q – 9:00 **UH – Shannon 19 run (Owens kick), 2Q – 4:13**

UD – Currin 36 pass from Siggins (Spakowski kick), 2Q – 0:44 **UH – Shannon 1 run (Owens kick), 3Q – 9:40**

UH – Shannon 10 run (kick blocked), 3Q – 7:50

	UD	UH
First Downs	11	21
Rushing Yards	124	341
Passing Yards	183	124
Passing (C-A-I)	10-22-2	4-7-1
Total Offense	307	465
Fumbles-Lost	3-1	6-3
Penalties-Yards	5-45	7-35
Punts - Avg.	6-45.8	4-34.7

Rushing – **UH:** Shannon 28-175, Ramsey 13-83, Owens 9-75, Clatterbuck 8-(-3), Hampel 1-11.

Passing – **UH:** Clatterbuck 7-4-1.

Receiving – UH: Ramsey 2-46, Hampel 1-46, Clapp 1-32.

Attendance - 17,000

The Houston defense, led by Jack Howton, asserted itself in the second half. Howton intercepted a pair of passes and recovered a fumble as the Cougar defense limited Dayton to just five yards rushing in the stanza.

UH pulled within one point, 21-20, on Shannon's third rushing TD, a one-yard run at 9:40 of the third

quarter. His run ended a seven-play, 72-yard drive, and Owens added the kick.

Another Shannon run provided the final points of the game and gave UH its first and only lead of the game. The senior's 10-yard burst with 7:50 remaining in the third period provided the final margin as neither team was able to score in the fourth quarter.

1962 TANGERINE BOWL

Houston 49, Miami (Ohio) 21 Dec. 22, 1962 • Tangerine Bowl • Orlando, Fla.

Under first-year head coach Bill Yeoman, Houston scored five straight touchdowns, including four in the second quarter, to power the Cougars to a 49-21 victory over Miami of Ohio in the 17th Annual Tangerine Bowl in Orlando, Florida.

Senior quarterback Billy Roland led the Cougars offense by completing 11-of-17 passes for 199 yards and three touchdowns to earn the game's Most Valuable Player Award.

After Miami missed a field goal on its first drive, the Redskins took possession on the UH 28-yard line after an interception. UM took advantage of the turnover with a nine-yard touchdown pass to take a 7-0 lead.

After tying the game late in the first quarter on Joe Lopasky's three-yard run and Bill McMillan's extra-point, Houston's Bobby Brezina scored a pair of touchdowns to start the UH onslaught. The Cougars took advantage of an interception by Bill Van Osdel, scoring on two plays from the Miami six. On Houston's next drive, Roland hit Brezina with a 44-yard touchdown bomb to give UH a 21-7 lead.

The UH defense held again, and on the ensuing Miami punt, Lopasky took the ball back 70 yards for a touchdown and a 28-7 UH lead. The Cougars closed out the half with a 60-yard touchdown drive, ending with a four-yard pass from Roland to McMillan with 18 seconds left in the half. Houston took a 35-7 lead into the locker room at halftime.

GAME STATISTICS					
Miami	7	0	7	7	21
Houston	7	28	7	7	49

MU – 9 pass from Kellerman (Jencks kick), 1Q – 9:08 **UH – Lopasky 3 run (McMillan kick), 1Q – 2:14**

UH – Brezina 1 run (McMillan kick), 2Q – 11:40

UH – Brezina 44 pass from Roland (McMillan kick), 2Q – 5:51

UH – Lopasky 70 punt return (McMillan kick), 2Q – 3:58

UH – Lopasky 70 punt return (McMillan kick), 2Q – 3:38 UH – McMillan 4 pass from Roland (McMillan kick), 2Q – 0:18

MU – Kellerman 1 run (Jencks kick), 3Q – 4:50

UH – Lopasky 4 run (McMillan kick), 3Q – 1:14

MU – Neumeier 11 run (Jencks kick), 4Q – 12:14

UH – Lopasky 14 pass from Roland (McMillan kick), 4Q – 6:15

	MU	UH
First Downs	17	18
Rushing Yards	34-54	40-207
Passing Yards	265	206
Passing (C-A-I)	17-40-2	13-19-1
Total Offense	74-319	59-413
Fumbles-Lost	1-0	0-0
Penalties-Yards	7-83	7-61
Punts - Avg.	5-38.2	3-41.3

Rushing — UH: Brezina 11-55, Roland 7-48; MU: Longsworth 6-27.

Passing — UH: Roland 11-17-1-199; MU: Kellerman 17-40-2-205.

Receiving — UH: Lopasky 3-81, Brezina 2-58;

MU: Mvers 5-75, Jencks 5-75.

Attendance: 20,000

Miami scored with 4:50 left in the third quarter to close the gap to 35-14 before Lopasky notched his third of four touchdowns on the day on a one-yard run. His score finished a 78-yard, six-play drive, while McMillan's seventh PAT established a new school record.

Each team added a touchdown in the final stanza, Houston scoring on a 14-yard Roland to Lopasky ook-up.

7

36

шн

64-376

10-19-2

83-516

2-1

6-63

2-42.5

14



BOWL HISTORY

1969 BLUEBONNET BOWL

#17 Houston 36, #12 Auburn 7 Dec. 31, 1969 · Houston Astrodome · Houston

Auburn

First Downs

Rushing Yards

Passing Yards

Passing (C-A-I)

Total Offense

Fumbles-Lost

Punts - Ava.

Penalties-Yards

6-76. Frederick 3-59

Attendance: 53,203

GAME STATISTICS

UH - Mullins 1 run (Lopez kick), 1Q - 11:30

UH – Strong 1 run (kick failed), 2Q – 11:44

UH – Heiskell 1 run (pass failed), 23Q – 11:09

UH – Strong 12 run (Lopez kick), 4Q – 11:48

AU – Frederick 36 pass from Zofko (Riley kick), 2Q – 3:36

UH - Mozisek pass from Clark (Lopez kick), 4Q - 0:35

14

25-1

188

13-37-2

62-189

1-1

4-26

6-39.8

Rushing - UH: Strong 32-184-2, Heiskell 10-70-1,

Passing - UH: Mullins 9-17-2-120; AU: Sullivan

Receiving - UH: Wright 4-62, Thomas 2-35; AU: Beasley

Mullins 13-54-1: AU: Zofko 12-31.

UH - Lopez 27 field goal, 2Q - 14:50

A match-up between two of the top offensive teams in the country saw the Houston defense carry the day as the Cougars shut down Auburn to win the 1969 Astro-Bluebonnet Bowl, 36-7, in the Astrodome. The crowd of 55.203 saw Bill Yeoman's Cougars finish the year with their ninth straight victory and a No. 12 ranking in the final Associated Press poll.

Houston halfback Jim Strong gained 184 yards on 32 carries to lead the UH offense and gain MVP honors. Defensively, Glen Lewis and Ronny Peacock were the Cougars' stars on a unit which allowed Auburn only one vard rushing in the game. Lewis recorded eight tackles and blocked a field goal while Peacock was in on four tackles and deflected four passes.

Auburn's Terry Beasly fumbled the opening kickoff and Houston safety Nick Holm recovered to set up the Cougars' first touchdown, a one-yard run by quarterback Gary Mullins just 3:30 into the game. Following an Auburn punt, the Cougars drove 70 yards in 14 plays and Carlos Lopez kicked a 27-yard field goal to give UH a 10-0 lead at the start of the second quarter.

The UH defense stymied Auburn and sophomore quarterback Pat Sullivan again on the Tigers' next possession, forcing a punt, On first-and-10 from its own 16-yard line, Strong

galloped 74 yards to the Auburn 10, setting up Houston's second touchdown, which he scored on a one-yard run. Lopez' PAT missed, but Houston led 16-0 with 11:44 remaining in the half.

The teams traded punts until Auburn's Mickey Zofko completed a 36-yard halfback option pass to receiver Connie Frederick for the Tigers' only score. At halftime, Houston led 16-7.

The Tigers would get no closer. Houston scored 20 points on three touchdowns in the second half. Ted Heiskell's one-yard touchdown run came at the end of an eight-play, 71-yard drive. The two-point conversion pass failed, but UH led 22-7.

After a scoreless remainder of the quarter, Houston put the Tigers away on its first drive of the final period. Strong scored his second touchdown of the day, on a 12-yard run. A 20-yard pass from back-up quarterback Rusty Clark to Tommy Mozisek with 35 seconds left provided the final margin.

The two teams combined to break or tie 22 Bluebonnet Bowl records. Houston totaled 516 yards on 83 plays in the game, while Auburn netted just 189 total yards, including 188 passing.

1971 BLUEBONNET BOWL

#8 Colorado 29, #15 Houston 17 Dec. 31, 1971 • Houston Astrodome • Houston

Colorado's 16 second-quarter points lifted the Buffaloes to a 29-17 victory over 15th-ranked Houston before a crowd of 54,720 in the Astrodome. The loss was Houston's first in four bowl games and gave the Cougars a 9-3 final record.

Colorado tailback Charlie Davis led CU by rushing for a bowl-record 202 yards on 37 carries while Houston turned the ball over three times. Cougar tailback Robert Newhouse led the UH attack with 168 yards rushing on 35 carries and scored both Houston touchdowns on the day. Houston defensive lineman Butch Brezina was named the Cougars' Most Outstanding Player with 10 total tackles and two passes broken up.

Davis put the Buffs on top early with a 27-yard touchdown run on Colorado's first possession after a 70-yard, nine-play drive. J.B. Dean added the extra point to give CU

Houston responded with a 79-yard, 15-play drive. Newhouse scored from the two after gaining 42 yards on the drive, and Ricky Terrell kicked the PAT to tie the game at seven. UH linebacker Bill Hamrick intercepted Colorado quarterback Ken Johnson to set up the Cougars' second touchdown, a

GAME STATISTICS Houston 17 Colorado 29

CU - Davis 27 run (Dean kick), 1Q - 11:24

UH - Newhouse 2 run (Terrell kick), 10 - 5:22

UH - Newhouse 5 run (Terrell kick), 10 - 1:14 CU – Brunson 5 pass from Johnson (kick failed), 2Q – 13:20

CU — Dean 32 field goal, 2Q — 5:03

CU - Davis 1 run (Dean kick), 2Q -1:13 UH – Terrell 29 field goal, 3Q – 2:16

CU - Johnson 1 run (pass failed), 4Q -3:48

	UH	CU
irst Downs	19	24
Rushing Yards	50-219	62-333
Passing Yards	173	62
Passing (C-A-I)	11-25-1	7-17-1
Total Offense	76-392	79-398
umbles-Lost	2-2	4-0
Penalties-Yards	2-47	7-52
Punts - Avg.	2-37.5	3-32.0

Rushing - UH: Newhouse 35-168-2, Mozisek 11-43; CU: Davis 37-202-2, Johnson 16-81-1.

Passing - UH: Mullins 11-25-1-173; CU: Johnson 6-16-1-51-1.

Receiving - UH: Orchin 6-94, Odoms 4-51; CU: Nichols 2-28, Brunson 2-16-1

Attendance: 54,720

five-yard Newhouse run with 1:14 left in the first quarter.

Colorado got the ball back and drove 61 yards in 10 plays, with Larry Brunson scoring on a five-yard pass from Johnson to pull CU within one. J.B. Dean's extra point failed and the Cougars clung to a 14-13 lead.

Colorado took the lead for good on its next possession. Johnson's 38-yard run on the guarterback keeper keyed an 80-yard, 15-play drive and Dean hit a 32-yard field goal with 5:03 left in the half to give CU a 16-13 lead.

After Houston fumbled the ball on the kickoff, Colorado went on the attack again. Davis scored on a one-yard run, and Dean added the PAT for a 23-14 lead that would prove to be insurmountable.

Houston drove to the Colorado 14 to open the third period, but tight end Riley Odoms fumbled and the Buffs' Lorne Richardson recovered to stymie the Cougars. The teams traded punts until Houston took advantage of a Davis fumble, Terrell hitting a 29-yard field goal for the only score of the third.

The Cougars would get no closer as Johnson scored for the Buffaloes with 3:48 left in the game to account for the final 12-point margin.





7

47

UH

58-402

253

12-20-1

655

6-4

5-55

BOWL HISTORY

1973 BLUEBONNET BOWL

#14 Houston 47, Tulane 7
Dec. 29, 1973 • Houston Astrodome • Houston

Tulane

Houston

First Downs

Rushing Yards

Passing Yards

Passing (C-A-I)

Total Offense

Fumbles-Lost

Punts - Avg.

Penalties-Yards

TU: Bynum 12-40.

TU: Thibodeaux 2-19.

Attendance: 44,358

GAME STATISTICS

14 12

TU

43-102

71

6-21-4

173

2-1

4-26

UH - Johnson 75 run (Terrell kick), 1Q - 12:13

TU-Fortner 32 pass from Gilbert (Falgoust kick), 2Q-1:06

UH – Parker 1 run (Terrell kick), 2Q –8:41

UH - Parker 3 run (Terrell kick), 2Q - 1:24

UH – Nobles 2 run (Terrell kick), 3Q – 6:42

UH – McGraw 1 run (Terrell kick), 3Q – 5:28

UH - McGraw 32 run (kick failed), 4Q - 13:41

UH – Husmann 7 run (kick failed), 4Q – 6:53

Rushing - UH: Johnson 5-114, McGraw 13-108;

Receiving - UH: Willingham 3-105, Scalise 2-15;

Passing - UH: Nobles 8-13-0-201; TU: Foley 4-16-4-32,

Houston topped off its winningest season ever by overwhelming Tulane, 47-7, in the 15th Annual Bluebonnet Bowl. With its victory over the Green Wave, the Cougars finished the season 11-1, which still ranks as one of the top two years in UH history.

Bill Yeoman's potent Triple Veer offense was at its best again in the Bluebonnet Bowl as a pair of players — Marshall Johnson and Donnie McGraw — gained over 100 yards rushing in the game. In all, the Cougars piled up 655 yards of total offense, including 402 on the ground. Flanker Bryan Willingham collected 105 yards on three catches while quarterback D.C. Nobles completed eight-of-13 passes for 201 yards.

Johnson gave early notice that it would be a long night for Tulane by speeding 75 yards on the Cougars' second offensive play to give UH a 7-0 lead. The Cougars extended that lead to 21-0 in the second period on a pair of Leonard Parker runs.

Tulane got on the scoreboard just before halftime on a 32-yard pass from Buddy Gilbert to Tom Fortner, cutting Houston's margin to 21-7 at the half.

The Cougars tallied four more rushing touchdowns in the second half while the

picked off four Tulane passes.

UH defense held Tulane scoreless. Linebacker Deryl McGallion led the Houston defense on the day and was named the Most Outstanding Defensive Player. Houston forced nine Tulane punts and allowed the Green Wave only 10 first downs and 173 total yards on the day. Cougar defenders

Quarterback Nobles scored on a keeper with 6:42 left in the third period to extend Houston's lead to 28-7. After a turnover, McGraw scored the first of his two touchdowns on a one-yard run with 5:28 left in the third.

McGraw added a 32-yard touchdown run to start the fourth quarter while backup QB David Husmann ended the scoring with a seven-yard run in the fourth.

A crowd of 44,358 saw UH post its record-setting 11th win and finish the year ranked ninth in the final Associated Press poll.

ılane 7 #15 Houston 31, #13 NC State

#15 Houston 31, #13 NC State 31
Dec. 23, 1974 • Houston Astrodome • Houston

1974 BLUEBONNET BOWL

In an offensive shootout at the 16th Annual Bluebonnet Bowl, Houston and North Carolina State combined to score 35 points in the final quarter on the way to a 31-31 tie before a crowd of 35,122 at the Astrodome.

The crowd saw the two teams pile up 876 yards of total offense, including 479 yards on the ground, with 45 first downs. Houston's John Housman gained 134 yards rushing on 21 carries and added a pair of touchdown runs as UH finished the year with an 8-3-1 overall record

The first quarter was far from an indication of things to come as NC State earned the only points of the period on a 37-yard field goal by John Huff with 6:48 on the clock.

The Cougars evened the score early in the second stanza on Lennard Coplin's 21-yard field goal. Housman gained 38 yards on the drive that stalled at the NC State three.

The Wolfpack took a 10-3 halftime lead, but had been out-gained by UH, 175-123. Houston tied the score at 10 on a one-yard run by Housman at 9:32 of the third quarter. NC State came right back with a scoring drive of its

 GAME STATISTICS

 NC State
 3
 7
 7
 14
 31

 Houston
 0
 3
 7
 21
 31

NCST — Huff 37 field goal, 1Q — 6:48 **UH — Coplin 21 field goal, 1Q —14:56** NCST — Hooks 11 run (Huff kick), 1Q —2:12

UH – Housman 1 run (Coplin kick), 3Q – 9:32 NCST – Fritts 7 pass from Buckey (Huff kick), 3Q – 5:47 UH – Johnson 10 run (Coplin kick), 4Q – 14:56

UH – Foster 73 pass from McGallion (Coplin kick), 4Q – 9:38 UH – Housman 5 run (Coplin kick), 4Q –7:55

 $\begin{array}{l} {\sf NCST-London\,9\,run\,(pass\,failed),\,4Q-3:}38 \\ {\sf NCST-Buckey\,1\,run\,(Fritts\,run),\,4Q-2:}17 \end{array}$

	NCST	UH
First Downs	20	25
Rushing Yards	41-154	69-343
Passing Yards	200	179
Passing (C-A-I)	18-30-2	8-14-2
Total Offense	71-354	83-522
Fumbles-Lost	5-1	5-3
Penalties-Yards	1-15	3-35
Punts - Avg.	6-36.0	2-44.5

Rushing — **UH:** Housman 21-134, McGraw 10-62, Johnson 12-54; **NCST:** Fritts 16-89, Hooks 8-29.

Passing – UH: McGallion 8-14-2-178;

NCST: Buckey 18-28-2-200.

Receiving — UH: Bass 5-92, Foster 1-73; NCST: Fritts 5-33,
Hovance 3-78.

Attendance: 35.122

own, with Dave Buckey hooking up with fullback Stan Fritts for the seven-yard touchdown pass to take the lead.

Then, the fireworks began. Houston tied the score on the first play of the fourth quarter on a 10-yard Johnson run, capping a 75-yard drive. Two possessions later, the Cougars took their first lead of the game on a Bluebonnet Bowl record 73-yard touchdown pass from quarterback Bubba McGallion to split end Eddie Foster. Coplin added the extra point and UH led, 24-17.

The Cougars extended their lead to 31-17 after an interception and 41-yard return by free safety Joe Rust gave UH the ball on the NC State 16-yard line. Four plays later, Housman hit paydirt on a five-yard run and UH led by two touchdowns.

NC State came back after a McGallion fumble stopped a UH drive. A couple of Buckey to George Gantt completions set up fullback Tommy London for a 9-yard touchdown run with 3:38 left in the game. The Wolfpack's 2-point conversion attempt failed, and Houston held on to a 31-23 lead.

The ensuing onside kick was recovered by State and after two plays netted 19 yards, Buckey hit tight end Pat Hovance with a 27-yard pass to the one. He scored on a quarterback sneak and Fritts ran for the 2-point conversion to tie the game.

Houston's comeback attempt died when McGallion was sacked and the Cougars punted with 27 seconds remaining. Buckey's last-ditch pass was intercepted by Rust, who fell to the ground as time ran out, ending one of the most exciting bowl games in school history.



BOWL HISTORY

1977 COTTON BOWL

#6 Houston 30, #4 Maryland 21 Jan. 1, 1977 • Cotton Bowl • Dallas

Houston stunned the Southwest Conference by winning the conference title in its first year of competition in the league, earning its first trip to a New Year's Day bowl. Then, the Cougars stunned fifthranked and undefeated Maryland, 30-21, in the 41st Annual Cotton Bowl Classic to achieve its highest final national ranking ever.

UH jumped out to a quick 21-0 lead on the Terps, and that lead, as well as a strong defensive showing in the second half, carried the Cougars to victory. Running backs Alois Blackwell and Dyral Thomas each gained over 100 yards with Blackwell's 149 yards on 22 carries leading Houston. His success came against a Maryland defense ranked second in the nation in rushing defense, and he was named the game's Most Valuable Offensive Player. UH cornerback Mark Mohr, who made seven tackles, broke up two passes, blocked a punt and recovered a fumble, was the Defensive MVP.

Houston's first score came on an 11yard run by Thomas with 6:27 to go in the first quarter. The Cougars drove 80 yards in 11 plays with Blackwell's 23-yard gain highlighting the march.
 GAME STATISTICS

 Maryland
 0
 7
 7
 7
 21

 Houston
 21
 6
 0
 3
 30

UH – Thomas 11 run (Coplin kick), 1Q – 6:27 UH – Blackwell 33 run (Coplin kick), 1Q – 3:13

UH – Blackwell 1 run (Coplin kick), 1Q – 0:51UM – Manges 6 run (Loncar kick), 2Q –9:36

UH – Bass 33 pass from Davis (kick failed), 2Q – 0:55UM – Sievers 11 pass from Manges (Sochko kick), 3Q – 1:41

UM – Wilson 1 run (Sochko kick), 4Q – 8:46

UH – Coplin 28 field goal, 4Q –0:18

	UM	UH
First Downs	17	20
Rushing Yards	40-120	64-320
Passing Yards	179	108
Passing (C-A-I)	17-32-0	5-8-0
Total Offense	72-299	72-428
Fumbles-Lost	1-1	4-3
Penalties-Yards	8-80	5-22
Punts - Avg.	6-43.7	4-35.8

Rushing – UH: Blackwell 22-149, Thomas 14-104; **UM:** Scott 11-47, Manges 14-32.

Passing – UH: Davis 5-8-0-108; UM: Manges 17-32-0-179. Receiving – UH: Foster 3-62, Bass 1-33; UM: Kinney 5-72; Wilson 5-26.

Attendance: 58,500 (estimated)

Mohr blocked Maryland punter Mike Sochko's kick, giving UH possession on the 38. Two plays later, Blackwell broke through a hole and went 33 yards for the touchdown.

Another Maryland mistake, this one a fumble on the kickoff recovered by Mohr, returned the ball to Houston on the Terps 24-yard line. Five straight rushing plays resulted in Blackwell's one-yard run and a 21-0 UH lead. Maryland had surrendered only 22 total points in the first quarter in the first 11 games of the year.

Maryland came back with a six-yard scoring run by quarterback Mark Manges. Both defenses tightened and the teams exchanged punts until Houston began a drive at its own three-yard line with 3:17 left in the half. A pair of runs by Davis and Blackwell netted 29 yards, and on secondand-six from the Maryland 33, split end Don Bass grabbed Davis' pass (one of just two first-half passes) and went the distance. Lennard Coplin's kick failed, but Houston owned a 27-7 halftime lead.

Maryland drove to the Houston four on its first possession of the second half, but on fourth and goal UM wingback Chuck White was stopped short of the goal line by UH's Vincent Greenwood. Thomas fumbled, giving Maryland the ball on the UH 35. This time the Terps converted with an 11-yard completion from Manges to tight end Eric Sievers.

Another UH fumble put Maryland on the Houston 30 three series later, and again the Terps capitalized. Fullback Tim Wilson went over from the one, and the extra point closed the UH lead to 27-21 with 8:46 left in the game.

After a punt by each team, Houston regained the ball on its own seven and embarked on a 14-play, 81-yard drive that would result in a game-clinching field goal by Coplin. The key play came on fourth-and-one on the Maryland 41 with 1:56 left when Thomas went 32 yards for the first down. When the drive stalled at the 12, Coplin hit a 28-yard field goal to seal the win and the No. 4 final ranking.

1979 COTTON BOWL

#10 Notre Dame 35, #9 Houston 34 Jan. 1, 1979 • Cotton Bowl • Dallas

Houston

In bone-chilling cold, Notre Dame made one of the greatest comebacks in bowl history, scoring 23 points in the final 7:37 to record a 35-34 win over Houston in the 43rd Annual Cotton Bowl Classic. The game will be forever remembered, not only for the cold and the comeback, but as the "coming out" party for Fighting Irish quarterback Joe Montana, who would go on to become one of the best quarterbacks in NFL history.

The Irish scored the game-winning touchdown with no time left on the clock when Montana tossed an eight-yard pass to split end Kris Haines. Kicker Joe Unis' PAT provided the difference in a heart-wrenching loss for UH.

Houston had scored 34 straight points after Notre Dame took a 12-0 lead in the first quarter. The Irish scored on a three-yard Montana run and a one-yard rush by fullback Pete Buchanan on successive drives in the first to take the lead. Both conversion attempts failed.

After ND's Dave Waymer fumbled

GAME STATISTICS
Notre Dame 12 0 0

ND – Montana 3 run (kick failed), 10 – 6:55

ND – Buchanan 1 run (pass failed), 1Q – 4:40

UH – Adams 15 pass from Davis (Hatfield kick), 1Q – 0:17

23

14

35

UH – Love 1 run (Hatfield kick), 2Q –6:27

UH – Hatfield 21 field goal, 2Q – 0:03

UH – Davis 2 run (Hatfield kick), 3Q – 6:29 UH – Davis 5 run (Hatfield kick), 30 – 4:40

ND – Cichy 33 punt return (Ferguson pass from Montana), 4Q –7:25

ND – Montana 2 run (Haines pass from Montana), 4Q –4:15

ND – Haines 8 pass from Montana (Unis kick), 4Q –0:00

	ND	UH
First Downs	13	16
Rushing Yards	40-131	63-229
Passing Yards	163	60
Passing (C-A-I)	13-37-4	4-13-0
Total Offense	77-294	76-289
Fumbles-Lost	3-3	6-3
Penalties-Yards	8-74	6-39
Punts - Avg.	7-26.3	10-25.5

Rushing — UH: Davis 19-76, King 21-74, Love 22-73; ND: Heavens 16-71, Montana 7-26

Passing – **UH:** Davis 4-12-0-60; **ND:** Montana 13-34-4-163. **Receiving** – **UH:** Adams 2-35; **ND:** Heavens 4-60, Haines 4-31.

Attendance: 72,000 (35,000 no-shows)

a punt, Houston gained the ball on the Notre Dame 12, and two plays later, quarterback Danny Davis threw a 15-yard touchdown pass to split end Willis Adams. The score stood at 12-7 at the end of the first quarter.

A bevy of fumbles, interceptions and near interceptions marked second quarter action with most of the balls bouncing Houston's way. On fourth-and-goal, fullback Randy Love bulled over from the one to cap a six-play, 21-yard drive and give UH a 14-12 lead. Kenny Hatfield intercepted a Montana pass on the next possession and his 25-yard return put the Cougars on the Notre Dame 25. Hatfield was true on the 21-yard field goal.

Another Montana interception led to Hatfield's second three-pointer of the quarter, and a 20-12 UH halftime lead. The field goal, with just three seconds left in the half, came after a 39-yard, seven-play drive highlighted by a 16-yard completion from Davis to Eric Herring. Hatfield hit the cross bar, but his 34-yarder bounced over and was good.

Houston scored on a pair of Davis runs in the third period. His first score, from two yards out, ended a 38-yard, eight-play drive. UH's Bobby Harrison blocked Notre Dame kicker Dick Boushka's punt and the Cougars turned that turnover into seven points on Davis' five-yard touchdown run at 4:40.

The fourth quarter was a battle of field position until Notre Dame blocked UH punter Jay Wyatt's kick and took over on the Houston 11. Three plays resulted in a loss of three yards and on fourth-and-13 from the UH 14, Montana's pass was incomplete. However, UH could not move the ball, and Wyatt's next punt was also blocked. This one was recovered by Irish strong safety Steve Cichy and returned 33 yards for a Notre Dame touchdown. The two point conversion from Montana to Vagas Ferguson was good and Houston's lead stood at 34-20.

Notre Dame's defense held, forcing another Wyatt punt. Montana completed two passes for 47 yards, then used a pass interference call to reach the Houston three. On third down from the two, Montana scampered in for the score. He then hit Haines with the two-point conversion pass to make it a six-point game.

Houston was forced to punt again, but the Irish's next drive ended when Montana fumbled with less than two minutes on the clock and UH's Tommy Ebner recovered. Houston advanced to its 29, and on fourth-and-one, sent running back Emmett King over left tackle to try and run out the clock. King was stopped for no gain, and Notre Dame and Montana had 29 yards to go in 28 seconds.

Montana gained 11 yards around right end on first down, then passed for 10 to Haines. After an incompletion, the Notre Dame QB hit Haines from eight yards out for the tying score. Unis' PAT completed the comeback.



14

17

61-206

119

9-19-0

80-325

7-3

2-22

7-42.0

10



BOWL HISTORY

1980 COTTON BOWL

#8 Houston 17, #7 Nebraska 14 Jan. 1, 1980 · Cotton Bowl · Dallas

Nebraska

First Downs

Rushing Yards

Passing Yards

Passing (C-A-I)

Total Offense

Fumbles-Lost

Punts - Avg.

Penalties-Yards

17-58. Franklin 12-40.

Attendance: 72,000

Houston

GAME STATISTICS

NU - Redwine 9 run (Sukup kick), 10 - 5:13

UH - Hatfield 41 field anal, 40 - 8:25

UH – Elston 8 run (Hatfield kick), 2Q – 12:17

NU - Finn 6 pass from Quinn (Sukup kick), 4Q - 3:56

UH – Herring 6 pass from Elston (Hatfield kick), 4Q – 0:12

13

41-136

91

11-27-1

63-227

1-1

7-90

10-40.6

Rushing - UH: Elston 22-87, Newhouse 15-64; NU: Redwine

Receiving - UH: Herring 5-51, Phea 2-47; NU: Brown 5-30,

Passing - UH: Elston 9-16-0-119; NU: Quinn 10-19-1-78.

Houston quarterback Terry Elston hit Eric Herring with a six-yard touchdown pass with 12 seconds left to give the Cougars a 17-14 victory over seventh-ranked Nebraska in the 1980 Cotton Bowl. The victory lifted UH to an 11-1 record on the year, tying the most wins in school history, and a No. 5 final national ranking.

The Houston defense limited a potent Nebraska offense to just 227 yards on the day, less than half of their season average. The Cornhuskers, featuring Jarvis Redwine and I.M. Hipp, gained just 136 yards on 41 carries and tallied only 13 first downs in the game. Elston led Houston with 87 yards rushing on 22 carries while fullback John Newhouse added 64 yards. Herring caught five passes for 51 yards.

Nebraska jumped out to a 7-0 lead in the first guarter on a nine-yard scoring run by Redwine. The teams then traded punts until Houston tied the game on Elston's eight-yard run and Kenny Hat-

field's extra point at 12:17 of the second quarter. Elston's 27-yard pass to Lonell Phea on third-and-six to the Nebraska 15 proved to be the key play of the drive.

Through the next two quarters, the teams traded punts and turnovers with neither team reaching its opponents' 30. The entire third quarter, in fact, was a series of "three and outs."

Then Houston embarked on a 59-yard, 13-play drive that resulted in a 41-yard Hatfield field goal. Again, Elston hit Phea for a gain of 20 on the drive, which reached the Nebraska 24 before Hatfield's kick. Houston took a 10-7 lead with 8:25 left.

Houston forced another Nebraska punt, but gave the ball back one play later when Newhouse fumbled. From first down on the Houston 31, the Cornhuskers drove to the six, where Quinn hit tight end Jeff Finn with a six-yard touchdown pass. Dean Sukup added the extra point to give NU a 14-10 lead with less than four minutes to play.

Starting on its own 34, the Cougars began a purposeful march downfield. Twice, they converted on third downs until reaching the Nebraska 20 with 59 seconds to play. An Elston to Herring hookup gained 11, but the next three plays netted just five yards, and the Cougars faced fourth-and-goal from the six with 19 seconds left.

Then Elston found Herring cutting across the goal line for the touchdown, and Hatfield added the extra point to give UH a come-from-behind Cotton Bowl victory of its own.

1980 GARDEN STATE BOWL

Houston 35, Navy 0 Dec. 22, 1980 • Giants Stadium • East Rutherford, N.J.

Houston put on one of its most impressive offensive and defensive performances of the season in downing Navy, 35-0, in Garden State Bowl III at Giants Stadium in East Rutherford, N.J.

Running back Terald Clark sparked the offense with 163 yards on 26 carries and three touchdowns, while All-America linebacker Leonard Mitchell made key tackles, recovered a fumble and broke up a pass to lead UH defensively. The Cougars gained 405 of their 450 yards on the ground, while limiting Navy to just 200 vards in total offense. Navy had brought the nation's sixth-rated defense and 10th-best rushing defense into the game, but turnovers and special teams blunders cost the Midshipmen.

Houston scored on its first drive, going 31 yards on eight plays after a Navy fumble to take a 7-0 lead. Clark scored on a one-vard run and Jeff Shaffer added the PAT.

A blocked punt by UH's Leo Truss helped lead to Houston's next score, a one-yard effort by quarterback Terry Elston. Clark gained 25 yards on the 43-yard drive as all 10 plays were

GAME STATISTICS Houston 35 14 Navv 0

UH - Clark 1 run (Shaffer kick), 10:41 UH – Elston 1 run (Shaffer kick), 3:43

UH - Rarrett 14 run (kick failed), 7:51

UH - Clark 26 run (Elston run), 7:38

UH – Clark 2 run (Shaffer kick), 9:48

	UH	NAVY
First Downs	24	12
Rushing Yards	78-405	35-135
Passing Yards	45	65
Passing (C-A-I)	3-7-1	7-25-1
Total Offense	85-450	60-200
Fumbles-Lost	8-3	4-2
Penalties-Yards	4-39	2-26
Punts - Avg.	2-35.5	6-29.7

Rushing - UH: Clark 26-163, Polk 17-76, Barrett 9-61-1; Navy: Tolbert 7-53, Sherlock 15-41.

Passing - UH: Elston 1-4-0-28, Chinn 2-3-1-17; Navy: Reitzel 5-12-1-42, Tarquinio 2-12-0-23.

Receiving - UH: Miller 1-28, Phea 1-11; Navy: Papajohn 3-36, Dent 2-23.

Attendance: 41,417

on the ground. The Cougars took a 14-0 lead after one quarter.

Houston added two more touchdowns in the second period, while Navy kicker Steve Fehr missed a 27-vard field goal, spoiling the Middies' best scoring chance of the day. At 7:51 of the second quarter, Houston's David Barrett scored on a 14-yard run after a 69-yard, seven-play drive.

Navy fumbled the ball on the kickoff and UH's Calvin Eason recovered on the Navy 26. Clark went all 26 yards on the first play behind a block by guard Jeff Faniel, and Elston scored the two-point conversion on a keeper to give UH a 28-0 halftime lead.

The Cougars scored the final points of the contest on their first drive of the second half. After a 71-yard, 13-play march, Clark scored from the two to notch his third touchdown of the day and give UH an insurmountable 35-0 lead.

Clark, a senior, was named the game's Most Outstanding Player.



BOWL HISTORY

1981 SUN BOWL

Oklahoma 40, Houston 14 Dec. 26, 1981 • Sun Bowl • El Paso, Texas

Oklahoma scored 30 points in the fourth quarter to break open a close game and hand Houston its worst bowl defeat ever, 40-14, at the 47th Annual Sun Bowl in El Paso, Texas.

Oklahoma's Fred Sims gained 181 vards on 15 carries and quarterback Darrell Shepard added 107 yards and two rushing touchdowns to lead the Sooners. UH quarterback Lionel Wilson completed 17-of-28 passes for 216 yards to lead the Cougar offense, but Houston committed four turnovers in the game, including one very costly one.

A fumble on what looked like a sure Houston touchdown proved to be the turning point in the game. Following the fumble, Oklahoma scored on four straight possessions to cement the victory.

Trailing 10-7, UH halfback Robert Durham caught a Wilson pass at the OU 47-yard line and had open territory to the end zone. But Oklahoma defender Elbert Watts knocked the ball loose at the three and it went out of the end zone for a touchback. Oklahoma took over on its 20 and advanced quickly to the Cougar nine on Shepard's 42-yard run. Three plays later, Shepard went one yard up the middle for the touchdown and a 17-7 Oklahoma lead.

CAME CTATISTICS

CAINE STATISTICS					
Houston	0	7	0	7	14
Oklahoma	7	0	3	30	40

- 0U Shepard 34 run (Keeling kick), 1Q 5:05
- UH Wilson 1 run (Clendenen kick), 2Q 3:39 OU - Keeling 32 field goal, 3Q - 4:09
- OU Shepard 1 run (Keeling kick), 4Q 13:07
- OU Keeling 49 field goal, 4Q -8:03
- OU Sims 30 run (Keeling kick), 4Q 6:19UH - Jordan 6 run (Clendenen kick), 4Q - 2:55
- 0U Mills 2 run (kick failed), 40 1:30
- OU Truitt 28 interception return (Keeling kick), 4Q 1:16

	UH	OU
First Downs	26	15
Rushing Yards	59-157	54-409
Passing Yards	228	-2
Passing (C-A-I)	18-29-1	1-5-1
Total Offense	88-385	59-407
Fumbles-Lost	4-3	2-1
Penalties-Yards	2-27	7-48
Punts - Avg.	6-37.0	5-38.6

Rushing - UH: Polk 19-74, Franklin 4-29; OU: Sims 15-181, Shepard 17-107.

Passing - UH: Wilson 17-21-1-216; OU: Shepard 1-5-1-(-2).

Receiving - UH: Ford 6-52, Phea 4-48; OU: Ross 1-(-2).

Attendance: 33,816

From there the wheels began to come off. After a 14-yard Houston punt, Oklahoma's Michael Keeling ended a Sooner drive by kicking his second field goal of the day — this from 49 yards out - to boost the Sooners' lead to 20-7.

The Cougars' next possession ended in a fumble, and Sims soon broke a 30-yard run for a score and a 27-7 Oklahoma lead. Houston answered with its last touchdown of the day, going 74 yards on 13 plays. Donald Jordan scored on a six-yard run and Mike Clendenen added the point after, but UH trailed 27-14 with less than three minutes remaining.

Oklahoma recovered UH's onside kick attempt and Sims ripped off another long run, this one of 48 yards, to set up Ron Mills' two-yard score. Keeling missed the PAT, but it was the only thing that went wrong for OU in the quarter. The Sooners scored their final touchdown on a 28-yard interception return by defensive end John Truitt, ending a nightmare quarter for Houston.

Shepard was named the game's MVP. Houston ended its season, the third straight in which it went to a bowl game, with a 7-4-1 record.

1985 COTTON BOWL

#8 Boston College 45, Houston 28 Jan. 1, 1985 • Cotton Bowl • Dallas, Texas

Heisman Trophy winner Doug Flutie brought his Boston College Eagles to Dallas, but it was the rushing of Flutie's backfield mates that proved the difference in BC's 45-28 victory over Houston in the 49th Annual Cotton Bowl.

Flutie threw for 180 yards and three touchdowns, but completed only 13-of-37 throws on the day and was intercepted twice. Running backs Troy Stradford and Mike Strachan teamed to doom Houston: Stradford gained 196 vards on 20 carries while Strachan added 91 yards on 23 rushes and was named the game's MVP.

The game was a series of scoring runs. Boston College would jump out to an advantage, and Houston would battle back. The pattern continued until the fourth quarter when the Eagles would not let UH answer after it extended a 31-28 lead to the final margin of 45-28.

Boston College jumped out to a 14-0 first quarter advantage on a pair of Flutie touchdown passes. A 63-yard completion to Kelvin Martin started the scoring, and an eight-vard pass from Flutie to Stradford followed a UH fumble. Houston answered immedi-

GAME STATISTICS Boston College 45

- BC Martin 63 pass from Flutie (Snow kick), 8:15
- BC Stradford 8 pass from Flutie (Snow kick), 3:28
- UH Allen 98 kickoff return (Clendenen kick), 3:14
- BC Snow 31 field goal, 0:31
- BC Phelan 13 pass from Flutie (Snow kick), 4:38
- BC Strachan 2 run (Snow kick), 1:41
- UH Shepherd 15 pass from Landry (Clendenen kick), 0:22 UH - Tate 2 run (Clendenen kick), 4:04
- UH McMillian 25 interception return (Clendenen kick), 3:10
- BC Strachan 4 run (Snow kick), 5:45
- BC Stradford 18 run (Snow kick), 1:08

	UH	BC
First Downs	15	22
Rushing Yards	42-167	50-353
Passing Yards	154	180
Passing (C-A-I)	9-29-2	13-37-2
Total Offense	71-321	87-533
Fumbles-Lost	2-1	3-2
Penalties-Yards	7-66	7-64
Punts - Avg.	10-33.0	8-29.9

Rushing - UH: Tate 10-71, Landry 22-66; BC: Stradford 20-196, Strachan 23-91

Passing - UH: Landry 9-29-2-154; BC: Flutie 13-37-2-180. Receiving - UH: Hilton 5-97, Shepherd 2-47; BC: Phelan 7-94, Stradford 4-16-1.

Attendance: 67.781

ately when Earl Allen took the ensuing kickoff 98 yards for a touchdown. Mike Clendenen kicked the extra point, and the Cougars trailed 14-7.

An interception by the Eagles led to a 31-yard field goal by BC's Kevin Snow at the end of the

Boston College added two touchdowns to extend its lead to 31-7. Flutie hit Gerard Phelan, who caught seven passes in the first half, over the middle for a 13-yard touchdown after driving BC 53 yards in five plays. UH quarterback Gerald Landry was then intercepted on Houston's next play, and once again Boston College capitalized. Strachan scored on a two-yard run after Flutie had picked up 27 yards on a scramble to the two.

Houston came back before the half when Landry hit Larry Shepherd with a 15-yard touchdown pass. Landry's 38-yard completion to tight end Carl Hilton was the biggest play of the UH scoring

The Cougars made it close in the third. After five punts to start the period, Houston mounted a scoring march, thanks to a 26-yard Landry to Hilton completion and a 33-yard run by Raymond Tate to set up Tate's two-yard touchdown jaunt. Then, Audrey McMillian intercepted a Flutie pass at the Boston College 25 and took it back for the touchdown, bringing the Cougars within three at 31-28.

On Houston's next possession, a couple of costly penalties hurt the Cougars and slowed their momentum. Boston College, uncharacteristically, went to its running game, and nine straight rushes resulted in a four-yard Strachan touchdown and a 38-28 BC lead.

Another turnover stopped the Cougars and they were unable to take advantage of Flutie's second interception of the half. Stradford provided the final margin when he scored on an 18-yard

Hilton caught five passes for 97 yards for UH, which finished the season with a 7-5 record.







BOWL HISTORY

1988 ALOHA BOWL

#18 Washington State 24, #14 Houston 22 Dec. 25, 1988 • Aloha Bowl • Honolulu

In a battle of Cougars, Washington State scored 24 points in the second quarter and shut down Houston's potent runand-shoot offense to claim a 24-22 win in the 1988 Aloha Bowl in Honolulu, Hawai'i.

Washington State piled up 216 yards rushing and added 154 through the air while holding UH to 68 rushing yards and 309 yards overall. Tailback Steve Broussard led WSU with 139 yards on the ground, and QB Timm Rosenbach threw for 306.

James Dixon started the game off well for UH by taking the opening kickoff 84 yards to the Washington State 15-yard line. The Cougars advanced to the 10 before Roman Anderson's 27-yard field goal gave UH a 3-0 lead.

Washington State drove to the UH four, but Rosenbach was sacked, and his fumble was
 GAME STATISTICS

 Washington State
 0
 24
 0
 0
 24

 Houston
 3
 6
 6
 7
 22

UH – Anderson 27 field goal, 1Q – 13:13

WSU – Wood 9 fumble recovery (Hanson kick), 2Q – 13:39

WSU - Wood 15 pass from Rosenbach (Hanson kick), 2Q -8:39 WSU - Hanson 33 field goal, 2Q -6:31

UH – Weatherspoon 1 run (kick failed), 2Q –4:56WSU – Rosenbach 1 run (Hanson kick), 2Q – 0:53

UH – Mason 53 pass from Dacus (pass failed), 3Q –4:25

UH – Weatherspoon 2 pass from Dacus (Anderson kick), 4Q – 13:16

	WSU	UH
First Downs	23	13
Rushing Yards	56-154	21-68
Passing Yards	306	241
Passing (C-A-I)	19-36-1	17-40-2
Total Offense	92-460	61-309
Fumbles-Lost	2-1	2-1
Penalties-Yards	11-95	9-58
Punts - Avg.	6-46.0	8-45.4

Rushing – UH: Weatherspoon 14-80; WSU: Broussard 33-139.

Passing – UH: Dacus 8-11-0-153, Ware 8-28-2-44;

WSU: Rosenbach 19-36-1-306.

Receiving – UH: Mason 2-83-1, Dixon 4-52; WSU: Stallworth 8-120.

Attendance: 35,132

recovered by Houston's Keith Jenkins. The teams traded punts until WSU's Vernon Todd intercepted an André Ware pass at his own 45-yard line. Broussard bobbled a handoff and fumbled at the UH five, but WSU flanker Victor Wood recovered and took the ball the remaining five yards for the touchdown.

After forcing a Houston punt, WSU started on an 80-yard drive. Rosenbach hit Wood from 15 yards out with 8:39 left in the half, and Jason Hanson's PAT made it WSU 14, UH 3. Ware's next pass was intercepted and returned to the Houston 15. Hanson's 33-yard field goal extended the Cougars' lead to 17-3.

Houston pulled to within eight on its next possession when Ware hit Jason Phillips for a 44-yard completion and Chuck Weatherspoon scored on a one-yard run for UH's first touchdown of the day. However, Roman Anderson missed what would prove to be a crucial extra point attempt following Weatherspoon's score.

Washington State answered with a 10-play, 75-yard drive before halftime. Rosenbach scored from the one, and WSU led 24-9 at the break.

Houston's Cougars were not able to mount a drive in the third quarter until David Dacus replaced Ware with 6:07 on the clock. He quickly hit Kevin Mason with a 53-yard bomb down the right sideline. After a failed conversion pass, Houston trailed 24-15.

Washington State penetrated to the Houston eight, where Alton Montgomery stepped in front of a Rosenbach pass at the goal line and took it all the way back to the WSU 28 for a 72-yard return. Weatherspoon and Dacus combined to take the Cougars the rest of the way, with Weatherspoon earning the touchdown on a shovel pass from Dacus. After the Anderson PAT, Houston trailed by two with 13:16 left in the game.

Washington State's next drive stalled on the UH 34, where Rosenbach's pass on fourth and three fell incomplete. Houston was unable to sustain a drive and the teams exchanged punts. Houston got the ball back with 5:16 left and drove from its own 20 to the WSU 31. From there, Dacus hit Dixon with a 21-yard pass to the 10. Dixon eluded one tackle, but was hit by linebacker Tuineau Alipate and fumbled. The ball rolled to the five, where it was recovered by WSU's Artie Holmes with 2:44 left. WSU ran out the clock to secure the 24-22 victory.

1996 LIBERTY BOWL

#23 Syracuse 30, Houston 17 Dec. 26, 1996 • Liberty Bowl • Memphis, Tenn.

Houston's return to post-season play in the 38th Annual St. Jude Liberty Bowl marked a remarkable turnaround for the UH program under Kim Helton.

HOUSTONFOOTBALL

The Cougars headed into Memphis as one of the hottest teams in the country having won their last three games of the season to earn a share of the Conference USA championship.

On this day the rushing attack of the Orangemen proved to be too much for Houston's defense as UH fell to Syracuse 30-17 in front of 49,163 fans at Liberty Bowl Memorial Stadium and an ESPN national television audience.

Syracuse struck first after the initial kickoff with a four-play, 80-yard touchdown scoring drive. Quarterback Donovan McNabb scored from one yard out to put SU on top 7-0.

Houston returned the favor on its first drive of the game with a four-play, 77-yard scoring drive of its own. Quarterback Chuck Clements hit tailback Antowain Smith twice, including a touchdown reception of 21 yards to even the score at 7-7. A Clements to Scott Regimbald 51-yard pass put the Cougars in scoring position to set up Smith's reception.

With 9:02 left in the second period,

GAME STATISTICS							
Syracuse	7	9	0	14	30		
Hamatan	7	-	•	-	4-		

SU - McNabb 1 run (Trout kick), 1Q - 13:16

UH - Smith 21 pass from Clements (Villarreal kick), 1Q – 11:48

SU - Konrad 2 run (Trout kick), 2Q — 9:02 SU - Team safety, 2Q — 3:58

UH - Smith 3 run (Villarreal kcik), 2Q - 0:30

SU - McNabb 2 run (Trout kick), 4Q - 13:52

UH - Villarreal 23 field goal, 4Q –10:50

SU - Thomas 6 run (Trout), 4Q - 5:29

	SU	UH
First Downs	25	13
Rushes-Yards	64-396	27-124
Passing Yards	76	217
Passing (C-A-I)	4-10-0	14-28-1
Total Offense	74-472	55-341
Return Yards	80	148
Punts-Avg,	4-42.5	3-35.0
Fumbles-Lost	0-0	0-0
Third Down Conv.	9-15	3-11
Penalties-Yards	5-41	5-30
Time of Possession	38:01	21:59

Rushing – SU: Thomas 24-205, McNabb 12-53, Jones 7-42, Konrad 9-41, McIntosh 5-27, Morris 4-27, Maddox 1-13, Brown 1-4; UH: Smith 19-123, Sanford 6-37, Wheeler 1-0. Passing – SU: McNabb 10-4-0-76; UH: Clements 28-14-1-217. Receiving – SU: Maddox 2-47, Williams 1-16, Sinceno 1-13; UH: Smith 5-44, Wheeler 3-43, Johnson 2-16, Bryant 1-51, Regimbald 1-51, West 1-12, Sanford 1-0.

Attendance: 49,163

the SU rushing attack struck again when fullback Rob Konrad reached the end zone to up the score to 14-7. Later in the quarter Syracuse extended its lead to 16-7 after a snap sailed over the head of Houston punter Ignacio Sauceda as he stood deep in UH territory.

Houston came back before halftime as Smith rushed three times for 63 yards, including a 51-yard jaunt from UH's 46-yard line to SU's 3. He finished the drive with a three-yard touchdown run to pull Houston within two points going into the lockerroom.

The second half was far less eventful as both teams went scoreless in the third quarter. It was not until the clock read 13:52 in the final period that Syracuse's McNabb scored his second touchdown of the day, on a two-yard run, to give the Orangemen a 23-14 lead.

Houston was only able to put three more points on the board as Sebastian Villarreal hit a 23-yard field goal with 10:50 left in the game.

As it turned out, the ground game of Syracuse was just too much for the Cougar defense. Thomas rushed into the endzone from six yards out to put an end to the day's scoring at 30-17.

109

HOUSTONFOOTBALL



BOWL HISTORY

2003 SHERATON HAWAI'I BOWL

Hawai'i 54, Houston 48 (3 OT) Dec. 25, 2003 • Aloha Stadium • Honolulu

GAME STATISTICS

Houston 10 10 0

UH - Bell 21 field goal, 1Q - 9:05

HA - Miranda 19 field goal, 10 -5:48

UH – Bell 35 field goal, 2Q –4:42

UH - Evans 6 run (Bell kick), OT1

*UH – Battle 4 run (Bell kick), 0T2*HA – Rivers 18 pass from Chang (Miranda kick), 0T2

HA – Brewster 8 run (pass failed), OT3

First Downs

Rushes-Yards

Comp.-Att.-Int.

Passing Yards

Return Yards

Punts-Average

Fumbles-Lost

Third Down Conv.

Time of Possession

Penalties-Yards

HA - Miranda 29 field goal, 2Q -1:53

UH - Battle 2 run (Bell kick), 2Q -11:16

HA – Brewster 1 run (Miranda kick), 30 – 13:23

UH – Battle 2 run (Bell kick), 4Q –14:18

HA - Rivers 7 pass from Chang (Miranda kick), 3Q - 4:35

 ${\rm HA-Rivers\,4\,pass\,from\,Chang\,(Miranda\,kick),\,4Q-9:51}$

UH – Marshall 81 pass from Kolb (Bell kick), 4Q –0:22

UH

25

54-185

19-34-2

332

223

5-46.6

2-0

7-19

10-105

29:50

Rushing - UH: Battle 19-124, Evans 22-66, Schirmer 2-8,

Kolb 8-7, Marshall 2-(-9), Team 1-(-11);

Passing - UH: Kolb 34-19-2-332;

Hawai'i: Brewster 14-79, West 6-33, Bass 6-27,

Hawai'i: Chang 42-26-1-475, Whieldon 5-3-0-52,

Middleton 3-25, Pritchett 2-31, Kolb 1-8, Hopkins 1-8;

Hawai'i: Rivers 7-143, Komine 7-73, Cockheran 5-162,

Brewster 3-40, Welch 3-31, Poumele 2-27, Herbert 1-48,

Receiving - UH: Marshall 7-157, McCullar 5-103,

Whieldon 5-12, Team 1-(-1), Chang 6-(-36).

HA – Komine 11 pass from Chang (Miranda kick), OT1

10 14

14

7 7

UH - McCullar 34 pass from Kolb (Bell kick), 1Q - 11:53

HA – Herbert 48 pass from Chang (Miranda kick), 2Q – 14:28

7

0 48

6

Hawai'i

38-114

29-47-1

51

4-41.0

2-1

6-14

5-45

30:10

In an "Instant Classic" performance, the University of Houston and the University of Hawai'i battled for over four hours and three overtimes before the Warriors concluded Christmas Day with a 54-48 win over the Cougars.

The fact that the game made it to overtime was a testament to the never-say-die attitude of the Cougars. With Hawai'i ahead by seven in the waning moments of regulation, the Cougars eventful season looked to be over as the Warriors lined up for a 29-yard field with just over a minute to play. When the field-goal attempt went wide, the Cougars still had a chance. And, the Red and White did not disappoint.

In what will be described as "Vincent's Run", the Cougars tied the game up on a miraculous play. Facing a third-and-11 from their own 19-yard line with less than 30 seconds left to play, Kevin Kolb found Vincent Marshall on a quick pass that Marshall turned into an 81-yard touchdown as he outraced the Warrior secondary to tie the game.

Both teams scored touchdowns in both the first and second overtimes, setting the stage for the dramatic third overtime. The Warriors took the lead on an eight-yard run by Michael Brewster, but UH's Will Gulley intercepted Hawai'i's two-point attempt.

The Cougars took over on their possession, needing a touchdown to send it to a fourth overtime, but more importantly, could get the two points needed for the victory; however, the Cougars failed to convert on fourth down.

Houston jumped on the board first after taking the opening kickoff and driving down the field to score first. Kolb hooked up with Chad McCullar from 34 yards out to give

Houston a quick 7-0 lead. A Dustin Bell field goal on the next possession increased the lead to 10-0. The Warriors tied the score up by scoring the game's next 10 points on a 19-yard field goal and a 48 yard pass from Timmy Chang, who relieved starter Jason Whieldon, to Clifton Herbert.

Bass 1-3

Attendance: 25,551

The Cougars regained the lead on the first of three rushing touchdowns by Jackie Battle, and then increased their advantage to 20-10 with Bell's second field goal on the afternoon.

Hawai'i took control of the game by scoring 17 unanswered points, including two more scoring tosses by Chang. After an exchange of touchdowns by Houston and Hawai'i, the Warriors took the lead again when Chang hooked up with Jason Ribers from four yards out with less than 10 minutes to play, which set the stage for Marshall's heroics.

Battle was named the MVP for the Cougars after rushing for a career-high 124 yards and three touchdowns

2005 FORT WORTH BOWL

Kansas 42, Houston 13

Dec. 23, 2005 • Amon G. Carter Stadium • Fort Worth , Texas

Jason Swanson threw for 307 yards and four touchdowns, one more than he had in the regular season, and the Kansas Jayhawks beat Houston 42-13 in the Fort Worth Bowl for their first winning season and first bowl victory in 10 years.

Tailback Jon Cornish turned two shovel passes from Swanson into scores, and also rushed for 101 yards on 16 carries. Brian Murph, who hadn't returned a kick all season, turned a muffed punt into an 85-yard score in the first quarter that put the Jayhawks (7-5) ahead to stay. He also caught a 48-yard TD pass.

Houston (6-6) has lost six straight bowls since winning the 1980 Garden State Bowl.

Swanson started his fifth straight game, going 19-for-29 in his fourth victory and earning MVP honors. The senior was the third starting quarterback used by Kansas this year. He hurt his leg during the preseason, but took over in late October after Adam Barrman and Brian Luke struggled.

Cougars junior quarterback Kevin Kolb started his 36th straight game and became the career total offense leader at the school where David Klingler and André Ware also threw passes. Kolb was 20-of-44 passing for 214 yards with three interceptions, all turned into scores by Kansas.

Kolb had a 1-yard sneak for Houston's only touchdown. The Cougars were held to a season-worst 244 total yards after leading

Conference USA with 457 a game during the regular season. Kansas had 538 yards.

Charlton Keith got between Kolb and his intended receiver on a quick-out pass in the fourth quarter. He jumped up and grabbed the pass, then sprinted 14 yards and dived into the end zone.

Theo Barnes had two interceptions for the Jayhawks. The first set up Cornish's 30-yard TD catch in the third quarter, and the second led to Murph's TD catch with 9 minutes left for the final touchdown. Five minutes into the game, Murph muffed a punt. The ball rolled several yards away from him

before he picked it up, circled around several defenders and ran all the way to the left sideline. He then cut back across the field and slipped past a tackler into the open.

Swanson had completions of 31 and 19 yards on the first two plays, but the Jayhawks didn't

get another first down on the opening drive. The Cougars then went three-and-out before Justin Laird's 57-yard punt that Murph muffed. Cornish's first TD was a 13-yard play in the second quarter. Mark Simmons added a 32-yard

cornisns first 1D was a 13-yard play in the second quarter. Mark Simmons added a 32-yard score in the third when he caught Swanson's pass near the 20, then was free when he twisted inside and the defender slipped.

GAME STATISTICS

Kansas 7 7 14 14 42 Houston 0 10 3 0 13

KU – Murph 85 punt return (Webb kick), 1Q–10:26 **UH – Bell 32 FG, 2Q–14:22**

KU – Cornish 13 pass from Swanson (Webb kick), 2Q–12:49 *UH – Kolb 1 run (Bell kick), 2Q–0:57*

KU – 30 pass from Swanson (Webb kick), 3Q–12:43

UH – Lawrence 44 FG, 3Q–8:29

KU – Simmons 32 pass from Swanson (Webb kick), 3Q–4:57 KU – Keith 14 interception return (Webb kick), 4Q–12:23

KU - Murph 48 pass from Swanson (Webb kick), 4Q-9:08

KU	UH
29	15
39-198	24-30
21-32-0	20-44-3
340	214
131	64
2-43.0	7-44.9
1-1	1-0
4-11	4-14
14-138	4-54
33:29	26:31
	29 39-198 21-32-0 340 131 2-43.0 1-1 4-11 14-138

Rushing — KU: Cornish 16-101, McAnderson 7-41, Swanson 7-33, Green 9-23; UH: Battle 3-8, Kolb 9-8, Gilbert 9-7. Marshall 1-7. Evans 2-0.

Passing — **KU:** Swanson 19-29-0-307, Luke 2-3-0-33; **UH:** Kolb 20-44-3-214.

Receiving – KU: Gordon 6-86, Simmons 5-77, Murph 4-78, Cornish 2-43, Henry 2-33, Fine 2-23; UH: Avery 5-71, Briles 4-36, Gilbert 3-41, McGilvray 3-29, McDaniel 2-15, Marshall 2-12, Harvey 1-10.

Attendance: 33,500

9 0





BOWL HISTORY

2006 AUTOZONE LIBERTY BOWL

South Carolina 44, Houston 36 Dec. 29, 2006 · Liberty Bowl · Memphis, Tenn.

With 56,103 in attendance, the University of Houston football team took to the field December 29, 2006 at the AutoZone Liberty Bowl in Memphis, Tenn. Houston faced off against the South Carolina Gamecocks of the SEC in just the third-ever meeting between the two schools.

After scoring four touchdowns in the first half, Houston was unable to hold off the Gamecocks, falling 44-36, in what CollegeFootballNews.com named the 4th-best bowl game of 2006.

The Cougars took an early lead off a 32-yard pass from Kevin Kolb to Vincent Marshall on their first drive of the game. But, the Gamecocks responded late in the first quarter on their second drive with a 2-yard touchdown run by Cory Bovd.

Down a touchdown in the second quarter, Kolb connected with Mark Hafner on a 4-yard pass to even the game at 14 all. Houston would regain the lead with 2:09 left in the first half when Jackie Battle scored from 42 yards out, running untouched to the end zone.

With the first half winding down, Houston scored again when Marshall broke away for a 77-yard touchdown run. It was the longest catch in the Liberty Bowl since 1997, when Pittsburgh had an 89-yard pass against Southern Miss.

With 55 points scored in the first half, Houston and South Carolina combined for the highest scoring half in Liberty Bowl history.

GAME STATISTICS

South Carolina 7 44 36

UH - Marshall 32 pass from Kolb (Bell kick), 1Q-12:59

SC - Cory Boyd 2 run (Succop kick), 1Q-2:09

SC – Pavlovic 1 pass from Mitchell (kick failed), 2Q-10:47 UH – Hafner 4 pass from Kolb (Bell kick), 2Q–6:12 SC - Rice 19 pass from Mitchell (Succop kick), 2Q-2:53

UH - Battle 42 run (Bell kick), 2Q-2:09

SC - Boyd 9 run (Succop kick), 20-0:42

UH - Marshall 77 pass from Kolb (Bell kick), 2Q-0:11 SC - Succop 45 FG, 3Q-9:55

SC - McKinley 43 pass from Mitchell (Succop kick), 4Q-12:15 SC - McKinley 43 pass from Mitchell (Succop kick), 4Q-7:39

UH – Battle 3 run (Anthony Alridge run), 4Q-5:42

	SC	UH
First Downs	25	27
Rushes-Yards	41-189	33-135
CompAttInt.	19-29-1	27-40-1
Passing Yards	323	392
Total Offense	512	527
Punts-Average	2-45.0	3-42.3
Fumbles-Lost	1-0	2-1
Third Down Conv.	6-12	7-13
Penalties-Yards	9-93	4-40
Time of Possession	33:19	26:41

Rushing – SC: Boyd 18-94, Davis 14-72, Mitchell 8-22, Whiteside 1-1; UH: Battle 11-85, Alridge 10-55, Pope 3-27,

Passing - SC: Mitchell 19-29-1-323; UH: Kolb 26-39-1-386, Alridae 1-1-0-6.

Receiving – SC: Rice 8-139, Boyd 4-45, McKinley 3-112, Stafford 2-19, Newton 1-7, Pavlovic 1-1; UH: Marshall 9-201, Avery 7-72, Ealy 3-48, McDaniel 3-0, Harvey 2-33, Hafner 2-14, Alridge 1-24.

Attendance: 56.103

The third quarter proved to be all about defense. South Carolina scored the only points of the quarter on a 45-yard field goal by Ryan Succop. They took that momentum into the fourth quarter, scoring two touchdowns. The Gamecock's Blake Mitchell connected with Kenny McKinley on both scoring plays.

The Cougars pulled within eight points with just under six minutes left in the game, when Battle scored on a 3-yard run and Anthony Alridge completed the two-point conversion; however, it wouldn't be enough as South Carolina held off Houston for the win.

"We were very excited and anxious about the game, and I think we performed well as a football team. In a couple of instances we had a couple of unforced errors that I will take the fall for. But, just like our team has all season long; we battled hard. Our guys played hard, they fought hard, they believed. That's an inspiration to me as a coach," head coach Art Briles said after the

The two teams combined for 1,039 yards of total offense, the most ever in Liberty Bowl history. Houston gained 527 yards and the Gamecocks had 512.

Kolb was named Houston's Outstanding Offensive Player after completing 26-of-39 passes for 386 yards and three touchdowns. With his three tackles, one interception and one pass break up, Willie Gaston was named Houston's Outstanding Defensive Player.

2007 TEXAS BOWL

TCU 20, Houston 13

Dec. 28, 2007 • Reliant Stadium • Houston

The Cougars had a late rally come up short and dropped a 20-13 decision to TCU in the 2007 Texas Bowl at Reliant Stadium

HOUSTON FOOTBALL

Houston pulled within seven after a 32-yard field goal from T.J. Lawrence with 1:57 left in the game. TCU (8-5) won its eighth-straight game over Houston, dating back to 1993.

The Cougars got the ball back with 1:32 left after a three-and-out stand by the defense and started from their own two-vard line.

Case Keenum engineered a seven-play 79-yard drive that had the Cougars at the TCU 19-yard line with 14 seconds remaining. UH had three shots at the end zone but came up short on all three.

Donnie Avery made four catches for 60 yards in the march down the field. He finished with 10 catches for 120 yards.

Keenum threw a fade into the end zone that was just over the finger tips of Jeron Harvey and couldn't connect on a jump ball to L.J. Castile. On the game's final play, Keenum was flushed out of the pocket and hit as he threw by TCU's Chase Ortiz and the ball ended up in the dirt, handing the Cougars their eighth-straight bowl defeat.

GAME STATISTICS 20 Houston 13

UH - Kohn 67 pass from Keenum (Lawrence kick), 10 - 0:08

TCU - Dalton 3 run (Manfredini kick), 20 - 10:24

UH – Lawrence 39 field goal, 2Q – 0:10 TCU – Manfredini 29 field goal, 3Q – 6:30

TCU – Watts 7 run (Manfredini kick), 4Q – 14:28

TCU - Manfredini 36 field goal, 4Q - 7:28

UH – Lawrence 32 field goal, 4Q – 1:57

	TCU	UH
First Downs	19	20
Rushes-Yards	39-116	30-32
CompAttInt.	21-30-1	23-38-0
Passing Yards	249	335
Total Offense	365	367
Punts-Average	7-376	6-50.2
Fumbles-Lost	0-0	0-0
Third Down Conv.	5-15	4-15
Penalties-Yards	11-85	6-73
Time of Possession	31:32	21:28

Rushing - TCU: Watts 12-46, Christian 12-42, Dalton 11-17, Turner 3-10, Dickerson 1-1. **UH:** Alridge 15-29, Kohn 1-5, Ganaway 1-0, Keenum 13-(-2).

Passing - TCU: Dalton 21-30-1-249. UH: Keenum 23-38-0-335. Receiving - TCU: Dickerson 3-57, Bryant 3-56, Reagan 3-35, Christian 3-30, Kerley 3-15, Johnson 2-17, Young 1-15, Turner 1-12, Frosch 1-9, Watts 1-3. UH: Avery 10-120, McDaniel 5-55, Harvey 4-64, Kohn 1-67, Gilbert 1-16, Castile 1-9. Alridge 1-4.

Attendance - 62,097

Keenum finished 23-of-38 for a career best and Texas Bowl record 335 yards and a touchdown. He was sacked five times on the night. He also set bowl records for completions (23), attempts (38) and longest touchdown pass (67 yards).

Rocky Schwartz led all players with a Texas Bowl record 16 tackles including 15 solo stops. Leading 10-7 at halftime, the Cougars struggled offensively in the third quarter tallying 19 yards and one first down.

TCU tied things up at 10 after Chris Manfredini hit a 29-yard field goal with 4:56 left in the third quarter.

The Horned Frogs added 10 more points in the fourth guarter after a seven-yard run by Justin Watts with 14:28 left and a 36-yard field goal from Manfredini with 7:28 left in the game.

The Cougars opened up the scoring in the game late in the first guarter after Keenum connected with Andre Kohn on a 67-yard touchdown strike. The play capped a two-play drive that took just 57 seconds. It was the longest play from scrimmage in Texas Bowl history.

TCU tied things up with 10:24 left in the half after Andy Dalton called an 11-play 75-yard with a three-yard touchdown scamper. Dalton, the Texas Bowl MVP, finished 20-for-30 for yards and an interception. He also added 14 yards rushing and was sacked twice.

Houston took a 10-7 lead on the heels of a 36-yard field goal by Lawrence with 10 sec

Anthony Alridge was held to a season-low 29 yards rushing and four-yards receiving. Over UH was held to 32 yards rushing and no touchdowns.

Brian Bonner and Jason Phillips tallied 10 tackles apiece to lead the TCU defense. Phillips added two tackles for a loss and a sack.

Chase Turner set three Texas Bowl punting records including the longest punt in bowl his (65 yards), highest gross punting average (50.2) and most punts (6).

HOUSTON FOOTBALL



BOWL HISTORY

2008 BELL HELICOPTER ARMED FORCES BOWL

Houston 34, Air Force 28

Dec. 31, 2008 • Amon G. Carter Stadium • Fort Worth, Texas

Freshman running back Bryce Beall rushed for 135 yards and a touchdown GAME STATISTICS and added 92 receiving yards to help lead the University of Houston football team to a 34-28 win over Air Force during the Bell Helicopter Armed Forces Bowl at Amon G. Carter Stadium.

Beall, who accounted for 229 yards of all-purpose yards, finished the season with 1,247 rushing yards, becoming the first freshman in school history to reach that milestone.

STAFF

With the win, the Cougars finished the season with an 8-5 record and won their first bowl game since a 35-0 decision over Navy during the 1980 Garden State Bowl in East Rutherford, N.J., on Dec. 22, 1980. The win snapped an eight-game losing skid in bowl games.

Sophomore quarterback Case Keenum threw for 252 yards and a touchdown on 22-of-33 passing but saw his school-record streak of consecutive 300-yard passing games snapped at 13 straight games dating back to last season.

The game started on a positive note for the Cougars when Roisean Haynes forced a fumble on the opening kickoff and junior Brandon Brinkley jumped on the loose ball to set up the offense on the Air Force 25.

Four plays later, Beall plunged into the end zone from one yard out to hand the Cougars an early 7-0 lead.

Air Force wasted little time in knotting the game at 7-7. Taking over on their 23-yard line, the Falcons marched 77 yards in little less than

Houston	17	0	7	10	34
Air Force	7	10	3	8	28
	Houston	Houston 17	Houston 17 0	Houston 17 0 7	Houston 17 0 7 10

UH - Beall 1 run (Mannisto kick), 10-13:27

AFA - Tew 2 run (Harrison kick), 1Q-11:28

UH – Keenum 1 run (Mannisto kick), 1Q–8:10

UH - Mannisto 22 FG, 1Q-0:04

AFA – Jefferson 5 run (Harrison kick), 20–9:52

AFA - Harrison 44 FG. 20-2:28

UH - Keenum 4 run (Mannisto kick), 3Q-12:28

AFA – Harrison 37 FG, 3Q–3:51

UH - Kohn 13 pass from Keenum (Mannisto kick), 4Q-10:58 AFA – Tew 2 run (Jefferson rush), 4Q-6:06

UH - Mannisto 37 FG. 40-3:24

	UH	AFA
First Downs	20	21
Rushes-Yards	32-163	67-243
CompAttInt.	22-33-1	8-18-0
Passing Yards	252	109
Total Offense	415	352
Punts-Average	4-44.2	3-43.7
Fumbles-Lost	2-2	2-2
Third Down Conv.	7-13	11-22
Penalties-Yards	4-25	3-11
Time of Possession	21:53	38:07

Rushing - UH: Beall 22-135, Carrier 3-26, Kohn 3-7, Team 1-(-1), Keenum 3-(-4); AFA: Tew 27-149, Clark 16-57, Jefferson 14-14, Lumpkin 6-12, Armstrong 1-10, Southworth 1-8, Halderman 2-(-7)

Passing - UH: Keenum 22-33-1-252; AFA: Jefferson 7-14-0-98, Smith 1-4-0-11.

Receiving - UH: Carrier 5-49, Rodriguez 5-19, Beall 4-92, Kohn 3-32, Smith 2-25, Castile 2-20, Hafner 1-15; AFA: Armstrong 2-60, Cousins 2-12, Madsen 1-14, Paffett 1-11, Halderman 1-10, Dekker 1-2.

Attendance: 41,127

two minutes with six straight rushing plays and tied the game on Jared Tew's 2-yard touchdown run. On the ensuing kickoff, the Cougars embarked on an eight-play, 65-yard drive that was capped by Keenum's 1-yard sneak into the end zone.

Later in the period, freshman linebacker Marcus McGraw stripped Asher Clark of the ball at the Air Force 24 and senior defensive end Phillip Hunt pounced on the loose ball and returned it to the Air Force 14. However, the Falcon defense stiffened and freshman kicker Jordan Mannisto's nailed a 22-yard field goal with four seconds remaining in the period.

On its ensuing possession, Air Force marched 76 yards in 12 plays and pulled to within a field goal at 17-14 on Tim Jefferson's 5-yard touchdown run at the 9:52 mark of the second quarter.

After a Cougar punt, a missed 28-yard field goal by Air Force and another UH punt, Air Force tied the game at 17-17 when Ryan Harrison booted a 44-yard field with 2:28 left in the first half.

Air Force looked ready to grab its first lead of the game when a Cougar fumble on the ensuing kickoff put the Falcons at the UH 29-vard line with 2:21 remaining. But the UH defense stiffened and pushed AFA back nine yards then Harrison missed from 55 yards out.

The two teams traded scoring possessions in the third quarter. UH took the opening kickoff and marched 69 yards on a seven-play drive that was capped on Keenum's 4-yard touchdown run with 12:28 remaining in the period for a 24-17 lead.

Air Force took over on the next possession on an 18-play drive that consumed 51 yards and took more than eight-and-a-half minutes off the clock. However the Cougar defense limited the Falcons to Harrison's 37-yard field goal with 3:46 left in the period to maintain a 24-20 advantage.

Houston looked to take control of the game, extending their lead, 31-20 on 20-yard field goal attempt by Mannisto and a punt by the Falcons on their next possession.

Five plays later, Keenum's pass to senior tight end Mark Hafner was intercepted and returned 19 yards by Aaron Kirchoff. The Falcons would pull within three after the interception on a 3-yard rushing touchdown by Tim Jefferson.

The Cougars capped the game with a 37-yard field goal from Mannisto with 3:24 left on the clock.

2009 BELL HELICOPTER ARMED FORCES BOWL

Air Force 47, rv/#25 Houston 20

Dec. 31, 2009 • Amon G. Carter Stadium • Fort Worth, Texas

Asher Clark and Jared Tew each ran for more than 100 yards with two touchdowns and Air Force's top-ranked pass defense had six interceptions against Case Keenum, leading the Falcons to a 47-20 victory over Houston in the Armed Forces Bowl.

Air Force's plan to limit Keenum and the nation's most explosive offense worked almost flawlessly. The Falcons ran for 402 yards to go with Tim Jefferson's effective passing (10 of 14 for 161 yards), holding the ball for 41 minutes and then coming up with the big defensive plays.

Anthony Wright had three interceptions, and Chris Thomas had two picks to go with his 12 tackles.

Keenum, who leads the nation in yards passing, was 24 of 41 with a season-low 222 yards and a touchdown for the Cougars (10-4). The six picks were a career high. In his other 13 games this season, he had only nine interceptions while throwing for 5,449 yards and 43 touchdowns.

After Air Force went ahead on Clark's 36-yard TD to cap the opening drive of the game, Keenum's first pass attempt deflected off his falling receiver and was intercepted by Wright. That set up Tew's 6-yard TD run for a 14-0 lead.

Tew finished with 26 carries for 173 yards, He had a 71-yard TD with 3:32 left in the game after Keenum tossed his fifth interception.

Clark had 17 carries for 129 yards for the Falcons, who had lost in the Armed Forces Bowl the past two seasons, including 34-28 to Houston a year ago. Air Force had lost three postseason games since winning in the 2000 Silicon Valley Bowl.

GAME STATISTICS

Houston	0	6	14	0	20
Air Force	14	10	10	13	47

AFA - Clark 36 run (Soderberg kick), 1Q - 12:38

AFA – Tew 6 run (Soderberg kick), 1Q – 8:52

UH – Hogan 33 field goal, 2Q – 14:51 AFA - Clark 22 run (Soderberg kick), 2Q - 8:55

UH – Hogan 33 field goal, 2Q – 1:21

AFA - Soderberg 27 field goal, 2Q - 0:00

UH - Carrier 79 kickoff return, 3Q - 14:47 AFA - Warzeka 100 kickoff return, 3Q - 14:31

UH - Edwards 10 pass from Keenum (Hogan kick), 3Q - 12:46

AFA – Soderberg 27 field goal, 3Q – 7:27

AFA - Jefferson 1 run (Soderberg kick), 40 - 14:05

AFA – Tew 71 run (Soderberg kick failed), 4Q - 3:32

	UH	AFA
First Downs	18	27
Rushes-Yards	20-109	72-402
CompAttInt.	24-41-6	10-14-0
Passing Yards	222	161
Total Offense	331	563
Punts-Average	2-45.5	2-42.5
Fumbles-Lost	0-0	1-1
Third Down Conv.	4-10	10-19
Penalties-Yards	6-45	5-50
Time of Possession	18:57	41:03

Rushing – UH: Sims 14-66, Keenum 4-26, Carrier 1-16, Beall 1-1. AFA: Tew 26-173, Clark 17-129, Jefferson 16-37, Warzeka 6-35, Walker 2-12, Southworth 2-10, Davis 1-6, Getz 1-2,

Hunter 1-(-2).

Passing – **UH:** Keenum 24-41-6-222;

AFA: Jefferson 10-14-0-161.

Receiving - UH: Sims 6-57, Carrier 5-31, Edwards 4-36, Cleveland 3-32, K. Johnson 2-36, Castile 2-7, Rodriguez 1-14, Beall 1-9. AFA: Fogler 4-89, Warzeka 3-45, Getz 1-13, Clark 1-8, Tew 1-6.

Attendance: 41,414

Houston's bowl win last year capped coach Kevin Sumlin's debut season and snapped an eightgame postseason losing streak that had spanned 28 years.

After Houston was held without a touchdown before halftime, Tyron Carrier returned the opening kickoff of the second half 79 yards for his fourth TD this season. He took the ball near the left sideline, then ran to the middle of the field before shooting through a gap and running untouched to get the Cougars within 24-13.

Air Force immediately responded with its first kickoff return for a touchdown since 1985. Jonathan Warzeka fielded the ball and stepped back into the end zone before running 100 yards. Five Houston players got their hands on him, but couldn't get him down.

According to STATS LLC, which has such data only since 1996, it was only the sixth game in that span involving FBS teams when there were kickoff returns for touchdowns on consecutive plays. None of them had been in a bowl game.

After the kickoff returns, Keenum threw a 10-yard TD to Patrick Edwards to make it 31-20, but that was all the Cougars got.

That gave Keenum a TD pass in 30 consecutive games, but this was the first time in that streak that he had more picks than scores.

The Cougars entered the Fort Worth Bowl leading the nation in total yards (581) while averaging 44 points. They managed only 331 total yards against the Falcons.

Air Force had allowed only 149 yards passing a game this season, even after giving up 377 in its regular-season finale at BYU.

Clark's 22-yard TD midway through the second quarter, when he took a pitch to the right and ran untouched to the end zone, made it 21-3. The only pass on that 11-play drive was a 13-yard completion by Jefferson, who by then was 5 of 5 for 71 yards, 10 more than Keenum.

When Jefferson slipped down trying to run on third-and-goal from the 2 with 17 seconds and no timeouts left just before halftime, he quickly got the offense off the field and the kicking team got out in time for Erik Soderberg's 27-yard field goal that made it 24-6.

SEASON





#GOCOOGS



BOWL HISTORY

2012 TICKET CITY BOWL

#20/17 Houston 30, #24/23 Penn State 14 Jan. 1, 2012 · Cotton Bowl · Dallas

Case Keenum finished his record-setting career with another performance for the GAME STATISTICS history books

The sixth-year senior threw for 532 yards and three touchdowns, leading No. 20 Houston to 30-14 victory against No. 24 Penn State in the TicketCity Bowl.

The Cougars (13-1) finished with a school record for victories and made Tony Levine a winner in his debut as Houston coach. Levine took over when Kevin Sumlin left to take the Texas A&M job after the regular season.

Keenum came into the game as the NCAA's career leader in yards passing and touchdowns passes, then set a bowl record with 227 yards passing in the first quarter.

"I'm biased, obviously. I'd put him right at the top," Levine said when asked where Keenum ranks among the best college quarterbacks of all time. "You don't win 13 games by accident and I don't think you don't break the records he broke by accident, either."

Keenum wasn't concerned with his place. He leaves Houston as the school career leader with 37 wins, and that's what he chose to focus on.

"As far as rankings and all that goes, I'm concerned with our team ranking and how we end up," Keenum said. "Thirteen and one, I hope we end up in the top 15 in the country."

"I thought the guys came out and they played hard. It's been a difficult year for them," Penn State interim coach Tom Bradley said. "It just didn't go our way."

П						
	Houston	17	7	3	3	30
	Penn State	0	7	7	0	14

UH – Edwards 40 pass from Keenum (Hogan kick), 1Q-13:08 UH - Hoaan 35 field aoal, 10-9:12

UH – J. Johnson 8 pass from Keenum (Hogan kick), 1Q-2:35 PSU - Green 6 run (Fera kick), 2Q-5:57

UH - Edwards 75 pass from Keenum (Hogan kick), 2Q-1:43 UH – Hogan 38 field goal, 3Q-4:21

PSU-Brown 69 pass from Bolden (Fera kick), 3Q-2:38

UH – Hogan 22 field goal, 4Q–14:52

UH	PSU
25	14
16-68	44-169
45-69-0	7-27-3
532	137
600	306
6-42.5	9-41.6
0-0	2-0
6-17	6-18
6-55	6-55
27:49	32:11
	25 16-68 45-69-0 532 600 6-42.5 0-0 6-17 6-55

Rushing – UH: Sims 6-39, Hayes 2-20, Keenum 7-10, Team 1-(-1); PSU: Green 15-63, Redd 14-53, Belton 6-38, Bolden 6-16, D. Smith 2-0, Team 1-(-1).

Passing - UH: Keenum 45-69-0-632; PSU: Bolden 7-26-3-137, Belton 0-1-0-0.

Receiving - UH: J. Johnson 12-148, Edwards 10-228, Carrier 9-44, R. Williams 6-58, Sims 5-30, E.J. Smith 2-13, Haves 1-11: PSU: D. Smith 2-49, S. Green 2-6, J. Brown 1-69, Haplea 1-12,

Attendance: 46,817

The Nittany Lions (9-4) were picked apart by Keenum. Penn State was allowing 162 yards passing per game, but Keenum threw for more than double that by halftime.

The Cougars raced out to a 17-0 lead in the first quarter behind Keenum's record-setting period. According to TicketCity officials, Louisville's Browning Nagle had the old mark with 223 yards against Alabama in the first quarter of the 1991 Fiesta Bowl.

Keenum worked the spread offense to perfection, with five different Cougars catching at least five balls. Patrick Edwards, one of the country's leading receivers, had 228 yards and two scores in the last game of his collegiate career. Justin Johnson had 12 catches for 148 yards.

Keenum is the ninth player in bowl history to pass for at least 500 yards. He thought he could have

"We left a lot out there," Keenum said. "There were a lot of throws I missed."

Houston came into the game determined to end the season on a high note having its BCS Bowl hopes dashed on Dec. 3. The undefeated Cougars fell to Southern Miss in the Conference USA championship game, costing UH a shot at the school's first BCS bid.

"That was the fluke," Levine said of the lone loss, "and not the 12 wins leading up to it."

Penn State quarterback Rob Bolden finished 7 of 26 passing for 137 yards, with three interceptions. Houston wanted Bolden, the backup quarterback all season, to air it out as much as possible.

"We know they were going to try to run the ball," Cougars linebacker Marcus McGraw said. "We just wanted to get them in second and long, third and long, and wanted them to pass the ball knowing they had a second-string quarterback."

2014 BBVA COMPASS BOWL

Vanderbilt 41, Houston 24 Jan. 4, 2014 • Legion Field • Birmingham, Ala.

Houston lost the bowl game but found a new wide receiver

HOUSTONFOOTBALL

Markeith Ambles had a touchdown catch as Houston rallied to pull even after trailing by 24 points, but the Cougars couldn't keep pace and Vanderbilt controlled the fourth quarter for a 41-24 victory in the BBVA Compass Bowl.

Ambles, a former top high school recruit who began his career at Southern California, had six catches for 105 yards, including a 6-yard touchdown

Houston coach Tony Levine said he anticipated Ambles' breakout game after the junior had only 11 catches in nine regular-season games. He joined the program late in preseason practice and made his debut the third week of the season.

Houston gained only 22 yards and had one first down in the first half but tied the game with 24 points in the third quarter. Kenneth Farrow had a 6-vard scoring run and John O'Korn threw scoring passes to and Deontay Greenberry and Ambles.

O'Korn completed 16 of 31 passes for 220 vards and two touchdowns with two interceptions. Daniel Spencer had three carries for 69 yards.

GAME STATISTICS

Vanderbilt 41 Houston 24

VU - Matthews 50 pass from Robinette (Spear kick), 1Q-9:57

VU - Robinette 8 run (Spear kick), 1Q-1:33

VU - Spear 24 field goal, 2Q-10:27 VU - Matthews 50 pass from Robinette (Spear kick), 2Q-7:09

UH - K. Farrow 6 run (Bullard kick), 3Q-10:12

UH – M. Ambles 6 pass from J. O'Korn (Bullard kick), 3Q-6:25

UH - K. Bullard 30 field goal, 3Q-3:19

UH – D. Greenberry 67 pass from J. O'Korn (K. Bullard kick), 3Q-0:19

VU - Kimbrow 21 run (Spear kick), 4Q-9:28

VU - Spear 35 field goal, 4Q-6:17

VU - Seymour 2 run (Spear kick), 4Q-1:42

	VU	UH
First Downs	14	12
Rushes-Yards	52-211	27-146
CompAttInt.	6-19-2	21-49-2
Passing Yards	184	238
Total Offense	365	384
Punts-Average	10-42.6	10-41.8
Fumbles-Lost	3-1	2-1
Third Down Conv.	2-16	1-17
Penalties-Yards	2-10	8-72
Time of Possession	35:41	24:19

Rushing - UH: Spencer 3-69, O'Korn 7-38, Farrow 8-28, Brooks 2-8, R. Jackson 2-6, Ward Jr. 5-(-3); VU: Seymour 20-89, Kimbrow 13-75. Robinette 15-37. Matthews 1-8. Tate 3-2.

Passing - UH: 0'Korn 20-47-2-228, Ward Jr. 1-2-0-10; VU: Robinette 6-19-2-154.

Receiving - UH: Ambes 6-105, Greenberry 6-96, Jackson 2-26, Ayers 2-14, Spencer 2-4, Ward Jr. 1-(-2), Harper 1-(-2), McDuffey 1-(-3); VU: Matthews 5-143, Krause 1-11.

Attendance: 42.717

Vanderbilt's Patton Robinette threw two 50-yard touchdown passes to Jordan Matthews. Robinette, starting after senior Austyn Carta-Samuels had season-ending surgery to repair a torn ACL in his left knee, also had an 8-yard scoring run as Vanderbilt built a 24-0 lead in the first half.

After Houston's big third quarter, Vanderbilt reclaimed the lead on Brian Kimbrow's 21-yard touchdown run. It was the start of 17 fourth-quarter points for the Commodores.

Vanderbilt closed the season with five straight wins, adding to Franklin's status as a possible candidate for coaching vacancies, including at Penn State and with the NFL Browns and Redskins. The Commodores played in three straight bowl games under Franklin - a first for the program - and completed their first back-to-back nine-win seasons.

Franklin talked after the game about Vanderbilt's returning players. He left the interview room without replying when asked if he would be back.

No Houston defender was near Matthews on his second 50-yard scoring catch in the second quarter. It capped a dominant first half for the Commodores.

Levine said he told his players at halftime they could make up the 24-point deficit quickly. A lost fumble by Robinette set up Farrow's 6-yard touchdown run to start Houston's third-quarter comeback.

Houston built on the momentum. Spencer's 62-yard run set up O'Korn's 6-yard touchdown pass to Ambles. O'Korn's 58-yard pass to Ambles set up a 30-yard field goal by Kyle Bullard. O'Korn's 67-yard touchdown pass to Greenberry tied the game.

Matthews, a senior who set Southeastern Conference records for career catches and yards receiving, had five catches for 143 yards and two touchdowns and was named the game's MVP. Robinette completed only one pass to another receiver - for 11 yards to Jonathan Krause.

Robinette completed 6 of 17 passes for 154 yards with two touchdowns and an interception. Seymour had 14 carries for 46 yards.

Matthews took advantage of a lead block by Krause to make his first touchdown catch. $A forced fumble by line backer {\it Chase Garnham} set up the {\it Commodores's econd touchdown}.$

After Houston's O'Korn threw a pass to Greg Ward Jr., a big hit by Garnham forced the fumbled recovered by Andrew Williamson at the Houston 16. Robinette, making his third career start, scored on an 8-yard keeper on fourth down.

HOUSTONFOOTBALL



BOWL HISTORY

2015 LOCKHEED MARTIN ARMED FORCES BOWL

Houston 35, Pittsburgh 34

Jan. 2, 2015 • Amon G. Carter Stadium • Fort Worth, Texas

Houston quarterback Greg Ward had just thrown his third touchdown GAME STATISTICS in a flurried comeback that included two recovered onside kicks in a row to get the Cougars within a point in the Armed Forces Bowl.

Interim coach David Gibbs never had a second thought on what to do with less than a minute left in the game.

"We decided to go for two at the end because we had the momentum."

Deontay Greenberry, already with two TD catches in that final 3:41, made a leaping catch in the back of the end zone for the two-point conversion and the Cougars beat Pittsburgh 35-34 on Friday with an improbable comeback the largest in an FBS game this season, and largest ever in a bowl game that didn't go into overtime.

Pitt (6-7) led 31-6 when ACC offensive player of the year James Conner had his second touchdown run with 14 minutes left in the game. The Panthers were still up 34-13 after Chris Blewitt's 29-vard field goal with 6:14 left before Houston's big finish.

Ward had an 8-yard TD pass to Greenberry before the Cougars recovered their first onside kick. That led to a 29-yard catch by Demarcus Ayers on a fourth-and-13 play with 1:58 left, and Houston tried another onside kick.

Houston	0	6	0	29	35
Pittsburgh	0	17	7	10	34

- Pitt Conne 1 run (Blewitt kick), 20-14:02
- UH Farrow 2 run (Bullard kick blocked), 2Q-5:40
- Pitt Bennett 12 run (Blewitt kick), 2Q-1:27
- Pitt Blewitt 52 field goal, 2Q-0:00
- Pitt Holtz 16 pass from Voytik (Blewitt kick), 3Q-5:10
- Pitt Conner 5 run (Blewitt kick), 40-13:58
- UH Farrow 8 run (Bullard kick), 4Q-10:43
- Pitt Blewitt 29 field goal, 4Q-6:14
- UH Greenberry 8 pass from Ward Jr. (Bullard kick), 4Q-3:41 UH – Ayers 29 pass from Ward Jr. (Bullard kick), 4Q-1:58
- UH Greenberry 25 pass from Ward Jr. (Greenberry pass from Ward Jr.), 4Q – 0:59

	UH	Pitt
First Downs	23	28
Rushes-Yards	40-212	41-227
CompAttInt.	15-25-0	18-36-0
Passing Yards	274	222
Total Offense	486	449
Punts-Average	5-40.8	2-43.5
Fumbles-Lost	0-0	0-0
Third Down Conv.	6-13	6-13
Penalties-Yards	9-100	5-44
Time of Possession	26:17	33:43

Rushing - UH: Farrow 22-103, Ward Jr. 14-92, Jackson 2-13, Avers 1-5, Team (1-(-1); Pitt: Conner 21-90, Ibrahim 5-42, Voytik 6-40, James 5-33, Bennett 3-17, Galambos 1-5,

Passing - UH: Ward Jr. 15-24-0-274, Farrow 0-1-0-0; Pitt: Voytik 18-35-0-222. Team 0-1-0-0.

Receiving – UH: Greenberry 4-85, Ambles 3-68, Jackson 3-37, Farrow 2-42, Ayers 2-29, Dunbar 1-13; Pitt: Boyd 9-112, Weatherspoon 3-46, Holtz 3-33, Ibrahim 2-22, Orndoff 1-9.

Attendance: 37,888

While the second one didn't go 10 yards on the rain-slickened field, the ball was touched by the same Pitt defender who couldn't handle the first one before Houston running back Kenneth Farrow jumped on it at the Cougars 43. Greenberry started the drive with a 38-yard catch, then on third-and-16 had a 25-yard TD with 59 seconds left.

Ward, the former Cougars receiver, had 237 of his 274 yards passing in the fourth quarter and also ran for 92 yards.

Farrow ran 22 times for 103 yards and two touchdowns for the Cougars, who have split their four appearances in the 12-year history of the Armed Forces Bowl.

Conner's 1-yard TD run a minute into the second quarter capped a 15-play, 92-yard drive, and Pitt led until the final minute of the game. The Cougars had a missed extra point after Farrow's 2-yard TD in the second quarter when Kyle Bullard slipped while kicking.

 $Voy tik threw \ was \ 18-of-35 \ passing \ for \ 222 \ yards \ and \ an impressive \ 16-yard \ TD \ catch \ by \ tight \ end$ J.P. Holtz between two defenders in the front corner of the end zone. But Voytik had six consecutive incompletions on a final desperate drive when only a pass interference penalty got Pitt a first down.

Boyd had nine catches for 112 yards, his 11th career 100-yard receiving game and moving from seventh to fourth on Pitt's career reception mark with 163, two more than Larry Fitzgerald.

2015 CHICK-fil-A PEACH BOWL

#14/16 Houston 38, #9/8 Florida State 24 Dec. 31, 2015 · Georgia Dome · Atlanta

Greg Ward Jr. and the Houston Cougars showed they could thrive in a big-game atmosphere against a big-name opponent.

Ward ran for two touchdowns and threw for another, leading Houston Football past turnover-plaqued Florida State 38-24 in the Chick-fil-A Peach Bowl on New Year's Eve.

Dalvin Cook was held to 33 yards rushing with a touchdown and a lost fumble. That left the Seminoles with five turnovers - half their total of 10 in 12 regular-season games.

Houston scored the most points allowed by Florida State this season.

The No. 9 Seminoles (10-3), who trailed 21-3 at halftime, tried to rally with two fourth-quarter touchdown passes by Sean Maguire.

Ward, the nation's only player to run for 1,000 yards and throw for 2,000 yards this season, threw for 238 yards and ran for 67 yards for No. 14 Houston (13-1).

Houston safety Trevon Stewart and cornerback William Jackson III each had two interceptions. Stewart also recovered a fumble.

Ward, the junior who started at wide receiver early last season before becoming a full-time quarterback, had touchdown runs of 7 and 6 yards. He left the game briefly after taking a hit

GAME STATISTICS

Houston 17 38 Florida State 14 24

UH - Ward Jr., 7 run (Cummings kick), 1Q - 5:17

FSU - Aguayo 20 field goal, 1Q - 0:37

UH - Allen 20 pass from Ayers (Cummings kick), 2Q - 6:11

UH - Ward Jr., 6 run, 20 - 4:30

FSU — Cook 1 run (Aguayo kick), 3Q - 10:18

UH – Cummings 39 field goal, 4Q - 12:50

FSU - Rudolph 65 pass from Maguire (Aguayo kick), 4Q - 11:12

UH – Allen 17 pass from Ward Jr. (Cummings kick), 4Q - 6:08 FSU — Wilson 14 pass from Maguire (Aguayo kick), 40 - 4:55

UH – Jackson 2 run (Cummings kick), 4Q - 1:59

UH	SU
27	17
53-187	23-16
28-46-1	23-48-4
261	397
448	413
7-41.6	6-51.5
0-0	1-1
13-23	6-15
4-30	6-66
34:27	25:33
	27 53-187 28-46-1 261 448 7-41.6 0-0 13-23 4-30

Rushing – UH: Ward Jr. 20-67, Jackson 16-54, Postma 3-37, Ayers 6-17, Farrow 3-9, Wilson 1-7, Team 1-(-4). FSU: Cook 18-33, Wilson 1-5, Patrick 1-(-1), Maguire 1-(-9), Cosentino 2-(-12).

Passing - UH: Ward Jr. 25-41-1-238, Ayers 1-2-0-20, Postma 2-2-0-3, Team 0-1-0-0; **FSU**: Maguire 22-44-4-392, Cosentino 1-4-0-5. Receiving - UH: Avers 9-82, Jackson 5-32, Allen 4-59, Dunbar 4-32, Wilson 2-31, Gage 2-8, Bonner 1-11, McCloskey 1-6. FSU: Wilson 8-68, Rudolph 7-201, Whitfield 4-56, Cook 2-26, Izzo 1-33, Stevenson 1-13.

Attendance: 71.007

in the third quarter, and was shaken up again with about 4 minutes remaining.

Ward returned to take the final snaps of the game, raising his arm in celebration before laying on his back, wallowing in the confetti which fell from the Georgia Dome roof. He was named offensive MVP of the game.

Houston backup quarterback Kyle Postma's 29-yard run set up Ryan Jackson's game-clinching 2-yard touchdown run with about 2 minutes left.

Ward completed 25 of 41 passes with one touchdown and one interception.

Houston's only loss this season, to Connecticut, came when Ward was out with an injury. He kept the Florida State defense off-balance by leading the Cougars' fast-tempo, no-huddle attack.

Maguire's 65-yard scoring pass to Travis Rudolph cut Houston's lead to 24-17 early in the fourth quarter. Ward answered with a 17-yard touchdown pass to Chance Allen, who was left uncovered as Florida State sent a defensive back on a blitz. Maguire added a scoring pass to Jesus Wilson later in the final quarter.

Maguire was hurt in the first quarter when hit by Adams. Maguire couldn't put pressure on his left leg as he was supported by trainers before leaving the field on a cart.

When Maguire was out, backup J.J. Cosentino completed only 1 of 4 passes for 5 yards. Maguire returned midway through the second quarter with the ankle wrapped.

Maguire's last interception came with 25 seconds remaining. He completed 22 of 44 passes for 392 yards with two touchdowns and four interceptions.

The Cougars won 13 games for the second time in school history, following the 2011 season.







BOWL HISTORY

2016 LAS VEGAS BOWL

rv/rv San Diego State 34, rv/rv Houston 10 Dec. 17, 2016 • Sam Boyd Stadium • Las Vegas

Donnel Pumphrey broke the NCAA career rushing record Saturday in his college finale, running for 115 yards and a touchdown in San Diego State's 34-10 victory over Houston in the Las Vegas Bowl.

Pumphrey passed former Wisconsin star Ron Dayne's mark of 6,397 yards on a 15-yard run early in the fourth quarter, wrapping up his career with 6,405 yards.

Pumphrey's senior total of 2,133 yards rushing ranks in the top 10 for an FBS player.

Ron Smith returned an interception 54 yards for a touchdown, Curtis Anderson caught a 28-yard touchdown pass from Christian Chapman, Juwan Washington ran for a touchdown, and John Baron kicked two field goals for the Aztecs (11-3). They overcame a 10-0 first-guarter deficit against the Cougars (9-4) for their second consecutive bowl win.

Neither the victory nor Pumphrey's record-setting performance seemed likely after Houston's defense absolutely smothered the Aztecs in the first quarter. Led by freshman Ed Oliver, Houston had seven tackles for loss on San Diego State's first 16 plays. Pumphrey had minus-1 yard rushing on seven carries in the first quarter and the Aztecs didn't have a first down until the first play of the second quarter - on a penalty for running into the kicker.

GAME STATI	STIC	S			
Houston	10	0	0	0	10
San Diego State	0	6	14	14	34

UH - Cummings 31 FG, 1Q-6:38

UH - Ward Jr. 2 run (Cummings kick), 1Q-1:22

SDSU - Baron 23 FG, 2Q-6:28 SDSU - Baron 28 FG, 2Q-1:29

SDSU – Pumphrey 32 run (Baron kick), 3Q-3:14

SDSU - Smith 54 interception return (Baron kick), 3Q-0:56 SDSU - Anderson III 28 pass from Chapman (Baron kick), 40-8:58

SDSU – Washington 7 run (Baron kick), 4Q-1:11

	UH	SDSU
First Downs	16	13
Rushes-Yards	41-25	37-127
CompAttInt.	25-34-4	10-14-0
Passing Yards	229	128
Total Offense	254	255
Punts-Average	4-40.0	7-36.7
Fumbles-Lost	0-0	0-0
Third Down Conv.	7-17	2-12
Penalties-Yards	2-10	3-25
Time of Possession	32:12	27:48

Rushing - UH: Catalon 14-18, Wilson 4-6, Corbin 1-1, Ward Jr. 22-0. SDSU: Pumphrey 19-115, Penny 10-23, Washington 3-8, Agnew 1-1, Team 1-(-1), Chapman 3-(-19).

Passing - UH: Ward Jr. 25-34-4-229. SDSU: Chapman 10-14-0-128

Receiving - UH: Wilson 5-52, Bonner 5-42, Johnson 4-31, Catalon 4-9, Corbin 3-51, Dunbar 2-23, McCloskey 2-21. SDSU: Wells 4-33, Anderson 1-28, Pumphrey 1-26, Bawden 1-20, Holder 1-12, Houston 1-5, Penny 1-4.

Attendance: 29,286

But Pumphrey started to gash Houston on the perimeter, giving San Diego State the lead for good on a 32-yard touchdown run late in the third quarter, and the defense intercepted four of Houston quarterback Greg Ward Jr.'s passes in the second half.

"When you are leaving your defense out there too long that's what happens," Houston coach Major Applewhite said. "When you give a great back that many at-bats and that many opportunities, one is going to hit at some point and it did."

Ward threw for 229 yards and had a 2-yard touchdown run, tying Bryce Beall's school record of 39 rushing touchdowns.

Houston finished with 254 yards of total offense and just 25 yards rushing.

2017 HAWAI'I BOWL

rv/rv Fresno State 33, Houston 27 Dec. 24, 2017 • Aloha Stadium • Honolulu

Houston Football saw its 2017 season come to an end as Fresno State earned a 33-27 win over the Cougars in the Hawai'i Bowl at Aloha Stadium.

HOUSTONFOOTBALL

Houston quarterback D'Eriq King finished with 269 passing yards on 23-of-43 passing with one touchdown, while rushing for 38 yards on nine carries.

Steven Dunbar, the Hawai'i Bowl MVP representative for Houston, led the offensive attack with 197 yards receiving on 10 catches. The 197 yards was a career-high and the 10 receptions tied a career-best for the senior in his final game in Scarlet and White.

Linell Bonner finished with 39 yards on seven catches and a touchdown.

Defensively, Alexander Myres had nine tackles and registered a blocked field goal return of 94 yards for a touchdown. D'Juan Hines tallied six tackles, while adding an interception and forced fumble.

Matthew Adams led Houston with 12 tackles, his ninth double-digit tackle game of his career.

Caden Novikoff hit two 31-yard field goals.

Houston Football jumped out to a 7-0 lead on Fresno State with 11:35 to play in the first half sparked by a 48-yard reception by Dunbar from King. The play led to a 1-yard touchdown rush for Ed Oliver, his first career rushing attempt.

The defense opened the game with four straight three-and-out stops on the Bulldogs, highlighted by an interception from Hines, his first career takeaway.

GAME STATISTICS

Fresno State 33 27

UH - Oliver 1 run (Caden Novikoff kick), 1Q-11:35

FS – McMaryion 1 run (Camacho kick), 2Q-14:13

FS - Camacho 27 FG. 20-9:45

UH - Novikoff 31 FG, 2Q-7:17 FS - Camacho 38 FG, 2Q-0:00

UH - Novikoff 31 FG, 3Q-7:57

UH - Myres 94 blocked FG return (Novikoff kick), 30-2:54

FS - Camacho 26 FG, 40-13:56 FS - Camacho 33 FG, 4Q-6:00

FS - Bryan 44 interception return (Camacho kick), 4Q-3:49

UH – Bonner 2 pass from D'Eriq King (Novikoff kick), 4Q-0:45

	FS	UH
First Downs	17	26
Rushes-Yards	30-72	39-131
CompAttInt.	33-49-1	23-43-1
Passing Yards	269	342
Total Offense	341	473
Punts-Average	5-43.4	3-45.7
Fumbles-Lost	1-1	1-1
Third Down Conv.	9-19	7-19
Penalties-Yards	6-44	7-52
Time of Possession	26:42	33:18

Rushing - FS: Hokit 11-64, McMaryion 9-50, Mims 8-18, Rivers 6-7, Scott 1-2, O'Neal 1-(-3), Team 3-(-7). UH: King 9-38, Catalon 11-16, Car 7-16, Leday 1-3, Oliver 1-1, Bonner

Passing - UH: McMaryion 33-48-1-342, Hokit 0-1-0-0. UH: King 23-43-1-269

Receiving - FS: Johnson 8-95, Rice 6-84, Jordan 6-80, Scott 4-23, Mims 3-24, Riddering 2-10, Rivers 2-8, Hokit 1-9, Grim 1-9. UH: Dunbar 10-197, Bonner 7-39, Lark 4-30, Car 1-4, Catalon 1-(-1).

Attendance: 20,546

Fresno State found the end zone on an 11-play drive that ended the first quarter and rolled into a score to open the second quarter to make it a 7-7 game.

The Bulldogs grabbed their first lead of the game following a 27-yard field goal to go ahead, 10-7 with 9:45 left in the first half.

King found Dunbar for a 50-yard first down, which set up a 31-yard field goal for Novikoff, making it a 10-10 game with 7:17 left in the second guarter.

Fresno State hit a 38-yard field goal as time expired in the first half to take a 13-10 lead into

Houston quickly responded to open the third quarter as the Cougars drove the field to set up a 31-yard field goal attempt for Novikoff, who made it a 13-13 game midway through the third.

Fresno State jumped back ahead with 4:21 remaining in the third on a 9-play, 75-yard drive as a 6-yard rushing touchdown ended the drive to make it 20-13.

After a Houston fumble, the Bulldogs attempted a 24-yard field goal, but Jeremy Winchester was credited with the blocked field goal, which was then returned by Myres for 94 yards and the touchdown to make it a 20-20 game with 2:54 left in the third quarter.

The blocked field goal return of 94 yards was the longest in Houston Football history.

Fresno State kicker Jimmy Camacho nailed his third field goal of the day, a 26-yarder, to put the Bulldogs back on top, 23-20 with 13:56 left in the game and then went on to break the Hawai'i Bowl record with his fourth made field goal -- a 33-yarder to give them a 6-point advantage.

The Bulldogs picked off a Houston pass and returned it for 44 yards to make it a 33-20 game. Houston used a 16-play, 76-yard drive to find the end zone as King's pass to Bonner for two yards made it a 33-27 game with 45 seconds left in the game.

Fresno State quarterback Marcus McMaryion passed for 342 yards on a 33-for-48 effort.

HOUSTONFOOTBALL



28

BOWL HISTORY

2018 LOCKHEED MARTIN ARMED FORCES BOWL

#22/25 Army 70, Houston 14

Dec. 22, 2018 • Amon G. Carter Stadium • Fort Worth, Texas

Army quarterback Kelvin Hopkins Jr. ran for 170 yards and an Armed Forces Bowl-record five touchdowns and the No. 22 Black Knights overwhelmed Houston 70-14 to reach 11 wins for the first time in program history.

The Black Knights won their ninth consecutive game since an overtime loss at playoff team Oklahoma exactly three months earlier.

Hopkins had a nifty 77-yard TD run on the last play of the first quarter for a 14-0 lead. The junior quarterback initially ran right before cutting back the other way and alluding one tackler. He sent two other defenders sliding to the ground when he switched directions again back toward the middle of the field.

Houston lost for the fourth time in five games since starting 7-1 and getting into the AP Top 25 poll for a week in late October. The Cougars suffered their most-lopsided loss in their 27 bowl games, and their biggest loss overall since a 66-10 loss at UCLA in 1997.

Along with his 11 rushing attempts before coming out of the game midway through the third quarter when it was 49-7, Hopkins completed the first 1,000-yard passing season for Army since 2007. He was 3-of-3 passing for 70 yards, including a 54-yarder that set up one of his three 1-yard TD plunges. He also had a 2-yard TD run.

GAME ST	ATISTI(CS			
Houston	0	7	0	7	14
Army	14	28	14	14	70

Army - Hopkins Jr. 1 run (Abercrombie kick), 10-3:58 Army – Hopkins Jr. 77 run (Abercrombie kick), 1Q-0:00 Army – Jones 26 fumble recovery (Abercrombie kick), 2Q-14:46 UH – Brooker 3 pass from Tune (Witherspoon kick), 2Q-12:04

Army - Hopkins Jr. 1 run (Abercrombie kick), 20-10:46 Army - Hopkins Jr. 2 run (Abercrombie kick), 2Q-7:24 Army - Hobbs 11 run (Abercrombie kick), 2Q-0:51

Army - Hopkins Jr. 1 run (Abercrombie kick), 3Q-12:09 Army - Slomka 3 run (Abercrombie kick), 30-1:21 Army – Asberry 15 pass from Thomas (Abercrombie kick), 4Q–10:31

UH – Tune 6 run (Witherspoon kick), 4Q-6:25 Army – Thomas 20 run (Abercrombie kick), 4Q-1:58

	UH	Army
First Downs	23	25
Rushes-Yards	44-72	55-491
CompAttInt.	22-33-0	3-3-0
Passing Yards	223	78
Total Offense	295	569
Punts-Average	4-39.0	1-(-39)
Fumbles-Lost	4-2	2-1
Third Down Conv.	2-13	7-7
Penalties-Yards	5-33	7-60
Time of Possession	27:11	32:49

Rushing - UH: Carr 9-57, Tune 19-24, Williams 6-21, Stevenson 3-5, Corbin 1-1, Bryson Smith 1-(-5), Carmouche 2-(-14), Justice (3-(-17); Army: Hopkins Jr. 11-170, Asberry 5-85, Woolfolk 11-71, Davidson 5-45, Hobbs 5-37, Slomka 5-26, Thomas 6-24, McCoy 4-17, Bolton 2-8, Hancock 1-8.

Passing - UH: Tune 21-32-0-230; Egbule 1-1-0-(-7). Army: Hopkins Jr. 2-2-0-63, Thomas 1-1-0-15.

Receiving - UH: Stevenson 8-72, Brooker 4-45, Lark 3-30, R. Singleton 2-13, Corbin 1-22, J. Singleton 1-20, Mark 1-15, Trahan 1-13, Stuard 1-(-7); Army: Cline 1-54, Asberry 1-15, Woolfolk 1-9.

Attendance: 44,738

Army got 507 of its 592 total yards on the ground in its highest-scoring game this season - and the most points in the program's nine bowl appearances. The Black Knights won a bowl for the third consecutive year, including last year's Armed Force Bowl over San Diego State.

2020 NEW MEXICO BOWL

Hawai'i 28, Houston 14 Dec. 24, 2020 · Toyota Stadium · Frisco, Texas

GAME STATISTICS

Sophomore wide receiver Nathaniel Dell posted six catches for 112 yards and a touchdown, but it would not be enough as Hawai'i took advantage of a quick start to claim a 28-14 win in the New Mexico Bowl inside Toyota Stadium.

Hawai'i took advantage of two Houston turnovers to score 14 points in the first quarter and built a 21-0

However, the Cougars mounted a comeback in the second half and moved to within a touchdown in the third quarter.

After compiling only 87 yards in the entire first half, Houston took the second-half kickoff and embarked on a 17-play, 75-yard drive that was capped when junior quarterback hit Dell on a 7-yard touchdown strike for a 21-7 Hawai'i lead with 7:39 left.

Forcing a 3-and-out on Hawai'i's next possession, the Cougars made it a one-score game at 21-14 when Tune connected with junior tight end Christian Trahan on a 26-yard touchdown with 3:45 remaining.

Unfortunately, that would be as

close as Houston would get the rest of the way. On the ensuing kickoff, Hawai'i's Calvin Turner outraced the Cougar defenders to the end zone on a 92-yard touchdown return.

Tune finished with 216 yards and a pair of touchdowns on 20-of-38 passing but was picked off three times. Trahan posted five catches for 88 yards and a score, while senior running back Mulbah Car led the Houston ground attack with 47 rushing yards on 15 carries.

Hawai'i quarterback Chevan Cordeiro led the Rainbow Warriors with 136 passing yards and three touchdowns.

On the defensive side, Houston defensive back Hasaan Hypolite led the Cougars with 10 tackles, including five solo stops, and added a pass breakup. Senior safety Deontay Anderson logged nine tackles and one sack as the Cougars limited Hawai'i to just 35 total yards.

Houston 14 14 **HAW** – Hunter 3 pass from Cordeiro (Shipley kick), 1Q – 10:43 HAW – Turner 75 pass from Cordeiro (Shipley kick), 1Q - 3:35HAW - Laulu 4 pass from Cordeiro (Shipley kick), 2Q - 8:05 UH – Dell 7 pass from Tune (Witherspoon kick), 3Q – 7:39 UH – Trahan 26 pass from Tune (Witherspoon kick), 3Q – 3:45 **HAW** – Turner 92 kickoff return (Shipley kick), 3Q – 3:29 lead at the halftime break.

	HAW	UH
First Downs	11	20
Rushes-Yards	34-131	38-58
CompAttInt.	15-23-0	21-43-3
Passing Yards	136	249
Total Offense	267	307
Punts-Average	8-38.4	7-43.7
Fumbles-Lost	1-0	0-0
Third Down Conv.	4-14	7-9
Penalties-Yards	3-40	5-25
Time of Possession	26:56	33:04

Rushing - HAW: Turner 12-60, Hunter 12-44, Cordeiro 8-33, Team 2-(-6). UH: Car 15-47, Porter 9-30, Smith 3-5, Holgorsen 1-(-8), Tune 10-(-16).

Passing - HAW: Cordeiro 15-23-0-136. UH: Tune 20-39-3-216, Holgorsen 1-5-0-33.

Receiving - HAW: Turner 4-88, Smart 3-33, Hunter 3-9, Laulu 2-4. Stovall 2-1. Eletise 1-1. UH: Dell 6-112. Trahan 5-88. Porter 4-3, Sawyer 3-24, Bradley 2-14, Street 1-8.

Attendance: 2,060

6000		net a series
	ESTE RIDGE	



HOUSTON FOOTBALL YEAR-BY-YEAR HISTORY

Year	Coach	Captain(s)	W	Overa L	all T	Pct.	National Ran AP/UPI-Coaches		onferer L	nce T Pct.	Finish
Lone Sta 1946	ar Conference (12 Jewell Wallace	2-20 • 4-13 LSC) Bill Cook, Tony Ditta	4	6	۸	400		1	4	0 200	5+h
1947	Jewell Wallace	Boyd Tingle, Evan Weaver	3	8	0	.400 .273	-	0	6	0 .200 0 .000	5th 7th
1948	Clyde Lee	Cecil Towns, Jack Gwin	5	6	0	.454	-	3	3	0 .500	<u>4th</u>
	ast Conference (5		5	4	1	FF0		1	2	0 222	اب. د
1949	Clyde Lee	Aubrey Baker, Cecil Towns		4		.550	-			0 .333	3rd
<mark>Indepe</mark> r 1950	ndent (4-6) Clyde Lee	Bill Moeller, Max Clark	4	6	0	.400	-	-	-		
Missour	ri Vallev Conferen	ice (49-37-3 • 23-10-1 MVC • 4 Championships • 1 Bowl Win • 1 Bowl)									
1951*	Clyde Lee	Gene Shannon, John O'Hara, Buck Miller	6 8	5	0	.545 .800	- /10	2	2 0	0 .500 0 1.000	4th
1952 1953	Clyde Lee Clyde Lee	Howard Clapp, John Carroll, J.D. Kimmell Buddy Gillioz, Paul Carr	4	2 4	1	.500	-/19 -	1	2	0 .333	1st 3rd
1954 1955	Clyde Lee Bill Meek	Jack Patterson, George Hynes Jim Blackstone, Lavell Ishell	5 6	5 4	0	.500 .600	-	3 2 4	1	0 .750 0 .500	2nd 3rd
1956	Bill Meek	Jim Blackstone, Lavell Isbell Don Flynn, Ken Wind	7	2	1	.750	-		2 0	0 1.000	1st
1957 1958	Hal Lahar Hal Lahar	Mike Michon, Bob Blevins Hogan Wharton, Harold Lewis, Don Brown	5 5	4 4	0	.550 .555	-	3 2	0 2 1	1 .875 0 .500	1st 3rd
1959	Hal Lahar	Claude King, Howard Evans	3	7	0	.300	-	3	1	0 .750	1st
		3 Bowl Wins • 5 Bowls)									
1960 [*] 1961	Hal Lahar Hal Lahar	Wiley Feagin, Jim Kuehne, Jim Windham Ken Bolin, Bill Brown, Joe Bob Isbell	6 5	4 4	0 1	.600 .550	-	-	-		-
1962*	Bill Yeoman	Billy Roland, Bobby Brezina Clem Beard, Demaree Jones, Frank Brewer	7	4	0	.636	-	-	-		-
1963 1964	Bill Yeoman Bill Yeoman	Horst Paul	2	8 6	0 1	.200 .278	-	-	-		-
1965 1966	Bill Yeoman Bill Yeoman	Cotton Guerrant Dick Post	<u>4</u> 8	<u>5</u>	1	.450 .800	- -/17	-	-		-
1967	Bill Yeoman	Royce Berry	7	3	Ŏ	.700	-/19	-	-		-
1968 1969*	Bill Yeoman Bill Yeoman	Jeŕry Gardńer, Bill Cloud, Paul Gipson Jim Strong, Jerry Drones	<u>6</u> 9	2	0	.700 .818	18/t-20 12/16	-	-		
1970 1971*	Bill Yeoman	Jim Strong, Jerry Drone, a strangoni Jim Strong, Jerry Drone, a strangoni Craig Robinson, Charlie Hall, Richard Harrington	8	3	Ŏ	.727 .750	19/13	-	-		-
1972	Bill Yeoman Bill Yeoman	Puddin' Jones, Randy Peacock, David Bourquin	6	4	1	.591	17/14	-	-		
1973* 1974*	Bill Yeoman Bill Yeoman	Ken Baugh, D.C. Nobles, Deryl McGallion Bubba Broussard, Robert Giblin, Mack Mitchell	11 8	1	0	.917 .708	9/13 19/ 11	-	-		-
1975	Bill Yeoman	Paul Humphreys, Wilson Whitley	2	8	Ö	.200	-	-	-		-
Southw	est Conference (1	115-108-4 • 79-70-4 SWC • 4 Championships • 3 Bowl Wins • 7 Bowls)									
1976* 1977	Bill Yeoman Bill Yeoman	115-108-4 • 79-70-4 SWC • 4 Championships • 3 Bowl Wins • 7 Bowls) Paul Humphreys, Wilson Whitley, Val Belcher Danny Davis, Ramon Rosales, Kevin Rollwage, Vincent Greenwood	10 6	2 5	0	.833 .545	4/4	7 4	1 4	0 . 875 0 .500	t-1st t-4th
1978*	Bill Yeoman	Danny Davis, David Hodge, Jim Wells	9	3	0	.750 .917	10/11	7	1	0 .875	1st
1979* 1980*	Bill Yeoman Bill Yeoman	David Hodge, Delrick Bröwn, Jim Wells Terry Elston, Steve Bradham	11 7	1 5	0	.917 .583	5/5	7 5	1 3	0 .875 0 .625	t-1s t t-2nd
1981*	Bill Yeoman	Grady Turner	7	4	1	.625 .500	-	5	2	1 .688 1 .563	3rc
1982 1983	Bill Yeoman Bill Yeoman	Maceo Fifer, Greg Harmon, Weedy Harris Eugene Lockhart, Duane Losack, Dwyane Love	5 4	5 7	0	.500 .364	-	4	3 5 2	1 .563 0 .375	4th 7th
1984* 1985	Bill Yeoman Bill Yeoman	Audrey McMillian, Ray Rogers, Bryant Winn Todd Schoppe, T.J. Turner	7	5	0	.583	-	6		0 . 750 0 .375	t-1st 5th
1986	Bill Yeoman	Rohhy Brezina	1	10	0	.091	-	0	5 8	0 .000	9th
1987 1988*	Jack Pardee Jack Pardee	Gary McGuire, Robert Jones, Tim Britton Jet Brown, William Gant, Johnny Jackson, Keith Jenkins	4	<u>6</u> 3	<u>1</u>	.409 .750	18/-	<u>2</u>	4	1 .357 0 .714	7th 2nd
1989	Jack Pardee	KIMDIE ANDERS IDEV KANES IVRONE IONES AITON MONTDOMERV	ģ	2	Ŏ	.818	14/14	5 5	2	0 .714	2nc
1990 1991	John Jenkins John Jenkins	Reggie Burnette, Manny Hazard, Jason Jessup, Chuck Weatherspoon Roman Anderson, David Klingler, Glenn Cadrez Eric Blount, Freddie Gilbert, Chris Pezman, Jason Youngblood	10 4	<u>1</u> 7	0	.909 .364	10/12	7	<u>1</u> 5	0 .875 0 .375	2nd 7th
1992	John Jenkins Kim Helton	Eric Blount, Freddie Gilbert, Chris Pezman, Jason Youngblood	4	7 7 9	0	.364	-	3 2 1	5 5 5	0 .375 0 .286 1 .214	t-6th
1993 1994	Kim Helton	Ryan McCoy, Jimmy Klingler Clay Helton, Mike Meux, Billy Milner, Alfred Young	+	10	0	.091	-	1	6 5	0 .143	t-7th 6th
1995	Kim Helton	Larkay James, I homas McGaughey, Chad O'Shea, Gerome Williams	2	9	0	.182	-	2	5	0 .286	5th
Confere 1996*	ence USA (103-103 Kim Helton	B • 68-57 C-USA • 3 Bowl Wins • 8 Bowls) Gary Haynes, Antowain Smith, Charles West	7	5	٥	583	_	4	1	0 .800	t-1st
1997	Kim Helton	Koon Ranke Tay McGuiro Miko Parkor	3	5 8	0	.583	-	2	4	0 .333	t-4tl
1998 1999	Kim Helton Kim Helton	Jason deGroot, Jerrian James, Mican Malone Ketric Sanford, Mike James, Jeff Medford	<u>3</u> 7	8 4	0	.273 .636 .273	-	3	3	0 .333	t-5th 6th
2000	Dana Dimel Dana Dimel	Jason deGroot, Jerrian James, Micah Malone Ketric Sanford, Mike James, Jeff Medford Jason McKinley, Mike Clark, Wayne Rogers, Josh Lovelady Jabari Beauford, Jason Parker, Hamin Milligan, Orlando Iglesias, Clint deGroot	3	8 11	0	.273	-	2	3 5 7	0 .286 0 .000	7th
2001 2002	Dana Dimel	KONNIE Braxton, Kex Hadnot, Bryan Hill, Hanik Milligan, Joπrey Keynolds, Chris Kobertson, Jesse Sowells	5	7	Ŏ	.417	-	3	5	0 .375	10th 8th
2003* 2004	Art Briles Art Briles	Chosen prior to each game Chosen prior to each game	7	6 8	0	.538 273 .500	-	4	4	0 .500 0 375	t-4th t-6th
2005*	Art Briles	Chosen prior to each game	6	6	Ŏ	.500	-	4	4	0 .375	t-6th 3rd/W
2006* 2007	Art Briles Art Briles	Chosen prior to each game Chosen prior to each game	10 8	<u>4</u> 4	0	.714 .667	-	7	2	0 . 875 0 .750	1st/(W t-1st (W)
2008*	Chris Thurmond% Kevin Sumlin		<u>0</u> 8	1	0	.615	-	0	0	0	
2009	Kevin Sumlin	Kenneth Fontenette, Mark Hafner, Phillip Hunt, Case Keenum, SirVincent Rogers Case Keenum, Matt Nicholson, Marcus McGraw, Carl Barnett	10	5 4	0	.714	-	6	2	0 .750	3rd (W) t-1st (W)
2 <u>010</u> 2011*	Kevin Sumlin Kevin Sumlin	Case Keenum, Matt Nicholson, Marcus McGraw, James Cleveland Patrick Edwards, Case Keenum, Marcus McGraw	<u>5</u> 12	7	0	.417 .923	18/14	<u>4</u> 8	<u>4</u> 0	0 .500 0 1.000	3rd (W) 1st (W)
2012	Tony Levine&		1 5	0 7		<u> 1.000</u>		<u>0</u> 4	<u>0</u> 4	0 .000	
	Tony Levine	Jacolby Ashworth, Charles Sims, D.J. Hayden, Phillip Steward, Matt Hogan			U	.417	-	4	-4	U .5UU	t-3rd (W)
2013*	Tony Levine	rence (60-38 • 37-25 American • 2 Bowl Wins • 7 Bowls) Zach McMillian, Richie Leone, Kenneth Farrow, Derrick Mathews, Bryce Redman, Joey Mbu	8	5	0	.615	_	5	3	0 .625	4th
2014*	Tony Levine	Kenneth Farrow, Derrick Mathews, Joey Mbu, Bryce Redman, Daniel Spencer, Trevon Stewart	7	5	0	.615	-	5	3	0 .625	t-4th
2015	<u>David Gibbs#</u> Tom Herman	Kenneth Farrow, Alex Cooper, Elandon Roberts, Adrian McDonald	1 13	<u>0</u> 1	0	1.000 .929	8/8	7	0 1	0 .000 0 .875	1st
2016	Tom Herman	Kenneth Farrow, Alex Cooper, Elandon Roberts, Adrian McDonald Greg Ward Jr., Brandon Wilson, Tyler McCloskey, Cameron Malveaux	9	3	Ŏ	.750		5 0	3	0 .625 0 .000	t-3rd (W)
2017	Major Applewhite ^ Major Applewhite	Garrett Davis, Matthew Adams, Dillon Birden, Steven Dunbar	7	5	0	.583	-	5	3	0 .625	2nd (W)
2018 2019	Major Applewhite Dana Holgorsen	D'Erig King, Émeke Egbule, Austin Robinson Aymiel Fleming, Dane Roy, Josh Jones	8 4	5 8	0	.546 .333	-	5	3 6	0 .625 0 .250 t	2nd (W) 2nd (W) t-5th (W)
2020	Dana Holgorsen	Braylon Jones, Donavan Mutin, Kyle Porter, Marquez Stevenson, Grant Stuard, Clayton Tune, Payton Turner, Damarion William	ns 3	5	Ö	.375	-	3	3	0 .429	6th
75 years		owl game. ^Final national ranking according to Associated Press (A) and United Press International (1950-90) or CNN/USA Today C	448 paches' (1	379 1991 – pre		.541 Is. Where t	wo numbers are listed.	212 AP finish i	177 s indicated	5 .544 I first	
		% — Coached 2007 Texas Bowl & — Coached 2012 TicketCity Bowl # — Coached 2015 Lockheed Martin Armed									

HOUSTON FOOTBALL



COACHING HISTORY

		Ove	erall -								(onfe	ence -	
Coach (Alma Mater)	Yrs.	Tenure	W	L	T	Pct.	Bowls	Bowl Wins	Titles	W	L	T	Pct.	League
Jewell Wallace (TCU '34)	2	1946-47	7	14	0	.333	0	0	0	1	10	0	.091	Lone Star
Clyde Lee (Centenary '32)	7	1948-54	37	32	2	.535	1	1	1	13	10	0	.565	LSC, GCC, MVC
Bill Meek (Tennessee '43)	2	1955-56	13	6	1	.675	0	0	1	6	2	0	.750	MVC
Harold Lahar (Oklahoma '41)	5	1957-61	24	23	2	.510	0	0	2	8	3	1	.708	MVC
Bill Yeoman (Army '50)	25	1962-86	160	108	8	.597	11	6	4	51	35	2	.591	SWC
Jack Pardee (Texas A&M '57)	3	1987-89	22	11	1	.662	1	0	0	12	8	1	.595	SWC
John Jenkins (Arkansas '73)	3	1990-92	18	15	0	.545	0	0	0	12	11	0	.522	SWC
Kim Helton (Florida '70)	7	1993-99	24	53	1	.314	1	0	1	15	28	1	.352	SWC, C-USA
Dana Dimel (Kansas State '86)	3	2000-03	8	26	0	.235	0	0	0	5	17	0	.227	C-USA
Art Briles (Texas Tech '79)	5	2003-07	34	28	0	.548	3	0	1	24	16	0	.600	C-USA
Chris Thurmond (Tulsa '75)	0+	2007	0	1	0	.000	1	0	0	0	0	0	.000	C-USA
Kevin Sumlin (Purdue '88)	3+	2008-11	35	17	0	.673	2	1	0	24	8	0	.750	C-USA
Tony Levine (Minnesota '96)	2+	2011-14	21	17	0	.553	2	1	0	14	10	0	.583	C-USA, American
David Gibbs (Colorado '90)	0+	2014	1	0	0	1.000	1	1	0	0	0	0	.000	American
Tom Herman (Cal Lutheran '97)	2	2015-16	22	4	0	.846	1	1	1	12	4	0	.750	American
Major Applewhite (Texas '02)	2+	2016-18	15	11	0	.577	3	0	0	10	6	0	.625	American
Dana Holgorsen (Iowa Wesleyan '93)) 2	2019 —	7	13	0	.350	1	0	0	5	9	0	.357	American
Totals	75	1946-2020	448	379	15	.541	28	11	11	212	177	5	.544	Six Leagues

by '	VIC	.TO	KI	ES

Coach	Yrs.	Tenure	Record	Pct.
Bill Yeoman	25	1962-86	160-108-8	.597
Clyde Lee	7	1948-54	37-32-2	.535
Kevin Sumlin	3+	2008-11	35-17-0	.673
Art Briles	5	2003-07	34-28-0	.548
Harold Lahar	5	1957-61	24-23-2	.510
Kim Helton	7	1993-99	24-53-1	.314
Tom Herman	2	2014-16	22-4-0	.846
Jack Pardee	3	1987-89	22-11-1	.662
Tony Levine	3	2011-14	21-17-0	.553
John Jenkins	3	1990-92	18-15-0	.545
Major Applewhite	2+	2016-18	15-11-0	.577
Bill Meek	2	1955-56	13-6-1	.675
Dana Dimel	3	2000-03	8-26-0	.235
Dana Holgorsen	2	2019 –	7-13-0	.350
Jewell Wallace	2	1946-47	7-14-0	.333
David Glbbs	0+	2014-15	1-0-0	1.000
Chris Thurmond	0+	2007	0-1-0	.000
Totals	75	1946-2020	448-379-15	.541

by WINNING PERCENTAGE

Coach	Yrs.	Tenure	Record	Pct.
David Gibbs	0+	2014-15	1-0-0	1.000
Tom Herman	2	2014-16	22-4-0	.846
Bill Meek	2	1955-56	13-6-1	.675
Kevin Sumlin	3+	2008-11	35-17-0	.673
Jack Pardee	3	1987-89	22-11-1	.662
Bill Yeoman	25	1962-86	160-108-8	.597
Major Applewhite	2+	2016-18	15-11-0	.577
Tony Levine	3	2011-14	21-17-0	.553
Art Briles	5	2003-07	34-28-0	.548
John Jenkins	3	1990-92	18-15-0	.545
Clyde Lee	7	1948-54	37-32-2	.535
Harold Lahar	5	1957-61	24-23-2	.510
Dana Holgorsen	2	2019 –	7-13-0	.350
Jewell Wallace	2	1946-47	7-14-0	.333
Kim Helton	7	1993-99	24-53-1	.314
Dana Dimel	3	2000-03	8-26-0	.235
Chris Thurmond	0+	2007	0-1-0	.000
Totals	75	1946-2020	448-379-15	.541

by CONFERENCE VICTORIES

Yrs.	ienure	Kecora	PCT.
11	1962-86	51-35-2	.591
5	2003-07	26-16-0	.619
3+	2008-11	24-8-0	.750
7	1993-99	15-28-1	.352
3	2011-14	14-10-0	.583
7	1948-54	13-10-0	.565
2	2014-16	12-4-0	.750
3	1987-89	12-8-1	.595
3	1990-92	12-11-0	.522
2	2016-18	10-6-0	.625
3	1957-61	8-3-1	.708
2	1955-56	6-2-0	.750
2	2019 –	5-9-0	.357
3	2000-03	5-17-0	.227
2	1946-47	1-10-0	.091
59	1946-2020	212-177-5	.544
	11 5 3+ 7 3 7 2 3 3 2 3 2 2 3 2	11 1962-86 5 2003-07 3+ 2008-11 7 1993-99 3 2011-14 7 1948-54 2 2014-16 3 1987-89 3 1990-92 2 2016-18 3 1957-61 2 1955-56 2 2019 - 3 2000-03 2 1946-47	11 1962-86 51-35-2 5 2003-07 26-16-0 3+ 2008-11 24-8-0 7 1993-99 15-28-1 3 2011-14 14-10-0 7 1948-54 13-10-0 2 2014-16 12-4-0 3 1987-89 12-8-1 3 1990-92 12-11-0 2 2016-18 10-6-0 3 1957-61 8-3-1 2 1955-56 6-2-0 2 2019 - 5-9-0 3 2000-03 5-17-0 2 1946-47 1-10-0

by CONFERENCE WINNING PERCENTAGE

Coach	Yrs.	Tenure	Record	Pct.
Tom Herman	2	2014-16	12-4-0	.750
Kevin Sumlin	3+	2008-11	24-8-0	.750
Bill Meek	2	1955-56	6-2-0	.750
Harold Lahar	3	1957-61	8-3-1	.708
Major Applewhite	2	2016-18	10-6-0	.625
Art Briles	5	2003-07	24-16-0	.600
Jack Pardee	3	1987-89	12-8-1	.595
Bill Yeoman	11	1962-86	51-35-2	.591
Tony Levine	3	2011-14	14-10-0	.583
Clyde Lee	7	1948-54	13-10-0	.565
John Jenkins	3	1990-92	12-11-0	.522
Kim Helton	7	1993-99	15-28-1	.352
Dana Holgorsen	2	2019 –	5-9-0	.357
Dana Dimel	3	2000-03	5-17-0	.227
Jewell Wallace	2	1946-47	1-10-0	.091
Totals	59	1946-2020	212-177-5	.544

2021 SEASON

ASSISTANT COACHES

HOUSTON FOOTBALL

Nove (Alexa Materia	V	B. M.
Name (Alma Mater) B.J. Anderson (Stephen F. Austin)	Years 2009-11	Position Offensive Line
Major Applewhite (Texas '01)	2015-16	Offensive Coordinator/Quarterbacks
Dave Aranda (Cal Lutheran '01)	2003-04	Linebackers
Joe Arenas (Nebraska-Omaha '51)	1963-86	Wide Receivers
Theron Aych (Northern State '96)	2001-02	Tight Ends/Running Backs
Bobby Baldwin (Houston '58)	1965-73	Freshmen (2002)
Clancy Barone (CS Sacramento '86) Gary Bartel (Texas Tech '75)	2000-02 1994-98	Offensive Line/Offensive Coordinator (2002) Defensive Coordinator/Defensive Backs
Doug Belk (Carson-Newman '10)	2019 –	Associate Head Coach/
boug bein (carson nemman 10)		Co-Defensive Coordinator/Safeties
Marquel Blackwell (USF '02)	2019 – Co-	Offensive Coordinator/Quarterbacks/ Running Backs
A.J. Blum (Ashland University '99)	2017-18	Defensive Line
Tom Boisture (Mississippi State '55)	1962-65	
Kendal Briles (Houston '06)	2018	Associate Head Coach/Offensive Coordinator/QBs
Melvin Brown (Oklahoma '54)	1962-77 2011	Offensive Backs Linebackers
Jamie Bryant (Ohio Wesleyan '93)	2012	Defensive Coordinator/Linebackers
Dick Bumpas (Arkansas '71)	1999-02	Defensive Coordinator/DL/Assistant HC
Leon Burtnett (Southwestern College '65)	2008-10	Linebackers
Travis Bush (Texas State '00)	2012-14	QBs/RBs/Asst. HC/Co-OC/OC
Ron Calcagni (Arkansas '78)	1987-91	Inside Receivers
Neil Callaway (Alabama '78)	1993-96 2017-18	Offensive Coord./Offensive Line/AstHC
Dan Carrel (West Liberty '11) Tyron Carrier (Houston '11)	2017-18	Outside Linebackers Assistant Head Coach/Wide Receivers
James Casey (Rice '08)	2017-18	Special Teams Coordinator/Tight Ends
Joe Cauthen (Stephen F. Austin '90) Jamie Christian (Central Washington '99)	2019-20	Defensive Coordinator/Linebackers
	2012-15	Special Teams/Inside Receivers/TEs
Randy Clements (Stephen F. Austin, '89)	2003-2007	OL (03- 07), Co-OC (2007)
W. E. "Pod" Conkright (Oklahoma /27)	2018 1957-58	Run Game Coordinator/Offensive Line Line
W. F. "Red" Conkright (Oklahoma '37) Harden Cooper (Tulsa '47)	1950-54	Line
Larry Coyer (Marshall '65)	1990	Defensive Coordinator
John Cudmore (Stetson '37)	1955-56	First Assistant
Clarence Daniel (Huron College '55)	1972-77	Defensive Backs
Bruce Davis (NW Oklahoma State '70)	1987-93	Linebackers
Phil Davis (Wyoming '81)	2000	Offensive Coordinator/QBs
Shannon Dawson (Wingate '01)	2019 – Pacci	Offensive Coordinator/QBs ng Game Coordinator/Tight Ends/QBs
Jimmy Dickey (Houston '56)	1964-65	ing dame coordinator/ right Linus/QDS
Tyroné Dixon (Ìndiana, Pa. '85)	1994-96, 1998-99	Receivers
Mark D'Onofrio (Penn State '92)	2017-18	Defensive Coordinator/Inside LBs
Pat Donohoe (Wayne State '76)	1983-91	Special Teams/Linebackers
Brian Early (Arkansas-Monticello '94 Jim Eddy (New Mexico State '59)) 2019 – 1987-89	Defensive Line Defensive Coordinator
Jim Elam (New Mexico Highlands '69)	1978-83	Defensive Coordinator
Glen Elarbee (Middle Tennessee State '02)	2013	Offensive Line
Zach Etheridge (Auburn '09)	2019-20	Defensive Line/Cornerbacks
Bob Evans (Texas '39)	1949-54	Freshmen
Chuck Fairbanks (Michigan State '54)	1962-65	Offensive Coordinator
Tony Fitzpatrick (Miami (Fla.) '83)	1990-97, 2006-07 1957-61	Spec. Teams Coord. (06-07)/DL Defense
Tex Flanakin (Baylor '49) Marvin Franklin (Vanderbilt '39)	1955-56	Ends
Larry French (Colorado State '65)	1970-75	Linebackers
Frank Gansz, Jr. (The Citadel '85)	1993-97	Special Teams/Tight Ends
David Gibbs (Colorado '90)	2013-15	Defensive Coordinator/Interim Head Coach
Blake Gideon (Texas '11)	2019	Special Teams Coordinator/Nickels
Oscar Giles (Texas '91)	2003-04 2015-16	Defensive Line
Bobby Gill (Baylor '56)	1962-65	Asst HC/Defensive Line Line
Joe Gilbert (Hamilton College '87)	2008	Offensive Line
Ted Gilmore (Wyoming '91)	2000	Wide Receivers
Kenny Guiton (Ohio State 13)	2017-18	Wide Receivers
André Haley (Àlabama A&M '89) Carlton Hall (Vanderbilt'98)	1997	Outside Linebackers
Carlton Hall (Vanderbilt 98)	2011-12	Defensive Line
Dan Hammerschmidt (Colorado State '87) Carl Hargrave (Upper Iowa '75)	2014-15 1987-91	Running Backs Wide Receivers
Vernon Hargreaves (UConn'86)	2013-15	Linebackers
Ron Harris (Cal Lutheran '80)	2003-05	Defensive Coordinator/DBs/DL
Clay Helton (Houston '94)	1997-99	Running Backs
Donnie Henderson (Utah State '80)	1998	Defensive Backs
Frank Hernandez (Kansas State '92)	2001-02	Cornerbacks
Lovette Hill (Centenary '31) Swede Hill (Sam Houston State '39)	1949-61 1957-63	Freshmen
Dana Holgorsen (lowa Wesleyan '93)	2008-09	Offensive Coordinator/QBs
Kenny Houston (Prairie View A&M '67)	1990-91	Defensive Backs
Mike Hudson (East Texas State '68)	1979	Defensive Backs
Joe Hunt (Texas A&M ′28)	1954	Defensive Backs
Ben Hurt (Middle Tennessee '57)	1965-71, 1984-86	
Don Ivory (Arkansas-Pine Bluff '64)	1987-93 1979-86	Defensive Coordinator (1991) Defensive Line
Cornell Jackson (Sterling College '86)	2000-01	Linebackers
Jim Jeffcoat (Arizona State '90)	2008-10	Defensive Line
Tony Jeffery (Texas '07)	2014-15	Outside Recievers
John Jenkins (Arkansas '73)	1987-89	Offensive Coordinator
Clay Jennings (North Texas '97)	2005-06	Secondary
Brian Johnson / Htah (00)	2017	Co-Defensive Coordinator/Secondary
Brian Johnson (Utah '08) Justin Johnson (Houston '11)	2017 2019	Offensive Coordinator/QBs Running Backs
Brandon Jones (Texas Tech '06)	2019 -	Running Game Coordinator/
The state of the s		Offensive Coordinator/Offensive Line
Tommy Kaiser (Houston '74)	1987-92	Special Teams/S-Backs
Kliff Kingsbury (Texas Tech '01)	2010-12	Co-Offensive Coordinator/QBs

Name (Alma Mater)	Venue	Docition
Name (Alma Mater) Les Koenning, Jr. (Texas '81)	Years 1999	Position Offensive Coordinator/OBs
Jim LaRue (Ďuke ′45)	1955-56	Backfield
Tony Levine (Minnesota '96)	2008-11 2009-11	Special Teams Coordinator/TEs Assistant Head Coach
Ricky Logo (NC State '92)	2012-15	Defensive Line
Dan Lounsbury (Arkansas '74)	1994-98	Offensive Coordinator/QBs
Rafe Mata (Houston '03) Pete McCulley (Louisiana Tech '56)	2006-07 1960-61	Inside Receivers Backfield
Archie McDaniel (Texas A&M '05)	2021 -	Linebackers
Bubba McDowell (Miami, Fla. '89) Bubba McGallion (Houston '78)	2007 1984-86	Safeties Offensive Backfield
Deryl McGallion (Houston '74)	1979-83	Linebackers
Thomas McGaughey (Houston '96)	2003-04	Special Teams Coordinator
Clarence McKinney (Mary '94) Doug Meacham (Oklahoma State '87)	2008-11 2013	Running Backs Offensive Coordinator/QBs
Corby Meekins (Sam Houston State '90		Tight Ends/Inside Receivers
Drew Mehringer (Rice '10)	2015	Recruiting Coordinator/WR
Brandon Middleton (Houston '04) Philip Montgomery (Tarleton State '95)	2012-13 2003-07	Outside Receivers Backs (03-07), Co-OC (2007)
LaMar Morgan (Louisiana-Lafayette '07)	2018	Safeties
Gary Mullins (Houston '72)	1975-78	Linebackers
Craig Naivar (Hardin-Simmons '94) Mike Nesbitt (New Mexico '96)	2015-16 2012	Associate HC/Co-DC/Safeties Offensive Coordinator
Derrick Odum (Utah '93)	2003-04	Secondary
Chad O'Shea (Houston '94)	1997-99	WRs (97), Spec. Teams (98), TEs (99)
Todd Orlando (Wisconsin '94) Danny Palmer (Southern Miss '72)	2015-16 1992-99	Defensive Coordinator/Linebackers RBs (93-96), LBs (92, 97-99)
Alden Pasche (Rice '32)	1946-47	
Jack Patterson (Rice '39)	1946-47	Defensive Racks
Ronny Peacock (Houston '72) Bradley Dale Peveto (SMU '87)	1974-83 1999-2002	Defensive Backs DBs, Ast. HC (00), Co-DC (01-02)
Jason Phillips (Houston '01)	2003-06	Wide Receivers, CBs (05)
	2008-09 2010-11	Co-Offensive Coordinator/WRs
O. A. "Bum" Phillips (Stephen F. Austin '50)	1965-66	Offensive Coordinator/WRs Defensive Coordinator
Kenith Pope (Oklahoma '76)	2015-18	Running Backs
Sharkey Price (Tennessee '48) Travis Pride (Mesa State '92)	1955-56 2000-02	Line
George Pugh (Alabama '76)	2000-02	RBs (00), WRs (01-02) Outside Receivers
Casto Ramsey (King College '41) Elmer Redd (Prairie View A&M '50)	1957-59	Offensive Backfield
Elmer Redd (Prairie View A&M '50) Jack Rhodes (Texas '39)	1970-86 1948-49	Offensive Backfield Line
Charlie Rizzo (Auburn '67)	2006-07	Outside Linebackers
J. D. Roberts (Oklahoma '55)	1962-64	Line
Melvin Robertson (West Texas State '50) 1 Joe Robinson (Louisiana Tech '85)	965-71, 1991-93 2002	Defensive Coordinator Special Teams Coordinator
David Rowe (Rutgers '12)	2021 –	Cornerbacks
TiAndre Sanders (Houston '96)	1997-98	Tight Ends
Chris Scelfo (ULM'88) Carroll Schultz (Louisiana Tech'48)	2017 1962-74	Offensive Line
Mark Scott (Hillsdale College '07)	2020 -	Special Teams
Barry Sides (Houston '68)	1969-78	Offensive Line/Defensive Ends
Ron Shanklin (North Texas '70) Gordy Shaw (Cal Poly '78)	1992-93 2014-15	Receivers Offensive Line
Gordy Shaw (Cal Poly '78) Daikel Shorts Jr. (West Virginia '17)	2021 –	Wide Receivers
Elmer Simmons (Tulsa '46)	1948-54 2008-09	Backfield Defensive Coordinator/Safeties
John Skladany (Central Connecticut State '72) Erik Slaughter (Tarleton State '90)	2005	Outside Linebackers
Gene Smith (Mississippi College '80)	1993-96	Linebackers
Zac Spavital (Murray State '04) Mike Spradlin (Houston '77)	2008-15 2003-05	Cornerbacks Offensive Line
Brian Stewart (Northern Arizona '92)	2010-11	Defensive Coordinator/Safeties
Steve Staggs (Stephen F. Austin '85)	1992	Receivers
Mark Stoops (Iowa '89) Andrew Swasey (Baylor '95)	2000 1999	Defensive Coordinator/Safeties Cornerbacks
Tony Tademy (Louisiana Tech '83)	1994-96	Defensive Ends
Pat Thomas (Texas A&M '75)	1987-89	Defensive Backs
Ned Thompson (Sam Houston State '33) Chris Thurmond (Tulsa '75)	1946-48 2006-07	Backfield Cornerbacks
	2007	Interim Head Coach
Howard Tippett (East Tennessee State '58)	1967-69	Linebackers
Don Todd (Hardin-Simmons '64) Ted Unbehagen (Texas A&I '64)	1972-86 1986, 1987	Defensive Coordinator Offensive Line
Clyde Van Sickle (Arkansas '30)	1955-56	Guards/Tackles
Ronnie Vinklarek (Texas State '81)	1990-93 2015-16	Offensive Line Offensive Line
Derek Warehime (Tulsa '06) Dave Warner (Syracuse '82)	2001-02	Offensive Coordinator/QBs
Jimmy Warren (Illinois '64)	1992	Defensive Backs
Jim Washburn (Gardner Webb '73) Jason Washington (Texas State '02)	1998 2015-16	Defensive Line ST Coordinator/Cornerbacks
Hank Watkins (Tulane '50)	1957-59	Defensive Line
Don Watson (Texas A&M '57)	1960-61	Defensive Backs
Alan Weddell (Texas '73) Harold Wheeler (Missouri State '64)	2005-07 1984-86	Inside LBs, Defensive Coordinator (06-07) Secondary
Paul Williams (Delaware '96)	2018	Cornerbacks
Billy Willingham (TCU '51)	1966-85	Offensive Line
Eric Wolford (Kansas State '94) Darrell Wyatt (Kansas State '89)	2000-02 2016	OT/TE's (00), STC/RBs (01), DL (02) Recruiting Coordinator/WRs
Bob Young (Texas State '66)	1987-89	Offensive Line
George Yarno (Washington State '79)	1998-99 1978-86	Assistant Head Coach/Offensive Line
Larry Zierlein (Fort Hays State, '70) Andy Zubel (West Virginia '49)	1978-86	Offensive Line/Receivers Offensive Line

MISCELLANEOUS HISTORY

FINAL R	ANKING	SS	
	AP	UPI/COACHES	
2015	8th	8th	
2011	18th	14th	
1990	10th		
1989	14th		
1988	18th		
1979	5th	5th	
1978	10th	11th	
1976	4th	4th	
1974	19th	11th	
1973	9th	13th	
1971	17th	14th	
1970	19th	t-13th	
1969	12th	16th	
1968	18th	t-20th	
1967		19th	
1966		17th	
1952		19th	

UPI (1950-90); CNN/USA TODAY Coaches (1991 — present)

DOME HISTORY

Site	Record	Pct.
Houston Astrodome	115-57-4	.665
Georgia Dome	1-0	1.000
Hubert H. Humphrey Metrodome	1-0	1.000
Louisiana Superdome	4-2	.667
Reliant/NRG Stadium	6-6	.500
Tokyo Bowl	1-1	.500
Alamodome	1-2	.000
Totals	129-68-4	.652

OVERTIME HISTORY

Overall: 5-4 (.556) Overtime: 3-1 (.750) Double Overtime: 1-1 (.500 Triple Overtime: 1-2 (.333)

Home: 2-1 (.667) **Road:** 3-3 (.500)

LAST TIME CONFERENCE RECORD WAS

LASI	I IME C	UNLER	ENCE P	KECUKI	U WAS	
0-1:	2019	2-0:	2020	5-0:	2015	
0-2:	2019	2-1:	2020	5-1:	2008	
0-3:	2002	2-2:	2020	5-2:	2018	
0-4:	2001	2-3:	2005	5-3:	2018	
0-5:	2001	2-4:	2002			
0-6:	2001	2-5:	2019	6-0:	2015	
0-7:	2001	2-6:	2019	6-1:	2015	
0-8:	1986			6-2:	2009	
		3-0:	2018			
1-0:	2020	3-1:	2016	7-0:	2011	
1-1:	2014	3-2:	2020	7-1:	2015	
1-2:	2019	3-3:	2020			
1-3:	2019	3-4:	2012	8-0:	2011	
1-4:	2019	3-5:	2005			
1-5:	2019					
1-6:	1994	4-0:	2018			
1-7:	never	4-1:	2018			
		4-2:	2018			
		4-3:	2017			
		4-4:	2012			
1						

LAST	TIME RE	CORD W	IAS
0-1:	2019	5-0:	2016
0-2:	2012	5-1:	2018
0-3:	2012	5-2:	2003
0-4:	2001	5-3:	2014
0-5:	2001	5-4:	2017
0-6:	2001	5-5:	2010
0-7:	2001	5-6:	2010
0-8:	2001	5-7:	2012
0-9:	2001		
0-10:	2001	6-0:	2015
0-11:	2001	6-1:	2018
		6-2:	2016
1-0:	2020	6-3:	2017
1-1:	2020	6-4:	2017
1-2:	2019	6-5:	2005
1-3:	2019	6-6:	2005
1-4:	2004		
1-5:	2004	7-0:	2015
1-6:	2004	7-1:	2018
1-7:	1995	7-2:	2018
1-8:	1995	7-3:	2018
1-9:	1995	7-4:	2017
1-10:	1994	7-5:	2017
		7-6:	2003
2-0:	2018		
2-1:	2020	8-0:	2015
2-2:	2020	8-1:	2009
2-3:	2020	8-2:	2016
2-4:	2019	8-3:	2018
2-5:	1998	8-4:	2018
2-6:	2004	8-5:	2018
2-7:	never		
2-8:	1975	9-0:	2015
		0.1.	1000

9-1: 1990 2-9: 9-2: 2016 9-3: 2016 2016 3-0: 2016 3-1: 2018 3-2: 2010 10-0: 2015 3-3: 2020 2015 2020 10-1: 3-4: 10-2: 2009 3-5: 2020 10-3: 2009 3-6: 2019 2009 10-4: 3-7: 2019 3-8: 2004 11-0: 2011 3-9: never 2015 11-1:

12-0:

12-1:

13-1: 2015

2011

2015

4-0:

4-1:

4-2:

4-3

4-4:

4-5:

4-6:

4-7:

4-8:

2016

2018

2017

2017

2012

2012

2012

2019

2019

LONGEST WINNING STREAKS

Rk.	No.	Dates	Ended	Date
1.	12	Sept. 3 – Nov. 25, 2011	vs. Southern Miss (L, 28-49)	Dec. 3, 2011
		Nov. 4, 1989 - Nov. 3, 1990	at Texas (L, 24-45)	Nov. 10, 1990
3.	11	Jan. 2 – Nov. 14, 2015	at UConn (L, 17-20)	Nov. 21, 2015
4.	10	Nov. 4, 1972 – Oct. 19, 1973	at Auburn (L, 0-7)	Oct. 27, 1973
		Oct. 4, 1969 – Sept 19, 1970	at Oklahoma State (L, 17-26)	Sept. 26, 1970
6.	8	Nov. 27, 2015 - Sept. 29, 2016	at Navy (L, 40-46)	October 8, 2016
		Sept. 8 – Nov. 3, 1979	vs. Texas (L, 13-21)	Oct. 10, 1979
		Sept. 23 – Nov. 11, 1978	at Texas Tech (L, 21-22)	Nov. 25, 1978
9.	7	Oct. 30, 1976 — Sept. 12, 1977	at Penn State (L, 14-31)	Sept. 17, 1977
		Sept. 28 – Nov. 23, 1974	at Tulsa (L, 14-30)	Nov. 30, 1974

LONGEST LOSING STREAKS

Rk.	No.	Dates	Ended	Date
1.	15	Oct. 28, 2000 – Dec. 1, 2001	at Rice (W, 24-10)	Aug. 31, 2002
2.	11	Oct. 22, 1994 – Oct. 21, 1995	vs. SMU (W, 38-15)	Oct. 21, 1995
3.	10	Oct. 30, 1993 – Oct. 8, 1994	at SMU (W, 39-33)	Oct. 15, 1994
	10	Sept. 27, 1986 - Sept. 12, 1987	vs. Sam Houston St. (W, 38-34)	Dec. 26, 1987
5.	8	Nov. 1, 1997 – Sept. 26, 1998	vs. Memphis (W, 35-14)	Oct. 3, 1998
	8	Sept. 13 – Sept. 22, 1975	vs. Tulsa (W, 42-30)	Nov. 29, 1975
	8	Oct. 11 – Oct. 27, 1947	vs. Texas A&I (W, 14-0)	Sept. 18, 1948
8.	7	Sept. 13 – Nov. 22, 1975	vs. Tulsa (W, 42-30)	Nov. 29, 1975
9.	6	Sept. 21 – Oct. 26, 1963	vs. Detroit (W, 55-18)	Nov. 2, 1963
10.	5	Oct. 3 – Oct. 31, 1987	vs. Texas (W, 60-40)	Nov. 7, 1987
	1. 2. 3. 5.	2. 11 3. 10 10 5. 8 8 8. 7 9. 6	1. 15 Oct. 28, 2000 – Dec. 1, 2001 2. 11 Oct. 22, 1994 – Oct. 21, 1995 3. 10 Oct. 30, 1993 – Oct. 8, 1994 10 Sept. 27, 1986 – Sept. 12, 1987 5. 8 Nov. 1, 1997 – Sept. 26, 1998 8 Sept. 13 – Sept. 22, 1975 8 Oct. 11 – Oct. 27, 1947 8. 7 Sept. 13 – Nov. 22, 1975 9. 6 Sept. 21 – Oct. 26, 1963	1. 15 Oct. 28, 2000 – Dec. 1, 2001 at Rice (W, 24–10) 2. 11 Oct. 22, 1994 – Oct. 21, 1995 vs. SMU (W, 38–15) 3. 10 Oct. 30, 1993 – Oct. 8, 1994 at SMU (W, 39–33) 10 Sept. 27, 1986 – Sept. 12, 1987 vs. Sam Houston St. (W, 38–34) 5. 8 Nov. 1, 1997 – Sept. 26, 1998 vs. Memphis (W, 35–14) 8 Sept. 13 – Sept. 22, 1975 vs. Tulsa (W, 42–30) 8 Oct. 11 – Oct. 27, 1947 vs. Tulsa (W, 42–30) 9. 6 Sept. 21 – Oct. 26, 1963 vs. Detroit (W, 55–18)

LONGEST SCORING STREAKS

Rk.	No.	Dates	Record	
1.	256	9/30/00 – present	142-114	
2.	89	9/24/65 - 10/27/73	63-22-4	
3.	79	9/26/87 - 9/10/94	41-36-2	
4.	61	10/29/77 - 10/30/82	40-19-2	
5.	47	11/20/82 - 11/29/86	18-29	
6.	33	11/26/94 – 11/8/97	12-21	
7.	26	11/22/97 – 9/16/00	11-15	
8.	23	10/17/75 - 10/15/77	14-9	
9.	21	11/25/48 - 12/2/50	10-10-1	
10.	20	11/3/73 – 9/27/73	14-5-1	

HOUSTONFOOTBALL

LETTERMEN

2021 SEASON

BARELA, Ricky BARGANIER, Jaron

BARNES, Jack

BARNETT, Bob

BARNETT, Carl BARRETT, David BARRON, Wade

BASS, Dean

BASS, Don

BASSLER, Blade

BASSLER, Miller

BATISTE, Kevin

BATES, Marcell

		Ī
• A •	Α•	
ACHEY, Calvin	1967, 68, 69	
ADAMS, Daniel	1991, 92, 93, 94	
ADAMS, Matthew	2014, 15, 16, 17	
ADAMS, Mike	1988	
ADAMS, Norman	1988, 89	
ADAMS, Willis	1977, 78	
ADDERSON, Nikia	1999, 2000	
ADELEKAN, Farouk	2002, 03	
AGHO, Fred	2006, 07	
	2000, 07	
AGSON, Isaiah	2006, 07, 08	
AIKENS, Steven	2013, 14	
AKEROYD, Jeff	2004, 05, 06, 07	
AKIN, Truett	1992, 93, 94	
AKINA, Keith	2004	
ALAKE, Raymond	2007	
ALCAZAR, Frank	1985	
ALDRIDGE, Allen	1990, 91, 92, 93	
ALEXANDER, Bo	2018, 19	
ALEXANDER, Craig	1988, 89, 90	
ALEXANDER, Kevin	1983, 84, 85	
ALEXANDER, Tommy	1980	
ALLEN, Chance	2015, 16	
ALLEN, Kyle	2017	
ALLEN, Lloyd	2011, 12	
ALFRED, Byron	2004, 05, 06	
ALLEN, Dalva	1954, 55, 56	
ALLEN, Earl	1984, 85	
ALLEN, Kevin	1986	
ALLEN, Revin	2005, 06, 07	
ALLEN, Trent ALLEN, Will	1963	
	2005, 06, 07	
ALRIDGE, Anthony		
AMBLES, Markeith	2013, 14	
ANDERS, Kimble	1987, 88, 89	
ANDERSON, Deonta		
ANDERSON, Jaryd	2007, 09, 10	
ANDERSON, Roman	1988, 89, 90, 91	
ANENIH, David .	2017, 18, 19, 20	
ANTOINE, Randall	2007	
ARCENEÁUX, Harrisor	n 2002, 03	
ARTHUR, Jim		
ASH, EII	2006, 07, 08	
ASHWORTH, Jacolby		
ATKINS, Kenneth	2006, 07	
AVANTS, Cody	1992	
AVERY, Donnie		
AYERS, Demarcus	2013, 14, 15	
D	D	
• B •	_	
BAILES, Tommy	1952, 53, 54	
BAILEY, Ken	1967, 68, 69	
BAILEY, Preston	1989, 90, 92, 93	
BAKER, Aubrey	1947, 48, 49, 50	
	1969	
BAKER, Joey	1007	
BALDRIDGE, Harlan	1951, 52	
BALDWIN, Tommie	1998, 99, 00, 01	
BALL, Larry	1987, 88	
BAMFO, George	2010, 11, 12, 13	
BANES, Joey	1986, 87, 88, 89	
BANES, Max	2019, 20	
BANKS, Keon	1994, 95, 96, 97	
	2007	
BARBANDI, Mamoon		
BARBEE, Jack	1950, 51	
BARBOUR, Mike	1965, 66	
BARDWELL, Dennis	2018, 19, 20	
BARELA, Ricky	2004, 05, 06	
RARGANIER Jaron	2002 03	

	-
BATES, Thomas	2010, 11, 12, 13
BATTLE, Jackie	2003, 04, 05, 06
BAUGH, Ken BAUGHMAN, James	1972, 73 1954
BAXA, Bubba	2020
BEADLE, Wayne	2013, 14
BEALL, Bryce	2008, 09, 10 ,11 2007
BEAN, Broderic BEAN, Don	1966, 67
BEARD, Clem	1961, 62, 63
BEARDEN, David BEASLEY, Brannon	1986, 87, 88 2011, 12
BEASLEY, Tom	1958
BEAUFORD, Jabari	1998, 99, 00, 01
BEAVER, Byron BEER, Tom	1961, 62 1965, 66
BEHBAHANI, Ameen	2009, 10, 11, 12
BELCHA, Daniel	1998
BELCHER, Val BELL, Atlias	1973, 74, 75, 76 2021
BELL, Ben	2005, 06, 08
BELL, Carlos	1967, 68
BELL, Dustin	2001, 02, 03, 04 1992, 93
BELL, Delithro BELL, Josh	2007, 08
BELL, Keykowa	1999, 00, 02
BELLI, Adriano	1996, 97, 98, 99
BENNETT, Adrian BENNETT, Chevy	2013 2011, 12
BENTLEY, Matthew	2002, 03, 04
BERGER, Jim Pat	1965, 66, 67
BERGQUIST, Ken BERRY, Royce	1963 1965, 66, 68
BEVIL, James	1989, 90, 91
BIBBINS, Kenneth	2010, 12
BIDWELL, Bill BIRDEN, Dillon	1948, 49, 50, 51 2016, 17
BIRDWELL, Danny	1959, 60, 61
BISHOP, Webb	1955, 56
BLACK, Mike BLACKMON, Carson	1978, 80 2006, 07, 08, 09
BLACKMON, Chance	2011
BLACKSTONE, Jim	1953, 54, 55
BLACKWELL, Alois BLEIER, Ed	1975, 76, 77 1960
BLEIER, Kevin	1991, 92
BLEVINS, Bob	1956, 57
BLOESCH, Michael BLOOM, Don	2005, 06, 07, 08 1954
BLOUNT, Eric	1989, 90, 91, 92 1955, 56, 57
BLOUNT, Sammy	
BLUITT, Aaron BLUNTSON, Kenneth	1994, 95, 96 1985
BOATMAN, Jordan	2019
BOATNER, Patrick	1998, 99, 00, 01
BOEK, Buddy BOEHM, Brian	1955, 56 2006
BOLIN, Ken	1959, 60, 61
BOLIN, Mike	1969, 70, 71
BOLTON, Troy BONNER, Linell	1985 2015, 16, 17
BORAH, Bob	1956, 57, 58
BOTTS, Torrence	2001, 02
BOUCHE, Jeff BOUDREAUX, Don	1971, 72, 73 1956, 57
BOURQUIN, David	1970, 71, 72
BOWDEN, DeWayne	1983, 84
BOWERS, Mutt BOWMAN, Charles	1959 1987, 89, 90
BOWSER, Tyus	2013, 14, 15, 16
BOXILL, Derrick	1995
BOYD, Tom BRADHAM, Steve	1956 1977, 78, 80
BRADLEY, Elvis	1976, 77, 78, 79
BRADLEY, Joe Bill	1954
BRADLEY, Tre'von BRADSHAW, David	2018, 19, 20 1960
BRANSON, John	1959, 60, 61

BRANSTETTER, Kent	1970, 71
BRASWELL, Eric	2011, 12, 13, 14
BRAXTON, Ronnie	2000, 01, 02
BRASHER, James BREWER, Frank	1963 1962, 63
BREWER, Monroe	1961
BREWSTER, Justin	2006
BREZINA, Bobby	1960, 61, 62
BREZINA, Greg	1965, 66, 67
BREZINA, Gus	1962, 63, 64
BREZINA, Mark "Butch BREZINA, Robby	" 1970, 71 1985, 86
BRIDGES, Bill	1968, 69
BRIGHTWELL, Charles	1947
BRILES, Art	1976
BRILES, Kendal	2004, 05
BRINKLEY, Brandon	2006, 07, 08, 09
BRINKLEY, Greg BRITTON, Tim	1990 1986, 87
BROADUS, Shawn	2000
BROADWAY, Terrance	2010
BROOKER, Romello	2015, 16, 17, 18
BROOKS, Courtney	2003, 04
BROOKS, Kent	2010, 11, 12, 13
BROOKS, David BROUSSARD, Bubba	1973, 74 1972, 73, 74
BROUSSARD, James	1963
BROUSSARD, Larry	1960, 61, 62
BROWN, Bryant	2001, 03, 04
BROWN, Bill	1959, 60, 61
BROWN, Charlie	1948
BROWN, Charlie E. BROWN, Chuck	1956, 57, 58 1976, 77, 78
BROWN, Delrick	1977, 78, 79
BROWN, Don	1957
BROWN, Elrick	1979
BROWN, Everett "Jet"	1985, 86, 87, 88
BROWN, Gene	1953 1947
BROWN, George BROWN, Greg	1995, 97, 98, 99
BROWN, Guy	1974, 75, 76
BROWN, James	1982
BROWN, Jason	1995, 96, 97
BROWN, John III	1990, 91
BROWN, John W. BROWN, John	1990, 91, 92, 93 1991, 92, 93, 94
BROWN, Jordan	2005, 06, 07
BROWN, Kyle	2000, 01
BROWN, Roman	2016, 18 2010, 11
BROWN, Sammy	2010, 11
BROWN, Verlond BROWN, Wilbert	1989, 90, 91
BROWNDYKE, Chip	1995, 96, 97, 98 1985, 86, 87
BRUMLEY, Bob	1968, 69, 70
BRYAN, Frank	1986, 87, 88, 89
BRYAN, L. Z.	1947, 48, 49
BRYANT, Jessie	2002
BRYANT, Maurice	1996, 97
BUGAJ, Mark BULLARD, Kyle	1968 2013, 14, 15
BURNETTE, Reggie	1987, 88, 89,90
BURNS, Alvin	1983
BURRELL, Josh	2016, 17, 18
BURRIS, Bo	1964, 65, 66
BURTON, Les BURTON, Ryan	1953 1994, 95, 96, 97
BUTLER, Bill	1947, 48, 49
BUTLER, Jerrod	2006
BUTLER, Joe	1995
BYNDOM, C.D.	1982, 83
•(•(•
CABALLERO, Don	1964, 65
CADREZ, Glenn	1990, 91
CAEEDEV Charlio	1057 50 50

CAFFREY, Charlie

CALLOWAY, DeWayne

CALLOWAY, Mecridric

CAIN, Clay

1957, 58, 59

1981, 82, 83

1988, 89

1986

CAMPBELL, Billy	1958
CAMPBELL, Robby "Bo	" 1948, 49
CAMPBELL, Tyrone	2009, 10
CANALITO, Lee	1973, 74
CANDY, Jacky	2010
CAR, Mulbah 2	016, 17, 18, 20
CARAWAY, Don	1955, 56
CARAWAY, George	1966
CARETHERS, Josh	2004, 05
CAREW, Mike	1960
CARMOUCHE, Jordan	
CARPENTER, Rod	1953, 54, 55
CARPENTER, Stewart	1993
CARR, Dustin	1992
CARR, Patrick	2017
CARR, Paul "Rock"	1951, 52, 53
CARR, Sanford	1948, 49, 51, 52
	2000 00 10 11
CARRIER, Tyron	2008, 09, 10, 11
CARROLL, John	1950, 51, 52
CARTER, Jerard	2015, 16, 17, 18
CASTILE, L.J.	2007, 08, 09
CATALON, Duke	2016, 17
CAVNESS, C.J.	2007, 08, 09
	2007, 00, 02
CERMIN, Chris	2010, 11, 12
CHAMBERS, Isaiah	2018, 19
CHAMBERS, Jack	1949, 50, 51, 52
CHANCELOR, Ken	1961, 62
CHARLES, Ahmad	1995, 97, 98, 99
	2009
CHAMBERS, Tyler	
CHARLES-PIERRE, OI	
CHATMAN, Zack	1989, 90, 91
CHAVIS, Chann	1994
CHERRY, Reggie	1972, 73, 74
CHESTER, Carlos	1994, 95
CHEVIS, Reggie	2017
CHILDERS, David	1964, 65
CHINN, Brent	1980
CHUMCHAL, Earl	1978, 79
CHUOKE, Bob	1952, 53
CLAPP, Darrell	1990, 91, 92
CLAPP, Howard	1949, 50, 51, 52
CLARK, Jim	1949, 50, 51
CLARK, Jon	2002
	1948, 49, 50
CLARK, Max	
CLARK, Mike	1999, 00
CLARK, Rusty CLARK, Terald	1968, 69
CLARK, lerald	1978, 79, 80
CLARKE, Steve	1991, 92
CLATTERBUCK, Bobby	1951, 52, 53
CLAY, Joe	2001, 02, 03, 04
CLEMENTS, Chuck	1993, 94, 95, 96
CLENDENEN, Mike	1981, 82, 83, 84
CLEVELAND, James	2009, 10
CLOUD, Bill	1966, 67, 68
CLOUD, Steve	1969, 70, 71
CLOUD, Ty	2010, 11, 12, 13
COLA, Roland	2002, 03
	2002, 03
COLEMAN, Buddy	1988, 89
COLLIER, Wendell	1952
COLLINS, Dennis	1964
COLLINS, Gino	2011
COLLINS, Mialon	2004
COLVIN, Jim	1957, 58, 59
CONLEY, Frederick	
	1998, 99, 00
COOK, Bill	1946, 47, 48
COOK, Gerald	1977, 78, 79
COOPER, Alex	2013, 14, 15
COOPER, Patrick	1987, 88, 89, 90
COOPER, Preasley	1963, 64
COPLIN, Lennard	1974, 75, 76
CORBIN, Keith	2016, 17, 18, 20
COWEN, Henry	2016. 17, 18, 20 1949, 50, 51
COX, Todd	
	2004, 05
CRAFT, Trace	1992, 93, 94
CRANFORD, Danny	1958, 59
CRAVENS, Jim	1954, 55
CRAY, Verle	1952, 53, 54
CREAMER, Shane	2019, 20

CRENSHAW, Orsby	1983, 85, 86
CROSS, Travis	2014
CRUTHIRDS, David	1972
CUCCI, Stephen	1999, 00, 02, 04
CUMMINGS, Ty	2014, 15, 16
CUNNINGHAM, Carl	1964, 65, 66
CURRY, Larry	1980

CURRY, Larry	1980	
	n	
• D •		
DACUS, David	1987, 88	
DALE, Cunnie	1992	
DANIELS, Everett	2011, 12	
DANIELS, Gerard	2001, 04	
DANIELS, Hayden	2015	
DARNELL, Calvin	1977, 79	
DAULONG, Paul	1967, 68	
DAVIS, Burr	1956, 57, 58	
DAVIS, Chad	2001, 02	
DAVIS, Danny	1976, 77, 78	
DAVIS, Garrett	2015, 16, 17, 18	
DAVIS, Jayson	1987, 88, 89, 90	
DAVIS, Justin	2001, 02	
DAVIS, Mark	1986	
DAVIS, Reggie	1994, 95, 96, 97	
DAVIS, Tyrone	1990, 91,92	
DEAN, Aubra	1946	
DEAN, Jarve	2009	
DEAREN, John	1954, 55	
DEEN, Gerald	1960, 61, 62	
DeBOSE, Desmond	2015	
deGROOT, Clint	1998, 99, 00, 01	
deGROOT, Jason	1994, 96, 97, 98	
DELL, Nathaniel	2020	
DEMARR, Josh	2000, 01	
DENLEY, Mason	2015, 16, 17, 18	
DENNIS, Jonathan	1995, 96, 97, 98	
DeROUSELLE, Mike	1996, 97, 98, 99	
DESHOTEL, Ryan	2016	
DeSPAIN, Joel	1970	
DEW, Ben	2014, 15	
DICKEY, Billy Ray	1957, 58	
DICKEY, Dale	1970	
DICKEY, Jimmy	1954, 55	
DICKINSON, Dustin	2004, 05, 06, 07	
DICKSON, Lorenzo	1991, 92	
DIETRICH, Donnie	1951, 52, 53	
DIMMICK, Tom	1954, 55	
DITTA, Frank		
DITTA, Trank	1969, 70, 71 1946, 47	
	1987, 88	
DIXON, James DIXON, Stephen	1992, 93	
DIXSON, Harold	1946, 47 1975	
DOMINGUE, Ricky		
DONLEY, Richard	1946	
DORSETT, Randall	1958, 59, 60	
DORSEY, Bobby	1953	
DOTSON, Khari	2018	
DOTY, Sterling	2004, 05, 06	
DOUBENMIER, Camero	on 2015, 16, 17	
DOUGLAS, David DOUGLAS, Donald	2002, 03, 04, 05	
DOUGLAS, Donald	1991, 92, 93	
DOUGLAS, Terrell	2012	
DRAKE, Gary	1974, 75, 76	
DRONES, Jerry	1967, 68, 69	
DYAR, Jim	1965, 66	
DUDLEY, Ray	1963, 64, 65	
DUGAT, A.J.	2009	
DUKE, Alexander	2019, 20	
DUNBAR, Steven	2014, 15, 16, 17	
DUNCAN, John	1991	
DURHAM, James	1980, 81, 82	
DURHAM, Robert	1981, 82, 83	
DURRENBURGER, Ma		
• E • E •		
EAKER, John	1965	
EALY, Biren	2006	
FASON Calvin	1980 81 82	

2002, 03

1953, 54

1960, 61 2006, 07, 08, 09 1978, 79, 80

1991

1960

1991

2012

1975, 76, 77 2002, 03, 04, 05 1973, 74

1980, 81, 82

EASON, Calvin

1998, 99

LETTERMEN

JAMES, Mike

EBENSBERGER, Grady EBNER, Jake EBNER, Tommy EBOW, Howard ECHOLS, Ross EDDY. Nick	1976, 77, 78 2005, 06, 07, 08 1978, 79 1971, 72, 73 1975, 76 2001, 02
EDGESTON, Terrance	2001, 02
EDWARDS, Dinky	1979
EDWARDS, Diliky	2008, 09, 10, 11
EDWARDS, Patrick	1995, 96, 98
EGBULE, Emeke	2015, 16, 17, 18
EICHENBERGER, Park	
EILAND, Eric	2012, 13, 14
EKE, Michael	2016
ELLIOTT, Maurice	1948, 49
ELLIOTT, Richard	1960, 61, 62
ELLISON, Chris	1987, 88, 89
ELOPH, Kameron	2015, 16, 18
ELROD, Austin	2010, 11
ELSTON, Terry	1979, 80
EMBERG, Ronald	1954, 55, 56
ENDERLI, Calvin	1963, 64
ENGLISH, Charles	1949
ERVIN, Waymond	1998, 99, 00, 01
ESCAMILIA, Hugo	1991
EVANS, Anthony	2002, 03, 04, 05
EVANS, Bubba	2003
EVANS, Chandler	1991
EVANS, Harold	1972, 73, 74
EVANS, Howard	1957, 58, 59
EVANS, Tommy	1992
EVERSON, Lance	2002, 03, 04, 05

FAAITA, Sam 1991 FAIRBANKS, Chuck 1974 FANIEL, Jack 1978, 79, 80 FARLEY, Jeremiah 2010, 12, 13, 14 FARROW, Kenneth 2012, 13, 14, 15 FEAGIN, Wiley 1958, 59, 60 FEATHERS, Tim 2000, 01, 02 FEAZLE, Calvin 1947 FELDER, Leon 1981 FIELDS, Delondo 1997 1977, 78 FIELDS, Harold FIELDS, William 1996, 97, 98, 99 FIFER, Maceo 1980, 81, 82 FISHER, Freddie 1995 FISHER, Leroy 1971 FITCH, James 2004, 05 1982, 83, 84 FLETCHER, Simon FLEMING, Avmiel 2016, 17, 18, 19 FLYNN, Don 1954, 55, 56 FOLEY, Kenzie 1977, 78 FOLKS, Donald 1952, 53 FONTANA, Alex 2016 FONTENETTE, Kenneth 2005, 06, 07, 08 FOOTS, Marlon 1992, 93, 94, 95 FORD, Charles 1969,70 FORD, Mark 1979, 80, 81 FORD, Robert 1970, 71, 72 FORMAN, Percy 1998, 99 1995, 96, 97, 98 FORMAN, Stedmon FORNEY, Stan 1988, 89 2010, 11, 12, 13 FORSCH, Kevin FORSYTHE, Byron 1986, 87, 88, 89 FOSS, Buck 1946, 47 2012, 13, 14, 15 FOSTER, Earl FOSTER, Eddie 1974, 75, 76 FOSTER, Rusty 1994, 95, 96, 97 FOWLER, Charlie 1964, 65, 66 FRANCIS, Anthony 1975, 76, 77 FRANCIS, Carl 2002, 03, 04 FRANCIS, Choni 2000 2006, 07 FRANCIS, James FRANKLIN, William 1974 FREEMAN, Basil 1962, 63

FREEMAN, Colton	2015
FREEMAN, Jack	2019, 20
FRESE, Nolan	2013, 14, 15
FRICKE, Ben	1994, 95, 96, 97
FRUGE, Nomluis	2014, 15, 16, 17
FRY, Benny	1970
FULLER, Burl	1971, 72
FULLER, Mike	1996

• G • G • GAFFORD, Thomas 2001, 02, 03, 04 GAGE, Donald 2015 GAMMAGE, Coy 1955, 56 GANAWAY, Terrance 2007 1985, 86, 87, 88 GANT, William GARDNER, Jerry 1966, 67, 68 GARL, Lee 1952 GARZA, Jacob 2020 1987, 88, 89, 90 GASTON, John GASTON, Levi 2002 GASTON, Willie 2003, 04, 05, 06 GATELY, Gavin 2020 GEDDES, Wayne 1953, 54, 55 GENTRY, Tracy 1990.91 GEORGE, Dick 1965 GEORGE, Steve 1971, 72 GEORGE, Therv 1993 GIBLIN, Robert 1972, 73, 74 GIBSON, Leonard 2003.04 GIDDINGS, Bernard 1984, 85 GILBERT, Chris 2006, 07 **GILBERT, Darius** 2016, 18, 19 GILBERT, Freddie 1991,92 GILBERT, Ryan 2004, 05 GILES, Alonzo 1975 GILES, Norman 1956 GILES, Artford "Ted" 1950, 51 GILLASPY, Joey 1994, 95, 97 GILLIOZ, M. "Buddy" 1951, 52, 53 GILLIOZ, Steve 1975 GILMORE, Eddie 1983, 84, 85 GIPSON, Paul 1967, 68 GIPSON, Jr., Paul 1992 GISLER, Mike 1988, 89, 90, 91 GISSENDANNER, Arthur 1998, 99, 00, 01 GLEASON, Brennan 2005.06 GODFREY, Leroy 2016, 17, 18 GOLDEN, Jack 1949, 50, 51 GOMEZ, Henry 1946, 47 GONZALEZ, Joseph 2004, 05, 06, 07 1994, 95, 96, 97 GOOD, Thomathan 1989, 90, 91, 92 GOOD, Tracy GOODEN, Elijah 2017, 18 GOODSON, DeKalen 2020 1986, 1988 GORE, Corky GOSS, Kendrick 2001, 02, 03, 04 GRAEF, Glenn 1967, 68, 69 GRAHAM, Tyrell 2008.09 GRANT, Marcus 1990, 91 GRANT, Otis 1993, 94, 95 GRAVES, Ko 1991 GRAY, Mark 1994 GRAY, Teddy 1953 GREEN, Art 2020 GREEN, Mike 1998, 99 GREEN, Tyrone 2001, 02 GREEN, Jamie 2003 1946, 47 GREEN, Valton GRFFNAWALT, Danie 1983 1978, 79 GREENAWALT, Dennis GREENBERRY, Deontay 2012, 13, 14 GREENWOOD, Vincent 1975, 76, 77 GREGG, David 1948, 49, 50 GREGORY, Zane 1949, 50, 51, 52 GRIFFIN, Rodney 1995, 96 1998

GUERRANT, Charles	1964, 65
GULLEY, Will	2002, 03, 04, 06
GUSTAMENTE, Albert	1960
GUY, Tommy	1991, 92, 93
GUY, Tywon	1993
GWIN, Jack	1946, 47, 48

• H • H • HADNOT, Rex 2000, 01, 02, 03 HAHN, Phil 1972 HAFNER, Mark 2005, 06, 07, 08 HAIRSTON, Josh 2004 HAIRSTON, Sam 1997, 98, 99, 00 HALL, Charles 1967 HALL, Craig 1992 HALL, Logan 2018, 19, 20 HALL, Robert 1967 HALL, Ronald 1983, 84 HALL, Tommy 1955 HALL Vincent 2014 HALSTEAD, Jason 1994, 95 HAMILTON, George 1965 HAMPEL, Vic 1951, 52 HAMPTON, Louis 1995, 96, 97, 98 HAMRICK, Bill 1971, 72 HAND, Floyd 1946 HANLEN, Rob 1993 HANNAH, Rodney 2006 HANSEN, Jack 1994, 95 HANSEN, Reid 1975, 76, 77 HARDEMAN, Cedric 1996, 97, 98 HARDING, Max 1949 HARGROVE, Donn 1953, 54, 55 HARMON, Greg 1980, 81, 82 HARPER Robert 1984, 85, 86, 87 HARPER, Rowdy 2011, 12, 13, 14 HARRELL, John 2003,04 HARRINGTON, Richard 1968, 69, 70 HARRIS, Damon 1996 HARRIS, Ouince 1983 HARRIS, Stephen 1991.92 HARRIS, Trevor 2013, 14 HARRIS, George "Weedy" 1980, 81, 82 HARRISON, Bobby 1977, 78, 79 HARRISON, Eric 1992, 93, 94 HARRISON, Jessie 2007 2006, 07, 08 HART, Matt HARTFORD, Billy 2006, 07 HARTSELL, Jolly 1948, 49, 50 HARTSON, Brandon 2009, 10, 11, 12 HARVEY, Alton 1978 HARVEY Jeron 2005, 06, 07 HARVEY Jr., Ralph 2015 HASTINGS, Wyatt 1947 HATFIELD, Kenny 1976, 77, 78, 79 HAWKINS, Ken 1946, 47 HAWKINS, Phil 2002.03.04 HAYDEN, D.J. 2011, 12 HAYES, Michael 2010, 11 HAYNES, Gary 1995, 96 HAYNES, Roisean 2008, 09, 10 HAZARD, Manny 1989, 90 HEARN, Jr., Paul 1986, 87, <u>88</u> HEBERT, Ken 1965, 66, 67 HEISKELL, Ted 1969,70 HEITMANN, Gary 1983, 84, 85 HELTON, Clay 1993,94 HELTON, Tyson 1996, 97, 98, 99 HENDERSON, Bryant 1995.97 HENDERSON, John 1958 HENDRICKSON, Ryan 1998.99 HERMAN, Ron 1968,69 HERNANDEZ, Rocky 1962 1992, 93, 94, 95 HERNDON, Jimmy HEROLD, Chris 1994 HERRING, Eric 1977, 78, 79, 80

HILL, Bryan	2001, 02
HILL, Gerald	1972, 73, 74
HILL, Kairon	1998, 99, 00, 01
HILL, Kenny	1998, 99
HILTON, Carl	1982, 83, 84, 85
HINES, D'Juan	2014, 15, 16, 17
HINES, Percy	1986, 87
HINZE, Stephen	1990, 91
HODGE, David	1975, 76, 78, 79
HODGE, David	1000 01
HODGES, Buddy	1960, 61
HOELSCHER, Jason	1998, 2000
HOFFMAN, Lynn	1961
HOFFMAN, Mark	1979
HOGAN, Matt	2009, 10, 11, 12
HOLGORSEN, Logan	2019
HOLLAND, Lonnie	1958, 59
HOLLAND, Melvin	2015
HOLLEY, Mike	1988, 89
HOLLIMON, Randall	2014
HOLLIS, Bill	1946, 47, 48
HOLLOMON, Gus	1965, 66, 67
HOLLON, Bill	1965, 66, 67
HOLLOWAY, Lloyd	1949, 50, 51
HOLM, Nick	1970, 71
HOLMES, James	1982, 84
HOLMES, Stanley	1990, 91, 92, 93
HOLT, Joe	1949, 50
. ,	
HOLTE, Greg	1998, 2000, 01, 02
HONG, James	2003
HOOD, Sloan	1984, 85, 86
HOOPER, Murdoch	1959, 60, 61
HOOPER, Tray	1987, 88, 89, 90
HOPKINS, Mark	2000, 02, 03, 04
HOPSON, Sammy	1951, 52, 53
HOSKINS, Derrick	1986, 87
HOUSMAN, John	1974, 75, 76
HOUSTON, Larry	1975
HOWARD, Brisket	1991, 92
HOWARD, Nelson	1989
HOWE, Benny	1960, 61, 62
HOWELL, Bill	1961, 62, 63
HOWTON, Jack	1951, 52, 53
HUBERT, Dale	1985
HUEBNER, Michael	2000, 01
HUFFMAN, Ryan	2002
HUMBLE, Jim	1948, 49
	1074 75 76
HUMPHREYS, Paul	1974, 75, 76
HUNT, Phillip	2005, 06, 07, 08
HUNTER, David	2008, 09, 10, 11
HURST, Joe	1947
HURTTE, Frank	1948, 49
	1974, 75
HUSMANN, David	17/4,/3
HYNES, George	1052 52 54
	1952, 53, 54
HYPOLITE, Hasaan	1952, 53, 54

IGLESIAS, Orlando 1997, 98, 99, 2001 II AOA Mike 1974 INGERSOLL, Lee 2000,01 INNIS, Vaughn 1997, 98 IOANE, Junior 1999 ISBELL, Joe Bob 1959, 60, 61 ISBELL, Lavell 1953, 54, 55

....

• J •	J•
JACK, Keith	1992, 93
JACKSON, Chauntez	2013, 14, 15, 17
JACKSON, Darrell	1983, 84, 85
JACKSON, Johnny	1986, 87, 88
JACKSON, Prentice	1946
JACKSON, Quantaa	2001, 02
JACKSON, Ryan	2012, 13, 14, 15
JACKSON, William	2013, 14, 15
JAMES, AI	2000, 01, 02
JAMES, Frank	1949, 50, 51, 52
JAMES, Demond	1993, 94
JAMES, Jerrian	1998
JAMES, Larkay	1992, 94, 95

JAIVILS, IVIIKE	1220, 22
JAMES, Stephen	2008
IEFFEDCON Ellic	
JEFFERSON, Ellis	2017
JENKINS, Jay	1988, 90
JENKINS, Keith	1986, 87, 88
JERMSTAD, Mark	1979
JESSUP, Jason	1987, 88, 89, 90
	1040 50
JINKS, Bob	1949, 50
JOHNSON, Aaron	2010, 12, 13
JOHNSON, Antoine	1999
JOHNSON, B.K.	2009
JOHNSON, Charles	1996, 97
JOHNSON, Chris	2016
JUHNSUN, CHIIS	
JOHNSON, Cory	2008
JOHNSON, Curley	1954, 55, 56
JOHNSON, Damion	1994, 95, 96
JOHNSON, Daniel	1990, 91
JOHNSON, D.J.	2004, 05
JOHNSON, Isaiah	2015, 16, 17, 18 2008, 09, 10, 11
JOHNSON, Justin	2008, 09, 10, 11
IOHNICON Vovin	1983, 85
JOHNSON, Kevin	1983, 85
JOHNSON, Kierrie	2008, 09, 10
JOHNSON, Marshall	1972, 73, 74
IOTHISON, Marshall	1001 02 02
JOHNSON, Nahala	1991, 92, 93
JOHNSON, Roland	1952, 53
JOHNSON, Ronnie	1961, 62
	1901, 02
JOHNSON, Roosevelt	1975
JOHNSON, Tobian JOHNSON, Zach	1995, 96
IOUNCON 7ach	
	2012, 13, 15
JOHNSTON, Kris	2009, 10, 11
JOHNSTON, Mike	1967, 68, 69
JONES, Bill	1973
JONES, Braylon	2016, 17, 18, 20
JONES, Chris	1994
JONES, Crawford	2010, 11, 12
JONES, D.J.	2010
JONES, Demaree	
JONES, Dellialee	1961, 62, 63
JONES, Greg	1988, 89, 90
JONES, Johnny	1964, 65
JONES, Josh	2016, 17, 18, 19
JONES, Kacy	1994
JONES, Kenneth	1991, 92, 93
IONEC Marens	
JONES, Marcus	2020
JONES, Melvin	1976, 77, 78, 79
JONES, Mike	1994
JONES, Nat "Puddin"	1971, 72
JONES, Phillip	1968, 69
JONES, Robert	1983, 85, 86, 87
JUNES, NUDERI	
JONES, Robert	1978, 79, 80
JONES, Tyrone	1986, 87, 88, 89
JOPLIN, James	1956
JORDAN, Charlie	1996
JORDAN, Donald	1982, 83
JORDAN, Taylor	2010
JOSEPH, Blake	2006, 07, 08
JUIST, Norby	2005, 06, 07, 08
	2003, 00, 07, 00
JURGAJTIS, Garrett	1977, 78, 79
JUSTICE, Kevrin	2016, 18
	20.0, 10
1/	I/
• K •	v.
LAICED E I	1056 57

KAISER, Earl	1956, 57
KAISER, Tommy	1972, 73
KEENUM, Case	2007, 08, 09, 10, 11
KELLER, Larry	1972, 73, 74
KELLEY, Ed	1997, 98
KELLEY, John	1962, 63
KENNEDY, Dennis	1986, 87
KETCHUM, Anthon	y 1983, 84, 85
KEYS, Joe	1978, 79, 80
KIDD, Billy	1979, 81, 82
KIMMEL, J. D.	1952
KIMMEY, Mark	2005
KING, Claude	1957, 58, 59
KING, D'Eriq	2016, 17, 18
KING, Emmett	1976, 77, 78
KING, Kelvin	2009, 10, 11, 12
KINSLOW, Michael	1996, 97

KIRKPATRICK, L.C.

FREEMAN, Brian





1998

GRIFFITH, Jeremy

GRIFFITH. Travis

GRIMES, Bobby

2002, 03, 04

1980, 81, 82

HICKS, Justin

HIGHTOWER, Lee

2013

2014, 15

2004, 05, 06

KIRTLEY, Dick

KIRVEN, Zamar KLINGLER, David

HOUSTONFOOTBALL

LETTERMEN

1959, 60, 61

1989, 90, 91

2018, 19

2021 SEASON

KLINGLER, Jimmy	1991, 92, 93
KNEPPER, Mike	1996, 97, 98, 99
KOEHL, Wade	2003, 04, 05, 06
KOHN, Andre KOKUMA, Kaliq	2007, 08 2016
KOLB, Kevin	2003, 04, 05, 06
KOONCE, Phil	1949, 50
KRAMER, Louis	1952
KRUS, Gene	1947
KRUSE, Jerry KUEHNE, Jim	1961
KYLE, Bob	1958, 59, 60 1969, 70, 71
-	-
•L•	L•
LABAY, Kevin	1989, 90, 91, 92
LACKEY, Marvin LACROIX, Butch	1949, 50, 51, 52 1980, 81, 82
LACROIX, Buttin	2004, 05, 06
LaMARK, Chris	2005
LANDER, Jim	1950
LANGSTON, Charles	1990, 91
LANDRY, Gerald LANDRY, Mike	1983, 84, 85, 86 1963
LANE, Kade	2002, 03, 04, 05
LANTZY, Larry	1965
LARK, Courtney	2016, 17, 18, 19
LARSON, Cliff	1966, 67, 68
LATHON, Lamar LAVERGNE, Robert	1987, 88, 89 1974, 75, 76
LAWRENCE, T.J.	2005, 06, 07
LAWSON, Willie	1984
LAZARD, Darian	2010, 11, 12
LeBLANC, Dewayne	1985, 86
LEDAY, John LEDBETTER, Malik	2015, 17 1996
LEE, Adrian	2001, 02
LEE, Alvin	2000, 01
LEE, Scott	2005, 06
LEECH, Bill	1960
LeFEVRE, Garrett LEON, Carlos	2005, 06 1989, 90, 91
LEONE, Richie	2010, 11, 12, 13
LESLIE, Alex	2010, 11, 12, 13 2016, 17
LEWIS, Bill	1971
LEWIS, Chris LEWIS, Fred	1988 1989
LEWIS, FICU LEWIS, Glen	1969, 70
LEWIS, Harold	1956, 57, 58
LEWIS, Henry	1988, 89
LEWIS, Jeffery	2009, 10, 11, 12 2018, 19, 20
<i>LEWIS, Shaun</i> LIGHT, T.J.	1998, 99
LINDEN, Bo	1981, 82
LINDEN, Errol	1959, 60
LINDSEY, Larry	1960, 61
LINKLATER, Charles LITTLE, Everett	1952
LOCKHART, Eugene	1973, 74, 75 1981, 82, 83
LOGAN, Ronnie	1955
LONG, Bob	1967, 68
LONG, Mac	2014, 15, 16
LOPASKY, Joe LOPEZ, Carlos	1962, 63, 64 1969, 70
LOSACK, Duane	1982, 83
LOVE, Donnie	1978, 79, 80, 81
LOVE, Dwyane	1982, 83
LOVE, Marquay	2003, 04, 05, 06
LOVE, Randy LOVELADY, Josh	1976, 77, 78 1997, 98, 99, 00
LOWERY, Drew	1998, 99
LOY, Elliott	1946, 47
LUBOJASKY, Cody	2005, 06, 07, 08
LUDTKE, Wally	1962, 63, 64
LUNA, Ivan LUNSFORD, Austin	1998 2012, 13
	2012, 13
วกวา มกแร	TNN FNNTRA

LUTRINGER, Ted	1953
LYNCH, Charles	1975, 76, 77
• M • I	M •
MAGEE, John	1961, 62
MADDOX, Rickey MADISON, Reggie	1976, 77 1967
MALLIA, Charles	1957
MALONE, Micah	1996, 97, 98, 99
MALONE, Victor	2001, 02
MALVEAUX, Cameron	2013, 14, 15, 16
MANICHIA, Charlie	1946
MANNISTO, Jordan	2008, 09, 10, 11
MARAVIGLIA, Chris	1992 2016, 17, 18, 19
MARK, Terry MARK, Tomme	2010, 17, 16, 19
MARTEL, Jasmine	2012, 13, 14, 13
MARSHALL, Scott	1981, 82, 83
MARSHALL, Vincent	2003, 04, 05, 06
MARTEL, David	1986, 87
MARTIN, Casey	2012
MARTIN, Conrad	1960
MARTIN, Isreal MARTIN, Jim	1984, 85 1955
MASON, David	2012
MASON, Kevin	1987, 88, 89
MATEJKA, Steve	1990
MATHEWS, Derrick	2011, 12, 13, 14
MATHEWS, Jeff	1995, 96
MATHIS, Dedric	1992, 93, 94, 95
MATTOX, Matt MATZKE, Elray	2002, 03 1953
MAULDIN, Dicky	1958
MAXON, Jeremy	1998, 99
MAXWELL, Britton	2006, 08
MAXWELL, Xavier	2012, 13
MAYES, Roger	1972, 73, 74
MAYO, Donald	2001
MAYS, Devin	2009, 10 2011, 12, 13, 14
MBU, Joey McCARDELL, Jeremy	1999, 00, 01, 02
McCAULEY, Tim	1990, 91
McCLARY, Jimmy	2001, 02, 03
McCLENDON, Mason	2017
McCLOSKEY, Tyler	2013, 14, 15, 16
McCONAUGHEY, Jim	1951, 52
McCOY, Ryan	1990, 91, 92, 93 2003
McCRAY, Eddie McCULLAR, Chad	2003
McDADE, Robert	1988, 89
McDANIEL, Joe	1970
McDANIEL, Perry	2004, 05, 06, 07 2012, 13, 14, 15
McDONALD, Adrian	2012, 13, 14, 15
McDONALD, Don	1957, 58, 59
McDONALD, Jason	1992
McDONALD, Joe McDONALD, Kelly	1957, 58 1980, 81
McDOWELL, Brandon	2017
McDUFFEY, Larry	2012, 13
McGALLION, Bubba	1974, 75, 76
McGALLION, Craig	1980, 81, 82
McGALLION, Deryl	1971, 72, 73
McGAUGHEY, Thomas	1992, 93, 94, 95
McGOWAN, John	2002, 03, 04, 05 2019, 20
McGOWAN, Cole McGOWAN, Sharod	2019, 20
McGRAW, Donnie	1973, 74, 75
McGRAW, Marcus	2008, 09, 10, 11
McGRUDER, Bachie	1997, 99, 00, 01
McGUIRE, Gary	1985, 86, 87
McGUIRE, Jay	1994, 95, 96, 97
McKINLEY, Jason	1997, 98, 99, 00
McKNIGHT, Kelvin McILROY, Bill	1990, 93 1954, 55, 56
McINTOSH, Don	1954, 55, 56 1972, 73, 74
McINTYRE, John	2008, 09
McKINNEY, Charles	1974
McKINNEY, Dick	1955, 56, 57

McKUSKER, Willie	1950
McLEMORE, Derek	2017
McMANUS, Gary	1985, 86
McMILLAN, Bill McMILLIAN, Audray 19	1961, 62, 63 980, 81, 82, 83, 84
McMILLIAN, Zach	2010, 11, 12, 13
McNEIL, James	1950
McNEILL, Josh	2011, 12, 13
McPHERSON, Lawrenc McVEA, Warren	te 1992, 93, 94 1965, 66, 67
McWHIRTER, Sam	1951, 52
MEANS, Loyce	2007, 08, 09, 10
MEDIOCK Barria	1996, 97, 98, 99
MEDLOCK, Reggie MEEKS, S.M.	2000, 01, 02 1952
MERCER, Tim	2007, 08, 09
MEUX, Mike	1993, 94
MEYER, Joey MEYERS, Gene	1986 1954
MICHON, Mike	1956, 57
MIDDLETON, Brandon	1999, 2001, 02, 03
MIDYETT, David	2000, 01
MILBURN, Jordan MILLER, Q. "Buck"	2016, 17, 18 1948, 49, 50, 51
MILLER, Cole	2018
MILLER, Dominic	2011, 12
MILLER, Ernest	2005, 06, 07, 08
MILLER, Hubert MILLIGAN, Hamin	1978, 79, 80
MILLIGAN, Hallill MILLIGAN, Hanik	2000, 01 2000, 01, 02
MILNER, Billy	1993, 94
MITCHAMORE, Eddie	1959, 60, 61
MITCHELL, Chris	2006, 07
MITCHELL, Leonard MITCHELL, Mack	1977, 78, 79, 80 1972, 73, 74
MITTAG, Carl	1949, 50
MOELLER, Bill	1947, 48, 49, 50
MOFFETT, Donald	1992, 93
MOHR, Mark MONROE, Terry	1974, 75, 76 1980, 81
MONROE, Tim	2006, 07, 08, 09
MONTGOMERY, Alton	1988, 89
MONTGOMERY, Damie MONTGOMERY, Del	
MONTGOMERY, Delmo	1987, 88 nico 1993, 94, 96
MONTGOMERY, Glenn	1985, 86, 87,88
MOORE, Avery	1990
MOORE, Charlie	1969, 70, 71
MOORE, James MOORE, Jordan	1950 2019, 20
MOORE, William	2011, 12
MOORE, Shang	2003
MORGAN, Ja'Kori	2019
MORRIS, John MORROW, W. B.	1990, 91 1947
MOSER, Terry	1986, 88
MOUNTS, Ryan	1992
MOUTON, Jamie	1989, 90, 92
MOUTON, Joey MOUTON, Terrence	1993, 94, 95 1992
MOZISEK, Corbin	2001, 02, 03
MOZISEK, Tommy	1970, 71
MUCHO, Tyler MUEGGE, Ervin	1989, 90, 91, 92
MULHOLLAND, Owen	1950 1955, 56
MULLINS, Don	1958, 59, 60
MULLINS, Gary	1969, 70, 71
MULLINS, Ray MURPHY, Keenan	1970
MURRAY, Bryan	2018, 19, 20 1990
MURRAY, Oliver	1957
MUSCARELLO, Phil	1956
MUSTAFA, Mike <i>MUTIN, Donavan</i>	2013 2018 10 20
MWABIKI, Thabo	2018, 19, 20 2020
MYERS, Bill	1946, 47, 48, 49
MYERS, Robert	1983, 85

MYRES, Alexander

2017, 18

1950	• N • l	N •
2017	NEAL, Jamykal	2019, 20
1985, 86	NEALÝ, Barrick	2002
1, 62, 63	NEGRIFF, Larry	1963
32, 83, 84	NEVEUX, Alan	1948, 49
1, 12, 13	NEWHOUSE, Albert	1978
1950	NEWHOUSE, John	1978, 79, 80
1, 12, 13	NEWHOUSE, Michael	1990, 91, 92, 93
2, 93, 94	NEWHOUSE, Robert	1969, 70, 71
5, 66, 67	NICHOLAS, Tony	2000
1951, 52	NICHOLSON, Matt	2006, 07, 08, 10
8, 09, 10	NIKIRK, Pete	1961, 62
7, 98, 99	NOBLE, Will	2015, 16, 17, 18
0, 01, 02	NOBLES, D. C.	1972, 73
1952	NOHAVITZA, George	1946, 47
7, 08, 09	NORDGREN, George	1965, 66, 67
1993, 94	NORRIS, Jim	1959, 60, 61
1986	NORWOOD, Johnny	1986, 87, 88
1954	NOVIKOFF, Caden	2017, 18
1956, 57	NOVOSAD, Truett	1996, 97, 98
01,02,03	NUNNERY, Mannie	2020
2000, 01	NWANKWO, Chidozio	e 2020
6, 17, 18 9, 50, 51	•0•	0.
2018		1948, 49, 50, 51
2011, 12	O'HARA, Johnny O'SHEA, Chad	1994, 95
6, 07, 08	ODELL, Glenn	1998
8, 79, 80	ODOM, Chuck	1968
2000, 01	ODOMS, Riley	1969, 70, 71
0, 01, 02	OGLESBY, Alfred	1987, 88, 89
1993, 94	OGLESBY, Robert	1975, 76, 78, 79
9, 60, 61	OKAFOR, Emeka	2013, 14
2006, 07	O'KORN, John	2013, 14
8, 79, 80	OLIPHANT, Efrem	2010, 12, 13, 14
2, 73, 74	OLIVER, Ed	2016, 17, 18
1949, 50	OLIVER, Marcus	2014, 15, 16, 17
8, 49, 50	ONOBUN, Fendi	2009
1992, 93 4 75 76	ORAGWU, Ralph	2010, 11, 12, 13
4, 75, 76 1980, 81	ORCHIN, Pat	1970, 71
7, 08, 09	ORR, Bobby	1975, 76
1988, 89	OTIS, Paul	1964, 65, 66
8, 99, 00	OTIS, Roy OWENS, Darrion	2004, 05, 06 2018
1987, 88	OWENS, Gervarrius	2019, 20
93, 94, 96	OWENS, Patterson	1997, 98
86, 87,88	OWENS, Randy	1949, 50, 51
1990		,,.
9, 70, 71	•P•	Р•
1950	PACIOREK, Tom	1965, 66, 67
2019, 20	PAHULU, Brendan	2004, 05, 06, 07
2011, 12	PANCOTTI, Gio	2019, 20
2003 2019	PARDEE, Ted	1988, 89, 90
1990, 91	PARISH, Derek	2018, 19, 20
1947	PARKER, Jason	1998, 99, 00, 01
1986, 88	PARKER, Leonard	1971, 72, 73
1992	PARKER, Mike	1994, 95, 96, 97
9, 90, 92	PARKS, Jerry PARRIS, Damien	1990, 91 2014, 15
3, 94, 95	PARROTT, Mike	1969, 70
1992	PATTERSON, Charlie	1958
1, 02, 03	PATTERSON, Jack	1952, 53, 54
1970, 71	PATTERSON, Jeff	1999, 2001
0, 91, 92	PATTERSON, Wilbert	1962, 63, 64
1950	PAUL, Frank	1954, 55, 56
1955, 56	PAUL, Horst	1962, 63, 64
8, 59, 60	PAYNE, Damian	2011, 12, 13
9, 70, 71	PAYNE, Dazmond	2007
1970 2 10 20	PAYNE, Kevin	1998, 99
8 , 19, 20 1990	PAYNE, Taures	2020
1957	PAYTE, Mike	1963, 64, 65
1956	PEACE, Dewayne	2011, 12
2013	PEACOCK, Johnny	1966, 67, 68

NOVIKOFF, Caden	2017, 18
NOVOSAD, Truett	1996, 97, 98
NUNNERY, Mannie	
NWANKWO, Chidoz	rie 2020
	_
	0 •
O'HARA, Johnny	1948, 49, 50, 51
O'SHEA, Chad	1994, 95
ODELL, Glenn	1998
ODOM, Chuck	1968
ODOMS, Riley	1969, 70, 71
OGLESBY, Alfred	1987, 88, 89
OGLESBY, Robert	1975, 76, 78, 79
OKAFOR, Emeka	2013, 14
O'KORN, John	2013, 14
OLIPHANT, Efrem	2010, 12, 13, 14
OLIVER, Ed	2016, 17, 18
OLIVER, Marcus	2014, 15, 16, 17
ONOBÚN, Fendi	2009
ORAGWÚ, Ralph	2010, 11, 12, 13
ORCHIN, Pat	1970, 71
ORR, Bobby	1975, 76
OTIS, Paul	1964, 65, 66
OTIS, Roy	2004, 05, 06
OWENS, Darrion	2018
OWENS, Gervarriu	2019, 20
OWENS, Patterson	1997, 98
OWENS, Randy	1949, 50, 51
, , , ,	, , .
•Р•	P•
PACIOREK, Tom	1965, 66, 67
PAHULU, Brendan	2004, 05, 06, 07
PANCOTTI, Gio	2019, 20
PARDEE, Ted	1988, 89, 90
PARISH, Derek	2018, 19, 20
PARKER, Jason	1998, 99, 00, 01
PARKER, Leonard	1971, 72, 73
PARKER, Mike	1994, 95, 96, 97
PARKS, Jerry	1990, 91
PARRIS, Damien	2014, 15
PARROTT, Mike	1969, 70
PATTERSON, Charlie	1958
PATTERSON, Jack	1952, 53, 54
PATTERSON, Jeff	1999, 2001
PATTERSON, Wilbert	
PAUL, Frank	1954, 55, 56
PAUL, Horst	1962, 63, 64
PAYNE, Damian	2011, 12, 13
PAYNE, Darmond	2011, 12, 13
PAYNE, Kevin	1998, 99
PAYNE, Taures	2020
PAYTE, Mike	1963, 64, 65
PEACE, Dewayne	2011, 12
PEACOCK, Johnny	1966, 67, 68
PEACOCK, Randy	1970, 71, 72
DEACOCK, Namuy	1969, 70, 71
PEACOCK, Ronny PEEL, Terry	1909, 70, 71
PENDER, Devon	
	1996, 98 1998, 99, 2000, 01
PEREZ, Larry	1966, 67
LINEL, LUITY	1700,07

PERKINS, Milton	1960, 61, 62
PERRY, Kenneth	1975, 76, 77
PERRY, Kenny	1988, 89, 90, 91
PETERS, John	1955, 56, 57
	1982, 83
PETERS, Kenneth	1001 02 02 04
PETERS, Ron	1991, 92, 93, 94
PETERSON, Hubert	1947, 48
PETTIS, Will	1999
PETTY, Don	1963, 64
PETTY, Tom	1949, 50, 51
PEZMAN, Chris	1990, 91, 92
PHEA, Lonell	1979, 80, 81
PHILLIPS, Jason	1987, 88
PHILLIPS, Lance	2000, 01
PHILLIPS, Wade	1966, 67, 68
PHILLIPS, Taron	1992
PICHOT, Bill	1949
PICKENS, Bill	1966, 67
PIERCE, Tom	1958, 59
PIERSON, Matt	1984, 85, 86
PIER, Jim	1976, 77
PILAND, David	2010, 12, 13
PIPER, Logan	2014, 15
PILOT, Chris	2005, 06, 07, 08
PITRE, Julian	1992, 94
DOLK Allen	1979, 80, 81
POLK, Allen POLK, Torrin	
	1991
POLSON, Billy	1952, 53, 54
POPE, Albert	1983, 84
POPE, Roshawn	2002, 03, 05, 06
PORTER, Kyle	2019, 20
POST, Dick	1964, 65, 66
POSTMA, Kyle	2015, 16, 17
POTCINSKE, Hunter	1958, 59
POWERS, Ed	1987
POWLEDGE, Ronnie	1963
PRATT, George	1994, 95
PREE, Cody	2005, 06, 07, 08
PRICE, Cornelius	1988, 89
PRICE, Derrick	1987, 88
PRICE, Lester	1975
PRICE, Ronnie	1994, 95
PRIDGEON, Ken	1951, 52
PRIDGEON, Jr., Ken	1974, 75
PRITCHETT, Jonathan	1998, 99, 2002, 03
PRIVETT, Sonny	1975, 77, 78
PROCTOR, Sam	1978, 79
PRYOR, Pat	1967, 68
PULLIAM, Desmond	2012
PURCELL, Greg	1983, 84, 85
DIIDDIIM D "Dod"	
PURDUM, B. "Red"	1947, 48, 49

• R • R •

RAFTER, Joe	1963, 64, 65
RAGONE, Raymond	"Rags" 1949
RAITANO, Joe	1955, 56
RALSON, Lloyd	1949, 50, 51
RAMSEY, Kyle	2019
RAMSEY, Vernell	1986
RAMSEY, Warren	1950, 51
RANSON, W.C.	1981, 82
REASNO, Anthony	2007
REDMON, Joe	1975, 77, 78, 79
REDDING, Chris	2001, 02
REDDISH, James	1995
REDMAN, Bryce	2011, 12, 13, 14
REED, Gerald	1954
REESE, Ken	1951, 52, 53
REEVES, Derrick	1989
REGIMBALD, Scott	1996, 97, 98, 99
REID, Delenell	2002
REINHARDT, Paul	1962
REYNOLDS, Bobby	1962, 63
REYNOLDS, Joffrey	1999, 2000, 01, 02
RHEAMS, Leonta	1994, 95, 96, 97
RHODES, Donald	1950
RHODES, Mike	1985, 86
RHODES, Reggie	1987

LETTERMEN

RICHARD, Brandon	2007
RICHARD, Gerard	2002, 03, 04, 05
RICHARDSON, Billy	1960
RIDEAU, Rodney	2005, 06, 07
RIEVES, Charles	1959, 60
RIPKOWSKI, Gerald	1959
RISER, Zeke	2009, 11, 12
RISKE, Glenn	1971, 72, 73
RISTER, Ivis	1948, 49, 50, 51
RITCH, Gene	1960, 61, 62
ROBERSON, David	1981, 82, 83
ROBERSON, Ulric	1993, 94
ROBERTS, Dave	1993, 94, 95, 96
ROBERTS, Elandon	2013, 14, 15
ROBERTS, Hal	1971, 72, 73
ROBERTS, Mark	2011, 12
	2011, 12
ROBERTS, Willie	1969
ROBERTSON, Chris	2001, 02
ROBERTSON, Johnny	1988, 89
ROBERTSON, Kelly	2001
ROBERTSON, Tristen	2004, 05
ROBBINS, Kenny	1991, 92, 93
ROBINSON, Austin	2016, 17, 18
	999, 2000, 01, 02
ROBINSON, Craig	1969, 70
ROBINSON, Heard	2000, 01
ROBINSON, Jamal	2007, 09, 10
ROBINSON, Januar ROBINSON, Jonathan	1998, 99, 00
ROBINSON, Malik	2020
ROBINSON, Malik ROBINSON, Ray	2020 1981
ROBINSON, Malik ROBINSON, Ray RODDY, Frank	2020 1981 1948, 49, 50, 51
ROBINSON, Malik ROBINSON, Ray RODDY, Frank RODGERS, Na'Ty	2020 1981 1948, 49, 50, 51 2016, 17
ROBINSON, Malik ROBINSON, Ray RODDY, Frank RODGERS, Na'Ty RODRIGUEZ, Andrew	2020 1981 1948, 49, 50, 51 2016, 17 2013
ROBINSON, Malik ROBINSON, Ray RODDY, Frank RODGERS, Na'Ty RODRIGUEZ, Andrew RODRIGUEZ, Bobby	2020 1981 1948, 49, 50, 51 2016, 17 2013 1993, 94, 95
ROBINSON, Malik ROBINSON, Ray RODDY, Frank RODGERS, Na'Ty RODRIGUEZ, Andrew RODRIGUEZ, Bobby RODRIGUEZ, Chaz	2020 1981 1948, 49, 50, 51 2016, 17 2013 1993, 94, 95 2007, 08, 09
ROBINSON, Malik ROBINSON, Ray RODDY, Frank RODGERS, Na'Ty RODRIGUEZ, Andrew RODRIGUEZ, Bobby RODRIGUEZ, Chaz	2020 1981 1948, 49, 50, 51 2016, 17 2013 1993, 94, 95 2007, 08, 09
ROBINSON, Malik ROBINSON, Ray RODDY, Frank RODGERS, Na'Ty RODRIGUEZ, Andrew RODRIGUEZ, Bobby RODRIGUEZ, Chaz RODRIGUEZ, Simon	2020 1981 1948, 49, 50, 51 2016, 17 2013 1993, 94, 95 2007, 08, 09 1986, 87, 88, 89
ROBINSON, Malik ROBINSON, Ray RODDY, Frank RODGERS, Na'Ty RODRIGUEZ, Andrew RODRIGUEZ, Bobby RODRIGUEZ, Chaz RODRIGUEZ, Simon ROGERS, Bobby	2020 1981 1948, 49, 50, 51 2016, 17 2013 1993, 94, 95 2007, 08, 09
ROBINSON, Malik ROBINSON, Ray RODDY, Frank RODGERS, Na'Ty RODRIGUEZ, Andrew RODRIGUEZ, Bobby RODRIGUEZ, Chaz RODRIGUEZ, Simon ROGERS, Bobby ROGERS, Jayce	2020 1981 1948, 49, 50, 51 2016, 17 2013 1993, 94, 95 2007, 08, 09 1986, 87, 88, 89 1950, 51 2020
ROBINSON, Malik ROBINSON, Ray RODDY, Frank RODDERS, Na'Ty RODRIGUEZ, Andrew RODRIGUEZ, Bobby RODRIGUEZ, Chaz RODRIGUEZ, Simon ROGERS, Bobby ROGERS, Jayce ROGERS, Ray	2020 1981 1948, 49, 50, 51 2016, 17 2013 1993, 94, 95 2007, 08, 09 1986, 87, 88, 89 1950, 51 2020 1982, 83, 84
ROBINSON, Malik ROBINSON, Ray RODDY, Frank RODGERS, Na'Ty RODRIGUEZ, Andrew RODRIGUEZ, Bobby RODRIGUEZ, Chaz RODRIGUEZ, Simon ROGERS, Bobby ROGERS, Jayce ROGERS, Ray ROGERS, SitVincent	2020 1981 1948, 49, 50, 51 2016, 17 2013 1993, 94, 95 2007, 08, 09 1986, 87, 88, 89 1950, 51 2020 1982, 83, 84 2004, 05, 06, 08
ROBINSON, Malik ROBINSON, Ray RODDY, Frank RODGERS, Na'Ty RODRIGUEZ, Andrew RODRIGUEZ, Chaz RODRIGUEZ, Simon ROGERS, Bobby ROGERS, Bobby ROGERS, Ray ROGERS, SirVincent ROGERS, Wayne	2020 1981 1948, 49, 50, 51 2016, 17 2013 1993, 94, 95 2007, 08, 09 1986, 87, 88, 89 1950, 51 2020 1982, 83, 84 2004, 05, 06, 08 1997, 98, 99, 00
ROBINSON, Malik ROBINSON, Ray RODDY, Frank RODGERS, Na'Ty RODRIGUEZ, Andrew RODRIGUEZ, Chaz RODRIGUEZ, Simon ROGERS, Bobby ROGERS, Bobby ROGERS, Ray ROGERS, SirVincent ROGERS, Wayne ROLAND, David	2020 1981 1948, 49, 50, 51 2016, 17 2013 1993, 94, 95 2007, 08, 09 1986, 87, 88, 89 1950, 51 2020 1982, 83, 84 2004, 05, 06, 08 1997, 98, 99, 00 1981
ROBINSON, Malik ROBINSON, Ray RODDY, Frank RODGERS, Na'Ty RODRIGUEZ, Andrew RODRIGUEZ, Sobby RODRIGUEZ, Simon ROGERS, Bobby ROGERS, Bobby ROGERS, SirVincent ROGERS, SirVincent ROGERS, Wayne ROLAND, David ROLAND, Billy	2020 1981 1948, 49, 50, 51 2016, 17 2013 1993, 94, 95 2007, 08, 09 1986, 87, 88, 89 1950, 51 2020 1982, 83, 84 2004, 05, 06, 08 1997, 98, 99, 00 1981, 62
ROBINSON, Malik ROBINSON, Ray RODDY, Frank RODDY, Frank RODGERS, Na'Ty RODRIGUEZ, Andrew RODRIGUEZ, Chaz RODRIGUEZ, Simon ROGERS, Bobby ROGERS, Bobby ROGERS, SirVincent ROGERS, Wayne ROGERS, Wayne ROLAND, David ROLAND, Billy ROLLWAGE, Kevin	2020 1981 1948, 49, 50, 51 2016, 17 2013 1993, 94, 95 2007, 08, 09 1986, 87, 88, 89 1950, 51 2020 1982, 83, 84 2004, 05, 06, 08 1997, 98, 99, 00 1981 1961, 62 1975, 76, 77
ROBINSON, Malik ROBINSON, Ray RODDY, Frank RODGERS, Na'Ty RODRIGUEZ, Andrew RODRIGUEZ, Chaz RODRIGUEZ, Simon ROGERS, Bobby ROGERS, Bobby ROGERS, SirVincent ROGERS, Wayne ROLAND, David ROLAND, Billy ROLLWAGE, Kevin ROSALES, Ramon	2020 1981 1948, 49, 50, 51 2016, 17 2013 1993, 94, 95 2007, 08, 09 1986, 87, 88, 89 1950, 51 2020 1982, 83, 84 2004, 05, 06, 08 1997, 98, 99, 00 1981 1961, 62 1975, 76, 77
ROBINSON, Malik ROBINSON, Ray RODDY, Frank RODGERS, Na'Ty RODRIGUEZ, Andrew RODRIGUEZ, Bobby RODRIGUEZ, Chaz RODRIGUEZ, Simon ROGERS, Bobby ROGERS, Jayce ROGERS, Jayce ROGERS, SirVincent ROGERS, Wayne ROLAND, Billy ROLLNAGE, Kevin ROSALES, Ramon ROS, Shane	2020 1981 1948, 49, 50, 51 2016, 17 2013 1993, 94, 95 2007, 08, 09 1986, 87, 88, 89 1950, 51 2020 1982, 83, 84 2004, 05, 06, 08 1997, 98, 99, 00 1981 1961, 62 1975, 76, 77 1975, 76, 77 2010, 11, 12
ROBINSON, Malik ROBINSON, Ray RODDY, Frank RODGERS, Na'Ty RODRIGUEZ, Andrew RODRIGUEZ, Chaz RODRIGUEZ, Simon ROGERS, Bobby ROGERS, Bobby ROGERS, SirVincent ROGERS, Wayne ROLAND, David ROLAND, Billy ROLLWAGE, Kevin ROSALES, Ramon	2020 1981 1948, 49, 50, 51 2016, 17 2013 1993, 94, 95 2007, 08, 09 1986, 87, 88, 89 1950, 51 2020 1982, 83, 84 2004, 05, 06, 08 1997, 98, 99, 00 1981 1961, 62 1975, 76, 77
ROBINSON, Malik ROBINSON, Ray RODDY, Frank RODGERS, Na'Ty RODRIGUEZ, Andrew RODRIGUEZ, Chaz RODRIGUEZ, Simon ROGERS, Bobby ROGERS, Bobby ROGERS, Ray ROGERS, SirVincent ROGERS, Wayne ROLAND, David ROLAND, Billy ROLLWAGE, Kevin ROSALES, Ramon ROSS, Shane ROSS, Ethan ROSS, Marcus	1948, 49, 50, 51 2016, 17 2013 1993, 94, 95 2007, 08, 09 1986, 87, 88, 89 1950, 51 2020 1982, 83, 84 2004, 05, 06, 08 1997, 98, 99, 00 1981 1961, 62 1975, 76, 77 1975, 76, 77 2010, 11, 12
ROBINSON, Malik ROBINSON, Ray RODDY, Frank RODDY, Frank RODGERS, Na'Ty RODRIGUEZ, Andrew RODRIGUEZ, Sobby RODRIGUEZ, Chaz RODRIGUEZ, Simon ROGERS, Bobby ROGERS, Bobby ROGERS, Boy ROGERS, SirVincent ROGERS, Wayne ROLAND, David ROLAND, David ROLAND, Billy ROLLWAGE, Kevin ROSALES, Ramon ROS, Shane ROSS, Marcus ROSS, Rayford	1948, 49, 50, 51 2016, 17 2013 1993, 94, 95 2007, 08, 09 1986, 87, 88, 89 1950, 51 2020 1982, 83, 84 2004, 05, 06, 08 1997, 98, 99, 00 1981 1961, 62 1975, 76, 77 1975, 76, 77 2010, 11, 12 2001
ROBINSON, Malik ROBINSON, Ray RODDY, Frank RODDY, Frank RODGERS, Na'Ty RODRIGUEZ, Andrew RODRIGUEZ, Sobby RODRIGUEZ, Chaz RODRIGUEZ, Simon ROGERS, Bobby ROGERS, Bobby ROGERS, Boy ROGERS, SirVincent ROGERS, Wayne ROLAND, David ROLAND, David ROLAND, Billy ROLLWAGE, Kevin ROSALES, Ramon ROS, Shane ROSS, Marcus ROSS, Rayford	2020 1981 1948, 49, 50, 51 2016, 17 2013 1993, 94, 95 2007, 08, 09 1986, 87, 88, 89 1950, 51 2020 1982, 83, 84 2004, 05, 06, 08 1997, 98, 99, 00 1981, 62 1975, 76, 77 1975, 76, 77 2010, 11, 12 2001 2004 1992
ROBINSON, Malik ROBINSON, Ray RODDY, Frank RODDY, Frank RODGERS, Na'Ty RODRIGUEZ, Andrew RODRIGUEZ, Bobby RODRIGUEZ, Chaz RODRIGUEZ, Simon ROGERS, Bobby ROGERS, Bobby ROGERS, Ray ROGERS, SirVincent ROGERS, Wayne ROLAND, David ROLAND, David ROLAND, Billy ROLLWAGE, Kevin ROSALES, Ramon ROS, Shane ROSS, Bayford ROSS, Marcus ROSS, Rayford ROUTT, Stanford	2020 1981 1948, 49, 50, 51 2016, 17 2013 1993, 94, 95 2007, 08, 09 1986, 87, 88, 89 1950, 51 2020 1982, 83, 84 2004, 05, 06, 08 1997, 98, 99, 00 1981 1961, 62 1975, 76, 77 1975, 76, 77 2010, 11, 12 2001 2004 1992 2001, 02, 03, 04
ROBINSON, Malik ROBINSON, Ray RODDY, Frank RODGERS, Na'Ty RODRIGUEZ, Andrew RODRIGUEZ, Bobby RODRIGUEZ, Chaz RODRIGUEZ, Simon ROGERS, Bobby ROGERS, Bobby ROGERS, Jayce ROGERS, SirVincent ROGERS, Wayne ROLAND, David ROLAND, Billy ROLLWAGE, Kevin ROSALES, Ramon ROSS, Ethan ROSS, Bayford ROUTT, Stanford ROWDEN, L.D.	2020 1981 1948, 49, 50, 51 2016, 17 2013 1993, 94, 95 2007, 08, 09 1986, 87, 88, 89 1950, 51 2020 1982, 83, 84 2004, 05, 06, 08 1997, 98, 99, 00 1981 1961, 62 1975, 76, 77 2010, 11, 12 2001 2004 1992 2001, 02, 03, 04 1969, 70
ROBINSON, Malik ROBINSON, Ray RODDY, Frank RODGERS, Na'Ty RODRIGUEZ, Andrew RODRIGUEZ, Bobby RODRIGUEZ, Chaz RODRIGUEZ, Simon ROGERS, Bobby ROGERS, Bobby ROGERS, Jayce ROGERS, SirVincent ROGERS, Wayne ROLAND, Billy ROLLWAGE, Kevin ROSALES, Raymor ROS, Shane ROSS, Ethan ROSS, Ethan ROSS, Bayford ROUTT, Stanford ROWDEN, L.D. ROY, Dane	2020 1981 1948, 49, 50, 51 2016, 17 2013 1993, 94, 95 2007, 08, 09 1986, 87, 88, 89 1950, 51 2020 1982, 83, 84 2004, 05, 06, 08 1997, 98, 99, 00 1981 1961, 62 1975, 76, 77 2010, 11, 12 2001 2004 1969, 70 2016, 17, 18, 19
ROBINSON, Malik ROBINSON, Ray RODDY, Frank RODGERS, Na'Ty RODRIGUEZ, Andrew RODRIGUEZ, Bobby RODRIGUEZ, Chaz RODRIGUEZ, Simon ROGERS, Bobby ROGERS, Jayce ROGERS, Ray ROGERS, Wayne ROLAND, David ROLAND, David ROLAND, Billy ROLLWAGE, Kevin ROSALES, Ramon ROSS, Ethan ROSS, Ethan ROSS, Bayford ROUTT, Stanford ROWDEN, L.D. ROY, Dane RUBEN, Alvin	1948, 49, 50, 51 2016, 17 2013 1993, 94, 95 2007, 08, 09 1986, 87, 88, 89 1950, 51 2020 1982, 83, 84 2004, 05, 06, 08 1997, 98, 99, 00 1981 1961, 62 1975, 76, 77 1975, 76, 77 2010, 11, 12 2001 2004 1969, 70 2016, 17, 18, 19 1978, 80, 81
ROBINSON, Malik ROBINSON, Ray RODDY, Frank RODDY, Frank RODDERS, Na'Ty RODRIGUEZ, Andrew RODRIGUEZ, Bobby RODRIGUEZ, Simon ROGERS, Bobby ROGERS, Bobby ROGERS, Bobby ROGERS, Bobby ROGERS, SirVincent ROGERS, Wayne ROLAND, David ROLAND, David ROLAND, Billy ROLLWAGE, Kevin ROSALES, Ramon ROS, Shane ROSS, Bethan ROSS, Ethan ROSS, Ethan ROSS, Rayford ROUTT, Stanford ROWDEN, L.D. ROY, Dane RUBEN, Alvin RUBD, J.T.	2020 1981 1948, 49, 50, 51 2016, 17 2013 1993, 94, 95 2007, 08, 09 1986, 87, 88, 89 1950, 51 2020 1982, 83, 84 2004, 05, 06, 08 1997, 98, 99, 00 1981, 62 1975, 76, 77 1975, 76, 77 2010, 11, 12 2001 2004 1992 2001, 02, 03, 04 1969, 70 2016, 17, 18, 19 1978, 80, 81 2006
ROBINSON, Malik ROBINSON, Ray RODDY, Frank RODGERS, Na'Ty RODRIGUEZ, Andrew RODRIGUEZ, Bobby RODRIGUEZ, Chaz RODRIGUEZ, Simon ROGERS, Bobby ROGERS, Jayce ROGERS, Ray ROGERS, Wayne ROLAND, David ROLAND, David ROLAND, Billy ROLLWAGE, Kevin ROSALES, Ramon ROSS, Ethan ROSS, Ethan ROSS, Bayford ROUTT, Stanford ROWDEN, L.D. ROY, Dane RUBEN, Alvin	1948, 49, 50, 51 2016, 17 2013 1993, 94, 95 2007, 08, 09 1986, 87, 88, 89 1950, 51 2020 1982, 83, 84 2004, 05, 06, 08 1997, 98, 99, 00 1981 1961, 62 1975, 76, 77 1975, 76, 77 2010, 11, 12 2001 2004 1969, 70 2016, 17, 18, 19 1978, 80, 81

•5•5•		
SAAVEDRA, Joey	1998	
SAENZ, Nick	2008, 09, 10, 11	
SAI, Edwin	1995, 96	
SAMPSON, Kevin	1990	
SANDERS, Mike	1963	
SANDERS, Robert	1959	
SANDERS, TiAndre	1990, 91,92, 93	
SANFORD, Ketric	1996, 97, 98, 99	
SARGENT, Blake	2010	
SATCHER, Larry	1966	
SAUCEDA, Ignacio	1995, 96	
SCALISE, Frank	1973, 74, 75	
SCHIRMER, Matt	2001, 02, 03, 04	
SCHNEIDER, David	1968, 69	
SCHOPPE, Todd	1983, 84, 85	
SCHULZ, Adam	2015	
SCHUPP, Bert	1972, 73, 74	
SCHWARTZ, Rocky	2004, 05, 06, 07	
SCOURTEN, Wesley	2007, 08, 10	
SCYPION, Radermon	2009, 10, 11, 12	

SEBASTIAN, Don	1976
SEIBERT, Dylan	2013, 14
SELBY, Carroll SEMIAN, John	1948, 49 1958, 59, 60
SESSIONS, Don	1959, 60, 61
SETTEGAST, Warren	1946, 47
SEXTON, Andy SHANNON, Gene	1985, 87, 88 1949, 50, 51
SHAW, Chad	1994, 95, 96, 97
SHELMON, Clarence SHEPHERD, Larry	1973, 74 1982, 83, 84, 85
SHIRES, Paul	1967, 68
SHOEMAKER, Jordan	2007, 08, 09, 10
SHOEMAKER, Wayne SHOWS, Newton	1952, 53, 54, 55 1952, 53
SIDES, Barry	1964, 65, 66
SIMMONS, Michael	1985
SIMON, Harry SIMPSON, Antoine	2006, 07 1996, 97
SIMPSON, Byron	2016
SIMPSON, Mike	1966, 67, 68
SIMS, Charles SIMS, DeAnthony	2009, 11, 12 2009, 11, 12, 13 2013, 14, 15, 16
SINGLETON, B.J.	2013, 14, 15, 16
SINGLETON, Jeremy SINGLETON, Raelon	2018, 19, 20 2018
SKINNER, Tommy	2007
SKOG, Jack	1962, 63, 64
SMELEK, Brian SMALL, D.J.	2009 2019, 29
SMITH, Antowain	1995, 96
SMITH, Billy	1962, 63, 64
SMITH, Bryson SMITH, Chandler	2018, 19, 20 2018, 20
SMITH, E.J.	2008, 09, 10, 11
SMITH, Javian	2016, 18
SMITH, Joe Bob SMITH, Jeremy	1954, 55, 56 2009, 10
SMITH, Ka'Darian	2016, 17, 18
SMITH, Kody SMITH, Lamar	1987, 88 1992, 93
SMITH, Manor	1947
SMITH, Marcus	1997, 98, 00
SMITH, Michael L. SMITH, Michael	1964 1994, 98
SMITH, Paul	1987, 88, 89
SMITH, Sherman	1990, 91, 92, 93
SMITH, Steve SMITH, Willie	1970 2018
SNELL, Fred	1976, 77, 78
SNELSON, Bob SNOKHOUS, Ray "Snoo	1951 oky" 1951
SOWELLS, Jesse	2001, 02
SPEIGHT, Phillip	1990
SPENCER, Charles SPENCER, Daniel	1993, 94 2011, 12, 13, 14
SPENCER, Halley	1997, 98
SPILLMAN, Steve	1987, 88
SPITZENBERGER, Rudy SPRADLIN, Mike	1955, 56 1975, 76
SPRATT, Dick	1964, 65, 66
SPRATT, Mike	1963, 64, 65
SPREWELL, Gleson SPRIGGS, Marcus	2018 1995, 96
SPRUILL, Skippy	1966
STAGGS, Ed	1948, 49
STANKUS, John STANLEY, Del	1986, 87, 88 1971, 72
STANLEY, Matt	2003
STANSBURY, Gavin STEGALL, Ken	2014 1953, 54, 55
STERLING, Courtney	2003, 04, 05
STEVENSON, Marquez	2018, 19, 20 2009, 10, 11, 12
STEWARD, Phillip STEWART, Otis	2009, 10, 11, 12 1968, 69
STEWART Tate	2005, 06, 07, 08
STEWART, Trevon	2012, 13, 14, 15 2012, 13, 14
STICE, Luke	2012, 13, 14

STILLE, Justin	1996, 97, 98, 99
STOFT, Jason	1993, 94
STOHLER, Buddy	1971, 72, 73
STOKES, Lonnie	1981, 82, 84
STOLT, Matthew	2007
STOTTER, Rich	1965, 66, 67
STRONG, Jim	1968, 69
STUARD, Grant	2017, 18, 19, 20
STUDSTILL, Pat	1958, 59
STUNGIS, Luke	1971, 72
SUGAREK, Chester	1949, 50, 51
SUBINGSUBING, Ashle	ey 2003, 04
SUMMERFORD, Allen	1968, 69
SWAN, Roy	2002, 03, 04, 05
SWEENEY, Isaiah	2010, 11
SWEETEN, Paul	1957
SWISHER, Randy	1979, 80

·T · T ·

• [•	•
AIT, Jeff	1991, 92
ATE, Raymond	1984, 85, 86
AYLOR, Harold	2004, 05
AYLOR, Hosea	1977, 78, 79, 80
AYLOR, Robert	1967
AYLOR, Steven	2013, 14, 15, 16
EAGUE, Bubba	2000
ERMIN, Billy	1983
ERRELL, Damon	2000
ERRELL, Ricky	1971, 72, 73
ERRY, Buddy	1955, 56
EYKL, Brian	1983, 84
HIBODEAUX, Cody	2002
HIEBAUD, Brian	1998, 99, 00
HOMAS, Davonte	2014 14
HOMAS, Davoitte	1075 76 77
HOMAS, Earl	2014, 16 1975, 76, 77 1968, 69, 70
HOMAS, Edward	1986, 87, 88, 89
THOMAS, Franky THOMAS, Josh	1987
HOMPSON, Chris	2014, 15 2008, 09, 10, 11
	2008, 09, 10, 11
HOMPSON, Grover	2000, 01
HOMPSON, Isaiah	2007, 08, 09, 10 1988, 89
HOMPSON, Kraig	1988, 89
HOMPSON, Lidney	1957, 58
HOMPSON, Mikey	1980
HOMPSON, Mickey	Don 1963, 64, 65
HORNBURG, Jon	1968, 69
HORNTON, Randy	1984, 85, 86, 87
HURMAN, Nick	2015, 16, 17
HURSTON, Nicholas	2009
TLLMAN, Alex	2012, 13
ILLMAN, Bobby	2001, 03
INCHER, Brad	1994
INGLE, Boyd	1947, 48, 49
INGLE, William	1946, 47, 48
ONGA, Matangi	2010
OWNS, Cecil	1946, 47, 48, 49
TRAHAN, Christian	2018, 19, 20
RAWEEK, Ryan	2005
REMBLAY, Robin	1998, 99, 00, 01
RUITT, Leroy	1988, 89, 90
RUSS, Leo	1980, 81
UBBS, Josh	2000
UCKER, Caleb	2014
UGGLE, Kevin	1987, 88
TUNE, Clayton	2018, 19, 20
URNBULL, Robert	1954
TURNER, Chase	2007, 08, 09
URNER, Cotton	2010, 11
URNER, Grady	1979, 80, 81
URNER, Payton	2017, 18, 19, 20
URNER, T. J.	1982, 83, 84, 85
USA, Joe Charles	1953
YNES, Rasheed	2015, 16
YSON, John	2001, 02

UNIJE, Reuben USMAN, Mohammed 2020 2008

. . . .

VALENCIA, Colton	2011, 12
VAN HAVERBEKE, J.	1949, 50, 51, 52
VAN HAVERBEKE, Leo	1949, 50
VAN OSDEL, Bill	1961, 62
VATER, Max	1973, 74
VAUGHAN, Zach	2015, 16, 17, 18
VAUGHN, Garrison	2019
VEASEY, Craig	1986, 87, 88, 89
VENTRESS, Nigel	1991,92
VIDRINE, Marcus	1993
VILLARREAL, Sebastia	n 1995, 96, 97
VONNER, Reggie	1980, 81, 82
VOLLMER, Sebastian	2005, 07, 08

. W . W .

• W	• W •
WADDELL, Mike	1998
WADE, Dewey	1957, 58
WALKER, Bobby Do	n 1952, 53
WALKER, Kelan	2020
WALKER, Kelan WALKER, Theoran	1997, 98
WALKER, Turon	2013, 14
WALL, Carter	2015
WALLACE, Leon	1946
WALLACE, Roy	1946, 47
WARD, Gene	1956, 57
WARD Jr., Greg	2013, 14, 15, 16
WARD, Milton	1972
WARD, Thomas	1970, 71
WARE, André	1987, 88, 89
WARREN, Darren	1986, 87, 88, 89
WASHINGTON, Vaug	hn 1996, 97
WATKINS, Nick	2018
WATSON, Darnerius	2000, 01
WATSON, Ken	1956
WATSON, Milton	1980, 81, 82
WATTS, Marty	1972, 73, 74
WATTS, Roy	1972, 73, 74 2009, 10
WEATHERSPOON, Chu	ck 1987, 88, 89, 90
WEATHERSPOON, L	
WEAVER, Evan	1946, 47 2015
WEBB, Javin	
WELCH, John	1953
WELCH, Mike	1973
WELFORD, Braxton	2011, 12 1975, 77, 79
WELLS, Jim	1975, 77, 79
WEST, Brian	2007
WEST, Charles	1993, 94, 95, 96
WEST, Damien	2002, 03
WHARTON, Hogan	1957, 58 I 1982, 84
WHARTON, Michae	1 1982, 84
WHEAT, James	1963
WHEELER, Chris	1999, 2000, 01, 02
WHEELER, Joe	1992, 93
WHEELER, Robbie	1995, 96, 97
WHEELER, Wayne	1994
WHIGHAM, Brad	1990, 91, 93
WHITE, Emile	1997, 98, 99, 2000
WHITE, Tyler	2014, 15
WHITELY, Keith	1991,92
WHITLEY, Wilson	1973, 74, 75, 76
WHITTY, Greg WIGGINS, Dallas	1990, 91, 93
WILDBERGER, Nick	1979, 81, 82
WILDER, Collin	2017, 18, 19 2016
WILKERSON, Daryl	
WILKINS, Laine	1977, 78, 79 2020
WILKINSON, Brian	1981, 82
WILLHELM, Don	1947, 48, 49
WILLIAMS, Brian	1987, 88, 89, 90
WILLIAMS, Damar	
WILLIAMS, David	1998, 99, 00
WILLIAMS, DeMario	2006
WILLIAMS, Gerome	, 2000 1992, 93, 94, 95
, deroine	1772,73,77,73

WILLIAMS, Jarrid	2016, 17, 18
WILLIAMS, Jermaine	1994, 95, 96
WILLIAMS, Joeal	2015, 16, 17, 18
WILLIAMS, Kendall	1997, 98, 99, 00
WILLIAMS, Kenton	1995
WILLIAMS, Khalil	2014, 15, 16, 17
WILLIAMS, Marcus	2014, 13, 10, 17
WILLIAMS, Nate	1999
WILLIAMS, Quinte	2005, 06, 07, 08
WILLIAMS, Robbie	1967
WILLIAMS, Ronnie	2010, 11, 12
WILLIAMS, Rufus 1	999, 2000, 01, 02
WILLIAMS, Shomari	2006, 07
WILLIAMS, Steven	1992, 93, 94, 95
WILLIAMS, Terence	2018
WILLIAMS, Terence WILLIAMS, Teric	2007
WILLIAMS, Terrell WILLIAMS, Theodis	2016, 17
WILLIAMS, Theodis	1975, 78, 79
WILLIAMS, Tony	1991
WILLIAMS, Tony WILLIAMS, Willis	1976, 77
WILLIAMSON, Raul	1998, 99, 00
WILLIAMSON, Todd	1973, 74
WILLINGHAM, Bryan	1972, 73, 74
WILLIS-DALTON, Am	aud 2019, 20
WILSON, Austin	
	2010, 11, 12, 13
WILSON, Ben	1953, 54
WILSON, Brandon	2013, 14, 15, 16 2009, 10
WILSON, Chris	2009, 10
WILSON, Eric	1997
WILSON, Howard	2014, 15, 16
WILSON, James	1978, 79
WILSON, Lionel	1981, 82, 83
WILSON, Morris	1963
WILSON, Ricky	2003, 05
WINCHESTER, Jeremy	
WIND, Ken	1954, 55, 56
WINDHAM, Jim	1958, 59, 60
WINDOM, Albert	1980
WINN, Bryant	1982, 83, 84
WITHERSPOON, Dalte	
WITTEN, Jon	2013
WOLOSON, Eric	1994, 95
WOODALL, Dick	1965, 66, 67
WOODARD, Jermain	2001, 02, 03
WOODBERRY, Anthon	
WOODS, Darran	1966, 67, 68
WOODS, Darren	1991
WOODS, Demetrius	2009
WOODS, Marc	2009
W00DS,Tim	1989, 90
WOODY, Nathan	1998, 99, 00
WRIGHT, Eddie	1979, 80, 81
WRIGHT, Elmo	1968, 69, 70
WRIGHT, Harry	1977, 78
WRIGHT, Jimmie	
	1980
wkight, kea	
WRIGHT, Red WRIGHT, Tim	1959, 60, 61
WRIGHT, Tim	1959, 60, 61 1963, 64, 65
WRIGHT, Red WRIGHT, Tim WYATT, Jay WYATT, J.J.	1959, 60, 61

. . . .

YANCY, Kellan	2005, 06, 07
YOKUBAITIS, Ron	1962, 63
YOUNG, Alfred	1993, 94
YOUNG, Blake	2018, 19
YOUNG, Anthony	1986
YOUNGBLOOD, Jason	1989, 90, 91, 92

•Z•Z•

ZAJAC, Mike	1998, 99, 00
ZARATE, Luis	1989
ZAVALETTA, Bart	2002





JERSEY NUMBERS

•0•	
	ars Played 1972
Grant Stuard	2020
. 1 .	
Glenn Graef	1969
Bubba McGallion	1974-76
Randy Thornton	1984-87
Tracy Good Donald Douglas	1989-92 1993
Julian Pitre	1993
James Reddish	1995
Joffrey Reynolds	1999-02
Delenell Reid Wade Koehl	2002 2004-06
Jeron Harvey	2005-07
James Francis	2007
Quinte Williams A.J. Dugat	2008 2009
Darian Lazard	2010-12
Greg Ward Jr.	2013-16
Garrett Davis Bryson Smith	2015-18
Dryson Siniui	2018 –
•2•	
Willie Roberts	1969
Bubba Broussard Don Bass	1973-74 1975
Anthony Francis	1976-77
Albert Windom	1980
Mike Clendenen Kimble Anders	1981-84 1987-89
Daniel Adams	1991-94
Robbie Wheeler	1995-97
Hamin Milligan Tommie Baldwin	2000 2001
Harrison Arceneaux	2003
Donnie Avery	2004-07
Justin Laird	2005-06 2009
B.K. Johnson D.J. Hayden	2009
Kent London	2013
Donald Gage	2013-14
Khalil Williams Duke Catalon	2014-17 2016-17
Keith Corbin	2018-20
Deontay Anderson	2018 –
•3•	
D.C. Nobles	1972-73
Robert Lavergne James Durham	1974-76 1981-82
Gerald Landry	1983-86
David Dacus	1987
Mike Adams Carlos Leon	1988 1989
Derrick Reeves	1989
	1989-90, 92
K.O. Graves Gerome Williams	1991 1994-95
Kendall Williams	1998-00
KeyKowa Bell	2002
Chad McCullar Brendan Pahulu	2003
Roshawn Pope	2004-07 2006
Justin Johnson	2008-11
Deontay Greenberry	2012-14
William Jackson III Kyle Postma	2013-15 2015-17
Grant Stuard	2018-19
Clayton Tune	2019 -
Donovan Mutin	2020 –
• 4 •	1070 70
Robert Ford Danny Davis	1970-72 1976-78
Earl Allen	1984-85
Johnny Norwood	1986-88
Verlond Brown Keith Jack	1990-91 1992-93
	1772 73

	1005.06
Ignacio Sauceda	1995-96
Kenny Hill	1998-99
Ethan Ross	2001
Cody Thibodeaux	
RoShawn Pope	2002, 2005
Kevin Kolb	2004-06
Rodney Rideau Ronnie Williams	2006-07
Daniel Spencer	2010-12 2013-14
Tyler White	2015
D'Eriq King Leroy Godfrey	2016-19 2018-19
Nathaniel Dell	2020 -
Nutriumei ven	2020 -
• 5	•
Art Briles	1976
Elrick Brown	1979
Butch LaCroix	1980-82
Mark Davis	1986
Brian Williams	1989-90
Darren Woods	1991
Trace Craft	1992
Thomas McGaughe	
Jason DeGroot	1996-97
Hanik Milligan	2001
Kelly Robertson	2001
Jermain Woodard	
Kendal Briles	2004-05
Brennan Gleason	2006
Ernest Miller	2005-08
Charles Sims	2009, 2011-12
Turon Walker John O'Korn	2013-14 2013-14
Collin Wilder	2015-14
	2016-17
Darrion Owens Aymiel Fleming	2018
Marquez Stevensor	
Marquez Stevensor	1 2010-20
• 6	•
Frank Scalise	1973-75
Emmett King	1976-78
Reggie Vonner	1980-82
Robert Jones	1983, 85-87
Tyrone Jones	1989
Tommy Evans	1992
Rayford Ross	1992
Charles West	1994-96
Vaughn Inniss	1997-98
Junior loane	1999
Bachie McGruder	2000-01
Lance Everson	2002
Anthony Evans	2002-05
Marcus Ross	2004
Kellan Yancy Andre Kohn	2005-07
	2007-08
William Moore	2011-12

Marcus Ross	2004
Kellan Yancy	2005-07
Andre Kohn	2007-08
William Moore	2011-12
arry McDuffey	2013
_atrell Martin	2015
Howard Wilson	2014-16
Khari Dotson	2018
ogan Holgorsen	2019 -20
Damarion Williams	2019 –
• 7 •	
	1070 71
Pat Orchin Chuck Fairbanks	1970-71 1974
Rickey Maddox	1976-77
erry Elston	1979-80
Quince Harris	1983
David Klinger Clay Helton	1989-91
Clay Helton	1993-94
loseph Butler	1995
Ketric Sanford	1996-99
Heard Robinson	2000-01
Oustin Bell	2002-04
Shang Moore	2003
Chris Pilot	2005-08
Case Keenum	2007-11
Marquez Stevenson	2016-17

• 8	•
Howard Ebow	1971-73
Guy Brown	1974-76
Brent Chinn	1980
Troy Bolton	1985
Kenny Perry	1988-91
Jason Stoft	1993-94
Glenn Odell	1998
Brandon Middleton	2001-03
Stanford Routt	2001-04
Ryan Gilbert	2004-05
Quinte Williams	2005-07
Chris Gilbert	2006-07
Sammy Brown	2010-11
David Piland	2010, 12-13
Hunter McCoy	2015-16
Davion Mitchell	2017
Emeke Egbule	2015-18
Chandler Smith	2018 –
Jordan Carmouche	2019
Marcus Jones	2020 –
•9•	

.9.	
Terry Peel	1972
John Ilaoa	1974
Delrick Brown	1977-79
David Roberson	1981-83
Steve Spillman	1987-88
Jay McGuire	1994-97
Theoran Walker	1998
William Fields	1999
Barrick Nealy	2002
Leonard Gibson	2004
Perry McDaniel	2005-07
Joseph Gonzales	2006-07
Demetrius Woods	2009
Dewayne Peace	2011-12
Matthew Adams	2014-17
Courtney Lark	2016-19
Nick Watkins	2018
JoVanni Stewart	2020 -

• 10 •	
Sammy Blount	1955-57
Pat Studstill	1958
Larry Lindsey	1960-61
Tim Wright	1963-65
Ken Bailey	1967-69
David Husmann	1974-75
Gerald Cook	1977-79
Audrey McMillian	1982-84
Johnny Jackson	1986-88
Verlond Brown	1989
Avery Moore	1990
Ron Peters	1991-94
Paul Gipson, Jr.	1992
Theoran Walker	1997
Wayne Rogers	1998-2000
Ronnie Braxton	2001-02
Kevin Kolb	2003
Willie Gaston	2003-06
L.J. Castile	2007-09
Terrance Broadway	2010
Zach McMillian	2010-13
Demarcus Ayers	2013-15
Kyle Allen	2017
Ed Oliver	2016-18
Jeremy Singleton	2018
Chidozie Nwankwo	2020 -
11	

cindozic iliramitro		
•11	•	
Jimmy Dickey	1954-5	
Don Sessions	1959-6	
Dick Woodall	1965-6	
Gary Mullins	1969-7	
Mark Hoffman	1979	
Audrey McMillian	1980	
Robert Myers	1983, 198	
Andre Ware	1987-89	
. 12 .		

Frank Paul	1954, 1956
Billy Ray Dickey	1957-58
David Bradshaw	1960
Byron Beaver	1961-62
Preasley Cooper	1963-64
Rusty Clark	1968-69
Kenny Pridgeon	1974-75
Kenny Hatfield	1976-79
Lionel Wilson	1981-83
Reggie Rhodes	1987
Kevin Samson	1990
Donald Douglas	1991-92
Chuck Clements	1993-96
Blade Bassler	2002-05
Harry Simon	2006-07
Tim Mercer	2008-09
Cotton Turner	2010-11
Chevy Bennett	2011-12
Adam Schulz	2014-15
D'Juan Hines	2014 - 17
Quinten Dormady	2018
David Anenih	2018 –
Ke'Andre Street	2020 -
• 13	•
Marshall Johnson	1972-74
Daid Hancon	1076 77

•13 •	
Marshall Johnson	1972-74
Reid Hansen	1976-77
Kenneth Peters	1982-83
David Martel	1986-87
David Dacus	1988
Stanley Holmes	1990-91
Tim McCauley	1990-91
Thery George	1993
Jason DeGroot	1995
Brian Thiebaud	1998-00
Choni Francis	2000
Brian Robinson	2001-02
Farouk Adelekan	2002-03
Vincent Marshall	2003
John McGilvray	2005
Rodney Rideau	2005
Crawford Jones	2010-12
Thomas Bates	2010-13
Mason McClendon	2016 - 17
Joeal Williams	2015-18
Clayton Tune	2018
Jeremy Singleton	2019 –

• 14	•
Lonnie Holland	1958-59
Billy Roland	1961-62
Morris Wilson	1963
Mike Barbour	1965-66
Joel DeSpain	1970
Mark Jermstad	1979
Dwayne LeBlanc	1985-86
Roman Anderson	1988-91
Michael Newhous	e 1990
Chris Maraviglia	1992
DelmonicoMontgomery	
Damien Montgomery	
Torrence Botts	2001-02
Ricky Wilson	2003, 2005
Justin Laird	2004
	005-06, 2008
Tim Mercer	2007
Aaron Johnson	2010, 12-13
Isaiah Johnson	2015-18
lke Ogbogu	2018 –
Mannie Nunnery	2019 –

• 15 •	
Don McDonald	1957-59
Jack Skog	1962-64
Lionel Phea	1979-81
Albert Windom	1980
Johnny Robertson	1988-89
Hugo Escamilia	1991
Jimmy Klingler	1991-93
Tyson Helton	1996-99

Bubba Teague	2000
Alvin Lee	2001
Courtney Sterling	2004-05
Blake Joseph	2006-08
Broderic Bean	2007
Richie Leone	2010-13
Linell Bonner	2015-17
Raelon Singleton	2018
Zamar Kirven	2018-19
• 16 ∙	
Gerald Ripkowski	1959
Bo Burris	1964-66
Richard Harrington	1968-70
Marty Watts	1972-74

•16 •	
Gerald Ripkowski	1959
Bo Burris	1964-66
Richard Harrington	1968-70
Marty Watts	1972-74
Alonzo Giles	1975
arl Chumchal	1978-79
ohn Stankus	1986-88
red Gilbert	1991-92
Dedric Mathis	1994-95
ason McKinley	1997-00
lick Eddy	2001-02
Courtney Brooks	2003-04
ordan Brown	2005-07
ordan Mannisto	2008-11
Adrian McDonald	2012-15
(a'Darian Smith	2016-19
layce Rogers	2020 -

• 17	•
Gus Hollomon	1965-67
loe Rust	1974-75
Bernard Giddings	1984-85
d Powers	1987
Velson Howard	1989
lerry Parks	1990-91
Gerome Williams	1993
Trace Craft	1994
Tobian Johnson	1995-96
Bachie McGruder	1997
	998, 2000-02
/incent Marshall	2004-06
ames Francis	2006
Teric Williams	2007
Austin Elrod	2010-12
Chris Cermin	2011-12
Chauntez Jackson	2013-17
Terry Mark	2016-19
Darius Edmonds	2020
Hasaan Hypolite	2020 -
10	

•
1954-56
1968-69
1971-73
1978-80
1987-88
1989-91
1993
1994-96
1997-99, 2001
(2002
2002-04, 06
2003
2007-08, 10
2011-12
2014-15
2016
2016-17
2017-18
2018 –
_

•19•	
Del Stanley	1971-72
Joe Rust	1973
Jay Wyatt	1976-78
Brent Chinn	1980
Simon Fletcher	1982-84
Simon Rodriguez	1986-89
Chandler Evans	1991
Donald Moffett	1992-93

had O'Shea	1994-95
Aicah Malone	1996-99
eremy McCardell	2000-02
.J. Wyatt	2001-04
risten Robertson	2004-05
inthony Reasno	2007
ames Cleveland	2009-10
hane Ros	2010-12
erek McLemore	2014
alph Harvey Jr.	2015 - 16
avian Smith	2016-20

• 20	•
Pat Studstill	1959
Joe Lopasky	1962-64
Jim Pat Berger	1965-67
Nick Holm	1970-71
Elvis Bradley	1976-79
Vernell Ramsey	1986
Jason Phillips	1987-88
Emmanuel Hazard	1989-90
Kenton WIlliams	1995
Devon Pender	1996, 1998
Alvin Lee	2000
Mialon Collins	2004
Rocky Schwartz	2005-07
Terrance Ganaway	2007
Devin Mays	2009-10
Colton Valencia	2011-12
Kaliq Kokuma	2015-17
Roman Brown	2015-18
Jordan Moore	2019 -20

• 21	•
Harold Lewis	1956-58
Lynn Hoffman	1961
Billy Smith	1962-64
Steve Smith	1970
Donnie McGraw	1973-75
Eric Herring	1977-80
Greg Purcell	1983-85
Cornelius Price	1988-89
Sherman Smith	1990-93
Gerome Williams	1992
Scott Regimbald	1996-99
Leif Penn	2000-01
Levi Gaston	2002
Harold Taylor	2004-05
Brandon Brinkley	2006-09
Jacky Candy	2010
Eric Eiland	2012-14
Markeith Ambles	2014
Chance Allen	2015-16
Ralph Harvey Jr.	2015 -16
Patrick Carr	2018-19
Gleson Sprewell	2018 –

• 22 •	
Joe Bob Smith	1954-56
Claude King	1957-59
Gene Ritch	1960-62
Mike Spratt	1963-65
Don Bean	1966-67
Clarence Shelmon	1973-74
Randy Love	1976-78
James Dixon	1987-88
Marcus Grant	1990
John H. Brown	1991-94
Aaron Bluitt	1994-96
Emile White	1997-00
Victor Malone	2001-02
Anthony Alridge	2005-07
T.J. Lawrence	2005-07
Loyce Means	2008-10
Ryan Jackson	2012-15
Patrick Carr	2017
Austin Robinson	2016-18
Terence Wiliams	2018
Kyle Porter	2019-20
Laine Wilking	2020



JERSEY NUMBERS

Robert Sanders	1959
Bill Van Osdel	1961
Ken Hebert	1965-67
Elmo Wright	1968-70
Bryan Willingham	1972-74
Harold Fields	1977-78
C.D. Byndom	1982-83
Everett Brown	1985-88
Stephen Harris	1991-92
Charles Spencer	1993-94
Antowain Smith	1995-96
Kendall Williams	1997
Mike Green	1998-99
Jesse Sowells	2001-02
Carl Francis	2003-04
Carson Blackmon	2007-09
Trevon Stewart	2012-15
Willie Smith III	2018 - 19
Art Green	2020 -

· 24 ·

Donn Hargrove	1954-55
Don Mullins	1958
Ken Bolin	1959-61
Paul Reinhardt	1962
Dick Spratt	1964-66
Robert Giblin	1972-74
Fred Snell	1977-78
Dinky Edwards	1979
Albert Pope	1983-84
Derrick Hoskins	1986-87
Jason McDonald	1992
Stedmon Forman	1995-98
Jason Parker	1999-01
Courtney Sterling	2003
Roshawn Pope	2003
Bobby Tillman	2003
Tim Monroe	2006-09
Dasmond Payne	2007
Kent Brooks	2010-13
Jeremy Winchester	2015-17
Donavan Mutin	2018-19
Malik Robinson	2020 -

· 25 ·

Donald Bloom	1954
George Hamilton	1965
Mike Simpson	1966-68
Don Sebastian	1976
Tommy Ebner	1978-79
DeWayne Calloway	1981-83
Chip Browndyke	1985-87
Mecridric Calloway	1988-89
John W. Brown	1990-93
Kenneth Jones	1991-93
Tony Williams	1993
Freddie Fisher	1995
Frederick Conley	1998-99
Mike James	1998-99
Brennan Gleason	2005
DeMario Williams	2006
Bryce Beall	2008-1
Jeremy Smith	2009-10
Alex Tillman	2012-13
Javin Webb	2015
Dillon Birden	2016-17
D.J. Small	2019 -

· 26 ·

Ronnie Powledge	1963
Dick Post	1964-66
Burl Fuller	1971-72
Anthony Francis	1975
Kraig Thompson	1988-89
Daniel Johnson	1990-91
Lamar Smith	1992-93
Ryan Burton	1994-97
Reggie Medlock	2000-02
Roy Otis	2004-06

Brandon Wilson	2013-16
Elijah Gooden	2017 -
Ja'Kori Morgan	2019 –

· 27 ·

- 2/ -	
Wade Phillips	1966-6
Carlos Lopez	1969-7
Reggie Cherry	1972-7
Kenzie Foley	197
James Holmes	1982-8
Kevin Tuggle	1987-8
Brisket Howard	1991-9
Alfred Young	1993-9
Malik Ledbetter	199
Jerrian James	199
Frederick Conley	200
Roland Cola	2002-0
Jackie Battle	2003-0
Stephen James	200
Daniel Spencer	2011-1
Desmond DeBose	201
Amaud Willis-Dalton	2019

·28·

Jim Strong	1968-69
Tommy Kaiser	1972-73
John Newhous	e 1978-80
Lonnie Stokes	1981-82, 84
Chuck Weathers	poon 1987-90
Marcus Smith	1997-98, 2000
Chad Davis	2001-02
Josh Hairston	2004
Kenneth Fonten	ette 2005-08
Jeffery Lewis	2009-12
Tyler White	2014
Josh Burrell	2016-19
Thabo Mwani	iki 2020 –

· 29 ·

Calvin Achey	1967-69
Kenzie Foley	1978
Larry Shepherd	1982-85
Franky Thomas	1987
Alton Montgomery	1988-89
Lorenzo Dickson	1991-92
Ed Sai	1995-96
Tommie Baldwin	1998-00
Jermain Woodard	2001-02
Perry McDaniel	2004
Randall Antoine	2007
Michael Hayes	2010-11
Darius Gilbert	2017-19
Kelan Walker	2020 –

•30•

Owen Mulholland	1955-56
Hilmer Potcinske	1958-59
Frank Brewer	1962-63
Dennis Collins	1964
Puddin Jones	1971-72
Charles Lynch	1975-77
James Durham	1980
James Brown	1982
Orsby Crenshaw	1983, 85-86
Chris Lewis	1988
Tyrone Davis	1990-92
Tommy Guy	1991-93
Bobby Rodriguez	1993-95
Michael Kinslow	1996-97
Clint deGroot	1998-01
Ryan Traweek	2005
Matt Nicholson	2006-08, 10
Earl Foster	2012-15
Andrew Robertson	2016
Timon Nolan	2019
Alexander Duke	2019 –
• 31 •	

1954

Rocky Hernandez	1962
Phillip Jones	1968-69
Randy Peacock	1970-72
Dyral Thomas	1975-77
TiAndre Sanders	1990-93
Damon Terrell	2000
Bart Zavaletta	2002
Gerard Daniels	2004
Kenneth Atkins	2007
Kris Johnston	2009-1
Hayden Daniels	2014
Logan Piper	2014-15
D.J. Small	2017
Derek Parish	2018 -

•32•

Gervarrius Owens	2019 -
Kevrin Justice	2016-18
Khari Dotson	2016-17
Damian Payne	2011-13
Jamal Robinson	2007,09-10
Matt Schirmer	2001-04
Mike Zajac	1998-00
Halley Spencer	1997
Ted Pardee	1989-90
Mat Pierson	1984-86
Allen Polk	1979-81
Alois Blackwell	1975-77
Ted Heiskell	1969-70
Robbie WIlliams	1967
Charlie Rieves	1959-60
Donnie Caraway	1900-00

• 33 •

1954

Jim Baughman

Curley Johnson	1954-56
Jim Kuehne	1960
Larry Broussard	1960-62
Larry Lantzy	1965
Mike Parrott	1969-70
Hal Roberts	1971-73
Kenneth Perry	1975-77
Eddie Wright	1979-81
Raymond Tate	1984-86
Tim Woods	1989-90
Lawrence McPherson	1993
Bryant Henderson	1995, 97
William Pettis	1999
Ronnie Braxton	2000
Damian West	2002-03
Joeseph Gonzales	2004-05
Shomari Williams	2007
Marcus Williams	2012
Garrison Vaughn	2019 –

•34•

•	
Dylan Dixon	2020 -
Mulbah Car	2016 –
Randall Hollimon	2011-14
Cody Lubojasky	2005-08
Sam Hairston	1997-00
Jermaine Williams	1994-96
Carlos Leon	1990-91
Ted Pardee	1988
Donald Jordan	1982-83
Bobby Harrison	1977-79
Todd Williamson	1973-74
Joey Baker	1969
Carlos Bell	1967-68
Bobby Brezina	1961-62
Richard Elliot	1960
Mike Michon	1956-57

. 35.

٠ ر ر ٠	
Jim Kuehne	1958
George Nordgren	1965-67
Larry Houston	1975
Lester Price	1975
Donnie Love	1978-81

Tim Britton	1986
Luis Zarate	1989
Preston Bailey	1989-90, 92-93
Mike Jones	1994
William Fields	1996-98
Antoine Johnson	1999
Carl Francis	2002
Todd Cox	2004-05
Loyce Means	2007
Tyron Carrier	2008-11
Kenneth Farrow	2012-15

·36 ·

Mike Sanders	1963
DeWayne Bowden	1983-84
Glenn Montgomery	1985
John Gaston	1987-90
Larkay James	1992, 94-95
Stewart Carpenter	1993
Eric Wilson	1997
Michael Huebner	2001
J.T. Rudd	2006
Gino Collins	2011
Nomluis Fruge	2014-17
Bryce Washington	2019
Mike Welch	2020 -

. 37 .

• 3/ •	
Johnny Peacock	1966-6
Albert Newhouse	197
Buddy Coleman	1988-8
Stanley Holmes	1992-9
Thomathan Good	1994-9
Jonathan Robinson	199
Chris Robertson	2001-0
Rocky Schwartz	200
D.J. Jones	201
Luke Stice	2012-1
Terrell Brown	2019-2

.38.

- 30 -	
Billy Polson	195
Brett Bowers	195
Calvin Eason	1980-8
Percy Hines	1986-8
Torrin Polk	199
Kevin Batiste	199
Dustin Carr	199
Cedric Hardeman	1996-9
Bobby Tillman	200
Thomas Gafford	2001-0
Jake Ebner	2006-0
George Bamfo	2010-1
Dylan Seibert	2013-1
Dane Roy	2016-1

.39.

Charles Ford	1969-7
Mark Mohr	1974-7
Willis Adams	1977-7
Chris Ellison	1987-8
Keith Whitely	1991-9
Damon Harris	199
Halley Spencer	199
Jonathan Robinson	200
Travis Griffith	200
Justin Brewster	200
Carson Blackmon	200
Roisean Haynes	2008-1
Steven Alkens	2013-1
Kyle Bullard	2013-1
Shaun Lewis	2018

· 40 ·

Tommie Bailes	1954
Ronnie Logan	1955
Earl Kaiser	1956-57
Dicky Mauldin	1958
Mike Carew	1960

Reggie Madison	1967
Earl Thomas	1968
Thomas Ward	1970-71
Roger Mayes	1972-74
Grady Turner	1979-81
Michael Simmons	1985
Henry Lewis	1988-89
Glenn Cadrez	1990-91
Derrick Boxill	1995
Kairon Hill	1998-01
Tim Feathers	2000-02
Delithro Bell	2001-04
Brandon Richard	2007
C.J. Cavness	2007-09
Braxton Welford	2011-12
Sam Martin	2013
Jordan Carmouche	2018
Kelan Walker	2019
Jordan Carmouche	2020 -

Jordan Carmouche

Jim Cravens	1954
Kennie Stegall	1955
Gene Ward	1956-57
Don Mullins	1959-60
Jerry Kruse	1961
Joe Rafter	1963-65
Mike Smith	1964
Mike Johnston	1967-69
Bill Hamrick	1971-72
Eddie Foster	1974-76
Kelly McDonald	1980-81
Paul Smith	1987-88
Chris Pezman	1991-92
Leif Penn	1998-99
Arthur Gissendanner	2000-01
Trent Allen	2005-07
Nick Saenz	2008-11
Steven Taylor	2013-16
Joel Scarbrough	2016 -17
Torey Richardson	2019
Bubba Baxa	2020 -

-	
Tommy Hall	1955
Eddie Mitchamore	1959-61
Wally Ludtke	1962-64
Warren McVea	1965-67
L.D. Rowden	1969-70
David Hodge	1975-76,78-79
Dwayne Love	1982-83
Sloan Hood	1984-86
Eric Blound	1989-92
Tywon Guy	1993
Jason Brown	1995-97
T.J. Light	1998-99
Corbin Mozisek	2001-03
Chris Mitchell	2006-07
Jessie Harrison	2007
Phillip Steward	2009-12
Terrell Douglas	2012
Adrian Bennett	2013
Caden Novikoff	2017-18
Terrance Edgeston	2019

•43 •

curicy John John	1751 50
Bobby Brezina	1960
Bill McMillan	1961-63
Paul Shires	1967-68
Ronny Peacock	1969-71
James Wilson	1978-79
Robert Durham	1981-82
Larry Ball	1987-88
Fred Lewis	1989
Lawrence McPherson	1992
Chris Jones	1994
Waymond Ervin	1998-99
Brandon Middleton	1999

ames Fullbright III	2020 –
ekalen Goodson	2019
eroy Godfrey	2016-17
ustin Hicks	2013-14
ustin Wilson	2010-13
rian Smelek	2009
yrell Graham	2008-09
mmy McClary	2001-03
onathan Robinson	1999

Paul Sweeten

Paul Sweeten	1957
Iim Kuehne	1959
Billy Richardson	1960
Lynn Hoffman	1961
Tom Paciorek	1965-67
Leonard Parker	1971-73
John Housman	1974-76
Mike Black	1978
Greg Harmon	1980-82
Gary McManus	1985-86
Robert McDade	1988-89
Ryan McCoy	1990-93
Mike Parker	1994-97
Hanik Milligan	2000
Hamin Milligan	2001
Lance Everson	2003-05
Tyler Chambers	2009
Brannon Beasley	2011
Desmond Pulliam	2012
Elandon Roberts	2013-15
D'Anthony Jones	2020 -

• 45 •

Jack Patterson	1954
Larry Negriff	1963
Phil Woodring	1966-68
Dallas Wiggins	1979, 81-82
srael Martin	1984-85
Tyler Mucho	1989-92
George Pratt	1994-95
Chad Shaw	1997
leremy Maxon	1998-99
Bryant Brown	2001, 03-04
Britton Maxwell	2006, 2008
Tommy Skinner	2007
Lloyd Allen	2011-12
Tyler McCloskey	2013-16
lordan Milburn	2018-19

• 46 •	
Paul Gipson	1967-6
Robert Newhouse	1969-7
Milton Ward	197
Steve Gillioz	197
Anthony Young	198
Lamar Lathon	1987-8
Tracy Gentry	1990-9
Demond James	199
Wayne Rogers	199
David Williams	1998-0
Waymond Ervin	200
Jamie Green	200
Keith Akina	200
Matt Hogan	2009-1
David Mason	201
Trevor Harris	2013-1
Jordan Milburn	2016 -1

om Mozisek	1970-7
(irk Russell	1989-90

125





Kennie Stegall

126



JERSEY NUMBERS

Dedric Mathis	1992-93
Louis Hampton	1996-96
Mike Clark	1999-00
Dustin Bell Scott Lee	2001 2005-06
John McIntyre	2003-00
Marcell Bates	2012
Ty Cummings	2014-16
Dalton Witherspoon	2018 –
Taures Payne	2019
• 48 •	,
Ray Mullins	1970
Alton Harvey	1978
Larry Curry	1980
Andy Sexton Kevin LaBay	1985, 87-88 1989-90
Michael Newhouse	1991-93
Keon Banks	1994-97
Jeff Patterson	2000
John Harrell	2003
Raymond Alake	2007
Marc Woods Brian Smelek	2009 2009
Brannon Beasley	2012
Bo Alexander	2018-19
40	
• 49 • Bob Brumley	1968-70
Deyrl McGallion	1971-73
Gary Drake	1974-76
Leo Truss	1980-81
Kevin Alexander	1983-85
Derrick Price	1987-88
Nigel Ventress Reggie Davis	1991-92 1994-97
Brian Freeman	1998
Jason Parker	1998
Bachie McGruder	1999
James Fitch	2004-05
Derrick Mathews	2011-14
Blake Hirsch David Anenih	2016 2017
Taures Payne	2020
• 50 •	
Danny Cranford	1958-59
Bill Leech	1960
Mike Bolin	1969-71
David Roland	1981
Robert Harper	1984-87
Jay Jenkins Brad Tincher	1990 1994
Ahmad Charles	1995, 97-99
Kyle Brown	2000
Wade Koehl	2003
John Harrell	2004
Efrem Oliphant Aymiel Fleming	2010,12-14
Hakeem Ajijolaiya	2016-18 2020 –
• 51 •	1055 57
Dick McKinney James Broussard	1955-57 1963
Skippy Spruill	1966
Bill Bridges	1968-69
Chuck Brown	1976-78
Weedy Harris	1980-82
Gary McGuire Vaughn Washingtor	1985-87 n 1996
Percy Forman	1998-99
Al James	2001-02
Shomari Williams	2006
Jon Witten	2012-14
Rasheed Tynes Na'Ty Rodgers	2015-17 2016-17
Kyle Ramsey	2016-17 2019 –
• 52 • Burr Davis	1054 50
John Semian	1956-58 1959-60
scimuii	.,,,, 00

/ -	-
Red Wright	1961
David Childers	1964-65
Craig Robinson	1969-70
Glenn Riske	1971-73
Ross Echols	1975-76
Mike Black	1980
Paul Hearn Jr.	1986-88
Chris Pezman	1990
Ryan Mounts	1992
Wayne Wheeler	1994
Jason Hoelscher	2000
Jordan Shoemaker	2007
Jerard Carter	2015-18
Braylon Jones	2016-20
Ken Savanah	2019 –
• 53 •	
Danny Birdwell	1960-61
Ron Ýokubaitis	1962-63
Greg Brezina	1965-67
Dammer Fine	1070

• 53 •	
Danny Birdwell	1960-61
Ron Ýokubaitis	1962-63
Greg Brezina	1965-67
Benny Fry	1970
Robby Brezina	1985
Wade Barron	1991
Kacy Jones	1994
Justin Davis	2001-02
Phillip Hunt	2005-08
Nolan Frese	2013-15
Alex Fontana	2016
Derek Bowman	2020 -
. 54 .	

• 54 •	
Tom Dimmick	1954-55
Phil Muscarello	1956
Howard Evans	1957-59
Ken Chancelor	1961-62
Will Allen	1963
John Eaker	1965
Glen Lewis	1969-70
Vincent Greenwood	1975-77
Joe Keys	1978-80
Bryant Winn	1982-84
Jay Jenkins	1988
John Morris	1990-91
Truett Novosad	1996-98
Jake Ebner	2005
Nicholas Thurston	2009
Everett Daniels	2011-12
Cameron Doubenmier	2015-16
Nathan Fox	2019

• 55 •	
Billy McIlroy	1954-56
Joe McDonald	1957-58
Bobby Reynolds	1962
Barry Sides	1964-66
Glenn Graef	1967-68
Leroy Fisher	1971
Bert Schupp	1972-74
Jim Pier	1976-77
Todd Schoppe	1983-85
Tim Britton	1987
Brad Whigham	1990
Kelvin McKnight	1990, 93
Chad Shaw	1994-96
Jason Hoelscher	1998
Travis Griffith	2002
Ashley Subingsubing	2003-04
Byron Alfred	2005
Marcus McGraw	2008-11
Davonte Thomas	2014-16
F.6	

Davonte momas	2014-10
• 56 •	
Mike Ilaoa	1974
Randy Swisher	1979-80
Glenn Montgomery	1986-88
Linton Weatherspoon	1990-9
Eric Woloson	1994-0
Al James	2000
Cody Pree	2005-08
Tyrone Campbell	2009-10
Vincent Hall	2014

Damien Parris	2014-15
Dixie Wooten III	2019
Jacob Garza	2020 -
• 57 •	
Johnny Jones	1964-65
Ron Herman	1968
Paul Humphreys	1974-76
Roosevelt Johnson	1975
Brian Wilkinson	1981-82
Stan Forney	1988-89
Terrance Mouton	1992
Anthony Woodberry	1995
Charlie Jordan	1996
Arthur Gissendanner	1998-99
Raul Williamson	1998-00
Lance Phillips	2000-01
Jeff Akeroyd	2004-07
Carl Barnett	2006-09
Matangi Tonga	2010
Gavin Gately	2020 –
. 50 .	

• 58 •	
Bill Jones	1973
Mike Spradlin	1975-76
Mickey Thompson	1980
Corky Gore	1986, 1988
Charles Bowman	1989-90
Tony Nichols	2000
Quantaa Jackson	2001-02
Jasmine Martel	2007
Bryce Redman	2011-14
Ugonna Nnanna	2020 –
. 50	

• 59	•
Frank Ditta	1969-7
Harold Evans	1972-7
Calvin Darnell	1977, 197
Ronald Hall	1983-8
Tyrone Jones	1986-8
Kevin Bleier	1991-9
Jack Hansen	1994-9
Waymond Ervin	200
Kenneth Atkins	200
Sebastian Vollmer	2005, 07-0
Kelvin King	2009-1
Zorrell Ezell	201
Jacob Daulong	2019-2

1000 0
1955-50
1958
1961-63
1966-68
1970-7
1972-74
75, 77-78
1980-82
007, 29-10
2012-1
2017-19

• 61	•
Jack Barnes	1954
Jim Martin	1955
John Semian	1958
Ed Bleier	1960
Charles Guerrant	1964-65
Buddy Stohler	1971-73
Grady Ebensberger	1976-78
Terry Moser	1986, 88
Greg Whitty	1990-91, 93
Mike Knepper	1996
Byron Alfred	2004
Ryan Deshotel	2016

nyan beshoter	2010
• 62 •)
Coy Gammage	1955-56
Dick Kirtley	1959-61
Basil Freeman	1962-63
Pat Pryor	1967-68

Billy Kidd	1979, 81-82	
Frank Bryan	1986-89	
Eric Harrison	1992-94	
Ryan Hendrickson	1998-99	
Donald Mayo	2001	
Kade Lane	2002-05	
Jarrid Williams	2016-19	
• 63 •		

• 63 •		
John Kelly	1962-63	
Jim Arthur	1967-69	
Ken Baugh	1972-73	
Darrell Jackson	1983-85	
Craig Veasey	1987-89	
Stephen Dixon	1992-93	
Steven Williams	1994-95	
Kevin Forsch	2010-13	
Ben Dew	2014-15	
Marc Reid	2016	

• 64 •	
Ronnie Johnson	1961-62
Calvin Enderli	1963-64
Larry Perez	1966-67
Butch Brezina	1970-7
Larry Keller	1972-74
Dennis Greenawalt	1978-79
Craig McGallion	1980-82
Keith Jenkins	1986-88
Joe Wheeler	1993
Jeff Medford	1996-99
Josh Demarr	2000-01
Michael Bloesch	2005-08
Ty Cloud	2010-13
Dennis Bardwell	2017 -

• 65 •		
John Peters	1955-57	
Jim Windham	1958-60	
Demaree Jones	1961-63	
Jerry Gardner	1966-68	
Jack Faniel	1978-80	
William Gant	1985-88	
Greg Jones	1990	
Jason Youngblood	1992	
Nathan Woody	1998-00	
Tate Stewart	2005-06	
Carter Wall	2015	
Gio Pancotti	2019-20	

• 00 •		
Wayne Shoemaker	1954-5	
Dewey Wade	195	
Wilbert Patterson	1962-6	
Wade Phillips	196	
Steve Cloud	1969-7	
Ramon Rosales	1975-7	
Robert Jones	1978-8	
Del Montgomery	1987-8	
Stephen Hinze	1990-9	
Ben Fricke	1995-9	
David Midyett	200	
Byron Alfred	200	
Austin Lunsford	2012-1	
Cole Miller	2017-1	
. 67		

•6/•	
Verle Cray	1954
Ken Watson	1956
Bill Campbell	1958
Rich Stotter	1965-67
Mike Gisler	1989-91
Ronnie Price	1994-95
Darnerius Watson	2000-01
Jaron Barganier	2002-03
Sterling Doty	2004-06
Cam'Ron Johnson	2020
4.0	

• 00 •	
Charles Caffrey Richard Elliot	1957-58 1961-62

David Bourquin	1970-72
Val Belcher	1973-76
Jim Wells	1977, 79
Daniel Greenawalt	1983
Byron Forsythe	1986-89
Brad Whigham	1991, 1993
Mike Smith	1994, 98
Greg Brown	1997-99
Tyrone Green	2001-02
Brandon Evans	2003
Mark Kimmey	2005
Travis Cross	2014

• 69 •

Jim Blackstone	1954-55
Jim Joplin	1956
Johnny Branson	1959-61
Don Caballero	1964-65
Ron Herman	1969
Max Vater	1973-74
Jim Wells	1976
Tommy Alexander	1980
Greg Brown	1995
Charles Johnson	1996-97
Josh Tubbs	2000
James Hong	2003
Jerrod Butler	2006
Ralph Oragwu	2010-13
Will Noble	2015-18

• 70	
Dewey Wade	1957
Jim Colvin	1958-59
James Brasher	1963
Dick George	1965
Bill Cloud	1966-68
Bobby Orr	1975-76
Leonard MItchell	1977-80
Bo Linden	1981-82
Frank Alcazar	1985
Charles Bowman	1987
Darrell Clapp	1990-92
Drew Lowery	1998-99
David Douglas	2002-05
Isaiah Agson	2006-08
Chris Thompson	2008-11
Mac Long	2014-16
Jordan Boatman	2019 –

•71 •	
Gene Myers	195
Buddy Terry	1955-5
Tom Pierce	1958-5
Bobby Reynolds	196
Paul Otis	1964-6
Bob Kyle	1969-7
David Brooks	1973-7
W.C. Ranson	1981-8
Joey Banes	1986-8
Kenny Robbins	1991-9
Josh Lovelady	1997-0
Roy Swan	2002-0
Josh Bell	2007-0
Zach Johnson	2012-1
Max Banes	2019
73	

• /2 •	
Lavell Isbell	1954-55
Tom Boyd	1956
Joe Bob Isbell	1960-61
Gus Brezina	1962-64
Bill Pickens	1966-67
Dale Dickey	1970
Charles McKinney	1974
Ricky Dominigue	1975
Duane Losack	1982-83
Jack Meyer	1986
Jason Jessup	1989-90
Louis Hampton	1995
Jeremy Griffith	1998
Grover Thompson	2000

John McGilvray	2002-04
Gavin Stansbury	2014
Emeka Okafor	2013-14
Mason Denley	2015-18
Justin Murphy	2019

• /3	•
Conrad Martin	1960
John Magee	1961-62
Mike Landry	1963
David Schneider	1968-69
Don McIntosh	1972-74
Theodis Williams	1975, 78-79
Scott Marshall	1981-83
Mike Holley	1988-89
Steve Matejka	1990
Jeff Mathews	1995-96
Chris Redding	2001-02
Dustin Dickinson	2004-07
Jordan Shoemaker	2008-10
Blake Herman	2012
Colton Freeman	2015

• /4	•
Joe Raitano	1955-56
Murdoch Hooper	1959-61
Robert Taylor	1962
James Wheat	1963
Luke Stungis	1971-72
Michael Wharton	1982,84
Jayson Davis	1987-90
Truett Akin	1992-94
Wilbert Brown	1995-98
Chris Wheeler	1999-02
SirVincent Rogers	2004-06,08
Roy Watts	2009-10
Rowdy Harper	2011-14
Josh Jones	2016-19
Reuhen IIniie	2020 -

• 75 •	
Rod Carpenter	1954-55
Oliver Murray	1957
Gerald Deen	1960-62
Ray Dudley	1963-65
Jon Thornburg	1968-69
Lee Canalito	1973-74
Melvin Jones	1976-79
Ray Rogers	1982-84
Norman Adams	1988-89
Marcus Vidrine	1993
Leonta Rheams	1994-97
Lee Ingersoll	2000-01
Phil Hawkins	2002-04
Jarve Dean	2009
Taylor Jordan	2010
Josh McNeil	2011-13
Marcus Oliver	2014-17
Jack Freeman	2019 –

1956-58
1959-61
1963
1968
1976-77
1983-84
1992-95
1997-98
2000-03
2009-12
2015-18
2019 -

• //•	
ohn Dearen	1954-55
Viley Feagin	1958, 60
oe McDaniel	1970



JERSEY NUMBERS

Bill Lewis	1971
Everett Little	1973-75
Tommy Alexander	1980
Dale Hubert	1985
Clay Cain	1986
James Bevil	1989-91
Jeff Tait	1992
David Roberts	1993-96
Patrick Boatner	1998-01
Rufus Williams	2002
Matt Mattox	2003
Blake Sargent	2010
Keenan Murphy	2017 –
• 78 •	
Dalva Allen	1954-56
Hogan Wharton	1957-58
Bill Brown	1959-61
Charlie Fowler	1964-66
Royce Berry	1968
Charlie Moore	1969-71
Phil Hahn	1972
Wilson Whitley	1973-76
Hosea Taylor	1977
Maceo Fifer	1980-82
Gary Heitmann	1984-85
Phillip Speight	1990
Jeff Tait	1991
Mark Gray	1994
Justin Stille	1996-99
• 79 •	
Wayne Geddes	1954-55
Don Boudreaux	1956-57
Pete Nikirk	1961-62
David Cruthirds	1972
Kevin Rollwage	1975-77
Alvin Burns	1983

• 79 •	
Wayne Geddes	1954-55
Don Boudreaux	1956-57
Pete Nikirk	1961-62
David Cruthirds	1972
Kevin Rollwage	1975-77
Alvin Burns	1983
Leroy Truitt	1988-90
Joe Wheeler	1992
Billy Milner	1993-94
Marcus Spriggs	1995-96
Jabari Beauford	1998-01
Gerard Richard	2002-05
Matt Hart	2006-06
Isaiah Thompson	2010
DeAnthony Sims	2011-13
Josh Thomas	2014-15

• 80 •	
Robert Turnbull	1954
Charles Mallia	1957
Buddy Hodges	1960-61
Don Petty	1963-64
Jerry Drones	1967-69
Sam Proctor	1978-79
Anthony Ketchum	1983-85
Jason Jessup	1987-88
Craig Hall	1992
Chris Herold	1994
Mike Derouselle	1996-99
Josh Carethers	2004-05
Rodney Hannah	2006
Chase Turner	2007-09
Demetrius Woods	2009
Donald Gage III	2015
Noah Jones	2019
•81 •	
Gerald Reed	1954

Jason Jessup	1707-00
Craig Hall	1992
Chris Herold	1994
Mike Derouselle	1996-99
Josh Carethers	2004-05
Rodney Hannah	2006
Chase Turner	2007-09
Demetrius Woods	2009
Donald Gage III	2015
Noah Jones	2019
• 81 •	
Gerald Reed	1954
Norman Giles	1956
Errol Linden	1959-60
Carl Cunningham	1964-66
Mark Bugaj	1968
Fred Snell	1976
Willie Lawson	1984
Paul Smith	1989
Charles Langston	1990
Marcus Grant	1991

Thomas McGaughey	1992
Joey Mouton	1993-95
Maurice Bryant	1997
Daniel Belcha	1998
Kyle Brown	2001
Norbie Juist	2005-08
Fendi Onobun	2009
Larry McDuffey	2012-13
Tyus Bowser	2013-16
Tre'von Bradley	2018-20

• 82 •	
Ronnie Emberg	1954-56
Jim Colvin	1957
Milton Perkins	1960-62
Midkey Don Thompson	1963-64
Tom Beer	1965-66
Bob Long	1967-68
Hubert Miller	1978-80
Kevin Johnson	1983, 85
John Brown III	1990-91
Chann Chavis	1994
Brian Robinson	1999-00
Stephen Cucci	2002, 04
Chris LaMark	2005
Chaz Rodriguez	2007-09
Chance Blackmon	2011-12
Romello Brooker	2015-18
Dylan Robinson	2020 -
02	

• 83 •	
Joe BIII Bradley	1954
Buddy Boek	1955-56
Dean Bass	1960
Mickey Don Thompson	1965
Paul Daulong	1967-68
Mack Mitchell	1972-74
	5-76,78-79
Patrick Cooper	1987-90
Rodney Griffin	1995-96
KeyKowa Bell	1999-00
John Tyson	2001-02
Patrick Edwards	2008-11
Andrew Rodriguez	2012-13
Derek McLemore	2016-17
Peyton Sawyer	2020 –

,	
• 84 •	
Frank Paul	1955
Bob Borah	1956-58
Joe Bob Isbell	1959
Bob Barnett	1960-61
Bill Van Osdel	1962
Mike Payte	1963-65
Don Bass	1976-77
Leon Felder	1981
Carl Hilton	1982-85
Greg Jones	1988-89
Taron Phillips	1992
Jason Halstead	1994-95
Jonathan Dennis	1996-98
Nate Williams	1999
Grover Thompson	2001
Jon Clark	2002
Kierrie Johnson	2008-10
Wayne Beadle	2013-14
Cole McGowan	2019 –
. 85 .	

Cole McGowan	2019 –
• 85	•
George Hynes	1954
Lidney Thompson	1957-58
Ben Howe	1960-62
Charlie Hall	1967
Garrett Jurgajtis	1977-79
Edward Thomas	1986-89
Bryan Murray	1990
Julian Pitre	1992
Jason deGroot	1994
Richard Edwards	1995-96,98

Stephen Cucci	1999-00
Gerard Daniels	2001
Brian Boehm	2006
Kenneth Bibbins Jr.	2010, 12
John Leday	2013-17
Christian Trahan	2018 –
· 86 ·	
Jim Cravens	1955

• 86	•
Jim Cravens	1955
Danny Birdwell	1959
Albert Gustamente	1960
Clem Beard	1961-63
Jim Dyar	1965-66
Robert Hall	1967
Riley Odoms	1969-71
Miller Bassler	1973-74
Jimmie Wright	1980
Mike Rhodes	1985-86
Kevin Mason	1987-89
Charles Langston	1991
Ivan Luna	1998
Mark Hopkins	2000, 02-04
Biren Ealy	2006
Brandon Hartson	2009-12
Casey Martin	2012
Quavon Beckford	2019

Bob Blevins	1956-57
Tom Beasley	1958
Red Wright	1959-60
Monroe Brewer	196
Ricky Terrell	1971-73
Milton Watson	1980-82
Kody Smith	1987-88
Jonathan Pritchett 1998	3-99, 02-03
Travis Griffith	2003
Mark Hafner	2005-08
Hayden Daniels	2015
Alex Leslie	2016-17
• 88 •	

. 87 ·

Ben Wilson	1954
Webb Bishop	1955-56
Don Brown	1957
John Henderson	1958
Wiley Feagin	1959
Horst Paul	1962-64
Royce Berry	1965-66
Earl Thomas	1969-70
Steve George	1971-72
William Franklin	1974
Alvin Ruben	1978, 80-81
Reggie Burnette	1987-90
Nahala Johnson	1991-93
Maurice Bryant	1996
Ed Kelley	1997-98
Michael Huebner	2000
Kendrick Goss	2001-04
Leonard Gibson	2003
E.J. Smith	2008-11
Xavier Maxwell	2012-13
Steven Dunbar	2014-17
Shane Creamer	2019 –

• 89 •	
Ken Wind	1954-56
Randall Dorsett	1958-60
George Caraway	1966
Mike Welch	1973
Eugene Lockhart	1981-83
Craig Alexander	1988-90
Sam Faaita	1991
Steven Williams	1992-93
Otis Grant	1993-95
Jeremy McCardell	1999
Shawn Broadus	2000
David Midyett	2001
Matt Mattox	2002

Matthew Stolt	2007
Isaiah Sweeney	2010-12
Byron Simpson	2016
Parker Eichenberger	2018 –
• 90 •)
Larry Satcher	1966
Lennard Coplin	1974-76
Hosea Taylor	1978-80
Dennis Kennedy	1986-87
Carlos Chester	1994-95
Adriano Belli	1996-99
Joe Clay	2001-04
L.C. Kirkpatrick	2005-06
Ell Ash	2006-08
	2009, 11-12
Zach Vaughan	2015-18
Olivier Charles Pierre	2019
• 91 •	1
Otis Stewart	1968-69
Mark Ford	1979-81
Kenneth Bluntson	1985
Ulric Roberson	1993-94

Nick Thurman	2014-17
• 92 •	
Daryl Wilkerson	1977-79
Kevin Allen	1986
Marlon Foots	1992-95
Mike Knepper	1997-99
Adrian Lee	2001-02
Billy Hartford	2006-07
DeAnthony Sims	2009
Joey Mbu	2011-14
Logan Hall	2018 -

Gary Haynes

Tate Stewart Radermon Scypion

Bryan Hill

Nikia Adderson

• 93 •	
Mickey Thompson	1980
Mike Gisler	1988
Rusty Foster	1994-97
Mike Waddel	1998
Jeff Patterson	1999
Eddie McCray	2003
Brian West	2007
Ameen Behbahani	2009-12
B.J. Singleton	2013-16
Atlias Bell	2019 –
0.4	

• 94 •	
Eddie Gilmore	1983-85
Tray Hooper	1987-90
Steve Clarke	1991-92
Mike Meux	1993-94
Antoine Simpson	1996-97
Kevin Payne	1998-99
Matthew Bentley	2002-04
Mamoon Barbandi	2007
Cory Johnson	2008
Cameron Malveaux	2013-16
Isaiah Chambers	2018-19

• 95 •	
Raymond Robinson	1981
T.J. Turner	1982-85
Craig Veasey	1986
Greg Brinkley	1990
Cody Avants	1992
Ben Fricke	1994
Mike Fuller	1996
Vaughn Washington	1997
Sharod McGowan	2002
David Hunter	2008-11

Tomme Mark	2012-15
Jamykal Neal	2019 –
06	
• 96 •	
Harry Wright	1977-78
Alfred Oglesby	1987-89
Allen Aldridgé	1990-93
Jonathan Dennis	1995
Robin Tremblay	1998-01
Jessie Bryant	2002
Ricky Barela	2004-06
Fred Agho	2006-07
Jeremiah Farley	2010-14
Nelson Ceaser	2019 –
07	
• 97 •	
Darren Warren	1986-89
Sebastian Villarreal	1995-97
Joey Saavedra	1998
Zach Waddell	1998
Ryan Huffman	2002
D. J. Johnson	2004-05

• 98 •					
Billy Termin	1983				
David Bearden	1986-88				
Jason Youngblood	1989-91				
Trace Craft	1993				
Joey Gillaspy	1994-95, 97				
Rufus Williams	1999-01				
L.C. Kirkpatrick	2004				
Mohammed Usmai	n 2008				
Payton Turner	2017-20				

Isaiah Thompson

Nick Wildberger

Eric Braswell

1995-96

1999-00

2001-02 2007-08

2009-12

2007-09

2011-12

• 99 •					
Terry Monroe	1980-81				
Gary Heitmann	1983				
Kevin LaBay	1991-92				
Delondo Fields	1997				
Marquay Love	2003-06				
Dominic Miller	2011-12				
Melvin Holland	2015				
Blake Young	2017-19				

UnspecifiedJersey Numbers Rob Hanlen

* Letterwinners only







HOUSTON FOOTBALL

TELEVISION HISTORY

2021 SEASON

COACHING STAFF

/11 /CF	Opponent	Site	Res.	Score	Netwo
/11/65 1/1/69	Tulsa Miami (Fla.)	Houston Astrodome Houston Astrodome	L W	0-14 38-36	NB(
luebonnet		Houston Astrouome	VV	30-30	AL
2/31/69	Auburn	Houston Astrodome	W	36-7	Hughe:
2/5/70	Miami (Fla.)	Miami	W	36-3	AE
luebonnet 2/31/71	r <i>Bowl</i> Colorado	Houston Astrodome	L	17-29	Hughes
/16/72	Arizona State	Houston Astrodome	-t	28-33	ABO
luebonnet					
	Tulane	Houston Astrodome	W	47-7	AB
/21/74 Iuebonnet	Miami (Fla.)	Houston Astrodome	L	3-20	AE
iuevonnei 2/23/74	N.C. State	Houston Astrodome	Т	31-31	ABO
/11/76	Baylor	Waco, Texas	w	23-5	Al
1/20/76	Texas Tech	Lubbock Texas	W	27-19	A
otton Bow	-				-
/1/77 / 12/77	Maryland	Dallas Houston Astrodome	W	30-21 17-13	CB AB
2/3/77	Texas A&M	College Station, Texas	L	7-27	AB
otton Bow		College Station, lexas		1-21	A
1/79	Notre Dame	Dallas	L	34-35	СВ
)/27/79	Arkansas	Fayetteville, Ark.	W	13-10	AB
1/23/79	Texas Tech	Houston Astrodome	W	14-10	AB
otton Bow		Delles	14/	17 14	CD
1/80 0/18/80	Nebraska SMU	Dallas Dallas	W	17-14 13-11	CB Al
/22/80	Texas Tech	Lubbock, Texas	W	34-7	ESPI
1/29/80	Rice	Astrodome	L	7-35	Al
arden Stat	te Bowl (Giants Stac	lium)			
2/14/80	Navy	East Rutherford, N.J.	W	35-0	Mizlo
/5/81 1/2/91	New Mexico	Houston Astrodome Houston Astrodome	W	21-10 24-3	ESF Al
)/3/81)/10/81	Baylor Texas A&M	College Station, Texas	L	6-7	ESPI
)/31/81	TCU	Fort Worth, Texas	W	20-16	A
1/7/81	Texas	Houston Astrodome	Ť	14-14	ESPI
ın Bowl					
2/26/81	Oklahoma	El Paso, Texas	Ļ	14-40	CB
/11/82 / 18/82	Miami (Fla.)	Miami Houston Astrodome	L L	12-31 10-24	A) ESPI
0/2/82	Arizona State Baylor	Waco, Texas	Ī	21-21	A
0/16/82	SMU	Dallas	- i	14-20	USA Networ
0/23/82	Arkansas	Houston Astrodome	L	3-38	CI
1/6/82	Texas	Austin, Texas	L	0-50	ESPI
1/3/84	TCU	Houston Astrodome	<u>L</u>	14-21	Rayco
1/10/84 otton Bow	Texas	Austin	W	29-15	Rayco
1/85	Boston College	Dallas	L	28-45	CB
0/5/85	Baylor	Houston Astrodome	Ī	21-24	H:
0/19/85	SMU	Houston Astrodome	L	13-37	H:
0/26/85	Arkansas	Little Rock, Ark.	<u>L</u>	27-57	USA/Raycon
1/9/85 1/29/86	Texas Rice	Rice Stadium	L	24-34 13-14	Rayco Rayco
1729/80 172/87	Oklahoma State	Houston Astrodome	L	0-35	Rayco
1/28/87	Rice	Rice Stadium	W	45-21	Rayco
)/1/88	Baylor	Waco, Texas	W	27-24	Rayco
0/22/88	Arkansas	Houston Astrodome	L	21-26	Rayco
1/5/88	Texas	Austin, Texas	W	66-15 34-10	Rayco ESPI
I/12/88 I/26/88	Wyoming Rice	Houston Astrodome Houston Astrodome	W	45-14	Rayco
oha Bowl		Houston Astrouome	**	דוינד	nayco
2/25/88	Washington State	Honolulu	L	22-24	AB
13/90	Texas Tech	Lubbock, Texas	W	51-35	ESPI
)/6/90 N/27/00	Baylor	Waco, Texas	W	31-15	Rayco
<u>/10/00</u>	Arkansas	Houston Astrodome	<u>W</u> L	62-28 24-45	Raycom/Prin
/10/90 !/1/90	Texas Arizona State	Austin, Texas Tokyo	W	62-45	ESPI TB
12/91	Miami (Fla.)	Miami	L	10-40	ESPI
21/91	Illinois	Champaign, III.	Ī	10-51	A
/9/91	Texas	Houston Astrodome	W	23-14	Al
1/30/91	Texas Tech	Houston Astrodome	L W	46-52	Rayco
19/92 26/92	Illinois Michigan	Ann Arbor, Mich.	L	31-13 7-61	Al Al
)/17/92	Baylor	Waco, Texas	Ĺ	23-29	Rayco
)/24/92	Texas	Austin	L	30-38	Rayco
I/12/92	Texas A&M	Houston Astrodome	L	30-38	EŠPI
1/28/92	Rice	Houston Astrodome	W	61-34	Rayco
4/93	USC	Los Angeles	L W	7-49 24-3	Al
0/2/93 0/9/93	Baylor Texas A&M	Houston Astrodome College Station, Texas	w	10-34	Rayco Rayco
1/4/93	Texas	Houston Astrodome	ե	16-34 16-34	ESPI
/26/93	Rice	Rice Stadium	ī	7-37	A
)/15/94	SMU	Dallas	W	39-33	Rayco
		Austin Toyas	L	13-48	Rayco
1/12/94 1/19/94	Texas Texas Tech	Austin, Texas San Antonio, Texas	- L	0-34	Rayco

_	_			_	
Date	Opponent	Site	Res.	Score	Network
9/16/95	USC	Los Angeles	<u>L</u>	10-45	Prime
10/7/95	TCU	Fort Worth, Texas	L	21-31	Raycom
10/25/95	Texas Tech	Houston Astrodome	L	26-38	Raycom
9/21/96	USC	Houston Astrodome	L	9-26	FOX
10/26/96	North Carolina	Houston Astrodome	L	14-42	FOX Sports Net
11/16/96	Louisville	Houston Astrodome	W	38-7	FOX Sports Net
Liberty Bo					
12/27/96	Syracuse	Memphis, Tenn.	L	17-30	ESPN*
8/30/97	Alabama	Tuscaloosa, Ala.	L	17-42	Jefferson Pilot
9/6/97	California	Houston Astrodome	L	3-35	FOX Sports Net
9/13/97	Pittsburgh	Robertson Stadium	L	24-35	FOX Sports Net
9/27/97	UCLA	Los Angeles	L	10-66	FOX Sports West
10/18/97	Cincinnati	Robertson Stadium	W	41-38	FOX Sports Net
11/15/97	Southern Miss	Hattiesburg, Miss.	L	0-33	FOX Sports Net
11/22/97	Tulane	Astrodome	L	10-44	FOX Sports Net
9/12/98	Minnesota	Robertson Stadium	L	7-14	MSC
9/19/98	UCLA	Robertson Stadium	L	24-42	FX
10/31/98	ECU	Greenville, N.C.	W	34-31	FOX Sports South
11/21/98	Tulane	New Orleans	Ë	20-48	FOX Sports South
9/11/99	Alabama	Birmingham	ī	10-37	Jefferson Pilot
10/30/99	ECU	Robertson Stadium	Ĺ	3-19	FOX Sports Net*
9/23/00	Texas	Austin, Texas	- i	0-48	FOX Sports Net*
11/11/00	ECU	Greenville, N.C.	-i-	20-62	FOX Sports Net*
9/22/01	Texas	Robertson Stadium	- i	26-53	ESPN2*
9/22/01	TCU	Robertson Stadium	- i	17-34	
	USF			6-45	ESPN Regional
11/3/01		Tampa, Fla.	L		FOX Sports South
9/21/02	Texas	Austin, Texas	<u>L</u> _	11-41	FOX Sports Net*
11/23/02	USF	Robertson Stadium	L	14-32	FOX Sports South
9/6/03	Michigan	Ann Arbor, Mich.	L	3-50	ESPN*
9/30/03	ECU	Greenville, N.C.	W	27-13	ESPN2*
10/25/03	TCU	Robertson Stadium	L	55-62	ESPN Regional
11/15/03	Army	West Point, N.Y.	W	34-14	RBB
	lawai'i Bowl (Aloha .				
12/25/03	Hawai'i	Honolulu		-54 (30T)	ESPN*
9/11/04	Oklahoma	Norman, Okla.	L	13-63	TBS*
9/23/04	Miami (Fla.)	Reliant Stadium	L	13-38	ESPN*
10/7/04	Southern Miss	Hattiesburg, Miss.	L 29	9-35 (OT)	ESPN*
9/1/05	Oregon	Reliant Stadium	L	24-38	ESPN2*
9/16/05	UTEP	El Paso, Texas	L 4	1-44 (OT)	ESPN2*
10/8/05	Tulane	Lafayette, La.	W	35-14	PAX*
10/15/05	Memphis	Robertson Stadium	L	20-35	CSTV*
11/5/05	UCF	Orlando	L	29-31	PAX*
Fort Worth	Bowl (Amon G. Cart	er Stadium)			
12/23/05	Kansas	Fort Worth, Texas	L	13-42	ESPN*
9/2/06	Rice	at Rice Stadium	W	31-30	CSTV*
9/24/06	Oklahoma St.	Robertson Stadium	W	34-25	CSTV*
9/30/06	Miami (Fla.)	Miami	L	13-14	ESPN2*
10/28/06	UCF	Robertson Stadium	W	51-31	CSTV*
11/4/06	Tulsa	Robertson Stadium	W	27-10	CSTV*
	USA Championship				
12/1/06	Southern Miss	Robertson Stadium	W	34-20	ESPN*
	wl (Liberty Bowl)	HONCI COM Stadium		J. 20	
12/29/06	South Carolina	Memphis, Tenn.	L	36-44	ESPN*
9/22/07	Colorado State	Robertson Stadium	w	38-27	CSTV*
10/13/07	Rice	Robertson Stadium	W	56-48	CSTV*
11/4/07	SMU	Robertson Stadium	W	38-28	ESPN*
	(Reliant Stadium)	nonci totii Staululli	VV	JU 20	LJFIN
12/28/07	TCU	Houston	L	13-20	NFL Network*
		Greenville, N.C.	W	41-24	
9/27/08	ECU		W	41-24 45-20	CBS C*
10/8/08	Warshall	Robertson Stadium	L	43-20 23-37	CBS C* ESPN2*
10/28/08	Marshall	Huntington, W.Va.	W		
11/8/08	Tulane Tulsa	Robertson Stadium Robertson Stadium	W	42-14	CBS C*
11/15/08				70-30	
11/29/08	Rice	Rice Stadium	L	42-56	CBS C*
	ces Bowl (Amon G. Co		W	24.20	CCDN*
12/31/08	Air Force	Fort Worth, Texas		34-28	ESPN*
9/12/09	at Oklahoma State	Stillwater, Okla.	W	45-35	FOX Sports Net
9/26/09	Texas Tech	Robertson Stadium	W	29-28	ESPN2*
10/10/09	at Mississippi State	Starkville, Miss.	W	31-24	ESPNU
10/17/09	at Tulane	New Orleans, La.	W	44-16	CBS C*
10/24/09	SMU	Robertson Stadium	W	38-15	CBS C*
10/31/09	Southern Miss	Robertson Stadium	W	50-43	CSS
11/7/09	at Tulsa	Tulsa, Okla.	W	46-45	CBS C*
11/14/09	at UCF	Orlando	L	32-37	CBS C*
11/21/09	Memphis	Robertson Stadium	W	55-14	CSS
11/28/09	Rice	Robertson Stadium	W	73-14	CSS
		Game (Dowdy-Ficklen Sta	ıdium)		
12/5/09	at ECU	Greenville, N.C.	L	32-38	ESPN2*
	ces Bowl (Amon G. Co				
12/31/09	vs. Air Force	Fort Worth, Texas	L	20-47	ESPN*

TELEVISION HISTORY

Date	Opponent	Site	Res.	Score	Network
9/10/10	UTEP	Robertson Stadium	W.	54-24	ESPN*
9/18/10	at UCLA	Pasadena, Calif.	L	13-31	FOX Sports Net*
9/25/10	Tulane Mississippi State	Robertson Stadium	W	42-23 24-47	CBS C*
10/9/10 10/16/10	Mississippi State at Rice	Robertson Stadium Rice Stadium	-	31-34	CSS
10/23/10	at SMU	Dallas, Texas	W	45-20	CBS C*
10/30/10	at Memphis	Memphis, Tenn.	W	56-17	(SS
11/5/10 11/13/10	UCF Tulsa	Robertson Stadium Robertson Stadium	Ļ	33-40 25-28	ESPN2* CBS C*
11/20/10	at Southern Miss	Hattiesburg, Miss.	t	41-59	CBS C*
11/27/10	at Texas Tech	Lubbock, Texas	L	20-35	FOX Sports Net*
9/3/11 9/10/11	at North Texas	Robertson Stadium Denton, Texas	W	38-23 48-23	FOX Sports Net ESPN3
9/10/11	at Louisiana Tech	Ruston, La.	W	35-34	ESPN3
9/24/11	Georgia State	Robertson Stadium	W	56-0	CSS
9/29/11	at UTEP	El Paso, Texas	W	49-42	CBSSN
10/8/11 10/22/11	ECU Marshall	Robertson Stadium Robertson Stadium	W	56-3 63-28	CBSSN CSS
10/22/11	Rice	Robertson Stadium	W	73-34	FOX Sports Net
11/5/11	at UAB	Birmingham, Ala.	W	56-13	CBSSN
11/10/11	at Tulane	New Orleans	W	73-17	CBSSN
11/19/11 11/25/11	SMU at Tulsa	Robertson Stadium Tulsa, Okla.	W	37-7 48-16	FOX Sports Net FOX Sports Net
	USA Championship		VV	TO 10	TOX Sports NCC
12/3/11	Southern Miss	Robertson Stadium	L	28-49	ABC
	Bowl (Cotton Bowl)	Dellas Taura	14/	20.14	FCDNIII
1/1/12 9/1/12	Penn State Texas State	Dallas, Texas Robertson Stadium	W L	30-14 13-30	ESPNU CSS
9/8/12	Louisiana Tech	Robertson Stadium	t	49-56	CBSSN
9/15/12	at UCLA	Pasadena, Calif.	L	6-37	Pac-12 Network
9/29/12	vs. Rice	Reliant Stadium	W	35-14	FSN
8/30/13 9/7/13	at Temple	Reliant Stadium Philadelphia, Pa.	W	62-13 22-13	ESPN3* ESPN Regional
9/21/13	vs. Rice	Reliant Stadium	w	31-26	FOX Sports Net*
9/28/13	at UTSA	San Antonio, Texas	W	59-28	FOX Sports Net
10/12/13	Memphis	BBVA Compass Stadium	W	25-15	ESPNews*
10/19/13 10/26/13	at Rutgers	Reliant Stadium Piscataway, N.J.	L W	46-47 49-14	ESPNews* ESPNews*
10/20/13	USF	Reliant Stadium	w	35-23	ESPN*
11/9/13	at UCF	Orlando, Fla.	Ü	14-19	ESPN2*
11/16/13	at Louisville	Louisville, Ky.	Ļ	13-20	ESPNU*
11/23/13 11/29/13	Cincinnati SMU	BBVA Compass Stadium Reliant Stadium	L W	17-24 34-0	ESPNews* ESPN2*
	pass Bowl (Legion Fig		VV	34-0	ESFINZ
1/4/14	Vanderbilt	Birmingham, Ala.	L	24-41	ESPN*
8/29/14	UTSA	TDECU Stadium	L	7-27	ESPNU*
9/6/14 9/11/14	Grambling State at BYU	TDECU Stadium Provo, Utah	W	47-0 25-33	ESPN3* ESPN*
9/11/14	UNLV	TDECU Stadium	w	47-14	ESPN3*
10/2/14	UCF	TDECU Stadium	Ü	12-17	ESPNU*
10/11/14	at Memphis	Memphis, Tenn.	W	28-24	CBSSN
10/17/14 11/1/14	Temple at USF	TDECU Stadium	W	31-10 27-3	ESPNU ESPNews*
11/8/14	Tulane	Tampa, Fla. TDECU Stadium	Ľ	24-31	ESPNews*
11/22/14	Tulsa	TDECU Stadium	W	38-28	ESPN3*
11/28/14	at SMU	Dallas	W	35-9	CBSSN
12/6/14 Rell Helico	at Cincinnati	Cincinnati D wl (Amon G. Carter Stadiu i	<u>[</u>	31-38	ESPN*
1/2/15	vs. Pittsburgh	Fort Worth, Texas	W	35-34	FSPN*
9/5/15	Tennessee Tech	TDECU Stadium	W	52-24	ESPN3*
9/12/15	at Louisville	Louisville, Ky.	W	34-31	FSSW+
9/26/15 10/2/15	Texas State	TDECU Stadium Tulsa, Okla.	W	59-14	ESPN3*
10/3/15 10/8/15	at Tulsa SMU	TDECU Stadium	W	38-24 49-28	CBSSN ESPN2*
10/16/15	at Tulane	TDECU Stadium	W	42-7	ESPNU*
10/24/15	at UCF	Orlando	W	59-10	ESPNews*
10/31/15 11/7/15	Vanderbilt Cincinnati	TDECU Stadium TDECU Stadium	W	34-0 33-30	ESPN2* ESPN2*
11/14/15	Memphis	TDECU Stadium	W	35-34	ESPN2*
11/21/15	at UConn	Storrs, Conn.	Ü	17-20	ESPNU*
11/27/15	Navy	TDECU Stadium	W	52-13	ABC*
12/5/15	I <i>thletic Conference C</i> Temple	nampionsnip TDECU Stadium	w	24-31	ABC*
	Peach Bowl (Georgia		**	2731	, , , , , , , , , , , , , , , , , , ,
12/31/15	vs. Florida State	Atlanta	W	38-24	ESPN*
	exas Kickoff (NRG Sto		14/	22.22	ADC*
9/3/16 9/10/16	vs. #3/3 Oklahoma Lamar	Houston TDECU Stadium	W	33-23 42-0	ASN/ESPN3
9/15/16	at nr/rv Cincinnati	Cincinnati	W	40-16	ESPN*
9/24/16	at Texas State	San Marcos, Texas	W	64-3	ESPNU
9/29/16	UConn	TDECU Stadium	W	42-14	ESPN*
10/8/16 10/15/16	at Navy nr/rv Tulsa	Annapolis, Md. TDECU Stadium	W	40-46 38-31	CBSSN ESPN2*
10/13/16	at SMU	Dallas	L	16-38	ESPN2" ESPN2
10/29/16	UCF	TDECU Stadium	W	31-24	ESPNU
11/12/16	Tulane	TDECU Stadium	W	30-18	CBSSN
11/17/16	#3/3 Louisville	TDECU Stadium	W	36-10 44-48	ESPN* ABC*
11/25/16 Las Veaas E	at Memphis Bowl (Sam Boyd Stad	Memphis, Tenn. Iium)	L	44-48	ADC
12/17/16	vs. San Diego State	Las Vegas	L	10-34	ABC*

Date	Opponent	Site	Res.	Score	Network
9/9/17	at Arizona	Tucson, Ariz.	W	19-16	ESPNU*
9/16/17	Rice	TDECU Stadium	W	38-3	ESPN3*
9/23/17	Texas Tech	TDECU Stadium	L	24-27	ABC*
9/30/17	at Temple	Philadelphia	W	20-13	ESPNU*
10/7/17	SMU	TDECU Stadium	W	35-22	CBSSN
10/14/17	at Tulsa	Tulsa, Okla.	L	17-45	ESPNews*
10/19/17	Memphis	TDEĆU Stadium	L	38-42	ESPN*
10/28/17	at USF	Tampa, Fla.	W	28-24	ESPNU*
11/4/17	ECU	TDECU Stadium	W	52-27	CBSSN
11/18/17	at Tulane	New Orleans, La.	L W	17-20	ESPNews*
11/24/17	Navy wl (Aloha Stadium)	TDECU Stadium	VV	24-14	ESPN*
12/24/17		Hamalulu	L	27 22	ESPN*
9/1/18	vs. Fresno State	Honolulu Houston, Texas	L	27-33 45-27	CBSSN
	at Rice	TDECU Stadium	W	45-27 45-18	ABC*
9/8/18 9/15/18	Arizona at Texas Tech	Lubbock, Texas	vv	49-63	FOX*
9/13/16	Texas Southern	TDECU Stadium	W	70-14	ESPN3*
10/4/18	Tulsa	TDECU Stadium	W	41-26	ESPN*
10/4/18	at ECU	Greenville, N.C.	W	42-20	CBSSN
10/13/18	at Navy	Annapolis, Md.	W	49-36	CBSSN
10/20/18	#21/20 USF	TDECU Stadium	W	57-36	ABC*
11/3/18	at SMU	Dallas, Texas	L	31-45	ESPNU*
11/10/18	Temple	TDECU Stadium	- L	49-59	CBS SN
11/15/18	Tulane	TDECU Stadium	W	48-17	ESPN*
11/23/18	at Memphis	Memphis, Tenn.		31-52	ABC*
		Bowl (Amon G. Carte		31 32	noc_
12/22/18	vs. Army	Fort Worth, Texas		14-70	ESPN*
9/1/19	at #4/4 Oklahoma	Norman, Okla.	ī	31-49	ABC*
9/7/19	Prairie View A&M		w	37-17	ESPN3*
	exas Kickoff (NRG Sta				
9/13/19	vs.#20/20WashingtonState		L	24-31	ESPN*
9/19/19	at Tulane	New Orleans	L	31-38	ESPN*
9/28/19	at North Texas	Denton, Texas	W	45-26	Facebook
10/12/19	#25/rv Cincinnati	TDECU Stadium	L	23-38	ESPN2*
10/19/19	at UConn	Hartford, Conn.	W	24-17	ESPNU*
10/24/19	#16/17 SMU	TDECU Stadium	L	31-34	ESPN*
11/2/19	at rv/rv UCF	Orlando	L	29-44	ESPN2*
11/16/19	#18/18 Memphis	TDECU Stadium	L	27-45	ESPN2*
11/23/19	at Tulsa	Tulsa, Okla.	W	24-14	ESPNU*
11/30/19	#24/24 Navy	TDECU Stadium	L	41-56	ESPN2*
10/8/20	* Tulane	TDECU Stadium	W	49-31	ESPN*
10/16/20	#14/13 BYU	TDECU Stadium	L	26-43	ESPN*
10/24/20	* at Navy	Annapolis, Md.	W	37-21	CBSSN
10/31/20	* –/rv ÚCF	TDECU Stadium	L	21-44	ESPN+
11/7/20	* at Cincinnati	Cincinnati	L	10-38	ABC*
11/14/20	* USF	TDECU Stadium	W	56-21	ESPN2/ESPN+*
12/12/20	* at Memphis	Memphis, Tenn.	L	27-30	ESPN2/ESPN+*
	o Bowl (Toyota Stadi				
12/24/20	* vs. Hawai'i	Frisco, Texas	L	14-28	ESPN*
ист	* - Nationa	ally televised • Hor	ne games liste	d in bol	av Cabla Naturarki

HSE – Home Sports Entertainment; MSC – Midwest Sports Channel; FX – Fox Cable Network; RNN – Regional News Network; CSTV – College Sports Television; CBS C – CBS College Sports; CBS SN – CBS Sports Network; CSN - Comcast Sports Net; FSSW+ - FOX Sports Southwest Plus

	RECORD B	Y NETWO	RK		
Network	G	w	1.0	T	Pct.
ESPN3	11	11	0	0	1.000
FOX Sports Southwest Plus	1	1	0	0	1.000
ASN/ESPN	1	1	0	0	1.000
Facebook CSS	<u> </u>	<u> </u>	0	0	1.000
CSS	7	6	1	0	.857
CBS SN / CBS C / CSTV	37	29	<u>8</u>	0	.784
ESPNU	16	11	5	0	.688
Comcast Sports Net	3	2	1	0	.667
ABC	38	18	18	2	.500
TBS	2 2		_	0	.500
ESPN2/ESPN+		l O	11	0	.500
FOX Sports Net ESPNews	<u>20</u> 9	9 4	<u>11</u> 5	0 0	.450 .444
ESPN		18		1	.411
RAYCOM	45 25	<u>16</u> 10	26 15	0	411 .400
CBS	23	2	5	0	.400
ESPN2	<u>5</u> 21	8	3 13	0	.381
ESPN-Regional	3	ĭ	2	ŏ	.333
Other	10	3	7	 0	.300
Fox Sports South	4	ĺ	á	ŏ	.250
ESPN+	1	0	1	0	.000
Jefferson Pilot	Ž	Ŏ	Ź	Ō	.000
FOX	2	0	2	0	.000
FX	1	0	1	0	.000
FOX Sports West	1	0	1	0	.000
NBC	1	0	1	0	.000
NFL Network	1	0	1	0	.000
FX	1	0	<u> </u>	0	.000
Pac-12 Network	1	0	1	0	.000
Totals	272	138	131	3	.513
	,				

#GOCOOGS



HOUSTONFOOTBALL

SERIES RECORDS

2021 SEASON

COACHING STAFF

			_	_	First	Last				_	
Opponent	W	L	T	Pct.	Game	Game	Opponent	W	L	T	Pct.
Alabama	0	10	0	.000	1959	2007	Notre Dame	0	1	0	.000
Air Force	1	2	0	.333	2008	2009	Ohio State	0	1	0	.000
Arizona	4	<u>1</u> 5	0	.800	1969	2018	Oklahoma Oklahoma State	1 10	<u>3</u> 9	0 1	.250 .525
Arizona State	-	5 12	0	.444 .333	1952 1952	1990 1991	Oregon	0	3	0	.000
Arkansas	6 5	3	0	.533 .625	1952	2018	,	2	3 1	0	.000 .667
Army Auburn	1	5	0	.167	1956	1973	Oregon State Penn State	1	2	0	.333
Baylor	13	14	1	.482	1950	1995	Pittsburgh	2	1	0	.500
Boston College	1	2	0	.333	1961	1984	Prairie View A&M	1	0	0	1.000
BYU	0	3	0	.000	2013	2020	Rice	32	11	0	.744
California	0	2	0	.000	1997	1998		32 1	0	0	1.000
	1	0	0	1.000	1997	1996	Rutgers Saint Bonaventure	0	2	0	.000
Centenary Chattanooga	<u> </u> 1	0	0	1.000	1947	1947	Saint Louis	1	0	0	1.000
Cincinnati	15	12		.556	1965	2020	Sam Houston State	4		0	.667
			0				I .		2 1		
Colorado Colorado Stato	3	<u>1</u> 1	0	.000 .750	1971	1971 2008	San Diego State	2 1	0	0	.667
Colorado State					1972	2008 1947	San Jose State				1.000
Daniel Baker	1	0	0	1.000	1947		South Carolina	1	2	0	.333
Dayton	1	0	0	1.000	1951	1951	Southern	2	0	0	1.000
Detroit Mercy	7	0	0	1.000	1951	1963	SMU	21	13	1	.614
East Carolina	8	7	0	.533	1997	2018	Southern Miss	5	9	0	.357
Eastern Washington	1	0	0	1.000	1990	1990	Stephen F. Austin	1	2	0	.333
Florida	1	3	0	.250	1969	1995	Syracuse	1	1	0	.500
Florida State	13	2	2	.824	1960	2015	Tampa	1	0	0	1.000
Fort Hood	1	0	0	1.000	1946	1946	TCU	13	12	0	.520
Fresno State	0	1	0	.000	2017	2017	Temple	6	1	0	.857
Georgia	2	1	1	.625	1967	1974	Tennessee	1	2	0	.333
Georgia State	1	0	0	1.000	2011	2011	Tennessee Tech	1	0	0	1.000
Grambling State	2	0	0	1.000	2006	2014	Texas	7	16	2	.320
Hardin-Simmons	1	2	1	.375	1947	1951	Texas A&M-Commerce	1	2	0	.333
Hawai'i	0	2	0	.000	2003	2020	Texas A&M-Kingsville	2	1	0	.667
Idaho	2	0	0	1.000	1967	1968	Texas A&M	12	19	3	.397
Illinois	1	1	0	.500	1991	1992	Texas Southern	2	0	0	1.000
Kansas	0	3	0	.000	1994	2005	Texas State	3	4	0	.429
Kentucky	2	0	0	1.000	1965	1966	Texas Tech	18	14	1	.561
Lamar	4	0	0	1.000	1975	2016	Trinity	2	3	0	.400
Louisiana-Lafayette	6	3	0	.667	1946	2006	Tulane	18	7	0	.720
LSU	1	2	0	.333	1996	2000	Tulsa	25	20	0	.556
Louisiana Tech	4	3	0	.571	1948	2012	UAB	5	4	0	.556
Louisville	9	8	0	.529	1950	2016	UCF	3	7	0	.300
Marshall	2	2	0	.500	2007	2012	UCLA	3	4	0	.429
Maryland	1	0	0	1.000	1977	1977	UConn	1	2	0	.333
McMurray College	1	0	0	1.000	1947	1947	UNLV	3	0	0	1.000
Memphis	15	14	0	.517	1963	2020	USC	0	3	0	.000
Miami (Florida)	7	11	0	.389	1957	2006	USF	6	2	0	.750
Miami (Ohio)	2	0	0	1.000	1962	1984	UTEP	5	4	0	.556
Michigan	0	3	0	.000	1992	2003	UTSA	1	1	0	.500
Michigan State	1	0	0	1.000	1967	1967	Utah	4	0	0	1.000
Midwestern State	1	1	0	.500	1949	1950	Utah State	1	0	0	1.000
Minnesota	1	1	0	.500	1997	1998	Vanderbilt	1	1	0	.500
Mississippi	3	15	0	.167	1952	1970	Villanova	5	1	0	.833
Mississippi State	9	7	0	.563	1956	2010	Virginia Tech	3	1	1	.700
Missouri	1	1	0	.500	1988	1994	Wake Forest	2	0	0	1.000
Montana	1	0	0	1.000	1955	1955	Washington	0	2	0	.000
Navy	6	2	0	.750	1980	2020	Washington State	1	3	0	.250
NC State	1	1	1	.500	1967	1974	West Texas A&M	4	1	0	.800
Nebraska	1	0	0	1.000	1979	1979	West Texas State	4	1	0	.800
New Mexico	2	0	0	1.000	1972	1981	Wichita State	6	3	0	.667
North Carolina	1	1	0	.500	1996	1999	William & Mary	1	1	0	.500
North Texas	8	7	0	.533	1946	2019	Wyoming	6	1	0	.857
Northwestern State	1	0	0	1.000	2009	2009	Totals	448	379	15	.541
		-	-								

First

Game 1978

Last Game

39,402

2021 SEASON

COACHING STAFF

COUGARS

SEASON REVIEW

SERIES HISTORY

17,050

N/A

60 182

9/6/75

9/10/16

2021	opponents	listed	in	bold

ALABAMA (0-10) H: 0-3 • A: 0-7 • N: 0-0						
9/26/59	L	0-3	Rice Stadium	27,000		
10/22/60	L	0-14	A	30,000		
10/28/61	L	0-17	Rice Stadium	24,000		
10/13/62	L	3-14	A	30,000		
10/26/63	L	13-21	A	27,000		
10/24/70	L	21-31	Astrodome	46,869		
10/23/71	L	20-34	A	56,939		
8/30/97	L	17-42	A	81,591		
0 (4 4 (00		10 27		00 110		

80,110 92,138

AIR FORCE	(1-2)
H: 0-0 • A: 0-0 • N: 1-	2 • Bówl 1-1

riayea at o	eraia i	. rora staar	um (aue to nurricai	ie ike)			
9/13/08	L	28-31	Dallas	2,546			
	ter Ar	med Forces i	Bowl (Amon G. Carte	er Stadium)			
12/31/08	W	34-28	Fort Worth	50,593			
Bell Helicopter Armed Forces Bowl (Amon G. Carter Stadium)							
12/31/09	L	20-47	Fort Worth	41,414			

ARIZONA (3-1) H: 1-0 • A: 2-1 • N: 0-0

9/8/18	W	45-18	TDECU	32,534
9/9/17	W	19-16	Α	43,334
9/6/86	L	3-37	A	50,593
10/11/69	W	34-1/	A	32,800

ARIZONA STATE (4-5) H: 1-2 · A: 2-3 · N: 1-0

10/25/52	W	6-0	A	15,000
10/24/53	W	24-20	Rice Stadium	12,000
9/18/71	L	17-18	A	50,000
9/16/72	L	28-33	Astrodome	24,628
9/7/74	L	9-30	A	50,227
9/13/80	L	13-29	A	64,868
9/18/82	L	10-24	Astrodome	30,103
9/23/89	W	36-7	A	67,357
12/1/90	W	62-45	Tokyo	50,000

ARKANSAS (6-12) H: 3-6 • A: 3-6 • N: 0-0

0.10 = 1=0	111	40.0		10.000
9/27/52	W	17-7	A	12,000
11/27/54	L	0-19	Rice Stadium	25,000
10/23/76	L	7-14	Rice Stadium	47,192
10/22/77	L	0-35	Little Rock	53,924
10/28/78	W	20-9	Astrodome	50,913
10/27/79	W	13-13	A	43,319
10/25/80	W	24-17	Astrodome	41,308
10/24/81	W	20-17	Little Rock	54,618
10/23/82	L	3-38	Astrodome	37,503
10/22/83	L	3-24	A	41,080
10/27/84	L	3-17	Astrodome	28,347
10/26/85	L	27-57	Little Rock	53,860
10/25/86	L	13-30	Astrodome	16,060
10/24/87	L	17-21	A	34,820
10/22/88	L	21-26	Astrodome	21,775
10/28/89	L	39-45	A	55,112
10/27/90	W	62-28	Astrodome	27,352
10/12/91	L	17-29	A	45,860

ARMY (5-3)

H: 3-1 • A: 2-1 • N: 0-1 •Bowl: 0-1							
10/10/98	L	28-38	Robertson	18,480			
11/20/99	W	26-14	A	35,526			
9/16/00	W	31-30	Robertson	25,112			
10/6/01	L	14-28	A	32,845			
10/19/02	W	56-42	Robertson	16,469			
11/15/03	W	34-14	A	31,638			
9/18/04	W	35-21	Robertson	18,687			
Armed Forces Bowl (Amon G. Carter Stadium, Fort Worth)							
12/22/18	- 1	14-70	N	44 738			

AUBURN (1-5) H: 0-2 • A: 0-3 • N: 1-0 • Bowl: 1-0

10/27/56	L	0-12	A	20,000
10/26/57	L	7-48	Rice Stadium	28,000
9/21/63	L	14-21	Rice Stadium	30,000
9/19/64	L	0-30	A	25,000
Bluebonne	t Bowl	(Houston A	strodome, Houston)	
12/31/69	W	36-7	N	55,203
10/27/73	\neg	0-7	Δ.	58 426

BAYLOR (13-14-1) H: 7-6 • A: 6-8-1 • N: 0-0

11/15/52 W 28-6 Rice Stadium 33 11/14/53 W 37-7 A 1. 1. 11/14/53 W 37-7 A 2. 1. 1. 1. 1. 1. 1. 1.				
11/14/53 W 37-7 A 1:1 9/18/54 L 13-53 A 2:9/28/57 L 6-14 A 2.2 9/28/57 L 6-14 A 2.2 9/28/62 W 19-0 Rice Stadium 32.7 9/11/76 W 23-5 A 2:0 10/1/77 W 28-24 Astrodome 37 10/1/78 W 20-18 A 3:1 10/6/79 W 13-10 Astrodome 41 10/4/80 L 12-24 A 44 10/3/81 W 24-3 Astrodome 41 10/3/81 W 24-3 Astrodome 41 10/2/82 T 21-21 A 2:0	L	0-19	Rice Stadium	55,000
9/18/54 L 13-53 A 22 9/28/87 L 6-14 A 22 9/22/62 W 19-0 Rice Stadium 32 9/28/63 L 0-27 A 22 9/11/76 W 23-5 A 3: 10/1/77 W 28-24 Astrodome 37 10/6/79 W 13-10 Astrodome 41 10/4/80 L 12-24 A 4 10/3/81 W 24-3 Astrodome 41 10/2/82 T 21-21 A 22			Rice Stadium	33,000
9/28/57 L 6-14 A 2.2 9/22/62 W 19-0 Rice Stadium 2.2 9/28/63 L 0-27 A 2.2 9/11/76 W 23-5 A 3.3 10/7/77 W 28-24 Astrodome 37 10/6/79 W 13-10 Astrodome 41 10/4/80 L 12-24 A 4 44 10/3/81 W 24-3 Astrodome A 22 10/2/82 T 21-21 A 26	W	37-7	A	15,000
9/22/62 W 19-0 Rice Stadium 32 9/28/63 L 0-27 A 2 9/11/76 W 23-5 A 33 10/1/77 W 28-24 Astrodome 37 10/6/79 W 13-10 Astrodome 41 10/4/80 L 12-24 A 4 10/3/81 W 24-3 Astrodome 40 10/2/82 T 21-21 A 2 2 1 21-21 A 2	L	13-53	A	22,000
9/28/63 L 0-27 A 2/ 9/11/76 W 23-5 A 32/ 10/17/78 W 28-24 Astrodome 37 10/7/78 W 20-18 A 3 10/6/79 W 13-10 Astrodome 41 10/4/80 L 12-24 A 4 10/3/81 W 24-3 Astrodome 10/2/82 T 21-21 A 2/	L	6-14		22,000
9/11/76 W 23-5 A 33 10/1/77 W 28-24 Astrodome 33 10/6/79 W 20-18 A 33 10/6/79 W 13-10 Astrodome 41 10/3/80 L 12-24 A 44 10/3/81 W 24-3 Astrodome 42 10/2/82 T 21-21 A 2	W	19-0	Rice Stadium	32,000
10/1/17 W 28-24 Astrodome 37 10/7/78 W 20-18 A 37 10/6/79 W 13-10 Astrodome 41 10/4/80 L 12-24 A 4 10/3/81 W 24-3 Astrodome 10/2/82 T 21-21 A 21 22 23 24 24 24 24 24 24	L	0-27	A	20,000
10/7/78 W 20-18 A 33 10/6/79 W 13-10 Astrodome 41 10/4/80 L 12-24 A 44 10/3/81 W 24-3 Astrodome 28 10/2/82 T 21-21 A 24	W	23-5		37,500
10/4/80	W	28-24	Astrodome	37,421
10/4/80 L 12-24 A 44 10/3/81 W 24-3 Astrodome 28 10/2/82 T 21-21 A 20	W	20-18	A	35,000
10/3/81 W 24-3 Astrodome 28 10/2/82 T 21-21 A 20	W	13-10	Astrodome	41,371
10/2/82 T 21-21 A 20	L	12-24	A	40,000
	W	24-3	Astrodome	28,118
10/1/83 L 21-42 Astrodome 26	T	21-21	A	26,500
	L		Astrodome	26,640
10/6/84 W 27-17 A 34	W	27-17	Α	34,500
10/6/84		W L W W W W T L	W 28-6 W 37-7 L 13-53 L 6-14 W 19-0 L 0-27 W 23-5 W 28-24 W 20-18 W 13-10 L 12-24 W 24-3 T 21-21 L 21-42	W 28-6 Rice Stadium

10/5/85	L	21-24	Astrodome	25,787
10/4/86	L	13-27	Α	34,000
10/3/87	L	18-30	Astrodome	22,751
10/1/88	W	27-24	Α	34,719
10/7/89	W	66-10	Astrodome	15,121
10/6/90	W	31-15	Α	36,189
10/5/91	L	21-38	Astrodome	37,022
10/17/92	L	23-29	A	27,890
10/2/93	W	24-3	Astrodome	20,123
10/29/94	L	13-52	A	35,174
10/14/95	L	7-47	Astrodome	34,684

BOSTON COLLEGE (1-2)

10/7/61	W	21-0	Rice Stadium	12,000
10/27/62	L	0-14	A	17,500
Cotton Boy	vl (Dallo	15)		
1/1/84	L	28-45	N	67,381

BYU (0-2) H: 0-1 • A: 0-2 • N: 0-0				
10/19/13	L	46-47	A	33,115
9/11/14	L	25-33	A	57,630
10/16/20	L	26-43	Н	10,092

CALIFORNIA (0-2)

3-35	Astrodome	37,652
10-14	A	30,000

CENTENARY (1-0) H: 1-0 • A: 0-0 • N: 0-0

	CH/ H:	ATTAN 1-0 • A	OOGA (1-0)	
12/30/65	W	40-7	Astrodome	32,731

7,000

CINCINNATI (15-12)

M: 10-2 • A: 2-7 • N: U-0					
10/5/57	W	7-0	A	15,000	
10/4/58	W	34-13	Α	22,000	
10/3/59	W	13-12	Rice Stadium	16,000	
11/5/60	W	14-0	Rice Stadium	10,000	
10/21/61	W	13-7	A	11,000	
12/1/62	W	42-14	Rice Stadium	10,000	
11/28/64	L	6-20	Rice Stadium	10,000	
9/24/65	W	21-6	Astrodome	27,576	
10/4/68	W	71-33	Astrodome	31,881	
9/23/71	W	12-3	A	12,542	
11/25/72	W	49-0	Astrodome	18,785	
10/25/74	W	27-6	Astrodome	19,193	
11/1/75	L	23-28	A	16,246	
11/13/93	L	17-41	Astrodome	10,860	
10/19/96	L	20-31	A	19,064	
10/18/97	W (0T)	41-38	Robertson	14,457	
11/14/98	L	43-44	A	16,886	
10/9/99	W	23-20	Robertson	28,572	
10/7/00	L	31-48	A	17,647	
10/20/01	L	28-29	Robertson	16,107	
11/16/02	L	14-47	Α	14,023	
11/23/13	L	17-24	BBVA Compass	20,197	
12/6/14	L	31-38	Α -	24,606	
11/7/15	W	33-30	TDECU	32,889	
9/15/16	W	40-16	A	40,015	
10/12/19	L	23-38	TDECU Stadium	25,716	
11/7/20	L	10-38	Cincinnati		

COLORADO (0-1)

			14. 0 I - DOW	
Bluebonne	t Bowl	(Houston As	trodome, Houstoi	1)
12/31/71	L	17-29	N	54,720

COLORADO STATE (3-1)

M: 2-U • A: 1-1 • N: U-U				
11/11/72	W	48-13	Astrodome	23,143
11/10/73	W	28-20	Α	17,532
9/22/07	W	38-27	Robertson	22,468
9/20/08	L	25-28	Α	21,539

DANIEL BAKER (1-0)

H: 1-0 • A: 0-0 • N: 0-0					
10/4/47	W	35-12	Public School	4,000	

DAYTON (1-0)

			11. I O DOWN I	•
Salad Bov	vl (Phoei	nix)		
1/1/51	W	26-21	N (1)	17,000
		DA 12		

DETROIT MERCY (7-0) H: 4-0 • A: 3-0 • N: 0-0

9/28/51	W	33-7	A	14,000
11/29/52	W	3-19	Rice Stadium	7,200
10/9/53	W	25-19	Α	12,650
12/4/54	W	19-7	Rice Stadium	7,500
11/7/55	W	7-0	A	11,470
12/1/56	W	39-7	Rice Stadium	10,000
11/2/63	W	55-18	Rice Stadium	15,000

EAST CAROLINA (7-7)

11.34.4.43.41.00					
11/8/97	L	27-28	Robertson	17,051	
10/31/98	W	34-31	Α	26,821	
10/30/99	L	19-3	Robertson	14,221	
11/11/00	L	20-62	A	33,339	

11/9/02	L (30T)	48-54	Robertson	13,669
9/30/03	W	27-13	Α	33,250
11/6/04	W	34-23	Robertson	13,069
9/29/07	L	35-37	Robertson	20,719
9/27/08	W	41-24	Α	43,641
Conference	ce USA Cha	ımpionshi	p Game	
12/5/09	L	32-38	A	33,048
10/8/11	W	56-3	Robertson	30,126
11/3/12	L	28-48	Α	45,455
11/4/17	W	52-27	TDECU	29,810
10/13/18	W	42-20	A	29.851

EASTERN WASHINGTON (1-0) H: 1-0 • A: 0-0 • N: 0-0 17/90 W 84-21 Astrodome 17.0

FLORIDA (1-3) H: 1-0 • A: 0-3 • N: 0-0				
9/20/69	L	34-59	A	53,807
9/18/76	L	14-49	Α	49,820
9/15/79	W	14-10	Astrodome	27,080
9/2/95	L	21-45	A	84,672

FLORIDA STATE (13-2-2)

H: 2-	1-1 •	A: 6-0-1	• N: 7-1 • ROM	
11/12/60	W	7-6	Α	10,400
11/23/61	W	28-8	Rice Stadium	7,000
11/3/62	W	7-0	Α	20,000
11/7/64	T	13-13	Rice Stadium	16,000
11/20/65	T	16-16	Α	25,135
9/17/66	W	21-13	Α	35,643
9/15/67	W	33-13	Astrodome	40,336
Played at G	ator B	owl (Jacksoi	nville, Fla.)	
9/29/68	L	20-40	N	39,400
11/29/69	W	41-13	Astrodome	36,508
Played at To	ampa S	Stadium (Ta	mpa, Fla.)	
11/26/70	W	53-21	N	18,053
10/30/71	W	14-7	Astrodome	33,598
11/4/72	W	31-27	Α	29,482
11/3/73	W	34-3	Astrodome	27,583
11/23/74	W	23-8	Α	18,195
11/22/75	L	22-33	Astrodome	13,244
9/30/78	W	27-21	A	41,142
Chick-fil-A l	Peach L	Bowl (Georg	ia Dome, Atlanta)	
12/31/15	W	38-24	N (3)	71,007

FORT HOOD (1-0) H: 0-0 • A: 0-1 • N: 0-0

H: (FR 0-0-	ESNO S A: 0-0 • N	TATE (0-1) l: 0-1 • Bowl) : 0-1
Hawai'i Bov	vI (Ho	nolulu)		
12/24/17	L	27-33	N	20,546

GEORGIA (2-1-1)

H: 1-0 • A: 1-1-1 • N: 0-0					
11/4/67	W	15-14	Astrodome	53,35	
11/2/68	T	10-10	Α	59,38	
11/2/74	W	31-24	A	48,10	
12/1/01	L	7-35	A	86,52	

GEORGIA STATE (1-0) H: 1-0 • A: 0-0 • N: 0-0 V 56-0 Robertson

\ \ \ \ \ \ \ \ \ \ \ \ \ \ \ \ \ \ \			0-0 • N: 0-0	U)
9/16/06	W	42-22	Robertson	27,302
9/6/14	W	47-0	TDECU	30,081

HARDIN-SIMMONS (1-2-1)

H: 1-0-1 • A: 0-1 • N: 0-1				
11/1/47	L	7-33	Corpus Christi	8,000
10/22/49	T	27-27	Public School	8,000
10/20/50	L	13-14	A	N/A
10/20/51	W	35-27	Rice Stadium	15,000

HAWAI'I (0-1) H: 0-0 • A: 0-1 • N: 0-0 • Bowl: 1-0

JIICIULUII	iiuwui i D	טווטוו) ויייט	iuiu)	
12/23/03	L (30T)	48-56	A (1)	29,005
		IDAH	0 (2-0)	
	ш.		0-0 · N: 0-0	
11/18/67	W	77-6	Astrodome	40,050
11/16/60	VA/	77.6	Actrodomo	20 /12

ILLINOIS (1-1) H: 1-0 • A: 0-1 • N: 0-0

9/19/92	W	31-13	Astrodome	25,931
		KANS	AS (0-3)	
	0-1 •	A: 0-1 •	N: 0-1 • Bowl:	
9/1/94	L	13-35	Astrodome	18,150
9/23/95	L	13-20	A	37,500
Fort Worth	Bowl (Fort Worth,	Texas)	
12/22/05	1 1	12 //2	M	22 505

KENTUCKY (2-0) H: 1-0 • A: 1-0 • N: 0-0 **37,248** 32,000 11/13/65 Astrodome

Н		IR (4-0) 0-0 • N: 0-0	
W	20-3	Astrodome	24,075
W	48-3	Astrodome	26,500
W	42-35	Astrodome	25,456

TDFCU

LOUISIANA-LAFAYETTE (6-3)

42-0

M: 3-2 • A: 3-1 • N: U-U								
9/21/46	L	7-13	Public School	11,000				
10/2/48	L	7-21	Α	N/A				
10/8/49	W	28-7	Α	N/A				
10/3/92	W	63-7	Rice Stadium	17,123				
10/5/96	W	31-24	Α	18,247				
9/11/99	W	45-0	Robertson	15,686				
9/14/02	W	36-17	Robertson	19,569				
9/13/03	W	21-14	Α	11,127				
10/7/06	L	28-31	Robertson	17,543				

LSU (1-2)

	H: 0-0 • A: 1-2 • N: 0-0							
9/7/96	L	34-35	A	80,303				
11/13/99	W	20-7	A	76,671				
9/9/00	L	13-28	A	82,469				

LOUISIANA TECH (4-3)

M: 2-1 • A: 2-1 • N: U-U							
10/4/48	W	40-33	Public School	5,000			
9/10/88	W	60-0	Α	18,222			
8/31/91	W	73-3	Astrodome	30,082			
9/10/94	L	7-32	A	17,408			
9/9/95	L	7-19	Robertson	20,520			
9/17/11	W	35-34	Α	24,628			
9/8/12	L	49-56	Robertson	29,142			

LOUISVILLE (9-8)

H: 5-3 • A: 4-5 • N: 0-Ó								
10/14/50	W	27-7	Public School	14,34				
11/10/51	L	28-35	Α	2,50				
11/24/62	W	27-25	Α	4,12				
12/14/63	W	21-7	Rice Stadium	5,00				
9/29/84	L	28-30	Astrodome	22,53				
9/28/85	W	49-27	Α	30,33				
11/16/96	W	38-7	Astrodome	19,65				
10/25/97	W	36-22	Α	21,43				
10/23/99	L	33-39	Α	27,26				
11/18/00	L	13-32	Robertson	3,00				
11/10/01	L	10-34	Α	40,47				
11/30/02	W	27-10	Robertson	11,04				
11/22/03	L	45-66	A	33,26				
11/20/04	L	27-65	Robertson	20,17				
11/6/13	L	13-20	A	53,02				
9/12/15	W	34-31	A	50,01				
11/17/16	W	36-10	TDECU	42,82				

MARSHALL (2-2)

n. 2-0 • A. 0-2 • N. 0-0								
11/17/07	W	35-28	Robertson	21,116				
10/28/08	L	23-37	A	20,716				
10/22/11	W	63-28	Robertson	32,107				
11/17/12	1	41 44	Λ	10 021				

MARYLAND (1-0)

	0	•	A. 0	•	14. 1	•	DOM	•	•	
1/1/76	1	W	30-	21	Da	allas	, Texas		58,5	00
			1 - 0	ottor	Bowl .	(Dal	las)			

McMURRAY COLLEGE (1-0) H: 1-0 • A: 0-0 • N: 0-0 W 14-13 Public School

MEMPHIS (15-14)

	•••	, v · n		
11/30/63	L	6-29	A	13,655
11/26/66	L	13-14	Astrodome	41,313
11/11/67	W	35-18	Astrodome	46,050
11/9/68	W	27-7	A	35,592
11/6/71	W	35-7	A	10,132
9/29/73	W	35-21	A	40,726
11/16/74	W	13-10	Astrodome	23,893
11/15/75	L	7-14	A	22,630
9/16/78	L	3-17	A	31,316
10/12/96	W	37-20	Astrodome	15,553
11/1/97	L	3-24	A	20,181
10/3/98	W	35-14	Robertson	13,140
10/21/00	W (30T)	33-30	A	26,662
10/13/01	L	33-52	Robertson	13,513
11/2/02	W	26-21	A	20,532
10/18/03	L	14-45	Robertson	22,623
10/2/04	L	14-41	A	35,297
10/1505	L	20-35	Robertson	12,800
11/18/06	W (OT)	23-20	A	20,344
11/21/09	W	55-14	Robertson	22,036
10/30/10	W	56-17	A	19,731
10/12/13	W	25-15	BBVA Compass	20,103
10/11/14	W	28-24	A	32,784
11/14/15	W	35-34	TDECU	42,159
11/25/16	L	44-48	A	36,527
10/19/17	L	38-42	TDECU	30,001
11/23/18	L	31-52	A	27,790
11/16/19	W	27-45	TDECU	25,149
12/12/20	L	27-30	Α	9,475





25 000

131

SERIES HISTORY

	ΜI	AMI (I	la.) (7-11)	
0/21/57	H:	4-4 • A	3-7 • N: 0-0	F2 000
9/21/57 11/21/58	W	7-0 37-26	Rice Stadium A	52,000 24,822
10/16/65	L	12-44	A	39,575
11/1/69 12/5/70	W	38-36 36-3	Astrodome A	17,798 17,798
11/20/71	w	27-6	Astrodome	29,276
10/21/72 10/14/73	L	13-33 30-7	A	17,860
9/21/74	Ľ	3-20	A Astrodome	29,340 18,797
10/17/75	L	20-24	A	15,362
12/4/76 9/20/80	W	21-16 7-14	Astrodome Astrodome	20,849 31,423
9/19/81	L	7-12	A	32,586
9/11/82 9/10/83	L	12-31 7-29	A Astrodome	24,687 24,687
9/12/91	ī	10-40	A	71,842
9/23/04 9/30/06	L	13-38 13-14	Reliant Stadium A	36,698 36,107
2/30/00				30,107
u.)HIO) (2-0) N: 1-0 • Bowl:	1-0
Tangerine E			N. I-U • DUWI.	1-0
12/22/62	W	49-21 30-17	N-Bowl	20,000
9/15/84	W	30-17	Astrodome	28,750
	Ν	AICHI	GAN (0-3)	
9/26/92	<u>H:</u>		0-3 • N: 0-0	101.000
9/25/92	L	7-61 21-42	A A	104,968 104,196
9/6/03	L	3-50	A	109,580
- 1	MICI	HIGAN	STATE (1-0)
	H		1-0 · N: 0-0	,
9/23/67	W	37-7	A	75,833
М	IDW	ESTER	RN STATE (1-	1)
		1-0 · A	0-1 • N: 0-0	•,
10/29/49	L	21-33	A	12,000
11/24/50	W	40-18	Public School	2,500
	M	INNES	OTA (1-1)	
	H:	0-1 · A	: 1-0 • N: 0-Ó	
9/27/97 9/12/98	W	45-43 7-14	A Robertson	36,447 17,540
J/ 12/ JO				17,540
			IPPI (3-15)	
11/8/52	L H:	2-6 • A	1-7 • N: 0-2 Rice Stadium	34,000
11/13/54	Ĺ	0-26	Rice Stadium	23,000
11/12/55 10/6/56	L	11-27 0-14	A A	20,000
11/2/57	L	7-20	A	30,000
11/8/58 9/19/59	L	7-56 0-16	A Rice Stadium	20,000 45,000
9/17/60	L	0-42	Rice Stadium	44,000
10/14/61 10/6/62	L	7-47 7-40	N-Memphis, Tenn. A	15,106 19,000
10/5/63	L	6-20	Rice Stadium	30,000
10/3/64 11/6/65	W	9-31 17-3	Astrodome	24,000 38,197
10/22/66	Ĺ	6-27	N-Memphis, Tenn.	14,118
10/28/67 10/26/68	L W	13-14 29-7	A A	26,500 32,157
10/25/69	W	25-11	Astrodome	48,049
11/7/70	L	13-24	Astrodome	34,119
M			PI STATE (9-)	7)
0/20/54	H:	4-4 • A	3 5-3 • N: 0-0 Rice Stadium	-
9/29/56 9/24/60	W	1 8-7 14-10	A Kice Stadium	56,000 14,000
9/30/61	L	7-10	Rice Stadium	27,000
10/20/62 10/14/63	L	3-9 0-20	Rice Stadium A	15,000 27,000
10/24/64	L	13-18	A	27,000
9/18/65 10/15/66	L W	0-36 28-0	Astrodome Astrodome	37,216 47,870
10/24/67	W	43-6	A	17,000
10/4/69 10/10/70	W	74-0 31-14	Astrodome A	36,207 28,000
10/28/72	L	13-27	A	29,000
9/20/03 10/22/05	W	42-35	Robertson A	26,233
10/10/09	W	28-16 31-24	A	40,957 48,019
10/9/10	L	24-47	Robertson	32,067
	A	AISSO	URI (1-1)	
			1-0 · N: 0-0	
9/17/88	W	31-7	A	36,287 18,310
9/17/94	L	0-16	Astrodome	18,310
			NA (1-0)	
0/17/55	H:	1-0 · A	0-0 • N: 0-0	35.000
9/17/55	W	54-12	Rice Stadium	25,000
		NAV	Y (5-2)	
		A: 2-1 •	N: 1-0 · Bowl:	1-0
Garden Sta 12/14/80	te Bowi W	(East Rutl 35-0	n erford, N.J.) N-Bowl	41,117
11/27/15	W	52-31	TDECU	40.562
10/8/16	L	40-46	A	34,531 29,252
11/2//17	W	24-14	TDFCII	70 757
11/24/17 10/20/18 11/30/19	W W L	24-14 49-36 41-56	TDECU A TDECU	29,252 33,924 22,824

		SKA (1-0) N: 1-0 • Bowl:	1-0	H-			RGH (2-1) N: 1-0 •Bowl:	1-0
otton Bowl (Da /1/79 W		N-Bowl	72.032		W (0T)	42-35 24-35	A Robertson	27,648 17,611
		XICO (2-0)	72,032		lartin Aı W		s Bowl (Fort Worth, N-Bowl	
-	1: 2-0 · A:	: 0-0 • N: 0-0		1/2/15				
1/18/72 W /5/81 W	33-14 21-10	Astrodome Astrodome	20,366 26,435	Р	KAIK H:	KIE VIL 1-0 • A:	:W A&M (1- 0-0 • N: 0-0	0)
NO	TH CAI	ROLINA (1-1		9/7/19	W	37-17	TDECU Stadium	29,360
	1: 0-1 · A:	: 1-0 • N: 0-0				RICE (31-11)	
D/26/96 L D/16/99 W	14-42 20-12	Astrodome A	16,850 32,000	9/11/71	H: 1	4-5 • A: 23-21	15-6 • N: 2-0	62,000
	NC STAT	TE (1-1-1)		9/9/72 9/13/73	L W	13-14 24-6	A Astrodome	51,000 43,917
H: 0-1 • /	A: 1-0 • N	: 0-1-1 • Bowl:		9/14/74 9/13/75	W	21-0 7-24	A Astrodome	40,000 35,000
77/67 L 15/69 W	6-16 34-13	Astrodome A	52,483 31,000	11/27/76	W	42-20 51-21	A	32,212
iebonnet Bow '23/74 T	I (Houston A 31-31	strodome, Houston) N-Bowl	35,122	11/26/77 12/2/78	W	49-25	Astrodome	25,000 33,186
N	ORTH T	EXAS (8-7)		12/1/79 11/29/80	W L	63-0 7-35	A Astrodome	27,800 29,950
-	1: 3-3 • A:	: 5-3 • N: 0-1		11/28/81 11/27/82	W	40-3 28-21	A Astrodome	25,000 20,103
16/46 L 15/47 L	3-7 0-33	Public School A	3,500 10,000	9/1/83 12/1/84	W	45-14 38-26	A Astrodome	30,000 30,123
13/48 W 12/49 L	8-6 23-28	Public School A	3,000 10,000	11/30/85	W	24-20 13-14	A	16,492
11/50 L 80/51 W	13-16 20-14	Public School A	8,000 N/A	11/29/86 11/28/87	L W	45-21	Astrodome A	10,399 10,300
5/58 L	6-10	A	N/A	11/26/88 12/2/89	W	45-14 64-0	Astrodome A	16,923 22,700
2 4/59 L 9/60 W	6-7 41-16	Rice Stadium A	12,000 2,000	9/24/90 11/16/91	W	24-22 41-21	Astrodome A	24,130 22,800
1/75 L 1/80 W	0-28 24-20	Irving, Texas Astrodome	12,698 23,672	11/28/92	W	61-34	Astrodome	18,114
4/98 W /11 W	31-9 42-23	A	13,899	11/28/93 11/26/94	L L	7-37 13-31	A Astrodome	18,100 14,963
5/12 W	44-21	Robertson	25,476	12/2/95 9/4/99	W	18-17 28-3	A Robertson	28,400 31,784
/19 W	46-25	A	30,123	9/2/00 9/1/01	L (OT)	27-30 14-21	A Robertson	40,714 23,985
		ERN STATE (1-0)	8/31/02	W	24-10	Α	30,747
) W	55-7	: 0-0 • N: 0-0 Robertson	22,043	8/30/03 9/5/04	L	48-14 7-10	Robertson A	25,355 28,726
N	OTRE	DAME (0-1)		11/26/05 9/2/06	W	35-18 31-30	Robertson A	12,125 23,352
H: 0-0	· A: 0-0 ·	N: 0-0 • Bowl:	0-1	10/13/07 11/29/08	W	56-48 42-56	Robertson A	26,514 35,534
n Bowl (Da }	llas) 34-35	N-Bowl	72,000	11/28/09	W	73-14 31-34	Robertson	28,243
	ALIA CI	TATE (0-1)		10/16/10 10/27/11	W	73-34	A Robertson	26,342 32,112
	1: 0-0 · A:	: 0-1 • N: 0-Ó		9/29/12 9/21/13	W	35-14 31-26	N-Reliant N-Reliant	32,718 34,831
L	0-52	A	91,740	9/16/17 9/1/18	W	38-3 45-27	TDECU A	38,900 26,390
		OMA (1-3)	0.1					
H: U-U wl (El Pas	o, Texas)	N: 1-1 • Bowl:			H:	(U GE 0-0 • A:	RS (1-0) 1-0 • N: 0-0	
		N-Bowl	33,816				A A	
'04 L	14-40 13-63	A	84,280	10/26/13	W	49-14		52,200
04 L care Texas I 6 W	13-63 (ickoff (NRG : 33-23	Stadium, Houston) N	71,016		INT E	BONAV	/ENTURE (C	
04 L Care Texas I 6 W	13-63 (ickoff (NRG	Stadium, Houston)		SA	INT E	30NA\ 0-1 • A:)-2)
04 L care Texas I 6 W 9 L	13-63 (ickoff (NRG : 33-23 31-49	Stadium, Houston) N A	71,016 84,534		INT E	BONAV	/ENTURE (C	
O4 L care Texas I 6 W 9 L OKLA H	13-63 (ickoff (NRG ! 33-23 31-49 HOMA ! : 5-4-1 • J	Stadium, Houston) N A STATE (10-9 A: 5-5 • N: 0-0	71,016 84,534	SA	INT I	BONAV 0-1 • A: 14-20 14-29	/ENTURE ((0-1 · N: 0-0 A Public School OUIS (1-0))- 2)
OKLA H /51 W /51 W /51 W	13-63 (ickoff (NRG) 33-23 31-49 HOMA (: 5-4-1 • 1/ 31-7 10-7	STATE (10-9 A: 5-5 • N: 0-0 Rice Stadium	71,016 84,534 1-1)	5A 11/5/49 9/23/50	INT I	BONAV 0-1 • A: 14-20 14-29 INT LO	/ENTURE ((0-1 • N: 0-0 A Public School)- 2)
4 L are Texas I W L OKLA H V51 W 2 W V53 L	13-63 (ickoff (NRG: 33-23 31-49 HOMA: 5-4-1 • A	Stadium, Houston) N A STATE (10-9 A: 5-5 • N: 0-0 Rice Stadium	71,016 84,534 1-1)	11/5/49 9/23/50 11/24/49	INT I	BONAV 0-1 • A: 14-20 14-29 INT LO 0-0 • A: 35-0	/ENTURE ((0-1 • N: 0-0 A Public School DUIS (1-0) 1-0 • N: 0-0 A	5,000\ 14,000
OKLA H //51 W //51 W //53 L //55 W	13-63 Gickoff (NRG: 33-23 31-49 HOMA: 5-4-1 • 1 31-7 10-7 -14 14-7 21-13	STATE (10-9 A: 5-5 • N: 0-0 Rice Stadium A Rice Stadium A Rice Stadium	71,016 84,534 1-1) 12,500 15,000 25,000 24,000 27,000	11/5/49 9/23/50 11/24/49	SA H: W	BONAV 0-1 • A: 14-20 14-29 INT LC 0-0 • A: 35-0	/ENTURE (0 0-1 · N: 0-0 A Public School DUIS (1-0) 1-0 · N: 0-0 A	5,000\ 14,000 6,823
04 L care Texas k 6 W 9 L OKLA H 1/51 W 52 W 1/53 L 1/54 W 1/55 W 1/56 W 1/57 T	13-63 (ickoff (NRG: 33-23 31-49 HOMA: 5-4-1 • 1/ 31-7 10-7 7-14 14-7 21-13 13-0 6-6	STATE (10-9 A: 5-5 • N: 0-0 Rice Stadium A Rice Stadium A Rice Stadium A Rice Stadium A	71,016 84,534 1-1) 12,500 15,000 25,000 24,000 27,000 20,000	\$A\\\\\\\\\\\\\\\\\\\\\\\\\\\\\\\\\\\\	SA H: W	BONA\ 0-1 • A: 14-20 14-29 INT LC 0-0 • A: 35-0 DUSTO 4-1 • A: 6-28	VENTURE (0 0-1 · N: 0-0 A Public School DUIS (1-0) 1-0 · N: 0-0 A DN STATE (4 0-1 · N: 0-0 Public School	5,000\ 14,000 6,823 4-2)
OKLA H //51 W //52 W //53 L //54 W //55 W //56 W //57 T //58 L	13-63 33-23 31-49 HOMA : 5-4-1 - 1 31-7 10-7 7-14 14-7 21-13 13-0 6-6 0-7 12-19	STATE (10-9 A; 5-5-5 N: 0-0 Rice Stadium A	71,016 84,534 12,500 15,000 25,000 24,000 25,000 20,000 13,000 13,000	5A 11/5/49 9/23/50 11/24/49 SA 11/28/46 11/27/47 11/25/48	SA H: W M H(H: U	BONAV 0-1 • A: 14-20 14-29 INT LC 0-0 • A: 35-0 DUSTO 4-1 • A: 6-28 0-23 22-13	/ENTURE ((0-1 · N: 0-0 A Public School DUIS (1-0) 1-0 · N: 0-0 A DUIS (1-0) 1-0 · N: 0-0 Public School Public School Public School	5,000\ 14,000 6,823 4-2)
04 L care Texas I 6 W 6 D L OKLA H 4/51 W 6/52 W 7/53 L 6/56 W 6/57 T 8/58 L 6/56 W	13-63 33-23 31-49 HOMA 1 : 5-4-1 - J 31-7 10-7 7-14 14-7 21-13 13-0 6-6 0-7	STATE (10-9 A: 5-5 - N: 0-0 Rice Stadium A Rice Stadium A Rice Stadium A Rice Stadium Rice Stadium	71,016 84,534 1-1) 12,500 15,000 25,000 24,000 27,000 25,000 13,000 13,000	SAI 11/5/49 9/23/50 11/24/49 SA 11/28/46 11/27/47 11/25/48 9/12/87 8/31/96	SA H: W M H: U H: W W W	BONAV 0-1 • A: 14-20 14-29 INT LC 0-0 • A: 35-0 DUSTO 4-1 • A: 6-28 0-23 22-13 38-34 43-25	/ENTURE ((0-1 · N: 0-0 A Public School DUIS (1-0) 1-0 · N: 0-0 A DIN STATE (4 0-1 · N: 0-0 Public School A Public School Astrodome Robertson	5,000\ 14,000 6,823 4-2) 5,000 N/A N/A 21,705 14,110
04 L care Texas I 6 W 9 L OKLA H W/51 W 652 W W/7/53 L 7/54 W W/5/55 W W/5/56 W W/5/56 W W/5/60 W W/6/60 W W 6/66 W	13-63 33-33-33 31-49 HOMA: : 5-4-1 • L 31-7 10-7 -14 14-7 21-13 13-0 6-6 0-7 12-19 12-7 24-28 35-9	STATE (10-9 A: 5-5-5 N: 0-0 Rice Stadium A	71,016 84,534 1-1) 12,500 15,000 24,000 27,000 20,000 13,000 10,000 10,000 36,104	SA 11/5/49 9/23/50 11/24/49 SA 11/28/46 11/27/47 11/25/48 9/12/87 8/31/96 9/10/05	SA H: W M H(H: L W W W W	BONAV 0-1 • A: 14-20 14-29 INT L(0-0 • A: 35-0 OUSTO 4-1 • A: 6-28 0-23 22-13 38-34 43-25 31-10	/ENTURE ((0-1 · N: 0-0 Public School DUIS (1-0) 1-0 · N: 0-0 A NN STATE (4 0-1 · N: 0-0 Public School A Public School Astrodome Robertson Robertson	5,000\ 14,000 6,823 5,000 N/A N/A 21,705 14,110 15,649
04 L care Texas I 6 W 9 L OKLA H 1/51 W 52 W 1/53 L 1/54 W 1/55 W 1/55 W 1/58 L 1/59 L 1/59 L 1/66 W 1/66 W 1/66 W 1/66 W 1/66 W	13-63 (ickoff (NRG) 33-23 31-49 HOMA : 5-4-1 - N 10-7 7-14 14-7 21-13 13-0 6-6 0-7 12-19 12-7 24-28 35-9 17-21 18-24	STATE (10-9 A: 5-5-5 N: 0-0 Rice Stadium A A Astrodome A	71,016 84,534 1-1) 12,500 15,000 24,000 27,000 20,000 13,000 13,000 15,000 10,000 36,104 41,889 23,500	SA 11/5/49 9/23/50 11/24/49 SA 11/28/46 11/27/47 11/25/48 9/12/87 8/31/96 9/10/05	SA H: W M H: L W W W W W W	BONAV 0-1 • A: 14-20 14-29 INT L(0-0 • A: 35-0 OUSTO 4-1 • A: 6-28 0-23 22-13 38-34 43-25 31-10 DIEGO	/ENTURE ((0-1 · N: 0-0 A Public School DUIS (1-0) 1-0 · N: 0-0 A DIN STATE (4 0-1 · N: 0-0 Public School Arodome Arodome Robertson Robertson STATE (2-1	5,000\ 14,000 6,823 5,000 N/A N/A 21,705 14,110 15,649
OKLA H 4/51 W 7/53 L 5/5/5 W 7/53 L 5/5/5 W 8/58 L 1/66 W 2/66 W 2/66 U 1/66 W 1/66 W 1/66 W	13-63 (ikotoff (NR6): 33-23 31-49 HOMA: : 5-4-1 - J 31-7 10-7 7-14 14-7 21-13 13-0 6-6 0-7 12-19 12-7 12-19 12-7 12-19 12-7 13-9 13-9 13-9 13-9 14-8 35-9 17-21 18-24 17-26 28-12	STATE (10-9 A: 5-5-6 N: 0-0 Rice Stadium A A Rice A A A A A A A A A A A A A A A A A A A	71,016 84,534 1-1) 12,500 15,000 25,000 27,000 20,000 13,000 13,000 15,000 10,000 36,104 41,889 23,500 26,000 38,600	SA 11/5/49 9/23/50 11/24/49 SA 11/28/46 11/27/47 11/25/48 9/12/87 8/31/96 9/10/05	SA H: W M HC L W W W W W W W W W W W W W W W W W W	BONA\ 0-1 • A: 14-20 14-29 INT L(0-0 • A: 35-0 DUSTO 4-1 • A: 6-28 0-23 22-13 38-34 43-25 31-10 DIEGO 1-0 • A: 49-14	/ENTURE ((0-1 · N: 0-0 Public School DUIS (1-0) 1-0 · N: 0-0 A NN STATE (4 0-1 · N: 0-0 Public School A Public School Astrodome Robertson Robertson	5,000\ 14,000 6,823 -2) 5,000 N/A N/A 21,705 14,110 15,649
04 L care Texas i 6 W 9 L OKLA 4/51 W 52 W 7/53 L 5/54 W 6/57 T 8/59 L 6/66 W 2/66 W 2/66 U 7/0 L 8/67 U	13-63 (ikotoff (NRG): 33-23 31-49 HOMA: : 5-4-1 - J 31-7 10-7 7-14 14-7 21-13 13-0 6-6 0-7 12-19 12-19 12-19 12-1 18-24 17-20 28-12 0-35 34-25	STATE (10-9 A: 5-5 - N: 0-0 Rice Stadium A A Rice Stadium A A A Strodome A A Astrodome A A A	71,016 84,534 1-1) 12,500 15,000 24,000 27,000 20,000 13,000 13,000 10,000 36,104 41,889 23,500 26,000	SA 11/5/49 9/23/50 11/24/49 SA 11/28/46 11/25/48 9/12/87 8/31/96 9/10/05	SAN H: W W W W	BONAV 0-1 - A: 14-29 INT LC 0-0 - A: 35-0 DUSTO 4-1 - A: 6-28 0-23 22-13 38-34 43-25 31-10 DIEGO 1-0 - A: 49-14 14-9	/ENTURE (0 0-1 · N: 0-0 A Public School DUIS (1-0) 1-0 · N: 0-0 A N STATE (4 0-1 · N: 0-0 Public School Astrodome Robertson STATE (2-1 1-0 · N: 0-1	5,000\ 14,000 6,823 5,000 N/A N/A 21,705 14,110 15,649
04 L care Texas II 6 W 9 L OKLA 151 W 152 W 1753 L 154 W 1555 W 1556 W 1557 T 1560 W 1566 W 1566 W 1566 W 1570 L 1586 W 1587 L 1588 W 1588 U 1588 W 1588 U	13-63 (Gkoff (MGG) 33-23 31-49 HOMA 3: 5-4-1 -) 31-7 10-7 7-14 14-7 21-7 21-7 24-28 35-9 17-21 18-24 17-26 28-12 - 0-35 34-25 37-56	STATE (10-9 A: 5-5-5 N: 0-0 Rice Stadium A A Astrodome Astrodome A A A Astrodome Robertson A	71,016 84,534 1-1) 12,500 15,000 24,000 24,000 27,000 20,000 13,000 15,000 10,000 36,104 41,889 23,500 16,285 28,260 45,001	11/5/49 9/23/50 11/24/49 SA 11/28/46 11/27/47 11/25/48 9/10/05	SAN H: W W W W	BONAV 0-1 - A: 14-29 INT LC 0-0 - A: 35-0 DUSTO 4-1 - A: 6-28 0-23 22-13 38-34 43-25 31-10 DIEGO 1-0 - A: 49-14 14-9	/ENTURE ((0-1-N:0-0 A Public School DUIS (1-0) 1-0-N:0-0 A NN STATE (4 0-1-N:0-0 Public School Astrodome Robertson Robertson STATE (2-1 1-0-N:0-1 Rotrodome	5,000\ 14,000 6,823 6,823 6,823 6,823 6,823 1-2) 5,000 N/A N/A 21,705 14,110 15,649) 29,891
OKLA	13-63 (Gkoff (MRG 13-23) 31-49 (MRG 13-23) 31-49 (MRG 13-24) 31-7 (7-14 14-7 14-13) 13-0 (6-6 0-7 12-19 12-7 24-28 35-9 17-21 18-24 17-26 35-34 25-35 34-25 37-56 35-45	STATE (10-9 A STATE (10-9 A: 5-5- N: 0-0 Rice Stadium A A A Rice Stadium A A A Astrodome A A A Astrodome Robertson A A A A	71,016 84,534 1-1) 12,500 15,000 25,000 24,000 20,000 13,000 13,000 10,000 36,104 41,889 23,500 26,000 38,600 16,285 28,260	SA 11/5/49 9/23/50 11/24/49 SA 11/28/46 11/27/2 11/25/48 9/12/87 8/31/95 9/10/073 Las Vegas B 12/17/16	INT I H: L SA H: W MHG H: L W W W W W W W W W L L L L L L L L L	BONAV 0-1 - A: 14-20 14-29 INT L(0-0 - A: 35-0 DUSTO 4-1 - A: 6-28 0-23 22-13 38-34 43-25 31-10 DIEGO 1-0 - A: 49-14 14-9 14	/ENTURE (CO-1 · N: 0-0 A Public School DUIS (1-0) 1-0 · N: 0-0 A N STATE (4 O-1 · N: 0-0 Public School Astrodome Robertson STATE (2-1 1-0 · N: 0-1 Astrodome A	5,000\\ 14,000 6,823 5,000 N/A N/A 21,705 14,110 15,649) 29,891 37,489 29,286
OKLA	13-63 (ikotaf (NRC) 33-23 31-49 HOMA : 5-4-1 - 1 10-7 10-7 11-7 12-7 12-7 12-7 12-7 12-7 12-7 12-7 12-7 12-7 12-7 12-7 12-7 12-7 12-7 13-6 0-6 0-6 0-7 12-7 12-7 12-7 13-9 13	STATE (10-9 A: 5-5-5 N: 0-0 Rice Stadium A A Astrodome Astrodome A A A Astrodome Robertson A	71,016 84,534 1-1) 12,500 15,000 24,000 24,000 27,000 20,000 13,000 15,000 10,000 36,104 41,889 23,500 16,285 28,260 45,001	SA 11/5/49 9/23/50 11/24/49 SA 11/28/48 9/12/87 8/31/96 9/10/05 10/14/72 10/6/73 Las Vegas B 12/17/16	SAN H:	80NAN 0·1 • A: 14-20 14-29 INT LC 0-0 • A: 35-0 DUSTC 4-1 • A: 0-23 22-13 31-10 DIEGO 1-0 • A: 14-9 14-9 14-9 14-9 14-9 14-9 14-9 14-9	/ENTURE (0 0-1 · N: 0-0 A Public School DUIS (1-0) 1-0 · N: 0-0 A DIN STATE (4 0-1 · N: 0-0 Public School Astrodome Robertson Robertson STATE (2-1 1-0 · N: 0-1 Astrodome A N STATE (1-0) 0-0 · N: 0-0	5,000\ 14,000 6,823 6-2) 5,000 N/A N/A 21,705 14,110 15,649) 29,891 37,489 29,286
104 L	13-63 (Gkoff (MRG) 33-23 31-49 HOMA 1 : 5-4-1 · J 31-7 10-7 7-14 14-7 21-13 13-0 6-6 0-7 12-19 12-7 24-28-9 17-21 18-24 17-26 35-45 OREG(41: 0-1 · J A: 14-15 14-1	STATE (10-9 A: 5-5-5 N: 0-0 Rice Stadium A A Rice Stadium A A Rice Stadium A A Rice Stadium A Ri	71,016 84,534 1-1) 12,500 15,000 25,000 20,000 13,000 10,000 13,000 10,000 36,104 41,889 23,500 26,000 16,285 28,260 45,001 50,875	SA 11/5/49 9/23/50 11/24/49 SA 11/28/46 11/27/47 11/25/48 9/12/87 8/31/96 9/10/05 10/14/72 10/6/73 Las Vegas B 12/17/16	SAN H: W	80NAN 14-20 14-20 14-20 14-20 14-20 14-20 14-20 14-20 14-20 14-20 14-20 14-20 14-20 14-20 15-20 15-20 16-20	/ENTURE ((0-1-N:0-0	5,000\ 14,000 6,823 6,823 6,823 6,823 1-2) 5,000 N/A N/A 21,705 14,110 15,649) 29,891 37,489 29,286
04 L 153 V 154 V 155	13-63 (ickoff (MRG: 33-22) 33-23 31-49 HOMA: : 5-4-1 - J 31-7 10-7 7-14 14-7 14-7 13-0 6-6 0-7 12-9 12-9 17-21 18-24 17-26 18-24 17-26 28-12 0-35 37-56 37-56 37-56 37-56 OREGO	STATE (10-9 A: 5-5 - N: 0-0 Rice Stadium A A Strodome Astrodome Astrodome A A ON (0-3) 0-2 - N: 0-0	71,016 84,534 1-1) 12,500 15,000 25,000 24,000 20,000 13,000 13,000 10,000 36,104 41,889 23,500 26,000 38,600 16,285 28,260 45,001 50,875	SA 11/5/49 9/23/50 11/24/49 SA 11/28/49 11/27/47 11/25/48 9/12/87 8/31/96 9/10/05 10/14/72 10/6/73 Las Vegas B 12/17/16	SAN H: W W W W W W W W W W W W W W W W W W W	80NAN 0-1-A: 14-20 14-29 11-21 14-29 11-21 14-29 11-21 14-29 11-2-2 11-2-2 13-2 13-2 13-2 13-2 13-2	/ENTURE (0 0-1 · N: 0-0 A Public School DUIS (1-0) 1-0 · N: 0-0 A DISTATE (4 0-1 · N: 0-0 Public School Astrodome A N STATE (2-1 1-0 · N: 0-1 Astrodome A STATE (1-0) 0-0 · N: 0-0 Astrodome COLINA (1-2	5,000\\ 14,000\\ 6,823\\F-2\) 5,000\\N/A\\N/A\\21,705\\14,110\\15,649\\) 29,286\\ 31,754\\21\\
A	13-63 (ikotof (ikotof) (ikoto	STATE (10-9 A: 5-5-5 N: 0-0 Rice Stadium A A Reliant Stadium A Reliant Stadium A Reliant Stadium A	71,016 84,534 1-1) 12,500 15,000 25,000 24,000 27,000 13,000 13,000 15,000 15,000 36,104 41,889 23,500 26,000 38,600 45,001 50,875	SA 11/5/49 9/23/50 11/24/49 SA 11/28/46 11/27/47 11/25/48 9/12/87 8/31/96 9/10/05 10/14/72 10/6/73 Las Vegas B 12/17/16 10/2/71 SH: 9/21/73	SAN H: W W W W W W W W W W W W W W W W W W W	BONAN 0-1 - A: 14-20 14-29 114-29 114-29 114-29 114-29 114-29 114-29 10-0-6 135-0 10-0-A: 10-0-A: 10-4 11-0-A: 10-4 11-0-A: 10-14 10-14 10-14 10-15 10-16 10	/ENTURE ((0-1 · N: 0-0	5,000\ 14,000 6,823 6-2) 5,000\ N/A N/A 21,705 14,110 15,649) 29,891 37,489 29,286 31,754 2) 0-1 24,019
0	13-63 (Gkoff (NRG) 33-23 31-49 HOMA : 5-4-1 - J 31-7 10-7 -14 14-7 21-13 13-0 6-6 0-7 12-19 12-19 17-21 18-24 17-26 28-12 0-35 34-25 37-56 34-25 37-56 34-25 37-56 0-7 1-4 14-13 24-18 REGON	STATE (10-9 1: 5-5 - N: 0-0 Rice Stadium A A Astrodome A A STATE A Robertson A A STATE STATE C 1: 0-0 N: 0-0 STATE C 1: 0-0 N: 0-1	71,016 84,534 1-1) 12,500 15,000 25,000 24,000 27,000 13,000 13,000 10,000 36,104 41,889 23,500 26,000 45,001 50,875 28,260 45,001 50,875	SA 11/5/49 9/23/50 11/24/49 SA 11/28/46 11/27/87 8/31/96 9/10/05 10/14/72 10/6/73 Las Vegas B 12/17/16 SH:	SAN H: W W W W W W W W W W W W W W W W W W W	BONAN 0-1 - A: 14-20 14-29 11-21 14-29 11-21 14-29 11-2-2 14-29 11-2-2 13-2 13-2 13-2 13-2 13-2 13-2 13	/ENTURE (CO-1 · N: 0-0 A Public School DUIS (1-0) 1-0 · N: 0-0 A A DIN STATE (4 0-1 · N: 0-0 Public School Astrodome A N STATE (2-1 1-0 · N: 0-1 Astrodome A OUNCE (1-0) Astrodome A COLINA (1-2 N: 0-1 · Bowl: Astrodome A	5,000\\ 14,000\\ 6,823\\F-2\) 5,000\\N/A\\N/A\\21,705\\14,110\\15,649\\) 29,286\\ 31,754\\21\\
1/04 L 1/06 L 1/07 L 1/06 W 1/07 L	13-63 (Gkoff (NR6): 33-23 31-49 HOMA: : 5-4-1 - J. 31-7 10-7 -14 14-7 21-7 12-7 24-28 35-9 17-21 18-24 17-26 28-12 0-35 34-25 37-56 OREGO 14: 0-1 - A: 14-15 24-38 REGON 4: 20-0-29 23-12	STATE (10-9 1: 5-5 - N: 0-0 Rice Stadium A A Astrodome A A Astrodome A A Astrodome A A Astrodome Robertson A A STATE (2-1) Portland Rice Stadium Rice Stadium A Rice Stadium Rice Stadium Rice Stadium Rice Stadium Rice Stadium Rice Stadium	71,016 84,534 1-1) 12,500 15,000 25,000 24,000 13,000 13,000 13,000 15,000 36,104 41,889 23,500 26,000 38,600 16,285 28,260 45,001 50,875	SA 11/5/49 9/23/50 11/24/49 SA 11/28/46 11/27/47 11/25/48 9/12/87 8/12/87 8/12/87 8/12/87 10/6/73 Las Vegas B 12/17/16 10/2/71 SH: 9/21/73 10/5/74	SAN H: W W W W W W W W W W W W W W W W W W W	BONAN 0-1 - A: 14-20 14-29 1NT L(0-0 - A: 35-0 DUST(0-4-1 - A: 6-28 0-23 38-34 38-34 38-34 38-34 10-0-1-0-A: 14-9 14-9 14-9 10-34 10-34 10-34 10-5E 10-6-27	/ENTURE (CO-1 · N: 0-0 A Public School DUIS (1-0) 1-0 · N: 0-0 A A DIN STATE (4 0-1 · N: 0-0 Public School Astrodome A N STATE (2-1 1-0 · N: 0-1 Astrodome A OUNCE (1-0) Astrodome A COLINA (1-2 N: 0-1 · Bowl: Astrodome A	5,000 14,000 14,000 6,823 5,000 8,7/ 14,110 15,645 1 29,280 31,754 29,280 1 21,000 29,891 37,483 29,280 1 29,280 31,754
OKLA	13-63 (Gkoff (MRG) 33-23 31-49 HOMA : 5-4-1 • J 31-7 10-7 -14 14-7 12-7 12-7 12-7 12-7 12-7 12-7 12-7 12	STATE (10-9 A: 5-5 - N: 0-0 Rice Stadium A A Rice Stadium A A STATE (2-1) Portland	71,016 84,534 1-1) 12,500 15,000 25,000 24,000 27,000 13,000 13,000 13,000 10,000 36,104 41,889 23,500 44,001 50,875 26,000 45,001 50,875	SA 11/5/49 9/23/50 11/24/49 SA 11/28/46 11/27/1 11/25/48 9/12/87 8/31/96 9/10/05 10/14/72 10/6/73 Las Vegas B 12/17/16 10/2/71 SH: 9/21/73 10/5/74	SAN HE WWW WWW WWW WWW WWW WWW WWW WWW WWW	BONAN 0-1 - A: 14-20 14-29 INT L(0-0 - A: 35-0 INT L(0-0 - A: 4-1 - A: 6-28 0-23 38-34 43-25 31-10 DIEGO 1-0 - A: 14-9 14-9 14-9 10-34	VENTURE (CO-1-N:0-0 A Public School DUIS (1-0) 1-0-N:0-0 A N STATE (4-0) O-1-N:0-0 Public School Astrodome Robertson STATE (2-1 1-0-N:0-1 Astrodome A N STATE (1-0) O-0-N:0-0 Astrodome A COLINA (1-2 N:0-1-Bowl: Astrodome A	5,000\ 14,000 6,823 6,823 6,823 6,823 6,823 6,823 6,823 6,823 8,000 N/A N/A 21,705 14,110 15,649) 29,891 37,489 29,286 31,754 2) 0-1 24,019

SOUTHERN (2-0) H: 2-0 • A: 0-0 • N: 0-0

8/30/08 8/30/13

25,000 61,704

46,817

	SMU (21-13-1)							
			: 10-6• N: 0-1					
9/27/75 10/16/76	L W	16-26 29-6	Astrodome A	28,713 28,204				
10/15/77	L	23-37	Astrodome	30,744				
10/21/78 10/20/79	W	42-28 37-10	A Astrodome	64,871 43,409				
10/18/80	W	13-11	A	32,109				
10/17/81	L	22-38	Astrodome	36,892				
10/16/82 Played at	L Miraae B	14-20 Owl (Tokyo	A	31,817				
11/26/83	Ĺ	23-34	N	70,000				
10/20/84 10/19/85	W L	29-20 13-37	A Astrodome	28,361 21,761				
10/15/86	L	3-10	A	25,967				
10/21/89 10/20/90	W	95-21 44-17	Astrodome A	20,009				
10/20/90	W	49-20	Astrodome	23,250 17,339				
11/7/92	L	16-41	A	14,273				
10/16/93 10/15/94	T W	28-28 39-33	Astrodome A	15,973 11,400				
10/21/95	W	38-15	Astrodome	13,850				
9/30/00 11/19/05	W	17-15 24-29	Robertson	17,496				
11/11/06	W	37-27	Robertson A	20,350				
11/04/07	W	38-28	Robertson	22,774				
10/18/08 10/24/09	W	44-38 38-15	A Robertson	18,972 26,889				
10/23/10	W	45-20	A	20,741				
11/19/11 10/18/12	W	37-7 42-72	Robertson A	32,207 16,459				
11/29/13	w	34-0	Reliant	32,487				
11/28/14	W	35-9	A	15,446				
10/8/15 10/22/16	W	49-28 16-38	TDECU A	25,204 25,079				
10/7/17	W	35-22	TDECU	31,153				
11/3/18 10/24/19	L L	31-45 31-34	A T DECU	23,654				
10/24/17	-	31-34	IDECO	24,543				
			I MISS (5-9 1-5 • N: 0-0)				
11/9/57	W	27-12	Jackson	11,000				
11/9/96	W (30T)	56-49	Robertson	18,107				
11/15/97 11/7/98	L L	0-33 15-21	A Robertson	20,091 16,260				
10/28/00	ī	3-6	Robertson	17,565				
10/27/01 11/8/03	L	14-58 10-31	A Robertson	26,162				
10/7/04	L (OT)	29-35	A	20,377 28,625				
11/13/05	W	27-24	Robertson	15,119				
10/14/06 Conference	e IISA Chi	27-31 ampionshi _l	A n Game	32,317				
12/1/06	W	34-20	Robertson	31,818				
10/31/09 11/20/10	W L	50-43 41-59	Robertson	20,125 32,606				
		ampionship	o Game	32,000				
12/3/11	L	28-49	Robertson	32,413				
S			AUSTIN (1-	2)				
11/9/46			0-1 • N: 0-0					
	w	16-7		5.000				
11/8/47	Ĺ	16-7 14-25	Public School A	5,000 3,900				
				3,900 N/A				
11/8/47 11/6/48	S	14-25 13-21 YRACU	Public School A Public School JSE (1-1)	3,900 N/A				
11/8/47 11/6/48	: S:1-0 • 1	14-25 13-21 YRACU A: 0-0 • 1	Public School A Public School JSE (1-1) N: 0-1 • Bowl:	3,900 N/A				
11/8/47 11/6/48 H: 9/19/70	S: 1-0 · /	14-25 13-21 YRACU A: 0-0 • 1 42-15	Public School A Public School SE (1-1) N: 0-1 • Bowl: Astrodome	3,900 N/A				
11/8/47 11/6/48 H: 9/19/70	S: 1-0 · /	14-25 13-21 YRACU A: 0-0 • 1	Public School A Public School SE (1-1) N: 0-1 • Bowl: Astrodome	3,900 N/A				
11/8/47 11/6/48 H: 9/19/70 Liberty Bo	S: 1-0 • 1	14-25 13-21 YRACU A: 0-0 • 42-15 phis, Tenn. 17-30	Public School A Public School ISE (1-1) N: 0-1 • Bowl: Astrodome N-Bowl	3,900 N/A 0-1 40,439				
11/8/47 11/6/48 H: 9/19/70 Liberty Bo 12/27/96	S: 1-0 · / W www/ (Mem	14-25 13-21 YRACU A: 0-0 • 1 42-15 phis, Tenn. 17-30 TAMP 1-0 • A:	Public School A Public School ISE (1-1) N: 0-1 • Bowl: Astrodome N-Bowl A (1-0) 0-0 • N: 0-0	3,900 N/A 0-1 40,439 49,163				
11/8/47 11/6/48 H: 9/19/70 Liberty Bo	S: 1-0 • 1	14-25 13-21 YRACU A: 0-0 • 1 42-15 phis, Tenn. 17-30	Public School A Public School JSE (1-1) N: 0-1 • Bowl: Astrodome N-Bowl A (1-0)	3,900 N/A 0-1 40,439				
11/8/47 11/6/48 H: 9/19/70 Liberty Bo 12/27/96	S: 1-0 · / W owl (Mem	14-25 13-21 YRACU A: 0-0 • 42-15 phis, Tenn. 17-30 TAMP 1-0 • A: 48-9	Public School A Public School SE (1-1) N: 0-1 - Bowl: Astrodome N-Bowl A (1-0) 0-0 - N: 0-0 Astrodome 13-12)	3,900 N/A 0-1 40,439 49,163				
11/8/47 11/6/48 H: 9/19/70 Liberty Bo 12/27/96	S: 1-0 · J W owl (Mem	14-25 13-21 YRACU A: 0-0 • 1 42-15 phis, Tenn. 17-30 TAMP 1-0 • A: 48-9 TCU ('7-5 • A:	Public School A Public School ISE (1-1) N: 0-1 - Bowl: Astrodome N-Bowl A (1-0) 0-0 · N: 0-0 Astrodome 13-12) 6-6 · N: 0-1	3,900 N/A 0-1 40,439 49,163				
11/8/47 11/6/48 H: 9/19/70 Liberty Bo 12/27/96	S: 1-0 · / W owl (Mem	14-25 13-21 YRACU A: 0-0 • 42-15 phis, Tenn. 17-30 TAMP 1-0 • A: 48-9	Public School A Public School SE (1-1) N: 0-1 - Bowl: Astrodome N-Bowl A (1-0) 0-0 - N: 0-0 Astrodome 13-12)	3,900 N/A 0-1 40,439 49,163				
11/8/47 11/6/48 H: 9/19/70 Liberty Bo 12/27/96 10/29/66 10/29/77 11/4/78	L L S S S S S S S S	14-25 13-21 YRACU A: 0-0 • 42-15 phis, Tenn. 17-30 TAMP 1-0 • A: 48-9 TCU (7-5 • A: 49-21 42-14 63-6	Public School A Public School ISE (1-1) N: 0-1 - Bowl: Astrodome N-Bowl A (1-0) 0-0 - N: 0-0 Astrodome 13-12) Astrodome Astrodome Astrodome Astrodome Astrodome Astrodome Astrodome	3,900 N/A 0-1 40,439 49,163 42,061 18,263 17,853 30,011				
11/8/47 11/6/48 H: 9/19/70 Liberty 86 12/27/96 10/29/66 10/29/77 11/4/78 11/3/79	S: 1-0 • / W W ww/ (Mem L	14-25 13-21 YRACU A: 0-0 • 42-15 phis, Tenn. 17-30 TAMP 1-0 • A: 48-9 TCU (7-5 • A: 49-21 42-14 63-6 21-10	Public School A Public School SE (1-1) N: 0-1 - Bowl: Astrodome N-Bowl A (1-0) 0-0 - N: 0-0 Astrodome 13-12) Astrodome A Astrodome A	3,900 N/A 0-1 40,439 49,163 42,061 18,263 17,853 30,011 25,412				
11/8/47 11/6/48 H: 9/19/70 Liberty Be 12/27/96 10/29/66 10/29/77 11/4/78 11/3/79 11/1/80 10/31/81	S: 1-0 • / W W owl (Mem L H: W W W W W W W W	14-25 13-21 YRACU A: 0-0 • 1 42-15 phis, Tenn., 17-30 TAMP 1-0 • A: 48-9 TCU (7-5 • A: 49-21 42-14 63-6 21-10 37-5 20-16	Public School A Public School SE (1-1) N: 0-1 - Bowl: Astrodome N-Bowl A (1-0) 0-0 - N: 0-0 Astrodome 13-12) 6-6 - N: 0-1 Astrodome A Astrodome A Astrodome A Astrodome A	3,900 N/A 0-1 40,439 49,163 42,061 18,263 17,853 30,011 25,412 26,502 13,257				
11/8/47 11/6/48 H: 9/19/70 Liberty Bo 12/27/96 10/29/66 10/29/77 11/4/78 11/3/79 11/1/80 10/3/181 10/30/82	H: W W W W W W W W W	14-25 13-21 YRACU A: 0-0 - 1 42-15 pphis, Fenn., 17-30 TAMP 1-0 - A: 48-9 TCU (7-5 - A: 49-21 42-14 63-6 63-6 21-10 37-5 20-16 31-27	Public School A Public School SE (1-1) N: 0-1 - Bowl: Astrodome N-Bowl A (1-0) 0-0 - N: 0-0 Astrodome 13-12) 6-6 - N: 0-1 Astrodome A Astrodome A Astrodome A Astrodome A Astrodome	3,900 N/A 0-1 40,439 49,163 42,061 18,263 17,853 30,011 25,412 26,502 13,257 21,103				
11/8/47 11/6/48 H: 9/19/70 Liberty Ba 12/27/96 10/29/66 10/29/77 11/4/78 11/3/78 11/3/78 10/30/82 10/24/83	S: 1-0 • / W W owl (Mem L H: W W W W W W W W	14-25 13-21 YRACU A: 0-0 • 42-15 phis, Tenn. 17-30 TAMP 1-0 • A: 48-9 TCU (7-5 • A: 49-21 42-14 63-6 21-10 21-10 31-27 20-16 31-27 28-21	Public School A Public School SE (1-1) N: 0-1 - Bowl: Astrodome N-Bowl A (1-0) 0-0 - N: 0-0 Astrodome 13-12) 6-6 - N: 0-1 Astrodome A Astrodome A Astrodome A Astrodome A	3,900 N/A 0-1 40,439 49,163 42,061 18,263 30,011 25,412 26,502 13,257 21,103 16,810				
11/8/47 11/6/48 H: 9/19/70 Liberty 8a 12/27/96 10/29/66 10/29/77 11/4/78 11/3/79 11/1/80 10/31/81 11/3/84 11/3/84	L L S S 1-0 • W W W W W W W W W	14-25 13-21 YRACU A: 0-0 • 42-15 phis, Tenn. 17-30 TAMP 1-0 • A: 48-9 TCU (7-5 • A: 49-21 42-14 63-6 21-10 37-5 20-16 31-27 28-21 14-21 14-21 14-21 14-21 14-21 14-21 14-21 14-21 14-21 14-21	Public School A Public School SE (1-1) N: 0-1 - Bowl: Astrodome N-Bowl A (1-0) 0-0 - N: 0-0 Astrodome 13-12) 6-6 - N: 0-1 Astrodome A	3,900 N/A 0-1 40,439 49,163 42,061 18,263 17,853 30,011 25,412 26,502 13,257 21,103 16,810 20,102 19,854				
11/8/47 11/6/48 H: 9/19/70 Liberty Bo 12/27/96 10/29/66 10/29/77 11/4/78 11/3/79 11/1/80 10/31/81 10/30/82 10/24/84	#: L S S : 1-0 • / W W W W W W W W W W W W W W W W W W	14-25 13-21 YRACU A: 0-0 • 42-15 phis, Tenn. 17-30 TAMP 1-0 • A: 48-9 TCU (: 7-5 • A: 49-21 42-14 63-6 21-10 37-5 20-16 31-27 28-21 14-21	Public School A Public School SE (1-1) N: 0-1 - Bowl: Astrodome N-Bowl A (1-0) 0-0 - N: 0-0 Astrodome A Astrodome	3,900 N/A 0-1 40,439 49,163 42,061 18,263 17,853 30,011 25,412 26,502 13,257 21,103 16,810 20,102 19,854 10,125				
11/8/47 11/6/48 H: 9/19/70 Liberty 8a 12/27/96 10/29/66 10/30/76 10/30/76 11/4/78 11/3/79 11/4/78 11/3/79 11/4/86 10/31/81 11/2/85 11/1/86 10/31/87 11/2/85	L L S S S S S S S S	14-25 13-21 YRACU 4: 0-0 • 42-15 phis, Tenn, 17-30 TAMP 1-0 • A: 48-9 TCU (7-5 • A: 49-21 42-16 63-6 21-10 37-5 20-16 31-2 28-21 14-21 14-21 14-30 7-35 40-12	Public School A Public School SE (1-1) N: 0-1 · Bowl: Astrodome N-Bowl A (1-0) 0-0 · N: 0-0 Astrodome 13-12) 6-6 · N: 0-1 Astrodome A Astrodome	3,900 N/A 0-1 40,439 49,163 42,061 18,263 17,853 30,011 25,412 26,502 13,257 21,103 16,810 20,102 19,854 10,125 10,12				
11/8/47 11/6/48 H: 9/19/70 Liberty 8a 12/27/96 10/29/66 10/29/77 11/4/78 11/3/79 10/31/81 10/30/82 10/31/81 10/31/87 10/31/87 10/31/87 10/31/87	#: 1-0 - / W	14-25 13-21 YRAC • 1 42-05 • 1 42-15 · 1 17-30 TAMP 1-0 • A: 48-9 TCU (1 7-5 • A: 49-21 42-14 63-6 21-10 37-5 20-16 21-10 26-21 14-21 26-21 14-30 4-35 40-12 55-10	Public School A Public School SE (1-1) N: 0-1 - Bowl: Astrodome A	3,900 N/A 40,439 49,163 42,061 18,263 17,853 30,011 25,411 26,502 11,103 16,810 20,102 19,854 10,125 25,257 15,582 19,212				
11/8/47 11/6/48 H: 9/19/70 Liberty Bc 12/27/96 10/29/66 10/29/77 11/4/78 11/3/79 11/1/80 10/31/81 10/30/82 11/2/85 11/4/89 11/4/89 11/3/90 11/3/90	H: W W W W W W W W W W W W W W W W W W W	14-25 13-21 VA: 0-0 - 1 42-15 phis, Tenn. 17-30 TAMP 1-0 - A: 48-9 TCU (: 7-5 - A: 49-21 42-14 63-6 21-10 37-5 20-16 31-27 28-21 14-21 26-21 14-21 26-21 14-30 7-35 40-12 45-35 40-12 45-35 45-49	Public School A Public School SE (1-1) N: 0-1 - Bowl: Astrodome A	3,900 N/A 0-1 40,439 49,163 42,061 18,263 17,853 30,011 25,412 26,502 13,257 21,103 16,810 20,102 19,854 10,125 25,257 15,582 19,212 25,757 15,263 19,212 25,432				
11/8/47 11/6/48 H: 9/19/70 Liberty 8a 12/27/96 10/29/66 10/29/77 11/4/78 11/3/79 11/1/80 10/31/82 11/1/85 11/1/86 10/31/87 10/31/82 11/3/90 11/23/91 10/31/92	H: W W W W W W L L W W W W W W W W W W W	14-25 13-21 YRACU 42-0-0-1 42-15 17-30 TAMP 1-0-A: 48-9 TCU (** 7-5-A: 49-21 42-14 63-6 21-10 37-5 20-16 37-5 20-16 31-27 28-21 14-21 26-21 14-35 40-12 55-10 56-35 49-46	Public School A Public School SE (1-1) N: 0-1 - Bowl: Astrodome N-Bowl A (1-0) O-0 - N: 0-0 Astrodome A Strodome A Astrodome	3,900 N/A 40,439 49,163 42,061 18,263 17,853 30,011 25,412 26,502 13,257 21,103 16,810 20,102 19,854 10,125 25,725 15,582 19,212 25,725 26,432 15,126				
11/8/47 11/6/48 H: 9/19/70 Liberty Bc 12/27/96 10/29/66 10/29/77 11/4/78 11/3/79 11/1/80 10/31/81 10/30/82 11/2/85 11/4/89 11/4/89 11/3/90 11/3/90	H: W W W W W W W W W W W W W W W W W W W	14-25 13-21 VA: 0-0 - 1 42-15 phis, Tenn. 17-30 TAMP 1-0 - A: 48-9 TCU (: 7-5 - A: 49-21 42-14 63-6 21-10 37-5 20-16 31-27 28-21 14-21 26-21 14-21 26-21 14-30 7-35 40-12 45-35 40-12 45-35 45-49	Public School A Public School SE (1-1) N: 0-1 - Bowl: Astrodome A	3,900 N/A 0-1 40,439 49,163 42,061 18,263 17,853 30,011 25,412 26,502 13,257 21,103 16,810 20,102 19,834 10,125 25,257 15,582 19,212 25,758 26,432 15,126 19,603				
11/8/47 11/6/48 H: 9/19/70 Liberty 8a 12/27/96 10/29/66 10/29/77 11/4/78 11/3/99 11/3/85 11/3/85 11/3/86 11/3/99 11/2/85 11/4/89 11/3/91 11/3/91 11/3/91 11/3/91 11/3/91 11/3/91 11/3/91 10/31/92 10/31/93 10/22/94	H: W W W W W L L L W W W L L L L L L L L	14-25 13-21 YRACU A: 0-0 - 42-15 phis, Tenn, 17-30 TAMP 1-0 - A: 48-9 TCU (7-5 - A: 49-21 42-14 63-6 21-10 37-5 20-16 31-27 28-21 14-21 14-21 14-35 40-12 55-10 56-35 45-49 49-46 10-28 10-31 121-31	Public School A Public School SE (1-1) N: 0-1 · Bowl: Astrodome N-Bowl A (1-0) 0-0 · N: 0-0 Astrodome A	3,900 N/A 40,439 49,163 42,061 18,263 17,853 30,851 30,551 25,412 26,502 13,257 21,103 16,810 20,102 19,854 10,125 25,257 25,258 19,212 25,258 19,212 25,258 19,616 14,933 34,684				
11/8/47 11/6/48 H: 9/19/70 Liberty Ba 12/27/96 10/29/66 10/29/77 11/4/78 11/3/79 11/1/80 10/31/81 10/30/82 10/31/81 10/31/87 10/29/88 11/3/90 11/3/90 11/3/90 11/3/90 11/3/90 10/31/92 10/30/93 10/31/92	H: W W W W L L W W L L W W L L L	14-25 13-21 YAR COO - I 42-15 phis, Tenn. 17-30 TAMP 1-0 - A: 48-9 TCU (17-5 - A: 49-21 42-14 63-6 21-10 37-5 20-16 31-27 28-21 14-21 26-21 14-21 26-21 14-30 7-35 40-12 45-4 49-4 49-4 10-37-5 28-1 20-16 31-27 28-21 14-21 26-21 14-30 7-35 40-12 14-30	Public School A Public School SE (1-1) N: 0-1 - Bowl: Astrodome A Astrodome	3,900 N/A 40,439 49,163 49,163 17,853 30,011 25,412 26,502 13,257 21,103 16,810 20,102 19,854 10,212 25,257 15,582 19,212 25,257 15,264 19,212 25,432 19,212 19				
11/8/47 11/6/48 H: 9/19/70 Liberty Bc 12/27/96 10/29/66 10/29/77 11/4/78 11/3/79 11/1/80 10/31/81 10/30/82 11/3/99 11/3/91 10/31/92 10/24/84 11/23/91 10/31/92 10/30/93 10/30/93 10/30/93 10/30/93 10/30/93 10/30/93 10/30/93 10/30/93 10/30/93 10/30/93	H: U W W W W W L L U W W W L L L L L L L L	14-25 13-21 VA: 0-0 - 1 42-15 phis, Tenn. 17-30 TAMP 1-0 - A: 48-9 TCU (*7-5 - A: 49-21 42-14 63-6 21-10 20-16 31-27 28-21 14-21 14-21 26-21 14-21 14-35 49-49 49-46 10-31 21-31 17-34 17-34 17-34 17-34	Public School A Public School SE (1-1) N: 0-1 - Bowl: Astrodome A Astrodome A Robertson	3,900 N/A 40,439 49,163 42,061 18,263 17,853 30,011 25,412 26,502 13,257 21,103 16,810 20,102 19,834 10,125 25,257 15,582 19,212 25,755 26,432 15,126 19,606 14,933 34,684 34,684 34,688 24,088 21,136				
11/8/47 11/6/48 H: 9/19/70 Liberty 8a 12/27/96 10/29/66 10/29/77 11/4/78 11/3/79 11/1/80 10/31/81 10/30/82 10/24/83 11/1/85 11/1/85 11/1/85 11/1/85 11/1/85 11/1/85 11/1/85 11/1/85 11/1/85 11/1/85 11/1/85 11/2/84 11/2/85 11/2/85 11/2/85 11/2/85 11/2/85 11/2/85 11/2/85 10/31/92 10/30/93 10/22/94 10/5/02 10/5/02	H: W W W W L L L L L L L L L L L L L L L	14-25 13-21 YRACU 4: 0-0 - 42-15 phis, Tenn, 17-30 TAMP 1-0 - A: 48-9 TCU (' 7-5 - A: 49-21 49-21 49-21 21-31 26-21 14-21 26-21 14-35 40-12 55-10 56-35 49-49 49-49 49-40 10-28 10-31 17-34	Public School A Public School SE (1-1) N: 0-1 - Bowl: Astrodome N-Bowl A (1-0) O-0 - N: 0-0 Astrodome Astrodome A Robertson A Robertson A Robertson A Robertson	3,900 N/A 40,439 49,163 42,061 18,263 17,853 30,011 25,412 26,502 13,257 12,103 16,810 20,102 19,854 10,125 25,725 26,432 19,212 25,725 26,484 19,163 14,933 34,684 19,708 24,088				
11/8/47 11/6/48 H: 9/19/70 Liberty 8a 12/27/96 10/29/66 10/29/77 11/4/78 11/3/79 11/1/80 10/31/81 10/30/82 10/24/83 11/1/85 11/1/85 11/1/85 11/1/85 11/1/85 11/1/85 11/1/85 11/1/85 11/1/85 11/1/85 11/1/85 11/2/84 11/2/85 11/2/85 11/2/85 11/2/85 11/2/85 11/2/85 11/2/85 10/31/92 10/30/93 10/22/94 10/5/02 10/5/02	H: W W W W L L L L L L L L L L L L L L L	14-25 13-21 YRAC 4: 0-0 - 1 42-15 17-30 TAMP 1-0 - A: 48-9 TCU (17-5 - A: 49-21 42-14 63-6 21-10 37-5 20-16 21-10 26-21 14-21 26-21 14-21 26-21 14-35 40-12 55-10 56-35 45-49 49-46 10-28 10-31 21-31 21-31 21-31 21-31 21-31 21-31 21-34 25-34	Public School A Public School SE (1-1) N: 0-1 - Bowl: Astrodome N-Bowl A (1-0) O-0 - N: 0-0 Astrodome Astrodome A Robertson A Robertson A Robertson A Robertson	3,900 N/A 40,439 49,163 42,061 18,263 17,853 30,011 25,412 26,502 13,257 21,103 16,810 20,102 19,834 10,125 25,257 15,582 19,212 25,755 26,432 15,126 19,606 14,933 34,684 34,684 34,688 24,088 21,136				

11/30/19 10/24/20

22,824 3,600

TDECU A

PENN STATE (1-2) H: 0-1 • A: 0-1 • N: 1-0 L 7-24 Rice Stadium L 14-31 A

TicketCity Bowl (Cotton Bowl, Dallas)
1/1/12 W 30-14 N-

2021 SEASON

COACHING STAFF

THE COUGARS

SEASON REVIEW

SERIES HISTORY

TEMPLE (6-1) H: 3-1 • A: 3-0 • N: 0-0							
11/14/87	W	37-7	A	12,780			
9/30/89	W	65-7	Astrodome	15,121			
9/7/13	W	22-13	Α	27,328			
10/17/14	W	31-10	TDECU	21,471			
American A	thletic	Conference	Championship Gam	ie .			
12/5/15	W	24-13	TĎECU (1)	35,721			
9/30/17	W	20-13	A	24,024			
11/10/18	L	49-59	TDECU	30,862			

TENNESSEE (1-2) H: 1-0 • A: 0-2 • N: 0-0						
/5/53	W	33-19	Rice Stadium	23,000		
/23/65	L	8-17	Α	34,504		
26/98		7-47	A	106 417		

	TEN	NESSEI : 1-0 • A:	E TECH (1- 0-0 • N: 0-0	0)
9/5/15	W	52-24	TDECU	30,479

TEXAS (7-16-2)				
	H: 3	-7-1 • A:	4-9-1 • N: 0-0	
10/3/53	L	7-28	A	30,000
9/21/68	T	20-20	Α	66,397
11/6/76	W	30-0	Α	77,809
11/5/77	L	21-35	Rice Stadium	72,124
11/11/78	W	10-7	Α	83,053
11/10/79	L	13-21	Astrodome	55,155
11/8/80	L	13-15	Α	79,154
11/7/81	T	14-14	Astrodome	52,589
11/6/82	L	0-50	A	76,657
11/5/83	L	3-9	Astrodome	47,103
11/10/84	W	29-15	A	80,348
11/9/85	L	24-34	Astrodome	35,821
11/8/86	L	10-30	Α	60,650
11/7/87	W	60-40	Astrodome	36,274
11/5/88	W	66-15	A	69,600
11/11/89	W	47-9	Astrodome	45,586
11/10/90	L	24-45	A	82,547
11/9/91	W	23-14	Astrodome	47,911
10/24/92	L	38-45	Α	66,038
11/4/93	L	16-34	Astrodome	26,163
11/12/94	L	13-48	A	56,654
11/11/95	L	20-52	Astrodome	32,520
9/23/00	L	0-48	Α	81,592
9/22/01	L	26-53	Robertson	31,784
9/21/02	L	11-41	A	82,936

TEXAS A&M	(12-19-3)
U. 11.5.1 . A. 1.	14-2 . 10-0-0

9/20/52	L	13-21	Rice Stadium	54,000
9/26/53	T	14-14	A	35,000
10/9/54	W	10-7	Rice Stadium	42,000
10/1/55	L	3-21	A	26,000
10/13/56	T	14-14	Rice Stadium	67,009
10/12/57	L	6-28	A	33,000
9/27/58	W	39-14	Rice Stadium	65,131
10/10/59	L	6-28	A	25,000
10/8/60	W	17-0	Rice Stadium	42,000
9/23/61	T	7-7	A	22,000
9/29/62	W	6-3	Rice Stadium	51,000
10/12/63	L	13-23	A	18,500
9/25/64	W	10-0	Robertson	30,000
10/9/65	L	7-10	A	35,000
9/25/76	W	21-10	Rice Stadium	70,001
12/3/77	L	7-27	A	51,790
10/14/78	W	33-0	Astrodome	52,156
10/13/79	W	17-14	A	59,545
10/11/80	W	17-13	Astrodome	46,302
10/10/81	L	6-7	A	66,569
10/9/82	W	24-20	Astrodome	46,302
10/8/83	L	7-30	A	57,622
10/13/84	W	9-7	Astrodome	34,103
10/12/85	L	16-43	A	55,711
10/11/86	L	7-19	Astrodome	28,277
10/10/87	L	17-22	A	64,415
10/8/88	L	16-30	Astrodome	42,361
10/14/89	L	13-17	A	66,423
10/13/90	W	36-31	Astrodome	45,141
10/26/91	L	18-27	A	65,812
11/12/92	L	30-38	Astrodome	38,644
10/9/93	L	10-34	A	60,575
10/8/94	L	7-38	Astrodome	40,184
10/28/95	L	7-31	A	58,277

TEXAS A&M-COMMERCE (1-2)

	- 11	O I 'A.	1 1 1 1 1 1 1 0 0	
10/19/46	L	14-20	A	6,000
10/18/47	L	7-33	Public School	6,000
10/16/48	W	18-7	A	N/A

TEXAS A&M-KINGSVILLE (2-1) H: 1-0 • A: 1-1 • N: 0-0 /12/46 W 34-0 A 6,5 /11/47 L 0-13 A 7,0

9/18/48	W	14-0	Public School	8,000
_				
1			THERN (2-0))
	H	2-0 • A	: 0-0 • N: 0-0	
11/24/07	1A/	FO 6	Dohoutson	12 120

TEXAS STATE (3-4) H: 2-2 • A: 1-2 • N: 0-0				
11/22/46	L	7-21	A	N/A
11/22/47	L	0-2	Public School	N/A
11/20/48	L	0-3	A	N/A
9/4/10	W	68-28	Robertson	32,119
9/1/12	L	13-30	Robertson	32,207
9/12/15	W	59-14	TDECU	35,257
9/24/16	W	64-3	A	33,133
	TEV	AC TE	·II /40 43 4	

TEXAS TECH (18-13-1)

	H: 10-4-1 • A: 8-7 • N: 0-2							
0/6/51	W	6-0	Rice Stadium	15,000				
1/1/52	W	20-7	Α	18,000				
1/21/53	L	21-41	Rice Stadium	15,000				
1/20/54	L	14-61	A	14,000				
0/22/55	W	7-0	Rice Stadium	28,000				
1/24/56	W	20-7	Α	15,000				
1/29/58	W	22-17	Rice Stadium	7,500				
1/14/59	L	0-27	Α	20,000				
1/20/76	W	27-19	Α	45,102				
1/19/77	W	45-7	Astrodome	43,989				
1/25/78	L	21-22	Α	36,691				
1/23/79	W	14-10	Astrodome	25,637				
1/22/80	W	34-7	A	36,386				
1/21/81	W	15-7	Astrodome	25,169				
1/20/82	W	24-7	Α	33,548				
1/19/83	W	43-41	Astrodome	20,153				
1/24/84	W	24-17	Α	27,373				
1/23/85	W	17-16	Astrodome	14,280				
1/22/86	L	7-34	A	10,399				
1/21/87	T	10-10	Astrodome	19,295				
1/19/88	W	30-29	Α	29,204				
1/25/89	W	40-24	Astrodome	30,097				
/13/90	W	51-35	Α	36,794				
1/30/91	L	46-52	Astrodome	18,114				
1/21/92	L	35-44	A	27,887				
1/20/93	L	7-58	San Antonio	28,652				
1/19/94	L	0-34	San Antonio	20,286				
1/25/95	L	26-38	Astrodome	15,220				
/26/09	W	29-28	Robertson	32,114				
1/27/10	L	20-35	A	53,461				
/23/17	L	24-27	TDECU	36,383				
/15/18	L	49-63	A	53,484				
		TRINI	TY (2-3)					

	H: 2-1 • A: 0-2 • N: 0-0						
10/23/47	L	0-20	Public School	4,500			
10/23/48	L	7-15	A	N/A			
11/19/49	W	28-21	Public School	7,500			
10/7/50	L	16-20	A	1,456			
9/12/64	W	34-7	Rice Stadium	13,000			

TULANE (18-7)

H:1	10-3	· A: 6-4 ·	N: 2-0 • Bowl	: 1-0
9/14/68	W	54-7	Astrodome	36,415
			trodome, Houston)	
12/29/73	W	47-7	N-Bowl	44,358
11/2/96	W	20-17	A	14,474
11/22/97	L	10-44	Astrodome	26,978
11/21/98	L	20-48	A	26,978
11/6/99	W	36-31	Robertson	16,008
11/4/00	L	23-41	A	16,785
9/7/02	L	13-34	Robertson	16,307
10/11/03	W	45-42	Α	27,420
10/30/04	W	24-3	Robertson	17,204
Played at C	ajun Fi	eld in Lafay	ette, La. (Hurricane	Rita)
10/8/05	W	35-14	N	15,454
9/9/06	W	45-7	Robertson	16,506
9/15/07	W	34-10	A	21,311
11/8/08	W	42-14	Robertson	23,552
10/17/09	W	44-16	Α	22,891
9/25/10	W	42-23	Robertston	32,007
11/10/11	W	73-17	Α	17,657
11/24/12	W	40-17	Robertson	25,402
11/8/14	L	24-31	TDECU	32,205
10/16/15	W	42-7	Α	21,522
11/12/16	W	30-18	TDECU	36,552
11/18/17	L	17-20	A	19,026
11/15/18	W	48-17	TDECU	24,209
9/19/19	L	31-38	A	21,032
10/8/20	W	49-31	TDECU	8,164
			(== ==)	

TULSA (25-19) H: 15-9 • A: 10-10 • N: 0-0

12/2/50	L	21-28	Rice Stadium	10,000
10/13/51	L	27-46	Α	15,000
10/11/52	W	33-7	Rice Stadium	31,000
11/7/53	L	21-23	A	10,000
11/6/54	W	20-7	Rice Stadium	15,400
11/5/55	L	14-7	Α	12,059
11/10/56	W	14-0	Rice Stadium	20,000
11/23/57	W	13-7	Α	13,486
11/1/58	L	20-25	Rice Stadium	26,000
10/31/59	W	22-13	A	12,034
11/26/60	L	16-26	Rice Stadium	7,000
11/11/61	W	14-2	Α	10,278
11/10/62	W	35-31	Rice Stadium	15,000
11/16/63	L	21-22	Α	5,662
10/10/64	L	23-31	Rice Stadium	15,000
9/11/65	L	0-14	Astrodome	37,000
11/5/66	W	73-14	Astrodome	42,061
11/25/67	L	13-22	Α	26,300
11/23/68	W	100-6	Astrodome	34,098
11/8/69	W	47-14	Α	17,750
10/31/70	W	21-9	Astrodome	34,119
9/23/72	W	21-0	A	23,200

35-16	Astrodome	21,500
14-30	A	15,500
42-30	Astrodome	12,127
24-31	A	28,156
14-24	Astrodome	12,445
82-28	Astrodome	14,068
25-28	A	33,619
38-24	Astrodome	15,138
30-23	A	15,580
27-10	Robertson	22,452
56-7	A	25,428
70-30	Robertson	20,855
46-45	A	20,243
25-28	Robertson	30,046
48-16	A	29,015
7-41	Robertson	25,827
38-28	TDECU	23,572
38-24	A	17,146
38-31	TDECU	38,221
17-45	A	19,198
41-26	TDECU	29,823
24-14	A	16,120
	(= -)	
	HAD	HAD (F. 4)

UAB (5-4) H: 3-1 • A: 2-3 • N: 0-0				
9/25/99	L	10-29	A	28,572
11/17/01	L	21-43	Robertson	11,647
10/12/02	L	34-51	A	13,897
11/29/03	W	56-28	Robertson	15,120
11/13/04	L	7-20	A	13,240
10/20/07	W	49-10	A	11,588
10/8/08	W	45-20	Robertson	18,526
11/5/11	W	56-13	A	13,909
10/13/12	W	39-17	Robertson	25,242

UCF (3-7)				
	Н		1-4 • N: 0-0	
11/5/05	L	29-31	A	32,635
10/28/06	W	51-31	Robertson	13,242
11/14/09	L	32-37	A	34,437
11/5/10	L	33-40	Robertson	32,008
11/9/13	L	14-19	A	44,665
10/2/14	L	12-17	TDECU	26,685
10/24/15	W	59-10	A	28,350
10/29/16	W	31-24	TDECU	35,846
11/2/19	L	29-44	A	41,361
10/31/20	L	21-44	TDECU	8,630

UCLA (3-4) H: 1-1 • A: 1-3 • N: 0-0				
W	17-13	Astrodome	38,131	
W	24-16	A (LA Coliseum)	40,008	
L	10-66	A (Rose Bowl)	38,004	
L	24-42	Robertson	19,540	
L	13-31	A (Rose Bowl)	54,407	
W	38-34	Robertson	31,144	
L	6-27	A (Rose Bowl)	53,723	
	W W L L	H: 1-1 • A W 17-13 W 24-16 L 10-66 L 24-42 L 13-31 W 38-34	H: 1-1 • A: 1-3 • N: 0-0 W 17-13 Astrodome W 24-16 A (LA Coliseum) L 10-66 A (Rose Bowl) L 24-42 Robertson L 13-31 A (Rose Bowl) W 38-34 Robertson	

	H		IN (2-1) :1-1 • N:0-0	
11/21/15	L	17-20	A (Hartford, Conn.)	26,879
9/29/16	W	42-14	TDECU	40,873
10/19/19	W	24-17	A (Hartford, Conn.)	19,760

UNLV (3-0)

	- 11	. Z U ' A.	1 0 - 14. 0 0	
9/2/89	W	69-0	A	22,416
9/8/90	W	37-9	Astrodome	20,138
9/20/14	W	47-14	TDECU	23,408
	H	: 0-1 • A:	(0-3) 0-2 • N: 0-0	
9/4/93	L	7-49	A	49,438
9/16/95		10-45	A	50 279

/21/96	L	9-29	Astrodome	21,033		
USF (5-2) H: 3-1 • A: 2-1 • N: 0-0						
1/3/01	L	6-45	A	32,711		
1/23/02	L	14-32	Robertson	12,856		
0/31/13	W	35-23	Reliant	22,707		
1/1/14	W	27-3	A	29,782		
0/28/17	W	28-24	A	32,316		
0/27/18	W	57-36	TDECU	31,631		
1/14/20	W	56-21	TDECU	8,266		

UTAH (4-0) H: 3-0 • A: 1-0 • N: 0-0				
12/3/66	W	34-14	Astrodome	35,257
11/27/71	W	42-16	Astrodome	26,618
9/24/77	W	34-16	A	26,232
9/23/78	W	42-25	Astrodome	30,000
			()	

		STATE (1-0) A: 0-0 • N: 0-0	
W	35-7	Astrodome	27,462
	UTI	EP (5-4)	

	H:		P (5-4) 6-4 • N: 0-0	
10/26/46	L	7-21	A	7,500
9/25/48	L	7-35	A	6,000
9/16/05	L (20T)	41-44	A	45,558
10/21/06	W	34-17	Robertson	18,154
10/27/07	W	34-31	A	35,116
11/22/08	W	42-37	Robertson	18,134

9/26/81

10/3/09 9/10/10	L W	41-58 54-24	A Robertson	26,793 32,119
9/29/11	W	49-42	A	24,111
10/27/12	W	45-35	Robertson	27,433

	Н	UTSA `:0-1 • A:	(1-1) 1-0 • N: 0-0	
9/28/13	W	59-28	A	32,487
TDECU State 8/29/14	dium in L	augural gam 7-27	e TDECU	40,755

	VANDEKBILI (1-1) H: 1-0 • A: 0-0 • N: 0-1 • Bowl: 0-1					
BBVA Comp	ass Bo	wl (Legion F	ield, Birmingham,	. Ala.)		
1/4/14	L	24-41	N-Bowl	42,7		
10/31/15	W	34-0	TDECU	29,56		

VILLANOVA (5-1) H: 4-1 • A: 1-0 • N: 0-0					
10/27/51	L	27-33	Rice Stadium	N/A	
10/22/54	W	28-7	A	57,817	
11/19/55	W	26-14	Rice Stadium	12,000	
11/17/56	W	26-13	Rice Stadium	15,000	
10/15/71	W	42-9	Astrodome	26,709	
10/19/74	W	35-0	Astrodome	24,525	

'			「ECH (3-1-1 -0-1 • N: 0-0)
11/13/71	W	56-29	Astrodome	28,105
10/7/72	T	27-27	A	26,000
10/12/73	W	54-27	Astrodome	27,103
9/28/74	W	49-12	A	30,000
11/8/75	L	28-34	Astrodome	17,350

9/29/67	W	50-6	Astrodome	41,769
11/21/70	W	26-2	Astrodome	28,569

			0-1 · N: 0-0	
9/22/84	L	7-35	A	59,534
9/21/85	L	12-29	Astrodome	20,522
1A/	лсц	INCTO	N CTATE /1	-21

H: 1-1 • A: 0-0 • N: 0-2 • Bowl: 0-1					
11/26/59	ī	18-31	Rice Stadium	6,000	
9/23/66	W	21-7	Astrodome	36,104	
Eagle Aloh	a Bowl	(Honolulu)			
12/25/88	L	22-24	N (1)	35,132	
AdvoCare 1	exas Ki	ckoff (NRG.	Stadium, Houston)		
9/13/19	L	24-31	N (2)	40,523	

WEST TEXAS A&M (4-1) H: 3-0 • A: 1-1 • N: 0-0				
9/27/46	W	14-12	A	4,000
10/30/48	L	13-28	A	5,000
10/15/49	W	14-13	Public School	6,000
10/9/76	W	50-7	Astrodome	23,498
9/29/79	W	49-10	Astrodome	27,080

WICHITA STATE (6-3) H: 2-1 • A: 4-2 • N: 0-0					
10/1/49	W	28-6	Public School	8,000	
10/28/50	W	46-6	A	10,000	
11/3/51	L	14-19	A	6,000	
10/30/54	L	7-9	A	16,115	
10/29/55	L	7-21	Rice Stadium	18,000	
11/3/56	W	41-16	A	11,193	
11/16/57	W	27-6	A	6,000	
10/11/58	W	44-0	Rice Stadium	25,000	
11/7/59	W	28-13	A	12,000	

11/7/59	W	28-13	Α	12,000		
WILLIAM AND MARY (1-1)						
H: 1-1 • A: 0-0 • N: 0-0						
9/17/49	L	13-14	Public School	20,000		
11/18/50	W	36-18	Rice Stadium	25,000		
WYOMING (6-1)						

H: 6-0 • A: 0-1 • N: 0-0				
12/6/52	W	20-0	Rice Stadium	23,000
12/3/55	W	26-14	Rice Stadium	10,000
11/22/69	W	41-14	Astrodome	35,389
11/14/70	W	28-0	Astrodome	26,987
11/24/73	W	35-0	Astrodome	18,441
10/17/87	L	35-37	A	18,011
11/12/88	W	34-10	Astrodome	28,947



* — Indicates conference game
Far left rankings indicate Houston's Associated Press ranking
AP rankings from 1936-present
Home games listed in **Bold**

JEWELL WALLACE 1946-47 • 7-14

1946	4-6	1-4	ו כר'
1240	- U		LJL

Sept. 21	L	7-13	Louisiana-Lafayette	11,000		
Sept. 27	W	14-12	at West Texas State	4,000		
Oct. 5	W	32-7	at Fort Hood	N/A		
Oct. 12	W	34-0	Texas A&I	6,500		
Oct. 19	L	14-20	* at East Texas State	6,000		
Oct. 26	L	7-21	at UTEP	7,500		
Nov. 9	W	16-7	* Stephen F. Austin	5,000		
Nov. 16	L	3-7	* North Texas	3,500		
Nov. 22	L	7-21	* at Texas State	N/A		
Nov. 28	L	6-28	* Sam Houston State	5,000		
Home games played at Public School Stadium						

1947 (3-8 • 0-6 LSC)

Sept. 20	W	19-7	Centenary	7,000		
Sept. 27	W	14-13	McMurray College	5,000		
Oct. 4	W	35-12	Daniel Baker	4,000		
Oct. 11	L	0-13	at Texas A&I	7,000		
Oct. 18	L	7-33	* East Texas State	6,000		
Oct. 25	L	0-20	* Trinity	4,500		
Nov. 1	L	7-33	vs. Hardin-Simmons (C)	8,000		
Nov. 8	L	14-25	* at Stephen F. Austin	3,900		
Nov. 15	L	0-33	* at North Texas	10,000		
Nov. 22	L	0-2	* Texas State	N/A		
Nov. 27	L	0-23	* at Sam Houston State	N/A		
Home games played at Public School Stadium; C—Corpus Christi						

CLYDE LEE

1948-54 • 37-32-2

1 Missouri Valley Conference championship 1 Bowl Win • 1 Bowl game

1948 (5-6 · 3-3 LSC)

Sept. 18	W	14-0	Texas A&I	8,000
Sept. 25	L	7-35	at UTEP	6,000
0ct. 2	L	7-21	at Louisiana-Lafayette	N/A
Oct. 9	W	40-33	Louisiana Tech	5,000
Oct. 16	W	18-7	* at East Texas State	N/A
Oct. 23	L	7-15	* at Trinity	N/A
Oct. 30	L	13-28	at West Texas State	5,000
Nov. 6	L	13-21	* Stephen F. Austin	N/A
Nov. 13	W	8-6	* North Texas State	3,000
Nov. 20	L	0-3	* at Texas State	N/A
Nov. 25	W	22-13	* Sam Houston State	N/A
AII	home	aames ni	laved at Public School Stadium	

1949 (5-4-1 • 1-2 GCC)

	Sept. 17	L	13-14	William & Mary	20,000	
	Oct. 1	W	28-6	Wichita State	8,000	
	0ct. 8	W	28-7	at Louisiana-Lafayette	N/A	
	Oct. 15	W	14-13	West Texas State	6,000	
	Oct. 22	T	27-27	Hardin-Simmons	8,000	
	Oct. 29	L	21-33	* at Midwestern State	12,000	
	Nov. 5	L	14-20	at St. Bonaventure	5,000	
	Nov. 12	L	23-28	* at North Texas	10,000	
	Nov. 19	W	28-21	* Trinity	7,500	
	Nov. 24	W	35-0	at Saint Louis	6,823	
Home games played at Public School Stadium						

W – Played at Wichita Falls, Texas

1950 (4-6)

Sept. 23	L	14-29	St. Bonaventure (P)	14,000		
Sept. 30	L	7-34	at Baylor	25,000		
0ct. 7	L	16-20	at Trinity	1,456		
Oct. 14	W	27-7	Louisville (P)	14,342		
Oct. 20	L	13-14	at Hardin-Simmons	N/A		
Oct. 28	W	46-6	at Wichita State	10,000		
Nov. 11	L	13-16	North Texas (P)	8,000		
Nov. 18	W	36-18	William & Mary (R)	25,000		
Nov. 24	W	40-18	Midwestern State (P)	2,500		
Dec. 2	L	21-28	Tulsa (R)	10,000		
P – Played at Public School Stadium: R – Played at Rice Stadium						

1951 (6-5 • 2-2 MVC)

Salad Bowl Champions

Sept. 28 W 33-7 * at Detroit 14,00 Oct. 6 W 6-0 Texas Tech 15,00 Oct. 13 L 27-46 * at Tulsa 15,00 Oct. 20 W 35-27 Hardin-Simmons 15,00 Oct. 27 L 27-33 Villanova N/. Nov. 3 L 14-19 * at Wichita State 6,00 Nov. 10 L 28-35 at Louisville 2,50 Nov. 24 W 31-7 * Oklahoma State 12,50 Nov. 30 W 20-14 at North Texas N/. Salad Bowl (Phoenix, Ariz.)						
Oct. 6 W 6-0 Texas Tech 15,00 Oct. 13 L 27-46 * at Tulsa 15,00 Oct. 20 W 35-27 Hardin-Simmons 15,00 Oct. 27 L 27-33 Villanova N/ Nov. 3 L 14-19 * at Wichitat State 6,00 Nov. 10 L 28-35 at Louisville 2,50 Nov. 24 W 31-7 * Oklahoma State 12,50 Nov. 30 W 20-14 at North Texas N/ Salad Bowl (Phoenix, Ariz.) Jan. 1 W 26-21 vs. Dayton 17,00		Sept. 22	L	0-19	#9 Baylor	55,000
Oct. 13 L 27-46 * at Tulsa 15,00 Oct. 20 W 35-27 Hardin-Simmons 15,00 Oct. 27 L 27-33 Villanova N/ Nov. 3 L 14-19 * at Wichita State 6,00 Nov. 10 L 28-35 at Louisville 2,50 Nov. 24 W 31-7 * Oklahoma State 12,50 Nov. 30 W 20-14 at North Texas N/ Salad Bowl (Phoenix, Ariz.) Jan. 1 W 26-21 vs. Dayton 17,00		Sept. 28	W	33-7	* at Detroit	14,000
Oct. 20 W 35-27 Hardin-Simmons 15,00 Oct. 27 L 27-33 Villanova N/ Nov. 3 L 14-19 * at Wichita State 6,00 Nov. 10 L 28-35 at Louisville 2,50 Nov. 24 W 31-7 * Oklahoma State 12,50 Nov. 30 W 20-14 at North Texas N/ Salad Bowl (Pho=nix, Ariz.) Jan. 1 W 26-21 vs. Dayton 17,00		Oct. 6	W	6-0	Texas Tech	15,000
Nov. 3		Oct. 13	L	27-46	* at Tulsa	15,000
Nov. 3		Oct. 20	W	35-27	Hardin-Simmons	15,000
Nov. 10		Oct. 27	L	27-33	Villanova	N/A
Nov. 24 W 31-7 * Oklahoma State 12,50 Nov. 30 W 20-14 at North Texas N/ Salad Bowl (Phoenix, Ariz.) Jan. 1 W 26-21 vs. Dayton 17,00		Nov. 3	L	14-19	* at Wichita State	6,000
Nov. 30 W 20-14 at North Texas N/ Salad Bowl (Phoenix, Ariz.) Jan. 1 W 26-21 vs. Dayton 17,00		Nov. 10	L	28-35	at Louisville	2,500
Salad Bowl (Phoenix, Ariz.) Jan. 1 W 26-21 vs. Dayton 17,00		Nov. 24	W	31-7	* Oklahoma State	12,500
Jan. 1 W 26-21 vs. Dayton 17,00		Nov. 30	W	20-14	at North Texas	N/A
	Salad E	Bowl (Pho	enix,	, Ariz.)		
Home games played at Rice Stadium		Jan. 1	W	26-21	vs. Dayton	17,000
			Н	ome games	played at Rice Stadium	

1952 (8-2 • 3-0 MVC)

• Missouri Valley Conference Champions

• No. 19 (UPI)

	Sept. 20	L	13-21	Texas A&M	54,000
	Sept. 27	W	17-7	at Arkansas	12,000
	0ct. 4	W	10-7	* at Oklahoma State	15,000
	Oct. 11	W	33-7	* Tulsa	31,000
	Oct. 25	W	6-0	at Arizona State	15,000
	Nov. 1	W	20-7	at Texas Tech	18,000
	Nov. 8	L	0-6	#14 Mississippi	34,000
	Nov. 15	W	28-6	Baylor	33,000
#19	Nov. 29	W	33-19	*Detroit	7,200
	Dec. 6	W	20-0	Wyoming	23,000
		Н	ome games	played at Rice Stadium	

1953 (4-4-1 • 1-2 MVC)

	Sept. 26	- 1	14-14	at Texas A&M	35,000	
	Oct. 3	L	7-28	at #17 Texas	30,000	
	0ct. 9	W	25-19	* at Detroit	12,650	
	Oct. 17	L	7-14	* Oklahoma State	25,000	
	Oct. 24	W	24-20	Arizona State	12,000	
	Nov. 7	L	21-23	* at Tulsa	10,000	
	Nov. 14	W	37-7	at Baylor	15,000	
	Nov. 21	L	21-41	#17 Texas Tech	15,000	
	Dec. 5	W	33-19	Tennessee	23,000	
Home games played at Rice Stadium						

1954 (5-5 • 3-1 MVC)

Home games played at Rice Stadium						
Dec. 4	W	19-7	* Detroit	7,500		
Nov. 27	L	0-19	Arkansas	25,000		
Nov. 20	L	14-61	at Texas Tech	14,000		
Nov. 13	L	0-26	#7 Mississippi	23,000		
Nov. 6	W	20-7	* Tulsa	15,400		
Oct. 30	L	7-9	* at Wichita State	16,115		
Oct. 22	W	28-7	at Villanova	57,817		
Oct. 16	W	14-7	* at Oklahoma State	24,000		
Oct. 9	W	10-7	Texas A&M	42,000		
Sept. 18	L	13-53	at Baylor	22,000		

BILL MEEK 1955-56 •13-6-1

1 Missouri Valley Conference championship

1955 (6-4 • 2-2 MVC)

Sept. 17	W	54-12	Montana	25,000
0ct. 1	L	3-21	at Texas A&M	26,000
0ct. 7	W	7-0	* at Detroit	11,470
Oct. 15	W	21-13	* Oklahoma State	27,000
Oct. 22	W	7-0	Texas Tech	28,000
Oct. 29	L	7-21	* Wichita State	18,000
Nov. 5	L	14-17	* at Tulsa	12,059
Nov. 12	L	11-27	at #14 Mississippi	20,000
Nov. 19	W	26-14	Villanova	12,000
Dec. 3	W	26-14	Wyoming	10,000
	ш	mo aamac	nlayed at Dice Stadium	

Home games played at Rice Stadium

1956 (7-2-1 • 4-0 MVC)

Missouri Valley Conference Champions

Sept. 29	W	18-7	Mississippi State	56,000
0ct. 6	L	0-14	at #6 Mississippi	25,000
Oct. 13	T	14-14	#9 Texas A&M	67,009
Oct. 20	W	13-0	* at Oklahoma State	25,000
Oct. 27	L	0-12	at Auburn	20,000
Nov. 3	W	41-16	* at Wichita State	11,193
Nov. 10	W	14-0	*Tulsa	20,000
Nov. 17	W	26-13	Villanova	15,000
Nov. 24	W	20-7	at Texas Tech	15,000
Dec. 1	W	39-7	*Detroit	10,000

Home games played at Rice Stadium

HAROLD LAHAR 1957-61 • 24-23-2

2 Missouri Valley Conference championships

1957 (5-4-1 • 3-0-1 MVC)

Missouri Vallev Conference Champions

	Sept. 21	W	7-0	#14 Miami (Fla.)	52,000	
#14	Sept. 28	L	6-14	at #11 Baylor	22,000	
	Oct. 5	W	7-0	* at Cincinnati	N/A	
	Oct. 12	L	6-28	at #3 Texas A&M	33,000	
	Oct. 19	T	6-6	*Oklahoma State	20,000	
	Oct. 26	L	7-48	#5 Auburn	28,000	
	Nov. 2	L	7-20	at #14 Mississippi	30,000	
	Nov. 9	W	27-12	vs. Mississippi Southern (J)	11,000	
	Nov. 16	W	27-6	* at Wichita State	6,000	
	Nov. 23	W	13-7	* at Tulsa	13,486	

Home games played at Rice Stadium; J — Jackson, Miss.

1958 (5-4 • 2-2 MVC)

	Sept. 27	W	39-14	Texas A&M	65,131
#19	0ct. 4	W	34-13	* at Cincinnati	N/A
#19	Oct. 11	W	44-0	* Wichita State	25,000
#15	Oct. 18	L	0-7	Oklahoma State	27,000
	Nov. 1	L	20-25	* Tulsa	26,000
	Nov. 8	L	7-56	at #9 Mississippi	20,000
	Nov. 15	L	6-10	* at North Texas	N/A
	Nov. 21	W	37-26	at Miami (Fla.)	24,822
	Nov. 29	W	22-17	Texas Tech	7,500
		Н	ome games	played at Rice Stadium	



1959 (3-7 • 3-1 MVC)

• Missouri Valle	v Conference	Champions

Sept. 19	L	0-16	#8 Mississippi	45,000
Sept. 26	L	0-3	Alabama	27,000
Oct. 3	W	13-12	* Cincinnati	16,000
Oct. 10	L	6-28	at Texas A&M	25,000
Oct. 17	L	12-19	at Oklahoma State	13,000
Oct. 24	L	6-7	* North Texas	12,000
Oct. 31	W	22-13	* at Tulsa	12,034
Nov. 7	W	28-13	* at Wichita State	12,000
Nov. 14	L	0-27	at Texas Tech	20,000
Nov. 26	L	18-32	Washington State	6,000
	Но	me games	played at Rice Stadium	

1960 (6-4)

1700 (0 1)								
Sept. 17	L	0-42	#2 Mississippi	44,000				
Sept. 24	W	14-10	at Mississippi State	14,000				
0ct. 1	L	20-29	vs. Oregon State (P)	22,537				
0ct. 8	W	17-0	Texas A&M	42,000				
Oct. 15	W	12-7	Oklahoma State	15,000				
Oct. 22	L	0-14	at Alabama	30,000				
Oct. 29	W	41-16	at North Texas	2,000				
Nov. 5	W	14-0	Cincinnati	10,000				
Nov. 12	W	7-6	at Florida State	10,400				
Nov. 26	L	16-26	Tulsa	7,000				
Home gam	es pla	yed at Rice	Stadium; P – Played at Portlar	nd, Ore.				

1961 (5-4-1)

Sept. 23	T	7-7	at Texas A&M	22,000
Sept. 30	L	7-10	Mississippi State	27,000
Oct. 7	W	21-0	Boston College	12,000
Oct. 14	L	7-47	vs. #1 Mississippi (M)	15,106
Oct. 21	W	13-7	at Cincinnati	11,000
Oct. 28	L	0-17	#4 Alabama	24,000
Nov. 11	W	14-2	at Tulsa	10,278
Nov. 18	L	24-28	at Oklahoma State	10,000
Nov. 25	W	28-8	Florida State	7,000
Dec. 2	W	23-12	Oregon State	12,000
Home a	ame	plaved at R	ice Stadium: M – Memphis, Tenn.	

BILL YEOMAN

1962-86 • 160-108-8

4 Southwest Conference championships 6 Bowl Wins • 11 Bowl Games

1962 (7-4)

Tangerine Bowl Champions

	Sept. 22	W	19-0	Baylor	32,000			
	Sept. 29	W	6-3	Texas A&M	51,000			
	0ct. 6	L	7-40	at #7 Mississippi	19,000			
	Oct. 13	L	3-14	at #1 Alabama	30,000			
	Oct. 20	L	3-9	Mississippi State	15,000			
	Oct. 27	L	0-14	at Boston College	17,500			
	Nov. 3	W	7-0	at Florida State	20,000			
	Nov. 10	W	35-31	Tulsa	15,000			
	Nov. 24	W	27-25	at Louisville	4,126			
	Dec. 1	W	42-14	Cincinnati	10,000			
Tanger	rine Bowl -	- Orl	ando					
	Dec. 22	W	49-21	Miami (Ohio)	20,000			
		Н	me games _l	played at Rice Stadium				

1963 (2-8)

Sept. 21	L	14-21	Auburn	30,000
Sept. 28	L	0-27	at Baylor	20,000
Oct. 5	L	6-20	#10 Mississippi	30,000
Oct. 12	L	13-23	at Texas A&M	18,500
Oct. 19	L	0-20	at Mississippi State	27,000
0ct. 26	L	13-21	at #6 Alabama	27,000
Nov. 2	W	55-18	Detroit	15,000
Nov. 16	L	21-22	at Tulsa	5,662
Nov. 30	L	6-29	at Memphis	13,655
Dec. 14	W	21-7	Louisville	5,000
	Н	ome games pl	ayed at Rice Stadium	

1964 (2-6-1)

Sept. 12	W	34-7	Trinity (R)	13,000
Sept. 19	L	0-30	at #8 Auburn	25,000
Sept. 25	W	10-0	Texas A&M (Rob)	30,000
0ct. 3	L	9-31	at Mississippi	24,000
Oct. 10	L	23-31	Tulsa (R)	15,000
Oct. 24	L	13-18	at Mississippi State	27,000
Nov. 7	T	13-13	Florida State (R)	16,000
Nov. 14	L	7-24	Penn State (R)	25,000
Nov. 28	L	6-20	Cincinnati (R)	10,000
R – Played	at Ric	e Stadium; R	ob – Played at Robertson Stadiun	1

1965 (4-5-1)

Sept. 11	L	0-14	Tulsa	37,138
Sept. 18	L	0-36	Mississippi State	37,216
Sept. 24	W	21-6	Cincinnati	27,576
0ct. 9	L	7-10	at Texas A&M	35,000
Oct. 16	L	12-44	at Miami (Fla.)	39,575
Oct. 23	L	8-17	at Tennessee	34,504
Oct. 30	W	40-7	Chattanooga	32,731
Nov. 6	W	17-3	Mississippi	38,197
Nov. 13	W	38-21	#10 Kentucky	37,248
Nov. 20	T	16-16	at Florida State	25,135
Но	ome g	ames played	at the Houston Astrodome	

1966 (8-2)

No. 17 (UPI)

Sept. 17	W	21-7	at Florida State	35,643
Sept. 23	W	21-7	Washington State	36,104
Oct. 1	W	35-9	Oklahoma State	43,743
Oct. 15	W	28-0	Mississippi State	47,870
Oct. 22	L	6-27	vs. Mississippi (M)	14,118
Oct. 29	W	48-9	Tampa	41,182
Nov. 5	W	73-14	Tulsa	42,061
Nov. 12	W	56-18	at Kentucky	32,000
Nov. 26	L	13-14	Memphis	41,313
Dec. 3	W	34-14	Utah	35,257
Home games	play	ed at the Ho	ouston Astrodome; M – Memph	is, Tenn.

1967 (7-3)

No. 19 (UPI)

	Sept. 15	W	33-13	Florida State	40,336
	Sept. 23	W	37-7	at #3 Michigan State	75,833
#3	Sept. 29	W	50-6	Wake Forest	41,769
#2	0ct. 7	L	6-16	North Carolina State	52,483
#9	Oct. 21	W	43-6	at Mississippi State	17,000
#9	Oct. 28	L	13-14	at Mississippi	26,500
	Nov. 4	W	15-14	#5 Georgia	53,356
#10	Nov. 11	W	35-18	Memphis	46,050
	Nov. 18	W	77-6	Idaho	40,050
#10	Nov. 25	L	13-22	at Tulsa	26,300
	Н	ome g	ames playe	ed at the Houston Astrodome	

1000 (0 3 3)

1968 (6-2-2)

	12 Oct. 4 W 71-33 Cincinnati 31,881 11 Oct. 12 L 17-21 Oklahoma State 41,889									
	Sept. 14	W	54-7	Tulane	36,415					
#11	Sept. 21	T	20-20	at #4 Texas	66,397					
#12	Oct. 4	W	71-33	Cincinnati	31,881					
#11	Oct. 12	L	17-21	Oklahoma State	41,889					
	0ct. 26	W	29-7	at #17 Mississippi	32,157					
#15	Nov. 2	T	10-10	at #7 Georgia	59,381					
#13	Nov. 9	W	27-7	at Memphis	35,592					
#14	Nov. 16	W	77-3	Idaho	30,412					
#11	Nov. 23	W	100-6	Tulsa	34,098					
#10	Nov. 29	L	20-40	at Florida State	39,400					
	Н	ome g	ames playe	ed at the Houston Astrodome						

1969 (9-2)

• Bluebonnet Bowl Champions No. 12 (AP) • No. 16 (UPI)

#7	Sept. 20	L	34-59	at Florida	53,807
	Sept. 27	L	18-24	at Oklahoma State	23,500
	Oct. 4	W	74-0	Mississippi State	36,207
	0ct. 11	W	34-17	at Arizona	32,800
	Oct. 25	W	25-11	#17 Mississippi	48,049
	Nov. 1	W	38-36	Miami (Fla.)	25,498
	Nov. 8	W	47-14	at Tulsa	17,750
#18	Nov. 15	W	34-13	at North Carolina State	31,000
#19	Nov. 22	W	41-14	Wyoming	35,389
#18	Nov. 29	W	41-13	Florida State	36,508
Blueb	onnet Bov	vl – H	louston (F	louston Astrodome)	
#17	Dec. 31	W	36-7	#12 Auburn	55,203
	н	omo e	amos nlava	d at the Houston Astrodome	

1970 (8-3)

No. 13 (tie) (UPI) • No. 19 (AP)

#15	Sept. 19	W	42-15	Syracuse	40,439
#11	Sept. 26	L	17-26	at Oklahoma State	26,000
	Oct. 10	W	31-14	at Mississippi State	28,000
#19	Oct. 17	W	19-16	Oregon State	37,791
	Oct. 24	L	21-31	Alabama	46,869
	Oct. 31	W	21-9	Tulsa	34,119
#18	Nov. 7	L	13-24	at #13 Mississippi	36,535
	Nov. 14	W	28-0	Wyoming	26,987
	Nov. 21	W	26-2	Wake Forest	28,569
	Nov. 26	W	53-21	at Florida State	18,053
#18	Dec. 5	W	36-3	at Miami (Fla.)	17,798
	He	ome g	ames playe	ed at the Houston Astrodome	

1971 (9-3)

• Bluebonnet Bowl No. 14 (UPI) • No. 17 (AP)

				, , , ,	
	Sept. 11	W	23-21	at Rice	62,000
#20	Sept. 18	L	17-18	at #16 Arizona State	50,446
	Sept. 25	W	12-3	at Cincinnati	12,542
	0ct. 2	W	34-20	San Jose State	31,754
	Oct. 15	W	42-9	Villanova	26,709
	Oct. 23	L	20-34	at #4 Alabama	56,939
	Oct. 30	W	14-7	#19 Florida State	33,598
#19	Nov. 6	W	35-7	at Memphis	10,132
#18	Nov. 13	W	56-29	Virginia Tech	28,105
#16	Nov. 20	W	27-6	Miami (Fla.)	29,276
#15	Nov. 27	W	42-16	Utah	26,618
Blueb	onnet Bov	vl – H	louston (l	louston Astrodome)	
#15	Dec. 31	L	17-29	#8 Colorado	54,720
	Н	ome g	ames playe	ed at the Houston Astrodome	

1972 (6-4-1)

Н	ome g	ames playe	ed at the Houston Astrodome	
Nov. 25	W	49-0	Cincinnati	18,795
Nov. 18	W	33-14	New Mexico	20,366
Nov. 11	W	48-13	Colorado State	23,143
Nov. 4	W	31-27	at Florida State	29,482
Oct. 28	L	13-27	at Mississippi State	29,000
0ct. 21	L	13-33	at #15 Miami (Fla.)	17,860
Oct. 14	W	49-14	San Diego State	29,891
0ct. 7	T	27-27	at Virginia Tech	26,000
Sept. 23	W	21-0	at Tulsa	23,200
Sept. 16	L	28-33	#13 Arizona State	24,628
Sept. 9	L	13-14	at Rice	51,000





1973 (11-1)

Bluebonnet Bowl Champions

	No. 9 (AP) • No. 13 (UPI)							
#18	Sept. 15	W	24-6	Rice	43,917			
#16	Sept. 27	W	27-19	South Carolina	24,019			
#15	Sept. 29	W	35-21	at Memphis	40,126			
#14	0ct. 6	W	14-9	at San Diego State	37,489			
#14	Oct. 12	W	54-27	Virginia Tech	27,103			
#14	Oct. 19	W	30-7	at Miami (Fla.)	29,340			
#12	Oct. 27	L	0-7	at #5 Auburn	58,426			
#18	Nov. 3	W	34-3	Florida State	27,587			
#15	Nov. 10	W	28-20	at Colorado State	17,532			
#14	Nov. 24	W	35-0	Wyoming	18,441			
#14	Dec. 1	W	35-16	Tulsa	21,500			
Blueb	onnet Bow	/l – ŀ	louston (l	louston Astrodome)				
#14	D29	W	47-7	vs. Tulane	44,358			
	Н	ome g	ames playe	ed at the Houston Astrodome				

1974 (8-3-1)

Bluebonnet Bowl No. 11 (UPI) • No. 19 (AP)

#11	Sept. 7	L	9-30	at Arizona State	50,227
#19	Sept. 14	W	21-0	at Rice	40,000
	Sept. 21	L	3-20	Miami (Fla.)	18,767
	Sept. 28	W	49-12	at Virginia Tech	30,000
	0ct. 5	W	24-14	at South Carolina	38,147
	Oct. 19	W	35-0	Villanova	24,525
	Oct. 25	W	27-6	Cincinnati	19,193
	Nov. 2	W	31-24	at Georgia	48,100
#14	Nov. 16	W	13-10	Memphis	23,893
#15	Nov. 23	W	23-8	at Florida State	18,195
#15	Nov. 30	L	14-30	at Tulsa	15,500
Blueb	onnet Bow	/l – ŀ	louston (l	louston Astrodome)	
#15	Dec. 23	T	31-31	vs. #13 NC State	35,122
	Н	ome g	ames playe	ed at the Houston Astrodome	

1975 (2-8)

Sept. 6	W	20-3	Lamar	24,075
Sept. 13	L	7-24	Rice	35,585
Sept. 27	L	16-26	SMU	28,713
Oct. 11	L	0-28	vs. North Texas (1)	12,698
Oct. 17	L	20-24	at Miami (Fla.)	15,362
Nov. 1	L	23-28	at Cincinnati	16,246
Nov. 8	L	28-34	Virginia Tech	17,350
Nov. 15	L	7-14	at Memphis	22,630
Nov. 22	L	22-23	Florida State	13,244
Nov. 29	W	42-30	Tulsa	12,127
			- J -44b - II4 A-4 J	

1 – Played in Irving, Texas

1976 (10-2 • 7-1 SWC)

Cotton Bowl Champions

Southwest Conference Co-Champions

No. 4 (AP) • No. 4 (UPI)							
	Sept. 11	W	23-5	* at Baylor	37,500		
	Sept. 18	L	14-49	at Florida	49,820		
	Sept. 25	W	21-10	* #9 Texas A&M (R)	70,001		
	Oct. 9	W	50-7	West Texas State (D)	23,498		
#19	Oct. 16	W	29-6	* at SMU	28,204		
#14	Oct. 23	L	7-14	* #15 Arkansas (R)	47,192		
	Oct. 30	W	49-21	* TCU (D)	18,263		
#19	Nov. 6	W	30-0	* at #20 Texas	77,809		
#9	Nov. 20	W	27-19	* at #5 Texas Tech	45,102		
#7	Nov. 27	W	42-20	* at Rice	32,212		
#6	Dec. 4	W	21-16	Miami (Fla.) (D)	20,849		
Cotto	n Bowl – Da	allas	, Texas				
#6	Jan. 1	W	30-21	vs. #4 Maryland	58,500		
	D – Played	at th	e Houston A	strodome; R – Played at Rice Sta	dium		

1977 (6-5 • 4-4 SWC)

#9	Sept. 12	W	17-13	#11 UCLA (D)	38,131
#9	Sept. 17	L	14-31	at #10 Penn State	61,704
#19	Sept. 24	W	34-16	at Utah	26,232
#19	0ct. 1	W	28-24	* Baylor (D)	37,421
#19	Oct. 15	L	23-37	* SMU (D)	30,774
	Oct. 22	L	0-34	* vs. #9 Arkansas (L)	53,924
	Oct. 29	W	42-14	* at TCU	17,853
	Nov. 5	L	21-35	* #1 Texas (R)	72,124
	Nov. 19	W	45-7	* #16 Texas Tech (D)	43,989
	Nov. 26	W	51-21	* at Rice	25,000
	Dec. 3	L	7-27	* at #17 Texas A&M	51,790
	D – Played	at the	Houston	Astrodome; R – Played at Rice Sta	dium;

L – Played in Little Rock, Ark.

1978 (9-3, 7-1 SWC)

Cotton Bowl

Southwest Conference Champions No. 10 (AP) • No. 11 (UPI)

	NO. 10 (AP) • NO. 11 (UPI)								
	Sept. 16	L	3-17	at Memphis	31,316				
	Sept. 23	W	42-25	Utah	30,000				
	Sept. 30	W	27-21	at #10 Florida State	41,142				
	0ct. 7	W	20-18	* at Baylor	35,000				
#17	Oct. 14	W	33-0	* #6 Texas A&M	52,156				
#11	Oct. 21	W	42-28	* at SMU	64,871				
#11	Oct. 28	W	20-9	* #9 Arkansas	50,913				
#10	Nov. 4	W	63-6	* TCU	30,011				
#8	Nov. 11	W	10-7	* at #6 Texas	83,053				
#5	Nov. 25	L	21-22	* at Texas Tech	36,691				
#9	Dec. 2	W	49-25	* Rice	33,186				
Cotto	n Bowl – Da	allas							
#9	Jan. 1	L	34-35	vs. #10 Notre Dame	72,000				
	Н	ome (ames nlave	d at the Houston Astrodome					

Home games played at the Houston Astrodome

1979 (11-1 • 7-1 SWC)

Cotton Bowl Champions

Southwest Conference Co-Champions No. 5 (AP) • No. 5 (UPI)

#16	Sept. 8	W	24-16	at UCLA (1)	40,008
#13	Sept. 15	W	14-10	Florida	34,432
#8	Sept. 29	W	49-10	West Texas State	27,080
#6	0ct. 6	W	13-10	* Baylor	41,371
#7	Oct. 13	W	17-14	* at Texas A&M	59,545
#5	Oct. 20	W	37-10	* SMU	43,409
#6	Oct. 27	W	13-10	* at #4 Arkansas	43,319
#4	Nov. 3	W	21-10	* at TCU	25,412
#5	Nov. 10	L	13-21	* #8 Texas	55,155
#9	Nov. 23	W	14-10	* Texas Tech	25,637
#10	Dec. 1	W	63-0	* at Rice	27,800
Cotto	n Bowl – Da	allas	, Texas		

vs. #7 Nebraska W 17-14 72,032 Home games played at the Houston Astrodome

1 – played at Los Angeles Coliseum

1980 (7-5 • 5-3 SWC)

Garden State Bowl Champions

#9	Sept. 13	L	13-29	at Arizona State	64,868
#18	Sept. 20	L	7-14	Miami (Fla.)	31,423
	Sept. 27	W	24-20	North Texas	23,672
	0ct. 4	L	12-24	* at #20 Baylor	40,000
	Oct. 11	W	17-13	*Texas A&M	46,525
	Oct. 18	W	13-11	* at SMU	32,109
	Oct. 25	W	24-17	* Arkansas	41,308
	Nov. 1	W	37-5	* TCU	26,502
	Nov. 8	L	13-15	* at Texas	79,154
	Nov. 22	W	34-7	* at Texas Tech	36,386
	Nov. 29	L	7-35	* Rice	29,950
Garde	n State Bo	wl –	East Rutl	nerford, N.J.	
	Dec. 14	W	35-0	Navy	41,117
	н	nm <i>o i</i>	ames nlav	ed at the Houston Astrodome	

1981 (7-4-1 • 5-2-1)

· Sun Bowl

	Sept. 5	W	21-10	New Mexico	26,435
	Sept. 19	L	7-12	at #16 Miami (Fla.)	32,586
	Sept. 26	W	35-7	Utah State	27,462
	Oct. 3	W	24-3	* Baylor	28,118
	Oct. 10	L	6-7	* at Texas A&M	66,569
	Oct. 17	L	22-38	* #10 SMU	36,892
	0ct. 24	W	20-17	* vs. #12 Arkansas (L)	54,618
	0ct. 31	W	20-16	* at TCU	13,257
	Nov. 7	T	14-14	* #5 Texas	52,589
	Nov. 21	W	15-7	* Texas Tech	25,169
	Nov. 28	W	40-3	* at Rice	25,000
Sun B	owl – El Pa	so, T	exas		
	Dec. 26	L	14-40	Oklahoma	33,816

Home games played at the Houston Astrodome; L – Played in Little Rock, Ark.

1982 (5-5-1 • 4-3-1 SWC)

Sept. 11	L	12-31	at #19 Miami (Fla.)	24,687				
Sept. 18	L	10-24	#13 Arizona State	30,103				
Sept. 25	W	48-3	Lamar	26,500				
Oct. 2	T	21-21	* at Baylor	31,750				
Oct. 9	W	24-20	* Texas A&M	46,302				
Oct. 16	L	14-20	* at #5 SMU	31,817				
Oct. 23	L	3-38	* #6 Arkansas	37,503				
Oct. 30	W	31-27	* TCU	21,103				
Nov. 6	L	0-50	* at Texas	76,657				
Nov. 20	W	24-7	* at Texas Tech	33,548				
Nov. 27	W	28-21	* Rice	20,103				
Home games played at the Houston Astrodome								

1983 (4-7 • 3-5 SWC)

Sept. 1	W	45-14	* at Rice	30,000
Sept. 10	L	7-29	Miami (Fla.)	25,000
Sept. 17	W	42-35	Lamar	25,456
Sept. 24	L	14-15	at Oregon	26,105
Oct. 1	L	21-42	* Baylor	26,640
0ct. 8	L	7-30	* at Texas A&M	57,622
Oct. 22	L	3-24	* at Arkansas	41,080
Oct. 29	W	28-21	* at TCU	16,810
Nov. 5	L	3-9	* #2 Texas	47,103
Nov. 19	W	43-41	* Texas Tech	20,153
Nov. 26	L	23-34	* vs. #6 SMU (1)	70,000
Но	me q	ames played	at the Houston Astrodome;	

1 – Played in Mirage Bowl (Tokyo, Japan)

1984 (7-5 • 6-2 SWC) Cotton Bowl

Southwest Conference Co-Champions

	Southwest conference co-champions						
	Sept. 15	W	30-17	Miami (Ohio)	28,750		
	Sept. 22	L	7-35	at #9 Washington	59,534		
	Sept. 29	L	28-30	Louisville	22,533		
	0ct. 6	W	27-17	* at Baylor	34,500		
	Oct. 13	W	9-7	* Texas A&M	34,103		
	Oct. 20	W	29-20	* at #6 SMU	28,361		
	Oct. 27	L	3-17	* Arkansas	28,347		
	Nov. 3	L	14-21	* #20 TCU	20,102		
	Nov. 10	W	29-15	* at #3 Texas	80,348		
	Nov. 24	W	24-17	* at Texas Tech	27,373		
	Dec. 1	W	38-26	* Rice	30,123		
Cotton	Bowl – Da	allas					
	Jan. 1	L	28-45	vs. #8 Boston College	67.381		

Home games played at the Houston Astrodome

2021 SEASON

COACHING STAFF

THE COUGARS

RESULTS

1985	4-7.	3-5	SWC)
יכטכו	\ T / `	,,	244 61

Sept. 7	L	24-31	at Tulsa	28,156
Sept. 21	L	12-29	Washington	20,522
Sept. 28	W	49-27	at Louisville	30,334
Oct. 5	L	21-24	* Baylor	25,787
Oct. 12	L	16-43	* at Texas A&M	55,711
Oct. 19	L	13-37	* SMU	21,761
Oct. 26	L	27-57	* vs. #14 Arkansas (L)	53,860
Nov. 2	W	26-21	* at TCU	19,854
Nov. 9	L	24-34	* Texas	35,821
Nov. 23	W	17-16	* Texas Tech	14,280
Nov. 30	W	24-20	* at Rice	16,492
Ho	топ	amos nlavo	d at the Houston Astrodome	

L – Played in Little Rock, Ark.

1986 (1-10 • 0-8 SWC)

U ₀	maa	amor played	at the Houston Astrodome	
Nov. 29	L	13-14	* Rice	10,399
Nov. 22	L	7-34	* at Texas Tech	30,196
Nov. 8	L	10-30	* at Texas	60,650
Nov. 1	L	14-30	* TCU	10,125
Oct. 25	L	13-30	* #14 Arkansas	16,060
Oct. 18	L	3-10	* at #20 SMU	25,967
Oct. 11	L	7-19	* #14 Texas A&M	28,277
0ct. 4	L	13-27	* at Baylor	34,000
Sept. 27	L	14-24	Tulsa	12,445
Sept. 20	W	28-12	at Oklahoma State	38,600
Sept. 6	L	3-37	at #11 Arizona	50,593

JACK PARDEE 1987-89 • 22-11-1

1 Bowl Game

1987 (4-6-1 • 2-4-1 SWC)

Sept. 12	L	0-35	Oklahoma State	16,285
Sept. 26	W	38-34	Sam Houston State	21,705
Oct. 3	L	18-30	* Baylor	22,751
Oct. 10	L	17-22	* at Texas A&M	64,415
Oct. 17	L	35-37	at Wyoming	18,011
Oct. 24	L	17-21	* at Arkansas	34,820
Oct. 31	L	7-35	* at TCU	25,257
Nov. 7	W	60-40	* Texas	36,274
Nov. 14	W	37-7	at Temple	12,780
Nov. 21	T	10-10	* Texas Tech	19,295
Nov. 28	W	45-21	* at Rice	10,300
Но	те д	ames playe	ed at the Houston Astrodome	

1988 (9-3 • 5-2 SWC) • Eagle Aloha Bowl

No. 18 (AP)

	Sept. 10	W	60-0	at Louisiana Tech	18,222
	Sept. 17	W	31-7	at Missouri	36,287
	0ct. 1	W	27-24	* at Baylor	34,719
	0ct. 8	L	16-30	* Texas A&M	42,361
	Oct. 15	W	82-28	Tulsa	14,068
	Oct. 22	L	21-26	* #13 Arkansas	21,775
	Oct. 29	W	40-12	* TCU	15,582
	Nov. 5	W	66-15	* at Texas	69,600
	Nov. 12	W	34-10	#10 Wyoming	28,947
#17	Nov. 19	W	30-29	* at Texas Tech	27,204
#14	Nov. 26	W	45-14	* Rice	16,923
Eagle	Aloha Bov	/I – H	lonolulu		
#14	Dec. 25	L	22-24	vs. #18 Washington State	

Home games played at the Houston Astrodome

1989 (9-2 • 6-2 SWC)

			NO	. 14 (AP)	
#21	Sept. 2	W	69-0	at UNLV	22,416
#17	Sept. 23	W	36-7	at Arizona State	67,357
#14	Sept. 30	W	65-7	Temple	15,121
#12	0ct. 7	W	66-10	*Baylor	31,433
#8	Oct. 14	L	13-17	* at Texas A&M	66,423
#16	Oct. 21	W	95-21	* SMU	20,009
#12	Oct. 28	L	39-45	* at #13 Arkansas	55,112
#17	Nov. 4	W	55-10	* at TCU	19,212
#15	Nov. 11	W	47-9	* Texas	45,586
#13	Nov. 25	W	40-24	* #20 Texas Tech	30,097
#13	Dec. 2	W	64-0	* at Rice	22,700

JOHN JENKINS 1990-92 • 18-15

Home games played at the Houston Astrodome

1990 (10-1 • 7-1 SWC)

No. 10 (AP)

#24	Sept. 8	W	37-9	UNLV	20,138			
#18	Sept. 13	W	51-35	* at Texas Tech	36,794			
#13	Sept. 29	W	24-22	* Rice	24,130			
#13	0ct. 6	W	31-15	* at Baylor	36,289			
#12	Oct. 13	W	36-31	* #20 Texas A&M	45,141			
#9	0ct. 20	W	44-17	* at SMU	23,250			
#6	Oct. 27	W	62-28	* Arkansas	27,352			
#6	Nov. 3	W	56-35	* TCU	25,725			
#3	Nov. 10	L	24-45	* at #14 Texas	82,457			
#12	Nov. 17	W	84-21	Eastern Washington	17,050			
#11	Dec. 1	W	62-45	vs. Arizona State (T)	50,000			
	Но	те д	ames playe	d at the Houston Astrodome;				
	T – played in Tokyo							

1991 (4-7 • 3-5 SWC)

#12	Aug. 31	W	73-3	Louisiana Tech	30,082
#10	Sept. 12	L	10-40	at #2 Miami (Fla.)	71,842
	Sept. 21	L	10-51	at Illinois	60,182
	Oct. 5	L	21-38	* #11 Baylor	37,022
	Oct. 12	L	17-29	* at Arkansas	45,860
	Oct. 19	W	49-20	* SMU	17,339
	0ct. 26	L	18-27	* at #13 Texas A&M	65,812
	Nov. 9	W	23-14	* Texas	47,911
	Nov. 16	W	41-21	* at Rice	22,800
	Nov. 23	L	45-49	* at TCU	26,432
	Nov. 30	L	46-52	* Texas Tech	18,114
	Н	ome g	ames playe	d at the Houston Astrodome	

1992 (4-7 • 2-5 SWC)

Sept. 5	L	25-28	at Tulsa	33,619				
Sept. 19	W	31-13	Illinois (D)	25,931				
Sept. 26	L	7-61	at #4 Michigan	104,968				
Oct. 3	W	63-7	Louisiana-Lafayette (R)	17,123				
Oct. 17	L	23-29	* at Baylor	27,890				
Oct. 24	L	38-45	* at Texas	66,038				
Oct. 31	W	49-46	* TCU (D)	15,126				
Nov. 7	L	16-41	* at SMU	14,273				
Nov. 12	L	30-38	* #4 Texas A&M (D)	38,644				
Nov. 21	L	35-44	* at Texas Tech	27,887				
Nov. 28	W	61-34	* Rice (D)	15,006				
D — Played at the Houston Astrodome; R — Played at Rice Stadium								

KIM HELTON

1993-99 • 24-53-1

1 Conference USA Championship 1 Bowl Game

1993 (1-9-1 • 1-5-1 SWC)

	Sept. 4	L	7-49	at USC	49,438
	Sept. 11	L	24-38	Tulsa	15,138
	Sept. 25	L	21-42	at #8 Michigan	104,196
	0ct. 2	W	24-3	* Baylor	20,123
	Oct. 9	L	10-34	* at #14 Texas A&M	60,575
	Oct. 16	T	28-28	* SMU	15,973
	Oct. 30	L	10-28	* at TCU	19,606
	Nov. 4	L	16-34	* Texas	26,163
	Nov. 13	L	17-41	Cincinnati	10,860
	Nov. 20	L	7-58	* vs. Texas Tech (S)	28,652
	Nov. 28	L	7-37	* at Rice	18,100
Home	aamoc nlavo	datt	ho Housto	n Actrodomo• C _ Dlavad in Car	Antonio Tovas

1994 (1-10 • 1-6 SWC)

	Sept. 1	L	13-35	Kansas	18,150
	Sept. 10	L	7-32	at Louisiana Tech	17,408
	Sept. 17	L	0-16	Missouri	18,310
	Sept. 24	L	0-52	at #20 Ohio State	91,740
	Oct. 8	L	7-38	* #10 Texas A&M	40,184
	Oct. 15	W	39-33	* at SMU	11,400
	Oct. 22	L	10-31	* TCU	14,933
	Oct. 29	L	13-52	* at Baylor	35,174
	Nov. 12	L	13-48	* at Texas	56,654
	Nov. 19	L	0-34	* vs. Texas Tech (S)	20,286
	Nov. 26	L	13-31	* Rice	14,963
Home	aamos nlavo	datt	ho Housto	n Actrodomo: C _ Played in Can	Antonio Tovas

1995 (2-9 · 2-5 SWC)

Sept. 2	L	21-45	at #5 Florida	84,672
Sept. 9	L	7-19	Louisiana Tech (R)	20,520
Sept. 16	L	10-45	at USC	50,279
Sept. 23	L	13-20	at Kansas	37,500
0ct. 7	L	21-31	* at TCU	34,684
Oct. 14	L	7-47	* Baylor (D)	17,754
Oct. 21	W	38-15	* SMU (D)	13,850
Oct. 28	L	7-31	* at #19 Texas A&M	58,277
Nov. 11	L	20-52	* #11 Texas (D)	32,520
Nov. 25	L	26-38	* Texas Tech (D)	15,220
Dec. 2	W	18-17	* at Rice	28,400
R– Played at I	Robert	son Stadiu	ım; D – Played at the Houston	Astrodome

1996 (7-5 • 4-1 C-USA)

· St. Jude Liberty Bowl

Conference USA Champions

	Aug. 31	W	43-25	Sam Houston St. (Rob)	14,110
	Sept. 7	L	34-35	at #17 LSU	80,303
	Sept. 14	W	42-35 (OT)	at Pittsburgh	27,648
	Sept. 21	L	9-26	#15 USC (D)	21,035
	Oct. 5	W	31-24	at Louisiana-Lafayette	18,247
	Oct. 12	W	37-20	* Memphis (D)	15,553
	Oct. 19	L	20-31	* at Cincinnati	19,064
	Oct. 26	L	14-42	#9 North Carolina (D)	16,850
	Nov. 2	W	20-17	* at Tulane	14,474
	Nov. 9	W	56-49 (OT)	* #20 Southern Miss (Rob)	18,107
	Nov. 16	W	38-7	* Louisville (D)	19,651
St. Jud	le Liberty l	Bowl	- Memphis	s, Tenn.	
	Dec. 27	L	17-30	vs. #23 Syracuse	49,163
n	Dlaved at th	~ U~	ctan Actuadas	mar Dah Dlawad at Dahartson Ci	ta di

D – Played at the Houston Astrodome; Rob – Played at Robertson Stadium



SEASON REVIEW



	1	<u>99</u>	7 (3-8	• 2-4 C-USA)	
	Aug. 30	L	17-42	at #16 Alabama	81,591
	Sept. 6	L	3-35	California (D)	37,652
	Sept. 13	L	24-35	Pittsburgh (Rob)	17,611
	Sept. 27	W	45-43	at Minnesota	36,447
	0ct. 4	L	10-66	at #22 UCLA	38,004
	Oct. 18	W	41-38(20T)	* Cincinnati (Rob)	14,457
	Oct. 25	W	36-22	* at Louisville	21,432
	Nov. 1	L	3-24	* at Memphis	20,181
	Nov. 8	L	27-28	* East Carolina (Rob)	17,051
	Nov. 15	L	0-33	* at Southern Miss	20,091
	Nov. 22	L	10-44	* Tulane (D)	11,618
D -	Played at th	e Hou	ston Astrodoi	ne; Rob – Played at Robertson	Stadium

1998 (3-8 . 2-4 C-IISA)

	77	0 ()	0 · 2 · C · U JA)	
Sept. 5	L	10-14	at California	33,000
Sept. 12	L	7-14	Minnesota	17,540
Sept. 19	L	24-42	#4 UCLA	19,540
Sept. 26	L	7-42	at #4 Tennessee	106,417
Oct. 3	W	35-14	* Memphis	13,140
Oct. 10	L	28-38	* Army	18,480
Oct. 24	W	31-9	at North Texas	13,899
Oct. 31	W	34-31	* at East Carolina	26,821
Nov. 7	L	15-21	* Southern Miss	16,260
Nov. 14	L	43-44	* at Cincinnati	16,886
Nov. 21	L	20-48	* at #12 Tulane	26,978
A	II hon	ne games	played at Robertson Stadium	

1999 (7-4 · 3-3 C-USA)

Sept. 4	W	28-3	Rice	31,784
Sept. 11	L	10-37	at #21 Alabama	80,110
Sept. 18	W	45-0	Louisiana-Lafayette	15,686
Sept. 25	L	10-29	* at UAB	28,572
Oct. 9	W	23-20	* Cincinnati	22,315
0ct. 16	W	20-12	at North Carolina	32,000
Oct. 23	L	33-39	* at Louisville	27,261
Oct. 30	L	3-19	* #17 East Carolina	14,221
Nov. 6	W	36-31	* Tulane	16,008
Nov. 13	W	20-7	at LSU	76,671
Nov. 20	W	26-14	* at Army	35,526

All home games played at John O'Quinn Field at Robertson Stadium

DANA DIMEL 2000-03 • 8-26

2000 (3-8 • 2-5 C-USA)

Sept. 2	L	27-30 (OT)	at Rice	40,714
Sept. 9	L	13-28	at LSU	82,469
Sept. 16	W	31-30	*Army	25,112
Sept. 23	L	0-48	at #15 Texas	81,592
Sept. 30	W	17-15	SMU	17,496
0ct. 7	L	31-48	* at Cincinnati	17,647
Oct. 21	W	33-30 (30T)* at Memphis	26,662
Oct. 28	L	3-6	* #14 Southern Miss	17,565
Nov. 4	L	23-41	* at Tulane	16,785
Nov. 11	L	20-62	* at East Carolina	33,339
Nov. 18	L	13-32	* Louisville	3,006
All home gai	mes pl	ayed at John	O'Quinn Field at Robertson :	Stadium

2001 (0-11 • 0-7 C-USA)

_	vv	. (0	11 · 0 / C 03A)	
Sept. 1	L	14-21	Rice	23,985
Sept. 22	L	26-53	#5 Texas	31,784
Sept. 29	L	17-34	* TCU	19,708
0ct. 6	L	14-28	* at Army	32,845
Oct. 13	L	33-52	* Memphis	13,513
Oct. 20	L	28-29	* Cincinnati	16,107
Oct. 27	L	14-58	* at Southern Miss	26,162
Nov. 3	L	6-45	at USF	32,711
Nov. 10	L	10-34	* at #25 Louisville	40,479
Nov. 17	L	21-43	* UAB	11,647
Dec. 1	L	7-35	at #16 Georgia	86,520
All home gar	nes p	layed at J	ohn O'Quinn Field at Robertson St	adium

2002 (5-7 • 3-5 C-USA)

Aug. 31	W	24-10	at Rice	30,747
Sept. 7	L	13-34	* Tulane	16,307
Sept. 14	W	36-17	Louisiana-Lafayette	19,569
Sept. 21	L	11-41	at #3 Texas	82,936
Oct. 5	L	17-34	* at TCU	24,088
Oct. 12	L	34-51	* at UAB	13,897
Oct. 19	W	56-42	*Army	16,469
Nov. 2	W	26-21	* at Memphis	20,532
Nov. 9	L	48-54 (30T)	* East Carolina	13,669
Nov. 16	L	14-47	* at Cincinnati	14,023
Nov. 23	L	14-32	USF	12,856
Nov. 30	W	27-10	* Louisville	11,048
All home an	moc n	aved at John	O'Ouinn Field at Robertson Sta	dium

ART BRILES

2003-07 • 34-28

1 Conference USA Championship **3 Bowl Games**

2003 (7-6 · 4-4 C-USA)

• Sheraton Hawai'i Bowl

	Aug. 30	W	48-14	Rice	25,355
	Sept. 6	L	3-50	at #5 Michigan	109,580
	Sept. 13	W	21-14	at Louisiana-Lafayette	11.127
	Sept. 20	W	42-35	Mississippi State	26,233
	Sept. 30	W	27-13	* at East Carolina	33,250
	Oct. 11	W	45-42	* at Tulane	27,420
	Oct. 18	L	14-45	* Memphis	22,623
	Oct. 25	L	55-62	* #15 TCU	21,136
	Nov. 8	L	10-31	* Southern Miss	20,377
	Nov. 15	W	34-14	* at Army	31,638
	Nov. 22	L	45-66	* at Louisville	33,268
	Nov. 29	W	56-28	* UAB	15,120
Sherat	on Hawai'	i Bov	vl – Hono	lulu	
	Dec. 25	L	48-54 (30	OT) vs. Hawai'i	29,005
	All home gai	mes p	layed at Jol	nn O'Quinn Field at Robertson S	tadium

2004 (3-8 • 3-5 C-USA)

Sept. 5	L	7-10	vs. Rice (Rel.)	28,726
Sept. 11	L	13-63	at #2 Oklahoma	84,280
Sept. 18	W	35-21	* Army (Rob.)	18,687
Sept. 23	L	13-38	#4 Miami, Fla. (Rel.)	36,698
Oct. 2	L	14-41	* at Memphis	35,297
0ct. 7	L	29-35 (OT)	* at Southern Miss	28,625
Oct. 23	L	27-34	* at TCU	36,276
Oct. 30	W	24-3	* Tulane (Rob.)	17,204
Nov. 6	W	34-24	* East Carolina (Rob.)	13,069
Nov. 13	L	7-20	* at UAB	13,240
Nov. 20	L	27-65	* #8 Louisville (Rob.)	20,176
Rob. – P	layed	at John O'Qu	inn Field at Robertson Stadium;	
		Rel – Plaved o	nt Reliant Stadium	

2005 (6-6 • 4-4 C-USA)

• Fort Worth Bowl

				101411 00111	
	Sept. 1	L	24-38	Oregon (Rel.)	19,981
	Sept. 10	W	31-10	Sam Houston St. (Rob.)	15,649
	Sept. 16	L	41-44 (20	T)* at UTEP	45,558
	0ct. 1	W	30-23	* at Tulsa	15,580
	0ct. 8	W	35-14	* vs. Tulane (1)	15,454
	Oct. 15	L	20-35	*Memphis (Rob.)	12,800
	Oct. 22	W	28-16	at Mississippi State	40,957
	Nov. 5	L	29-31	* at UCF	32,635
	Nov. 13	W	27-24	* Southern Miss (Rob.)	15,119
	Nov. 19	L	24-29	* SMU (Rob.)	14,650
	Nov. 26	W	35-18	* Rice (Rob.)	12,125
Fort W	orth Bowl	– Fo	rt Worth, 1	Texas	
	Dec. 23	L	13-42	vs. Kansas	33,505
	Dala	Diana	datiohn 0/0	winn Field at Dohoutron Ctadium.	

Rob. – Played at John O'Quinn Field at Robertson Sta Rel. – Played at Reliant Stadium 1 - played at Cajun Field in Lafayette, La., due to Hurricane Rita

2006 (10-4 • 7-1 C-USA)

AutoZone Liberty Bowl

Conference USA Champions

- Co	nferer	ıce	USA Wes	<u>t Division Co-Cha</u>	mpions
	Sept. 2	W	31-30	* at Rice	23,352
	Sept. 9	W	45-7	* Tulane	16,506
	Sept. 16	W	42-22	Grambling State	27,302
	Sept. 23	W	34-25	Oklahoma State	28,260
	Sept. 30	L	13-14	at Miami (Fla.)	36,107
	0ct. 7	L	28-31	Louisiana-Lafayette	17,543
	Oct. 14	L	27-31	* at Southern Miss	32,317
	Oct. 21	W	34-17	*UTEP	18,154
	Oct. 28	W	51-31	*UCF	13,242
	Nov. 4	W	27-10	*Tulsa	22,542
	Nov. 11	W	37-27	* at SMU	20,350
	Nov. 18	W	23-20 (OT)	* at Memphis	20,344
Confere	nce USA (han	npionship –	Houston (Robertson S	tadium)
	Dec. 1	W	34-20	Southern Miss	31,818
A.sta Zas	a I ihauti	. Das	ul Mamak	is Town	

AutoZone Liberty Bowl – Memphis, Tenn. Dec. 29 L 36-44 South Carolina

56,103 All home games played at John O'Quinn Field at Robertson Stadium

2007 (8-5 • 6-2 C-USA)

Texas Bowl

• Conference USA West Division Co-Champions

Sept. 1	L	27-48	at Oregon	57,662
Sept. 15	W	34-10	* at Tulane	21,311
Sept. 22	W	38-27	Colorado State	22,468
Sept. 29	L	35-37	* East Carolina	20,719
0ct. 6	L	24-30	at Alabama	92,138
Oct. 13	W	56-48	* Rice	26,514
0ct. 20	W	49-10	* at UAB	11,588
Oct. 27	W	34-31	* at UTEP	35,116
Nov. 4	W	38-28	* SMU	22,274
Nov. 10	L	7-56	* at Tulsa	25,428
Nov. 17	W	35-28	* Marshall	21,116
Nov. 24	W	59-6	Texas Southern	12,139

Texas Bowl – Houston (Reliant Stadium)

Dec. 28 L 13-20 vs. TCU 62
Interim head coach Chris Thurmond coached Houston in the Texas Bowl 62.097 All home games played at John O'Quinn Field at Robertson Stadium

KEVIN SUMLIN

2008-11 • 35-17

2 Conference USA West Division Championships 2 Bowl Games • 1 Bowl Win

2008 (8-5 • 6-2 C-USA)

• Bell Helicopter Armed Forces Bowl Champions

Aug. 50	VV	22-2	Southern	20,333
Sept. 6	L	37-56	at Oklahoma State	45,001
Sept. 13	L	28-31	vs. Air Force (1)	2,546
Sept. 20	L	25-28	at Colorado State	21,539
Sept. 27	W	41-24	* at #23/RV East Carolina	43,641
Oct. 8	W	45-20	* UAB	18,526
Oct. 18	W	44-38	* at SMU	18,972
Oct. 28	L	23-37	* at Marshall	20,716
Nov. 8	W	42-13	* Tulane	23,522
Nov. 15	W	70-30	#25/24 Tulsa	20,855
Nov. 22	W	42-37	* UTEP	18,134
Nov. 29	L	42-56	* at Rice	35,534

Bell Helicopter Armed Forces Bowl – Fort Worth, Texas

Dec. 31 W 34-28 vs. Air Force 4
All home games played at John O'Quinn Field at Robertson Stadium
1 – played at Gerald J. Ford Stadium in Dallas due to Hurricane Ike

139

RESULTS

2009 (10-4 • 6-2 C-USA)

• Bell Helicopter Armed Forces Bowl

Conterence USA West Division Co-Champions							
	Sept. 5	W	55-7	Northwestern State	22,043		
	Sept. 12	W	45-35	at #5/6 Oklahoma State	50,875		
#17/23	Sept. 26	W	29-28	Texas Tech	32,114		
#12/15	Oct. 3	L	41-58	* at UTEP	26,793		
rv/rv	Oct. 10	W	31-24	at Mississippi State	48,019		
#23/23	Oct. 17	W	44-16	* at Tulane	22,891		
#17/17	Oct. 24	W	38-15	* SMU	26,889		
#15/16	Oct. 31	W	50-43	* Southern Miss	20,125		
#13/15	Nov. 7	W	46-45	* at Tulsa	20,243		
#13/12	Nov. 14	L	32-37	* at UCF	34,437		
#24/22	Nov. 21	W	55-14	* Memphis	22,036		
#25/20	Nov. 28	W	73-14	* Rice	28,243		
Conference USA Championship Game – Greenville, N.C.							
#18/18	Dec. 5	L	32-38	at East Carolina	33,048		
Bell He	elicopter <i>l</i>	\rme	d Forces B	Bowl – Fort Worth, Texas			
rv/#25	Dec. 31	L	20-47	vs. Air Force	41,414		

2010 (5-7 • 4-4 C-USA)

All home games played at John O'Quinn Field at Robertson Stadium

	_	•	0 (5)	7 7 C 05A)	
rv/rv	Sept. 4	W	68-28	Texas State	32,119
rv/rv	Sept. 10	W	54-24	*UTEP	32,119
#23/23	Sept. 18	L	13-31	at UCLA	54,407
rv/rv	Sept. 25	W	42-23	*Tulane	32,007
/rv	Oct. 9	L	24-47	Mississippi State	32,067
	Oct. 16	L	31-34	* at Rice	26,342
	Oct. 23	W	45-20	* at SMU	20,741
	Oct. 30	W	56-17	* at Memphis	19,731
	Nov. 5	L	33-40	* UCF	32,008
	Nov. 13	L	25-28	* Tulsa	30,046
	Nov. 20	L	41-59	* at Southern Miss	32,606
	Nov. 27	L	20-35	at Texas Tech	53,461
	All home ga	mes p	layed at Joh	ın O'Quinn Field at Robertson .	Stadium

2011 (13-1 • 8-0 C-USA)

TicketCity Bowl Champions
 Conference USA West Division Champions
 No 18 (AP) • No. 14 (USA TODAY Coaches)

			,	i (obii i obiii doddii	,
rv/rv	Sept. 3	W	38-34	UCLA	31,144
rv/rv	Sept. 9	W	48-23	at North Texas	28,075
rv/rv	Sept. 17	W	35-34	at Louisiana Tech	24,628
rv/rv	Sept. 24	W	56-0	Georgia State	32,005
rv/rv	Sept. 29	W	49-24	* at UTEP	24,111
rv/rv	Oct. 8	W	56-3	* East Carolina	30,126
21/20	Oct. 22	W	63-28	* Marshall	32,107
18/18	Oct. 27	W	73-34	* Rice	32,112
14/14	Nov. 5	W	56-13	* at UAB	13,909
11/11	Nov. 10	W	73-17	* at Tulane	17,657
11/10	Nov. 19	W	37-7	* SMU	32,207
8/7	Nov. 25	W	48-16	* at Tulsa	29,015
Confer	ence USA (Char	npionship	– Houston (Robertson Stac	lium)
7/6	Dec. 3	L	28-49	#24/23 Southern Miss	32,413
Ticket	City Bowl -	- Da	llas (Cotto	n Bowl)	
20/17	Jan. 1	W	30-14	#24/23 Penn State	46,817

Interim head coach Tony Levine coached Houston in the TicketCity Bowl All home games played at John O'Quinn Field at Robertson Stadium

TONY LEVINE 2012-14 • 21-17

2 Bowl Games • 1 Bowl Win

2012 (5-7 • 4-4 C-USA)

_	-	- 12 -		
Sept. 1	L	13-30	Texas State	32,207
Sept. 8	L	49-56	Louisiana Tech	29,142
Sept. 15	L	6-37	at #22 UCLA	53,723
Sept. 29	W	35-14	* at Rice (1)	32,718
Oct. 6	W	44-21	North Texas	25,476
Oct. 13	W	39-17	* UAB	25,242
Oct. 18	L	42-72	* at SMU	16,459
Oct. 27	W	45-35	* UTEP	27,433
Nov. 3	L	28-48	* at East Carolina	45,455
Nov. 10	L	7-41	* Tulsa	25,827
Nov. 17	L	41-44	* at Marshall	18,831
Nov. 24	W	40-17	* Tulane	25,402
	1-1	laved at Reli	ant Stadium in Houston	

All home games played at John O'Quinn Field at Robertson Stadium

2013 (8-5 • 5-3 American)

BBVA Compass Bowl

		DDVA	compass bown	
Aug. 3	0 W	62-13	Southern (Rel.)	26,205
Sept. 7	W	22-13	* at Temple	27,328
Sept. 2	21 W	31-26	vs. Rice (Rel.)	34,831
Sept. 2	8 W	59-28	at UTSA	32,487
Oct. 12	2 W	25-15	* Memphis (BBVA)	20,103
Oct. 19	L	46-47	BYU (Rel.)	33,115
0ct. 26	W	49-14	* at Rutgers	52,200
Oct. 31	l W	35-23	* USF (Rel.)	22,707
Nov. 9	L	14-19	* at #19/21 UCF	45,455
Nov. 16	L	13-20	* at #19/13 Louisville	53,027
Nov. 2	3 L	17-24	* Cincinnati (BBVA)	20,197
Nov. 29	W	34-0	* SMU	23,210
BBVA Compass	Bowl	– Birmin	gham, Ala.	
Jan. 4	L	24-41	vs. Vanderbilt	42,717
	Rel	- plaved at	Reliant Stadium in Houston	

BBVA — played at BBVA Compass Stadium in Houston

2014 (8-5 • 5-3 American)

Lockheed Martin Armed Forces Bowl Champions

· LU	Riiccu	wiai	CIII AI III	ica i di ces bowi ciiai	iibioiis
	Aug. 29	L	7-27	UTSA	40,755
	Sept. 6	W	47-0	Grambling State	30,081
	Sept. 11	L	25-33	at #25/rv BYU	57,630
	Sept. 20	W	47-14	UNLV	23,408
	Oct. 2	L	12-17	* UCF	26,685
	Oct. 11	W	28-24	* at Memphis	32,784
	Oct. 17	W	31-10	* Temple	21,471
	Nov. 1	W	27-3	* at USF	29,782
	Nov. 8	L	24-31	* Tulane	32,205
	Nov. 22	W	38-28	* Tulsa	23,572
	Nov. 28	W	35-9	* at SMU	15,446
	Dec. 6	L	31-38	* at Cincinnati	24,606
a elch a	ad Martin	Arm	ad Earcas	Dowl Fort Worth Toyas	

Jan. 2 W 35-34 vs. Pittsburgh

Interim head coach David Gibbs coached in Armed Forces Bowl
All home games played at TDECU Stadium

37,888

TOM HERMAN 2014-16 • 24-4

1 American Championship 1 Bowl Game • 1 Bowl Win

2015 (13-1 • 7-1 American)

- Chick-fil-A Peach Bowl Champions
- American Athletic Conference Champions
- American Athletic Conference West Division Champions

· No.	8 (AF) • No.	8 (USA TODAY Coache	s)
Camb F	1A/	E2 24	Tonnoccoo Toch	

	Sept. 5	W	52-24	Tennessee Tech	30,479			
	Sept. 12	W	34-31	at Louisville	50,019			
rv/rv	Sept. 26	W	59-14	Texas State	32,257			
rv/rv	Oct. 3	W	38-24	* at Tulsa	17,146			
rv/rv	Oct. 8	W	49-28	* SMU	25,204			
#24/rv	Oct. 16	W	42-7	* at Tulane	21,522			
#21/22	Oct. 24	W	59-10	* at UCF	28,350			
#18/19	Oct. 31	W	34-0	Vanderbilt	29,565			
#18/18	Nov. 7	W	33-30	* Cincinnati	32,889			
#16/16	Nov. 14	W	35-34	* #25/25 Memphis	42,159			
#13/14	Nov. 21	L	17-20	* at UConn	26,879			
#21/21	Nov. 27	W	52-31	* #16/15 Navy	40,562			
Americ	an Champ	ions	hip – Hou	ston (TDECU Stadium)				
#17/18	Dec. 5	W	24-13	#20/21 Temple	35,721			
Chick-fi	Chick-fil-A Peach Bowl — Atlanta (Georgia Dome)							
#14/16	Dec. 31	W	38-24	vs. #9/8 Florida State	71,007			
		All h	ome games	played at TDECU Stadium				

2016 (9-4 • 5-3 American)

· Las Vegas Bowl

	Las Vegas Dowi							
Advoca	re Texas k	(icko	ff – Houst	on (NRG Stadium)				
#15/13	Sept. 3	W	33-23	vs. #3/3 Oklahoma	71,016			
#6/7	Sept. 10	W	42-0	Lamar	39,402			
#6/7	Sept. 15	W	40-16	* at rv/nr Cincinnati	40,015			
#6/7	Sept. 24	W	64-3	at Texas State	33,133			
#6/7	Sept. 29	W	42-14	* UConn	40,873			
#6/5	0ct. 8	L	40-46	* at Navy	34,531			
#13/12	Oct. 15	W	38-31	* nr/rv Tulsa	38,221			
#11/11	Oct. 22	L	16-38	* at SMU	25,079			
rv/#24	Oct. 29	W	31-24	* UCF	35,846			
rv/rv	Nov. 12	W	30-18	* Tulane	36,552			
rv/rv	Nov. 17	W	36-10	#3/3/5 Louisville	42,822			
#18/21	Nov. 25	L	44-48	* at Memphis	36,527			
Las Veg	jas Bowl –	- Las	Vegas					
rv/rv	Dec. 17	L	10-34	vs. rv/rv San Diego State	29,286			

Head Coach Major Applewhite coached in Las Vegas Bowl All home games played at TDECU Stadium





MAJOR APPLEWHITE

2016 – present • 15-11 2 Bowl Games

2017 (7-5 • 5-3 American)

• Hawai'i Bowl

rv/rv	Sept. 2	lurric	ane Harvey	UTSA	
rv/rv	Sept. 9	W	19-16	at nr/rv Arizona	43,334
rv/rv	Sept. 16	W	38-3	Rice	38,900
rv/rv	Sept. 23	L	24-27	rv/nr Texas Tech	36,383
	Sept. 30	W	20-13	* at Temple	24,024
	Oct. 7	W	35-22	* SMU	31,153
	Oct. 14	L	17-45	* at Tulsa	19,198
	Oct. 19	L	38-42	* #25/rv Memphis	30,001
	Oct. 28	W	28-24	* at #17/14 USF	32,316
	Nov. 4	W	52-27	* ECU	29,810
	Nov. 18	L	17-20	* at Tulane	19,026
	Nov. 24	W	24-14	* Navy	29,252
Hawai	'i Bowl – H	lono	lulu (Aloha	Stadium)	
	Dec. 24	L	27-33	vs. rv/rv Fresno State	20,546
		ΔII h	от <i>е пате</i> с п	layed at TDFCII Stadium	

2018 (8-5 • 5-3 American)

· Lockheed Martin Armed Forces Bowl

rv/rv	Sept. 1	W	45-27	at Rice	26,390	
rv/rv	Sept. 8	W	45-18	Arizona	32,534	
rv/rv	Sept. 15	L	49-63	at Texas Tech	53,484	
-/rv	Sept. 22	W	70-14	Texas Southern	29,970	
	Oct. 4	W	41-26	* Tulsa	29,970	
	Oct. 13	W	42-20	* at ECU	29,823	
rv/rv	Oct. 20	W	49-36	* at Navy	33,924	
rv/rv	Oct. 27	W	57-36	* #21/20 USF	31,631	
#17/17	Nov. 3	L	31-45	* at SMU	23,654	
	Nov. 10	L	49-59	* Temple	30,862	
	Nov. 15	W	48-17	* Tulane	24,209	
	Nov. 23	L	31-52	* at Memphis	27,790	
Armed	Armed Forces Bowl – Fort Worth, Texas (Amon G. Carter Stadium)					
	Dec. 22	L	14-70	vs. #22/25 Army	44,738	
	All home games played at TDECU Stadium					

DANA HOLGORSEN

HOUSTONFOOTBALL

2019 - present • 7-13

1 Bowl Game

2019	(4- 2 .	2-6 4	merica	n)
ZUI 7	14 ⁻ 0 •	Z-0 A	illerica	

		•		//////	,
-/rv	Sept. 1	L	31-39	at #4/4 Oklahoma	84,534
	Sept. 7	W	37-17	Prairie View A&M	29,360
AdvoC	are Texas k	(icko	ff (NRG St	adium, Houston)	
	Sept. 13	L	24-31	vs. #20/20 Washington St	ate 40,523
	Sept. 19	L	31-38	* at Tulane	21,032
	Sept. 28	W	45-26	at North Texas	30,123
	Oct. 12	L	23-38	* #25/rv Cincinnati	25,716
	Oct. 19	W	24-17	* at UConn	19,760
	Oct. 24	L	31-34	* #16/17 SMU	24,543
	Nov. 2	L	29-44	* at rv/rv UCF	41,361
	Nov. 16	L	27-45	#18/18 Memphis	25,149
	Nov. 23	W	24-14	* at Tulsa	16,120
	Nov. 30	L	41-56	* #24/24 Navy	22,284
		Allh	оте аате:	s played at TDECU Stadium	

2020 (3-5 • 3-3 American)

• New Mexico Bowl

	Oct. 8	W	49-31	* Tulane	8,164
rv/rv	Oct. 16	L	26-43	#14/13 BYU	10,092
	0ct. 24	W	37-21	at Navy	3,600
–/rv	Oct. 31	L	21-44	* –/rv UCF	8,630
	Nov. 7	L	10-38	* at #6/6 Cincinnati	
	Nov. 14	W	56-21	* USF	8,266
	Dec. 12	L	27-30	* at Memphis	9,475
New N	lexico Bov	vI – F	risco, Texa	as (Toyota Stadium)	
	Dec. 24	L	14-28	vs. Hawai'i	2,060
		All h	ome games	played at TDECU Stadium	





When obstacles arise, you break through the crowd. You're our kind of competitor.



HOUSTONFOOTBALL

2021 SEASON

ATTENDANCE RECORDS

				TTENDANCE bowl games	
1.	287,530	7	1966	Astrodome	1.
2.	274,044	6	1967	Astrodome	2.
3.	271,836	8	2015	TDECU Stadium	3.
4	233,716	6	2016	TDECU Stadium	4.
5.	227,084	6	1979	Astrodome	5.
6.	222,439	5	1977	4 Astrodome, 1 Rice	6.
7.	222,114	7	2011	Robertson Stadium	7.
8.	214,744	6	1970	Astrodome	8.
9.	210,106	6	1965	Astrodome	9.
10.	199,380	6	1980	Astrodome	10.
11	198,177	7	2014	TDECU Stadium	11.
12.	196,665	6	1981	Astrodome	12.
13.	196,266	5	1978	Astrodome	13.
14.	195,499	6	2017	TDECU Stadium	14.
15.	190,729	7	2012	Robertson Stadium	15.
16.	190,366	6	2010	Robertson Stadium	16.
17.	182,200	6	1952	Rice Stadium	17.
18.	181,651	5	1969	Astrodome	18.
19.	181,614	6	1982	Astrodome	19.
20.	179,803	5	1976	3 Astrodome, 2 Rice	20.
21.	179,029	6	2018	TDECU Stadium	21.
22.	176,090	6	1971	Astrodome	22.
23.	175,277	8	2006	Robertson Stadium	23.
24.	174,695	5	1968	Astrodome	24.
25.	168,009	5	1956	Rice Stadium	25.
26.	163,958	6	1984	Astrodome	26.
27.	162,567	6	1973	Astrodome	27.
28.	159,356	6	1990	Astrodome	28.
29.	151,450	6	2009	Robertson Stadium	29.
30.	150,631	5	1958	Rice Stadium Astrodome	30. 31.
31. 32.	150,468 145,537	6	1991 2013	4 Reliant, 2 BBVA Compass	32.
33.	144,352	5	1983	Astrodome	33
34.	144,332	5	1989	Astrodome	34.
3 4 .	139,656	6	1988	Astrodome	35.
36.	139,030	6	2003	Robertson Stadium	36.
37.	131,094	6	1975	Astrodome	37.
37. 38	127,592	5	2019	TDECU Stadium	38.
39.	125,230	6	2019	Robertson Stadium	39.
40.	123,230	5	1962	Rice Stadium	40.
41.	120,000	6	1955	Rice Stadium	41.
42.	118,171	5	1985	Astrodome	42.
43.	118,000	5	1960	Rice Stadium	43.
44.	116,744	6	2001	Robertson Stadium	44.
45.	116,823	5	1972	Astrodome	45.
46.	116,310	5	1987	Astrodome	46.
47.	112,900	5	1954	Rice Stadium	47.
48.	111,830	5	1992	4 Astrodome, 1 Rice	48.
49	109,000	6	1964	5 Rice, 1 Robertson	49.
50.	107,592	5	2008	Robertson Stadium	50.
51.	106,540	5	1994	Astrodome	51.
52.	106,000	5	1959	Rice Stadium	52.
53.	105,834	5	2004	4 Robertson, 1 Reliant	53.
54.	105,306	6	1996	4 Astrodome, 2 Robertson	54.
55.	100,014	5	1999	Robertson Stadium	55.
56.	100,000	3	1957	Rice Stadium	56.
JU.					

	ΚĽ	L	Uľ	פעז			
AVERAGE HOME ATTENDANCE does not include bowl games							
1.	45,674	6	1967	Astrodome			
2.	44,488	5	1977	4 Astrodome, 1 Rice			
3.	41,076	7	1966	Astrodome			
4.	39,254	5	1978	Astrodome			
5.	38,953	6	2016	TDECU Stadium			
6.	37,848	6	1979	Astrodome			
7.	36,331	5	1969	Astrodome			
8.	35,961	5	1976	3 Astrodome, 2 Rice			
9.	35,796	5	1970	Astrodome			
10.	35,018	6	1965	Astrodome			
11.	34,949	5	1968	Astrodome			
12.	33,980	8	2015	TDECU			
13.	33,602	5	1956	Rice Stadium			
14.	33,334	3	1957	Rice Stadium			
15.	33,230	6	1980	Astrodome			
16.	32,778	6	1981	Astrodome			
17.	32,584	5	2017	TDECU Stadium			
18.	31,731	6	2011	Robertson Stadium			
19.	31,728	6	2010	Robertson Stadium			
20.	30,367	6	1952	Rice Stadium			
21.	30,269	6	1982	Astrodome			
22.	30,127	5	1958	Rice Stadium			
23.	30,094	5	1991	Astrodome			
24.	29,838	6	2018	TDECU Stadium			
25.	29,343	6	1971	Astrodome			
26.	28,870	5	1983	Astrodome			
27.	28,450	5	1989	Astrodome			
28.	28,311	7	2014	TDECU Stadium			
29.	27,327	6	1984	Astrodome			
30.	27,247	7	2012	Robertson Stadium			
31.	27,095	6	1973	Astrodome			
32.	26,589	6	1990	Astrodome			
33	25,518	5	2019	TDECU Stadium			
34.	25,242	6	2009	Robertson Stadium			
35.	24,600	5	1962	Rice Stadium			
36.	24,375	5	1951	Rice Stadium			
37.	24,256	6	2013	4 Reliant, 2 BBVA Compass			
38.	23,634	5	1985	Astrodome			
39.	23,600	5	1960	Rice Stadium			
40.	23,276	6	1988	Astrodome			
41.	23,265	5	1972	Astrodome			
42.	23,262	5	1987	Astrodome			
43.	22,580	5	1954	Rice Stadium			
44.	22,366	5	1992	4 Astrodome, 1 Rice			
45.	21,518	5	2008	Robertson Stadium			
46.	21,910	8	2006	Robertson Stadium			
47.	21,849	6	1975	Astrodome			
48.	21,807	6	2003	Robertson Stadium			
49.	21,595	4	1974	Astrodome			
50.	21,308	5	1994	Astrodome			
51.	21,200	5	1959	Rice Stadium			
52.	21,167	5	2004	4 Robertson, 1 Reliant			
53.	20,872	6	2007	Robertson Stadium			
54.	20,003	5	1999	Robertson Stadium			
55.	20,000	4	1963	Rice Stadium			
56.	20,000	6	1955	Rice Stadium			
F7	0.700	4	2020	TDECH Chadium			

TOP-25 ALL-TIME HOM	E CROWDS
includes games played at Rice Stad	

•	and Robertson Stadium	
72,124	vs. Texas, 11/5/77	Rice
70,001	vs. Texas A&M, 9/25/76	Rice
67,009	vs. Texas A&M, 10/13/56	Rice
65,131	vs. Texas A&M, 9/27/58	Rice
56,000	vs. Mississippi State, 9/29/56	Rice
55,155	vs. Texas, 11/10/79	Astrodome
55,000	vs. Baylor, 9/22/51	Rice
54,000	vs. Texas A&M, 9/20/52	Rice
53,356	vs. Georgia, 11/4/68	Astrodome
52,589	vs. Texas, 11/7/81	Astrodome
52,483	vs. N.C. State, 10/7/67	Astrodome
		Astrodome
		Rice
		Rice
		<u>Astrodome</u>
		Astrodome
		Astrodome
		Astrodome
		Rice
	vs. Texas, 11/5/83	Astrodome
		Astrodome
46,525	vs. Texas A&M, 10/11/80	Astrodome
46,302	vs. Texas A&M, 10/9/82	Astrodome
46,050	vs. Memphis, 11/11/67	Astrodome
	70,001 67,009 65,135 56,000 55,155 55,000 54,000 53,356 52,589 52,483 52,156 52,000 51,000 47,911 47,870 47,193 46,869 46,525	72,124 vs. Texas, 11/5/77 70,001 vs. Texas A&M, 9/25/76 67,009 vs. Texas A&M, 9/25/76 65,131 vs. Texas A&M, 9/27/58 66,000 vs. Mississippi State, 9/29/56 55,155 vs. Texas, 11/10/79 55,000 vs. Baylor, 9/22/51 54,000 vs. Texas A&M, 9/20/52 53,356 vs. Texas, 11/4/68 52,589 vs. Texas, 11/7/81 52,483 vs. N.C. State, 10/7/67 52,156 vs. Texas A&M, 10/14/78 52,000 vs. Miami (Fla.), 9/21/57 51,000 vs. Arkansas, 10/28/78 48,049 vs. Mississippi, 10/25/69 47,911 vs. Mississippi, 10/25/69 47,912 vs. Mississippi State, 10/15/66 47,192 vs. Mississippi State, 10/15/66 47,192 vs. Arkansas, 10/23/76 47,103 vs. Texas, 11/5/83 46,869 vs. Alabama, 10/24/70 46,525 vs. Texas A&M, 10/11/80 46,302 vs. Texas A&M, 10/11/80

TOP TDECU STADIUM CROWDS

Astrodome

11/17/16

9/5/15 10/19/17

9/22/18

10/4/18 11/4/17

vs. Texas, 11/11/89

42,822 vs. #3/3 Louisville

	72,022	V3. II J/ J LOUISVIIIC	11/1//10
2.	42,159	vs. Memphis	11/14/15
3.	40,873	vs. UConn	9/29/16
4.	40,755	vs. UTSA	8/29/14
5.	40,562	vs. Navy	11/27/15
<u>6.</u> 7.	39,402	vs. Lamar	9/10/16
7.	38,900	vs. Rice	9/16/17
8.	38,221	vs. Tulsa	10/15/16
9.	36,552	vs. Tulane	11/12/16
10.	36,383	vs. Texas Tech	9/23/17
Ame	erican Cha	ampionship Game	
11.	35,721	vs. Temple	12/5/15
12.	35,846 35,257	vs. UCF	10/29/16
13.	35,257	vs. Texas State	9/26/15
14.	32,889	vs. Cincinnati	11/7/15
<u>15.</u>	32,534	vs. Arizona	9/8/18
16.	32,205	vs. Tulane	11/8/14
17.	31,163	vs. USF	10/27/18
18.	31,153	vs. SMU	10/7/17
19.	30,862	vs. Temple	11/10/18
20	30 081	vs. Grambling State	9/6/14

TOP ROBERTSON STADIUM CROWDS

vs. Tennessee Tech

vs. Texas Southern

vs. Tulsa vs. ECU

vs. #25/rv Memphis

30,479

30,001

29,970

29,823 29,810

23.

20.

28,260

(primary stadium from 1995-2012) 32, 413 vs. Southern Miss 2. 32,207 vs. Texas State 9/1/12 32,207 vs. SMU 11/19/11 4. 32,119 vs. UTEP 9/10/10 32,119 32,114 9/4/10 vs. Texas State 6. vs. Texas Tech 9/26/09 vs. Rice 10/27/11 32,112 vs. Marshall 10/22/11 32,107 vs. Mississippi State 32,067 10/9/10 9/25/10 10. 32,009 vs. Tulane

vs. Oklahoma State

8,788

2020

TDECU Stadium

9/23/06

^{11.} 32,008 vs. UCF 11/5/10 12. 32,005 9/24/11 vs. Georgia State 31,818 12/1/06 13. vs. Southern Miss 31,784 9/22/01 14. vs. Texas 31,784 9/4/99 vs. Rice 16. 31,144 vs. UCLA 9/3/11 17. 30,126 vs. East Carolina 10/8/11 18. 30,046 vs. Tulsa 11/13/10 19. 29,142 vs. Louisana Tech 9/8/12

ATTENDANCE RECORDS

TOP HOUSTON ASTRODOME CROWDS

- 11	TOP HOUSTON ASTRODOME CROWDS				
	_	rimary stadium from 19			
1.	55,155	vs. Texas	11/10/79		
2.	53,356	vs. Georgia	11/4/68		
3.	52,589	vs. Texas	11/7/81		
4.	52,483	vs. NC State	10/7/67		
5.	52,156	vs. Texas A&M	10/14/78		
6.	50,913	vs. Arkansas	10/28/78		
7.	48,049	vs. Mississippi	10/25/69		
8.	47,911	vs. Texas	11/9/91		
9.	47,870	vs. Mississippi State	10/15/66		
10.	47,103	vs. Texas	11/5/83		
11.	46,869	vs. Alabama	10/24/70		
12.	46,525	vs. Texas A&M	10/11/80		
13.	46,302	vs. Texas A&M	10/9/82		
14.	46,050	vs. Memphis	11/11/67		
15.	45,586	vs. Texas	11/11/89		
16.	45,141	vs. Texas A&M	10/13/90		
17.	43,989	vs. Texas Tech	11/19/77		
18.	43,917	vs. Rice	9/15/73		
19.	43,743	vs. Oklahoma State	10/1/66		
20.	43,409	vs. SMU	10/20/79		
21.	42,361	vs. Texas A&M	10/8/88		
22.	42,061	vs. Tulsa	11/5/66		
23.	41,889	vs. Oklahoma State	10/12/68		
24.	41,769	vs. Wake Forest	9/29/67		
25.	41,371	vs. Baylor	10/6/79		

TOP CROWDS AT RICE STADIUM

	primary stadium from 1951-64					
1.	72,124	vs. Texas	11/5/77			
2.	70,001	vs. Texas A&M	9/25/76			
3.	67,009	vs. Texas A&M	10/13/56			
4.	65,131	vs. Texas A&M	9/27/58			
5.	56,000	vs. Mississippi State	9/29/56			
6.	55,000	vs. Baylor	9/22/51			
7.	54,000	vs. Texas A&M	9/20/52			
8.	52,000	vs. Miami (Fla.)	9/21/57			
9.	51,000	vs. Texas A&M	9/29/62			
10.	47,192	vs. Arkansas	10/23/76			
11.	45,000	vs. Mississippi	9/19/59			
12.	44,000	vs. Mississippi	9/17/60			
13.	42,000	vs. Texas A&M	10/8/60			
	42,000	vs. Texas A&M	10/9/54			
15.	34,000	vs. Mississippi	11/8/52			
16.	33,000	vs. Baylor	11/15/52			
17.	32,000	vs. Baylor	9/22/62			
18.	31,000	vs. Tulsa	10/11/52			
19.	30,000	vs. Auburn	9/21/63			
	30,000	vs. Mississippi	10/5/63			
21.	28,000	vs. Auburn	10/26/57			
	28,000	vs. Texas Tech	10/22/55			
23.	27,000	vs. Mississippi State	9/30/61			
	27,000	vs. Alabama	9/26/59			
	27,000	vs. Oklahoma State	10/18/58			
	27,000	vs. Oklahoma State	10/15/55			

TOP ROAD CROWDS

1.	109,580	at Michigan	9/6/03
2.	106,417	at Tennessee	9/26/98
3.	104,968	at Michigan	9/26/92
4.	104,196	at Michigan	9/25/93
5.	92,138	at Alabama	10/6/07
6.	91,740	at Ohio State	9/24/94
7.	86,520	at Georgia	12/1/01
8.	84,672	at Florida	9/2/95
9.	84,534	at Oklahoma	9/19/19
10.	84,280	at Oklahoma	11/11/03
11.	83,053	at Texas	11/11/78
12.	82,936	at Texas	9/21/02
13.	82,469	at LSU	9/9/00
14.	82,457	at Texas	11/10/90
15.	81,592	at Texas	9/23/00
16.	81,591	at Alabama	8/30/97
17.	80.348	at Texas	11/10/84
18.	80,303	at LSU	9/7/96
19.	80,110	at Alabama	9/11/99
20.	79,154	at Texas	11/8/80
21.	77,809	at Texas	11/6/76
22.	76,671	at LSU	11/13/99
23.	76,657	at Texas	11/6/82
24.	75,833	at Michigan State	9/23/67
25.	71,842	at Miami	11/12/91

HOME OPENER CROWDS

TDECU Stadium (2014 –)			
Oct. 8, 2020	8,164	Tulane	
Sept. 7, 2019	29,360	Prairie View A&M	
Sept. 16, 2018	32,534	Arizona	
Sept. 16, 2017		Rice	
Sept. 10, 2016	39,402	Lamar	
Sept. 5, 2015	30,479	Tennessee Tech	
Aug. 29, 2014	40,755	UTSA	

Reliant Stadium/BBVA Compass (2013)

Robertson Stadium (1995-2012)		
Sept. 1, 2012	32,207	Texas State
Sept. 3, 2011	31,144	UCLA
Sept. 4, 2010	32,119	Texas State
Sept. 5, 2009	22,043	Northwestern State
Aug. 30, 2008	26,555	Southern
Sept. 22, 2007	22,468	Colorado State
Sept. 9, 2006	16,506	Tulane
Sept. 1, 2005	19,981*	Oregon
Sept. 18, 2004	18,687	Army
Aug. 30, 2003	25,355	Rice
Sept. 7, 2002	16,307	Tulane
Sept. 1, 2001	23,985	Rice
Sept. 16, 2000	25,112	Army
Sept. 4, 1999	31,784	Rice
Sept. 12, 1998	17,540	Minnesota
Sept. 6, 1997	37,652**	California
Aug. 31, 1996	14,110	Sam Houston State

Sept. 9, 1995 20,520 * Opened season at Reliant Stadium

Louisiana Tech


TOP NEUTRAL CROWDS

Rk.	Att.	Opponent	Event	Venue	City	Date
1.	72,032	Nebraska	Cotton Bowl	Cotton Bowl	Dallas	1/1/80
2.	72,000	Notre Dame	Cotton Bowl	Cotton Bowl	Dallas	1/1/79
3.	71,016	Oklahoma	Advocare Texas Kickoff	NRG Stadium	Houston	9/3/16
4.	71,007	Florida State	Chick-fil-A Peach Bowl	Georgia Dome	Atlanta	12/31/15
5.	70,000	SMU		Mirage Bowl	Tokyo	11/26/83
6.	67,381	Boston College	Cotton Bowl	Cotton Bowl	Dallas	1/1/85
7.	62,097	TCU	Texas Bowl	Reliant Stadium	Houston	12/28/07
8.	58,500	Maryland	Cotton Bowl	Cotton Bowl	Dallas	1/1/77
9.	56,103	South Carolina	Autozone Liberty Bowl	Liberty Bowl	Memphis, Tenn.	12/29/06
10.	55,203	Auburn	Bluebonnet Bowl	Astrodome	Houston	12/31/69
11.	54,720	Colorado	Bluebonnet Bowl	Astrodome	Houston	12/31/71
12.	54,618	Arkansas		War Memorial	Little Rock, Ark.	10/24/81
13.	53,924	Arkansas		War Memorial	Little Rock, Ark.	10/22/77
14.	53,860	Arkansas		War Memorial	Little Rock, Ark.	10/26/85
15.	50,000	Arizona State		Mirage Bowl	Tokyo	12/1/90
16.	46,817	Penn State	TicketCity Bowl	Cotton Bowl	Dallas	1/1/12
17.	44,738	Army	Armed Forces Bowl	Amon G. Carter Stadium	Fort Worth	12/22/18
18.	44,358	Tulane	Bluebonnet Bowl	Houston Astrodome	Houston	12/29/73
19.	42,717	Vanderbilt	Birmingham Bowl	Legion Field	Birmingham, Ala.	1/4/14
20.	41,414	Air Force	Bell Helicopter Armed Forces Bowl	Gerald J. Ford Stadium	Fort Worth, Texas	12/31/09

143

^{**} Opened season at Houston Astrodome

NO ONE COVERS THE FIELD LIKE UHCOUGARS.COM





RECORDS

Individual Records	146-147
Team Records	148-149
Houston Long Plays	150
Opponent Long Plays	151
Rushing Records	152-153
100-Yard Rushing Games	154-156
100-Yard Rushers	158-159
Passing Records	160-163
300-Yard Passing Games	164
300-Yard Passers	165
Receiving Records	166-169
100-Yard Receiving Games	170-171
100-Yard Receivers	172-173
All-Purpose Records	174
Total Offense Records	175
Return Records	176-177
Scoring Records	178-180
Punting Records	181
Defensive Records	182-185
Annual Leaders	186-193
Houston Year-by-Year	194
Opponent Year-by-Year	195
in the NCAA Records	196-197
Miscellaneous Records	198-99
Bowl Records	200

INDIVIDUAL RECORDS

TOTAL OFFENSE

Plays		
Game:	115	David Piland, vs Louisiana Tech (9/8/12)
Season:	704	David Klingler (1990)
Career:	2,529	Case Keenum (2007-11)

Yards		
Game:	732	David Klingler, vs. Arizona State (12/1/90)
Season:	5,829	Case Keenum (2009)
Career:	20,114	Case Keenum (2007-11)

Yards per Play	
Season (min. 75 plays): 10.05 (965-96)	Anthony Alridge (2006
Career (min. 200 plays): 8.22 (3,247-395)	Chuck Weatherspoor
	(1987-90

Iouciic	JUWI	is vesholisinie Loi
Game:	11	David Klingler, vs. Eastern Washington (11/17/90)
Season:	55	David Klingler (1990)
Career:	178	Case Keenum (2007-11)

RUSHING

Attem	pts	
Game:	41	Joffrey Reynolds, vs. Louisville (11/30/02);
		Joffrey Reynolds, vs. East Carolina (11/9/02);
Season:	316	Joffrey Reynolds (2002)
Career:	743	Ketric Sanford (1996-99)

Yards		
Game:	300	Joffrey Reynolds, vs. East Carolina (11/9/02)
In Seaso	n Opener: 205	Anthony Alridge, vs. Oregon (9/1/07)
Season:	1,757	Robert Newhouse (1971)
Career:	3.636	Ketric Sanford (1996-99)

Career: 3,636	Ketric Sanford (1996-99)
Average per Rush	
6 (10) - 20.7 (10.207)	Charles Ciarra at Tulana (11/10/11)

Game (min. 10 att.): 20.7 (10-207)	Charles Sims, at Tulane (11/10/11)
Season (min. 70 att.): 10.1 (95-959)	Anthony Alridge (2006)
Career (min. 200 att.): 8.2 (395-3,247)	Chuck Weatherspoon (1987-90)

Iouciic	ZUWIIS	
Game:	5	Antowain Smith, vs. Southern Miss (11/9/96)
Season:	15	Jackie Battle (2006)
Career:	32	Bryce Beall (2008-11)

Touchdowns

100-Yard Games	
Season: 10	Robert Newhouse (1971)

Season:	10	Robert Newhouse (1971)
Career:	16	Robert Newhouse (1969-71)

Consecutive 100-Yard Games		
Season:	7	Robert Newhouse (10/15 – 11/27/71)
Career:	8	Robert Newhouse (11/7/70 – 9/25/71)

200-Yard Games		
Season:	3	Anthony Alridge (2007); Robert Newhouse (1971);
		Paul Gipson (1968)
Career:	4	Anthony Alridge (2005-07);
		Robert Newhouse (1969-71); Paul Gipson (1966-68)

Consecutive 200-Yard Games		
Season:	2	Paul Gipson (10/26 - 11/2/68
Career:	2	Paul Gipson (10/26 – 11/2/68

Longe	st Kusn	
Game:	96 yards	Antowain Smith, vs. Pittsburgh (9/14/96)

ALL-PURPOSE YARDAGE

HOUSTONFOOTBALL

Plays		
Game:	43	Joffrey Reynolds, vs. Louisville (11/30/02: 43 rush)
Season:	335	Joffrey Reynolds (2002: 316 rush; 19 rec)
Career:	873	Ketric Sanford (1996-99)

	Yards		
l	Game:	427	Donnie Avery, vs. Rice (10/13/07: 346 rec.; 81 KOR)
	Season:	2,391	Chuck Weatherspoon (1989)
			1,146 rush; 735 rec.; 415 PR; 95 KOR)
	Career:	7,490	Tyron Carrier (2007-11)
			3,493 rec; 330 rush.; 150 PR; 3,517 KOR)

Average Per Play	
Season (min. 50 plays): 22.9 (1,421-62)	Brandon Middleton (2003)
Career (min. 100 plays): 21.0 (3,482-166)	Elmo Wright (1968-70)

PASSING

Pass Efficiency Rating		
Season (min. 50 att.):185.7	Rusty Clark (1968	
Career (min. 200 att.):160 6	Case Keenum (2007-11	

Attem	pts	
Game:	77	David Piland vs. Louisiana Tech (9/8/12
Season:	700	Case Keenum (2009
Career:	2,229	Case Keenum (2007-11

Completions			
Game:	56	Case Keenum, at East Carolina (12/5/09)	
Season:	492	Case Keenum (2009)	
Career:	1,546	Case Keenum (2007-11)	

Consecutive Completions				
Game:	25	Case Keenum, vs. UTEP & Rice (Nov. 22-29, 2008)		

Vards

Completion reftentage			
Game (min. 10 att.):	93.9 (31-33)	Kyle Allen, vs. Rice (9/16/17)	
Season (min 100 att.):	71.0 (428-603)	Case Keenum (2009)	
Career (Min 300 att):	69.4 (1,546-2,22	29) Case Keenum (2007-11)	

iaius		
Quarter:	340	André Ware, vs. SMU (10/21/89-2nd Q)
Half:	517	André Ware, vs. SMU (10/21/89-1st half)
Game:	716	David Klingler, vs. Arizona State (12/1/90)
Season:	5,671	Case Keenum (2009)
Career:	19 217	Case Keeniim (2007-11)

Yards per Attempt	
Season (min. 50 att.): 11.2 (650-58)	Rusty Clark (1968)
Career (min 150 att):8.6 (19,217-2,229)	Case Keenum (2007-11)

500-Yard Games					
Season:	4	Case Keenum (2009)			
Career:	6	Case Keenum (2009)			
Consecutive:	3	David Klingler (Nov. 17, 1990 – Sept. 12, 1991)			

Consecutive:	3	David Klingler (Nov. 17, 1990 — Sept. 12, 1991
400-Yard 6	iame	S
Season:	9	David Klingler (1990
Caroore	10	Casa Koonum (2007, 11

Consecutive 400-Yard Games				
Season:	4	David Klingler (Sept. 8 – Oct. 6, 1990)		
Career:	4	Case Keenum (Sept. 26 — Nov. 1, 2009);		
David Klin	gler (Sept. 8 –	Oct. 3, 1990); Andre Ware (Nov. 4 – Dec. 3, 1989)		

Touchdown Passes

Quarter:	5	André Ware, vs. SMU (10/21/89)
Game:	11	David Klingler, vs. Eastern Washington (11/17/90)
Season:	: 54	David Klingler (1990)
Career:	155	Case Keenum (2007-11)

Consecutive Games with a Touchdown Pass

(areer:	32	Case Keenum (Nov. 17, 2007 — Sept. 10, 2010)	

Game:	7	Nick Eddy, vs. USF (11/23/02);
		Bo Burris, vs. Mississippi (10/22/66)
Season:	21	Bo Burris (1966)
Career:	47	Jason McKinley (1997-2000)

Fewest Interceptions Thrown

Season:	3	Delrick Brown (1977; 10 games);
		Bobby Clatterbuck (1953; 8 games)
Career:	9	Delrick Brown (1977-79)

consec	utive A	ictempts without an inter	ception
Season:	228		Case Keenum
		(Rice 10 10/28/11 - Southern Miss	30 12/3/11)

Longest Pass Play

Game: 99 Terry Peel to Robert Ford, vs. San Diego State (10/14/72); Terry Peel to Robert Ford, vs. Syracuse (9/19/70); Bo Burris to Warren McVea, vs. Washington State (9/23/66)

RECEIVING

Kecep1	cions	
Game:	19	James Cleveland, at East Carolina (12/5/09);
		Manny Hazard, vs. TCU (11/4/89);
		Manny Hazard, vs. Texas (11/11/89)
Quarter:	10	Orlando Iglesias, vs. UAB (11/17/01 - 2nd Q)
Season:	142	Manny Hazard (1989)
-		

Consecutive Games Catching A Pass

Career:	53	Tyron Carrier (2	2007-11)

Yards		
Game:	346	Donnie Avery, vs. Rice (10/13/07)
Season:	1,752	Patrick Edwards (2011)
Career:	4,507	Patrick Edwards (2008-11)

Highest Average per Reception

Game (min. 3 rec.): 56.7 (3-170)	Ron Peters, vs. Texas A&M (11/12/92
Season (min. 25 rec.): 27.9 (43-1,19	B) Elmo Wright (1968
Career (min 75 rec): 21.9 (153-3,347) Elmo Wright (1968-70

Touchdown Receptions

Game:	5	Patrick Edwards, vs. Rice (10/27/11)	
		Manny Hazard, vs. Baylor (10/7/89)	
Season:	22	Manny Hazard (1989)	
Career:	43	Patrick Edwards (2008-11)	

Most 200-Vard Games

MOSCZ	VV	iaiu dailles
Season:	2	Patrick Edwards (2011); Manny Hazard (1989);
		Jason Phillips (1988); Elmo Wright (1968)
Career:	3	Manny Hazard (1989-90); Elmo Wright (1968-70)

147

HOUSTONFOOTBALL



INDIVIDUAL RECORDS

SCORING

Points			
Game:	36	Antowain Smith, vs. Southern Miss (11/9/96)	
Season:	134	Manny Hazard (1989)	
Career:	423	Roman Anderson (1988-91)	

Touchdowns

Game:	6	Antowain Smith, vs. Southern Miss (11/9/96)
Season:	22	Manny Hazard (1989)
Career:	45	Patrick Edwards (2008-11)

Consecutive Games Scoring A Touchdown

Season:	9 (16 TDs)	Bryce Beall (9/27 – 12/31/08)
Career:	9 (16 TDs)	Bryce Beall (9/27 – 12/31/08)

KICK SCORING

Points

Game:	21	Matt Hogan, vs. UAB (10/13/12)
Season:	131	Roman Anderson (1989)
Career:	423	Roman Anderson (1988-91)

PATs Made

Game:	13	Terry Leiweke, vs. Tulsa (11/23/68)
Season:	91	Matt Hogan (2011)
Career:	228	Matt Hogan (2009-12)

PATs Attempted

Game:	14	Terry Leiweke, vs. Tulsa (11/23/68)
Season:	92	Matt Hogan (2011)
Career:	238	Matt Hogan (2009-12)

Highest Percentage of PATs Made

Season (min 25 att): 100.0 Dalton Witherspoon (40-40, 2019); Dalton Witherspoon (72-72, 2018)

Caden Novikoff (43-43; 2017); Ty Cummings (51-51; 2015);

Richie Leone (32-32; 2013) Dustin Bell (56-56; 2003); Roman Anderson (58-58; 1990); Roman Anderson (51-15; 1988); Mike Clendenen (27-27; 1983); Kenny Hatfield (32-32; 1979) Career (min 100 att): 100.0 (132-132) Dalton Witherspoon (2017 -)

Consecutive PATs Made

(areer:	136	Roman Anderson	(1989-91	1)

Field Goals Made

Game:	6	Matt Hogan, vs. UAB (10/13/12)
Season:	22	Roman Anderson (1989)
Career:	70	Roman Anderson (1988-91)

Field Goals Attempted

Game:	/	Matt Hogan, vs. UAB (10/13/12)
Season:	36	Roman Anderson (1989)
Career:	101	Roman Anderson (1988-91)

Highest Percentage of Field Goals Made

Season (min. 14 att.):	85.7 (12-14)	Dustin Bell (2002)
Career (min. 30 att.):	83.1 (59-71)	Matt Hogan (2009-12)

Longest Field Goal

Longe	Longest richa doar			
Game:	53	Dalton Witherspoon, at Navy (10/24/20);		
		Roman Anderson, vs. Texas A&M (11/26/91);		
		Dustin Bell, vs. Southern Miss (10/7/04)		

Longest Field Goal Attempted

Game: 58 Roman Anderson, vs. Baylor (10/7/89)

Consecutive Field Goals Made

Season:	15	Dalton Witherspoon (2019)
Career:	16	Matt Hogan (2009-10)

Consecutive Games with a Field Goal

Season:	12	Dalton Witherspoon (2019 –)
Career:	12	Dalton Witherspoon (2019 -)

PUNTING

runts		
Game:	22	Roy Wallace, vs. Texas State (11/22/47)
Season:	78	Roy Wallace (1947)
Career:	245	Simon Rodriguez (1986-89)

Highest Average per Punt

Game (min. 4 punts):	54.0 (4-216)	Dane Roy,
		vs. Cincinnati(10/12/19)
Season (min. 25 punts):	46.9 (54-2,531)	Dane Roy (2019)
Career (min 45 punts):	44.0 (86-3.785)	Chase Turner (2007-09)

Punting Yards

Game:	746	Roy Wallace, vs. Texas State (11/22/47)
Season:	3,153	Richie Leone (2013)
Career:	9,874	Dane Roy (2016-19)

Longest Punt

Game:	84 yards	Alan Neveux, vs. North Texas (11/12/49
-------	----------	--

50-Yard Punts

Season:	22	Dane Roy (2019)
Career:	54	Richie Leone (2010-13)

PUNT RETURNS

Punt Returns

Game:	9	Joe Rust, vs. Wyoming (11/24/73)
Season:	46	Chuck Weatherspoon (1989)
Career:	64	Don Bean (1966-67)

Punt Return Yards

Game:	199	DOII DEAII, VS. IUISA (11/5/00)
Season:	522	Don Bean (1967)
Career:	906	Don Bean (1966-67)

Punt Return Average

Game:	39.8 (199-5)	Don Bean, vs. Tulsa (11/5/66)
Season:	24.6 (172-7)	Ken Stegall (1955)
Career:	19.8 (337-17)	Marcus Jones (2020)
	18.1 (343-19)	Joe Lopasky (1962-64)

Punt Return Touchdowns

Game:	2	Don Bean, vs. Tulsa (11/5/66)
Season:	3	Don Bean (1966)
Career:	5	Don Bean (1966-67)

Longest Punt Return

Charles West, vs. Southern Miss (11/9/96)

KICKOFF RETURNS

Kickoff Returns

Game:	7	James Dixon, vs. Sam Houston State (9/26/87)
Season:	50	Tyron Carrier (2010)
Career:	141	Tyron Carrier (2007-11)

Kickoff Returns Yards

Game:	217	James Dixon, vs. Sam Houston State (9/26/87)
Season:	1,174	Tyron Carrier (2010)
Career:	3,517	Tyron Carrier (2007-11)

Kickoff Return Average

Game:	37.3 (3-112)	Jimmie Wright, vs. North Texas (09/27/80)
Season:	30.8 (9-277)	Ketric Sanford (1999)
Career:	27.3 (16-436)	Claude King (1957-59)

Kickoff Return Touchdowns

Game:	1	done 24 times
		most recently by Marquez Stevenson, vs. Tulane (10/8/20)
Season:	4	Tyron Carrier (2009)
Career:	7	Tyron Carrier (2007-11)

Longest Kickoff Return

Game:	100	Brandon Wilson, at Louisville (9/12/15);
		Tyron Carrier, vs. Rice (10/27/11);
		Devin Mays, at UCF (11/14/09);
		Donnie Avery, vs. East Carolina (9/29/07)
		Ricky Wilson, vs. Louisville (11/22/03);
		Ronnie Powledge, vs. Detroit (11/2/63)

INTERCEPTION RETURNS

Interceptions

Game:	5	Byron Beaver, vs. Baylor (9/22/62)
Season:	12	Cornelius Price (1989)
Career:	17	Adrian McDonald (2012-15)

Interception Return Yardage

Game:	181	Johnny Jackson, vs. Texas (11/7/87)
Season:	218	Johnny Jackson (1987)
Career:	325	Johnny Jackson (1986-88)

Interception Return Touchdowns

Game:	3	Johnny Jackson, vs. Texas (11/7/87)
Season:	3	Johnny Jackson (1987)
Career:	3	D.J. Hayden (2011-12); Cornelius Price (1988-89)
		Johnny Jackson (1986-88)

Longest Interception Return

Game:	100	Frank Ditta, vs. San Jose State (10/2/71
-------	-----	--

TACKLES

Tackles

Game:	26	Frank Ditta, vs. Arizona State (9/18/71)
Season:	177	Frank Ditta (1971)
Career:	510	Marcus McGraw (2008-11)

Solo Tackles

Game:	19	Weedy Harris, vs. Arkansas (10/23/82)
Season:	118	Gary McGuire (1986)
Career:	324	Gary McGuire (1984-87)

Assists

Game:	15	Trevon Stewart, at East Carolina (11/3/12)
Season:	90	Frank Ditta (1970)
Career:	264	Marcus McGraw (2008-11)

Quarterback Sacks

Game:	6	Glenn Montgomery, vs. Wyoming (11/12/88)
Season:	14	Phillip Hunt (2008)
Career:	34	Phillip Hunt (2005-08)







TEAM RECORDS

-				-	-	
-	ы	м	ь.	v	Λ	

Wins & Losses	
Most Wins:	13 (2015, 2011)
Most Consecutive Wins:	12 (Sept. 3 – Dec. 2, 2011);
	(Nov. 4, 1989 - Nov. 3, 1990)
Most Consecutive Games without	a Loss: 12 (Sept. 3 – Dec. 2, 2011);
	(Nov. 4, 1989 - Nov. 3, 1990)
Most Consecutive Home Wins:	18 (Oct. 17, 2014 – Sept. 23, 2017;
	Oct. 13, 2007 - Oct. 9, 2010)
Most Consecutive Road Wins:	9 (Nov. 14, 1987 – Sept. 23, 1989)
Most Consecutive Winning Seas	ons: 9 (1966-1974)
Most Consecutive Losses:	15 (Oct. 28, 2000 – Dec. 1, 2001)

Scoring

Largest Margin of Victory:	94 (UH 100, Tulsa 6) (11/23/68)
Largest Margin of Defeat:	56 (UCLA 66, UH 10) (10/4/97)
Largest Margin of Defeat (Home):	41 (Auburn 48, UH 7) (10/26/57)
Largest Margin of Defeat (Road):	56 (UCLA 66, UH 10) (10/4/97)
Most Points Scored:	100 (UH 100, Tulsa 6) (11/23/68)
Most Points Scored (Home):	100 (UH 100, Tulsa 6) (11/23/68)
Most Points Scored (Road):	73 (UH 73, Tulane 17) (11/10/11)
Most Points Scored by Opp.:	72 (SMU 72, UH 42; 10/18/12)
Most Points Scored by Opp. (Home):	65 (Louisville 65, UH 27; 11/20/04)
Most Points Scored by Opp. (Road):	72 (SMU 72, UH 42; 10/18/12)
Most Consecutive Games Scoring:	221 (9/23/00- present)

Wins & Losses

Most Ties:	2	1969	
Most Shutout Wins:	2	done nine times	
		most recently in 1989	
Most Consecutive Losses:	11	Sept. 1 – Dec. 1, 2001	
Most Shutout Losses:	5 1947		
Most Consecutive Shutout Losses:	3	1947	

SINGLE-SEASON OFFENSE

ocorning
Most Points
Fewest Poir
Most Touch

Most Touchdowns:	87	2011
Fewest Touchdowns:	14	1994, 1947
Most Field Goals Made:	23	1989
Total Offense		
Most Plays:	1,150	2009
Fewest Plays:	486	1947
Most Yards:	8,387	2011
Fewest Yards:	1,775	1947
Most Touchdowns:	87 (33 rush, 54 pass)	2011

Duching

Rusning		
Most Attempts:	720	1974
Fewest Attempts:	210	1989
Most Net Yards:	3,798	1973
Fewest Net Yards:	776	1987
Most Touchdowns:	46	2015
Fewest Touchdowns:	6	1994
Highest Rushing Average per G	ame: 361.7	1968
Lowest Rushing Average per Ga	me: 70.5	1987
Highest Average per Rush:	6.0 (1,250-210)	1989

Passing		
Most Attempts:	747	2009
Fewest Attempts:	82	1946
Most Completions:	525	2009
Fewest Completions:	19	1947
Most Yards:	6,301	2011
Fewest Yards:	270	1947
Most Touchdowns:	55	1989
Most Interceptions:	24	1991
Fewest Interceptions:	5	2006, 1993, 1977,
		1955, 1977
Most Times Sacked:	52	1991

First Downs

Most First Downs:	424	2009
Fewest First Downs:	82	1947, 1946
Most Rushing First Downs:	177	1968
Fewest Rushing First Downs:	54	2000
Most Passing First Downs:	297	2009
Fewest Passing First Downs:	16	1950
Most Penalty First Downs:	33	2014
Fewest Penalty First Downs:	3	1954

Kickoff Returns

Most Kickoff Returns:	67	2009
Fewest Kickoff Returns:	13	1952
Most Kickoff Return Yards:	1,555	2009
Fewest Kickoff Return Yards:	226	1952
Highest Kickoff Return Average:	25.3 (1,187-47)	2013

Punt Returns

Most Punt Returns:	49	1967
Fewest Punt Returns:	9	2001
Most Yards:	548	1967
Fewest Yards:	65	1979
Highest Punt Return Average:	18.5	2020

Punting

2011

Most Punts:	105	1947
Fewest Punts:	35	1968, 1955
Most Yards:	3,369	1947
Fewest Yards:	1,198	1958
Highest Punting Average:	46.9	2019
Lowest Punting Average:	31.0	1958
Most Punts Blocked:	5	1947

Fumbles

Most rumpies:	01	19/4
Fewest Fumbles:	7	2020
Most Fumbles Lost:	32	done four times;
		most recently in 1983
Fewest Fumbles Lost:	6	2020, 1996, 1990

Penalties		
Most Penalties:	129	1989
Fewest Penalties:	29	1960
Most Penalty Yards:	1,227	1989
Fewest Penalty Yards:	283	1960

SINGLE-SEASON DEFENSE

Scoring Defense		
Fewest Points Allowed:	80	1952
Most Points Allowed:	468	2003
Fewest Touchdowns Allowed:	11	1981
Most Touchdowns Allowed:	62	2003
Most Touchdowns Allowed:	62	20

First Downs

Fewest First Downs Allowed:	91	1947
Most First Downs Allowed:	340	2009
Fewest Rushing First Downs Allowed:	52	1966
Most Rushing First Downs Allowed:	177	2009
Fewest Passing First Downs Allowed:	14	1948
Most Passing First Downs Allowed:	160	2012
Fewest Penalty First Downs Allowed:	3	1949
Most Penalty First Downs Allowed:	32	1998

Total Defense

Fewest Plays Allowed:	523	1953
Most Plays Allowed:	1,049	2009
Fewest Yards Allowed:	2,076	1967
Most Yards Allowed:	6,318	2009

Rushing

Fewest Attempts Allowed:	314	2020
Most Attempts Allowed:	621	2009
Fewest Net Yards Allowed:	943	1967, 1946
Most Net Yards Allowed:	3,146	2009
Fewest Rushing Touchdowns Allowed:	5	1981
Most Rushing Touchdowns Allowed:	37	2009

Passing

Fewest Attempts Allowed:	111	1948
Most Attempts Allowed:	510	2012
Fewest Completions Allowed:	24	1948
Most Completions Allowed:	302	2012
Fewest Yards Allowed:	574	1957
Most Yards Allowed:	3,846	2015
Fewest Passing Touchdowns Allowed:	3	1957, 1956, 1952
Most Passing Touchdowns Allowed:	29	2019
Most Quarterback Sacks Allowed:	48	1989

Interceptions

Most Passes Intercepted	32	1989
Fewest Passes Intercepted:	3	2020, 1994
Most Interception Return Yards:	415	1989
Fewest Interception Return Yards:	20	1994
Most Touchdown Returns:	6	1987



TEAM RECORDS

SINGLE-GAME OFFENSE

Scoring		
Most Points:	100	vs. Tulsa (11/23/68)
Most Touchdowns:	12	vs. Tulsa (11/23/68)
Most Field Goals Made:	6	vs. UAB (10/13/12)
Most PATs Made:	13	vs. Tulsa (11/23/68)
Most Points (Both Teams):	117	TCU 62, UH 55
		(10/25/03)
Most Points (First Quarter):	28	vs. Northwestern State
		(9/5/09);
		vs. Eastern Washington
		(11/17/90);
		vs. Tulsa (10/15/88);
		vs. Villanova (10/15/71)
Most Points (Second Quarter):	42	vs. Louisiana Tech (8/31/91)
Most Points (Third Quarter):	28	at UCF (10/24/15)
	28	vs. Rice (10/27/11)
	28	vs. Idaho (11/16/68)
Most Points (Fourth Quarter):	49	vs. Tulsa (11/23/68)
Most Points (First Half):	59	vs. Rice (11/28/09)
Most Points (Second Half):	76	vs. Tulsa (11/23/68)

First	Down:
-------	-------

Most First Downs:	42	at UTEP (10/3/09)
Fewest First Downs:	1	vs. Auburn (9/16/64);
	1	vs. Hardin-Simmons (11/1/47)
Most Rushing First Downs:	29	vs. Rice (12/1/79);
	29	vs. Tulsa (11/23/68)
Fewest Rushing First Downs:	0	vs. Alabama (10/13/62)
Most Passing First Downs:	31	at UTEP (10/3/09)
Fewest Passing First Downs:	0	vs. Auburn (9/16/64);
	0	vs. Hardin-Simmons (11/1/47)
Most Penalty First Downs:	6	vs. Cincinnati (11/7/15)

Total Offense

Most Plays:	115	vs. Louisiana Tech (9/8/12)
Fewest Plays:	41	vs. Auburn (9/19/64);
	41	vs. Memphis (11/30/63);
	41	vs. North Texas (11/30/52)
Most Yards:	1,021	vs. SMU (10/21/89)
Fewest Yards:	-21	vs. Texas State (11/22/47)
Most Touchdowns:	12	vs. Tulsa (11/23/68)

Rushing

Most Attempts:	86	vs. Rice (12/1/79)
Fewest Attempts:	11	at East Carolina (11/3/12)
	11	vs. Rice (11/26/88)
Most Yards:	555	vs. Tulsa (11/23/68)
Fewest Yards:	-49	vs. Alabama (10/13/62)
Most Touchdowns:	9	vs. Rice (12/1/79)

Passing

. 4551119		
Most Attempts:	81	vs. SMU (10/20/90)
Fewest Attempts:	0	vs. Texas State (11/22/46);
	0	vs. West Texas A&M (9/27/46)
Most Completions:	56	vs. East Carolina (12/5/09)
Fewest Completions:	0	done six times;
	mos	t recently vs. Detroit (10/8/55)
Most Yards:	771	vs. SMU (10/21/89)
Fewest Yards:	0	done six times;
	mos	st recently vs. Detroit (10/8/55)
Most Interceptions:	7	vs. USF (11/23/02);
	7	vs. Mississippi (10/22/66)
Most Times Sacked:	11	vs. Texas A&M (10/26/91)

Kickoff Returns			
Most Yards:	266	vs. Louisville (11/22/03)	
Most Touchdowns:	1	done 26 times	
	most recently vs. Tulane (10/8/2		
Punt Returns			
Most Yards:	199	vs. Tulsa (11/5/66)	
Most Touchdowns:	2	at Tulane (11/10/11)	
Punting			
Most Punts:	25	vs. Texas State (11/22/47)	
Fewest Punts:	0	done many times	
		most recently at Navy (10/8/16)	
Most Yards:	849	vs. Texas State (11/22/47)	
Fewest Yards:	0	done many times	
	most recently at Navy (10/8/1		
Most Punts Had Blocked:	2 vs. Texas (11/10		
Fumbles			
Most Fumbles:	11	vs. Detroit (9/28/51)	
	11	vs. Wichita State (10/1/49)	
Most Fumbles Lost:	8	vs. Wichita State (10/1/49)	
Penalties			
Most Penalties:	23	vs. Arizona State (9/23/89)	
Fewest Penalties:	0	at Texas State (9/24/16)	
	0	vs. Texas A&M (10/10/81)	
	0	vs. Florida State (11/12/60)	
M4 V I	0	vs. Texas Tech (10/6/51)	
Most Yards:	236	vs. Arizona State (9/23/89)	
Fewest Yards:	0	at Texas State (9/24/16)	
	0	vs. Texas A&M (10/10/81)	
	U	vs. Florida State (11/12/60)	

0

vs. Texas Tech (10/6/51)

SINGLE-GAME DEFENSE

Scoring

ewest Points:	0	done 38 times;
	most re	cently by Lamar (9/10/16)
Most Points (First Quarter):	28	Memphis (10/18/03)
Most Points (Second Quarter)): 42	Texas Tech (11/20/54)
Most Points (Third Quarter):	31	by SMU (10/18/12)
Most Points (Fourth Quarter)	: 30	Louisville (11/20/04)
Most Points (First Half):	48	Texas Tech (11/20/54)
Most Points (Second Half):	44	SMU (10/18/12)
ewest Touchdowns:	0	done 38 times;
	most re	cently by Lamar (9/10/16)
Most Touchdowns:	9	Louisville (11/22/03)
	9	UCLA (10/4/97);
	9	Michigan (9/26/92);
	9	by Texas Tech (11/20/54)

First Downs

Fewest First Downs:	3	Texas State (11/22/47)
Most First Downs:	41	BYU (11/19/13)
Fewest Rushing First Downs	s: 0	done three times;
most rec	ently by Mis	ssissippi State (10/15/66)
Most Rushing First Downs:	24	by Rice (11/26/94)
Fewest Passing First Downs	: 0	done many times;
	most rece	ently by Army (10/10/98)
Most Passing First Downs:	27	vs. ECU (11/4/17)
Fewest Penalty First Downs	: 0	done many times;
	most recent	tly vs. Hawai'i (12/24/20)
Most Penalty First Downs:	11	Minnesota (9/12/98)

Total Defense

38	Louisiana-Lafayette (10/8/49)
115	BYU (10/19/13)
73	Lamar (9/10/16)
782	TCU (10/25/03)
	115 73

Rushing

Fewest Attempts:	17	by Louisville (10/25/97)
Most Attempts:	73	Texas A&M (10/12/63)
Fewest Yards:	-72	Louisiana Tech (9/10/88)
Most Yards:	445	Louisville (11/22/03)
Most Touchdowns:	8	Navy (11/30/19)

Passing

Fewest Attempts:	2	Texas A&M (10/12/57)
Most Attempts:	79	TCU (11/3/90)
Fewest Completions:	0	done two times
	mo	st recently by Tennessee (12/5/53)
Most Completions:	54	ECU (11/14/17)
Fewest Yards:	0	done three times
	m	ost recently by Air Force (9/13/08)
Most Yards:	690	TCU (11/3/90)
Most Touchdowns:	6	Mississippi (9/17/60)
Most Quarterback Sacks:	16	Wyoming (11/12/88)

Interceptions

Most Interceptions:	6	done four times;
	most rece	ently vs. Rice (11/28/81)
Most Interception Return Yard	s: 198	vs. Texas (11/7/87)
Most Touchdown Returns:	4	vs. Texas (11/7/87)







LONG PLAYS

2	
S	
V	
ш	
S	
Z	
Q	
0	
S	

150

ΔΙΙ	L PLA	vs					PIII	NT R	ETUR	NS.		
		TD	Brandon Wilson	Missed FG Return	vs. Oklahoma	9/3/16	1.	87	TD	Charles West	Southern Miss	11/9/96
		TD	Brandon Wilson	KO Return	at Louisville	9/12/15	t2.	82	TD	Dick Spratt	at Florida State	9/17/66
		* TD	Tyron Carrier	KO Return	Rice	10/27/11			TD	Joe Lopasky	Auburn	9/21/63
		TD	Devin Mays	KO Return	at UCF	11/14/09	4.	78	TD	Jamie Mouton	TCU	10/31/92
		TD TD	Ronnie Powledge Ricky Wilson	KO Return KO Return	Detroit at Louisville	11/2/63 11/22/03	5.	76	TD	Damian Payne	at Tulane	11/10/11
		TD	Donnie Avery	KO Return	East Carolina	9/29/07	6.	75	TD	Don Bean	at Mississippi	10/28/67
		TD	Frank Ditta	INT Return	San Jose State	10/2/71	7.	74	TD	Patrick Edwards	at Memphis	10/30/10
t9.	99	TD	D'Eriq King	KO Return	at Texas State	9/24/16	8.	73	TD	Demarcus Ayers	at Tulane	10/16/15
		*TD	Tyron Carrier	KO Return	Rice	11/28/09	t9.	72	TD	Marcus Jones	USF	11/14/20
		TD TD	Bo Burris to Warren McVea Terry Peel to Robert Ford	Pass Pass	Washington State Syracuse	9/23/66 9/19/70			TD	Eric Herring	at Texas Tech	11/25/78
		TD	Terry Peel to Robert Ford	Pass	San Diego State	10/14/72	412	71	TD	Jolly Hartsell	West Texas State	10/15/49
14.		TD	Tyron Carrier	KO Return	at Tulsa	11/7/09	t12.	/1	TD TD	Ken Stegall	Montana	9/17/55
t15.	97	TD	Marquez Stevenson	KO Return	Tulane	10/8/20	14.	70	TD	Max Clark Patrick Edwards	Texas A&I at Tulane	9/18/48 11/10/11
		TD TD	D.J. Hayden	INT Return INT Return	UTEP Texas	10/27/12 11/7/87	14.	70	עו	ratiick Euwaius	at fuldife	11/10/11
t18.	96	TD	Johnny Jackson Clayton Tune to Marquez Stevenson	Pass	SMU	10/24/19	INT	'EDC	CDTI	AN DETUDNE		
110.	,,	TD	William Jackson	INT Return	at UTSA	9/28/13				ON RETURNS	Cam Iana Chaha	10/2/71
		TD	Antowain Smith	Rush	at Pittsburgh	9/14/96	1. t2.	100 97	TD TD	Frank Ditta D.J. Hayden	San Jose State UTEP	10/2/71 10/27/12
t21.	95	TD	Demarcus Ayers	KO Return	BYU	10/19/13	ιz.	91	TD	Johnny Jackson	Texas	11/7/87
		TD TD	David Klingler to Manny Hazard Larry Jefferson	Pass KO Return	vs. Arizona State Virginia Tech	12/1/90 10/12/73	4.	96	TD	William Jackson	at UTSA	9/28/13
t24.	94	TD	Marquez Stevenson	KO Return	at Tulsa	11/23/19	5.	89	TD	Paul Sweeten	Auburn	10/26/57
(21.	71	TD	Alexander Myres		vs. Fresno State	12/24/17	6.	78	TD	James Reddish	SMU	10/21/95
		TD	Brandon Wilson	KO Return	at UConn	11/21/15	7.	76	TD	Pat Studstill	Wichita State	10/11/58
		TD	James Dixon	KO Return	Sam Houston State	9/26/87	t8.	75	TD	D.J. Hayden	at SMU	10/18/12
t28.	93	TD	Tyron Carrier	KO Return	Tulsa	11/15/08			TD	Willie Gaston	at TCU	10/23/04
t30.	92	TD TD	Claude King Jimmy Dickey	KO Return KO Return	at Miami (Fla.) at Villanova	11/21/58 10/22/54			TD	Kenny Hill	Tulane	11/6/99
150.	72	TD	Tyron Carrier	KO Return	SMU	10/24/09				•		
		TD	Mike Smith	KO Return	at North Texas	10/24/98	FIE	LD G	OALS			
		TD	Warren McVea	KO Return	at Florida State	11/20/65	t1.	53	Dalto	on Witherspoon	at Navy	10/24/20
t34.	91	TD	Tyron Carrier	KO Return	at SMU	10/23/10				in Bell	at Southern Miss	10/7/04
		TD * TD	Donnie McGraw Paul Gipson	Rush KO Return	at Rice Cincinnati	9/14/74 10/4/68			Rom	an Anderson	at Texas A&M	10/26/91
		וט	* – openii		Circiniaci	10/7/00	t4.	52	Mike	Waddell	at California	9/5/98
				,						Hogan	UAB	10/13/12
	SHIN			_			t6.	51		Bullard	UCF	10/2/14
1.	96	TD	Antowain Smith		tsburgh	9/14/96				Hogan	at Tulsa	11/7/09
2. 3.	91 87	TD TD	Donnie McGraw Anthony Alridge	at Ric Tulan		9/14/74 9/9/06				an Anderson	Baylor	10/7/89
4.	86	TD	David Piland	at UC		9/15/12				Browndyke	vs. Arkansas	10/26/85
5.	84		Reggie Cherry		n Diego State	10/7/73	411			Browndyke	at Rice	11/30/85
_6.	83	TD	Emmett King	Rice		12/2/78	t11.	50		Hogan	North Texas Texas State	10/6/12 9/1/12
7.	81	TD	Boyd Tingle	McMi		9/27/47				Hogan an Mannisto	Texas Tech	9/26/09
t8.	80	TD TD	Marshall Johnson Ken Bolin		rida State n College	11/4/72 10/7/61				ly Owens	Oklahoma State	11/24/51
		TD	Ken Bolin		cinnati	10/21/61				awrence	at UCF	11/5/05
		TD	Donn Hargrove	at De	troit	10/9/53	_					1,7,7,55
DA	SSIN	_					PU	NTS				
t1.		TD	Warren McVea from Bo Burris	Wash	ington State	9/23/66	1.	84	Δlan	Neveux	at North Texas	11/12/49
U.	22	TD	Robert Ford from Terry Peel	Syrac		9/19/70	2.	80		Hebert	Mississippi State	10/15/66
		TD	Robert Ford from Terry Peel		iego State	10/14/72	3.	78		Gwin	Stephen F. Austin	11/9/46
4	96	TD	Marquez Stevenson from Clayto	on Tune SMU		10/24/19	4.	77		e Leone	Louisiana Tech	9/8/12
5.	95	TD	Manny Hazard from David Kling		izona State	12/1/90	5.	75		Pridgeon	at Louisville	11/10/51
6. t7.	89 87	TD TD	Markeith Ambles from Greg Ward Brian Williams from André Ward		cinnati	12/6/14 10/21/89	6.	74	Ther	y George	at Texas A&M	10/9/93
٧.	07	TD	Willie Roberts from D.C. Nobles		ova	10/21/69	t7.	73		Roberts	San Diego State	10/14/72
t9.	86	TD	Ken Hebert from Bo Burris	Tamp	a	10/29/66				ly Owens	at Wichita State	11/3/51
		TD	Anthony Alridge from Case Kee	enum at Ore	egon	9/1/07	9.	72		Avants	at Texas Tech	11/21/92
VI4	KUE	C D E	TURNS				t10.	/1	,	n Piper	at Tulsa	10/3/15
	100	r ne TD	Brandon Wilson	at lo	ıisville	9/12/15				e Turner	Tulsa	11/15/08
٠١.	100	TD	Tyron Carrier	Rice	aloville.	10/27/11				n Rodriguez Vallace	at Baylor North Texas	10/4/86 11/16/46
		TD	Devin Mays	at UC		11/14/09			nuy I	יעמוומנכ	MOLITI LEXION	11/16/46
		TD	Ronnie Powledge	Detro		11/2/63						
		TD TD	Ricky Wilson Donnie Avery		uisville Carolina	11/22/03 9/29/07						
t7.	99	TD	D'Erig King		as State	9/24/16						
"		TD	Tyron Carrier	Rice		11/28/09						
9.	98	TD	Tyron Carrier	at Tul		11/7/09						
10.	97	TD	Marquez Stevenson	Tulan	e	10/8/20						
t11.	90	TD TD	Demarcus Ayers Larry Jefferson	BYU Virgir	nia Tech	10/19/13 10/12/73						
t13.	94	TD	Marguez Stevenson	at Tul		11/23/19						
		TD	Brandon Wilson	at UC	onn	11/21/15						
		TD	James Dixon		Houston State	9/26/87						
t16.	93	TD TD	Tyron Carrier	Tulsa at Mi	ami (Fla.)	11/15/08						
		עו	Claude King	at IVII	allii (Fid.)	11/21/58						
0	001		ICTON CONTONI I MEN	TA OUTDE								HUPOHONDE COM

OPPONENT LONG PLAYS

HOUSTON FOOTBALL

AL	L PL	.AYS				
1.	100		Jonathan Warzeka	KO Return	vs. Air Force	12/31/09
	100	TD	Keith Henderson	KO Return	at Texas Tech	11/24/84
_	100	TD	Tim Morgan	KO Return	at Miami (Fla.)	10/17/75
4. t5.	* 99 97	TD TD	Tyrone Wheatley Tyler Smith	KO Return Rush	at Michigan Rice	9/26/92
IJ.	97	TD	Chiffon Allen	INT Return	Pittsburgh	10/27/11 9/13/97
	97	TD	Dickey Lyons	Punt Return	at Kentucky	11/12/66
	97	TD	Dorsey Gibson	Rush	Oklahoma State	10/17/53
t9.	96	TD	John Eubanks	KO Return	at Southern Miss	10/7/04
	96	TD	LaTarence Dunbar	KO Return	at TCU	10/5/02
	96	TD	Johnny Square	KO Return	Colorado State	11/11/72
12.	95	TD	Bobby Hartzog from Jay Christophe	Pass	Texas Southern	9/22/18
	95	TD	Rodney Blackshear from Robert Hall	Pass	Texas Tech	11/30/91
14.	94	TD	Ernest Gray from Lloyd Patterson		at Memphis	9/16/78
115.	93	TD	Tony Pollard	KO Return	Memphis	10/19/17
	93 93	TD TD	Danny Walters	INT Return KO Return	Arkansas Arkansas	10/23/82
	93	TD	Derek Holloway Jay Hodgin	KO Return	South Carolina	10/25/80 10/21/73
t19	92	TD	Calvin Turner	KO Return	vs. Hawai'i	12/24/2
	92	TD	B.J. Johnson from Chris Simms	Pass	Texas	9/22/01
	92	TD	Damien Dodson from Scott Galbraith		Memphis	10/3/98
	92	TD	Gerald Ray from Johnny Unitas	Pass	at Louisville	11/10/51
23.	91	TD	Richard Nutt	Punt Return	North Texas	11/13/48
			* – openii	ng kickoff		
RII	SHI	NG				
t1.		TD	Tyler Smith		Rice	10/27/11
		TD	Dorsey Gibson		Oklahoma State	10/17/53
3.	89	TD	Ben Cowins		Arkansas	10/23/76
4.	88	TD	Adrian Walker		at Texas	10/24/92
	87	TD	Tom Bailey		at Tulsa	11/30/74
t6.	84		Justin Stockton		Texas Tech	9/23/17
_			Darren Lewis		at Texas A&M	10/14/89
8.		TD	Tony Jeffery		at TCU	10/31/87
t9.	δI	TD TD	Leeland McElroy Harold Bartlett		at Texas A&M at North Texas	10/9/93 11/15/47
		10	Harola Bartiett		at North ICAa3	11/13/47
	SSII					
1.	95		Bobby Hartzog from Jay Christoph		Texas Southern	9/22/18
,	95	TD	Rodney Blackshear from Robert H	lall	Texas Tech	11/30/91
3.	94	TD	Ernest Gray from Lloyd Patterson		at Memphis	9/16/78
t4.	92	TD TD	B.J. Johnson from Chris Simms Damien Dodson from Scott Galbra	aith	Texas Memphis	9/22/01
		TD	Gerald Ray from Johnny Unitas	aitil	mempnis at Louisville	10/3/98 11/10/51
t7.	88	TD	Sam McGuffie from Driphus Jacks	on	vs. Rice	9/29/12
.,.	00	TD	Kyle McPherson from Matt Vogler		TCU	11/3/90
t9.	85	TD	Pearce Pegros from Jeff Watson		Texas Tech	10/14/95
		-	James Whitmore from Mark Eldre	d	SMU	10/16/93
		TD	Lloyd Pate from Greg Cook		Cincinnati	10/4/68
		TD	Ed Weber from Ed Magdziak		William & Mary	11/18/50
13.	83	TD	Charles Morris from Glynn Griffing		Mississippi	10/14/61
	82	TD	Teofilo Riley from Qadry Anderson		Memphis	10/12/96
15.	80	TD	Quinton Smith from Chase Cleme	nt	at Rice	9/2/06
		TD	Matt Vogler to Cedric Jackson		SMU	10/16/93
		TD	James Sykes from Tommy Kramer		at Rice at Texas Tech	11/27/76
		TD	Don Schmidt from Jack Kirkpatric	K	at lexas lech	11/20/54
KI(CKO	FF RE	TURNS			
	100	TD	Jonathan Warzeka		vs. Air Force	12/31/09
		TD	Keith Henderson		at Texas Tech	11/24/84
_	* 00	TD	Tim Morganat		Miami (Fla.)	10/17/75
4.	* 99	TD	Tyrone Wheatley		at Michigan	9/26/92
t5.	96	TD TD	John Eubanks LaTarence Dunbar		at Southern Miss at TCU	10/7/04 10/5/02
		TD	Johnny Square		Colorado State	11/11/72
١Q	03	TD	Tony Pollard		Mamnhis	10/19/17

PUI	NT R	ETUR	RNS		
1.	97	TD	Dickey Lyons	at Kentucky	11/12/66
2.	91	TD	Richard Nutt	North Texas	11/13/48
3.	89	TD	Marcus Rhoden	Mississippi State	9/18/65
t4.	85	TD	Brian Murph	vs. Kansas	12/23/05
			Jim Francis	Centenary	9/20/47
6.	82	TD	Dez Bryant	at Oklahoma State	9/12/09
t7.	78	TD	Kevin Faulk	at LSU	9/7/96
υ.	70	10	Tyrone Williams	Texas Tech	11/23/85
		TD	Joe Vargo	Penn State	11/14/64
10.	77	יוו	Akeem Ayers	at UCLA	9/18/10
11.	71	TD	Dez Bryant	at Oklahoma State	9/6/08
12.	70	TD	Gary Cox	Rice	9/13/75
INIT	EDC	EDTI	ON RETURNS		
1 N I	97	TD	Chiffon Allen	Dittchurgh	9/13/97
				Pittsburgh	
2.	93	TD	Danny Walters	Arkansas	10/23/82
3.	88	TD	Jerry Hanifin	St. Bonaventure	9/23/50
4.	86	TD	Larry Brune	Rice	9/13/75
5.	85	TD	Falanda Newton	TCU	11/1/86
6.	84		Jason Frazier	at Army	10/6/01
t7.	80	TD	Steve Higginbotham	Alabama	10/24/70
		TD	James Due	at Stephen F. Austin	11/8/47
9.	78	TD	Rich Sapienza	Villanova	11/17/56
t10.	75	TD	Michael James	at Arkansas	10/12/91
			Frank Polito	Villanova	10/15/71
11.	71	TD	Charles Mitchell	at Mississippi State	10/10/09
12.	69	TD	Alvin NNabuife	SMU	11/19/05
EIEI	ıne	OALS	:		
1.	58		ce Hinton	at Mississippi	11/7/70
t2.	57		Martinez	at UTEP	10/27/07
ιz.	3/			at Texas A&M	
_			Franklin		12/3/77
4.	55		/ Gann	at Texas Tech	11/24/84
5.	53		Lange	at Tulsa	9/5/92
t6.	52		Blewitt	vs. Pittsburgh	1/2/15
			t Grimes	Rice	9/4/99
			t Szeredy	at Texas	10/24/92
			Dawson	Texas	11/11/95
			lliott	at Texas Tech	9/13/90
		Way	ne Clements	Texas	11/11/89
		Stev	e Little	vs. Arkansas	10/22/77
t13.	51	Chris	Boswell	Rice	10/27/11
		Paul	Martinez	Oregon	9/1/05
		Jeff\	Vilkinson	TCU	10/31/92
		Stev	e Rausch	vs. Arizona State	12/1/90
			lall Trainor	Arkansas	10/25/86
			es Hamrick	Rice	12/1/84
			/ Edmiston	Louisiana-Lafayette	10/7/06
t20.	50		Elliott	Memphis	10/12/13
.20.	50		Miller	at Miami (Fla.)	9/19/81
PUI			_		
1.	78		rew Bayes	East Carolina	10/30/99
t2.	74		d Preston	East Carolina	11/9/02
		Jame	es Gargus	at TCU	10/29/83
			nis Vance	at Texas Tech	11/20/82
5.	72		n Schmitz	at North Carolina	10/16/99
t6.	70		Juist	Rice	10/13/07
	, 0		les Urbanovich	at Trinity	10/7/50
t8.	69		hon Solomon	Texas Southern	11/24/07
ιο.	UJ				
		Tuck	or Dhilling	at Dica	17/7/00
			er Phillips Raether	at Rice at Arkansas	12/2/95 10/12/91

93 TD

TD



Tony Pollard

Jay Hodgin

Derek Holloway

* – opening kickoff

Memphis

Arkansas South Carolina 10/19/17

10/25/80

9/21/73



RUSHING RECORDS

Year

Rk. Yds. Player Opponent Date 1. 300 Joffrey Reynolds East Carolina 11/9/02 t2. 282 Anthony Evans Army 9/18/04 4. 245 Robert Newhouse Mississippi State 10/4/69 5. 237 Robert Newhouse at Cincinnati 9/25/71 6. 231 Antowain Smith Southern Miss 11/9/96 t7. 230 Jim Strong at Arizona 10/11/69 paul Gipson at Georgia 11/2/68 g. 229 Paul Gipson at Georgia 11/2/68 g. 229 Paul Gipson at SMU 11/11/66 11. 225 Anthony Alridge at SMU 11/11/06 12. 219 Jim Strong Mississippi 10/25/69 13. 218 Chuck Weatherspoon at Texas 11/5/88 14. 215 Jermaine Williams at SMU 10/15/94 15. 212 Ketric Sanford Tulane 11/6/99 16. 210 Charles Sims North Texas 10/6/12 17. 209 <th>RU</th> <th colspan="6">RUSHING YARDS • GAME</th>	RU	RUSHING YARDS • GAME					
t2. 282 Paul Gipson Army Tulsa 9/18/04 1/23/68 4. 245 Robert Newhouse Mississippi State 10/4/69 5. 237 Robert Newhouse at Cincinnati 9/25/71 6. 231 Antowain Smith Southern Miss 11/9/66 7. 230 Jim Strong at Arizona 10/11/69 8. 229 Paul Gipson at Georgia 11/4/67 10. 226 Sloan Hood at TCU 11/2/85 11. 225 Anthony Alridge at SMU 11/11/06 12. 219 Jim Strong Mississippi 10/25/69 13. 218 Chuck Weatherspoon at Texas 11/5/88 14. 215 Jermaine Williams at SMU 10/15/94 15. 212 Ketric Sanford Tulane 11/6/99 16. 210 Charles Sims North Texas 10/6/12 17. 209 Donald Jordan Lamar 9/17/83 18. 207 Ted Heiskell Idaho 11/16/68 Charles Sims at Tulane 11/10/11 Chuck Weatherspoon SM	Rk.	Yds.	Player	Opponent	Date		
Paul Gipson Tulsa 11/23/68	1.	300	Joffrey Reynolds	East Carolina	11/9/02		
4. 245 Robert Newhouse Mississippi State at Cincinnati 10/4/69 5. 237 Robert Newhouse at Cincinnati 9/25/71 6. 231 Antowain Smith Southern Miss 11/9/96 17. 230 Jim Strong at Arizona at Georgia 10/11/69 9. 229 Paul Gipson Georgia 11/2/68 9. 229 Paul Gipson Georgia 11/4/67 10. 226 Sloan Hood at TCU TI/2/85 11. 225 Anthony Alridge at SMU TI/1/10/25/69 12. 219 Jim Strong Mississippi To/25/69 13. 218 Chuck Weatherspoon at Texas TI/5/88 14. 215 Jermaine Williams at SMU To/15/94 15. 212 Ketric Sanford Tulane TI/6/99 16. 210 Charles Sims North Texas To/6/12 17. 209 Donald Jordan Lamar 9/17/83 18. 207 Ted Heiskell Idaho 11/16/68 Charles Sims At Tulane TI/10/11 11/10/11 Chuck Weatherspoon SMU 10/21/89 t21. 205 Anthony Alridge Air Oregon 9/1/07 Raymond Tate Rice 12/1/84 t24. 204 Anthony Alridge Robert Newhouse Joffrey Reynolds Army 9/16/00 Joffrey Reynolds Leonard Parker	t2.	282	Anthony Evans	Army	9/18/04		
5. 237 Robert Newhouse at Cincinnati 9/25/71 6. 231 Antowain Smith Southern Miss 11/9/96 t7. 230 Jim Strong at Arizona at Georgia 11/1/69 Paul Gipson Georgia 11/4/67 10. 226 Sloan Hood at TCU 11/2/85 11. 225 Anthony Alridge at SMU 11/11/06 12. 219 Jim Strong Mississippi 10/25/69 13. 218 Chuck Weatherspoon at Texas 11/5/88 14. 215 Jermaine Williams at SMU 10/15/94 15. 212 Ketric Sanford Tulane 11/6/99 16. 210 Charles Sims North Texas 10/6/12 17. 209 Donald Jordan Lamar 9/17/83 18. 207 Ted Heiskell Idaho 11/16/68 Charles Sims at Tulane 11/10/11 Chuck Weatherspoon SMU 10/21/89 t21. 205 Anthony Alridge at Oregon 9/1/07 Raymond Tate Rice 10/13/07 Anthony Alridge at UTEP			Paul Gipson	Tulsa	11/23/68		
6. 231 Antowain Smith Southern Miss 11/9/96 t7. 230 Jim Strong Paul Gipson at Arizona at Georgia 11/2/68 9. 229 Paul Gipson Georgia 11/4/67 10. 226 Sloan Hood at TCU 11/2/85 11. 225 Anthony Alridge at SMU 11/11/06 12. 219 Jim Strong Mississippi 10/25/69 13. 218 Chuck Weatherspoon at Texas 11/5/88 14. 215 Jermaine Williams at SMU 10/15/94 15. 212 Ketric Sanford Tulane 11/6/99 16. 210 Charles Sims North Texas 10/6/12 17. 209 Donald Jordan Lamar 9/17/83 18. 207 Ted Heiskell Idaho 11/16/68 Charles Sims at Tulane 11/10/11 Chuck Weatherspoon SMU 10/21/89 121. 205 Anthony Alridge Rice	4.	245	Robert Newhouse	Mississippi State	10/4/69		
t7. 230 Jim Strong Paul Gipson at Arizona at Georgia 10/11/69 9. 229 Paul Gipson Georgia 11/4/67 10. 226 Sloan Hood at TCU 11/2/85 11. 225 Anthony Alridge at SMU 11/11/06 12. 219 Jim Strong Mississippi 10/25/69 13. 218 Chuck Weatherspoon at Texas 11/5/88 14. 215 Jermaine Williams at SMU 10/15/94 15. 212 Ketric Sanford Tulane 11/6/99 16. 210 Charles Sims North Texas 10/6/12 17. 209 Donald Jordan Lamar 9/17/83 18. 207 Ted Heiskell Idaho 11/16/68 Charles Sims at Tulane 11/10/11 Chuck Weatherspoon SMU 10/21/89 t21. 205 Anthony Alridge Rice 10/3/07 Anthony Alridge Rice 10/21/89 t24. <	5.	237	Robert Newhouse	at Cincinnati	9/25/71		
Paul Gipson at Georgia 11/2/68	6.	231	Antowain Smith	Southern Miss	11/9/96		
9. 229 Paul Gipson Georgia 11/4/67 10. 226 Sloan Hood at TCU 11/2/85 11. 225 Anthony Alridge at SMU 11/11/06 12. 219 Jim Strong Mississippi 10/25/69 13. 218 Chuck Weatherspoon at Texas 11/5/88 14. 215 Jermaine Williams at SMU 10/15/94 15. 212 Ketric Sanford Tulane 11/6/99 16. 210 Charles Sims North Texas 10/6/12 17. 209 Donald Jordan Lamar 9/17/83 18. 207 Ted Heiskell Idaho 11/16/68 Charles Sims at Tulane 11/10/11 Chuck Weatherspoon SMU 10/21/89 t21. 205 Anthony Alridge Rice 10/13/07 Anthony Alridge Rice 10/13/07 Robert Newhouse Utah 11/22/71 t24. 204 Anthony	t7.	230	Jim Strong	at Arizona	10/11/69		
10. 226 Sloan Hood at TCU 11/2/85 11. 225 Anthony Alridge at SMU 11/11/06 12. 219 Jim Strong Mississippi 10/25/69 13. 218 Chuck Weatherspoon at Texas 11/5/88 14. 215 Jermaine Williams at SMU 10/15/94 15. 212 Ketric Sanford Tulane 11/6/99 16. 210 Charles Sims North Texas 10/6/12 17. 209 Donald Jordan Lamar 9/17/83 18. 207 Ted Heiskell Idaho 11/16/68 207 Charles Sims Orth Texas 11/10/11 18. 207 Ted Heiskell Idaho 11/16/68 207 Charles Sims Orth Texas 11/10/11 218. 205 Anthony Alridge Rice 10/13/07 219. Anthony Alridge Rice 10/13/07 219. Anthony Alridge Arthony Alridge Arthony Alridge 2204 Anthony Alridge Arthony Alridge Arthony Alridge 2205 Robert Newhouse Utah 11/27/71 2206 201 Robert Newhouse Virginia Tech 11/13/71 221 222 Joffrey Reynolds Army 9/16/00 222 233 Alois Blackwell West Texas State 10/9/76 223 11/10/73 11/10/73 11/10/73 234 Atthony Alridge Army 9/16/00 235 Alois Blackwell West Texas State 10/9/76 246 11/10/73 11/10/73 11/10/73 247 248 248 248 248 248 248 248 248 248 Althony Alridge Army 9/16/00 248 249 Alois Blackwell West Texas State 10/9/76 249 11/10/73 11/10/73 11/10/73 240 Alois Blackwell Army 9/16/00 240 240 Alois Blackwell Army 9/16/00 241 242 243			Paul Gipson	at Georgia	11/2/68		
11. 225 Anthony Alridge Mississippi 11/11/06 12. 219 Jim Strong Mississippi 10/25/69 13. 218 Chuck Weatherspoon at Texas 11/5/88 14. 215 Jermaine Williams at SMU 10/15/94 15. 212 Ketric Sanford Tulane 11/6/99 16. 210 Charles Sims North Texas 10/6/12 17. 209 Donald Jordan Lamar 9/17/83 18. 207 Ted Heiskell Idaho 11/16/68 Charles Sims At Tulane 11/10/11 10/21/89 121. 205 Anthony Alridge Rice 10/31/07 Anthony Alridge Athony Alridge Athony Alridge Rice 10/13/07 10/21/89 124. 204 Anthony Alridge Athony Alridge	9.	229	Paul Gipson	Georgia	11/4/67		
12. 219 Jim Strong Mississippi 10/25/69 13. 218 Chuck Weatherspoon at Texas 11/5/88 14. 215 Jermaine Williams at SMU 10/15/94 15. 212 Ketric Sanford Tulane 11/6/99 16. 210 Charles Sims North Texas 10/6/12 17. 209 Donald Jordan Lamar 9/17/83 18. 207 Ted Heiskell Idaho 11/16/68 Charles Sims at Tulane 11/10/11 Chuck Weatherspoon SMU 10/21/89 121. 205 Anthony Alridge Rice 10/13/07 Anthony Alridge at Oregon 9/1/07 Raymond Tate Rice 12/1/84 124. 204 Anthony Alridge at UTEP 10/27/07 Robert Newhouse Utah 11/27/71 126. 201 Robert Newhouse Joffrey Reynolds Army 9/16/00 128. 200 Alois Blackwell West Texas State 10/9/76 Leonard Parker at Colorado State 11/10/73 11/5/88 11/5/58 11/10/73 11/5/88 11/5/69 11/5/78 11/5/88 11/5/88 11/5/88 10/5/76 11/10/73 11/10/73 11/5/88 11/5/88 11/5/88 11/5/88 11/5/88 11/5/88 11/5/88 11/5/88 11/5/88 11/5/88 11/5/88 11/5/88 11/5/88 11/5/88 11/5/88 11/5/88 11/5/88 11/5/88 11/5/88 11/5/88 11/5/88 11/5/88 11/5/88 11/5/88 11/5/88 11/5/88 11/5/88 11/5/88 11/5/88 11/5/88 11/5/88 11/5/88 11/5/88 11/5/88 11/5/88 11/5/88 11/5/88 11/5/88 11/5/88 11/5/88 11/5/88 11/5/88 11/5/88 11/5/88 11/5/84 11/5/84 1	10.			at TCU	11/2/85		
13. 218 Chuck Weatherspoon at Texas 11/5/88 14. 215 Jermaine Williams at SMU 10/15/94 15. 212 Ketric Sanford Tulane 11/6/99 16. 210 Charles Sims North Texas 10/6/12 17. 209 Donald Jordan Lamar 9/17/83 t18. 207 Ted Heiskell Idaho 11/16/68 Charles Sims at Tulane 11/10/11 Chuck Weatherspoon SMU 10/21/89 t21. 205 Anthony Alridge Rice 10/13/07 Anthony Alridge at Oregon 9/1/07 12/184 t24. 204 Anthony Alridge at UTEP 10/27/07 Wast New Nouse Joffrey Reynolds Virginia Tech 11/13/71 t28. 200 Alois Blackwell West Texas State 10/9/76 Leonard Parker at Colorado State 11/10/73	11.	225	Anthony Alridge	at SMU	11/11/06		
14. 215 Jermaine Williams at SMU 10/15/94 15. 212 Ketric Sanford Tulane 11/6/99 16. 210 Charles Sims North Texas 10/6/12 17. 209 Donald Jordan Lamar 9/17/83 18. 207 Ted Heiskell Idaho 11/16/68 Charles Sims at Tulane 11/10/11 Chuck Weatherspoon SMU 10/21/89 t21. 205 Anthony Alridge Rice 10/13/07 Raymond Tate Rice 12/1/84 t24. 204 Anthony Alridge at UTEP 10/27/07 Robert Newhouse Utah 11/27/71 t26. 201 Robert Newhouse Virginia Tech 11/13/71 t28. 200 Alois Blackwell West Texas State 10/9/76 Leonard Parker at Colorado State 11/10/73	12.	219	Jim Strong	Mississippi	10/25/69		
11.6 11.6	13.	218	Chuck Weatherspoon	at Texas	11/5/88		
16. 210 Charles Sims North Texas 10/6/12 17. 209 Donald Jordan Lamar 9/17/83 t18. 207 Ted Heiskell Idaho 11/16/68 Charles Sims at Tulane 11/10/11 Chuck Weatherspoon SMU 10/21/89 t21. 205 Anthony Alridge Rice 10/13/07 Anthony Alridge at Oregon 9/1/07 Raymond Tate Rice 12/1/84 t24. 204 Anthony Alridge at UTEP 10/27/07 Robert Newhouse Utah 11/27/71 Joffrey Reynolds Army 9/16/00 t28. 200 Alois Blackwell West Texas State 10/9/76 Leonard Parker at Colorado State 11/10/73	14.	215	Jermaine Williams	at SMU	10/15/94		
17. 209 Donald Jordan Lamar 9/17/83 t18. 207 Ted Heiskell Idaho 11/16/68 Charles Sims at Tulane 11/10/11 Chuck Weatherspoon SMU 10/21/89 t21. 205 Anthony Alridge Rice 10/13/07 Anthony Alridge at Oregon 9/1/07 Raymond Tate Rice 12/1/84 t24. 204 Anthony Alridge at UTEP 10/27/07 Robert Newhouse Utah 11/27/71 t26. 201 Robert Newhouse Virginia Tech 11/13/71 t28. 200 Alois Blackwell West Texas State 10/9/76 Leonard Parker at Colorado State 11/10/73	15.	212	Ketric Sanford	Tulane	11/6/99		
t18. 207 Ted Heiskell Charles Sims at Tulane Thuck Weatherspoon Chuck Weatherspoon SMU 10/21/89 11/10/11 20/21/89 t21. 205 Anthony Alridge Ait Oregon Raymond Tate Rice 12/1/84 12/1/84 t24. 204 Anthony Alridge Robert Newhouse Joffrey Revpolds Joffrey Reypolds Army 9/16/00 4 UTEP 10/27/07 11/27/17 t26. 201 Robert Newhouse Joffrey Reypolds Army 9/16/00 11/13/71 11/37/1 t28. 200 Alois Blackwell Leonard Parker at Colorado State 11/10/73	16.	210	Charles Sims	North Texas	10/6/12		
Charles Sims	17.	209	Donald Jordan	Lamar	9/17/83		
Chuck Weatherspoon SMU 10/21/89	t18.	207	Ted Heiskell	ldaho	11/16/68		
t21. 205 Anthony Alridge Anthony Alridge Raymond Tate Rice 12/1/84 t24. 204 Anthony Alridge Rice Rice 12/1/84 t24. 201 Anthony Alridge Robert Newhouse Italian Interval Inter			enanco omno	at Tulane	11/10/11		
Anthony Alridge			Chuck Weatherspoon	SMU	10/21/89		
Raymond Tate Rice 12/1/84 t24. 204 Anthony Alridge Robert Newhouse at UTEP 10/27/07 t26. 201 Robert Newhouse Joffrey Newhouse Joffrey Reynolds Virginia Tech Army 11/13/71 t28. 200 Alois Blackwell Leonard Parker West Texas State Leonard Parker 10/9/76	t21.	205	Anthony Alridge	Rice	10/13/07		
t24. 204 Robert Newhouse Robert Newhouse at UTEP Utah 10/27/07 11/27/1 t26. 201 Robert Newhouse Joffrey Reynolds Virginia Tech Army 11/13/71 t28. 200 Alois Blackwell Leonard Parker West Texas State at Colorado State 10/9/76			Anthony Alridge	at Oregon	9/1/07		
Robert Newhouse Utah 11/27/71 t26. 201 Robert Newhouse Joffrey Reynolds Virginia Tech Virginia Tech Army 9/16/00 t28. 200 Alois Blackwell Leonard Parker West Texas State At Colorado State 11/10/73			Raymond Tate	Rice	12/1/84		
t26. 201 Robert Newhouse Joffrey Reynolds Virginia Tech 9/16/00 11/13/71 t28. 200 Alois Blackwell Leonard Parker West Texas State at Colorado State 10/9/76	t24.	204	Anthony Alridge	at UTEP	10/27/07		
Joffrey Reynolds Army 9/16/00 t28. 200 Alois Blackwell West Texas State Leonard Parker at Colorado State 11/10/73			Robert Newhouse	Utah	11/27/71		
t28. 200 Alois Blackwell West Texas State 10/9/76 Leonard Parker at Colorado State 11/10/73	t26.	201	Robert Newhouse	Virginia Tech	11/13/71		
Leonard Parker at Colorado State 11/10/73			Joffrey Reynolds	Army	9/16/00		
	t28.	200	Alois Blackwell	West Texas State	10/9/76		
Jim Strong Florida State 11/29/69			Leonard Parker	at Colorado State	11/10/73		
			Jim Strong	Florida State	11/29/69		

1.	1,/5/	Robert Newhouse	2//	19/1
2.	1,597	Anthony Alridge	259	2007
3.	1,550	Paul Gipson	242	1968
4.	1,545	Joffrey Reynolds	316	2002
5.	1,293	Jim Strong	190	1969
6.	1,247	Bryce Beall	198	2008
7.	1,239	Antowain Smith	202	1996
8.	1,216	Nat "Puddin" Jones	222	1972
9.	1,199	Ketric Sanford	224	1999
10.	1,169	Alois Blackwell	213	1977
11.	1,149	Anthony Evans	236	2003
12.	1,146	Chuck Weatherspoon	119	1989
13.	1,123	Leonard Parker	224	1973
14.	1,108	Greg Ward Jr.	198	2015
15.	1,100	Paul Gipson	187	1967
16.	1,097	Chuck Weatherspoon	158	1990
17.	1,095	Emmett King	183	1978
18.	1,063	Terald Clark	193	1979
19.	1,054	Ketric Sanford	222	1998
20.	1,049	Donald Jordan	191	1983

RUSHING YARDS - SEASON

Player

RUS	HING Y	ARDS • CAREER
Rk.	Yds.	Player
1	3 636	Ketric Sanford

Kenneth Farrow

Ryan Gilbert

Randy Love

Gene Shannon

John Housman

Chuck Weatherspoon

186

170

205

118

192

2014

2005

1978

1988 1974

t21. 1,037

1,036

1,019

1,004

988

Rk.	Yds.	Player	Att.	Years
1.	3,636	Ketric Sanford	743	1996-99
2.	3,247	Chuck Weatherspoon	395	1987-90
3.	3,098	Bryce Beall	553	2008-11
4.	2,975	Kenneth Farrow	560	2012-15
5.	2,961	Robert Newhouse	461	1969-71
6.	2,946	Joffrey Reynolds	618	1999-02
7.	2,769	Paul Gipson	447	1966-68
8.	2,595	Anthony Alridge	363	2005-07
9.	2,467	Alois Blackwell	428	1975-77
10.	2,375	Greg Ward Jr.	558	2013-16
11.	2,370	Charles Sims	384	2009-12
12.	2,332	Gene Shannon	369	1949-51
13.	2,295	Anthony Evans	492	2001-05
14.	2,144	Terald Ćlark	456	1978-80
15.	2,120	Jackie Battle	441	2002-06

RU	SHING	ATTEMPTS • GA	ME	
Rk.	Att.	Player	Opponent	Date
t1.	41	Joffrey Reynolds	Louisville	11/30/02
		Joffrey Reynolds	East Carolina	11/9/02
t3.	37	Paul Gipson	at Memphis	11/9/68
	37	Paul Gipson	at Georgia	11/2/68
5.	36	Leonard Parker	at San Diego State	10/6/73
t6.	35	Anthony Evans	East Carolina	11/6/04
		Leonard Parker	at Colorado State	11/10/73
t8.	34	Anthony Evans	Army	9/18/04
		Joffrey Reynolds	Army	9/16/00
		Leonard Parker	at Rice	9/9/72
		Robert Newhouse	Florida State	10/30/7
t12.	33	Paul Gipson	at Mississippi	10/26/68
		Robert Newhouse	at Miami (Fla.)	12/5/70
		Ketric Sanford	Pittsburgh	9/13/97
t15.	32	Anthony Evans	at Army	11/15/03
		Anthony Evans	UAB	11/29/03
t17.	31	Anthony Alridge	SMU	11/4/07
		Antowain Smith	Southern Miss	11/9/96

RUSHING ATTEMPTS • SEASON

Rk.	Att.	Player	Year
1.	316	Joffrey Reynolds	2002
2.	277	Robert Newhouse	1971
3.	259	Anthony Alridge	2007
4.	242	Paul Gipson	1968
5.	236	Anthony Evans	2003
t6.	224	Leonard Parker	1973
		Ketric Sanford	1999
t8.	222	Nat "Puddin" Jones	1972
		Ketric Sanford	1998
10.	219	Terald Clark	1980
11.	213	Alois Blackwell	1977
12.	205	Randy Love	1978
13.	202	Antowain Smith	1996

RUSHING ATTEMPTS • CAREER

Rk.	Att.	Player	Years	
1.	743	Ketric Sanford	1996-99	
2.	640	Joffrey Reynolds	1999-02	
3.	560	Kenneth Farrow	2012-15	
4.	558	Greg Ward Jr.	2013-16	
5.	553	Bryce Beall	2008-11	
6.	552	Gerald Landry	1983-86	
7.	492	Anthony Evans	2002-05	
8.	472	Kevin Kolb	2003-06	
9.	461	Robert Newhouse	1969-71	
10.	459	Lionel Wilson	1980-83	
11.	457	Dick Post	1964-66	
12.	456	Terald Clark	1976-80	
13.	447	Paul Gipson	1966-68	
14.	441	Jackie Battle	2002-06	
15.	428	Alois Blackwell	1975-77	

AVERAGE PER RUSH • GAME min. 10 carries

Rk.	Avg. (Yds-Att)	Player	Opponent	Date
1.	20.7 (207-10)	Charles Sims	at Tulane	11/10/11
2.	19.9 (199-10)	Donn Hargrove	at Detroit	10/9/53
3.	19.8 (218-11)	Chuck Weatherspoon	at Texas	11/5/88
4.	17.3 (225-13)	Anthony Alridge	at SMU	11/11/06
5.	14.6 (161-11)	Chuck Weatherspoon	Texas	11/11/89
6.	14.29 (200-14)	Alois Blackwell	West Texas State	e 10/9/76
7.	14.27 (157-11)	Anthony Alridge	Texas Southern	11/24/07
t8.	14.1 (141-10)	D'Eriq King	at Tulane	11/18/17
	14.1 (141-10)	Emmett King	Utah	9/23/78
10.	13.8 (207-15)	Chuck Weatherspoon	SMU	10/21/89

AVERAGE PER RUSH • SEASON min. 70 carries

Rk.	Avg.	YdsRush	Player	Year
1.	10.1	965-95	Anthony Alridge	2006
2.	9.6	1,145-119	Chuck Weatherspoon	1989
3.	8.8	648-74	Warren McVea	1966
4.	8.5	1,004-118	Chuck Weatherspoon	1988
5.	7.6	845-111	Lamar Smith	1992
6.	7.5	110-834	Charles Sims	2011
7.	7.3	1,036-143	Gene Shannon	1951
8.	7.2	542-75	Ken Bolin	1960
9.	6.9	1,097-158	Chuck Weatherspoon	1990
10.	6.9	936-134	Max Clark	1950

AVERAGE PER RUSH • CAREER min. 200 carries							
Rk.	Avg.	Player	Yds.	Att.	Years		
1.	8.2	Chuck Weatherspoon	3,247	395	1987-90		
2.	7.2	Anthony Alridge	2,595	363	2005-07		
3.	6.7	Warren McVea	1,461	217	1965-67		
4.	6.5	Jim Strong	1,936	298	1967-69		
5.	6.4	Robert Newhouse	2,961	461	1968-71		
6.	6.3	Gene Shannon	2,332	369	1949-51		
7	6.19	Paul Gipson	2,769	447	1966-68		
8.	6.17	Charles Sims	2,370	384	2009-12		
9.	6.10	Lamar Smith	1,262	207	1992-93		
40		AA I IIII	4 507	250	4072.74		

RUSHING TOUCHDOWNS • GAME

Rk.	TDs	Player	Opponent	Date
1.	5	Antowain Smith	Southern Miss	11/9/96
t2.	4	Greg Ward Jr.	SMU	10/8/15
		Kenneth Farrow	Tulsa	11/22/14
		Bryce Beall	Tulane	9/25/10
		Anthony Alridge	Rice	10/13/07
		Joffrey Reynolds	East Carolina	11/9/02
t7.	3	Patrick Carr	at North Texas	9/28/19
		D'Eriq King	Texas Southern	9/22/18
		Duke Catalon	Memphis	10/19/17
		Dillon Birden	UCF	10/29/16
		Greg Ward Jr.	at SMU	11/28/14
		Kenneth Farrow	at UCF	10/24/15
		Greg Ward Jr.	at Tulane	10/16/15
		Kenneth Farrow	SMU	10/8/15
		Greg Ward Jr.	at Tulsa	10/3/15
		Charles Sims	UTEP	10/27/12
		Charles Sims	at Rice	9/29/12
		Jackie Battle	UCF	10/28/06
		Jackie Battle	Grambling State	9/16/06
		Jackie Battle	at Hawai'i	12/25/03
		Anthony Evans	UAB	11/29/03
		Bryce Beall	UTEP	9/10/10
		Michael Hayes	UTEP	9/10/10
		Bryce Beall	at SMU	10/18/08
		Chris Robertson	Army	10/19/02
		Joffrey Reynolds	Army	9/16/00
		Ketric Sanford	Louisiana-Lafayette	9/18/99
		Jay McGuire	at Louisville	10/25/97
		Antowain Smith	at Louisiana-Lafayette	10/5/96
		Jermaine Williams	at SMU	10/15/94
		Chuck Weatherspoon	SMU	10/21/89
		Chuck Weatherspoon	Tulsa	10/5/88
		Gerald Landry	at Rice	11/30/85
		Sloan Hood	Texas	11/9/85
		Gerald Landry	at Rice	10/30/85
		Raymond Tate	Rice	12/1/84
		Donald Jordan	at Rice	9/1/83
		Dwyane Love	TCU	10/30/82
		John Newhouse	at Rice	1/21/79
		Alois Blackwell	at TCU	10/29/77
		Alois Blackwell	at Rice	11/27/76
		Puddin Jones	New Mexico	11/18/72
		Robert Newhouse	Virginia Tech	11/13/71
		Jim Strong	Florida State	11/29/69
		Jim Strong	at Tulsa	11/8/69
		Paul Gipson	Tulsa	11/23/68
		Ted Heiskell	ldaho	11/16/68
		Paul Gipson	at Texas	9/21/68
		Paul Gipson	Memphis	11/11/67
		Warren McVea	at Kentucky	11/12/66
		Bobby Brezina	Cincinnati	12/1/62
		Gene Shannon	at Louisville	11/10/51
		Gene Shannon	Villanova	10/27/51
_		Max Clark	William & Mary	11/18/50
_				

RUSHING RECORDS

RU	RUSHING TOUCHDOWNS • SEASON				
Rk.	TDs	Player	Year		
1.	21	Greg Ward Jr.	2015		
2.	15	Jackie Battle	2006		
t3.	14	D'Eriq King	2018		
		Kenneth Farrow	2014		
		Antowain Smith	1996		
		Anthony Alridge	2007		
t7.	13	Paul Gipson	1968		
		Bryce Beall	2008		
t9.	12	Kenneth Farrow	2015		
		Robert Newhouse	1971		
		Leonard Parker	1973		
		Ketric Sanford	1999		
		Bryce Beall	2010		
t14.	11	Charles Sims	2012		
		Michael Hayes	2011		
		Gene Shannon	1951		
		Paul Gipson	1967		
		Jim Strong	1969		
		Tommy Mozisek	1970		
		Alois Blackwell	1977		
		Joffrey Reynolds	2002		

RUSHING TOUCHDOWNS • CAREER

Rk.	TDs	Player	Years
t1.	39	Greg Ward Jr.	2013-16
		Bryce Beall	2008-11
3.	34	Kenneth Farrow	2012-15
4.	31	Jackie Battle	2003-06
5.	29	Charles Sims	2009-12
t6.	28	D'Eriq King	2016-19
	28	Ketric Sanford	1996-99
8.	27	Chuck Weatherspoon	1987-90
9.	25	Paul Gipson	1966-68
t10.	23	Gene Shannon	1949-51
		Joffrey Reynolds	1999-02
		Case Keenum	2007-11
13.	22	Anthony Alridge	2005-07
t14.	21	Kevin Kolb	2003-06
		Alois Blackwell	1975-77
16.	20	Ted Heiskell	1968-70

300+ YARD GAMES • SEASON

Rk.	No.	Player	Years
1.	1	Joffrey Reynolds	2002

300+ YARD GAMES • CAREER

Rk.	No.	Player	Years
1.	1	Joffrey Reynolds	1998-02

200+ YARD GAMES • SEASON

200	, , ,,,	IIID GAIIIES - JEASON	
Rk.	No.	Player	Years
t1.	3	Anthony Alridge	2007
		Robert Newhouse	1971
		Jim Strong	1969
		Paul Gipson	1968
t5.	1	Charles Sims	2012
		Charles Sims	2011
		Anthony Alridge	2006
		Anthony Evans	2004
		Joffrey Reynolds	2000
		Joffrey Reynolds	2002
		Ketric Sanford	1999
		Antowain Smith	1996
		Chuck Weatherspoon	1989
		Chuck Weatherspoon	1988
		Sloan Hood	1985
		Raymond Tate	1984
		Donald Jordan	1983
		Alois Blackwell	1976
		Leonard Parker	1973
		Robert Newhouse	1969
		Paul Gipson	1967

200+ YARD GAMES • CAREER

NO.	Player	rears
4	Anthony Alridge	2005-07
	Robert Newhouse	1969-71
	Paul Gipson	1967-68
3	Jim Strong	1968-69
2	Charles Sims	2009-12
	Chuck Weatherspoon	1987-90
	Joffrey Reynolds	1999-02
1	Anthony Evans	2002-05
	Ketric Sanford	1996-99
	Alois Blackwell	1975-77
	Raymond Tate	1984-86
	Donald Jordan	1982-83
	Antowain Smith	1995-96
	Sloan Hood	1984-86
	Leonard Parker	1971-73
	3 2	4 Anthony Alridge Robert Newhouse Paul Gipson 3 Jim Strong 2 Charles Sims Chuck Weatherspoon Joffrey Reynolds 1 Anthony Evans Ketric Sanford Alois Blackwell Raymond Tate Donald Jordan Antowain Smith Sloan Hood

100+ YARD GAMES • SEASON

Rk.	No.	Player	Years
1.	10	Robert Newhouse	1971
2.	9	Paul Gipson	1968
3.	8	Anthony Alridge	2007
t4.	7	Kenneth Farrow	2014
		Ketric Sanford	1999
		Antowain Smith	1996
		Nat "Puddin" Jones	1972
t8.	6	Chuck Weatherspoon	1990
		Chuck Weatherspoon	1989
		Alois Blackwell	1977
		Gene Shannon	1951
		Jim Strong	1969
		Emmett King	1978
t14.	5	Robert Newhouse	1970
		Paul Gibson	1968
		Gene Shannon	2008
		Bryce Beall	2008
		Anthony Evans	2003
		Leonard Parker	1973
		John Housman	1974
		Donald Jordan	1983
		Ryan Gilbert	2005
		·	

100+ YARD GAMES · CAREER

Rk.	No.	Player	Years
1.	16	Robert Newhouse	1969-71
t2.	15	Ketric Sanford	1996-99
		Chuck Weatherspoon	1987-90
4.	14	Paul Gipson	1967-68
5.	13	Joffrey Reynolds	1999-02
6.	12	Anthony Alridge	2005-07
t7	11	Kenneth Farrow	2012-15
		Alois Blackwell	1975-77
9.	10	Gene Shannon	1949-51
t10.	9	Bryce Beall	2008-11
		Antowain Smith	1995-96
		Jim Strong	1968-69
13.	8	Anthony Evans	2002-05
t14.	7	Charles Sims	2009-12
		Terald Clark	1978-80
		Leonard Parker	1971-73
		Nat "Puddin" Jones	1971-72
t18.	6	D'Eriq King	2016-19
		Sloan Hood	1984-86
		Emmett King	1976-78
		Reggie Cherry	1972-74
		Marshall Johnson	1972-74
		Tommy Mozisek	1970-71
		Warren McVea	1965-67
		Dick Post	1964-66
		Raymond Tate	1984-86
		Lamar Smith	1992-93

1,000+ YARD SEASONS

Rk.	No.	Player	Years
1.	3	Chuck Weatherspoon	1987-90
t2.	2	Ketric Sanford	1996-99
		Paul Gipson	1967-68
t3.	1	Greg Ward Jr.	2013-16
		Kenneth Farrow	2012-15
		Bryce Beall	2008-11
		Anthony Alridge	2005-07
		Ryan Gilbert	2004-05
		Anthony Evans	2002-05
		Antowain Smith	1995-96
		Joffrey Reynolds	1999-02
		Donald Jordan	1982-83
		Terald Clark	1978-80
		Randy Love	1976-78
		Emmett King	1976-78
		Alois Blackwell	1975-77
		Leonard Parker	1971-73
		Nat "Puddin" Jones	1971-72
		Robert Newhouse	1969-71
		Jim Strong	1968-69
		Gene Shannon	1949-51



153



100-YARD RUSHING GAMES

\leq
S
T
ш
S
ณ
ณ

COACHING STAFF

THE COUGARS

300)-VΔR	RD GAMES (1)						t69.	161	Emmett King	24	0	6.7	at SMU
		Player	Att	TDs	Avg.	Opponent	Date	1071		Lamar Smith	19	2	8.5	at Texas Tech
1.	300	Joffrey Reynolds	41	7	7.3	East Carolina	11/9/02			Chuck Weatherspoon	11	1	14.6	Texas
300	. WAR	D CAMPC (24)						t72.	160	Alois Blackwell	29	0	5.5	Texas A&M
		RD GAMES (31)	A 4.4	TDe	Aum	Onnanant	Data	t74.	159	TiAndre Sanders Kenneth Farrow	18 19	2	8.9	Texas Tech at Tulsa
Rk. t2.	Yds. 282	Player Anthony Evans	Att 34	TDs 2	Avg. 8.3	Opponent Army	Date 9/18/04	U/ T.	137	John Housman	29	1	5.5	at Florida State
12.	202	Paul Gipson	29	3	9.7	Tulsa	11/23/68			Donald Jordan	18	0	8.8	at TCU
4.	245	Robert Newhouse	23	2	10.7	Mississippi State	10/4/69			Ketric Sanford	23	1	6.9	at Cincinnati
5	237	Robert Newhouse	31	1	7.6	at Cincinnati	9/25/71		450	Lamar Smith	19	0	8.4	at Texas
6.	231	Antowain Smith	31	5	7.5	Southern Miss	11/9/96	t79.	158	Charles Sims Lionel Wilson	24 31	3	6.6 5.1	at Rice TCU
t7.	230	Paul Gipson	37	0 2	6.2 10.5	at Georgia	11/2/68 10/11/69			Warren McVea	12	1	13.2	Tulsa
9.	229	Jim Strong Paul Gipson	22	1	7.9	at Arizona Georgia	11/4/67	t82.	157	Anthony Alridge	11	2	14.3	Texas Southern
10.	226	Sloan Hood	22	2	10.3	at TCU	11/2/85			Ketric Sanford	21	1	7.5	at North Carolina
11.	225	Anthony Alridge	13	2	17.3	at SMU	11/11/06			Gene Shannon	22	0	7.1	William & Mary
12.	219	Jim Strong	23	0	12.1	Mississippi	10/25/69	85.	156	Anthony Evans	35	1	4.5	East Carolina
13.	218	Chuck Weatherspoon	11	1	19.8	at Texas	11/5/88	t86.	155	Anthony Alridge	5	2	31.0	Tulane
14.	215	Jermaine Williams	25	3	8.6	at SMU	10/15/94			Joffrey Reynolds John Housman	28 26	1 1	5.5 6.0	at Rice at South Carolina
15. t16.	212 210	Ketric Sanford Charles Sims	26 21	2	8.2 10.0	Tulane North Texas	11/6/99 10/6/12			Warren McVea	14	1	11.1	Michigan State
(10.	210	Paul Gipson	33	2	6.4	Mississippi	10/0/12	t90.	154	Anthony Alridge	31	2	5.0	SMU
18.	209	Donald Jordan	31	1	6.7	Lamar	9/17/83			Paul Gipson	22	3	7.0	Memphis
t19.	207	Ted Heiskell	22	3	9.4	Idaho	11/16/68			Gene Shannon	17	3	9.1	at Louisville
		Charles Sims	10	2	20.7	at Tulane	11/10/11	93.	153	Alois Blackwell	20	3	7.7	at Rice
	225	Chuck Weatherspoon	15	3	13.8	SMU	10/21/89	t94.	152	Leonard Parker	36	2	4.2	at San Diego State
t22.	205	Anthony Alridge	24	4	8.6	Rice	10/13/07	96.	151	Warren Ramsey Leonard Parker	12 24	2	12.7 6.3	at Detroit Florida State
		Anthony Alridge Raymond Tate	22 27	1 3	9.3 7.6	at Oregon Rice	9/1/07 12/1/84	t97.		Joffrey Reynolds	41	0	3.6	Louisville
t25.	204	Anthony Alridge	27	0	7.6	at UTEP	10/27/07	0,,,		Leonard Parker	31	1	4.8	at Cincinnati
(23.	201	Robert Newhouse	31	2	6.6	Utah	11/27/71			Robert Newhouse	17	1	8.8	Wyoming
t27.	201	Robert Newhouse	27	3	7.4	Virginia Tech	11/13/71			thletic Conference Chai				
l		Joffrey Reynolds	34	3	5.9	Army	9/16/00	t100.	. 148	Greg Ward Jr.	17	2	8.7	Temple
t29.	200	Alois Blackwell	14	2	14.3	West Texas State	10/9/76			Warren McVea	14	3	10.6 9.9	at Kentucky
		Leonard Parker	35	2	5.7	at Colorado State	11/10/73			Robert Newhouse Joffrey Reynolds	15 26	1	9.9 5.7	at Mississippi at UAB
		Jim Strong	22	3	9.1	Florida State	11/29/69			Gene Shannon	26	3	5.7	Villanova
100	-VAD	RD GAMES (368)												
	JTAR	ID GAMES (300)						t105.	. 147	Ryan Jackson	13	0	11.3	UNLV
Rk.	Yds.	Player	Att	TDs	Avg.	Opponent	Date	t105.	. 147	Chuck Weatherspoon	17	1	8.6	at Texas A&M
Rk. 32.	Yds. 199	Player Donn Hargrove	10	1	19.9	at Detroit	10/9/53	t105.	. 147	Chuck Weatherspoon Emmett King	17 11	1	8.6 13.4	at Texas A&M Rice
Rk. 32. 33.	Yds. 199 198	Player Donn Hargrove Max Clark	10 18	1	19.9 11.0	at Detroit William & Mary	10/9/53 11/18/50			Chuck Weatherspoon Emmett King Robert Newhouse	17 11 23	1 1 0	8.6 13.4 6.4	at Texas A&M Rice at Rice
Rk. 32. 33. 34.	Yds. 199 198 197	Player Donn Hargrove Max Clark Joffrey Reynolds	10 18 29	1 3 2	19.9 11.0 6.8	at Detroit William & Mary Army	10/9/53 11/18/50 10/19/02		. 147	Chuck Weatherspoon Emmett King Robert Newhouse Anthony Evans	17 11 23 25	1 1 0	8.6 13.4 6.4 5.8	at Texas A&M Rice at Rice Louisville
Rk. 32. 33.	Yds. 199 198	Player Donn Hargrove Max Clark Joffrey Reynolds Bryce Beall	10 18 29 19	1 3 2 3	19.9 11.0 6.8 10.3	at Detroit William & Mary Army UTEP	10/9/53 11/18/50 10/19/02 9/10/10			Chuck Weatherspoon Emmett King Robert Newhouse Anthony Evans Dyral Thomas	17 11 23	1 1 0	8.6 13.4 6.4	at Texas A&M Rice at Rice Louisville Utah
32. 33. 34. t35.	Yds. 199 198 197	Player Donn Hargrove Max Clark Joffrey Reynolds Bryce Beall Tommy Mozisek	10 18 29 19 24	1 3 2 3 0	19.9 11.0 6.8 10.3 8.1	at Detroit William & Mary Army UTEP Virginia Tech	10/9/53 11/18/50 10/19/02 9/10/10 11/13/71			Chuck Weatherspoon Emmett King Robert Newhouse Anthony Evans	17 11 23 25 22	1 1 0 1 0	8.6 13.4 6.4 5.8 6.6	at Texas A&M Rice at Rice Louisville
Rk. 32. 33. 34.	199 198 197 195	Player Donn Hargrove Max Clark Joffrey Reynolds Bryce Beall	10 18 29 19 24 21 20	1 3 2 3	19.9 11.0 6.8 10.3	at Detroit William & Mary Army UTEP	10/9/53 11/18/50 10/19/02 9/10/10 11/13/71 9/14/96 11/18/67	t109.	. 146	Chuck Weatherspoon Emmett King Robert Newhouse Anthony Evans Dyral Thomas Alois Blackwell Robert Newhouse Ryan Gilbert	17 11 23 25 22 17 30 23	1 1 0 1 0 2 2	8.6 13.4 6.4 5.8 6.6 8.6 4.8 6.3	at Texas A&M Rice at Rice Louisville Utah Miami (Fla.) Miami (Fla.) Southern Miss
Rk. 32. 33. 34. t35.	199 198 197 195	Player Donn Hargrove Max Clark Joffrey Reynolds Bryce Beall Tommy Mozisek Antowain Smith Paul Gipson Dwyane Love	10 18 29 19 24 21 20 22	1 3 2 3 0 2 2 1	19.9 11.0 6.8 10.3 8.1 9.2 9.7 8.7	at Detroit William & Mary Army UTEP Virginia Tech at Pittsburgh Idaho Lamar	10/9/53 11/18/50 10/19/02 9/10/10 11/13/71 9/14/96 11/18/67 9/25/82	t109.	146	Chuck Weatherspoon Emmett King Robert Newhouse Anthony Evans Dyral Thomas Alois Blackwell Robert Newhouse Ryan Gilbert Kevin Kolb	17 11 23 25 22 17 30 23 14	1 1 0 1 0 2 2 2	8.6 13.4 6.4 5.8 6.6 8.6 4.8 6.3 10.3	at Texas A&M Rice at Rice Louisville Utah Miami (Fla.) Miami (Fla.) Southern Miss TCU
Rk. 32. 33. 34. t35. 37. 38. t39.	199 198 197 195 194 193 192	Player Donn Hargrove Max Clark Joffrey Reynolds Bryce Beall Tommy Mozisek Antowain Smith Paul Gipson Dwyane Love Robert Newhouse	10 18 29 19 24 21 20 22 34	1 3 2 3 0 2 2 2 1 1	19.9 11.0 6.8 10.3 8.1 9.2 9.7 8.7 5.6	at Detroit William & Mary Army UTEP Virginia Tech at Pittsburgh Idaho Lamar Florida State	10/9/53 11/18/50 10/19/02 9/10/10 11/13/71 9/14/96 11/18/67 9/25/82 10/30/71	t109.	146	Chuck Weatherspoon Emmett King Robert Newhouse Anthony Evans Dyral Thomas Alois Blackwell Robert Newhouse Ryan Gilbert Kevin Kolb Leif Penn	17 11 23 25 22 17 30 23 14 24	1 1 0 1 0 2 2 2 1 1 2	8.6 13.4 6.4 5.8 6.6 8.6 4.8 6.3 10.3 6.0	at Texas A&M Rice at Rice Louisville Utah Miami (Fla.) Miami (Fla.) Southern Miss TCU Tulane
Rk. 32. 33. 34. t35. 37. 38. t39.	199 198 197 195 194 193 192	Player Donn Hargrove Max Clark Joffrey Reynolds Bryce Beall Tommy Mozisek Antowain Smith Paul Gipson Dwyane Love Robert Newhouse Dick Post	10 18 29 19 24 21 20 22 34 24	1 3 2 3 0 2 2 2 1 1	19.9 11.0 6.8 10.3 8.1 9.2 9.7 8.7 5.6 7.8	at Detroit William & Mary Army UTEP Virginia Tech at Pittsburgh Idaho Lamar Florida State at Kentucky	10/9/53 11/18/50 10/19/02 9/10/10 11/13/71 9/14/96 11/18/67 9/25/82 10/30/71 11/12/66	t109.	146	Chuck Weatherspoon Emmett King Robert Newhouse Anthony Evans Dyral Thomas Alois Blackwell Robert Newhouse Ryan Gilbert Kevin Kolb Leif Penn Ketric Sanford	17 11 23 25 22 17 30 23 14 24 27	1 1 0 1 0 2 2 2 1 1 1 2 2	8.6 13.4 6.4 5.8 6.6 8.6 4.8 6.3 10.3 6.0 5.3	at Texas A&M Rice at Rice Louisville Utah Miami (Fla.) Southern Miss TCU Tulane Cincinnati
Rk. 32. 33. 34. t35. 37. 38. t39. 41. 42.	199 198 197 195 194 193 192 187	Player Donn Hargrove Max Clark Joffrey Reynolds Bryce Beall Tommy Mozisek Antowain Smith Paul Gipson Dwyane Love Robert Newhouse Dick Post Nat "Puddin" Jones	10 18 29 19 24 21 20 22 34 24 30	1 3 2 3 0 2 2 2 1 1 1 3	19.9 11.0 6.8 10.3 8.1 9.2 9.7 8.7 5.6 7.8 6.1	at Detroit William & Mary Army UTEP Virginia Tech at Pittsburgh Idaho Lamar Florida State at Kentucky New Mexico	10/9/53 11/18/50 10/19/02 9/10/10 11/13/71 9/14/96 11/18/67 9/25/82 10/30/71 11/12/66 11/18/72	t109.	146	Chuck Weatherspoon Emmett King Robert Newhouse Anthony Evans Dyral Thomas Alois Blackwell Robert Newhouse Ryan Gilbert Kevin Kolb Leif Penn Ketric Sanford Chuck Weatherspoon	17 11 23 25 22 17 30 23 14 24 27 17	1 1 0 1 0 2 2 2 1 1 1 2 2 2	8.6 13.4 6.4 5.8 6.6 8.6 4.8 6.3 10.3 6.0 5.3 8.5	at Texas A&M Rice at Rice Louisville Utah Miami (Fla.) Southern Miss TCU Tulane Cincinnati TCU
Rk. 32. 33. 34. t35. 37. 38. t39. 41. 42. 43.	199 198 197 195 194 193 192 187 184 183	Player Donn Hargrove Max Clark Joffrey Reynolds Bryce Beall Tommy Mozisek Antowain Smith Paul Gipson Dwyane Love Robert Newhouse Dick Post Nat "Puddin" Jones Gene Shannon	10 18 29 19 24 21 20 22 34 24 30	1 3 2 3 0 2 2 2 1 1	19.9 11.0 6.8 10.3 8.1 9.2 9.7 8.7 5.6 7.8 6.1	at Detroit William & Mary Army UTEP Virginia Tech at Pittsburgh Idaho Lamar Florida State at Kentucky New Mexico at Detroit	10/9/53 11/18/50 10/19/02 9/10/10 11/13/71 9/14/96 11/18/67 9/25/82 10/30/71 11/12/66 11/18/72 9/28/51	t109.	146	Chuck Weatherspoon Emmett King Robert Newhouse Anthony Evans Dyral Thomas Alois Blackwell Robert Newhouse Ryan Gilbert Kevin Kolb Leif Penn Ketric Sanford Chuck Weatherspoon Marshall Johnson Joffrey Reynolds	17 11 23 25 22 17 30 23 14 24 27	1 1 0 1 0 2 2 2 1 1 1 2 2	8.6 13.4 6.4 5.8 6.6 8.6 4.8 6.3 10.3 6.0 5.3	at Texas A&M Rice at Rice Louisville Utah Miami (Fla.) Southern Miss TCU Tulane Cincinnati
Rk. 32. 33. 34. t35. 37. 38. t39. 41. 42.	199 198 197 195 194 193 192 187 184 183	Player Donn Hargrove Max Clark Joffrey Reynolds Bryce Beall Tommy Mozisek Antowain Smith Paul Gipson Dwyane Love Robert Newhouse Dick Post Nat "Puddin" Jones	10 18 29 19 24 21 20 22 34 24 30	1 3 2 3 0 2 2 1 1 1 1 3 2	19.9 11.0 6.8 10.3 8.1 9.2 9.7 8.7 5.6 7.8 6.1	at Detroit William & Mary Army UTEP Virginia Tech at Pittsburgh Idaho Lamar Florida State at Kentucky New Mexico	10/9/53 11/18/50 10/19/02 9/10/10 11/13/71 9/14/96 11/18/67 9/25/82 10/30/71 11/12/66 11/18/72	t109.	. 146 145 . 144	Chuck Weatherspoon Emmett King Robert Newhouse Anthony Evans Dyral Thomas Alois Blackwell Robert Newhouse Ryan Gilbert Kevin Kolb Leif Penn Ketric Sanford Chuck Weatherspoon Marshall Johnson Joffrey Reynolds Chuck Weatherspoon	17 11 23 25 22 17 30 23 14 24 27 17 20	1 1 0 1 0 2 2 1 1 1 2 2 2 0 0	8.6 13.4 6.4 5.8 6.6 8.6 4.8 6.3 10.3 6.0 5.3 8.5 7.2 4.9 9.5	at Texas A&M Rice at Rice Louisville Utah Miami (Fla.) Southern Miss TCU Tulane Cincinnati TCU Tulsa Tulane Arkansas
Rk. 32. 33. 34. t35. 38. t39. 41. 42. 43. t44. 46.	199 198 197 195 194 193 192 187 184 183 182	Player Donn Hargrove Max Clark Joffrey Reynolds Bryce Beall Tommy Mozisek Antowain Smith Paul Gipson Dwyane Love Robert Newhouse Dick Post Nat "Puddin" Jones Gene Shannon Greg Ward Jr. Robert Newhouse Ostell Miles	10 18 29 19 24 21 20 22 34 24 30 14 20 22 19	1 3 2 3 0 2 2 1 1 1 1 3 2 3 0 0	19.9 11.0 6.8 10.3 8.1 9.2 9.7 8.7 5.6 7.8 6.1 13.1 9.1 8.3	at Detroit William & Mary Army UTEP Virginia Tech at Pittsburgh Idaho Lamar Florida State at Kentucky New Mexico at Detroit at Tilsa at Alabama Arkansas	10/9/53 11/18/50 10/19/02 9/10/10 11/13/71 9/14/96 11/18/67 9/25/82 10/30/71 11/12/66 11/18/72 9/28/51 10/3/15 10/23/71 10/21/91	t109. 112. t113.	145 144	Chuck Weatherspoon Emmett King Robert Newhouse Anthony Evans Dyral Thomas Alois Blackwell Robert Newhouse Ryan Gilbert Kevin Kolb Leif Penn Ketric Sanford Chuck Weatherspoon Marshall Johnson Joffrey Reynolds Chuck Weatherspoon Brent Chinn	17 11 23 25 22 17 30 23 14 24 27 17 20 29 15	1 1 0 1 0 2 2 1 1 1 2 2 2 0 0	8.6 13.4 6.4 5.8 6.6 8.6 4.8 6.3 10.3 6.0 5.3 8.5 7.2 4.9 9.5 7.9	at Texas A&M Rice at Rice Louisville Utah Miami (Fla.) Miami (Fla.) Southern Miss TCU Tulane Cincinnati TCU Tulsa Tulane Arkansas TCU
Rk. 32. 33. 34. t35. 37. 38. t39. 41. 42. 43. t44.	199 198 197 195 194 193 192 187 184 183 182	Player Donn Hargrove Max Clark Joffrey Reynolds Bryce Beall Tommy Mozisek Antowain Smith Paul Gipson Dwyane Love Robert Newhouse Dick Post Nat "Puddin" Jones Gene Shannon Greg Ward Jr. Robert Newhouse Ostell Miles Donnie McGraw	10 18 29 19 24 21 20 22 34 24 30 14 20 22 19	1 3 2 3 0 2 2 1 1 1 3 2 3 0 0 2 1 1 1 1 3 0 0 0 0 0	19.9 11.0 6.8 10.3 8.1 9.2 9.7 8.7 5.6 7.8 6.1 13.1 9.1 8.3 9.4	at Detroit William & Mary Army UTEP Virginia Tech at Pittsburgh Idaho Lamar Florida State at Kentucky New Mexico at Detroit at Tulsa at Alabama Arkansas at Rice	10/9/53 11/18/50 10/19/02 9/10/10 11/13/71 9/14/96 11/18/67 9/25/82 10/30/71 11/12/66 11/18/72 9/28/51 10/3/15 10/23/71 10/21/91	t109. 112. t113.	. 146 145 . 144	Chuck Weatherspoon Emmett King Robert Newhouse Anthony Evans Dyral Thomas Alois Blackwell Robert Newhouse Ryan Gilbert Kevin Kolb Leif Penn Ketric Sanford Chuck Weatherspoon Marshall Johnson Joffrey Reynolds Chuck Weatherspoon Brent Chinn Greg Ward Jr.	17 11 23 25 22 17 30 23 14 24 27 17 20 29 15 18	1 1 0 2 2 2 1 1 2 2 2 2 0 0	8.6 13.4 6.4 5.8 6.6 8.6 4.8 6.3 10.3 6.0 5.3 8.5 7.2 4.9 9.5 7.9	at Texas A&M Rice at Rice Louisville Utah Miami (Fla.) Miami (Fla.) Southern Miss TCU Tulane Cincinnati TCU Tulsa Tulane Arkansas TCU Tulsa
Rk. 32. 33. 34. t35. 37. 38. t39. 41. 42. 43. t44. 46. t47.	199 198 197 195 194 193 192 187 184 183 182 179	Player Donn Hargrove Max Clark Joffrey Reynolds Bryce Beall Tommy Mozisek Antowain Smith Paul Gipson Dwyane Love Robert Newhouse Dick Post Nat "Puddin" Jones Gene Shannon Greg Ward Jr. Robert Newhouse Ostell Miles Donnie McGraw Chuck Weatherspoon	10 18 29 19 24 21 20 22 34 24 30 14 20 22 19 20	1 3 2 3 0 2 2 2 1 1 1 3 2 3 0 0 0 1 1 1	19.9 11.0 6.8 10.3 8.1 9.2 9.7 8.7 5.6 7.8 6.1 13.1 9.1 8.3 9.4 8.9 10.5	at Detroit William & Mary Army UTEP Virginia Tech at Pittsburgh Idaho Lamar Florida State at Kentucky New Mexico at Detroit at Tulsa at Alabama Arkansas at Rice TCU	10/9/53 11/18/50 10/19/02 9/10/10 11/13/71 9/14/96 11/18/67 9/25/82 10/30/71 11/12/66 11/18/72 9/28/51 10/3/15 10/23/71 10/21/91 9/14/74 11/3/90	t109. 112. t113.	145 144	Chuck Weatherspoon Emmett King Robert Newhouse Anthony Evans Dyral Thomas Alois Blackwell Robert Newhouse Ryan Gilbert Kevin Kolb Leif Penn Ketric Sanford Chuck Weatherspoon Marshall Johnson Joffrey Reynolds Chuck Weatherspoon Brent Chinn Greg Ward Jr. Kimble Anders	17 11 23 25 22 17 30 23 14 24 27 17 20 29 15 18	1 1 0 2 2 2 1 1 1 2 2 2 0 0 1 2	8.6 13.4 6.4 5.8 6.6 8.6 4.8 6.3 10.3 6.0 5.3 8.5 7.2 4.9 9.5 7.9	at Texas A&M Rice at Rice Louisville Utah Miami (Fla.) Southern Miss TCU Tulane Cincinnati TCU Tulsa Tulane Arkansas TCU Tulsa
Rk. 32. 33. 34. t35. 38. t39. 41. 42. 43. t44. 46.	199 198 197 195 194 193 192 187 184 183 182	Player Donn Hargrove Max Clark Joffrey Reynolds Bryce Beall Tommy Mozisek Antowain Smith Paul Gipson Dwyane Love Robert Newhouse Dick Post Nat "Puddin" Jones Gene Shannon Greg Ward Jr. Robert Newhouse Ostell Miles Donnie McGraw Chuck Weatherspoon Duke Catalon	10 18 29 19 24 21 20 22 34 24 30 14 20 22 19 20	1 3 2 3 0 2 2 2 1 1 1 1 3 2 3 0 0 0 0 0 0 0 0 0 1 1 1 1 1 1 1 1 1 1	19.9 11.0 6.8 10.3 8.1 9.2 9.7 5.6 7.8 6.1 13.1 9.1 8.3 9.4 8.9 10.5	at Detroit William & Mary Army UTEP Virginia Tech at Pittsburgh Idaho Lamar Florida State at Kentucky New Mexico at Detroit at Tulsa at Alabama Arkansas at Rice TCU SMU	10/9/53 11/18/50 10/19/02 9/10/10 11/13/71 9/14/96 11/18/67 9/25/82 10/30/71 11/12/66 11/18/72 9/28/51 10/31/5 10/23/71 10/21/91 9/14/74 11/3/90	t109. 112. t113.	145 144	Chuck Weatherspoon Emmett King Robert Newhouse Anthony Evans Dyyal Thomas Alois Blackwell Robert Newhouse Ryan Gilbert Kevin Kolb Leif Penn Ketric Sanford Chuck Weatherspoon Marshall Johnson Joffrey Reynolds Chuck Weatherspoon Brent Chinn Greg Ward Jr. Kimble Anders Emmett King	17 11 23 25 22 17 30 23 14 24 27 17 20 29 15 18 25 16 26	1 1 0 2 2 2 1 1 1 2 2 2 2 0 0 0 1 2	8.6 13.4 6.4 5.8 6.6 8.6 4.8 6.3 10.3 6.0 5.3 8.5 7.2 4.9 9.5 7.9 5.7	at Texas A&M Rice at Rice Louisville Utah Miami (Fla.) Southern Miss TCU Tulane Cincinnati TCU Tulsa Tulane Arkansas TCU Tulsa Temple Florida State
Rk. 32. 33. 34. t35. 37. 38. t39. 41. 42. 43. t44. t47. t49.	199 198 197 195 194 193 192 187 184 183 182 179 178	Player Donn Hargrove Max Clark Joffrey Reynolds Bryce Beall Tommy Mozisek Antowain Smith Paul Gipson Dwyane Love Robert Newhouse Dick Post Nat "Puddin" Jones Gene Shannon Greg Ward Jr. Robert Newhouse Ostell Miles Donnie McGraw Chuck Weatherspoon Duke Catalon Ketric Sanford	10 18 29 19 24 21 20 22 34 24 30 14 20 22 19 20 22 27 27 29	1 3 2 3 0 2 2 2 1 1 1 1 3 2 3 0 0 0 0 0 1 1 1 1 1 1 1 2 1 2 1 1 1 1 1	19.9 11.0 6.8 10.3 8.1 9.2 9.7 5.6 7.8 6.1 13.1 9.1 8.3 9.4 8.9 10.5 8.0 6.1	at Detroit William & Mary Army UTEP Virginia Tech at Pittsburgh Idaho Lamar Florida State at Kentucky New Mexico at Detroit at Tulsa at Alabama Arkansas at Rice TCU SMU Memphis	10/9/53 11/18/50 10/19/02 9/10/10 11/13/71 9/14/96 11/18/67 9/25/82 10/30/71 11/12/66 11/18/72 9/28/51 10/3/15 10/23/71 10/21/91 9/14/74 11/3/90 10/7/17	t109. 112. t113. t119.	145 144	Chuck Weatherspoon Emmett King Robert Newhouse Anthony Evans Dyral Thomas Alois Blackwell Robert Newhouse Ryan Gilbert Kevin Kolb Leif Penn Ketric Sanford Chuck Weatherspoon Marshall Johnson Joffrey Reynolds Chuck Weatherspoon Brent Chinn Greg Ward Jr. Kimble Anders	17 11 23 25 22 17 30 23 14 24 27 17 20 29 15 18	1 1 0 2 2 2 1 1 1 2 2 2 0 0 1 2	8.6 13.4 6.4 5.8 6.6 8.6 4.8 6.3 10.3 6.0 5.3 8.5 7.2 4.9 9.5 7.9	at Texas A&M Rice at Rice Louisville Utah Miami (Fla.) Southern Miss TCU Tulane Cincinnati TCU Tulsa Tulane Arkansas TCU Tulsa
Rk. 32. 33. 34. t35. 37. 38. t39. 41. 42. 43. t44. 46. t47.	199 198 197 195 194 193 192 187 184 183 182 179	Player Donn Hargrove Max Clark Joffrey Reynolds Bryce Beall Tommy Mozisek Antowain Smith Paul Gipson Dwyane Love Robert Newhouse Dick Post Nat "Puddin" Jones Gene Shannon Greg Ward Jr. Robert Newhouse Ostell Miles Donnie McGraw Chuck Weatherspoon Duke Catalon	10 18 29 19 24 21 20 22 34 24 30 14 20 22 19 20 22 21	1 3 2 3 0 2 2 2 1 1 1 1 3 2 3 0 0 0 0 0 0 0 0 0 1 1 1 1 1 1 1 1 1 1	19.9 11.0 6.8 10.3 8.1 9.2 9.7 5.6 7.8 6.1 13.1 9.1 8.3 9.4 8.9 10.5	at Detroit William & Mary Army UTEP Virginia Tech at Pittsburgh Idaho Lamar Florida State at Kentucky New Mexico at Detroit at Tulsa at Alabama Arkansas at Rice TCU SMU	10/9/53 11/18/50 10/19/02 9/10/10 11/13/71 9/14/96 11/18/67 9/25/82 10/30/71 11/12/66 11/18/72 9/28/51 10/31/5 10/23/71 10/21/91 9/14/74 11/3/90	t109. 112. t113. t119.	146 145 144 143	Chuck Weatherspoon Emmett King Robert Newhouse Anthony Evans Dyral Thomas Alois Blackwell Robert Newhouse Ryan Gilbert Kevin Kolb Leif Penn Ketric Sanford Chuck Weatherspoon Marshall Johnson Joffrey Reynolds Chuck Weatherspoon Brent Chinn Greg Ward Jr. Kimble Anders Emmett King Alois Blackwell	17 11 23 25 22 17 30 23 14 24 27 17 20 29 15 18 25 16 26 20	1 1 0 2 2 2 1 1 1 2 2 2 2 0 0 0 1 2 0 0 1 0 0 0 1 0 0 0 0	8.6 13.4 6.4 5.8 6.6 8.6 4.8 6.3 10.3 6.0 5.3 8.5 7.2 4.9 9.5 7.9 5.7 8.9 5.5 7.1	at Texas A&M Rice at Rice Louisville Utah Miami (Fla.) Southern Miss TCU Tulane Cincinnati TCU Tulsa Tulane Arkansas TCU Tulsa Temple Florida State Rice
Rk. 32. 33. 34. t35. 37. 38. t39. 41. 42. 43. t44. t47. t49. t51. 53.	Yds. 199 198 197 195 194 193 192 187 184 183 182 179 176 177	Player Donn Hargrove Max Clark Joffrey Reynolds Bryce Beall Tommy Mozisek Antowain Smith Paul Gipson Dwyane Love Robert Newhouse Dick Post Nat "Puddin" Jones Gene Shannon Greg Ward Jr. Robert Newhouse Ostell Miles Donnie McGraw Chuck Weatherspoon Duke Catalon Ketric Sanford Bryce Beall Raymond Tate Paul Gipson	10 18 29 19 24 21 20 22 34 24 30 14 20 22 19 20 17 22 29 20 17 22 23 24 24 24 25 26 27 27 28 28 29 29 20 20 20 20 20 20 20 20 20 20 20 20 20	1 3 2 3 0 2 2 1 1 1 3 3 0 0 0 1 1 1 1 2 2 2 0 0 0 0 0 0 0 0 0 0	19.9 11.0 6.8 10.3 8.1 9.2 9.7 8.7 5.6 7.8 6.1 13.1 9.1 8.3 9.4 8.9 10.5 8.0 6.1	at Detroit William & Mary Army UTEP Virginia Tech at Pittsburgh Idaho Lamar Florida State at Kentucky New Mexico at Detroit at Tulsa at Alabama Arkansas at Rice TCU SMU Memphis Tulane	10/9/53 11/18/50 10/19/02 9/10/10 11/13/71 9/14/96 11/18/67 9/25/82 10/30/71 11/12/66 11/18/72 9/28/51 10/3/15 10/23/71 10/21/91 9/14/74 11/3/90 10/7/17 10/3/98 11/8/08 11/23/85 9/21/68	t109. 112. t113. t119. t122.	145 144 143 142	Chuck Weatherspoon Emmett King Robert Newhouse Anthony Evans Dyral Thomas Alois Blackwell Robert Newhouse Ryan Gilbert Kevin Kolb Leif Penn Ketric Sanford Chuck Weatherspoon Marshall Johnson Joffrey Reynolds Chuck Weatherspoon Brent Chinn Greg Ward Jr. Kimble Anders Emmett King Alois Blackwell D'Eriq King Emmett King John Housman	17 11 23 25 22 17 30 23 14 24 27 17 20 29 15 18 25 16 26 20 10 10 10 10 10 10 10 10 10 10 10 10 10	1 1 0 1 0 2 2 2 1 1 1 2 2 2 2 0 0 0 1 2 0 0 1 0 0 0 0	8.6 13.4 6.4 5.8 6.6 8.6 4.8 6.3 10.3 6.0 5.3 8.5 7.2 4.9 9.5 7.9 5.7 8.9 5.5 7.1 14.1 14.1 4.5	at Texas A&M Rice at Rice Louisville Utah Miami (Fla.) Southern Miss TCU Tulane Cincinnati TCU Tulsa Tulane Arkansas TCU Tulsa Temple Florida State Rice at Tulane Utah Cincinnati
Rk. 32. 33. 34. t35. 37. 38. t39. 41. 42. 43. t44. t47. t49. t51. 53. 54.	Yds. 199 198 197 195 194 193 192 187 184 183 182 179 176 177 176	Player Donn Hargrove Max Clark Joffrey Reynolds Bryce Beall Tommy Mozisek Antowain Smith Paul Gipson Dwyane Love Robert Newhouse Dick Post Nat "Puddin" Jones Gene Shannon Greg Ward Jr. Robert Newhouse Ostell Miles Donnie McGraw Chuck Weatherspoon Duke Catalon Ketric Sanford Bryce Beall Raymond Tate Paul Gipson Dick Post	10 18 29 19 24 21 20 22 34 24 30 14 20 22 19 20 17 22 22 22 12 23 23 24 24 24 25 26 27 27 28 28 28 28 28 28 28 28 28 28 28 28 28	1 3 2 3 0 2 2 1 1 1 1 3 2 3 0 0 0 0 1 1 1 1 2 2 0 0 0 0 0 0 0 0 0 0	19.9 11.0 6.8 10.3 8.1 9.2 9.7 8.7 5.6 6.1 13.1 9.1 8.3 9.4 8.9 10.5 8.0 6.1 8.4 7.7 6.2 6.1	at Detroit William & Mary Army UTEP Virginia Tech at Pittsburgh Idaho Lamar Florida State at Kentucky New Mexico at Detroit at Tulsa at Alabama Arkansas at Rice TCU SMU Memphis Tulane Texas Tech at Texas Utah	10/9/53 11/18/50 10/19/02 9/10/10 11/13/71 9/14/96 11/18/67 9/25/82 10/30/71 11/12/66 11/18/72 9/28/51 10/3/15 10/23/71 10/21/91 9/14/74 11/3/90 10/7/17 10/3/98 11/8/08 11/23/85 9/21/68 12/3/66	t109. 112. t113. t119. t122.	146 145 144 143	Chuck Weatherspoon Emmett King Robert Newhouse Anthony Evans Dyral Thomas Alois Blackwell Robert Newhouse Ryan Gilbert Kevin Kolb Leif Penn Ketric Sanford Chuck Weatherspoon Marshall Johnson Joffrey Reynolds Chuck Weatherspoon Brent Chinn Greg Ward Jr. Kimble Anders Emmett King Alois Blackwell D'Eriq King Emmett King John Housman Anthony Evans	17 11 23 25 22 17 30 23 14 24 27 17 20 29 15 18 25 16 26 20 10 31 31	1 1 0 1 0 2 2 2 1 1 1 2 2 2 2 0 0 0 1 2 2 1 2 1	8.6 13.4 6.4 5.8 6.6 8.6 4.8 6.3 10.3 6.0 5.3 8.5 7.2 4.9 9.5 7.9 5.7 8.9 5.5 7.1 14.1 4.5 4.4	at Texas A&M Rice at Rice Louisville Utah Miami (Fla.) Southern Miss TCU Tulane Cincinnati TCU Tulsa Tulane Arkansas TCU Tulsa Temple Florida State Rice at Tulane Utah Cincinnati Army
Rk. 32. 33. 34. t35. 37. 38. t39. 41. 42. 43. t44. t47. t49. t51. 53.	Yds. 199 198 197 195 194 193 192 187 184 183 182 179 176 177	Player Donn Hargrove Max Clark Joffrey Reynolds Bryce Beall Tommy Mozisek Antowain Smith Paul Gipson Dwyane Love Robert Newhouse Dick Post Nat "Puddin" Jones Gene Shannon Greg Ward Jr. Robert Newhouse Ostell Miles Donnie McGraw Chuck Weatherspoon Duke Catalon Ketric Sanford Bryce Beall Raymond Tate Paul Gipson Dick Post Alois Blackwell	10 18 29 19 24 21 20 22 34 24 30 14 20 22 19 20 22 22 32 32 34 24 20 22 22 22 23 24 24 26 27 27 28 28 28 28 28 28 28 28 28 28 28 28 28	1 3 2 3 0 2 2 1 1 1 1 3 3 0 0 0 0 1 1 1 2 2 2 0 0 0 0 0 0 0 0 0 0	19.9 11.0 6.8 10.3 8.1 9.2 9.7 8.7 5.6 6.1 13.1 9.1 8.3 9.4 8.9 10.5 8.0 6.1 8.4 7.7 6.2 6.1 7.1	at Detroit William & Mary Army UTEP Virginia Tech at Pittsburgh Idaho Lamar Florida State at Kentucky New Mexico at Detroit at Tulsa at Alabama Arkansas at Rice TCU SMU Memphis Tulane Texas Tech at Texas Utah Miami (Fla.)	10/9/53 11/18/50 10/19/02 9/10/10 11/13/71 9/14/96 11/18/67 9/25/82 10/30/71 11/12/66 11/18/72 9/28/51 10/23/71 10/21/91 9/14/74 11/3/90 10/7/17 10/3/98 11/8/08 11/23/85 9/21/68 12/3/66 12/4/76	t109. 112. t113. t119. t122.	145 144 143 142	Chuck Weatherspoon Emmett King Robert Newhouse Anthony Evans Dyyal Thomas Alois Blackwell Robert Newhouse Ryan Gilbert Kevin Kolb Leif Penn Ketric Sanford Chuck Weatherspoon Marshall Johnson Joffrey Reynolds Chuck Weatherspoon Brent Chinn Greg Ward Jr. Kimble Anders Emmett King Alois Blackwell D'Eriq King Emmett King John Housman Anthony Evans Chuck Weatherspoon	17 11 23 25 22 21 17 30 23 14 24 27 17 20 29 15 18 25 16 26 20 10 10 10 10 10 10 10 10 10 10 10 10 10	1 1 0 1 0 2 2 2 1 1 1 2 2 2 0 0 0 1 2 2 2 2	8.6 13.4 6.4 5.8 6.6 8.6 4.8 6.3 10.3 6.0 5.3 8.5 7.2 4.9 9.5 7.9 5.7 14.1 4.5 4.4 6.7	at Texas A&M Rice at Rice Louisville Utah Miami (Fla.) Southern Miss TCU Tulane Cincinnati TCU Tulsa Tulane Arkansas TCU Tulsa Temple Florida State Rice at Tulane Utah Cincinnati Army Arkansas
Rk. 32. 33. 34. t35. 37. 38. t39. 41. 42. 43. t44. t47. t49. t51. 53. 54. t55.	Yds. 199 198 197 195 194 193 192 187 184 183 182 179 176 177 176	Player Donn Hargrove Max Clark Joffrey Reynolds Bryce Beall Tommy Mozisek Antowain Smith Paul Gipson Dwyane Love Robert Newhouse Dick Post Nat "Puddin" Jones Gene Shannon Greg Ward Jr. Robert Newhouse Ostell Miles Donnie McGraw Chuck Weatherspoon Duke Catalon Ketric Sanford Bryce Beall Raymond Tate Paul Gipson Dick Post Alois Blackwell Reggie Cherry	10 18 29 19 24 21 20 22 34 30 14 20 22 19 20 22 19 20 22 22 23 24 24 26 26 27 28 28 28 28 28 28 28 28 28 28 28 28 28	1 3 2 3 0 2 2 1 1 1 1 3 3 0 0 0 0 1 1 1 2 2 0 0 0 0 0 0 0 0 0 0 0	19.9 11.0 6.8 10.3 8.1 9.2 9.7 8.7 5.6 6.1 13.1 9.1 8.3 9.4 8.9 10.5 8.0 6.1 8.4 7.7 6.2 6.1 1.5 1.5 1.5 1.5 1.5 1.5 1.5 1	at Detroit William & Mary Army UTEP Virginia Tech at Pittsburgh Idaho Lamar Florida State at Kentucky New Mexico at Detroit at Tulsa at Alabama Arkansas at Rice TCU SMU Memphis Tulane Texas Tech at Texas Utah Miami (Fla.) at Florida State	10/9/53 11/18/50 10/19/02 9/10/10 11/13/71 9/14/96 11/18/67 9/25/82 10/30/71 11/12/66 11/18/72 9/28/51 10/23/71 10/21/91 9/14/74 11/3/90 10/7/17 10/3/98 11/8/08 11/23/85 9/21/68 12/3/66 12/4/76 11/23/74	t109. 112. t113. t119. t122.	145 144 143 142	Chuck Weatherspoon Emmett King Robert Newhouse Anthony Evans Dyral Thomas Alois Blackwell Robert Newhouse Ryan Gilbert Kevin Kolb Leif Penn Ketric Sanford Chuck Weatherspoon Marshall Johnson Joffrey Reynolds Chuck Weatherspoon Brent Chinn Greg Ward Jr. Kimble Anders Emmett King Alois Blackwell D'Eriq King Emmett King John Housman Anthony Evans Chuck Weatherspoon Lionel Wilson	17 11 23 25 22 17 30 23 14 24 27 17 20 29 15 18 25 26 20 10 10 31 32 21 18	1 1 0 1 0 2 2 2 1 1 1 2 2 2 0 0 0 1 2 2 1 1 1 1	8.6 13.4 6.4 5.8 6.6 6.6 8.6 4.8 6.3 10.3 6.0 5.3 8.5 7.2 4.9 9.5 7.9 5.7 14.1 14.1 4.5 4.4 6.7 7.8	at Texas A&M Rice at Rice Louisville Utah Miami (Fla.) Southern Miss TCU Tulane Cincinnati TCU Tulsa Tulane Arkansas TCU Tulsa Temple Florida State Rice at Tulane Utah Cincinnati Army Arkansas Utah State
8k. 32. 33. 34. 135. 37. 38. 139. 41. 42. 44. 44. 149. 151. 53. 54. 155.	Yds. 199 198 197 195 194 193 192 187 184 183 182 179 178 177 176 176 169	Player Donn Hargrove Max Clark Joffrey Reynolds Bryce Beall Tommy Mozisek Antowain Smith Paul Gipson Dwyane Love Robert Newhouse Dick Post Nat "Puddin" Jones Gene Shannon Greg Ward Jr. Robert Newhouse Ostell Miles Donnie McGraw Chuck Weatherspoon Duke Catalon Ketric Sanford Bryce Beall Raymond Tate Paul Gipson Dick Post Alois Blackwell Reggie Cherry Alois Blackwell	10 18 29 19 24 21 20 22 34 24 30 22 19 20 22 19 22 23 24 24 26 26 27 28 28 28 28 28 28 28 28 28 28 28 28 28	1 3 2 3 0 2 2 1 1 1 3 2 3 0 0 0 1 1 1 2 2 2 0 0 0 0 0 0 1 1 1 1 1	19.9 11.0 6.8 10.3 8.1 9.2 9.7 8.7 5.6 7.8 6.1 13.1 9.1 8.3 9.4 8.9 10.5 8.0 6.1 8.4 7.7 6.2 6.1 7.1 6.5 6.0	at Detroit William & Mary Army UTEP Virginia Tech at Pittsburgh Idaho Lamar Florida State at Kentucky New Mexico at Detroit at Tulsa at Alabama Arkansas at Rice TCU SMU Memphis Tulane Texas Tech at Texas Utah Miami (Fla.) at Florida State Baylor	10/9/53 11/18/50 10/19/02 9/10/10 11/13/71 9/14/96 11/18/67 9/25/82 10/30/71 11/12/66 11/18/72 9/28/51 10/3/15 10/23/71 10/21/91 9/14/74 11/3/90 10/7/17 10/3/98 11/23/85 9/21/68 12/3/66 12/4/76 11/23/74 10/1/77	t109. 112. t113. t119. t122. t126.	145 144 143 142	Chuck Weatherspoon Emmett King Robert Newhouse Anthony Evans Dyral Thomas Alois Blackwell Robert Newhouse Ryan Gilbert Kevin Kolb Leif Penn Ketric Sanford Chuck Weatherspoon Marshall Johnson Joffrey Reynolds Chuck Weatherspoon Brent Chinn Greg Ward Jr. Kimble Anders Emmett King Alois Blackwell D'Eriq King Emmett King John Housman Anthony Evans Chuck Weatherspoon Lionel Wilson Paul Gipson	17 11 23 25 22 21 17 30 23 14 24 27 17 20 29 15 18 25 16 26 20 10 10 10 10 10 10 10 10 10 10 10 10 10	1 1 0 1 0 2 2 2 1 1 1 2 2 0 0 0 1 1 2 2 1 1 1 0 0 2 2 0 0 0 0	8.6 13.4 6.4 5.8 6.6 6.6 4.8 6.3 10.3 6.0 5.3 8.5 7.2 4.9 9.5 7.9 5.7 14.1 14.1 4.5 4.4 6.7 7.8 3.8	at Texas A&M Rice at Rice Louisville Utah Miami (Fla.) Southern Miss TCU Tulane Cincinnati TCU Tulsa Tulane Arkansas TCU Tulsa Temple Florida State Rice at Tulane Utah Cincinnati Army Arkansas
Rk. 32. 33. 34. t35. 37. 38. t39. 41. 42. 43. t44. t47. t49. t51. 53. 54. t55.	Yds. 199 198 197 195 194 193 192 187 184 183 182 179 176 177 176	Player Donn Hargrove Max Clark Joffrey Reynolds Bryce Beall Tommy Mozisek Antowain Smith Paul Gipson Dwyane Love Robert Newhouse Dick Post Nat "Puddin" Jones Gene Shannon Greg Ward Jr. Robert Newhouse Ostell Miles Donnie McGraw Chuck Weatherspoon Duke Catalon Ketric Sanford Bryce Beall Raymond Tate Paul Gipson Dick Post Alois Blackwell Reggie Cherry Alois Blackwell Kenneth Farrow	10 18 29 19 24 21 20 22 34 24 24 20 22 19 20 21 27 22 29 21 23 28 28 24 24 24 26 27 27 28 28 28 28 28 28 28 28 28 28 28 28 28	1 3 2 3 0 2 2 1 1 1 1 3 3 0 0 0 0 1 1 1 2 2 0 0 0 0 0 0 0 0 0 0 0	19.9 11.0 6.8 10.3 8.1 9.2 9.7 8.7 5.6 7.8 6.1 13.1 9.1 8.3 9.4 8.9 10.5 8.0 6.1 8.4 7.7 6.2 6.1 7.1 6.2 6.0 12.8	at Detroit William & Mary Army UTEP Virginia Tech at Pittsburgh Idaho Lamar Florida State at Kentucky New Mexico at Detroit at Tulsa at Alabama Arkansas at Rice TCU SMU Memphis Tulane Texas Tech at Texas Utah Miami (Fla.) at Florida State	10/9/53 11/18/50 10/19/02 9/10/10 11/13/71 9/14/96 11/18/67 9/25/82 10/30/71 11/12/66 11/18/72 9/28/51 10/3/15 10/23/71 10/21/91 9/14/74 11/3/90 10/7/17 10/3/98 11/8/08 11/23/85 9/21/68 12/4/76 12/4/76 11/23/74 10/177 10/24/15	t109. 112. t113. t119. t122. t126.	145 144 144 142 140	Chuck Weatherspoon Emmett King Robert Newhouse Anthony Evans Dyral Thomas Alois Blackwell Robert Newhouse Ryan Gilbert Kevin Kolb Leif Penn Ketric Sanford Chuck Weatherspoon Marshall Johnson Joffrey Reynolds Chuck Weatherspoon Brent Chinn Greg Ward Jr. Kimble Anders Emmett King Alois Blackwell D'Eriq King Emmett King John Housman Anthony Evans Chuck Weatherspoon Lionel Wilson	17 11 23 25 22 17 30 23 14 24 27 17 20 29 15 18 25 20 10 10 31 32 21 18 37	1 1 0 1 0 2 2 2 1 1 1 2 2 2 0 0 0 1 2 2 1 1 1 1	8.6 13.4 6.4 5.8 6.6 6.6 8.6 4.8 6.3 10.3 6.0 5.3 8.5 7.2 4.9 9.5 7.9 5.7 14.1 14.1 4.5 4.4 6.7 7.8	at Texas A&M Rice at Rice Louisville Utah Miami (Fla.) Southern Miss TCU Tulane Cincinnati TCU Tulsa Tulane Arkansas TCU Tulsa Temple Florida State Rice at Tulane Utah Cincinnati Army Arkansas Utah State Memphis
8k. 32. 33. 34. 135. 37. 38. 139. 41. 42. 44. 44. 149. 151. 53. 54. 155.	Yds. 199 198 197 195 194 193 192 187 184 183 182 179 178 177 176 176 169	Player Donn Hargrove Max Clark Joffrey Reynolds Bryce Beall Tommy Mozisek Antowain Smith Paul Gipson Dwyane Love Robert Newhouse Dick Post Nat "Puddin" Jones Gene Shannon Greg Ward Jr. Robert Newhouse Ostell Miles Donnie McGraw Chuck Weatherspoon Duke Catalon Ketric Sanford Bryce Beall Raymond Tate Paul Gipson Dick Post Alois Blackwell Reggie Cherry Alois Blackwell	10 18 29 19 24 21 20 22 34 24 30 22 19 20 22 19 22 23 24 24 26 26 27 28 28 28 28 28 28 28 28 28 28 28 28 28	1 3 2 3 0 2 2 2 1 1 1 1 3 3 0 0 0 0 1 1 1 2 2 3 0 0 0 0 0 1 1 1 2 0 0 0 1 1 1 1 1 1 1 1	19.9 11.0 6.8 10.3 8.1 9.2 9.7 8.7 5.6 7.8 6.1 13.1 9.1 8.3 9.4 8.9 10.5 8.0 6.1 8.4 7.7 6.2 6.1 7.1 6.5 6.0	at Detroit William & Mary Army UTEP Virginia Tech at Pittsburgh Idaho Lamar Florida State at Kentucky New Mexico at Detroit at Tulsa at Alabama Arkansas at Rice TCU SMU Memphis Tulane Texas Tech at Texas Utah Miami (Fla.) at Florida State	10/9/53 11/18/50 10/19/02 9/10/10 11/13/71 9/14/96 11/18/67 9/25/82 10/30/71 11/12/66 11/18/72 9/28/51 10/3/15 10/23/71 10/21/91 9/14/74 11/3/90 10/7/17 10/3/98 11/23/85 9/21/68 12/3/66 12/4/76 11/23/74 10/1/77	t109. 112. t113. t119. t122. t126.	145 144 144 142 140	Chuck Weatherspoon Emmett King Robert Newhouse Anthony Evans Dyral Thomas Alois Blackwell Robert Newhouse Ryan Gilbert Kevin Kolb Leif Penn Ketric Sanford Chuck Weatherspoon Marshall Johnson Joffrey Reynolds Chuck Weatherspoon Brent Chinn Greg Ward Jr. Kimble Anders Emmett King Alois Blackwell D'Eriq King Emmett King John Housman Anthony Evans Chuck Weatherspoon Lionel Wilson Paul Gipson Patrick Carr Patrick Carr Ketric Sanford	17 11 23 25 22 17 30 23 14 24 27 17 20 29 15 18 25 16 26 20 10 10 31 32 21 18 37 18 37 18 37 18 38 38 38 38 38 38 38 38 38 38 38 38 38	1 1 0 0 2 2 2 1 1 1 2 2 2 0 0 0 1 2 2 0 0 1 2 2 0 0 3 3 2 2 2 2	8.6 13.4 6.4 5.8 6.6 8.6 4.8 6.3 10.3 6.0 5.3 8.5 7.2 4.9 9.5 7.9 5.7 8.9 5.5 7.1 14.1 4.5 4.4 6.7 7.8 8.8 8.7 7.8 6.6	at Texas A&M Rice at Rice Louisville Utah Miami (Fla.) Southern Miss TCU Tulane Cincinnati TCU Tulsa Tulane Arkansas TCU Tulsa Temple Florida State Rice at Tulane Utah Cincinnati Army Arkansas Utah State Memphis at North Texas vs. Tulane Louisville
8k. 32. 33. 34. 135. 37. 38. 139. 41. 42. 44. 44. 149. 151. 53. 54. 155.	Yds. 199 198 197 195 194 193 192 187 184 183 182 179 176 177 176 173 172 170 169 167	Player Donn Hargrove Max Clark Joffrey Reynolds Bryce Beall Tommy Mozisek Antowain Smith Paul Gipson Dwyane Love Robert Newhouse Dick Post Nat "Puddin" Jones Gene Shannon Greg Ward Jr. Robert Newhouse Ostell Miles Donnie McGraw Chuck Weatherspoon Duke Catalon Ketric Sanford Bryce Beall Raymond Tate Paul Gipson Dick Post Alois Blackwell Reggie Cherry Alois Blackwell Kenneth Farrow Bryce Beall Terald Clark Anthony Evans	10 18 29 19 24 21 20 22 34 24 20 22 29 20 17 22 29 21 23 28 28 28 24 26 28 30 30 30 30 30 30 30 30 30 30 30 30 30	1 3 2 3 0 2 2 1 1 1 3 2 3 0 0 0 1 1 1 2 2 2 0 0 0 1 1 1 1 2 1 1 1 1	19.9 11.0 6.8 10.3 8.1 9.2 9.7 8.7 5.6 6.1 13.1 9.1 8.3 9.4 8.9 10.5 8.0 6.1 8.4 7.7 6.2 6.1 7.1 6.5 6.0 12.8 8.8 8.6 5.6 6.0 12.8 8.6 6.1 7.1 6.5 6.0 12.8 8.6 6.0 12.8 8.7 6.0 6.0 6.0 6.0 6.0 6.0 6.0 6.0	at Detroit William & Mary Army UTEP Virginia Tech at Pittsburgh Idaho Lamar Florida State at Kentucky New Mexico at Detroit at Tulsa at Alabama Arkansas at Rice TCU SMU Memphis Tulane Texas Tech at Texas Utah Miami (Fla.) at Florida State Baylor at UCF UTEP Texas Tech UAB	10/9/53 11/18/50 10/19/02 9/10/10 11/13/71 9/14/96 11/18/67 9/25/82 10/30/71 11/12/66 11/18/72 9/28/51 10/23/71 10/21/91 9/14/74 11/3/90 10/7/17 10/3/98 11/8/08 11/23/85 9/21/68 12/3/66 12/4/76 11/23/74 10/1/77 10/24/15 11/22/08 11/23/79 11/29/03	t109. 112. t113. t112. t122. t126. t133.	145 144 143 142 140	Chuck Weatherspoon Emmett King Robert Newhouse Anthony Evans Dyyal Thomas Alois Blackwell Robert Newhouse Ryan Gilbert Kevin Kolb Leif Penn Ketric Sanford Chuck Weatherspoon Marshall Johnson Joffrey Reynolds Chuck Weatherspoon Brent Chinn Greg Ward Jr. Kimble Anders Emmett King Alois Blackwell D'Eriq King Emmett King John Housman Anthony Evans Chuck Weatherspoon Lionel Wilson Paul Gipson Patrick Carr Retric Sanford Robert Newhouse	17 11 23 25 22 17 30 23 14 24 27 17 20 29 15 18 25 16 26 20 10 10 10 10 13 13 21 18 37 16 16 16 17 18 18 18 18 18 18 18 18 18 18 18 18 18	1 1 0 0 2 2 2 1 1 1 2 2 2 0 0 0 1 2 2 1 1 1 0 0 2 2 0 0 3 3 2 2 2 0 0 0 0 1 1 2 2 0 0 0 0 1 1 1 1 1	8.6 13.4 6.4 5.8 6.6 8.6 4.8 6.3 10.3 6.0 5.3 8.5 7.2 4.9 5.7 7.9 5.7 14.1 4.5 4.4 6.7 7.8 8.8 8.7	at Texas A&M Rice at Rice Louisville Utah Miami (Fla.) Southern Miss TCU Tulane Cincinnati TCU Tulsa Tulane Arkansas TCU Tulsa Temple Florida State Rice at Tulane Utah Cincinnati Army Arkansas Utah State Memphis at North Texas vs. Tulane Louisville Villanova
Rk. 32. 33. 34. t35. 37. 38. t39. 41. 42. 43. t44. t51. 53. 54. t55. 57. t58.	Yds. 199 198 197 195 194 193 192 187 184 183 182 179 176 177 176 173 172 170 169 167	Player Donn Hargrove Max Clark Joffrey Reynolds Bryce Beall Tommy Mozisek Antowain Smith Paul Gipson Dwyane Love Robert Newhouse Dick Post Nat "Puddin" Jones Gene Shannon Greg Ward Jr. Robert Newhouse Ostell Miles Donnie McGraw Chuck Weatherspoon Duke Catalon Ketric Sanford Bryce Beall Raymond Tate Paul Gipson Dick Post Alois Blackwell Reggie Cherry Alois Blackwell Kenneth Farrow Bryce Beall Terald Clark Anthony Evans Ketric Sanford	10 18 29 19 24 21 20 22 34 30 14 20 22 19 20 22 21 23 28 28 24 26 28 30 30 30 30 30 30 30 30 30 30 30 30 30	1 3 2 3 0 2 2 1 1 1 3 3 0 0 0 0 1 1 1 2 2 2 0 0 0 0 0 1 1 1 1 1	19.9 11.0 6.8 10.3 8.1 9.2 9.7 8.7 5.6 6.1 13.1 9.1 8.3 9.4 8.9 10.5 8.0 6.1 8.4 7.7 6.5 6.0 12.8 8.8 8.5 5.6 5.6 5.6 5.6 6.1 7.7 6.2 6.3 7.7 6.5 6.0 7.7 6.0 7.0 7.0 7.0 7.0 7.0 7.0 7.0 7	at Detroit William & Mary Army UTEP Virginia Tech at Pittsburgh Idaho Lamar Florida State at Kentucky New Mexico at Detroit at Tulsa at Alabama Arkansas at Rice TCU SMU Memphis Tulane Texas Tech at Texas Utah Miami (Fla.) at Florida State Baylor at UCF UTEP Texas Tech UAB Pittsburgh	10/9/53 11/18/50 10/19/02 9/10/10 11/13/71 9/14/96 11/18/67 9/25/82 10/30/71 11/12/66 11/18/72 9/28/51 10/23/71 10/21/91 9/14/74 11/3/90 10/7/17 10/3/98 11/23/85 9/21/68 12/3/66 12/4/76 11/23/74 10/1/77 10/24/15 11/22/08 11/23/79 11/29/03 9/13/97	t109. 112. t113. t112. t122. t126. t133.	145 144 144 142 140	Chuck Weatherspoon Emmett King Robert Newhouse Anthony Evans Dyral Thomas Alois Blackwell Robert Newhouse Ryan Gilbert Kevin Kolb Leif Penn Ketric Sanford Chuck Weatherspoon Marshall Johnson Joffrey Reynolds Chuck Weatherspoon Brent Chinn Greg Ward Jr. Kimble Anders Emmett King Alois Blackwell D'Eriq King Emmett King John Housman Anthony Evans Chuck Weatherspoon Lionel Wilson Paul Gipson Patrick Carr Ketric Sanford Robert Newhouse Kenneth Farrow	17 11 23 25 22 17 30 23 14 24 27 17 20 29 15 18 25 16 26 20 10 10 10 31 13 21 18 37 16 16 16 16 16 16 16 17 16 17 16 17 16 17 16 17 17 17 18 18 18 18 18 18 18 18 18 18 18 18 18	1 1 0 1 0 2 2 2 1 1 1 2 2 2 0 0 0 1 2 2 1 1 1 1	8.6 13.4 6.4 5.8 6.6 6.6 4.8 6.3 10.3 6.0 5.3 8.5 7.2 4.9 9.5 7.9 5.7 14.1 14.1 14.1 4.5 4.7 7.8 3.8 8.7 7.8 6.6 6.6 6.8 6.3 7.1 7.1 7.1 7.1 7.1 7.1 7.1 7.1 7.1 7.1	at Texas A&M Rice at Rice Louisville Utah Miami (Fla.) Southern Miss TCU Tulane Cincinnati TCU Tulsa Tulane Arkansas TCU Tulsa Temple Florida State Rice at Tulane Utah Cincinnati Army Arkansas Utah State Memphis at North Texas vs. Tulane Louisville Villanova at Cincinnati
Rk. 32. 33. 34. t35. 37. 38. t39. 41. 42. 43. t44. t51. 53. 54. t55. 57. t58.	Yds. 199 198 197 195 195 194 193 192 187 184 183 182 179 176 177 176 169 167 165 165 165 165 165 178 178 177 176 165	Player Donn Hargrove Max Clark Joffrey Reynolds Bryce Beall Tommy Mozisek Antowain Smith Paul Gipson Dwyane Love Robert Newhouse Dick Post Nat "Puddin" Jones Gene Shannon Greg Ward Jr. Robert Newhouse Ostell Miles Donnie McGraw Chuck Weatherspoon Duke Catalon Ketric Sanford Bryce Beall Raymond Tate Paul Gipson Dick Post Alois Blackwell Rengeie Cherry Alois Blackwell Kenneth Farrow Bryce Beall Terald Clark Anthony Evans Ketric Sanford	10 18 29 19 24 21 20 22 34 24 30 22 19 20 22 19 22 23 28 24 24 30 30 30 22 31 31 32 33 32 33 32 33 32 32 32 32 32 32 32	1 3 2 3 0 2 2 1 1 1 3 2 3 0 0 0 1 1 1 2 2 2 0 0 0 1 1 1 1 1 1 1 1	19.9 11.0 6.8 10.3 8.1 9.2 9.7 8.7 5.6 7.8 6.1 13.1 9.1 8.3 9.4 8.9 10.5 8.0 6.1 7.7 6.2 6.1 7.1 6.5 6.0 12.8 8.8 5.6 5.6 7.1 6.5 6.0 12.8 8.8 5.6 6.0 12.8 8.8 5.6 6.0 12.8 8.8 6.0 6.0 6.0 6.0 6.0 6.0 6.0 6.0	at Detroit William & Mary Army UTEP Virginia Tech at Pittsburgh Idaho Lamar Florida State at Kentucky New Mexico at Detroit at Tulsa at Alabama Arkansas at Rice TCU SMU Memphis Tulane Texas Tech at Texas Utah Miami (Fla.) at Florida State Baylor at UCF UTEP Texas Tech UAB Pittsburgh at Louisville	10/9/53 11/18/50 10/19/02 9/10/10 11/13/71 9/14/96 11/18/67 9/25/82 10/30/71 11/12/66 11/18/72 9/28/51 10/3/15 10/23/71 10/21/91 9/14/74 11/3/90 10/7/17 10/3/98 11/23/85 9/21/68 12/4/76 11/23/74 10/1/77 10/24/15 11/22/08 11/23/79 11/29/03 9/13/97 9/28/85	t109. 112. t113. t112. t122. t126. t133.	145 144 143 142 140	Chuck Weatherspoon Emmett King Robert Newhouse Anthony Evans Dyral Thomas Alois Blackwell Robert Newhouse Ryan Gilbert Kevin Kolb Leif Penn Ketric Sanford Chuck Weatherspoon Marshall Johnson Joffrey Reynolds Chuck Weatherspoon Brent Chinn Greg Ward Jr. Kimble Anders Emmett King Alois Blackwell D'Eriq King Emmett King John Housman Anthony Evans Chuck Weatherspoon Lionel Wilson Paul Gipson Patrick Carr Ketric Sanford Robert Newhouse Kenneth Farrow Ketric Sanford	17 11 23 25 22 17 30 23 14 24 27 17 20 29 15 18 25 26 20 10 10 31 32 21 18 37 16 16 18 18 18 18 18 18 18 18 18 18 18 18 18	1 1 0 1 0 2 2 2 1 1 1 2 2 2 0 0 0 1 1 2 2 2 1 1 1 1	8.6 13.4 6.4 5.8 6.6 6.6 4.8 6.3 10.3 6.0 5.3 8.5 7.2 4.9 9.5 7.9 5.7 114.1 14.1 4.5 4.4 6.6 6.7 7.8 3.8 8.7 7.8 6.6 6.6 6.8 6.8 6.9 7.9 7.9 7.9 7.9 7.9 7.9 7.9 7.9 7.9 7	at Texas A&M Rice at Rice Louisville Utah Miami (Fla.) Miami (Fla.) Southern Miss TCU Tulane Cincinnati TCU Tulsa Tulane Arkansas TCU Tulsa Temple Florida State Rice at Tulane Utah Cincinnati Army Arkansas Utah State Memphis at North Texas vs. Tulane Louisville Villanova at Cincinnati Tulane
Rk. 32. 33. 34. t35. 37. 38. t39. 41. 42. 43. t44. t47. t51. 53. 54. t55. 57. t58. t61.	Yds. 199 198 197 195 194 193 192 187 184 183 182 177 176 177 176 165 165 164 164 165 164 164 164 164 164 164 164 165 164 165 164 165 165 166 166 167	Player Donn Hargrove Max Clark Joffrey Reynolds Bryce Beall Tommy Mozisek Antowain Smith Paul Gipson Dwyane Love Robert Newhouse Dick Post Nat "Puddin" Jones Gene Shannon Greg Ward Jr. Robert Newhouse Ostell Miles Donnie McGraw Chuck Weatherspoon Duke Catalon Ketric Sanford Bryce Beall Raymond Tate Paul Gipson Dick Post Alois Blackwell Reggie Cherry Alois Blackwell Kenneth Farrow Bryce Beall Terald Clark Anthony Evans Ketric Sanford Michael Simmons Paul Gipson	10 18 29 19 24 21 20 22 34 30 14 20 22 29 21 27 28 28 28 24 26 28 28 28 29 30 30 30 30 30 30 30 30 30 30 30 30 30	1 3 2 3 0 2 2 2 1 1 1 1 3 3 0 0 0 1 1 2 2 2 0 0 0 1 1 1 1 1 1 1 1 1	19.9 11.0 6.8 10.3 8.1 9.2 9.7 8.7 5.6 6.1 13.1 9.1 8.3 9.4 8.9 10.5 8.0 6.1 7.7 6.2 6.1 7.1 6.5 6.0 12.8 8.8 5.6 5.2 5.0 5.2 5.7	at Detroit William & Mary Army UTEP Virginia Tech at Pittsburgh Idaho Lamar Florida State at Kentucky New Mexico at Detroit at Tulsa at Alabama Arkansas at Rice TCU SMU Memphis Tulane Texas Tech at Texas Utah Miami (Fla.) at Florida State Baylor at UCF UTEP Texas Tech UAB Pittsburgh at Louisville at Florida State	10/9/53 11/18/50 10/19/02 9/10/10 11/13/71 9/14/96 11/18/67 9/25/82 10/30/71 11/12/66 11/18/72 9/28/51 10/23/71 10/21/91 9/14/74 11/3/90 10/7/17 10/3/98 11/23/85 9/21/68 12/3/66 12/4/76 11/23/74 10/1/77 10/24/15 11/22/08 11/23/79 11/29/03 9/13/97 9/28/85 11/29/68	t109. 112. t113. t112. t122. t126. t133.	145 144 143 142 140	Chuck Weatherspoon Emmett King Robert Newhouse Anthony Evans Dyral Thomas Alois Blackwell Robert Newhouse Ryan Gilbert Kevin Kolb Leif Penn Ketric Sanford Chuck Weatherspoon Marshall Johnson Joffrey Reynolds Chuck Weatherspoon Brent Chinn Greg Ward Jr. Kimble Anders Emmett King Alois Blackwell D'Eriq King Emmett King John Housman Anthony Evans Chuck Weatherspoon Lionel Wilson Paul Gipson Patrick Carr Patrick Carr Ketric Sanford Robert Newhouse Kenneth Farrow Ketric Sanford Antowain Smith	17 11 23 25 22 17 30 23 14 24 27 17 20 29 15 16 26 20 10 31 32 21 18 37 16 18 21 16 16 17 18 18 18 18 18 18 18 18 18 18 18 18 18	1 1 0 0 2 2 2 1 1 1 2 2 2 0 0 0 1 2 2 1 1 1 1	8.6 13.4 6.4 5.8 6.6 8.6 4.8 6.3 10.3 6.0 5.3 8.5 7.2 4.9 9.5 7.9 9.5 7.9 4.5 4.4 4.5 4.4 6.7 7.8 3.8 8.7 7.8 6.6 6.6 8.6 8.5 7.9 7.9 7.9 8.9 7.9 8.9 7.9 8.9 8.9 8.9 8.9 8.9 8.9 8.9 8.9 8.9 8	at Texas A&M Rice at Rice Louisville Utah Miami (Fla.) Southern Miss TCU Tulane Cincinnati TCU Tulsa Tulane Arkansas TCU Tulsa Temple Florida State Rice at Tulane Utah Cincinnati Army Arkansas Utah State Memphis at North Texas vs. Tulane Louisville Villanova at Cincinnati Tulane Memphis
Rk. 32. 33. 34. t35. 37. 38. t39. 41. 42. 43. t44. t51. 53. 54. t55. 57. t58. t61.	Yds. 199 198 197 195 194 193 192 187 184 183 182 177 176 173 172 170 169 167 165 164 163 164 163 178 178 178 179 167 165 164 163 164 163 164 163 164 163 164 163 165 164 163 165 164 163 165 164 163 165 164 163 165 164 163 165 164 163 165 164 163 165 164 163 165 164 165 165 164 165	Player Donn Hargrove Max Clark Joffrey Reynolds Bryce Beall Tommy Mozisek Antowain Smith Paul Gipson Dwyane Love Robert Newhouse Dick Post Nat "Puddin" Jones Gene Shannon Greg Ward Jr. Robert Newhouse Ostell Miles Donnie McGraw Chuck Weatherspoon Duke Catalon Ketric Sanford Bryce Beall Raymond Tate Paul Gipson Dick Post Alois Blackwell Reggie Cherry Alois Blackwell Kenneth Farrow Bryce Beall Terald Clark Anthony Evans Ketric Sanford Michael Simmons Paul Gipson Robert Newhouse	10 18 29 19 24 21 20 22 34 24 24 20 22 29 20 17 22 29 21 23 28 28 24 26 28 28 28 29 30 30 30 30 30 30 30 30 30 30 30 30 30	1 3 2 3 0 2 2 1 1 1 3 2 3 0 0 0 1 1 2 2 2 2 3 0 0 0 1 1 1 1 1 1 1 1 1 1 1 1 1 1 1 1	19.9 11.0 6.8 10.3 8.1 9.2 9.7 8.7 5.6 6.1 13.1 9.1 8.3 9.4 8.9 10.5 8.0 6.1 7.1 6.5 6.0 12.8 8.8 5.6 5.2 5.0 7.2 5.7 4.9	at Detroit William & Mary Army UTEP Virginia Tech at Pittsburgh Idaho Lamar Florida State at Kentucky New Mexico at Detroit at Tulsa at Alabama Arkansas at Rice TCU SMU Memphis Tulane Texas Tech at Texas Utah Miami (Fla.) at Florida State Baylor at UCF UTEP Texas Tech UAB Pittsburgh at Louisville at Florida State at Miami (Fla.)	10/9/53 11/18/50 10/19/02 9/10/10 11/13/71 9/14/96 11/18/67 9/25/82 10/30/71 11/12/66 11/18/72 9/28/51 10/3/15 10/23/71 10/21/91 9/14/74 11/3/90 10/7/17 10/3/98 11/23/85 9/21/68 12/4/76 11/23/74 10/1/77 10/1/77 10/2/91 11/23/74 10/1/77 10/2/91 11/23/74 10/1/77 10/2/91 11/23/79 11/29/08 11/29/08 11/29/08 11/29/68 11/29/68	t109. 112. t113. t119. t122. t126. t133.	145 144 143 142 140	Chuck Weatherspoon Emmett King Robert Newhouse Anthony Evans Dyral Thomas Alois Blackwell Robert Newhouse Ryan Gilbert Kevin Kolb Leif Penn Ketric Sanford Chuck Weatherspoon Marshall Johnson Joffrey Reynolds Chuck Weatherspoon Brent Chinn Greg Ward Jr. Kimble Anders Emmett King Alois Blackwell D'Eriq King Emmett King John Housman Anthony Evans Chuck Weatherspoon Lionel Wilson Paul Gipson Patrick Carr Ketric Sanford Robert Newhouse Kenneth Farrow Ketric Sanford	17 11 23 25 22 17 30 23 14 24 27 17 20 29 15 18 25 26 20 10 10 31 32 21 18 37 16 16 18 18 18 18 18 18 18 18 18 18 18 18 18	1 1 0 1 0 2 2 2 1 1 1 2 2 2 0 0 0 1 1 2 2 2 1 1 1 1	8.6 13.4 6.4 5.8 6.6 6.6 4.8 6.3 10.3 6.0 5.3 8.5 7.2 4.9 9.5 7.9 5.7 114.1 14.1 4.5 4.4 6.6 6.7 7.8 3.8 8.7 7.8 6.6 6.6 6.8 6.8 6.9 7.9 7.9 7.9 7.9 7.9 7.9 7.9 7.9 7.9 7	at Texas A&M Rice at Rice Louisville Utah Miami (Fla.) Southern Miss TCU Tulane Cincinnati TCU Tulsa Tulane Arkansas TCU Tulsa Temple Florida State Rice at Tulane Utah Cincinnati Army Arkansas Utah State Memphis at North Texas vs. Tulane Louisville Villanova at Cincinnati Tulane
Rk. 32. 33. 34. t35. 37. 38. t39. 41. 42. 43. t44. t47. t51. 53. 54. t55. 57. t58. t61.	Yds. 199 198 197 195 194 193 192 187 184 183 182 177 176 177 176 165 165 164 164 165 164 164 164 164 164 164 164 165 164 165 164 165 165 166 166 167	Player Donn Hargrove Max Clark Joffrey Reynolds Bryce Beall Tommy Mozisek Antowain Smith Paul Gipson Dwyane Love Robert Newhouse Dick Post Nat "Puddin" Jones Gene Shannon Greg Ward Jr. Robert Newhouse Ostell Miles Donnie McGraw Chuck Weatherspoon Duke Catalon Ketric Sanford Bryce Beall Raymond Tate Paul Gipson Dick Post Alois Blackwell Reggie Cherry Alois Blackwell Kenneth Farrow Bryce Beall Terald Clark Anthony Evans Ketric Sanford Michael Simmons Paul Gipson	10 18 29 19 24 21 20 22 34 30 14 20 22 29 21 27 28 28 28 24 26 28 28 28 29 30 30 30 30 30 30 30 30 30 30 30 30 30	1 3 2 3 0 2 2 2 1 1 1 1 3 3 0 0 0 1 1 2 2 2 0 0 0 1 1 1 1 1 1 1 1 1	19.9 11.0 6.8 10.3 8.1 9.2 9.7 8.7 5.6 6.1 13.1 9.1 8.3 9.4 8.9 10.5 8.0 6.1 7.7 6.2 6.1 7.1 6.5 6.0 12.8 8.8 5.6 5.2 5.0 5.2 5.7	at Detroit William & Mary Army UTEP Virginia Tech at Pittsburgh Idaho Lamar Florida State at Kentucky New Mexico at Detroit at Tulsa at Alabama Arkansas at Rice TCU SMU Memphis Tulane Texas Tech at Texas Utah Miami (Fla.) at Florida State Baylor at UCF UTEP Texas Tech UAB Pittsburgh at Louisville at Florida State at Niami (Fla.) at Florida State at Louisville at Florida State at Miami (Fla.) at Florida State	10/9/53 11/18/50 10/19/02 9/10/10 11/13/71 9/14/96 11/18/67 9/25/82 10/30/71 11/12/66 11/18/72 9/28/51 10/23/71 10/21/91 9/14/74 11/3/90 10/7/17 10/3/98 11/23/85 9/21/68 12/3/66 12/4/76 11/23/74 10/1/77 10/24/15 11/22/08 11/23/79 11/29/03 9/13/97 9/28/85 11/29/68	t109. 112. t113. t119. t122. t126. t133.	145 144 144 143 142 141 140	Chuck Weatherspoon Emmett King Robert Newhouse Anthony Evans Dyral Thomas Alois Blackwell Robert Newhouse Ryan Gilbert Kevin Kolb Leif Penn Ketric Sanford Chuck Weatherspoon Marshall Johnson Joffrey Reynolds Chuck Weatherspoon Brent Chinn Greg Ward Jr. Kimble Anders Emmett King Alois Blackwell D'Eriq King Emmett King John Housman Anthony Evans Chuck Weatherspoon Lionel Wilson Paul Gipson Patrick Carr Patrick Carr Retric Sanford Robert Newhouse Kenneth Farrow Ketric Sanford Antowain Smith Donald Jordan	17 11 23 25 22 27 17 30 23 14 24 27 17 20 29 15 18 25 16 26 20 10 10 10 10 13 11 18 37 16 16 16 17 17 18 18 18 18 18 18 18 18 18 18 18 18 18	1 1 0 0 2 2 2 1 1 1 2 2 2 2 0 0 0 1 2 2 0 0 1 1 2 0 0 3 2 2 2 0 0 1 1 1 1 3 3 1 0 0 0 0 0 0 0 0 0 0 0	8.6 13.4 6.4 5.8 6.6 8.6 4.8 6.3 10.3 6.0 5.3 8.5 7.2 4.9 5.7 7.9 5.7 14.1 4.5 4.4 6.7 7.8 8.7 5.8 6.6 8.7 5.8 6.6 6.8 6.3 7.9 7.9 7.9 7.9 7.9 7.8 6.6 6.7 7.8 8.7 7.8 8.7 7.8 8.7 7.8 8.7 8.7 8	at Texas A&M Rice at Rice Louisville Utah Miami (Fla.) Southern Miss TCU Tulane Cincinnati TCU Tulsa Tulane Arkansas TCU Tulsa Temple Florida State Rice at Tulane Utah Cincinnati Army Arkansas Utah State Memphis at North Texas vs. Tulane Louisville Villanova at Cincinnati Tulane Memphis Rice
Rk. 32. 33. 34. t35. 37. 38. t39. 41. 42. 43. t44. t51. 53. 54. t55. 57. t58. t61.	Yds. 199 198 197 195 194 193 192 187 184 183 182 177 176 173 172 170 169 167 165 164 163 164 163 178 178 178 179 167 165 164 163 164 163 164 163 164 163 164 163 165 164 163 165 164 163 165 164 163 165 164 163 165 164 163 165 164 163 165 164 163 165 164 163 165 164 165 165 164 165	Player Donn Hargrove Max Clark Joffrey Reynolds Bryce Beall Tommy Mozisek Antowain Smith Paul Gipson Dwyane Love Robert Newhouse Dick Post Nat "Puddin" Jones Gene Shannon Greg Ward Jr. Robert Newhouse Ostell Miles Donnie McGraw Chuck Weatherspoon Duke Catalon Ketric Sanford Bryce Beall Raymond Tate Paul Gipson Dick Post Alois Blackwell Reggie Cherry Alois Blackwell Kenneth Farrow Bryce Beall Terald Clark Anthony Evans Ketric Sanford Michael Simmons Paul Gipson Robert Newhouse Mike Green	10 18 29 19 24 21 20 22 34 24 20 22 29 20 21 22 29 20 21 22 29 20 20 20 21 20 20 20 20 20 20 20 20 20 20	1 3 2 3 0 2 2 1 1 1 3 2 3 0 0 0 1 1 1 2 2 2 0 0 1 1 1 1 1 1 1 1 1	19.9 11.0 6.8 10.3 8.1 9.2 9.7 8.7 5.6 6.1 13.1 9.1 8.3 9.4 8.9 10.5 8.0 6.1 7.1 6.5 6.0 12.8 8.8 5.6 5.2 5.0 7.8 8.9 8.9 8.9 8.9 8.9 8.9 8.9 8	at Detroit William & Mary Army UTEP Virginia Tech at Pittsburgh Idaho Lamar Florida State at Kentucky New Mexico at Detroit at Tulsa at Alabama Arkansas at Rice TCU SMU Memphis Tulane Texas Tech at Texas Utah Miami (Fla.) at Florida State Baylor at UCF UTEP Texas Tech UAB Pittsburgh at Louisville at Florida State at Miami (Fla.)	10/9/53 11/18/50 10/19/02 9/10/10 11/13/71 9/14/96 11/18/67 9/25/82 10/30/71 11/12/66 11/18/72 9/28/51 10/31/5 10/23/71 10/21/91 9/14/74 11/3/90 10/7/17 10/3/98 11/8/08 11/23/85 9/21/68 12/3/66 12/4/76 11/23/74 10/1/77 10/24/15 11/22/08 11/22/08 11/22/08 11/29/03 9/13/97 9/28/85 11/29/98 11/29/99 10/7/72	t109. 112. t113. t119. t122. t126. t133.	145 144 144 143 142 141 140	Chuck Weatherspoon Emmett King Robert Newhouse Anthony Evans Dyral Thomas Alois Blackwell Robert Newhouse Ryan Gilbert Kevin Kolb Leif Penn Ketric Sanford Chuck Weatherspoon Marshall Johnson Joffrey Reynolds Chuck Weatherspoon Brent Chinn Greg Ward Jr. Kimble Anders Emmett King Alois Blackwell D'Eriq King Emmett King John Housman Anthony Evans Chuck Weatherspoon Lionel Wilson Paul Gipson Paul Gipson Patrick Carr Ketric Sanford Robert Newhouse Kenneth Farrow Ketric Sanford Antowain Smith Donald Jordan Mulbah Car	17 11 23 25 22 21 17 30 23 14 24 27 17 20 29 15 18 25 16 26 20 10 10 31 32 21 18 37 16 16 16 17 17 18 18 18 18 18 18 18 18 18 18 18 18 18	1 1 0 0 2 2 2 1 1 1 2 2 2 0 0 0 1 2 2 0 0 3 2 2 2 0 1 1 1 1 3 3 1 1	8.6 13.4 6.4 5.8 6.6 8.6 4.8 6.3 10.3 6.0 5.3 8.5 7.2 4.9 9.5 7.9 5.7 7.9 5.7 7.9 4.4 6.7 7.8 8.8 7.7 8.8 8.7 7.8 6.6 8.7 7.8 8.7 7.8 6.6 8.7 7.8 8.7 7.8 8.7 7.8 8.7 8.7 8.7 8.7	at Texas A&M Rice at Rice Louisville Utah Miami (Fla.) Southern Miss TCU Tulane Cincinnati TCU Tulsa Tulane Arkansas TCU Tulsa Temple Florida State Rice at Tulane Utah Cincinnati Army Arkansas Utah State Memphis at North Texas vs. Tulane Louisville Villanova at Cincinnati Tulane Memphis Rice at USF

11/1/69

10/21/78 11/21/92 11/11/89 12/3/77 11/30/91 10/3/15 11/23/74 10/29/83 11/14/98 10/24/92 9/29/12 10/30/82 11/5/66 11/24/07 10/16/99 11/18/50 11/6/04

9/9/06 8/31/02 10/5/74 9/23/67 11/4/07 11/11/67 11/11/67 10/6/73 9/28/51 11/30/02 9/25/71 11/14/70

11/12/66 11/7/70 10/12/02 10/27/51 9/20/14 10/14/89 12/2/78 9/11/71 11/22/03 9/24/77 10/17/75 11/20/71

10/25/03 11/4/00 10/9/99 10/29/88 11/30/74 9/7/02 10/28/89 11/1/80 10/15/16 11/14/87 9/30/78 11/26/77 11/18/17 9/23/78 10/25/74 11/15/03 10/27/90 9/26/81 11/9/68 9/28/19 11/15/18 10/23/99 10/15/71 12/6/14 11/21/98 10/12/96 9/1/83 10/28/17 11/18/06 11/2/96

100-YARD RUSHING GAMES

t145. 136	Mulbah Car	18	0	7.6	SMU	10/24/19
	Jackie Battle Anthony Alridge	15 12	1 1	9.1 11.3	SMU Tulsa	11/11/06 11/4/06
	Brent Chinn	25	1	5.4	Arkansas	10/25/80
	Alois Blackwell	17	2	8.0	Texas Tech	11/19/77
	Ted Heiskell	20	2	6.8	NC State	11/15/69
Armed Ford t151. 135	es Bowl (Fort Worth, Te Bryce Beall	xas) 22	1	6.1	Air Force	12/31/08
1131. 133	Terald Clark	19	1	7.1	Arkansas	10/27/79
	Leonard Parker	24	1	5.6	South Carolina	9/21/73
t154. 134	Ryan Gilbert	21	2	6.4	Tulsa	10/1/05
	Antowain Smith	17	2	7.9	SMU	10/21/95
t156. 133	Ryan Gilbert	20	0	6.7	SMU	11/19/05
	Gerald Landry	29	2	4.6	TCU	10/29/83
158. 132	Mulbah Car	26	2	5.1	at UCF	11/2/19
	D'Eriq King	12 14	2 1	11.0 9.4	#21/20 USF Tulsa	10/27/18
t161. 131	Aubrey Baker Anthony Alridge	9	1	14.6	UCF	12/2/50 10/28/06
1101. 131	Chuck Weatherspoon	27	2	4.9	Texas A&M	10/23/00
	Terald Clark	30	0	4.4	SMU	10/18/80
	Paul Gipson	18	1	7.3	Cincinnati	10/4/68
	Jim Strong	22	1	6.0	Oklahoma State	10/12/68
	Max Clark	12	0	10.9	Louisiana-Lafayette	10/8/49
t167. 130	Kenneth Farrow	13	1	10.0	Grambling State	9/6/14
	Bryce Beall	21	2	6.2 7.6	East Carolina Tulane	9/27/09
	Ryan Gilbert Mike Green	17 24	1	7.0 5.4	North Carolina	10/8/05 10/16/99
	Tommy Mozisek	21	1	6.2	Alabama	10/10/99
	Bobby Brezina	15	3	8.7	Cincinnati	12/1/62
	Ken Stegall	12	0	10.8	Baylor	11/14/53
t174. 129	Ryan Jackson	16	2	8.1	Tulane	11/24/12
	Mike Green	8	1	16.1	Louisiana-Lafayette	9/18/99
	Vaughn Inniss	29	0	4.4	Minnesota	9/27/97
	Michael Simmons	20	1	6.5	Tulsa	9/7/85
t179. 128	Donnie McGraw	17 26	2	7.6 4.9	Tulsa UAB	12/1/73
11/9. 128	Charles Sims Raymond Tate	26 22	1	4.9 5.8	Miami (Ohio)	10/13/12 9/15/84
t181. 127	Ryan Gilbert	17	2	7.5	Sam Houston State	9/10/05
	Donald Jordan	27	0	4.7	Oregon	9/24/83
	Dallas Wiggins	25	1	4.7	Texas A&M	10/9/82
	Max Clark	17	0	7.5	Hardin-Simmons	10/20/50
t185. 126	Chuck Weatherspoon	12	3	10.5	Tulsa	10/15/88
	Randy Love	19	1	6.6	Texas Tech	11/25/78
	D.C. Nobles Marshall Johnson	13 22	2	9.7 5.7	Wyoming San Diego State	11/24/73 10/6/73
	Gene Shannon	15	1	8.4	Texas Tech	10/6/51
t190. 125	D'Eriq King	19	<u> </u>	6.6	vs. Temple	11/10/18
	lawai'i Bowl (Honolulu)					
	Jackie Battle	19	3	6.6	at Hawai'i	12/25/03
	Sloan Hood	17	0	7.4	Oklahoma State	9/12/87
	Lionel Wilson	23	1	5.4	SMU	10/17/81
	Terald Clark Leonard Parker	28 34	0 2	4.5 3.7	Baylor Rice	10/5/79
	Carlos Bell	22	2	5.7 5.7	Cincinnati	9/9/72 10/4/68
t197. 124	Dallas Wiggins	18	2	6.9	Baylor	10/4/00
= .	Dick Post	16	1	7.8	Tulsa	11/5/66
	Gene Shannon	19	1	6.5	Trinity	10/7/50
t200. 123	Michael Hayes	20	1	6.2	Memphis	10/30/10
	Bryce Beall	24	4	5.2	Tulane	9/25/10
St. Juae Lib	erty Bowl (Memphis, Te Antowain Smith	nn.) 19	1	6.5	Syracuse	12/27/96
	Chuck Weatherspoon	11	0	11.1	Eastern Washington	11/17/90
	Chuck Weatherspoon	11	1	11.1	Arizona State	9/23/89
	Emmett King	19	0	6.5	Arkansas	10/28/78
t206. 122	Terrence Ganaway	10	2	12.2	Texas Southern	11/24/07
	Joffrey Reynolds	27	1	4.5	Memphis	11/2/02
	Antowain Smith	22	1	5.5	Florida	9/2/95
	John Newhouse	13	3	9.4	Rice	12/1/79
	Tommy Mozisek Frank Brewer	22 21	2	5.5 5.8	Miami (Fla.) Florida State	11/20/71 11/3/62
t212. 121	Ketric Sanford	14	1	8.6	Sam Houston State	8/31/96
141	Chuck Weatherspoon	18	1	6.7	Texas Tech	9/13/90
	Randy Love	23	0	5.3	SMU	10/21/78
t215. 120	Clayton Tune	10	2	12.0	USF	11/14/20
	Kyle Porter	19	1	6.3	Prairie View A&M	9/7/19
	Ryan Jackson	10	2	12.0	Southern	8/30/13
	Chuck Weatherspoon	10	0	12.0	UNLV	9/8/90

Randy Love 31 2 3.9 Arkanass 10/28/78							
Marshall Johnson		Randy Love	31	2	3.9	Arkansas	10/28/78
1222. 119 Greg Ward Jr. 16 0 7.4 Cincinnati 117/7/15 Charles Sims 19 3 6.3 UIEP 107/7/12 Lamar Smith 20 1 6.0 Michigan 9/25/93 1226. 118 Mike Green 19 1 6.3 Virginia Tech 10/12/73 1266. 118 Mike Green 19 1 6.3 Virginia Tech 10/12/73 1266. 118 Mike Green 19 1 6.3 Virginia Tech 10/12/73 11/4/78 1264 Heiskell 16 0 7.4 Tulsa 11/4/69 11/4/78 1264 Heiskell 16 0 7.4 Tulsa 11/4/69 11/4/78 1264 Heiskell 16 0 7.4 Tulsa 11/10/62 Ken Bolin 10 0 11.8 Detroit 12/1/56 12/33 117 D'Eriq King 10 2 11.7 Tulsa 10/4/18		Marshall Johnson	18	1	6.7	Tulsa	12/1/73
Charles Sims		Marshall Johnson			17.1		11/4/72
Lamar Smith 20	t222. 119			-			
Leonard Parker							
226. 118 Mike Green 19							
Lamar Smith 24							
Randy Love	t226. 118						
Ted Helskell							
Frank Brewer 16							
Teal							
Don Caraway							
1233							
John Housman	+222 117						
Jim Strong 23 3 5.1 Tulsa 11/8/69 Jim Strong 10 1 11.7 Memphis 11/9/68 Memphis 11/9/68 Memphis 11/9/68 Memphis 11/9/68 Memphis 11/9/68 Memphis 11/9/68 Memphis 11/6/57 Memphis 11/6/57 Memphis 11/6/57 Memphis 11/6/57 Michital State 11/3/51 Michital State 11/3/54 Michital State 11/3/51 Michital State	(233. 117						
Jim Strong						3	
Don Brown							
Gene Shannon							
Max Clark							
Page							
Kenneth Farrow	t240. 116						
Anthony Evans	12.01						
Joffrey Reynolds		Anthony Evans		0		Southern Miss	
Raymond Tate			27	1		Cincinnati	
Dwyane Love							
Reggie Cherry 17							
Evaluation				1		Cincinnati	
E248. 115 Sloan Hood			11	2	10.5	Louisville	
Alois Blackwell	t248. 115		22	0	5.2	Washington	
Test		Alois Blackwell	23	3	5.0	TCU	10/29/77
Joffrey Reynolds			16	1	7.2	Tulane	9/14/68
Emmett King 21	t251. 114	Joffrey Reynolds	17	1	6.7	Louisiana-Lafayette	9/14/02
Donnie McGraw Robert Newhouse		Joffrey Reynolds	19	1		Louisville	11/10/01
Robert Newhouse 14		,	21		5.4	,	10/7/78
Tommy Mozisek					8.1		11/24/73
E257. 113 Kenneth Farrow Ketric Sanford 14 1 8.1 UNLV 9/20/14 Ketric Sanford 22 0 5.1 East Carolina 11/8/97 t260. 112 Kenneth Farrow 22 1 5.1 at USF 11/10/73 Reggie Cherry Gene Shannon 12 1 9.3 St. Bonaventure 9/23/50 Gene Shannon 10 1 11.2 Hardin-Simmons 10/22/49 t264. 111 Kevrin Justice 27 2 4.1 Lamar 9/10/16 Brandon Wilson 22 2 5.0 Navy 11/27/15 Charles Sims 12 2 9.3 at UTEP 9/29/11 Anthony Alridge 17 2 6.5 UAB 10/20/07 Chuck Weatherspoon 7 2 15.9 Rice 12/2/89 Kimble Anders 21 1 5.3 Texas A&M 10/10/87 Sloan Hood 18 2 6.2 Oklahoma State 9/20/86 <td></td> <td></td> <td></td> <td></td> <td></td> <td></td> <td></td>							
Ketric Sanford 22 0 5.1 East Carolina 11/8/97							
Nat "Puddin" Jones 23 0 4.9 Mississippi State 10/28/72	t257. 113						
t260. 112 Kenneth Farrow Reggie Cherry Gene Shannon 12 1 5.1 at USF 11/11/14 Gene Shannon Gene Shannon Gene Shannon Gene Shannon Gene Shannon 10 1 1.12.2 Hardin-Simmons 10/22/49 t264. 111 Kevrin Justice Z7 2 4.1 Lamar 9/10/16 Brandon Wilson Charles Sims Anthony Alridge T7 2 5.0 Navy Navy Navy Navy Navy Navy Navy Navy							
Reggie Cherry Gene Shannon 12 1 9.3 St. Bonaventure 9/23/50	1260 442						
Gene Shannon 12	1260. 112						
Table Tabl							
t264. 111 Kevrin Justice Brandon Wilson 27 2 4.1 Lamar 9/10/16 Brandon Wilson Charles Sims 12 2 9.3 at UTEP 9/29/11 Anthony Alridge Chuck Weatherspoon 17 2 6.5 UAB 10/20/07 Chuck Weatherspoon 7 2 15.9 Rice 12/2/89 Kimble Anders 21 1 5.3 Texas A&M 10/10/87 Sloan Hood 18 2 6.2 Oklahoma State 9/20/86 Donald Jordan 26 1 4.3 Texas Tech 11/19/83 Bubba McGallion 25 0 4.4 Miami (Fla.) 10/17/75 Nat "Puddin" Jones 21 0 5.3 Tulsa 9/23/87 Robert Newhouse 23 2 4.8 Memphis 11/6/71 Tommy Mozisek 17 1 6.5 Miami (Fla.) 12/5/70 Billy Smith 5 1 22.2 Louisville 11/28/14 <				-			
Brandon Wilson Charles Sims 12 2 9.3 at UTEP 9/29/11	+26/ 111						
Charles Sims 12 2 9.3 at UTEP 9/29/11	1204. 111						
Anthony Alridge							
Chuck Weatherspoon 7 2 15.9 Rice 12/2/89							
Kimble Anders 21							
Sloan Hood 18 2 6.2 Oklahoma State 9/20/86							
Donald Jordan 26							
Bubba McGallion 25 0 4.4 Miami (Fla.) 10/17/75 Robert Newhouse 23 2 4.8 Memphis 11/6/71 Tommy Mozisek 17 1 6.5 Miami (Fla.) 12/5/70 Billy Smith 5 1 22.2 Louisville 11/24/62 T277. 110 Kenneth Farrow 18 2 6.1 at SMU 11/28/14 Michael Hayes 20 0 5.5 UCF 11/5/10 Lamar Smith 15 2 7.3 TCU 10/31/92 Raymond Tate 19 0 5.8 TCU 11/28/15 Dyral Thomas 13 2 8.5 Rice 11/27/76 Dick Post 10 0 11.0 Mississippi 10/3/64 Don Flynn 9 0 12.2 Villanova 11/17/56 T284. 109 Mulbah Car 20 1 5.4 Lamar 9/10/16 Kenneth Farrow 27 0 4.0 at Louisville 9/12/15 Ryan Jackson 22 1 5.0 Temple 9/7/13 Bryce Beall 24 1 4.5 Rice 10/16/10 Gary Mullins 12 1 9.1 Florida State 11/29/69 Ted Heiskell 23 0 4.7 Oklahoma State 9/27/69 Warren McVea 16 0 6.8 Memphis 11/11/67 T292. 108 Jackie Battle 23 0 4.7 Oklahoma State 9/23/06 Joffrey Reynolds 14 1 7.8 Wake Forest 9/23/06 Joffrey Reynolds 14 1 7.7 Memphis 10/13/01 Ketric Sanford 22 1 4.9 North Texas 10/24/98							
Nat "Puddin" Jones							
Robert Newhouse 23 2 4.8 Memphis 11/6/71 Tommy Mozisek 17 1 6.5 Miami (Fla.) 12/5/70 Billy Smith 5 1 22.2 Louisville 11/24/62 11/277. 110 Kenneth Farrow 18 2 6.1 at SMU 11/28/14							
Tommy Mozisek Billy Smith 5 1 22.2 Louisville 11/24/62							
Billy Smith 5 1 22.2 Louisville 11/24/62							
t277. 110 Kenneth Farrow Michael Hayes 20 0 5.5 UCF 11/5/10 Lamar Smith Agyrouth 15 2 7.3 TCU 10/31/92 Raymond Tate Agyrouth 19 0 5.8 TCU 11/2/76 Dick Post Dick Post Dick Post Don Flynn 10 0 11.0 Mississisppi Mississisppi Mississisppi Dick Post Mississisppi Dick P							
Michael Hayes 20 0 5.5 UCF 11/5/10	t277. 110						
Lamar Smith 15 2 7.3 TCU 10/31/92 Raymond Tate 19 0 5.8 TCU 11/2/85 Dyral Thomas 13 2 8.5 Rice 11/27/76 Dick Post 10 0 11.0 Mississippi 10/3/64 Don Flynn 9 0 12.2 Villanova 11/17/56 T284. 109 Mulbah Car 20 1 5.4 Lamar 9/10/16 Kenneth Farrow 27 0 4.0 at Louisville 9/12/15 Ryan Jackson 22 1 5.0 Temple 9/71/3 Bryce Beall 24 1 4.5 Rice 10/16/10 Gary Mullins 12 1 9.1 Florida State 11/29/69 Ted Heiskell 23 0 4.7 Oklahoma State 9/27/69 Warren McVea 16 0 6.8 Memphis 11/11/67 Paul Gipson 14 1 7.8 Wake Forest 9/29/67 T292. 108 Jackie Battle 23 0 4.7 Oklahoma State Joffrey Reynolds Joffrey Reynolds 14 1 7.7 Memphis 10/13/01 Ketric Sanford 22 1 4.9 North Texas 10/24/98							
Raymond Tate 19 0 5.8 TCU 11/2/85							
Dick Post 10 0 11.0 Mississippi 10/3/64							
Dick Post 10 0 11.0 Mississippi 10/3/64		,					
Don Flynn 9 0 12.2 Villanova 11/17/56							
Kenneth Farrow 27 0 4.0 at Louisville 9/12/15 Ryan Jackson 22 1 5.0 Temple 9/7/13 Bryce Beall 24 1 4.5 Rice 10/16/10 Gary Mullins 12 1 9.1 Florida State 11/29/69 Ted Heiskell 23 0 4.7 Oklahoma State 9/27/69 Warren McVea 16 0 6.8 Memphis 11/11/67 Paul Gipson 14 1 7.8 Wake Forest 9/29/67 T292. 108 Jackie Battle 23 0 4.7 Oklahoma State 9/23/06 Joffrey Reynolds 14 1 7.7 Memphis 10/13/01 Ketric Sanford 22 1 4.9 North Texas 10/24/98			9	0			
Ryan Jackson 22 1 5.0 Temple 9/7/13	t284. 109			1	5.4		
Bryce Beall 24 1 4.5 Rice 10/16/10							
Gary Mullins 12 1 9.1 Florida State 11/29/69 Ted Heiskell 23 0 4.7 Oklahoma State 9/27/69 Warren McVea 16 0 6.8 Memphis 11/11/67 Paul Gipson 14 1 7.8 Wake Forest 9/29/67 1292. 108 Jackie Battle 23 0 4.7 Oklahoma State 9/23/06 Joffrey Reynolds 14 1 7.7 Memphis 10/13/01 Ketric Sanford 22 1 4.9 North Texas 10/24/98		,					
Ted Heiskell 23 0 4.7 Oklahoma State 9/27/69 Warren McVea 16 0 6.8 Memphis 11/11/67 Paul Gipson 14 1 7.8 Wake Forest 9/29/67 t292. 108 Jackie Battle Joffrey Reynolds Logifrey Reynolds Ketric Sanford 14 1 7.7 Memphis Memphis Memphis Memphis Logify 10/13/01 Ketric Sanford 22 1 4.9 North Texas 10/24/98							
Warren McVea 16 Paul Gipson 0 6.8 Memphis 11/11/67 t292. 108 Joffrey Reynolds Ketric Sanford 12 3 0 4.7 Oklahoma State 9/23/06 1 7.7 Memphis 10/13/01 4.9 North Texas 10/24/98							
Paul Gipson 14 1 7.8 Wake Forest 9/29/67 t292. 108 Jackie Battle Joffrey Reynolds Ketric Sanford 23 0 4.7 Oklahoma State 9/23/06 14 1 7.7 Memphis 10/13/01 North Texas 10/24/98							
t292. 108 Jackie Battle 23 0 4.7 Oklahoma State 9/23/06 Joffrey Reynolds 14 1 7.7 Memphis 10/13/01 Ketric Sanford 22 1 4.9 North Texas 10/24/98							
Joffrey Reynolds 14 1 7.7 Memphis 10/13/01 Ketric Sanford 22 1 4.9 North Texas 10/24/98							
Ketric Sanford 22 1 4.9 North Texas 10/24/98	t292. 108						
Vaughn Inniss 21 0 5.1 Pittsburgh 9/13/97							
		Vaughn Inniss	21	0	5.1	Pittsburgh	9/13/97



100-YARD RUSHING GAMES

	Antowain Smith	24	2	4.5	Sam Houston State	8/31/96
t297. 107	Kyle Porter	16	0	6.7	Cincinnati	10/12/19
	Bryce Beall	12	1	8.9	UAB	10/9/08
	Ketric Sanford	28	1	3.8	Army	11/20/99
	Ostell Miles	13	0	8.2	Illinois	9/21/91
	Sloan Hood	23	3	4.7	Texas	11/9/85
	Dick Post	14	0	7.6	Tulsa	10/11/64
	Aubrey Baker	10	1	10.7	Midwestern	11/24/50
303. 106	Dillon Birden	21	1	5.0	Memphis	10/19/17
	Kyle Postma	7	2	15.1	Lamar	9/10/16
	Kenneth Farrow	30	1	3.5	Cincinnati	11/7/15
	Kimble Anders	16	1	6.6	Sam Houston State	9/26/87
	Raymond Tate	19	0	5.6	Louisville	9/29/84
	Nat "Puddin" Jones	21	2	5.0	Florida State	11/4/72
	Jack Patterson	16	2	6.6	Baylor	11/14/53
311. 105	Kelan Walker	9	1	11.7	Texas Southern	9/22/18
	Charles Sims	15	2	7.0	SMU	10/24/09
	Anthony Alridge	23	1	4.6	Marshall	11/17/07
	Ketric Sanford	27	1	3.9	LSU	11/13/99
	Ketric Sanford	20	1	5.3	Cincinnati	10/19/96
	Bryce Beall	22	3	4.8	SMU	10/18/08
	Nat "Puddin" Jones	28	1	3.8	Cincinnati	11/25/72
	Tommy Mozisek	18	1	5.8	Alabama	10/23/71
	Ted Heiskell	18	0	5.8	Arizona	10/11/69
320. 104	Michael Hayes	10	1	10.4	at UTEP	9/29/11
	Gerald Landry	28	3	3.7	Rice	11/30/85
	David Barrett	25	1	4.2	Baylor	10/3/81
	Eddie Wright	13	0	8.0	TCÚ	11/1/80
	John Newhouse	16	0	6.5	Baylor	10/5/79
	John Newhouse	6	2	17.3	TCÜ	11/4/78
	Reggie Cherry	8	1	13.0	Miami (Fla.)	10/19/73
	Robert Newhouse	20	0	5.2	Florida State	11/26/70
328. 103	D'Eriq King	15	1	6.9	at Oklahoma	9/1/19
BBVA Comi	ass Bowl (Fort Worth,	Texas)				
		2.2	2	4.7	D'44ll.	12/2/15
,	Kenneth Farrow	22		4./	vs. Pittsburgh	12/2/13
	Kenneth Farrow Ryan Jackson	13	0	7.9	Tulsa	11/22/14
	Ryan Jackson	13	0	7.9	Tulsa	11/22/14
	Ryan Jackson Anthony Evans	13 20	0	7.9 5.2	Tulsa Tulane	11/22/14 10/11/03
	Ryan Jackson Anthony Evans Ketric Sanford	13 20 12	0 2 3	7.9 5.2 8.6	Tulsa Tulane Louisiana-Lafayette	11/22/14 10/11/03 9/18/99
	Ryan Jackson Anthony Evans Ketric Sanford Donald Douglas	13 20 12 16	0 2 3 2	7.9 5.2 8.6 6.4	Tulsa Tulane Louisiana-Lafayette SMU	11/22/14 10/11/03 9/18/99 10/19/91
	Ryan Jackson Anthony Evans Ketric Sanford Donald Douglas Terald Clark	13 20 12 16 25	0 2 3 2 0	7.9 5.2 8.6 6.4 4.1	Tulsa Tulane Louisiana-Lafayette SMU Texas A&M	11/22/14 10/11/03 9/18/99 10/19/91 10/11/80
	Ryan Jackson Anthony Evans Ketric Sanford Donald Douglas Terald Clark Terald Clark	13 20 12 16 25 17	0 2 3 2 0 2	7.9 5.2 8.6 6.4 4.1 6.1	Tulsa Tulane Louisiana-Lafayette SMU Texas A&M TCU	11/22/14 10/11/03 9/18/99 10/19/91 10/11/80 11/3/79
	Ryan Jackson Anthony Evans Ketric Sanford Donald Douglas Terald Clark Terald Clark Alois Blackwell	13 20 12 16 25 17	0 2 3 2 0 2	7.9 5.2 8.6 6.4 4.1 6.1 6.1	Tulsa Tulane Louisiana-Lafayette SMU Texas A&M TCU Texas Tech	11/22/14 10/11/03 9/18/99 10/19/91 10/11/80 11/3/79 11/20/76
	Ryan Jackson Anthony Evans Ketric Sanford Donald Douglas Terald Clark Alois Blackwell John Housman	13 20 12 16 25 17 17 18	0 2 3 2 0 2 0 0	7.9 5.2 8.6 6.4 4.1 6.1 6.1 5.7	Tulsa Tulane Louisiana-Lafayette SMU Texas A&M TCU Texas Tech Memphis	11/22/14 10/11/03 9/18/99 10/19/91 10/11/80 11/3/79 11/20/76 11/16/74
	Ryan Jackson Anthony Evans Ketric Sanford Donald Douglas Terald Clark Terald Clark Alois Blackwell John Housman Reggie Cherry	13 20 12 16 25 17 17 18 9	0 2 3 2 0 2 0 0 0	7.9 5.2 8.6 6.4 4.1 6.1 5.7 11.4	Tulsa Tulane Louisiana-Lafayette SMU Texas A&M TCU Texas Tech Memphis San Diego State	11/22/14 10/11/03 9/18/99 10/19/91 10/11/80 11/3/79 11/20/76 11/16/74
	Ryan Jackson Anthony Evans Ketric Sanford Donald Douglas Terald Clark Terald Clark Alois Blackwell John Housman Reggie Cherry Nat "Puddin" Jones Paul Gipson	13 20 12 16 25 17 17 18 9	0 2 3 2 0 2 0 0 0	7.9 5.2 8.6 6.4 4.1 6.1 5.7 11.4 5.2	Tulsa Tulane Louisiana-Lafayette SMU Texas A&M TCU Texas Tech Memphis San Diego State Colorado State	11/22/14 10/11/03 9/18/99 10/19/91 10/11/80 11/3/79 11/20/76 11/16/74 10/6/73 11/11/72
	Ryan Jackson Anthony Evans Ketric Sanford Donald Douglas Terald Clark Alois Blackwell John Housman Reggie Cherry Nat "Puddin" Jones	13 20 12 16 25 17 17 18 9 20	0 2 3 2 0 2 0 0 0 0	7.9 5.2 8.6 6.4 4.1 6.1 5.7 11.4 5.2 7.4	Tulsa Tulane Louisiana-Lafayette SMU Texas A&M TCU Texas Tech Memphis San Diego State Colorado State Idaho	11/22/14 10/11/03 9/18/99 10/19/91 10/11/80 11/3/79 11/20/76 11/16/74 10/6/73 11/11/72
	Ryan Jackson Anthony Evans Ketric Sanford Donald Douglas Terald Clark Terald Clark Alois Blackwell John Housman Reggie Cherry Nat "Puddin" Jones Paul Gipson Jim Strong	13 20 12 16 25 17 17 18 9 20 14	0 2 3 2 0 2 0 0 0 0 0	7.9 5.2 8.6 6.4 4.1 6.1 5.7 11.4 5.2 7.4 7.9	Tulsa Tulane Louisiana-Lafayette SMU Texas A&M TCU Texas Tech Memphis San Diego State Colorado State Idaho Tulane	11/22/14 10/11/03 9/18/99 10/19/91 10/11/80 11/3/79 11/20/76 11/16/74 10/6/73 11/11/72 11/16/68 9/14/68
	Ryan Jackson Anthony Evans Ketric Sanford Donald Douglas Terald Clark Alois Blackwell John Housman Reggie Cherry Nat "Puddin" Jones Paul Gipson Jim Strong Paul Gipson	13 20 12 16 25 17 17 18 9 20 14 13	0 2 3 2 0 2 0 0 0 0 0 1	7.9 5.2 8.6 6.4 4.1 6.1 5.7 11.4 5.2 7.4 7.9 5.4	Tulsa Tulane Louisiana-Lafayette SMU Texas A&M TCU Texas Tech Memphis San Diego State Colorado State Idaho Florida State	11/22/14 10/11/03 9/18/99 10/19/91 10/11/80 11/3/79 11/20/76 11/16/74 10/6/73 11/11/72 11/16/68 9/14/68 9/15/67
	Ryan Jackson Anthony Evans Ketric Sanford Donald Douglas Terald Clark Terald Clark Alois Blackwell John Housman Reggie Cherry Nat "Puddin" Jones Paul Gipson Jim Strong Paul Gipson Warren McVea	13 20 12 16 25 17 17 18 9 20 14 13 19	0 2 3 2 0 2 0 0 0 0 1 0 2 1	7.9 5.2 8.6 6.4 4.1 6.1 5.7 11.4 5.2 7.4 7.9 5.4 6.9	Tulsa Tulane Louisiana-Lafayette SMU Texas A&M TCU Texas Tech Memphis San Diego State Colorado State Idaho Tulane Florida State Florida State	11/22/14 10/11/03 9/18/99 10/19/91 10/11/80 11/3/79 11/20/76 11/16/74 10/6/73 11/11/72 11/16/68 9/14/68 9/15/67
	Ryan Jackson Anthony Evans Ketric Sanford Donald Douglas Terald Clark Alois Blackwell John Housman Reggie Cherry Nat "Puddin" Jones Paul Gipson Jim Strong Paul Gipson Warren McVea Warren McVea	13 20 12 16 25 17 17 18 9 20 14 13 19 15	0 2 3 2 0 2 0 0 0 0 1 0 2 1	7.9 5.2 8.6 6.4 4.1 6.1 5.7 11.4 5.2 7.4 7.9 5.4 6.9 10.3	Tulsa Tulane Louisiana-Lafayette SMU Texas A&M TCU Texas Tech Memphis San Diego State Colorado State Idaho Tulane Florida State Florida State Utah	11/22/14 10/11/03 9/18/99 10/19/91 10/11/80 11/3/79 11/20/76 11/16/74 10/6/73 11/11/72 11/16/68 9/14/68 9/15/67 9/15/67
	Ryan Jackson Anthony Evans Ketric Sanford Donald Douglas Terald Clark Alois Blackwell John Housman Reggie Cherry Nat "Puddin" Jones Paul Gipson Jim Strong Paul Gipson Warren McVea	13 20 12 16 25 17 17 18 9 20 14 13 19 15	0 2 3 2 0 2 0 0 0 0 0 1 0 2 1 1 1 2	7.9 5.2 8.6 6.4 4.1 6.1 5.7 11.4 5.2 7.4 7.9 5.4 6.9 10.3 8.6	Tulsa Tulane Louisiana-Lafayette SMU Texas A&M TCU Texas Tech Memphis San Diego State Colorado State Idaho Tulane Florida State Horida State Utah Louisiana Tech	11/22/14 10/11/03 9/18/99 10/19/91 10/11/80 11/3/79 11/20/76 11/16/74 10/6/73 11/11/72 11/16/68 9/15/67 9/15/67 12/3/66 10/9/48
	Ryan Jackson Anthony Evans Ketric Sanford Donald Douglas Terald Clark Terald Clark Alois Blackwell John Housman Reggie Cherry Nat "Puddin" Jones Paul Gipson Jim Strong Paul Gipson Warren McVea Warren McVea Alan Neveux	13 20 12 16 25 17 17 18 9 20 14 13 19 15 10 12	0 2 3 2 0 0 0 0 0 0 0 1 0 2 1 1 1 2	7.9 5.2 8.6 6.4 4.1 6.1 5.7 11.4 5.2 7.4 7.9 5.4 6.9 10.3 8.6 3.9	Tulsa Tulane Louisiana-Lafayette SMU Texas A&M TCU Texas Tech Memphis San Diego State Colorado State Idaho Tulane Florida State Utah Louisiana Tech UAB	11/22/14 10/11/03 9/18/99 10/19/91 10/11/80 11/3/79 11/20/76 11/16/74 10/6/73 11/111/72 11/16/68 9/15/67 9/15/67 12/3/66 10/9/48 11/13/04
	Ryan Jackson Anthony Evans Ketric Sanford Donald Douglas Terald Clark Terald Clark Alois Blackwell John Housman Reggie Cherry Nat "Puddin" Jones Paul Gipson Jim Strong Paul Gipson Warren McVea Warren McVea Alan Neveux Anthony Evans	13 20 12 16 25 17 17 18 9 20 14 13 19 15 10 12	0 2 3 2 0 0 0 0 0 0 0 1 1 0 2 1 1 1 2	7.9 5.2 8.6 6.4 4.1 6.1 5.7 11.4 5.2 7.4 7.9 5.4 6.9 10.3 8.6 3.9	Tulsa Tulane Louisiana-Lafayette SMU Texas A&M TCU Texas Tech Memphis San Diego State Colorado State Idaho Tulane Florida State Utah Louisiana Tech UAB Texas Tech UAB Texas Tech	11/22/14 10/11/03 9/18/99 10/19/91 10/11/80 11/3/79 11/20/76 11/16/74 10/6/73 11/11/72 11/16/68 9/14/68 9/15/67 12/3/66 10/9/48 11/13/04 11/23/79
	Ryan Jackson Anthony Evans Ketric Sanford Donald Douglas Terald Clark Alois Blackwell John Housman Reggie Cherry Nat "Puddin" Jones Paul Gipson Jim Strong Paul Gipson Warren McVea Warren McVea Alan Neveux Anthony Evans Terry Elston Marshall Johnson	13 20 12 16 25 17 17 18 9 20 14 13 19 15 10 12 26 10 16	0 2 3 2 0 0 0 0 0 0 0 0 1 1 0 2 1 1 1 2	7.9 5.2 8.6 6.4 4.1 6.1 5.7 11.4 5.2 7.4 7.9 5.4 6.9 10.3 8.6 3.9 10.2 6.3	Tulsa Tulane Louisiana-Lafayette SMU Texas A&M TCU Texas Tech Memphis San Diego State Colorado State Idaho Tulane Florida State Florida State Utah Louisiana Tech UAB Texas Tech Cincinnati	11/22/14 10/11/03 9/18/99 10/19/91 10/11/80 11/3/79 11/20/76 11/16/74 10/6/73 11/11/72 11/16/68 9/14/68 9/15/67 12/3/66 10/9/48 11/13/04 11/23/79 10/25/74
1346. 102	Ryan Jackson Anthony Evans Ketric Sanford Donald Douglas Terald Clark Terald Clark Alois Blackwell John Housman Reggie Cherry Nat "Puddin" Jones Paul Gipson Jim Strong Paul Gipson Warren McVea Warren McVea Warren McVea Alan Neveux Anthony Evans Terry Elston Marshall Johnson Reggie Cherry	13 20 12 16 25 17 17 18 9 20 14 13 19 15 10 12 26	0 2 3 2 0 0 0 0 0 0 0 0 0 1 1 0 2 1 1 1 0 0 0 0	7.9 5.2 8.6 6.4 4.1 6.1 5.7 11.4 5.2 7.4 7.9 5.4 6.9 10.3 8.6 3.9 10.2 6.3 6.4	Tulsa Tulane Louisiana-Lafayette SMU Texas A&M TCU Texas Tech Memphis San Diego State Colorado State Idaho Tulane Florida State Florida State Utah Louisiana Tech UAB Texas Tech Cincinnati South Carolina	11/22/14 10/11/03 9/18/99 10/19/91 10/11/80 11/3/79 11/20/76 11/16/74 10/6/73 11/11/72 11/16/68 9/15/67 9/15/67 12/3/66 10/9/48 11/13/04 11/23/79 10/25/74 10/5/74
346. 102	Ryan Jackson Anthony Evans Ketric Sanford Donald Douglas Terald Clark Terald Clark Alois Blackwell John Housman Reggie Cherry Nat "Puddin" Jones Paul Gipson Jim Strong Paul Gipson Warren McVea Warren McVea Alan Neveux Anthony Evans Terry Elston Marshall Johnson Reggie Cherry Greg Ward Jr.	13 20 12 16 25 17 17 18 9 20 14 13 19 15 10 12 26 10 16 16 23	0 2 3 2 0 0 0 0 0 0 0 0 1 1 0 2 1 1 1 1 0 0 1 1 0 0 1	7.9 5.2 8.6 6.4 4.1 6.1 5.7 11.4 5.2 7.4 7.9 5.4 6.9 10.3 8.6 3.9 10.2 6.3 6.4 4.4	Tulsa Tulane Louisiana-Lafayette SMU Texas A&M TCU Texas Tech Memphis San Diego State Colorado State Idaho Tulane Florida State Florida State Utah Louisiana Tech UAB Texas Tech Cincinnati South Carolina South Carolina Tennessee Tech	11/22/14 10/11/03 9/18/99 10/19/91 10/11/80 11/3/79 11/20/76 11/16/74 10/6/73 11/11/72 11/16/68 9/15/67 9/15/67 12/3/66 10/9/48 11/13/04 11/23/79 10/25/74 10/5/74 9/5/15
346. 102	Ryan Jackson Anthony Evans Ketric Sanford Donald Douglas Terald Clark Terald Clark Alois Blackwell John Housman Reggie Cherry Nat "Puddin" Jones Paul Gipson Jim Strong Paul Gipson Warren McVea Warren McVea Warren McVea Alan Neveux Anthony Evans Terry Elston Marshall Johnson Reggie Cherry	13 20 12 16 25 17 17 18 9 20 14 13 19 15 10 16 16 16 26 10 16 23 14 20	0 2 3 2 0 0 0 0 0 0 0 0 1 1 0 2 1 1 1 0 0 1 1 0 0 1 1 0 0 1 1 0 0 1 1 1 0 0 1 1 0 0 1 1 1 0 0 1 1 1 0 1 1 1 0 1	7.9 5.2 8.6 6.4 4.1 6.1 5.7 11.4 5.2 7.4 7.9 5.4 6.9 10.3 8.6 3.9 10.2 6.3 6.4 4.4 7.2 5.1	Tulsa Tulane Louisiana-Lafayette SMU Texas A&M TCU Texas Tech Memphis San Diego State Colorado State Idaho Tulane Florida State Florida State Utah Louisiana Tech UAB Texas Tech Cincinnati South Carolina South Carolina Tennessee Tech Army	11/22/14 10/11/03 9/18/99 10/19/91 10/11/80 11/3/79 11/20/76 11/16/74 10/6/73 11/11/72 11/16/68 9/15/67 9/15/67 12/3/66 10/9/48 11/13/04 11/23/79 10/25/74 10/5/74 9/21/73 9/5/15 10/6/01
346. 102	Ryan Jackson Anthony Evans Ketric Sanford Donald Douglas Terald Clark Terald Clark Alois Blackwell John Housman Reggie Cherry Nat "Puddin" Jones Paul Gipson Jim Strong Paul Gipson Warren McVea Warren McVea Warren McVea Anthony Evans Terry Elston Marshall Johnson Marshall Johnson Reggie Cherry Greg Ward Jr. Joffrey Reynolds Lamar Smith	13 20 12 16 25 17 17 18 9 20 14 13 19 15 10 12 26 10 16 16 23 14 20 11	0 2 3 2 0 2 0 0 0 0 0 0 1 1 0 2 1 1 1 0 0 1 1 0 0 1 1 1 0 0 1 1 1 1	7.9 5.2 8.6 6.4 4.1 6.1 5.7 11.4 5.2 7.4 7.9 5.4 6.9 10.2 6.3 6.4 4.4 7.2 5.1 9.2	Tulsa Tulane Louisiana-Lafayette SMU Texas A&M TCU Texas Tech Memphis San Diego State Colorado State Idaho Tulane Florida State Horida State Utah Louisiana Tech UAB Texas Tech Cincinnati South Carolina South Carolina Tennessee Tech Army Rice	11/22/14 10/11/03 9/18/99 10/19/91 10/11/80 11/3/79 11/20/76 11/16/74 10/6/73 11/111/72 11/16/68 9/15/67 9/15/67 12/3/66 10/9/48 11/13/04 11/23/79 10/25/74 10/5/74 9/21/73 9/5/15 10/6/01 11/28/92
346. 102	Ryan Jackson Anthony Evans Ketric Sanford Donald Douglas Terald Clark Terald Clark Alois Blackwell John Housman Reggie Cherry Nat "Puddin" Jones Paul Gipson Jim Strong Paul Gipson Warren McVea Warren McVea Alan Neveux Anthony Evans Terry Elston Marshall Johnson Marshall Johnson Reggie Cherry Greg Ward Jr. Joffrey Reynolds Lamar Smith Terald Clark	13 20 12 16 25 17 17 18 9 20 14 13 19 15 10 12 26 10 16 16 23 14 20 11 21 21 21 21 21 21 21 21 21 21 21 21	0 2 3 2 0 2 0 0 0 0 0 0 1 1 0 2 1 1 1 0 0 1 0 0 1 0 0 1	7.9 5.2 8.6 6.4 4.1 6.1 5.7 11.4 5.2 7.4 7.9 5.4 6.9 10.3 8.6 3.9 10.2 6.3 6.4 4.4 7.2 5.1 9.2 4.2	Tulsa Tulane Louisiana-Lafayette SMU Texas A&M TCU Texas Tech Memphis San Diego State Colorado State Idaho Tulane Florida State Horida State Utah Louisiana Tech UAB Texas Tech Cincinnati South Carolina South Carolina Tennessee Tech Army Rice Texas	11/22/14 10/11/03 9/18/99 10/19/91 10/11/80 11/3/79 11/20/76 11/16/74 10/6/73 11/11/72 11/16/68 9/15/67 9/15/67 12/3/66 10/9/48 11/13/04 11/23/79 10/25/74 10/5/74 9/21/73 9/5/15 10/6/01 11/28/92 11/8/80
346. 102	Ryan Jackson Anthony Evans Ketric Sanford Donald Douglas Terald Clark Terald Clark Alois Blackwell John Housman Reggie Cherry Nat "Puddin" Jones Paul Gipson Jim Strong Paul Gipson Warren McVea Warren McVea Alan Neveux Anthony Evans Terry Elston Marshall Johnson Marshall Johnson Reggie Cherry Greg Ward Jr. Joffrey Reynolds Lamar Smith Terald Clark Danny Davis	13 20 12 16 25 17 17 18 9 20 14 13 19 15 10 12 26 10 16 16 23 14 20 11 24 19	0 2 3 2 0 0 0 0 0 0 0 0 1 1 0 2 1 1 1 2 0 0 1 1 0 0 1 1 0 0 1 1 0 0 1 1 0 0 1 0 0 1 0 1 0 0 1 0 0 1 0 0 1 0 0 1 0 0 1 0 0 1 0 0 0 0 1 0 0 0 0 0 1 0	7.9 5.2 8.6 6.4 4.1 6.1 5.7 11.4 5.2 7.4 7.9 5.4 6.9 10.3 8.6 3.9 10.2 6.3 6.4 4.4 7.2 5.1 9.2 4.2 5.3	Tulsa Tulane Louisiana-Lafayette SMU Texas A&M TCU Texas Tech Memphis San Diego State Colorado State Idaho Tulane Florida State Florida State Utah Louisiana Tech UAB Texas Tech Cincinnati South Carolina South Carolina Tennessee Tech Army Rice Texas SMU	11/22/14 10/11/03 9/18/99 10/19/91 10/11/80 11/3/79 11/20/76 11/16/74 10/6/73 11/11/72 11/16/68 9/15/67 9/15/67 12/3/66 10/9/48 11/13/04 11/23/79 10/25/74 10/5/74 9/5/15 10/6/01 11/28/92 11/8/80 10/16/76
346. 102	Ryan Jackson Anthony Evans Ketric Sanford Donald Douglas Terald Clark Terald Clark Alois Blackwell John Housman Reggie Cherry Nat "Puddin" Jones Paul Gipson Jim Strong Paul Gipson Warren McVea Warren McVea Alan Neveux Anthony Evans Terry Elston Marshall Johnson Marshall Johnson Reggie Cherry Greg Ward Jr. Joffrey Reynolds Lamar Smith Terald Clark Danny Davis Donnie McGraw	13 20 12 16 25 17 17 18 9 20 14 13 19 15 10 12 26 10 16 16 23 14 20 11 24 19 24	0 2 3 2 0 0 0 0 0 0 0 0 1 1 0 2 1 1 1 2 0 0 1 1 0 1 1 1 1	7.9 5.2 8.6 6.4 4.1 6.1 5.7 11.4 5.2 7.4 7.9 10.3 8.6 3.9 10.2 6.3 6.4 4.4 7.2 5.1 9.2 4.2 5.3 4.2	Tulsa Tulane Louisiana-Lafayette SMU Texas A&M TCU Texas Tech Memphis San Diego State Colorado State Idaho Tulane Florida State Florida State Utah Louisiana Tech UAB Texas Tech Cincinnati South Carolina South Carolina Tennessee Tech Army Rice Texas SMU Arizona State	11/22/14 10/11/03 9/18/99 10/19/91 10/11/80 11/3/79 11/20/76 11/16/74 10/6/73 11/11/72 11/16/68 9/15/67 9/15/67 12/3/66 10/9/48 11/13/04 11/23/79 10/25/74 10/5/74 9/5/15 10/6/01 11/28/92 11/8/80 10/16/76 9/7/74
346. 102 351. 101	Ryan Jackson Anthony Evans Ketric Sanford Donald Douglas Terald Clark Terald Clark Alois Blackwell John Housman Reggie Cherry Nat "Puddin" Jones Paul Gipson Jim Strong Paul Gipson Warren McVea Warren McVea Warren McVea Alan Neveux Anthony Evans Terry Elston Marshall Johnson	13 20 12 16 25 17 17 18 9 20 14 13 19 15 10 12 26 10 16 23 14 20 11 24 19 24	0 2 3 2 0 0 0 0 0 0 0 1 1 0 2 1 1 1 2 0 0 1 1 1 0 1 1 0 1 1 0 1 1 0 1 1 0 1 0 1 1 0 0 1 0 1 0 0 1 0 1 0 0 1 0 0 1 0 0 1 0 1 0 0 1 0 0 1 0 1 0 0 1 0 1 0 1 0 1 0 1 0 1 0 1 0 0 1 0 0 1 0 0 1 0 0 1 0 0 1 0 0 1 0 0 1 0 0 1 0 0 1 0	7.9 5.2 8.6 6.4 4.1 6.1 5.7 11.4 7.9 5.4 6.9 10.3 8.6 3.9 10.2 6.3 6.4 4.4 7.2 5.1 9.2 4.2 5.3 4.2 6.7	Tulsa Tulane Louisiana-Lafayette SMU Texas A&M TCU Texas Tech Memphis San Diego State Colorado State Idaho Tulane Florida State Florida State Utah Louisiana Tech UAB Texas Tech Cincinnati South Carolina South Carolina Tennessee Tech Army Rice Texas SMU Arizona State Texas A&M	11/22/14 10/11/03 9/18/99 10/19/91 10/11/80 11/3/79 11/20/76 11/16/74 10/6/73 11/11/72 11/16/68 9/15/67 9/15/67 12/3/66 10/9/48 11/13/04 11/23/79 10/25/74 9/21/73 9/5/15 10/6/01 11/28/92 11/8/80 10/16/76 9/7/74
346. 102 351. 101	Ryan Jackson Anthony Evans Ketric Sanford Donald Douglas Terald Clark Terald Clark Alois Blackwell John Housman Reggie Cherry Nat "Puddin" Jones Paul Gipson Jim Strong Paul Gipson Warren McVea Warren McVea Warren McVea Hanthony Evans Terry Elston Marshall Johnson Marshall Johnson Reggie Cherry Greg Ward Jr. Joffrey Reynolds Lamar Smith Terald Clark Danny Davis Donnie McGraw Quince Harris Clayton Tune	13 20 12 16 25 17 17 18 9 20 14 13 19 15 10 16 16 16 23 14 20 11 24 19 24 19 9	0 2 3 2 0 0 0 0 0 0 0 0 1 1 2 0 1 1 2 0 0 1 1 0 1 0	7.9 5.2 8.6 6.4 4.1 6.1 5.7 11.4 5.2 7.4 7.9 5.4 6.9 10.2 6.3 6.4 4.4 7.2 5.1 9.2 4.2 6.7	Tulsa Tulane Louisiana-Lafayette SMU Texas A&M TCU Texas Tech Memphis San Diego State Colorado State Idaho Tulane Florida State Horida State Utah Louisiana Tech UAB Texas Tech Gincinnati South Carolina South Carolina Tennessee Tech Army Rice Texas SMU Arizona State Texas A&M at North Texas	11/22/14 10/11/03 9/18/99 10/19/91 10/11/80 11/3/79 11/20/76 11/16/74 10/6/73 11/111/72 11/16/68 9/15/67 9/15/67 12/3/66 10/9/48 11/13/04 11/23/79 10/25/74 10/5/74 10/5/74 10/5/74 10/5/74 11/28/92 11/8/80 10/16/76 9/7/74 10/16/76 9/7/74
:346. 102 :351. 101	Ryan Jackson Anthony Evans Ketric Sanford Donald Douglas Terald Clark Terald Clark Alois Blackwell John Housman Reggie Cherry Nat "Puddin" Jones Paul Gipson Jim Strong Paul Gipson Warren McVea Warren McVea Alan Neveux Anthony Evans Terry Elston Marshall Johnson Marshall Johnson Reggie Cherry Greg Ward Jr. Joffrey Reynolds Lamar Smith Terald Clark Dannie McGraw Quince Harris Clayton Tune Anthony Alridge	13 20 12 16 25 17 17 18 9 20 14 13 19 15 10 12 26 10 16 16 23 14 20 11 24 19 20 11 21 21 21 21 21 21 21 21 21 21 21 21	0 2 3 2 0 0 0 0 0 0 0 1 1 0 2 1 1 0 0 0 0 1 1 0 0 0 0	7.9 5.2 8.6 6.4 4.1 6.1 5.7 11.4 5.2 7.4 7.9 5.4 6.9 10.3 8.6 3.9 10.2 6.3 6.4 4.4 7.2 5.1 9.2 4.2 5.3 4.2 5.3 4.2 5.3	Tulsa Tulane Louisiana-Lafayette SMU Texas A&M TCU Texas Tech Memphis San Diego State Colorado State Idaho Tulane Florida State Horida State Utah Louisiana Tech UAB Texas Tech Cincinnati South Carolina South Carolina Tennessee Tech Army Rice Texas SMU Arizona State Texas A&M at North Texas Alabama	11/22/14 10/11/03 9/18/99 10/19/91 10/11/80 11/3/79 11/20/76 11/16/74 10/6/73 11/111/72 11/16/68 9/15/67 9/15/67 12/3/66 10/9/48 11/13/04 11/23/79 10/25/74 10/5/74 9/21/73 9/5/15 10/6/01 11/28/92 11/8/80 10/16/76 9/7/74 10/8/83 9/28/19 10/6/07
346. 102 351. 101	Ryan Jackson Anthony Evans Ketric Sanford Donald Douglas Terald Clark Terald Clark Alois Blackwell John Housman Reggie Cherry Nat "Puddin" Jones Paul Gipson Jim Strong Paul Gipson Warren McVea Warren McVea Warren McVea Han Neveux Anthony Evans Terry Elston Marshall Johnson Marshall Johnson Reggie Cherry Greg Ward Jr. Joffrey Reynolds Lamar Smith Terald Clark Danny Davis Donnie McGraw Quince Harris Clayton Tune Anthony Alridge Sloan Hood	13 20 12 16 25 17 17 18 9 20 14 13 19 15 10 12 26 10 16 16 23 14 20 11 24 19 24 19 24 15 9	0 2 3 2 0 0 0 0 0 0 0 0 1 1 0 2 1 1 1 0 0 0 1 1 0 0 0 1 0 0 1 0 0 1 0	7.9 5.2 8.6 6.4 4.1 6.1 5.7 11.4 5.2 7.4 7.9 5.4 6.9 10.3 8.6 3.9 10.2 6.3 6.4 4.4 7.2 5.1 9.2 4.2 5.3 4.2 6.7	Tulsa Tulane Louisiana-Lafayette SMU Texas A&M TCU Texas Tech Memphis San Diego State Colorado State Idaho Tulane Florida State Horida State Utah Louisiana Tech UAB Texas Tech Cincinnati South Carolina South Carolina Tennessee Tech Army Rice Texas SMU Arizona State Texas A&M at North Texas Alabama Texas Tech	11/22/14 10/11/03 9/18/99 10/19/91 10/11/80 11/3/79 11/20/76 11/16/74 10/6/73 11/11/72 11/16/68 9/15/67 9/15/67 12/3/66 10/9/48 11/13/04 11/23/79 10/25/74 10/5/74 9/21/73 9/5/15 10/6/01 11/28/92 11/8/80 10/16/76 9/7/74 10/8/83 9/28/19 10/6/07 11/23/85
:346. 102 :351. 101	Ryan Jackson Anthony Evans Ketric Sanford Donald Douglas Terald Clark Terald Clark Alois Blackwell John Housman Reggie Cherry Nat "Puddin" Jones Paul Gipson Jim Strong Paul Gipson Warren McVea Warren McVea Warren McVea Han Neveux Anthony Evans Terry Elston Marshall Johnson Marshall Johnson Meggie Cherry Greg Ward Jr. Joffrey Reynolds Lamar Smith Terald Clark Danny Davis Donnie McGraw Quince Harris Clayton Tune Anthony Alridge Sloan Hood Dallas Wiggins	13 20 12 16 25 17 17 18 9 20 14 13 19 15 10 12 26 10 16 16 23 14 20 11 24 19 24 15 9	0 2 3 2 0 0 0 0 0 0 0 1 1 0 2 1 1 1 2 0 0 1 1 0 0 0 1 0 0 0 0	7.9 5.2 8.6 6.4 4.1 6.1 5.7 11.4 5.2 7.4 7.9 5.4 6.9 10.3 8.6 3.9 10.2 6.3 6.4 4.4 7.2 5.1 9.2 4.2 5.3 4.2 6.7 11.1 5.7	Tulsa Tulane Louisiana-Lafayette SMU Texas A&M TCU Texas Tech Memphis San Diego State Colorado State Idaho Tulane Florida State Florida State Utah Louisiana Tech UAB Texas Tech Cincinnati South Carolina South Carolina Tennessee Tech Army Rice Texas SMU Arizona State Texas A&M at North Texas Alabama Texas Tech TCU	11/22/14 10/11/03 9/18/99 10/19/91 10/11/80 11/3/79 11/20/76 11/16/74 10/6/73 11/11/72 11/16/68 9/15/67 9/15/67 12/3/66 10/9/48 11/13/04 11/23/79 10/25/74 10/5/74 9/5/15 10/6/01 11/28/92 11/8/80 10/16/76 9/7/74 10/8/83 9/28/19 10/6/07 11/23/85 10/30/82
:346. 102 :351. 101	Ryan Jackson Anthony Evans Ketric Sanford Donald Douglas Terald Clark Terald Clark Alois Blackwell John Housman Reggie Cherry Nat "Puddin" Jones Paul Gipson Jim Strong Paul Gipson Warren McVea Warren McVea Warren McVea Han Neveux Anthony Evans Terry Elston Marshall Johnson Marshall Johnson Reggie Cherry Greg Ward Jr. Joffrey Reynolds Lamar Smith Terald Clark Danny Davis Donnie McGraw Quince Harris Clayton Tune Anthony Alridge Sloan Hood Dallas Wiggins Eddie Wright	13 20 12 16 25 17 17 18 9 20 14 13 19 15 10 12 26 10 16 23 14 20 11 24 15 9 24 15 9	0 2 3 2 0 0 0 0 0 0 0 1 1 0 2 1 1 1 2 0 0 1 1 0 0 1 0 0 0 1 0 0 0 1 0 0 0 0	7.9 5.2 8.6 6.4 4.1 6.1 5.7 11.4 5.2 7.4 7.9 10.3 8.6 3.9 10.2 6.3 6.4 4.4 7.2 5.1 9.2 4.2 5.3 4.2 6.7	Tulsa Tulane Louisiana-Lafayette SMU Texas A&M TCU Texas Tech Memphis San Diego State Colorado State Idaho Tulane Florida State Horida State Utah Louisiana Tech UAB Texas Tech Cincinnati South Carolina South Carolina Tennessee Tech Army Rice Texas SMU Arizona State Texas A&M at North Texas Alabama Texas Tech TCU New Mexico	11/22/14 10/11/03 9/18/99 10/19/91 10/11/80 11/3/79 11/20/76 11/16/74 10/6/73 11/11/72 11/16/68 9/15/67 9/15/67 12/3/66 10/9/48 11/13/04 11/23/79 10/25/74 10/5/74 9/5/15 10/6/01 11/28/92 11/8/80 10/16/76 9/7/74 10/8/83 9/28/19 10/6/07 11/23/85 10/6/07
:346. 102 :351. 101	Ryan Jackson Anthony Evans Ketric Sanford Donald Douglas Terald Clark Terald Clark Alois Blackwell John Housman Reggie Cherry Nat "Puddin" Jones Paul Gipson Jim Strong Paul Gipson Warren McVea Warren McVea Warren McVea Halan Neveux Anthony Evans Terry Elston Marshall Johnson Ma	13 20 12 16 25 17 17 18 9 20 14 13 19 15 10 16 16 16 23 14 20 11 24 19 24 15 9 9 17 20 11 21 21 21	0 2 3 2 0 0 0 0 0 0 0 1 1 0 2 0 1 1 0 0 1 1 0 0 0 1 0 0 0 0	7.9 5.2 8.6 6.4 4.1 6.1 5.7 11.4 5.2 7.4 7.9 5.4 6.9 10.2 6.3 6.4 4.4 7.2 5.1 9.2 4.2 5.3 4.2 6.7	Tulsa Tulane Louisiana-Lafayette SMU Texas A&M TCU Texas Tech Memphis San Diego State Colorado State Idaho Tulane Florida State Florida State Utah Louisiana Tech UAB Texas Tech Cincinnati South Carolina South Carolina Tennessee Tech Army Rice Texas SMU Arizona State Texas A&M at North Texas Alabama Texas Tech TCU New Mexico Texas	11/22/14 10/11/03 9/18/99 10/19/91 10/11/80 11/3/79 11/20/76 11/16/74 10/6/73 11/11/72 11/16/68 9/15/67 9/15/67 12/3/66 10/9/48 11/13/04 11/23/79 10/25/74 10/5/74 9/21/73 9/5/15 10/6/01 11/28/92 11/8/80 10/16/76 9/16/76 10/8/83 9/28/19 10/6/07 11/23/85 10/30/82 9/5/81 11/5/77
346. 102 351. 101	Ryan Jackson Anthony Evans Ketric Sanford Donald Douglas Terald Clark Terald Clark Alois Blackwell John Housman Reggie Cherry Nat "Puddin" Jones Paul Gipson Jim Strong Paul Gipson Warren McVea Warren McVea Warren McVea Hanthony Evans Terry Elston Marshall Johnson Marshall Johnson Reggie Cherry Greg Ward Jr. Joffrey Reynolds Lamar Smith Terald Clark Danny Davis Donnie McGraw Quince Harris Clayton Tune Anthony Alridge Sloan Hood Dallas Wiggins Eddie Wright Alois Blackwell D.C. Nobles	13 20 12 16 25 17 17 18 9 20 14 13 19 15 10 16 16 16 23 31 4 20 11 24 19 24 19 24 19 24 19 24 19 24 19 24 19 24 19 24 19 24 19 24 19 24 19 24 19 24 19 24 19 24 19 24 19 24 19 24 19 26 19 26 19 27 19 19 27 19 19 27 19 27 19 27 19 27 19 27 19 27 19 27 19 19 19 19 19 19 19 19 19 19 19 19 19	0 2 3 2 0 0 0 0 0 0 1 1 0 0 1 1 0 0 1 1 0 0 0 0 1 1 0 0 0 1 0 0 1 0 0 1 0 0 1 0 0 1 0 1 0 0 1 0 1 0 1 0 1 0 1 0 1 0 1 0 1 1 1 1 0 1	7.9 5.2 8.6 6.4 4.1 6.1 5.7 11.4 5.2 7.4 7.9 5.4 6.9 10.2 6.3 6.4 4.4 7.2 5.1 9.2 4.2 5.3 4.2 6.7 11.1 5.9 5.0 6.8 4.8 7.7	Tulsa Tulane Louisiana-Lafayette SMU Texas A&M TCU Texas Tech Memphis San Diego State Colorado State Idaho Tulane Florida State Horida State Utah Louisiana Tech UAB Texas Tech Cincinnati South Carolina Tennessee Tech Army Rice Texas SMU Arizona State Texas A&M at North Texas Alabama Texas Tech TCU New Mexico Texas Virginia Tech	11/22/14 10/11/03 9/18/99 10/19/91 10/11/80 11/3/79 11/20/76 11/16/74 10/6/73 11/111/72 11/16/68 9/15/67 9/15/67 12/3/66 10/9/48 11/13/04 11/23/79 10/25/74 10/5/74 10/5/74 10/5/74 10/6/01 11/28/92 11/8/80 10/16/76 9/7/74 10/8/83 9/28/19 10/6/07 11/23/85 10/30/82 9/5/15 10/30/82 9/5/81
:346. 102 :351. 101	Ryan Jackson Anthony Evans Ketric Sanford Donald Douglas Terald Clark Terald Clark Alois Blackwell John Housman Reggie Cherry Nat "Puddin" Jones Paul Gipson Jim Strong Paul Gipson Warren McVea Warren McVea Alan Neveux Anthony Evans Terry Elston Marshall Johnson Marshall Johnson Reggie Cherry Greg Ward Jr. Joffrey Reynolds Lamar Smith Terald Clark Dannie McGraw Quince Harris Clayton Tune Anthony Alridge Sloan Hood Dallas Wiggins Eddie Wright Alois Blackwell D.C. Nobles Robert Newhouse	13 20 12 16 25 17 17 18 9 20 14 13 19 15 10 16 16 16 23 14 20 11 24 19 24 19 24 19 24 19 20 18 21 21 21 21 21 21 21 21 21 21 21 21 21	0 2 3 2 0 0 0 0 0 0 0 1 1 0 2 1 1 0 0 0 0 0 1 1 0 0 0 0	7.9 5.2 8.6 6.4 4.1 6.1 5.7 11.4 5.2 7.4 7.9 5.4 6.9 10.3 8.6 3.9 10.2 6.3 6.4 4.4 7.2 5.1 9.2 4.2 5.3 4.2 5.3 4.2 5.0 5.6 6.7	Tulsa Tulane Louisiana-Lafayette SMU Texas A&M TCU Texas Tech Memphis San Diego State Colorado State Idaho Tulane Florida State Horida State Utah Louisiana Tech UAB Texas Tech Cincinnati South Carolina Tennessee Tech Army Rice Texas SMU Arizona State Texas A&M at North Texas Alabama Texas Tech TCU New Mexico Texas Virginia Tech Arizona State	11/22/14 10/11/03 9/18/99 10/19/91 10/11/80 11/3/79 11/20/76 11/16/74 10/6/73 11/11/72 11/16/68 9/15/67 9/15/67 12/3/66 11/23/79 10/25/74 10/5/74 9/21/73 9/5/15 10/6/01 11/28/92 11/8/80 10/16/76 9/7/74 10/8/83 9/28/19 10/6/07 11/23/85 10/30/82 9/5/81 11/5/77 10/12/73 9/5/15
:346. 102 :351. 101	Ryan Jackson Anthony Evans Ketric Sanford Donald Douglas Terald Clark Terald Clark Alois Blackwell John Housman Reggie Cherry Nat "Puddin" Jones Paul Gipson Jim Strong Paul Gipson Warren McVea Warren McVea Warren McVea Warren McVea Han Neveux Anthony Evans Terry Elston Marshall Johnson Marshall Johnson Reggie Cherry Greg Ward Jr. Joffrey Reynolds Lamar Smith Terald Clark Danny Davis Donnie McGraw Quince Harris Clayton Tune Anthony Alridge Sloan Hood Dallas Wiggins Eddie Wright Alois Blackwell D.C. Nobles Robert Newhouse Jim Strong	13 20 12 16 25 17 17 18 9 20 14 13 19 15 10 12 26 10 16 16 23 14 20 11 24 19 24 19 24 19 20 18 21 21 21 21 21 21 21 21 21 21 21 21 21	0 2 3 2 0 0 0 0 0 0 0 0 1 1 0 2 1 1 1 2 0 0 1 0 0 1 0 0 1 0 0 1 0 0 1 0 0 1 0 0 1 0 0 1 0 1 0 1 0 1 0 1 0 1 0 1	7.9 5.2 8.6 6.4 4.1 6.1 5.7 11.4 5.2 7.4 7.9 5.4 6.9 10.3 8.6 3.9 10.2 6.3 6.4 4.4 7.2 5.1 9.2 4.2 5.3 4.2 6.7 11.1 5.9 5.0 5.6 4.8 7.7 4.8 8.6 7.7 4.8 8.6 8.7 8.7 8.7 8.7 8.7 8.7 8.7 8.7 8.7 8.7	Tulsa Tulane Louisiana-Lafayette SMU Texas A&M TCU Texas Tech Memphis San Diego State Colorado State Idaho Tulane Florida State Horida State Utah Louisiana Tech UAB Texas Tech Cincinnati South Carolina South Carolina Tennessee Tech Army Rice Texas SMU Arizona State Texas A&M at North Texas Alabama Texas Tech TCU New Mexico Texas Virginia Tech Arizona State NC State NC State	11/22/14 10/11/03 9/18/99 10/19/91 10/11/80 11/3/79 11/20/76 11/16/74 10/6/73 11/11/72 11/16/68 9/15/67 9/15/67 12/3/66 10/9/48 11/13/79 10/25/74 10/5/74 9/21/73 9/5/15 10/6/01 11/28/92 11/8/80 10/16/76 9/7/74 10/8/83 9/28/19 10/6/07 11/23/85 10/30/82 9/5/81 11/5/77 10/12/73 9/18/71 11/15/69
t346. 102 t351. 101	Ryan Jackson Anthony Evans Ketric Sanford Donald Douglas Terald Clark Terald Clark Alois Blackwell John Housman Reggie Cherry Nat "Puddin" Jones Paul Gipson Jim Strong Paul Gipson Warren McVea Warren McVea Alan Neveux Anthony Evans Terry Elston Marshall Johnson Marshall Johnson Reggie Cherry Greg Ward Jr. Joffrey Reynolds Lamar Smith Terald Clark Dannie McGraw Quince Harris Clayton Tune Anthony Alridge Sloan Hood Dallas Wiggins Eddie Wright Alois Blackwell D.C. Nobles Robert Newhouse	13 20 12 16 25 17 17 18 9 20 14 13 19 15 10 16 16 16 23 14 20 11 24 19 24 19 24 19 24 19 20 18 21 21 21 21 21 21 21 21 21 21 21 21 21	0 2 3 2 0 0 0 0 0 0 0 1 1 0 2 1 1 0 0 0 0 0 1 1 0 0 0 0	7.9 5.2 8.6 6.4 4.1 6.1 5.7 11.4 5.2 7.4 7.9 5.4 6.9 10.3 8.6 3.9 10.2 6.3 6.4 4.4 7.2 5.1 9.2 4.2 5.3 4.2 5.3 4.2 5.0 5.6 6.7	Tulsa Tulane Louisiana-Lafayette SMU Texas A&M TCU Texas Tech Memphis San Diego State Colorado State Idaho Tulane Florida State Horida State Utah Louisiana Tech UAB Texas Tech Cincinnati South Carolina Tennessee Tech Army Rice Texas SMU Arizona State Texas A&M at North Texas Alabama Texas Tech TCU New Mexico Texas Virginia Tech Arizona State	11/22/14 10/11/03 9/18/99 10/19/91 10/11/80 11/3/79 11/20/76 11/16/74 10/6/73 11/11/72 11/16/68 9/15/67 9/15/67 12/3/66 11/23/79 10/25/74 10/5/74 9/21/73 9/5/15 10/6/01 11/28/92 11/8/80 10/16/76 9/7/74 10/8/83 9/28/19 10/6/07 11/23/85 10/30/82 9/5/81 11/5/77 10/12/73 9/5/15

	Rush 125	YARD PASSIN	Opponent	Dat
'Eriq King 'Eriq King	125	322 419	Temple #21/20 USF	11/10/ 10/27/
evin Kolb	132	434	#21/20 USF TCU	10/27/
onald Douglas	103	319	SMU	10/23/0
Ĭ				10/ 12/ 2
00+ YARD RUSH		YARD PASSIN		D
layer ayton Tune (2)	Rush 120	Pass 165	Opponent USF	Da 1
layton Tune	100	124	at North Texas	9/28/
Eriq King (6)	116	229	at Tulane	9/19/
Eriq King (6)	103	167	at Oklahoma	9/1/
Erig King	125	322	Temple	11/10/
Eriq King	132	419	#21/20 USF	10/27/
Eriq King	117	165	Tulsa	10/2/
Eriq King	141	225	at Tulane	11/18/
reg Ward Jr. (4)	142	254	Tulsa	10/15/
reg Ward Jr.	119	161	Cincinnati	11/7/
reg Ward Jr.	182	274	at Tulsa	10/3/
reg Ward Jr.	101	275	Tennessee Tech	9/15/
evin Kolb onald Douglas	144 103	434 319	TCU SMU	10/25/0 10/19/9
erald Landry (2)	103	144	Rice	11/30/8
erald Landry	133	142	TCU	10/29/8
onel Wilson (2)	125	159	SMU	10/23/8
onel Wilson	140	110	Utah State	9/26/8
ary Mullins	109	129	Florida State	11/29/
HREE 100+ YAR	U KUSHERS	• GAME (3)		
ayers (Yards)	h - h C - (400) 11	. D (4.2.5)	Opponent	<u>Da</u>
evrin Justice (111), Mul hn Housman (141), Re	pan Car (109), Kyl	e rostma (106)	Lamar (102) Cincipnati	9/10/
onard Parker (152) M	ggie Cherry (116),	10101511d11 JOHNSON	(102) Cincinnati (103) San Diego State	10/25/3 10/6/3
Ullalu Falkel (132), Ivi	arsiiaii Juliisuii (I	20), neggie cherry	(103) Sall Diego State	10/0/
WO 100+ YARD	RUSHERS • 0	GAME (57)		
avers (Yards)			pponent	Da
trick Carr (139), Clayto	n Tune (100)	a	t North Texas	9/28/
reg Ward Jr. (119), Keni reg Ward Jr. (182), Keni	neth Farrow (106)		incinnati	11/7/
			<u>t Tulsa</u>	10/3/
enneth Farrow (116), R	yan Jackson (103)		ulsa	11/22/
yan Jackson (147), Kén narles Sims (111), Mich	neth Farrow (113)	U	NLV	9/20/
iaries Sims (111), Mich	aei Hayes (104)		t UTEP	9/29/
nthony Alridge (157), T	ackio Pattle (126)		exas Southern MU	11/24/0 11/110
iko Groon (162) Kotric	Canford (107)		rmy	11/20/9
nthony Alridge (225), J ike Green (162), Ketric etric Sanford (212), Mil	e Green (118)		ulane	11/6/9
etric Sanford (157), Mil	e Green (130)		lorth Carolina	10/16/9
ike Green (129), Ketric	Sanford (103)		ouisiana-Lafayette	9/11/9
ike Green (129), Ketric etric Sanford (165), Vau	ighn Inniss (108)	P	ittsburgh	9/13/9
etric Sanford (121), Ant aymond Tate (176), Slo oan Hood (226), Raym	towain Smith (108	S) S	am Houston State	8/31/9
aymond Tate (176), Slo	an Hood (100)	Ī	exas Tech	11/23/8
oan Hood (226), Raym	ond late (110)	. !	CU	11/2/8
ichael Simmons (165),	Mat Pierson (139)		<u>ouisville</u>	9/28/8 10/29/8
onald Jordan (159), Ge onald Jordan (209), Dw	raid Landry (113)		CU	9/17/8
onel Wilson (158), Dall	ac Wiggins (100)		amar CU	10/30/
ent Chinn (143) Eddie	Wright (104)		CU	11/1/8
rald Clark (167) Terry	Flston (102)		exas Tech	11/23/
ent Chinn (143), Eddie Frald Clark (167), Terry Frald Clark (125), John	Newhouse (104)		aylor	10/6/
nmett King (123), Ran nmett King (161), Ran ois Blackwell (153), Dy	dv Love (120)		rkansas	10/28/
nmett King (161), Ran	dý Love (121)	S	MU	10/21/
ois Blackwell (153), Dy	rral Thomas (110)	R	ice	11/27/
ois Blackwell (146), Bu	ıbba McGallion (11	<u>11) </u>	Mami (Fla.)	10/17/
eggie Cherry (170), Joh hn Housman (155), Ma	n Housman (159)	F	lorida State	11/23/
nn Housman (155), Ma	arsnall Johnson (1)	UI) S	outh Carolina	10/5/
onnie McGraw (129), N C. Nobles (126), Donni			ulsa	12/1/
	e McGraw (114)	V	Vyoming olorado State	11/24/
c. Nobies (120), Dollill			olorado State	
onard Parker (200), Re	Nobles (100)	V	irainia Tach	
onard Parker (200), Re onard Parker (119), D. onard Parker (135), Re	C. Nobles (100)	V	irginia Tech outh Carolina	10/12/
onard Parker (200), Re onard Parker (119), D. onard Parker (135), Re	C. Nobles (100) ggie Cherry (102) Puddin' Jones (100	V	outh Carolina	10/12/1 9/21/1
onard Parker (200), Re onard Parker (119), D. onard Parker (135), Re	C. Nobles (100) agie Cherry (102) Puddin' Jones (10) Tommy Mozisek (V	outh Carolina	10/12/2 9/21/2 11/4/2
onard Parker (200), Re onard Parker (119), D. onard Parker (135), Re arshall Johnson (120), obert Newhouse (145), obert Newhouse (201),	Tommy Mozisek (Tommy Mozisek (5) F 122) N 195) V	outh Carolina Iorida State Mami (Fla.) Irginia Tech	10/12/7 9/21/7 11/4/7 11/20/7 11/13/7
onard Parker (200), Re onard Parker (119), D. onard Parker (135), Re arshall Johnson (120), bbert Newhouse (145), bbert Newhouse (201), bbert Newhouse (182)	Tommy Mozisek (Tommy Mozisek (Tommy Mozisek (Tommy Mozisek (V S 6) F 122) N 195) V 105) A	outh Carolina lorida State Mami (Fla.) irginia Tech Jabama	10/12/2 9/21/2 11/4/2 11/20/2 11/13/2 10/23/2
onard Parker (200), Re onard Parker (119), D. onard Parker (135), Re arshall Johnson (120), bbert Newhouse (145), bbert Newhouse (201), bbert Newhouse (182)	Tommy Mozisek (Tommy Mozisek (Tommy Mozisek (Tommy Mozisek (V S 6) F 122) N 195) V 105) A	o <u>uth Carolina</u> Iorida State Aiami (Fla.) Irginia Tech Iabama Incinnati	10/12/2 9/21/2 11/4/2 11/20/2 11/13/2 10/23/2
onard Parker (200), Re onard Parker (119), D. onard Parker (135), Re arshall Johnson (120), bbert Newhouse (145), bbert Newhouse (201), bbert Newhouse (237), bbert Newhouse (237),	Tommy Mozisek (Tommy Mozisek (Tommy Mozisek (Tommy Mozisek (Leonard Parker (1	V S 6) F 122) N 195) V 105) A 49) C 111) N	outh Carolina Iorida State Iiami (Fla.) Iirginia Tech Iabama Incinnati Iiami (Fla.)	10/12/ 9/21/ 11/4/ 11/20/ 11/13/ 10/23/ 9/25/ 12/5/
onard Parker (200), Re onard Parker (119), D. onard Parker (135), Re arshall Johnson (120), bbert Newhouse (145), bbert Newhouse (201), bbert Newhouse (237), bbert Newhouse (237),	Tommy Mozisek (Tommy Mozisek (Tommy Mozisek (Tommy Mozisek (Leonard Parker (1	V S S 6) F 122) N 195) V 105) A 49) C 1111) M F	oùth Carolina Iorida State Iiami (Fla.) Iirginia Tech Iabama Incinnati Iiami (Fla.) Iorida State	10/12/ 9/21/ 11/4/ 11/20/ 11/13/ 10/23/ 9/25/ 12/5/ 11/29/
onard Parker (200), Re onard Parker (119), D. onard Parker (135), Re arshall Johnson (120), bbert Newhouse (145), bbert Newhouse (201), bbert Newhouse (237), bbert Newhouse (237),	Tommy Mozisek (Tommy Mozisek (Tommy Mozisek (Tommy Mozisek (Leonard Parker (1	V 5 6) F 122) M 195) V 105) A 49) C 111) M	outh Carolina lorida State liami (Fla.) irginia Tech labama incinnati liami (Fla.) lorida State State	10/12/ 9/21/ 11/4/ 11/20/ 11/13/ 10/23/ 9/25/ 12/5/ 11/29/ 11/15/
conard Parker (200), Re conard Parker (119), D. conard Parker (135), Re arshall Johnson (120), bbert Newhouse (145), bbert Newhouse (201), bbert Newhouse (237), bbert Newhouse (163), m Strong (200), Gary M d Heiskell (116), Jim S d Heiskell (118), Jim S	Puddin Jones (10) Tommy Mozisek (Tommy Mozisek (Tommy Mozisek (Leonard Parker (1 Tommy Mozisek (Jullins (109) trong (100) trong (117)	S S S S S S S S S S S S S S S S S S S	outh Carolina lorida State liami (Fla.) irginia Tech labama incinnati liami (Fla.) Iorida State U.C. State	10/12/; 9/21/; 11/4/; 11/20/; 11/13/; 10/23/; 9/25/; 12/5/; 11/29/; 11/15/; 11/8/;
onard Parker (200), Re onard Parker (119), D. onard Parker (135), Re arshall Johnson (120), bbert Newhouse (145), bbert Newhouse (201), bbert Newhouse (237), bbert Newhouse (163), m Strong (200), Gary M d Heiskell (136), Jim S d Heiskell (118), Jim S	Puddin Jones (10) Tommy Mozisek (Tommy Mozisek (Tommy Mozisek (Leonard Parker (1 Tommy Mozisek (Jullins (109) trong (100) trong (117)	S 5) F 122) N 195) V 105) A 49) C 111) N N N	outh Carolina lorida State liami (Fla.) irginia Tech labama incinnati liami (Fla.) lorida State .C. State ulsa rizona	10/12/; 9/21/; 11/4/; 11/20/; 11/13/; 10/23/; 9/25/; 12/5/; 11/29/; 11/15/; 11/8/; 10/11/;
conard Parker (200), Re conard Parker (119), D. conard Parker (135), Re arshall Johnson (120), bbert Newhouse (145), bbert Newhouse (201), bbert Newhouse (237), bbert Newhouse (163), m Strong (200), Gary M d Heiskell (116), Jim S d Heiskell (118), Jim S	Puddin Jones (10) Tommy Mozisek (Tommy Mozisek (Tommy Mozisek (Leonard Parker (1 Tommy Mozisek (Jullins (109) trong (100) trong (117)	V F 122) N 195) V 195) V 105) A 49) C 111) N T N	outh Carolina lorida State liami (Fla.) irginia Tech labama incinnati liami (Fla.) lorida State .C. State ulsa rizona laho	10/12/; 9/21/; 11/4/; 11/20/; 11/13/; 10/23/; 9/25/; 12/5/; 11/15/; 11/15/; 11/16/;
conard Parker (200), Re conard Parker (119), D. conard Parker (135), Re arshall Johnson (120), bbert Newhouse (145), bbert Newhouse (201), bbert Newhouse (237), bbert Newhouse (163), m Strong (200), Gary M d Heiskell (116), Jim S d Heiskell (118), Jim S	Puddin Jones (10) Tommy Mozisek (Tommy Mozisek (Tommy Mozisek (Leonard Parker (1 Tommy Mozisek (Jullins (109) trong (100) trong (117)	S S S S S S S S S S S S S S S S S S S	outh Carolina lorida State liami (Fla.) irginia Tech labama incinnati fliami (Fla.) lorida StateC. State ulsa rizona laho lemphis	10/12/7 9/21/7 11/4/7 11/20/7 11/13/7 10/23/7 9/25/7 12/5/7 11/29/7 11/15/7 11/16/7 11/16/7
conard Parker (200), Re conard Parker (119), D. conard Parker (135), Re arshall Johnson (120), bbert Newhouse (145), bbert Newhouse (201), bbert Newhouse (237), bbert Newhouse (163), m Strong (200), Gary M d Heiskell (116), Jim S d Heiskell (118), Jim S	Puddin Jones (10) Tommy Mozisek (Tommy Mozisek (Tommy Mozisek (Leonard Parker (1 Tommy Mozisek (Jullins (109) trong (100) trong (117)	S S S S S S S S S S S S S S S S S S S	outh Carolina lorida State liami (Fla.) irginia Tech labama incinnati liami (Fla.) lorida State l.C. State ulsa rizona laho lemphis incinnati	10/12// 9/21// 11/4// 11/20// 11/13// 10/23// 9/25// 11/29// 11/15// 11/16// 11/16// 11/19// 10/4//
conard Parker (200), Re conard Parker (119), D. conard Parker (135), Re arshall Johnson (120), bbert Newhouse (145), bbert Newhouse (201), bbert Newhouse (237), bbert Newhouse (163), m Strong (200), Gary M d Heiskell (116), Jim S d Heiskell (118), Jim S	Puddin Jones (10) Tommy Mozisek (Tommy Mozisek (Tommy Mozisek (Leonard Parker (1 Tommy Mozisek (Jullins (109) trong (100) trong (117)	V F 122) N 195) V 195) V 105) A 49) C 111) N T N Ic N	outh Carolina lorida State liami (Fla.) irginia Tech labama incinnati liami (Fla.) lorida State .C. State ulsa rizona laho lemphis incinnati ulane	10/12// 9/21// 11/4// 11/20// 10/23// 9/25// 12/5// 11/29/(11/15// 11/16// 11
conard Parker (200), Re conard Parker (119), D. conard Parker (135), Re arshall Johnson (120), bbert Newhouse (145), bbert Newhouse (201), bbert Newhouse (237), bbert Newhouse (163), m Strong (200), Gary M d Heiskell (116), Jim S d Heiskell (118), Jim S	Puddin Jones (10) Tommy Mozisek (Tommy Mozisek (Tommy Mozisek (Leonard Parker (1 Tommy Mozisek (Jullins (109) trong (100) trong (117)	S S S S S S S S S S S S S S S S S S S	outh Carolina lorida State liami (Fla.) irginia Tech labama incinnati fliami (Fla.) lorida State L.C. State ulsa rizona laho lemphis incinnati ulane lemphis	10/12/7 9/21/7 11/4/7 11/13/7 10/23/7 9/25/7 12/5/7 11/29/6 11/15/6 10/11/6 11/9/6 10/4/6 9/14/6
conard Parker (200), Reconard Parker (119), D. conard Parker (135), Reconard Parker (136), Reconard Parker (145), obert Newhouse (145), obert Newhouse (201), obert Newhouse (237), obert Newhouse (163), m Strong (200), Gary M. d Heiskell (136), Jim Std Heiskell (136), Ji	Puddin Jones (10) Tommy Mozisek (Tommy Mozise	S S S S S S S S S S S S S S S S S S S	outh Carolina lorida State liami (Fla.) irginia Tech labama incinnati liami (Fla.) lorida State .C. State ulsa rizona laho lemphis incinnati ulane	11/10/, 10/12/, 10/12/, 11/4/, 11/20/, 11/4/, 10/23/, 10/23/, 10/23/, 12/5/, 11/29/, 11/15/6, 11/9/6, 11/16/6, 11/9/6, 9/14/6, 9/14/6, 9/15/6, 11/3
conard Parker (200), Reconard Parker (119), D. conard Parker (135), Rearshall Johnson (120), bbert Newhouse (145), bbert Newhouse (201), bbert Newhouse (237), bbert Newhouse (237), bbert Newhouse (163), m Strong (200), Gary M d Heiskell (136), Jim S in Strong (230), Ted He d Heiskell (207), Paul G in Gipson (140), Jim S in Li Gipson (131), Carlos in Gipson (131), Jim S in Li Gipson (115), Jim S in Li Gipson (115), Jim S in Li Gipson (1154), Warren Li Gipson (154), Warren Li Gipson (172), Warren C K Post (172), Warren C	Puddin Jones (10) Tommy Mozisek (Tommy Mozise	S S S S S S S S S S S S S S S S S S S	outh Carolina lorida State liami (Fla.) irginia Tech labama incinnati liami (Fla.) lorida State .C. State ulsa rizona laho lemphis incinnati ulane lemphis lorida State lemphis emphis emphis emphis emphis emphis emphis entida State lemphis emphis entida State tah entucky	10/12/7 9/21/7 11/20/7 11/20/7 11/13/7 10/23/7 9/25/7 11/29/6 11/15/6 11/9/6 11/16/6 11/16/6 11/11/6 1
conard Parker (200), Re- conard Parker (119), D. conard Parker (135), Re- arshall Johnson (120), bbert Newhouse (201), bbert Newhouse (201), bbert Newhouse (237), bbert Newhouse (237), bbert Newhouse (237), bbert Newhouse (237), bbert Newhouse (138), m Strong (200), Gary N d Heiskell (118), Jim S d Heiskell (118), Jim S m Strong (230), Ted He d Heiskell (207), Paul (ull Gipson (140), Jim S ull Gipson (140), Jim S ull Gipson (151), Jim S ull Gipson (154), Warren l ck Post (172), Warren I ck Post (172), Warren I ck Post (177), Warren I ck Post (1787), Warren I ck Po	Puddin Jones (10) Tommy Mozisek (Iullins (109) trong (100) trong (117) iskell (105) ispson (103) trong (117) is Bell (125) trong (103)	S S S S S S S S S S S S S S S S S S S	outh Carolina lorida State liami (Fla.) irginia Tech labama incinnati liami (Fla.) lorida StateC. State ulsa rizona laho leemphis incinnati ulane leemphis lorida State leemphis lorida State	10/12// 9/21// 11/4// 11/20// 11/13// 10/23// 9/25// 12/5// 11/15// 11/16// 11/16// 11/16// 11/11// 9/14// 9/15// 11/12// 11/1
onard Parker (200), Re onard Parker (119), D. onard Parker (119), D. onard Parker (135), Re arshall Johnson (120), bbert Newhouse (201), bbert Newhouse (201), bbert Newhouse (237), bbert Newhouse (182), bbert Newhouse (163), In Strong (200), Gary Md Heiskell (136), Jim Son Strong (230), Ted Hed Heiskell (130), Jam Son Strong (230), Ted Hed Heiskell (1718), Jim Son Strong (131), Carlos ul Gipson (140), Jim Son Gipson (115), Jim Son Ul Gipson (115), Jim Son Ul Gipson (115), Jim Son Ul Gipson (154), Warren Lorens (187), Warren Lore	Puddin Jones (10) Tommy Mozisek (Tommy Mozise	V V S S S S S S S S S S S S S S S S S S	outh Carolina lorida State liami (Fla.) irginia Tech labama incinnati liami (Fla.) lorida State .C. State ulsa rizona laho lemphis incinnati ulane lemphis lorida State tah entucky ulsa aylor	10/12/ 9/21/ 11/4/ 11/20/ 11/13/ 10/23/ 9/25/ 11/25/ 11/25/ 11/15/ 10/11/ 11/16
onard Parker (200), Re onard Parker (119), D. onard Parker (135), Re arshall Johnson (120), bert Newhouse (145), bert Newhouse (201), bert Newhouse (237), bert Newhouse (237), bert Newhouse (163), in Strong (200), Gary M d Heiskell (136), Jim S d Heiskell (136), Jim S d Heiskell (136), Jim S the de Heiskell (136), Jim S on Strong (230), Ted He d Heiskell (207), Paul G il Gipson (140), Jim S ul Gipson (131), Carlos ul Gipson (115), Jim S ul Gipson (115), Jim S ul Gipson (154), Warre ul Gipson (154), Warre ul Gipson (172), Warre K Post (172), Warren (172), W	Puddin Jones (10) Tommy Mozisek (Tommy Mozise	V V S S S S S S S S S S S S S S S S S S	outh Carolina lorida State liami (Fla.) irginia Tech labama incinnati liami (Fla.) lorida StateC. State ulsa rizona laho leemphis incinnati ulane leemphis lorida State leemphis lorida State	10/12// 9/21// 11/20/ 11/20/ 11/13// 10/23// 9/25// 11/15// 11/15// 11/16// 11/16// 11/16// 11/11// 9/14// 9/14// 9/15// 11/11// 11/11// 9/15// 11/12//

NO ONE COVERS THE FIELD LIKE UHCOUGARS.COM





100-YARD RUSHERS

ROBERT NEWHOUSE (16) Yds. Att. TD Opponent Date 245 23 2 Mississippi State 10/4/69 237 31 1 Cincinnati 9/25/71 204 31 2 Utah 11/27/71 201 27 3 Virginia Tech 11/13/71 192 34 1 Florida State 10/30/71 182 22 0 Alabama 10/23/71 163 33 2 Miami (Fla.) 12/5/70 149 17 1 Wyoming 11/14/70 149 15 1 Mississippi 11/17/70 147 23 0 Rice 9/11/71 145 30 2 Miami (Fla.) 11/20/71 147 23 0 Rice 9/11/71 144 14 1 Wake Forest 11/21/70 111 23 2 Memphis 11/6/71 </th <th></th> <th></th> <th></th> <th></th> <th></th>					
245 23 2 Mississippi State 10/4/69 237 31 1 Cincinnati 9/25/71 204 31 2 Utah 11/27/71 201 27 3 Virginia Tech 11/13/71 192 34 1 Florida State 10/30/71 182 22 0 Alabama 10/23/71 163 33 2 Miami (Fla.) 12/5/70 149 17 1 Wyoming 11/14/70 148 15 1 Mississippi 11/17/70 148 15 1 Mississippi 11/20/71 145 30 2 Miami (Fla.) 11/20/71 147 23 0 Rice 9/11/71 145 30 2 Miami (Fla.) 11/20/71 147 14 1 Wake Forest 11/21/70 111 23 2 Memphis 11/6/71 104 20	ROE	ERT	NEW	HOUSE (16)	
237 31 1 Cincinnati 9/25/71 204 31 2 Utah 11/27/71 201 27 3 Virginia Tech 11/13/71 192 34 1 Florida State 10/30/71 182 22 0 Alabama 10/23/71 163 33 2 Miami (Fla.) 12/5/70 149 17 1 Wyoming 11/14/70 148 15 1 Mississippi 11/7/70 147 23 0 Rice 9/11/71 145 30 2 Miami (Fla.) 11/20/71 139 16 0 Villanova 10/15/71 141 14 1 Wake Forest 11/21/70 111 23 2 Memphis 11/26/70 100 21 1 Arizona State 9/18/71 KETRIC SANFORD (15) 212 26 2 Tulane 11/6/99 <th>Yds.</th> <th>Att.</th> <th>TD</th> <th>Opponent</th> <th>Date</th>	Yds.	Att.	TD	Opponent	Date
204 31 2 Utah 11/27/71	245	23	2	Mississippi State	10/4/69
201 27 3 Virginia Tech 11/13/71 192 34 1 Florida State 10/30/71 182 22 0 Alabama 10/23/71 163 33 2 Miami (Fla.) 12/5/70 149 17 1 Wyoming 11/14/70 148 15 1 Mississippi 11/77/70 147 23 0 Rice 9/11/71 145 30 2 Miami (Fla.) 11/20/71 139 16 0 Villanova 10/15/71 114 14 1 Wake Forest 11/21/70 111 23 2 Memphis 11/6/71 104 20 0 Florida State 11/26/70 100 21 1 Arizona State 9/18/71	237	31	1	Cincinnati	9/25/71
192 34 1 Florida State 10/30/71 182 22 0 Alabama 10/23/71 163 33 2 Miami (Fla.) 12/5/70 149 17 1 Wyoming 11/14/70 148 15 1 Mississippi 11/7/70 147 23 0 Rice 9/11/71 145 30 2 Miami (Fla.) 11/20/71 139 16 0 Villanova 10/15/71 141 1 Wake Forest 11/21/70 112 23 2 Memphis 11/6/71 104 20 0 Florida State 11/26/70 100 21 1 Arizona State 9/18/71 KETRIC SANFORD (15) 212 26 2 Tulane 11/6/99 177 29 2 Memphis 10/3/98 165 33 1 Pittsburgh 9/13/97 159 23 1 Cincinnati 10/16/99 144 27 2 Cincinnati 10/9/99 144 27 2 Cincinnati 10/9/99 138 21 1 Tulane 11/21/98 139 21 2 Louisville 10/23/99	204	31		Utah	11/27/71
182 22 0 Alabama 10/23/71 163 33 2 Miami (Fla.) 12/5/70 149 17 1 Wyoming 11/14/70 148 15 1 Mississippi 11/770 147 23 0 Rice 9/11/71 145 30 2 Miami (Fla.) 11/20/71 139 16 0 Villanova 10/15/71 114 14 1 Wake Forest 11/21/70 111 23 2 Memphis 11/26/70 100 20 0 Florida State 11/26/70 100 21 1 Arizona State 9/18/71 KETRIC SANFORD (15) 212 26 2 Tulane 11/6/99 177 29 2 Memphis 10/3/98 165 33 1 Pittsburgh 9/13/97 159 23 1 Cincinnati 10/16/99	201	27	3	Virginia Tech	11/13/71
163 33 2 Miami (Fla.) 12/5/70 149 17 1 Wyoming 11/14/70 148 15 1 Mississippi 11/7/70 147 23 0 Rice 9/11/71 145 30 2 Miami (Fla.) 11/20/71 139 16 0 Villanova 10/15/71 114 14 1 Wake Forest 11/21/70 111 23 2 Memphis 11/26/70 100 20 0 Florida State 11/26/70 100 21 1 Arizona State 9/18/71 KETRIC SANFORD (15) 212 26 2 Tulane 11/6/99 177 29 2 Memphis 10/3/98 165 33 1 Pittsburgh 9/13/97 159 23 1 Cincinnati 11/14/98 157 21 1 North Carollina 10/16/99	192	34	1	Florida State	10/30/71
149 17 1 Wyoming 11/14/70 148 15 1 Mississippi 11/7/70 147 23 0 Rice 9/11/71 145 30 2 Miami (Fla.) 11/20/71 139 16 0 Villanova 10/15/71 114 14 1 Wake Forest 11/21/70 111 23 2 Memphis 11/26/70 104 20 0 Florida State 11/26/70 100 21 1 Arizona State 9/18/71 KETRIC SANFORD (15) 212 26 2 Tulane 11/6/99 177 29 2 Memphis 10/3/98 165 33 1 Pittsburgh 9/13/97 159 23 1 Cincinnati 11/14/98 157 21 1 North Carolina 10/16/99 144 27 2 Cincinnati 10/9/99	182	22	0	Alabama	10/23/71
148 15 1 Mississippi 11/7/70 147 23 0 Rice 9/11/71 145 30 2 Miami (Fla.) 11/20/71 139 16 0 Villanova 10/15/71 114 14 1 Wake Forest 11/21/70 111 23 2 Memphis 11/6/71 104 20 0 Florida State 11/26/70 100 21 1 Arizona State 9/18/71 KETRIC SANFORD (15) 212 26 2 Tulane 11/6/99 177 29 2 Memphis 10/3/98 165 33 1 Pittsburgh 9/13/97 159 23 1 Cincinnati 11/14/98 157 21 1 North Carolina 10/16/99 144 27 2 Cincinnati 10/19/99 138 21 1 Tulane 11/21/98 <	163	33	2	Miami (Fla.)	12/5/70
147 23 0 Rice 9/11/71 145 30 2 Miami (Fla.) 11/20/71 139 16 0 Villanova 10/15/71 114 14 1 Wake Forest 11/21/70 111 23 2 Memphis 11/6/71 104 20 0 Florida State 11/26/70 100 21 1 Arizona State 9/18/71 KETRIC SANFORD (15) 212 26 2 Tulane 11/6/99 177 29 2 Memphis 10/3/98 165 33 1 Pittsburgh 9/13/97 159 23 1 Cincinnati 11/14/98 157 21 1 North Carolina 10/16/99 144 27 2 Cincinnati 10/9/99 138 21 1 Tulane 11/21/98 139 21 2 Louisville 10/23/99 </td <td>149</td> <td>17</td> <td>1</td> <td>Wyoming</td> <td>11/14/70</td>	149	17	1	Wyoming	11/14/70
145 30 2 Miami (Fla.) 11/20/71 139 16 0 Villanova 10/15/71 114 14 1 Wake Forest 11/21/70 111 23 2 Memphis 11/6/71 104 20 0 Florida State 11/26/70 100 21 1 Arizona State 9/18/71 KETRIC SANFORD (15) 212 26 2 Tulane 11/6/99 177 29 2 Memphis 10/3/98 165 33 1 Pittsburgh 9/13/97 159 23 1 Cincinnati 11/14/98 157 21 1 North Carolina 10/16/99 144 27 2 Cincinnati 10/19/98 138 21 1 Tulane 11/21/98 139 21 2 Louisville 10/23/99	148	15	1	Mississippi	11/7/70
139 16 0 Villanova 10/15/71 114 14 1 Wake Forest 11/21/70 111 23 2 Memphis 11/6/71 104 20 0 Florida State 11/26/70 100 21 1 Arizona State 9/18/71	147	23	0	Rice	9/11/71
114 14 1 Wake Forest 11/21/70 111 23 2 Memphis 11/6/71 104 20 0 Florida State 11/26/70 100 21 1 Arizona State 9/18/71 KETRIC SANFORD (15) 212 26 2 Tulane 11/6/99 177 29 2 Memphis 10/3/98 165 33 1 Pittsburgh 9/13/97 159 23 1 Cincinnati 11/14/98 157 21 1 North Carolina 10/16/99 144 27 2 Cincinnati 10/9/99 138 21 1 Tulane 11/21/98 139 21 2 Louisville 10/23/99	145	30	2		11/20/71
111 23 2 Memphis 11/6/71		16	0		10/15/71
11/26/70 11/26/70 100 21 1 Arizona State 9/18/71	114	14	1	Wake Forest	11/21/70
KETRIC SANFORD (15) 212 26 2 Tulane 11/6/99 177 29 2 Memphis 10/3/98 165 33 1 Pittsburgh 9/13/97 159 23 1 Cincinnati 11/14/98 157 21 1 North Carolina 10/16/99 144 27 2 Cincinnati 10/9/99 138 21 1 Tulane 11/21/98 139 21 2 Louisville 10/23/99	111	23	2		11/6/71
KETRIC SANFORD (15) 212 26 2 Tulane 11/6/99 177 29 2 Memphis 10/3/98 165 33 1 Pittsburgh 9/13/97 159 23 1 Cincinnati 11/14/98 157 21 1 North Carolina 10/16/99 144 27 2 Cincinnati 10/9/99 138 21 1 Tulane 11/21/98 139 21 2 Louisville 10/23/99	104	20	0	Florida State	11/26/70
212 26 2 Tulane 11/6/99 177 29 2 Memphis 10/3/98 165 33 1 Pittsburgh 9/13/97 159 23 1 Cincinnati 11/14/98 157 21 1 North Carolina 10/16/99 144 27 2 Cincinnati 10/9/99 138 21 1 Tulane 11/21/98 139 21 2 Louisville 10/23/99	100	21	1	Arizona State	9/18/71
212 26 2 Tulane 11/6/99 177 29 2 Memphis 10/3/98 165 33 1 Pittsburgh 9/13/97 159 23 1 Cincinnati 11/14/98 157 21 1 North Carolina 10/16/99 144 27 2 Cincinnati 10/9/99 138 21 1 Tulane 11/21/98 139 21 2 Louisville 10/23/99					
177 29 2 Memphis 10/3/98 165 33 1 Pittsburgh 9/13/97 159 23 1 Cincinnati 11/14/98 157 21 1 North Carolina 10/16/99 144 27 2 Cincinnati 10/9/99 138 21 1 Tulane 11/21/98 139 21 2 Louisville 10/23/99	KET		SANF	ORD (15)	
165 33 1 Pittsburgh 9/13/97 159 23 1 Cincinnati 11/14/98 157 21 1 North Carolina 10/16/99 144 27 2 Cincinnati 10/9/99 138 21 1 Tulane 11/21/98 139 21 2 Louisville 10/23/99	212	26	_	Tulane	
159 23 1 Cincinnati 11/14/98 157 21 1 North Carolina 10/16/99 144 27 2 Cincinnati 10/9/99 138 21 1 Tulane 11/21/98 139 21 2 Louisville 10/23/99			_		
157 21 1 North Carolina 10/16/99 144 27 2 Cincinnati 10/9/99 138 21 1 Tulane 11/21/98 139 21 2 Louisville 10/23/99		33			
144 27 2 Cincinnati 10/9/99 138 21 1 Tulane 11/21/98 139 21 2 Louisville 10/23/99		23	1		
138 21 1 Tulane 11/21/98 139 21 2 Louisville 10/23/99	157	21		North Carolina	
139 21 2 Louisville 10/23/99					
121 14 1 Sam Houston State 8/31/96			_	Louisvine	
	121	14	1	Sam Houston Sta	te 8/31/96

157	21	1	North Carolina	10/16/99
144	27	2	Cincinnati	10/9/99
138	21	1	Tulane	11/21/98
139	21	2	Louisville	10/23/99
121	14	1	Sam Houston Sta	ite 8/31/96
113	22	0	East Carolina	11/8/97
108	22	1	North Texas	10/24/98
107	28	1	Army	11/20/99
105	27	1	LSU	11/13/99
105	20	1	Cincinnati	10/19/96
103	12	3	Louisiana-Lafayet	te 9/18/99
CHU	CK W	/EAT	HERSPOON (1	5)
210	11	1	Tauca	11/5/00

CHU	CR N	LAI	HERSE OUN (I	<i>)</i>
218	11	1	Texas	11/5/88
207	15	3	SMU	10/21/89
178	17	1	TCU	11/3/90
161	11	1	Texas	11/11/89
147	17	1	Texas A&M	10/14/89
144	17	2	TCU	10/29/88
143	15	1	Arkansas	10/28/89
140	21	0	Arkansas	10/27/90
131	27	2	Texas A&M	10/13/90
126	12	3	Tulsa	10/15/88
123	11	0	Eastern Washing	gton11/17/90
123	11	1	Arizona State	9/23/89
121	18	1	Texas Tech	9/13/90
120	10	0	UNLV	9/8/90
111	7	2	Rice	12/2/89

111	/		NICE	12/2/09
PAU	L GIF	2501	l (14)	
282	29	3	Tulsa	11/23/68
230	37	0	Georgia	11/2/68
229	29	1	Georgia	11/4/67
210	33	2	Mississippi	10/26/68
193	20	2	Idaho	11/18/67
173	28	3	Texas	9/21/68
164	29	2	Florida State	11/29/68
154	22	3	Memphis	11/11/67
140	37	0	Memphis	11/9/68
131	18	1	Cincinnati	10/4/68
115	16	1	Tulane	9/14/68
109	14	1	Wake Forest	9/29/67
103	14	1	ldaho	11/16/68
103	19	2	Florida State	9/15/67

JOFI	FREY	REY	NOLDS (13)	
300	41	4	East Carolina	11/9/02
201	34	3	Army	9/16/00
197	29	2	Army	10/19/02
155	28	1	Rice	8/31/02
149	41	0	Louisville	11/30/02
148	26	1	UAB	10/12/02
143	29	0	Tulane	9/7/02
122	27	1	Memphis	11/2/02
116	27	1	Cincinnati	10/20/01
114	17	1	Louisiana-Lafa	yette 9/14/02
114	19	1	Louisville	11/10/01
108	14	1	Memphis	10/13/01
101	20	0	Army	10/6/01

ANT	HON	Y AL	RIDGE (12)	
225	13	2	SMU	11/11/06
205	24	4	Rice	10/13/07
205	22	1	Oregon	9/1/07
204	27	0	UTEP	10/27/07
157	11	2	Texas Southern	11/24/07
155	5	2	Tulane	9/9/06
154	31	2	SMU	11/4/07
136	12	1	Tulsa	11/4/06
131	9	1	UCF	10/28/06
111	17	2	UAB	10/20/07
105	23	1	Marshall	11/17/07
100	17	0	Alabama	10/6/07
ΔΙΩ	IS RI	ΔCK	WFII (11)	

ALO	IS BI	.ACK	WELL (11)	
200	14	2	West Texas State	10/9/76
170	24	1	Miami (Fla.)	12/4/76
169	28	1	Baylor	10/1/77
160	29	0	Texas A&M	12/3/77
153	20	3	Rice	11/27/76
146	17	2	Miami (Fla.)	10/17/75
142	20	2	Rice	11/26/77
136	17	2	Texas Tech	11/19/77
115	23	3	TCU	10/29/77
103	17	0	Texas Tech	11/20/76
100	21	1	Texas	11/5/77

KEN	NET	H FAI	RROW (11)			
167	13	3	at UCF	10/24/15		
159	19	2	at Tulsa	10/3/15		
138	19	1	at Cincinnati	12/6/14		
130	13	1	Grambling State	9/6/14		
116	21	4	Tulsa	11/22/14		
113	14	1	UNLV	9/20/14		
112	22	1	at USF	11/1/14		
110	18	2	SMU	11/28/14		
109	27	0	at Louisville	9/12/15		
106	30	1	Cincinnati	11/7/15		
BBVA	BBVA Compass Bowl (Fort Worth, Texas)					
103	22	2	vs. Pittsburgh	1/2/15		

GENE SHANNON (10)						
183	14	2	Detroit	9/28/51		
157	22	0	William & Mary	11/18/50		
154	17	3	Louisville	11/10/51		
148	26	3	Villanova	10/27/51		
126	15	1	Texas Tech	10/6/51		
124	19	1	Trinity	10/7/50		
117	22	1	Wichita State	11/3/51		
112	12	1	St. Bonaventure	9/23/50		
112	10	1	Hardin-Simmons	10/22/49		
100	21	0	Oklahoma State	11/24/51		

	BRY	CE B	EALI	. (9)		
	195	19	3	UTEP	9/10/10	
	176	21	2	Tulane	11/8/08	
	167	19	1	UTEP	11/22/08	
	Bell	Helico	pter /	Armed Forces Bo	νl	
	(Fo	ort Wa	orth, i	Texas)		
	135	22	1	Air Force	12/31/08	
	130	21	2	East Carolina	9/27/09	
	123	24	4	Tulane	9/25/10	
	109	24	1	Rice	10/16/10	
	107	12	1	UAB	10/9/08	
	105	22	3	SMU	10/18/08	
ANTOWAIN SMITH (9)						
St. Jude Liberty Bowl (Memphis, Tenn.)						
	206	29	5	Southern Miss	11/9/96	
	194	21	2	Pittsburgh	9/14/96	

St. Jude Liberty Bowl (Memphis, Tenn.)					
206	29	5	Southern Miss	11/9/96	
194	21	2	Pittsburgh	9/14/96	
162	26	3	Louisiana-Lafaye	ette 10/5/96	
138	17	1	Memphis	10/12/96	
137	21	0	Tulane	11/2/96	
134	17	2	SMU	10/21/95	
123	19	1	Syracuse	12/27/96	
122	22	1	Florida	9/2/95	
108	24	2	Sam Houston State 8/31/96		
			(0)		

JIM	STRO	NG	(9)	
230	22	2	Arizona	10/11/69
219	23	0	Mississippi	10/25/69
200	22	3	Florida State	11/29/69
137	29	1	Miami (Fla.)	11/1/69
131	22	1	Oklahoma State	10/12/68
117	23	3	Tulsa	11/8/69
117	10	1	Memphis	11/9/68
103	13	0	Tulane	9/14/68
100	19	1	NC State	11/15/69

ANT	HON	Y EV	ANS (8)	
282	34	2	Army	9/18/04
165	32	3	UAB	11/29/03
156	35	1	East Carolina	11/6/04
146	25	1	Louisville	11/22/03
140	32	1	Army	11/15/03
116	24	0	Southern Miss	11/8/03
103	20	2	Tulane	10/11/03
102	26	0	UAB	11/13/04

TER	ALD (CLAI	RK (7)	
167	30	1	Texas Tech	11/23/79
135	19	1	Arkansas	10/27/79
131	30	0	SMU	10/18/80
125	28	0	Baylor	10/5/79
103	25	0	Texas A&M	10/11/80
103	17	2	TCU	11/3/79
101	24	1	Texas	11/8/80

NAI	"PU	מועע	, JONE2 (\)	
184	30	3	New Mexico	11/18/72
162	24	0	Virginia Tech	10/7/72
113	23	0	Mississippi State	10/28/72
111	21	0	Tulsa	9/23/72
106	21	2	Florida State	11/4/72
105	28	1	Cincinnati	11/25/72
103	20	0	Colorado State	11/11/72
LEO!	NAR	D PAR	KER (7)	
200	35	2	Colorado State	11/10/73

200	35	2	Colorado State	11/10/73
152	36	2	San Diego State	10/6/73
151	24	2	Florida State	11/3/73
149	31	1	Cincinnati	9/25/71
135	24	1	South Carolina	9/21/73
125	34	2	Rice	9/9/72
119	19	1	Virginia Tech	10/12/73

CUA	DIEG	CIA	NS (7)	
210	KLE 3)	North Texas	10/6/12
207	10	2	at Tulane	11/10/11
158	24	3	at Rice	9/29/12
128	26	2	UAB	10/13/12
119	19	3	UTEP	10/27/12
111	12	2	at UTEP	9/29/11
105	15	2	SMU	10/24/09
REG	GIE (CHEF	RRY (6)	
170	26	6	Florida State	11/23/74
116	17	1	Cincinnati	10/25/74
112	21	0	Colorado State	11/10/73
104	8	1	Miami (Fla.)	10/19/73
103 102	9 23	0 1	San Diego State South Carolina	10/6/73 9/21/73
102	23		Journ Caronna	7/21/73
	AN H			44/2/2=
226	22	2	TCU Oklahama Stata	11/2/85
125 115	17 22	0	Oklahoma State Washington	9/12/87
111	18	2	Oklahoma State	9/22/84
107	23	3	Texas	11/9/85
100	20	1	Texas Tech	11/23/85
			OHNSON (6)	
144	20	0	Tulsa	11/30/74
126	22	0	San Diego State	10/6/73
120 120	18 7	1	Tulsa Florida State	12/1/73 11/4/72
102	16	0	Cincinnati	10/25/74
102	16	0	South Carolina	10/25/74
			(4)	
	RIQ K			44/20/47
141	10	2	at Tulane	11/28/17
132 125	12 19	2	#21/20 USF Temple	10/27/18 11/10/18
117	10	2	Tulsa	10/4/18
116	17	1	at Tulane	9/19/19
103	15	1	at Oklahoma	9/1/19
EMA	AETT	VIN	C (6)	
161	и с тт 24	NIN 0	G (6) SMU	10/21/78
147	11	1	Rice	12/2/78
142	26	1	Florida State	9/30/78
141	10	1	Utah	9/23/78
123	19	0	Arkansas	10/28/78
114	21	0	Baylor	10/7/78
WAI	RRFN	l McV	/EA (6)	
158	12	1 MC1	Tulsa	11/5/66
155	14	1	Michigan State	9/23/67
148	14	3	Kentucky	11/12/66
109	16	0	Memphis	11/11/67
103	15	1	Florida State	9/15/67
103	10	1	Utah	12/3/66
TOM	IMV I	MAZ	ISEK (6)	
195	24	0	Virginia Tech	11/13/71
130	21	1	Alabama	10/24/70
122	22	2	Miami (Ela)	11/20/71

1011	11411	NUL	IJLK (U)		
195	24	0	Virginia Tech	11/13/71	
130	21	1	Alabama	10/24/70	
122	22	2	Miami (Fla.)	11/20/71	
114	18	2	Tulsa	10/31/70	
111	17	1	Miami (Fla.)	12/5/70	
105	18	1	Alabama	10/23/71	
DICK POST (6)					

187	24	1	Kentucky	11/12/66
172	28	0	Utah	12/3/66
124	16	1	Tulsa	11/5/66
110	10	0	Mississippi	10/3/64
107	14	0	Tulsa	10/11/64
100	21	0	Washington State	9/23/66



100-YARD RUSHERS

RAY	MON	D T/	ATE (6)	
205	27	3	Rice	12/1/84
176	23	0	Texas Tech	11/23/85
128	22	1	Miami (Ohio)	9/15/84
116	24	<u> </u>	Texas Tech	11/24/84
110	19	0	TCU	11/2/85
106	19	0	Louisville	9/29/84
				3/23/01
	19 19		H (6)	11/21/02
161	19	2	Texas Tech Texas	11/21/92
159 119	20	1		10/24/92 9/25/93
118	24	0	Michigan Baylor	10/2/93
110	15	2	TCU	10/2/93
101	11	1	Rice	11/28/92
101			nice	11/20/32
			RT (5)	
144	23	1	Southern Miss	11/13/05
134	21	2	Tulsa	10/1/05
133	20	0	SMU	11/19/05
130	17	2	Tulane	10/8/05
127	17	2	Sam Houston Stat	te 9/10/05
TED	HEIS	KEL	L (5)	
207	22	3	ldaho	11/16/68
136	20	2	NC State	11/15/69
118	16	0	Tulsa	11/8/69
109	23	0	Oklahoma State	9/27/69
105	18	0	Arizona	10/11/69
			MAN (5)	44 (00 /= 4
159	29	1	Florida State	11/23/74
155	26	1	South Carolina	10/5/74
141 117	31 15	2	Cincinnati	10/25/74
103	18	0	Virginia Tech Memphis	9/28/74
		-	·	11/10//4
			ON (5)	0/00/44
147	13	0	UNLV	9/20/14
129 120	16 10	2	Tulane Southern	11/24/12 8/30/13
109	22	1	Temple	9/7/13
	13	0	Tulsa	11/22/14
102		U	Tuisa	11/22/14
103	.5			
DON	IALD		DAN (5)	
DON 209	IALD 31	1	Lamar	9/17/83
DON 209 159	31 18	1 0	Lamar TCU	10/29/83
DON 209 159 138	31 18 14	1 0 3	Lamar TCU Rice	10/29/83 9/1/83
DON 209 159 138 127	31 18 14 27	1 0 3 0	Lamar TCU Rice Oregon	10/29/83 9/1/83 9/24/83
DON 209 159 138	31 18 14	1 0 3	Lamar TCU Rice	10/29/83 9/1/83
DON 209 159 138 127 111	31 18 14 27 26	1 0 3 0	Lamar TCU Rice Oregon	10/29/83 9/1/83 9/24/83
DON 209 159 138 127 111	31 18 14 27 26	1 0 3 0	Lamar TCU Rice Oregon Texas Tech	10/29/83 9/1/83 9/24/83
DON 209 159 138 127 111	31 18 14 27 26	1 0 3 0 1	Lamar TCU Rice Oregon Texas Tech Jr. (5)	10/29/83 9/1/83 9/24/83 11/19/83
DON 209 159 138 127 111 GRE 182	31 18 14 27 26 G W A	1 0 3 0 1	Lamar TCU Rice Oregon Texas Tech	10/29/83 9/1/83 9/24/83 11/19/83 10/3/15
DON 209 159 138 127 111 GRE 182 148	31 18 14 27 26 G W A 20 17	1 0 3 0 1 1 1 1 1 1 2	Lamar TCU Rice Oregon Texas Tech Jr. (5) Tulsa Temple	10/29/83 9/1/83 9/24/83 11/19/83 10/3/15 12/5/15 10/15/16 11/7/15
DON 209 159 138 127 111 GRE 182 148 142	31 18 14 27 26 G W A 20 17 25	1 0 3 0 1 1 1 1 1 1 2 0	Lamar TCU Rice Oregon Texas Tech Jr. (5) Tulsa Temple Tulsa	10/29/83 9/1/83 9/24/83 11/19/83 10/3/15 12/5/15 10/15/16
DON 209 159 138 127 111 GRE 182 148 142 119	31 18 14 27 26 G W 20 17 25 16 14	1 0 3 0 1 1 ARD 3 2 0 0	Lamar TCU Rice Oregon Texas Tech Jr. (5) Tulsa Temple Tulsa Cincinnati Tennessee Tech	10/29/83 9/1/83 9/24/83 11/19/83 10/3/15 12/5/15 10/15/16 11/7/15
DON 209 159 138 127 111 GRE 182 148 142 119 101	31 18 14 27 26 G W <i>A</i> 20 17 25 16 14	1 0 3 0 1 1 NRD 3 2 0 0 2	Lamar TCU Rice Oregon Texas Tech Jr. (5) Tulsa Temple Tulsa Cincinnati Tennessee Tech	10/29/83 9/1/83 9/24/83 11/19/83 10/3/15 12/5/15 10/15/16 11/7/15 9/5/15
DON 209 159 138 127 111 GRE 182 148 142 119 101 JACI	31 18 14 27 26 G WA 20 17 25 16 14	1 0 3 0 1 1 NRD 3 2 0 0 0 2	Lamar TCU Rice Oregon Texas Tech Jr. (5) Tulsa Temple Tulsa Cincinnati Tennessee Tech LE (4) Memphis	10/29/83 9/1/83 9/24/83 11/19/83 10/3/15 12/5/15 10/15/16 11/7/15 9/5/15
DON 209 159 138 127 111 GRE 182 148 142 119 101 JACI	31 18 14 27 26 G WA 20 17 25 16 14 KIE B 22 15	1 0 3 0 1 1 ARD 3 2 0 0 2 ATT 0 1	Lamar TCU Rice Oregon Texas Tech Jr. (5) Tulsa Temple Tulsa Cincinnati Tennessee Tech LE (4) Memphis SMU	10/29/83 9/1/83 9/24/83 11/19/83 10/3/15 12/5/15 10/15/16 11/7/15 9/5/15
DON 209 159 138 127 111 GRE 182 148 142 119 101 JACI	31 18 14 27 26 G WA 20 17 25 16 14 KIE B 22 15	1 0 3 0 1 1 NRD 3 2 0 0 0 2	Lamar TCU Rice Oregon Texas Tech Jr. (5) Tulsa Temple Tulsa Cincinnati Tennessee Tech LE (4) Memphis SMU at Hawai'i	10/29/83 9/1/83 9/24/83 11/19/83 10/3/15 12/5/15 10/15/16 11/7/15 9/5/15 11/18/06 11/11/06 12/25/03
DON 209 159 138 127 1111 GRE 148 142 119 101 JACI 137 136 125 108	31 18 14 27 26 G WA 20 17 25 16 14 KIE B 22 15	1 0 3 0 1 1 ARD 3 2 0 0 2 ATT 0 1 3 0	Lamar TCU Rice Oregon Texas Tech Jr. (5) Tulsa Temple Tulsa Cincinnati Tennessee Tech LE (4) Memphis SMU at Hawai'i Oklahoma State	10/29/83 9/1/83 9/24/83 11/19/83 10/3/15 12/5/15 10/15/16 11/7/15 9/5/15
DON 209 159 138 127 111 GRE 182 148 142 119 101 JACI 137 136 125 108 MUI	31 18 14 27 26 G WA 20 17 25 16 14 KIE B 22 15 19 23	1 0 3 0 1 1 NRD 3 2 0 0 2 ATT 0 1 3 0	Lamar TCU Rice Oregon Texas Tech Jr. (5) Tulsa Temple Tulsa Cincinnati Tennessee Tech LE (4) Memphis SMU at Hawai'i Oklahoma State R (4)	10/29/83 9/1/83 9/24/83 11/19/83 10/3/15 12/5/15 10/15/16 11/7/15 9/5/15 11/18/06 11/11/06 12/25/03 9/23/06
DON 209 159 138 127 1111 GRE 182 148 142 119 101 137 136 125 108 MUI 137	31 18 14 27 26 G WA 20 17 25 16 14 KIE B 22 15 19 23	1 0 3 0 1 1 NRD 3 2 0 0 2 ATT 0 1 3 0 CAI 1	Lamar TCU Rice Oregon Texas Tech Jr. (5) Tulsa Temple Tulsa Cincinnati Tennessee Tech LE (4) Memphis SMU at Hawai'i Oklahoma State R (4) at USF	10/29/83 9/1/83 9/24/83 11/19/83 11/19/83 10/3/15 12/5/15 10/15/16 11/7/15 9/5/15 11/18/06 11/11/06 12/25/03 9/23/06
DON 209 159 138 127 111 6RE 182 148 142 119 101 JACI 137 136 108 MUI 137 136	31 18 14 27 26 G W 20 17 25 16 14 KIE B 22 15 19 23 BAH	1 0 3 0 1 1 NRD 3 2 0 0 2 ATT 0 1 3 0 CAI 1 0 0	Lamar TCU Rice Oregon Texas Tech Jr. (5) Tulsa Temple Tulsa Cincinnati Tennessee Tech LE (4) Memphis SMU at Hawai'i Oklahoma State R (4) at USF SMU	10/29/83 9/1/83 9/24/83 11/19/83 11/19/83 10/3/15 12/5/15 10/15/16 11/7/15 9/5/15 11/18/06 11/11/06 12/25/03 9/23/06 10/28/17 10/24/19
DON 209 159 138 127 111 6RE 182 148 142 119 101 JACI 136 125 108 MUI 137 136 132	31 18 14 27 26 G W 20 17 25 16 14 KIE B 22 15 19 23 BAH 18 18	1 0 3 0 1 1 NRD 3 2 0 0 2 ATT 0 1 3 0 CAI 1 0 2	Lamar TCU Rice Oregon Texas Tech Jr. (5) Tulsa Temple Tulsa Cincinnati Tennessee Tech LE (4) Memphis SMU at Hawai'i Oklahoma State R (4) at USF SMU at UCF	10/29/83 9/1/83 9/24/83 11/19/83 11/19/83 10/3/15 12/5/15 10/15/16 11/7/15 9/5/15 11/18/06 11/11/06 12/25/03 9/23/06 10/28/17 10/24/19 11/2/19
DON 209 159 138 127 111 6RE 182 148 142 119 101 JACI 137 136 108 MUI 137 136	31 18 14 27 26 G W 20 17 25 16 14 KIE B 22 15 19 23 BAH	1 0 3 0 1 1 NRD 3 2 0 0 2 ATT 0 1 3 0 CAI 1 0 0	Lamar TCU Rice Oregon Texas Tech Jr. (5) Tulsa Temple Tulsa Cincinnati Tennessee Tech LE (4) Memphis SMU at Hawai'i Oklahoma State R (4) at USF SMU	10/29/83 9/1/83 9/24/83 11/19/83 11/19/83 10/3/15 12/5/15 10/15/16 11/7/15 9/5/15 11/18/06 11/11/06 12/25/03 9/23/06 10/28/17 10/24/19

					I	J	J	IA
	(CLA		•	44.440.550				E (2)
198	18	3	William & Mary	11/18/50	192	22	1	Lamar
131 127	12 17	0	Louisiana-Lafay Hardin-Simmon		116	21	1	Lamar
117	16	2	Midwestern	11/24/50	OST 179	ELL N 19	NILE 0	S (2) Arkansas
MIK	E GR	FFN	(4)		107	13	0	Illinois
162	19	2	Army	11/20/99	107	13		IIIIIIII
130	24	1	North Carolina	10/16/99	D.C.	NOB	LES	(2)
129	8	1	Louisiana-Lafay	ette 9/18/99	126	13	2	Wyoming
118	19	1	Tulane	11/6/99	100	13	1	Virginia Te
RAN	IDY L	OVE	(4)		MIC	HAFI	LSIN	IMONS (2
126	19	1	Texas Tech	11/25/78	165	2	23	Louisville
121	23	0	SMU	10/21/78	129	20	1	Tulsa
120	31	2	Arkansas	10/28/78			-	
118	12	1	TCU	11/4/78	KYL	E PO	RTEF	R (2)
					120	19	1	Prairie Vie
DON	INIE	McG	RAW (4)		107	16	0	Cincinnati
178	20	1	Rice	9/14/74				
129	17	1	Tulsa	12/1/73				AS (2)
114	14	1	Wyoming	11/24/73	146	0	22	Utah
101	24	1	Arizona State	9/7/74	110	13	2	Rice
WIM	DIE	V VI D	ERS (3)		CLAY	VTAN	I TIII	NE (2)
142	16	AND 0		11/14/87	120	10	2	USF
111	21	1	Temple Texas A&M	10/10/87	100	9	0	at North Te
106	16	1	Sam Houston St		100	,	- 0	at North 10
				utc 7/20/07				HT (2)
123	20	. па 1	YES (3) Memphis	10/30/10	104 100	13 21	<u>0</u> 1	TCU New Mexic
110	20	0	UCF	11/5/10	100	21		New Mexic
104	10	1	at UTEP	9/29/11	DAV	ID B	ΔRR	ETT (1)
101	10		ut OTEI	7/27/11	104	25	1	Baylor
JOH	N NE	WH	OUSE (3)					54).0.
122	13	3	Rice	12/1/79	CAR	LOS	BELL	. (1)
104	16	0	Baylor	10/5/79	125	22	2	Cincinnati
104	6	2	TCU	11/4/78				
								EN (1)
			GINS (3)		106	21	1	Memphis
127	25	1	Texas A&M	10/9/82	.,,,,,	D	/-	
124	18	2	Baylor	10/2/82		BOL		•
100	18	0	TCU	10/30/82	118	10	0	Oregon Sta
1101	MFI 1	WII S	ON (3)		ROR	RV R	RF7	INA (1)
158	31	0	TCU	10/30/82	130	15	3	Cincinnati
140	18	2	Utah State	9/26/81	150	13		Circimut
125	23	1	SMU	10/17/81	DON	BRO)WN	(1)
					117	20	1	Wichita St
AUB	REY	BAK	ER (2)					
132	14	1	Tulsa	12/2/50	DON	I CAR		AY (1)
107	10	1	Midwestern	11/24/50	118	10	2	Detroit
FD A	NIV D	DEV	VED (2)		DIII/	T CN	TA 1 6	NI (4)
			VER (2)	11/2/62				ON (1)
122 118	21 16	0 1	Florida State Tulsa	11/3/62	177	22	2	SMU
110	10	-	Tuisa	11/10/02	DAN	INY D	ΔVΙ	S (1)
PAT	RICK	CAR	R (2)		101	19	0	SMU
139	16	3	at North Texas	9/28/19				
139	18	2	Tulane	11/15/18	DON	IALD	DOU	IGLAS (1)
					103	16	2	SMU
			N (2)					(-)
143	18	2	TCU	11/1/80				N (1)
136	25	1	Arkansas	10/25/80	102	10	1	Texas Tech
WAL	СПИ	INIA	ucc (2)		DON	LEIV	NI NI /	1)
129	GHN 29	INN 0	Minnesota	0/27/07		I FLY 9	-	1) Villanova
108	29	0	Pittshurah	9/27/97	110	7	0	viiialiuvd

NE	LOV	E (2)		QUII	NCE	H	ARR	RIS (1)	
2	1	Lamar	9/25/82	101	15		0	Texas A&M	10/8/83
1	1	Lamar	9/17/83	WEW.	DIN		ICT.	CF (a)	
	AII F	S (2)		111	KIN 27		2	I CE (1) Lamar	9/10/16
9	0	Arkansas	10/12/91		21			Laillai	3/ 10/ 10
3	0	Illinois	9/21/91	KEV	IN I	KO	LB (1)	
				144	14		1	TCU	10/25/03
	LES								
3	2	Wyoming	11/24/73					LLION (1)	
3	1	Virginia Tech	10/12/73	<u>111</u>	25		9	Miami (Fla.)	10/17/75
\ E I	CIM	IMONS (2)		CAD	V M		LIIN	IS (1)	
461 2	. 311 0	Louisville	9/28/85	109	12		1	Florida State	11/29/69
0	1		9/7/85	107	12			Tionua State	11/2//07
-			.,,,,,,	ALA	N N	EV	(EU	(1)	
POI	RTER	ł (2)		103	12		2	Louisiana Tech	10/9/48
9	1	Prairie View A&M							
6	0	Cincinnati	10/12/19					SON (1)	
		a.c. (p.)		106	16		2	Baylor	11/14/53
		AS (2)	0/24/77	LEIF	DE	NI N	1 (1)		
0 3	22	Utah Rice	9/24/77	144				Tulane	11/4/00
)		NICE	11/2///0	144	24	_		Tulatic	11/4/00
ON	TUN	VE (2)		KYL	E PO	OS.	TMA	(1)	
0	2	USF	11/14/20	106	7		2	Lamar	9/10/16
9	0	at North Texas	9/28/19						
		(-)						ISEY (1)	
		IT (2)		152	12		0	Detroit	9/28/51
3	0	TCU	11/1/80	DAD	DV	D/)CE	DC (4)	
!1	1	New Mexico	9/5/81	116	11		Jue i 2	RS (1) Louisville	10/14/50
R	ΔRRI	ETT (1)		110	- 11			Louisville	10/14/50
5	1	Baylor	10/3/81	TIAN	IDR	RE S	SAN	DERS (1)	
		24).0.	10/3/01	160			0	Texas Tech	11/30/91
)S I	BELL	. (1)							
2	2	Cincinnati	10/4/68	BILL		MI	TH (• •	
		= 11 (a)		111	5		1	Louisville	11/24/62
		EN (1)	10/10/17	VEN	CT			(1)	
!1	1	Memphis	10/19/17	KEN 130				• •	11/14/53
OΙ	IN (1	n)		130	12		0	Baylor	11/14/33
		Oregon State	10/1/60	KEL	AN	w	ALK I	ER (1)	
_				105	9		1	Texas Southern	9/22/18
Y B	REZ	INA (1)							
5	3	Cincinnati	12/1/62					LLIAMS (1)	
		(4)		215	25		3	SMU	10/15/94
	WN	• •	11/16/57						
.0	- 1	Wichita State	11/10/3/						
ΔR	ΔW.	VY (1)							
0	2	Detroit	12/1/56						
CA	TALO	N (1)							
2	2	SMU	10/7/17						
v -	A1"	· (a)							
	AVIS		10/16/76						
9	0	SMU	10/16/76						
חו	ווחם	GLAS (1)							
	2	SMU	10/19/91						
-		2.110	.0/ 12/21						
/ EI	.STO	N (1)							
0	1	Texas Tech	11/23/79						

11/17/56

10/9/53





Pittsburgh

9/13/97

10/29/83

11/30/85

TERRANCE GANAWAY (1)

DONN HARGROVE (1)

122 10 2 Texas Southern

0

GERALD LANDRY (2)

133 29 2 TCU 104 28 3 Rice



Years
2007-11
2003-06
1988-91
2013-16
1997-00
1987-89
1993-96
2010-14
1991-93
2016-19
1983-86
2018 –
1969-71
2013-14

1987-88 1964-66 2001-02 1980-83 1971-73 1976-78 1967-69 1951-53

Date 11/17/90

10/27/11

8/31/91 11/28/92

11/3/90

10/27/90

12/1/90

9/30/90

10/22/11 11/15/08

11/4/89 10/21/89

10/7/89 11/10/18

10/27/18 9/15/18

10/26/13 11/17/12

11/25/11

9/10/11 10/30/10

9/4/10

12/5/09

11/21/09

10/31/09

10/3/09

11/29/08

8/30/08

PASSING RECORDS

\leq
9
S
V
ш
S
ÇŲ.
0
S

COACHING STAF

		IG YARDS • G			_
		Player	C-A	Opponent	Date
y		ne (Tokyo)			
1.	716	David Klingler	41-70	vs. Arizona State	
2.	613	Jimmy Klingler		Rice	11/28/92
3.	580	David Piland	53-77	Louisiana Tech	9/8/12
4.	572	David Klingler	41-58	Eastern Washington	
5.	563	David Klingler	36-53	TCU	11/3/90
6.	559	Case Keenum	44-54	Southern Miss	10/31/09
7.	536	Case Keenum	51-76	at UTEP	10/3/09
8.	534	Case Keenum	24-37	Rice	10/27/11
9.	533	David Klingler	41-70	Texas Tech	11/30/91
	•	Bowl (Fort Wort	,	•	1/1/13
	532		45-69	vs. Penn State	1/1/12
		ce USA Champion			12/5/00
1.	527	Case Keenum	56-75	at East Carolina	12/5/09
2.	522	Case Keenum	40-60 25-41	at Tulsa SMU	11/7/09
3.	517 514	André Ware			10/21/89
14.		André Ware	33-53	Baylor	10/7/89
<u>15. </u>	510 503	David Klingler André Ware	36-57 41-69	Louisiana Tech at Arizona State	8/31/91 9/23/89
10. 17.	503 494	Case Keenum	30-54	at Rice	11/29/08
8.	494	Jimmy Klingler		Texas A&M	11/29/06
10. 19.	487	Greg Ward Jr.	47-67	at Memphis	11/12/92
19. 20.	480	Case Keenum	41-51	UTEP	11/23/10
20. 21.	477	André Ware	41-51	at TCU	11/4/89
22.	477	André Ware	37-63	Texas Tech	11/25/89
	471	Case Keenum	30-46	at UTEP	9/29/11
.23.	., .	André Ware	39-53	Rice	9/24/88
25.	467	David Piland	28-47	at Southern Miss	11/20/10
26.	464	Jimmy Klingler	24-49	at Texas	10/24/92
27.	461	David Klingler	48-76	at SMU	10/20/90
28.	460	David Klingler	35-57	Baylor	11/5/91
29.	458	Case Keenum	26-41	at North Texas	9/10/11
	457	Case Keenum	33-46	at Tulsa	11/25/11
150.	137	David Klingler	34-51	Arkansas	10/27/90
32.	454	David Klingler	34-56	Rice	9/29/90
33.		David Dacus	34-58	at Rice	11/28/87
34.	441	David Piland	32-61	at Texas Tech	11/27/10
	435	Case Keenum	38-58	Texas Tech	9/26/09
	.55	David Klingler	29-54	at Texas Tech	9/13/90
t37.	434	Case Keenum	39-52	at Mississippi St.	10/10/09
		Kevin Kolb	17-36	TCU	10/25/03
39.	431	D'Eriq King	30-51	at Texas Tech	9/15/18
10.	429	David Klingler	30-63	at TCU	11/23/91
41.	426	David Klingler	30-54	UNLV	9/8/90
42.	419	D'Eriq King	28-40	#21/20 USF	10/27/18
43.	415	Case Keenum	29-34	Georgia State	9/24/11
44.	413	D'Eriq King	25-38	at Navy	10/20/18
	413	André Ware	30-45	Temple	9/30/89
46.	412	Jimmy Klingler	33-57	at Texas Tech	11/21/92
47.	411	André Ware	29-47	Texas	11/11/89
t48.	407	Clayton Tune	18-33	SMU	10/24/19
	407	Case Keenum	39-44	at UAB	11/5/11
t50.	405	Case Keenum	29-39	Memphis	11/21/09
		David Klingler	35-68	at Baylor	10/6/90
t52.	404	Case Keenum	28-36	at SMU	10/18/08
·		André Ware	31-62	Baylor	10/3/87
54.	402	Case Keenum	24-37	Tulsa	11/15/08
	401	Chuck Clements		at TCU	10/7/95
		Case Keenum	37-45	at East Carolina	9/27/08
57.	400	André Ware	36-51	at Rice	12/2/89
	.50	Truic	50 51		, _, 0,
DΛ	CCIN	IG YARDS • S	FASON	ı	
	Yd			•	Year
<u>Rk.</u>	5,6				
1.					2009
2. 3.	5,6				2011 1990
٥.	5,1	+v Davia K	mylef		1990

		Kevin Kolb	at UTEP	9/16/05
		Jason McKinley	at Cincinnati	11/14/98
		André Ware	at UNLV	9/2/89
		André Ware	Rice	11/26/88
		André Ware	at Texas	11/5/88
		Ken Bailey	at Florida	9/20/69
		Bo Burris	Oklahoma State	10/1/66
t 36.	4	Clayton Tune	Navy	11/30/19
		D'Eriq King	Arizona	9/8/18
		Greg Ward Jr.	at Memphis	11/25/16
		Greg Ward Jr.	Texas State	9/26/15
		John O'Korn	at UTSA	9/28/13
		David Piland	at East Carolina	11/3/12
		David Piland	Louisiana Tech	9/8/12
		David Piland	at East Carolina	11/3/12
		David Piland	Louisiana Tech	9/8/12
		David Piland	at Southern Miss	11/20/10
		David Piland	UCF	11/5/10
		Case Keenum	at Mississippi State	10/10/09
		Case Keenum	Northwestern State	9/5/09
		Case Keenum	Tulane	11/8/08
		Case Keenum	vs Air Force	9/13/08
		Case Keenum	at Oklahoma State	9/6/08
		Kevin Kolb	Oklahoma State	9/23/06
		Kevin Kolb	TCU	10/25/03
		Kevin Kolb	Mississippi State	9/20/03
		Jason McKinley	at Memphis	10/21/00
		Jason McKinley	Army	10/10/98
		Chuck Clements	Memphis	10/12/96
		Chuck Clements	at Pittsburgh	9/14/96
		Danny Davis	TCU	10/30/76
		D.C. Nobles	San Diego State	10/14/72
		Gary Mullins	Wyoming	11/22/69
		Bo Burris	Tampa	10/29/66
		Dick Woodall	Wake Forest	9/9/67

TOUCHDOWN PASSES - SEASON

Rk.	TDs	Player	Year			
1.	54	David Klingler	1990			
2.	48	Case Keenum	2011			
3.	46	André Ware	1989			
t4.	44	Case Keenum	2009			
		Case Keenum	2008			
6.	36	D'Eriq King	2018			
7.	32	Jimmy Klingler	1992			
8.	30	Kevin Kolb	2006			
9.	29	David Klingler	1991			
10.	28	John O'Korn	2013			
t11.	25	André Ware	1988			
		Kevin Kolb	2003			
13.	24	David Piland	2010			
t14.	22	Greg Ward Jr.	2016			
		Bo Burris	1966			

TOUCHDOWN PASSES • CAREER

Rk.	TDs	Player	Years
1.	155	Case Keenum	2007-11
2.	91	David Klingler	1988-91
3.	85	Kevin Kolb	2003-06
4.	75	André Ware	1987-89
5.	52	Greg Ward Jr.	2013-16
6.	50	D'Eriq King	2016-19
7.	46	Jason McKinley	1997-00
8.	43	Chuck Clements	1993-95
9.	41	David Piland	2010-13
10.	39	Jimmy Klingler	1991-93
11.	37	Gary Mullins	1969-71
12.	35	Bo Burris	1964-66
13.	34	Clayton Tune	2018 –
		John O'Korn	2013-14
14.	28	Gerald Landry	1983-86
15.	24	D.C. Nobles	1971-73
t16.	22	Nick Eddy	2001-02
		Delrick Brown	1975-79

3,818

3,809

4. 5,020

5. 4,699

2008

1989

1992

2006

Case Keenum

Case Keenum

Case Keenum

Case Keenum

Case Keenum

Memphis

at UTEP

at Rice

Southern

Southern Miss

Case Keenum

Jimmy Klingler

André Ware

Kevin Kolb

PASSING RECORDS

PASS COMPLETIONS • GAME							
Rk.	No.	Player	Opponent	Date			
1.	56	Case Keenum	at East Carolina	12/5/09			
2.	53	David Piland	vs. Louisiana Tech	9/8/12			
3.	51	Case Keenum	at UTEP	10/3/09			
4.	48	David Klingler	at SMU	10/20/90			
5.	47	Greg Ward Jr.	at Memphis	11/25/16			
6.	46	Jimmy Klingler	Rice	11/28/92			
		Bowl (Fort Worth					
7.	45	Case Keenum	vs. Penn State	1/1/12			
8.	44	Case Keenum	Southern Miss	10/31/09			
t9.	42	Jimmy Klingler	TCU	10/31/92			
		André Ware	at TCU	11/4/89			
t11.	41	Case Keenum	Southern Miss	12/3/11			
		Case Keenum	UTEP	11/22/08			
		David Klingler	at TCU	11/23/91			
		David Klingler	vs. Arizona State	12/1/90			
		David Klingler	Eastern Washington	11/17/90			
		André Ware	at Arizona State	9/23/89			
17.	40	Case Keenum	at Tulsa	11/7/09			
t18	39	Case Keenum	at UAB	11/5/11			
		Case Keenum	at Mississippi State	10/10/09			
		André Ware	Rice	11/26/88			
t21.	38	Case Keenum	Texas Tech	9/26/09			
		Case Keenum	at Colorado State	9/20/08			
t23.	37	Case Keenum	at East Carolina	9/27/08			
		André Ware	Texas Tech	11/25/89			
t25.	36	David Klingler	TCU	11/3/90			
		David Dacus	at Temple	11/14/87			
27.	35	Case Keenum	at Oklahoma State	9/6/08			
28.	34	Case Keenum	vs Air Force	9/13/08			
t29.	33	Case Keenum	at Tulsa	11/25/11			
		Case Keenum	at UCF	11/14/09			
		Case Keenum	at Tulane	10/17/09			
		Case Keenum	Southern	8/30/08			
42.4	22	Jason McKinley	at Memphis	10/21/00			
t34.	32	Greg Ward Jr.	at Navy	10/8/16			
		Greg Ward Jr.	UConn	9/29/16			
		David Piland	UAB	10/13/12			
		David Piland	at Texas Tech	11/27/10			
		Case Keenum	at Oklahoma State	9/12/09			
		Kevin Kolb	at UTEP	9/16/05			
		Kelly Robertson	UAB	11/17/01			
442	21	Jason McKinley	at Rice	9/2/00			
t42.	31	Kyle Allen	Rice	9/16/17			
		Crawford Jones David Piland	at Marshall	11/17/12			
			North Texas	10/6/12			
t46.	30	Jason McKinley Clayton Tune	Army at Memphis	9/16/10 12/12/20			
ι 4 0.	30	D'Eriq King	Texas Tech	9/15/18			
		Greg Ward Jr.	Tulane	9/15/18 11/8/14			
		John O'Korn	at BYU	9/11/14			
		Case Keenum	at BYU SMU	11/19/11			
		Case Keenum	East Carolina	10/8/11			
		Case Keenum	at UTEP	9/29/11			
		Case Keenum David Piland	UCLA Mississippi State	9/3/11			
			Mississippi State	10/9/10			
		Case Keenum	at Rice	11/29/08			
		Jason McKinley	at Cincinnati	10/7/00			

	,,,,,	in intermine) at entreminati	10/1/00
PAS	S COMP	LETIONS • SEASON	
Rk.	No.	Player	Year
1.	492	Case Keenum	2009
2.	428	Case Keenum	2011
3.	397	Case Keenum	2008
4.	374	David Klingler	1990
5.	365	André Ware	1989
6.	319	Greg Ward Jr.	2016
7.	303	Jimmy Klingler	1992
8.	292	Kevin Kolb	2006
9.	278	David Klingler	1991
10.	259	John O'Korn	2013
11.	256	David Piland	2012
12.	254	Kevin Kolb	2005
13.	251	Jason McKinley	2000
14.	245	Chuck Clements	1995
15.	232	Greg Ward Jr.	2015
16.	223	Chuck Clements	1996
17.	220	Kevin Kolb	2003
18.	219	D'Eriq King	2018
19.	218	Jason McKinley	1998
20.	213	Jolly Hartsell	1950
21.	212	André Ware	1988

t29. 56

32.

t33. 54

t36.

t38. 51

t41. 50

52

Nick Eddy

Case Keenum

David Klingler

Case Keenum

Case Keenum

Case Keenum

Jason McKinley

John O'Korn

Case Keenum

Case Keenum

David Piland

Greg Ward Jr.

Jason McKinley

Jason McKinley

Kevin Kolb

D'Eriq King

at Southern Miss

at Colorado State

Southern Miss

at Texas Tech

at East Carolina

at Mississippi State

at UCF

UNLV

at Rice

at LSU

at BYU

UTEP

at Navy

at UTEP

at Memphis

Army

10/21/01

11/14/09

9/29/90

9/20/08

11/29/08

10/31/09

9/9/00

9/11/14

10/10/09

9/15/18

11/22/08

11/3/12

10/8/16

9/16/05

10/10/98

10/21/00

PAS	PASS COMPLETIONS • CAREER						
Rk.	No.	Player		Years			
1.	1,546	Case Keen	um	2007-11			
2.	964	Kevin Kolb)	2003-06			
3.	783	Jason McK	inley	1997-00			
4.	747	Greg Ward		2013-16			
5.	726	David Klin		1988-91			
6.	683	Chuck Cler	nents	1993-96			
7.	660	André War	e	1987-89			
8.	478	David Pila	nd	2010-13			
9.	428	Jimmy Klir	ngler	1991-93			
10.	369	D'Eriq King]	2016-19			
11.	349	John O'Koi	rn	2013-14			
12.	335	Clayton T	une	2018 -			
13.	326	Gerald Lar	ıdry	1983-86			
14.	291	David Daci	us	1987-88			
15.	245	Gary Mulli	ns	1969-71			
16.	233	Nick Eddy		2001-02			
17.	205	Lionel Wils	son	1980-83			
DAC	C ATT	FMDTC CAL	45				
		EMPTS • GAN		Data			
<u>Rk.</u> 1.	Att. 77	Player David Piland	opponent vs. Louisiana Tech	Date 9/8/12			
t2.	77 76	Case Keenum	at UTEP	10/3/09			
lΖ.	/0	David Klingler	at SMU	10/3/09			
4.	75	Case Keenum	at East Carolina	12/5/09			
5.	71	Jimmy Klingler	Rice	11/28/92			
5. t6.	70	David Klingler	Texas Tech	11/30/91			
ιυ.	70	David Klingler	vs. Arizona State	12/1/90			
Ticko	tCity Ro	wl (Fort Worth, 1		12/1/30			
t8.	69	Case Keenum	vs. Penn State	1/1/12			
	- 07	André Ware	at Arizona State	9/23/89			
10.	68	David Klingler	at Baylor	10/6/90			
t11.	67	Greg Ward Jr.	at Memphis	11/25/16			
	07	Case Keenum	Southern Miss	12/3/11			
13.	66	Chuck Clements	Cincinnati	11/13/93			
14	65	Jimmy Klingler	TCU	10/31/92			
t15.	63	André Ware	at TCU	11/23/91			
	05	André Ware	Texas Tech	11/25/89			
17.	62	André Ware	Baylor	10/3/87			
t18.	61	David Piland	at Texas Tech	11/27/10			
		Case Keenum	at Oklahoma State	9/6/08			
		André Ware	at Texas Tech	11/19/88			
t21.	60	David Piland	at UCLA	9/15/12			
		Case Keenum	at Tulsa	11/7/09			
t23.	58	Kelly Robertson	UAB	11/17/01			
		Case Keenum	Texas Tech	9/26/09			
		David Klingler	Eastern Washington	11/17/90			
		David Dacus	at Rice	11/28/87			
t27.	57	David Piland	Mississippi State	10/9/10			
		Case Keenum	vs Air Force	9/13/08			
+20	F.C	ME J. E.J.J.	- t. C th Miss	10/21/01			

PAS	S ATTE	MPTS • SEASON	
Rk.	Att.	Player	Year
1.	700	Case Keenum	2009
2.	643	David Klingler	1990
3.	603	Case Keenum	2011
4.	589	Case Keenum	2008
5.	578	André Ware	1989
6.	504	Jimmy Klingler	1992
7.	498	David Klingler	1991
8.	469	Greg Ward Jr.	2016
9.	448	David Piland	2012
10.	446	John O'Korn	2013
11.	437	Chuck Clements	1995
12.	432	Kevin Kolb	2006
13.	428	Jason McKinley	2000
14.	420	Kevin Kolb	2005
15.	386	Jason McKinley	1998
16.	360	Kevin Kolb	2003
17.	356	André Ware	1988
18.	354	Chuck Clements	1996
19.	353	Kevin Kolb	2004
t20.	345	D'Eriq King	2018
		Greg Ward Jr.	2015
		David Piland	2010
РΔ	S ATTF	MPTS • CAREER	
Rk.	Att.	Player	Years
1	2 229	Case Keenum	2007-11

PAS	SAITE	MPIS • CAKEEK	
Rk.	Att.	Player	Years
1.	2,229	Case Keenum	2007-11
2.	1,565	Kevin Kolb	2003-06
3.	1,385	Jason McKinley	1997-00
4.	1,262	David Klingler	1988-91
5.	1,192	Chuck Clements	1993-96
6.	1,106	Greg Ward Jr.	2013-16
7.	1,074	André Ware	1987-89
8.	833	David Piland	2010-13
9.	754	Jimmy Klingler	1991-93
10.	708	Gerald Landry	1983-86
11.	619	John O'Korn	2013-14
12.	597	D'Eriq King	2016-19
13.	581	Clayton Tune	2018 –
14.	509	Gary Mullins	1969-71
15.	503	David Dacus	1987-88
16.	447	Nick Eddy	2001-02
17.	440	Bo Burris	1964-66
18.	426	Lionel Wilson	1980-83
19.	393	D.C. Nobles	1971-73
20.	352	Danny Davis	1976-78
21.	310	Don Sessions	1959-61
22.	299	Bobby Clatterbuck	1951-53
23.	281	Kyle Postma	2013-17

SEASON REVIEW

COACHING STAFF



PASSING RECORDS

		EFFICIENCY • GAME	•			
Rk.	Eff.	Player	C-A	Yds.	TD	INT
1.	273.73	Gary Mullins	8-16	269	4	0
	242.22	vs. Wyoming (11/22/6		274		
2.	269.23	Case Keenum	24-28	376	6	0
_	24524	vs. Marshall (10/22/11				
3.	265.34	David Piland	20-23	292	5	0
		at Memphis (10/30/10				
4.	261.65	Bo Burris	8-16	246	4	0
_	24224	vs. Tampa (10/29/66)	24.27			
5.	260.96	Case Keenum	24-37	534	9	1
_	254.5	vs. Rice (10/27/11)	22.25	240		
6.	256.45	David Dacus	20-25	368	4	0
_		vs. Tulsa (10/15/88)				
7.	253.41	Greg Ward Jr.	17-21	274	4	0
	252.42	vs. Rice (10/13/07)		240		
8.	253.40	Blake Joseph	11-18	318	3	1
		vs. Rice (10/13/07)	45.04			
9.	250.57	D'Eriq King	15-21	330	3	0
		vs. ECU (11/4/17)				
10.	250.26	Dick Woodall	11-17	266	4	2
		vs. Wake Forest (9/29/				
11.	238.71	Case Keenum	17-22	274	5	2
		vs. Texas State (9/4/10				
12.	236.92	John O'Korn	24-30	364	5	0
		at Rutgers (10/26/13)				
13.	236.47	Chuck Clements	18-24	328	4	1
		vs. Memphis (10/12/96				
14.	224.08	D'Eriq King	17-24	320	3	0
		vs. Rice (9/1/18)				
15.	221.19	Case Keenum	23-30	359	4	0
		vs. Northwestern State				
16.	216.04	Kevin Kolb	21-28	313	4	0
		vs. Oklahoma State (9/				
17.	211.39	D.C. Nobles	15-19	221	2	0
	242.24	vs. New Mexico (11/18		2.40		
18.	213.31	Gerald Landry	17-26	340	3	0
	24224	vs. Texas Tech (11/19/8				
19.	210.31	André Ware	25-41	517	6	1
20	200.64	vs. SMU (10/21/89)	24.27	102		
20.	209.64	Case Keenum	24-37	402	6	0
T		vs. Tulsa (11/15/08)				
	-	owl (Orlando, Fla.)	11 17	100	,	1
21.	209.51	Billy Roland	11-17	199	3	1
22	200.22	vs. Miami (Ohio) (12/2		F73	11	
22.	209.22	David Klingler	41-58	572	11	2
22	207.66	vs. Eastern Washingtor			_	
23.	207.66	Bo Burris	9-19	284	2	0
24	207.46	vs. Mississippi (11/6/6		221	_	
24.	207.46	Kevin Kolb	20-29	321	4	0
25	207.24	vs. Mississippi State (9,		415	_	
25.	207.24	Case Keenum	29-34	415	2	0
26	207.02	vs. Georgia State (9/24		256	_	
26.	207.02	David Husmann	12-20	256	3	1
27	20414	vs. Tulsa (11/29/75)	22.20	225	_	
27.	204.14	Case Keeum	22-29	325	3	0
20	202.00	at Tulane (11/10/11)	20.20	405	-	
28.	203.90	Case Keenum	29-39	405	5	0
20	202.20	vs. Memphis (11/21/09		242		
29.	202.29	Greg Ward Jr.	16-18	243	0	0
20	201.20	vs. SMU (10/8/15)	17 22	244	٦	
30.	201.20	Kevin Kolb	17-22	246	2	0
21	201.02	vs. Rice (8/30/03)	10 7/	266	2	1
31.	201.02	Nick Eddy	18-24	266	3	ı
		vs. Army (10/19/02)				

SING	EFFICIENCY	SEASO	N (min	.100	att.)	
Eff.	Player	C-A	Yds.	TD	INT	Year
174.0	Case Keenum	428-603	5,631	48	5	2011
167.0	D'Eriq King	219-345	2,982	36	6	2018
162.7	Kevin Kolb	292-432	3,809	30	4	2006
160.7	Kyle Postma	111-167	1,125	5	6	2017
159.9	Case Keenum	397-589	5,020	44	11	2008
154.8	Case Keenum	492-700	5,671	44	15	2009
154.6	Greg Ward Jr.	177-264	2,010	12	7	2014
153.8	Kevin Kolb	220-360	3,131	25	6	2003
152.5	André Ware	365-578	4,699	46	15	1989
150.3	Blake Joseph	100-155	1,324	9	4	2007
148.9	Greg Ward Jr.	232-345	2,828	17	6	2015
147.6	Case Keenum	187-273	2,259	14	10	2007
146.8	David Klingler	374-654	5,140	54	20	1990
144.8	David Klingler	68-114	865	8	1	1989
142.0	Dick Woodall	65-132	1,224	12	10	1967
141.7	Greg Ward Jr.	319-469	3,557	22	13	2016
141.4	Clayton Tune	106-179	1,533	11	9	2019
141.1	Gary Mullins	83-166	1,433	13	6	1969
140.2	Gary Mullins	94-189	1,616	14	9	1971
138.9	Crawford Jones	76-131	972	11	6	2012
137.6	Jimmy Klingler	303-504	3,818	32	18	1992
137.4	David Piland	201-345	2,641	24	14	2010
137.4	André Ware	212-356	2,507	25	8	1988
135.9	John O'Korn	90-173	951	6	8	2014
134.9	David Dacus	123-212	1,597	13	7	1988
	Eff. 174.0 167.0 162.7 159.9 154.8 154.6 153.8 152.5 148.9 147.6 146.8 144.8 142.0 138.9 137.6 137.4 137.4 135.9	Fire Nayer 174.0 Case Keenum 167.0 D'Eriq King 162.7 Kyle Postma 159.9 Case Keenum 154.6 Greg Ward Jr. 153.8 Kevin Kolb 152.5 André Ware 154.6 Greg Ward Jr. 153.8 Blake Joseph 148.9 Greg Ward Jr. 147.6 Case Keenum 146.8 David Klingler 142.0 Dick Woodall 141.7 Greg Ward Jr. 141.4 Clayton Tune 141.1 Gary Mullins 140.2 Gary Mullins 130.4 David Piland 137.4 David Piland 137.4 David Piland 137.4 David Piland 137.4 André Ware 135.9 John O'Korn	Eff. Player C-A 174.0 Case Keenum 428-603 162.7 Kevin Kolb 292-432 160.7 Kyle Postma 111-167 159.9 Case Keenum 397-589 154.6 Greg Ward Jr. 177-264 153.8 Kevin Kolb 20-360 152.5 André Ware 365-578 150.3 Blake Joseph 100-155 148.9 Greg Ward Jr. 232-345 147.6 Greg Ward Jr. 232-345 144.8 David Klingler 374-654 144.8 David Klingler 65-132 144.1 Greg Ward Jr. 319-469 141.7 Greg Ward Jr. 319-469 141.1 Greg Ward Jr. 319-469 141.2 Dick Woodall 65-132 141.7 Greg Ward Jr. 319-469 141.1 Greg Ward Jr. 319-469 141.2 Greg Ward Jr. 319-469 141.1 Greg Ward Jr. 319-469	Eff. Player C-A Vds. 174.0 Case Keenum 428-603 5,631 167.0 D'Eriq King 292-432 3,809 160.7 Kyle Postma 111-167 3,00 159.9 Case Keenum 397-589 5,020 154.6 Greg Ward Jr. 177-264 2,010 153.8 Kevin Kolb 20-360 3,131 152.5 André Ware 365-578 4,699 153.3 Blake Joseph 100-155 4,899 144.9 Greg Ward Jr. 23-345 2,828 145.6 Greg Ward Jr. 23-345 2,828 144.8 Greg Ward Jr. 23-345 2,828 144.8 David Klingler 48-54 5,140 144.8 David Klingler 65-132 1,254 142.0 Dick Woodall 65-132 1,254 141.7 Greg Ward Jr. 319-469 1,533 141.7 Greg Ward Jr. 131-469 1,533 14	Eff. Player C-A Yds. TD 174.0 Case Keenum 428-603 5,631 48 167.0 D'Eriq King 219-345 2,982 36 162.7 Kyle Postma 111-167 1,125 3 159.9 Case Keenum 397-589 5,020 44 154.6 Gase Keenum 492-700 5,671 44 154.6 Greg Ward Jr. 177-264 2,010 12 153.8 Kevin Kolb 220-360 3,131 25 152.5 André Ware 365-578 4,699 46 155.3 Blake Joseph 100-155 1,324 9 148.9 Greg Ward Jr. 232-345 2,828 17 144.6 Case Keenum 187-273 2,259 14 144.8 David Klingler 374-654 5,140 54 144.8 David Klingler 68-114 865 8 142.0 Dick Woodall 65-132 1,224 <td>174.0 Case Keenum 428-603 5,631 48 5 167.0 D'Eriq King 219-345 2,982 36 6 162.7 Kevin Kolb 292-432 3,809 30 4 160.7 Kyle Postma 111-167 1,125 5 6 159.9 Case Keenum 397-589 5,020 44 15 154.8 Case Keenum 492-700 5,671 44 15 154.6 Greg Ward Jr. 177-264 2,010 12 7 153.8 Kevin Kolb 220-360 3,131 25 6 152.5 André Ware 365-578 4,699 46 15 150.3 Blake Joseph 100-155 1,324 9 4 148.9 Greg Ward Jr. 232-345 2,828 17 6 147.6 Case Keenum 187-273 2,259 14 10 146.8 David Kliingler 68-114 865 8 1<!--</td--></td>	174.0 Case Keenum 428-603 5,631 48 5 167.0 D'Eriq King 219-345 2,982 36 6 162.7 Kevin Kolb 292-432 3,809 30 4 160.7 Kyle Postma 111-167 1,125 5 6 159.9 Case Keenum 397-589 5,020 44 15 154.8 Case Keenum 492-700 5,671 44 15 154.6 Greg Ward Jr. 177-264 2,010 12 7 153.8 Kevin Kolb 220-360 3,131 25 6 152.5 André Ware 365-578 4,699 46 15 150.3 Blake Joseph 100-155 1,324 9 4 148.9 Greg Ward Jr. 232-345 2,828 17 6 147.6 Case Keenum 187-273 2,259 14 10 146.8 David Kliingler 68-114 865 8 1 </td

PA	PASSING EFFICIENCY • CAREER (min. 200 att.)						
Rk.	Eff.	Player	C-A	Yds.	TD	INT	Years
1.	160.6	Case Keenum	1,546-2,229	19,217	155	46	2007-11
2.	155.4	D'Eriq King	369-597-10	4,925	50	10	2016-19
3.	145.2	Kevin Kolb	964-1,565	12,964	85	31	2003-06
4.	144.5	Greg Ward Jr.	747-1,106	8,705	89	26	2013-16
5	144.2	Delrick Brown	84-208	1,921	22	9	1975-79
6.	143.4	André Ware	660-1,074	8,202	75	28	1987-89
7.	138.1	David Klingler	726-1,262	9,430	91	38	1988-91
8.	133.0	Clayton Tune	335-581	4,376	34	21	2018 -
9.	132.3	Dick Woodall	106-219	1,836	15	10	1965-67
10.	130.7	Gary Mullins	245-509	4,095	37	24	1969-71
11.	125.8	David Piland	478-833	5,790	41	26	2010-13
12.	124.6	Jimmy Klingler	428-754	5,243	39	29	1991-93
13.	123.9	John O'Korn	349-619	4,068	34	18	2013-14
14.	122.4	David Dacus	291-503	3,446	21	17	1987-88
15.	122.1	Danny Davis	174-352	2,702	22	17	1976-78
16.	121.6	Kyle Postma	183-281	1,788	8	9	2013-17
17.	116.3	Ken Bailey	120-264	2,042	18	22	1967-69
18.	116.0	Kelly Robertson	149-267	1,704	9	6	2001
19.	115.6	D.C. Nobles	180-393	2,706	24	16	1971-73
20.	114.6	Nick Eddy	233-447	3,077	22	26	200102
21.	113.4	Jason McKinley	783-1,385	8,694	46	47	1996-00
22.	113.0	Billy Roland	114-222	1,396	12	10	1960-62
23.	112.8	Chuck Clements	683-1,192	7,112	43	39	1993-96
24.	109.2	Jack Skog	137-259	1,631	13	17	1962-64
25.	105.8	Lionel Wilson	205-326	3,049	15	30	1980-83
26.	102.2	Gerald Landry	326-708	4,512	28	37	1983-86

700-YARD PASSING GAMES • SEASON

Rk.	No.	Player	Years	
1.	1	David Klingler	1990	

700-YARD PASSING GAMES • CAREER

1.	1	David Klingler	1989-91	
600	_VA D	D DACCING	GAMES - SEASON	

DI N. DI----

Rk.	No.	Player	Years	
t1.	1	Jimmy Klingler	1992	
		David Klingler	1990	

600-YARD PASSING GAMES • CAREER

Rk.	No.	Player	Years	
1.	2	David Klingler	1989-91	
2.	1	Jimmy Klingler	1991-93	

Rk. N	o. Playe	r Date
1.	3 David	Klingler Nov. 17, 1990 – Sept. 12, 199

500-YARD PASSING GAMES • SEASON

Rk.	No.	Player	Years	
1.	4	Case Keenum	2009	
t2.	3	David Klingler	1990	
		André Ware	1989	
t4.	2	Case Keenum	2011	
		David Klingler	1991	
t6.	1	David Piland	2012	
		limmy Klinglar	1002	

500-YARD PASSING GAMES • CAREER

Rk.	No.	Player	Years	
1.	6	Case Keenum	2007-11	
2.	5	David Klingler	1989-91	
3.	3	André Ware	1987-89	
t4.	1	David Piland	2010-13	
		Jimmy Klingler	1991-93	

400-YARD PASSING GAMES • CONSECUTIVE

Rk.	No.	Player	Dates
t1.	4	Case Keenum	Sept. 26 — Nov. 7, 2009
		David Klingler	Sept. 8 – Oct. 3, 1990
		André Ware	Nov. 4 – Dec. 3, 1989
	2	D'Eriq King	Oct. 20, 2018 – Oct. 27, 2018

400-YARD PASSING GAMES • SEASON

Rk.	No.	Player	Years
1.	9	David Klingler	1990
2.	8	André Ware	1989
t3.	7	Case Keenum	2011
		Case Keenum	2009
5.	5	Case Keenum	2008
t6.	4	Jimmy Klingler	1992
		David Klingler	1991
8.	3	D'Eriq King	2018
9.	2	David Piland	2010
10.	1	Clayton Tune	2019
		Greg Ward Jr.	2016
		David Piland	2012
		Kevin Kolb	2003
		Chuck Clements	1995
		André Ware	1988
		André Ware	1987
		David Dacus	1987

400-YARD PASSING GAMES – CAREER

Rk.	No.	Player	Years	
1.	19	Case Keenum	2007-11	
2.	13	David Klingler	1989-91	
3.	10	André Ware	1987-89	
4.	4	Jimmy Klingler	1991-93	
5.	3	D'Eriq King	2016 —	
		David Piland	2010-13	
t7.	1	Clayton Tune	2018 –	
		Greg Ward Jr.	2013-16	
		Kevin Kolb	2003-06	
		Chuck Clements	1993-96	
		David Dacus	1987-88	

PASSING RECORDS

300	-YAR	D PASSING (IAMES • CONSECUTIVE
Rk.	No.	Player	D

Rk.	No.	Player	Dates
1.	14	Case Keenum	Sept. 3, 2011 – Jan. 2, 2012
2.	12	Case Keenum	Aug. 30 — Dec. 31, 2008
3.	8	David Klingler	Sept. 8 — Nov. 10, 1990
4.	7	Case Keenum	Oct. 24 – Dec. 6, 2009
t5.	6	Jimmy Klingler	Oct. 24 – Nov. 29, 1992
		André Ware	Oct. 21, 1989 – Dec. 3, 1989
7.	5	Case Keenum	Sept. 5 – Oct. 17, 2009
t8.	4	Clayton Tune	Nov. 30, 2019 – Oct. 30, 2020
		André Ware	Sept. 2 – Oct. 14, 1989
t10.	3	David Piland	Sept. 29 – Oct. 18, 2012
		Jason McKinley	Sept. 2 – Sept. 23, 2000
		David Klingler	Nov. 17, 1990 – Sept. 12, 1991
t13.	2	D'Eriq King	Oct. 20, 2018 – Oct. 27, 2018
		Greg Ward Jr.	Sept. 29 – Oct. 8, 2016
		Greg Ward Jr.	Sept. 3-10, 2016
		John O'Korn	Oct. 19 – Oct. 31, 2013
		Crawford Jones	Nov. 7 – Nov. 25, 2012
		David Piland	Nov. 20 – Nov. 28, 2010
		Kevin Kolb	0ct. 7 – 0ct. 21, 2006
		Kevin Kolb	Nov. 5 — Nov. 19, 2005
		Jason McKinley	Sept. 30 — Oct. 21, 2000
		David Klingler	Sept. 21 – Oct. 12, 1991
		André Ware	Nov. 19 – Dec. 25, 1988
		David Dacus	Nov. 28, 1987 — Sept. 17, 1988

300-YARD PASSING GAMES • SEASON

		PASSING GAMES • S	
Rk.	No.	Player	Years
1.	14	Case Keenum	2011
t2. 12		Case Keenum	2009
		Case Keenum	2008
t4.	10	David Klingler	1990
		André Ware	1989
6.	8	Jimmy Klingler	1992
t7.	6	Kevin Kolb	2006
		David Klingler	1991
t9.	5	D'Eriq King	2018
		Greg Ward Jr.	2016
		David Piland	2012
		Kevin Kolb	2005
		Jason McKinley	2000
t14.	4	David Piland	2010
		Kevin Kolb	2003
t16.	3	Clayton Tune	2020
		John O'Korn	2013
		André Ware	1988
t19.	2	Clayton Tune	2019
		Greg Ward Jr.	2014
		Crawford Jones	2012
		Kevin Kolb	2004
		Kelly Robertson	2001
		Jason McKinley	1998
		Jason McKinley	1997
		Chuck Clements	1996
		David Dacus	1988
		David Dacus	1987
t29.	1	Greg Ward Jr.	2015
		Case Keenum	2007
		Blake Joseph	2007
		Nick Eddy	2002
		Nick Eddy	2001
		Chuck Clements	1995
		Chuck Clements	1994
		Chuck Clements	1993
		Jimmy Klingler	1993
		Donald Douglas	1991
		André Ware	1987
		Ed Powers	1987
		Gerald Landry	1985
		Gerald Landry	1983

300-YARD PASSING GAMES • CAREER

Rk.	No.	Player	Years
1.	39	Case Keenum	2007-11
2.	17	Kevin Kolb	2003-06
3.	16	David Klingler	1989-91
4.	14	André Ware	1987-89
t5.	9	David Piland	2010-13
		Jason McKinley	1997-00
		Jimmy Klingler	1991-93
8.	8	Greg Ward Jr.	2013-16
9.	6	D'Eriq King	2016-19
10.	5	Clayton Tune	2018 –
		Chuck Clements	1993-96
12.	4	David Dacus	1987-88
13.	3	John O'Korn	2013-14
t14.	2	Crawford Jones	2010-12
		Nick Eddy	2001-02
		Kelly Robertson	2001
		Gerald Landry	1983-86
t18.	1	Kyle Postma	2013-17
		Kyle Allen	2017
		Blake Joseph	2006-08
		Donald Douglas	1991-93
		Ed Powers	1987

STARTS • QUARTERBACKS • CAREER Rk. No. Player

m.	110.	i iayei	icais
1.	51	Case Keenum	2006-11
2.	50	Kevin Kolb 2003-	
3.	44	Jason McKinley	1997-00
4.	33	Greg Ward Jr.	2013-16
5.	31	Chuck Clements	1993-96
6.	30	Gary Mullins	1969-71
7.	26	Danny Davis	1976-78
t8.	25	Gerald Landry	1983-85
		Bo Burris	1964-66
10.	23	Lionel Wilson	1981-83
	23	D.C. Nobles	1972-73
12.	20	David Piland	2010-14
	20	David Klingler	1990-91
	20	André Ware	1987-89
*	17	Clayton Tune	2018 –

VICTORIES • QUARTERBACKS • CAREER

Rk.	No.	Player	Lost	Ties	Pct.	Years
1.	37	Case Keenum	14	0	.725	2006-11
2.	27	Greg Ward Jr.	6	0	.818	2013-16
3.	26	Kevin Kolb	24	0	.520	2003-06
4.	25	Gary Mullins	5	0	.833	1969-71
5.	20	Danny Davis	6	0	.769	1976-78
6.	17	D.C.Nobles	5	1	.761	1972-73
7.	16	Jason McKinley	28	0	.364	1997-00
t8.	14	André Ware	6	0	.700	1987-89
		Delrick Brown	5	0	.737	1977, 79
t10.	13	Gerald Landry	12	0	.520	1983-85
		Lionel Wilson	8	2	.609	1981-83
		Bo Burris	10	2	.560	1964-66
13.	12	David Klingler	8	0	.600	1990-91

WINNING PERCENTAGE • QUARTERBACKS • CAREER

(min	. 10 sta	ırts)				
Rk.	Pct.	Player	Wins	Losses	Ties.	Years
1.	.833	Gary Mullins	25	5	0	1969-71
2.	.818	Greg Ward Jr.	27	6	0	2013-16
3.	.769	Danny Davis	20	6	0	1976-78
4.	.761	D.C. Nobles	17	5	1	1972-73
5.	.737	Delrick Brown	14	5	0	1977, 79
6.	.725	Case Keenum	37	14	0	2006-11
7.	.700	André Ware	14	6	0	1987-89
	.700	Dick Woodall	7	3	0	1966
9.	.654	David Dacus	8	4	1	1987-88
10.	.609	Lionel Wilson	13	8	2	1981-83
t11.	.600	David Klingler	12	8	0	1990-91
	.600	Billy Roland	9	6	0	1961-62
13.	.583	Ken Bailey	6	4	2	1968-69
14.	.579	D'Eriq King	11	8	0	2016-19
15.	.560	Bo Burris	13	10	2	1964-66
16.	.545	Lonnie Holland	6	5	1	1958-59
17.	.542	Don Sessions	6	5	1	1959-61
t18.	.520	Kevin Kolb	26	24	0	2003-06
	.520	Gerald Landry	13	12	0	1983-85

WINNING PERCENTAGE • QUARTERBACKS • SEASON (min. 10 starts)

(11111)	(IIIII. 10 starts)					
Rk.	Pct.	Player	Wins	Losses	Ties.	Years
1.	1.000	Greg Ward Jr.	13	0	0	2015
2.	.929	Case Keenum	13	1	0	2011
3.	.917	D.C. Nobles	11	1	0	1973
4.	.909	David Klingler	10	1	0	1990
5.	.900	Delrick Brown	9	1	0	1979
6.	.833	Danny Davis	10	2	0	1976
7.	.818	André Ware	9	2	0	1989
8.	.800	Bo Burris	8	2	0	1966
t9.	.750	Danny Davis	9	3	0	1978
		Gary Mullins	9	3	0	1971
11.	.727	D'Eriq King	8	3	0	2018
t12.	.714	Case Keenum	10	4	0	2009
		Kevin Kolb	10	4	0	2006
14.	.667	Greg Ward Jr.	8	4	0	.667
15.	.650	Lionel Wilson	6	3	1	1981
t16.	.636	Jason McKinley	7	4	0	1999
	.636	Gerald Landry	7	4	0	1984
18.	.615	Case Keenum	8	5	0	2008
19.	.591	D.C. Nobles	6	4	1	1972
20.	.583	Chuck Clements	7	5	0	1996

5,000-YARD SEASONS • CAREER

Vears

Rk.	No.	Player	Years
1.	3	Case Keenum	2006-11
2	2	David Klingler	1990-91

4.000-YARD SEASONS • CAREER

Rk.	No.	Plaver	Years	
1.	3	Case Keenum	2006-11	
2.	2	David Klingler	1990-91	
3.	1	André Ware	1987-89	

3,000-YARD SEASONS · CAREER

l	Rk.	No.	Player	Years	
	t1.	3	Case Keenum	2006-11	
			Kevin Kolb	2003-06	
	3.	2	David Klingler	1990-91	
	t4.	1	Greg Ward Jr.	2013-16	
			John O'Korn	2013-14	
			Jimmy Klingler	1991-93	
			André Ware	1987-89	
ı					

2,000-YARD SEASONS • CAREER

	Rk.	No.	Player	Years
	t1.	4	Case Keenum	2006-11
			Kevin Kolb	2003-06
	3.	3	Greg Ward Jr.	2013-16
	t4.	2	David Klingler	1990-91
			André Ware	1987-89
			David Piland	2010-13
			Jason McKinley	1997-00
			Chuck Clements	1993-96
	t9.	1	Clayton Tune	2018 –
			D'Eriq King	2016-19
			John O'Korn	2013-14
			Nick Eddy	2001-02
			Jimmy Klingler	1991-93
1				

COACHING STAFF



300-YARD PASSING GAMES

2021 SEASON

		GAMES (1)	641	TD .	0	D-4-
Rk. Tokyo	Yds. Dome (C-A-I	TDs	Opponent	Date
1.	716	Dåvid Klingler	41-70-1	7	vs. Arizona State	12/1/90
		GAMES (2)				
2.	613	Jimmy Klingler	46-71-1	7	Rice	11/28/92
		GAMES (16)				0.10.14.0
<u>3.</u>	580 572	David Piland David Klingler	53-77-0 41-58-2	<u>4</u> 11	Louisiana Tech Eastern Washington	9/8/12
5.	563	David Klingler	41-58-2 36-53-4	7	TCU	11/17/90 11/3/90
6. 7.	559 536	Case Keenum Case Keenum	44-54-1 51-76-0	5 5	Southern Miss at UTEP	10/31/09
8.	534	Case Keenum	24-37-1	9	Rice	10/3/09 10/27/11
9.	533 City Ro	David Klingler vl (Fort Worth, Tex o	41-70-2	6	Texas Tech	11/30/91
10.	532	Case Keenum	45-69-0	3	vs. Penn State	1/1/12
Confe 11.	rence U : 527	SA Championship (C Case Keenum	Greenville, I 56-75-3	v.c.) 5	at East Carolina	12/5/09
12.	524	Case Keenum	40-60-0	3	at Tulsa	11/7/09
13. 14.	517 514	André Ware André Ware	25-41-1	6	SMU Baylor	10/21/89
15.	510	David Klingler	33-53-1 36-57-0	9	Loúisiana Tech	10/7/89 8/31/91
16.	503	André Ware	41-69-4	2	at Arizona State	9/23/89
		GAMES (57)			_	
17. 18.	494 488	Case Keenum Jimmy Klingler	30-54-1 28-57-1	<u>5</u> 3	at Rice Texas A&M	11/29/08
19	487	Greg Ward Jr.	46-67-1	4	at Memphis	11/12/92 11/25/16
20.	480 477	Case Keenum	41-51-0	3	UTEP	11/22/08 11/4/89
21. 22. t23.	477	André Ware André Ware	42-63-0 37-63-2	6 4	at TCU Texas Tech	11/25/89
t23.	471	Case Keenum	30-46-0	2	at UTEP	9/29/11
25.	467	André Ware David Piland	39-53-0 28-47-1	1 4	Rice at Southern Miss	9/24/88 11/20/10
26.	464	Jimmy Klingler	24-49-3	5	at Texas	10/24/92
27. 28.	461 460	David Klingler David Klingler	48-76-1 35-57-3	<u>5</u>	at SMU Baylor	10/20/90 11/5/91
29.	458	Case Keenum	26-41-0	5	at North Texas	9/10/11
t30.	457	Case Keenum David Klingler	33-46-0 34-51-3	5 7	at Tulsa Arkansas	11/25/11 10/27/90
32.	454	David Klingler	34-56-2	2	Rice	9/29/90
33. 34.	450 441	David Dacus David Piland	34-58-2 32-61-3	2	at Rice at Texas Tech	11/28/87 11/27/10
t35.	435	Case Keenum	38-58-1	1	Texas Tech	9/26/09
t37.	434	David Klingler Case Keenum	29-54-0 39-52-2	<u>5</u> 4	at Texas Tech	9/13/90 10/10/09
	434	Kevin Kolb	17-36-0	4	at Mississippi State TCU	10/10/09
39 . 40.	431 429	D'Erig King	30-51-1	5 4	at Texas Tech	9/15/18 11/23/91
40. t41.	429	David Klingler David Klingler	30-63-1 30-54-1	5	at TCU UNLV	9/8/90
42	419	D'Eriq King	28-40-2	5	#21/20 USF	10/27/18 9/24/11
43. t44.	415 413	Case Keenum D'Erig King	29-34-0 25-38-0	2	Georgia State at Navy	10/20/18
AC	413 412	André Ware	30-45-0 33-57-1	7	Templé	9/30/89 11/21/92
46. 47.	412	Jimmy Klingler André Ware	33-57-1 29-47-2	2	at Texas Tech Texas	11/21/92
t48.	407	Clayton Tune	18-33-1	2	SMU	10/24/19
t50.	405	Case Keenum Case Keenum	39-44-0 29-39-0	<u>2</u> 5	at UAB Memphis	11/5/11 11/21/09
		David Klingler	35-68-0	2	at Baylor	10/6/90
t52.	404	Case Keenum André Ware	28-36-1 31-62-3	2 1	at SMU Baylor	10/18/08 10/3/87
54.	402	Case Keenum	24-37-0	6	Tulsa	11/15/08
t55.	401	Case Keenum Chuck Clements	37-45-1 35-48-2	3	at East Carolina at TCU	9/27/08
57.	400	André Ware	36-51-1	2	at Rice	10/7/95 12/2/89
300-	.VADD	GAMES (159)				
58. 59.	395 393	David Klingler	27-37-2	5	at Rice	11/16/91
59.	393 392	Clayton Tune	27-37-2 23-35-4	4	Navy	11/30/19
t60.	372	Case Keenum Jimmy Klingler	33-43-0 42-65-5	4	Southern TCU	8/30/08 10/31/92
<u>62.</u>	390	André Ware	42-65-5 30-48-1	5	at UNLV	9/2/89
63. 64.	389 388	Greg Ward Jr. Gerald Landry	32-38-0 23-43-3	3	UConn at Arkansas	9/29/16 10/26/85
65.	387	Case Keenum	35-61-0	4	at Oklahoma State	9/6/08
Autoz t66.	one Lib. 386	erty Bowl (Memphi Kevin Kolb	s, Tenn.) 26-39-1	3	vs. South Carolina	12/29/06
		Kevin Kolb	25-44-0	1	Memphis	10/15/05
t68.	385	Case Keenum Jimmy Klingler	37-54-3 34-52-2	3	at Colorado State at SMU	9/20/08 11/7/92
70.	384	Case Keenum	29-40-1	4	Tulane	11/8/08
71. t72.	377 376	Case Keenum Case Keenum	33-56-1 24-28-0	3 6	at UCF Marshall	11/14/09 10/22/11
1/2.	3/0	Jason McKinley	24-28-0 25-42-1	5	at Cincinnati	11/14/98
75	275	David Dacus ´ Kevin Kolb	36-50-1 29-44-1	3	at Temple	11/14/87
75. Confe		KEVIN KOID SA Championship (I	Robertson S		Louisville n, Houston)	11/20/04
76. 77.	373 371	Case Keenum	41-67-2	2	Southern Miss	12/3/11 10/17/09
t78.	368	Case Keenum Crawford Jones	33-46-0 25-46-3	2	at Tulane Tulane	11/24/12
חפ	ום וכו	NISTON FOOT	TRAII M	IENT/	I CLITNE	

See	:80.	367	David Dacus Kevin Kolb	20-25-0 24-31-0	4	Tulsa Louisiana-Lafayette	10/15/88 10/7/06
18.2 366 Gase Keenum 24-61 3 at #5/6 Oklahoma State 9/12/C	.00.	307					10/6/01
Ed Powers	32.	366			3		9/12/09
Ed Powers				24-30-0			10/26/13
16. 36.3 John O'Korn 29-45-3 3 vs. BYU 10/19/18 36.1 David Piland 32-44-0 UAB 10/13/18 36.1 David Piland 32-44-0 UAB 10/13/18 36.1 David Piland 32-44-1 2 vs. Rice 9/29/19 90. 36.0 Greg Ward Ir 27-45-1 2 at Cincinnati 12/67 36.1 David Piland 26-43-1 2 vs. Rice 9/29/19 90. 36.0 Greg Ward Ir 27-45-1 2 at Cincinnati 12/67 36.1 Sae Keenum 24-36-0 UAB 10/18/8 92. 35.9 Greg Ward Ir 32-50-2 3 at Navy 10/87 41. 35.8 Mick Eddy 25-49-7 2 USF 11/23/8 43. 35.6 David Piland 22-53-2 2 at LSU 11/23/8 43. 35.6 David Rinley 29-33-2 2 at LSU 97/900 49. 35.2 David Kilnigler 24-51-2 1 Eras A&M 10/13/8 40. 35.1 Case Keenum 25-40-2 3 at Louisiana Eech 97/17 50. 35.1 Case Keenum 25-40-2 3 at Louisiana Eech 97/17 50. 35.1 Case Keenum 25-40-2 3 at Louisiana Eech 97/17 50. 34.8 Andre Ware 35-61-1 at Leas Eech 11/19/8 50. 34.9 Jason McKinley 32-47-1 2 at Rice 97/20 50. 34.0 Gerald Landry 17-6-0 3 Eras Eech 11/19/8 50. 33.9 Asson McKinley 22-38-0 at Southern Miss 107/70 50. 33.9 Jason McKinley 22-38-0 at Southern Miss 107/70 50. 33.9 Jason McKinley 22-38-0 at Southern Miss 10/17/8 50. 33.9 Asson McKinley 22-38-0 at Southern Miss 10/18/8 50. 33.9 Kewin Kollo 9-34-2 at Lawari 17/8/8 50. 33.9 Gerg Ward Ir. 30-45-2 at Lawari 17/8/8 50. 33.9 Case Keenum 23-38-0 at Southern Miss 10/17/8 50. 33.9 Case Keenum 23-38-0 at Southern Miss 10/18/8 50. 34.0 Case Keenum 23-38-0 at Southern Miss 10/18/8 50. 35.0 Case Keenum 23-38-0 at Louisiana Eech 11/18/8 50. 35.0 Case Keenum 23-30-1 at Cincinnati 10/18/8 50. 35.0 Case Keenum 23-30-1 at Cincinnati 10/18/8 50. 35.0 Case Keenum 23-30-1 at Marshall 1			Kelly Robertson	20-33-1		Texas	9/22/01
87. 362 David Piland 32-44-0 to JAB (10713) Case Keenum 34-57-1 4 vs. Air Force 97.39, 99. 361 David Piland 26-43-1 2 vs. Rice 97.29, 99. 360 Gerg Ward Jr. 27-45-1 2 at Cincinnati 12/67, 28-8, 29. 359 Greg Ward Jr. 32-50-2 at Nary 10/87, 28-8, 29-9, 39. 361 David Piland 22-31-1 4 Northwestern State 97.56, 355 David Piland 22-51-1 4 Rorthwestern State 97.57, 352 David Piland 22-51-1 4 Rorthwestern State 97.76, 352 David Ringler 24-51-2 1 exas ASM 10/87, 352 David Ringler 32-47-1 2 at Rice 97.77, 352 David Ringler 26-42-0 2 at Louisville 10/25/7, 353 David Ringler 26-42-0 2 at Louisville 10/25/7, 353 David Ringler 26-42-0 2 at Louisville 10/25/7, 354 David Ringler 26-42-0 2 Exas David Ringler 27-42-2 2 Exas David						at Wyoming	10/17/87
Case Keenum 34-57-1 4 vs. Air Force 9/13/0 93 61 David Piland 26-43-1 2 vs. Rice 9/29/9 90. 360 Greg Ward Jr. 27-45-1 2 at Cincinnati 12/67 Case Keenum 24-36-0 2 UAB 10/87 92. 359 Greg Ward Jr. 32-50-2 3 at Navy 10/87 93 Ason McKinley 25-49-7 2 USF 11/25/7 94 358 Mick Eddy 25-49-7 2 USF 11/25/7 95 356 David Piland 22-51-1 4 at East Carolina 11/37/1 97 352 David Rilnigler 24-51-2 1 lexas A&M 10/13/5 97 351 Case Keenum 25-40-2 3 at Louisiana Tech 9/17/7 90 351 Case Keenum 25-40-2 3 at Louisiana Tech 9/17/7 91 351 Case Keenum 25-40-2 3 at Louisiana Tech 9/17/7 91 349 Jason McKinley 32-47-1 2 at Rice 9/2/6 92 348 André Ware 35-60-1 at Southern Miss 10/7/6 93 345 Kevin Kollb 19-36-0 1 at Southern Miss 10/7/6 94 342 Jason McKinley 26-42-0 2 at Louisville 10/25/5 95 340 Gerald Landry 17-26-0 3 lexas Tech 11/19/8 96 333 Jason McKinley 22-38-0 2 at Southern Miss 10/7/6 96 339 Keyin Kollb 22-38-0 2 at Southern Miss 10/7/6 97 338 Jason McKinley 28-47-0 2 SMU 9/36/7 98 356 Greg Ward Jr. 30-44-2 4 UCF 11/5/7 97 338 Jason McKinley 23-40-2 2 At Louisville 10/25/5 98 340 Gerald Landry 17-26-0 3 lexas Tech 11/7/9 98 340 Gerald Landry 17-26-0 3 lexas Tech 11/7/9 99 340 Gerald Landry 17-26-0 3 lexas Tech 11/7/9 90 335 Gase Keenum 23-38-0 4 st Illinois 10/7/9 100 335 Gase Keenum 23-38-0 4 st Illinois 10/7/9 101 335 Gase Keenum 23-38-0 4 st Illinois 10/7/9 102 336 Gase Keenum 23-38-0 4 st Illinois 10/7/9 103 337 Gase Keenum 23-38-0 5 st UTEP 9/16/7 104 342 Jason McKinley 24-32-2 4 st UTEP 9/16/7 105 340 Gase Keenum 23-38-0 5 st UTEP 9/16/7							10/19/13
9. 361 David Piland 26-43-1 2 vs. Rice 9/29/19 0. 360 Greg Ward Ir. 27-45-1 2 at Cincinnati 12/65/ Case Keenum 24-36-0 2 UMB 10/8/C 92. 359 Greg Ward Ir. 32-50-2 3 at Nayy 10/8/R 92. 359 Greg Ward Ir. 32-50-2 3 at Nayy 10/8/R 93. Mick Eddy 25-49-7 10/8/R 94. 358 Mick Eddy 25-49-7 10/8/R 95. 356 David Piland 22-51-1 4 at East Carolina 11/3/I 97. 352 David Kinigler 24-51-2 1 lexas A&M 10/13/S 97. 352 David Kinigler 24-51-2 1 lexas A&M 10/13/S 98. 351 Case Keenum 25-40-2 3 at Louisiana Tech 9/17/I 100. 350 Kevin Kolib 24-41-1 3 lulane 9/9/R 101. 349 Jason McKinley 32-47-1 2 at Rice 9/17/Z 102. 348 Andre Ware 35-61-1 2 at lexas Iech 11/13/S 103. 345 Kevin Kolib 19-36-0 1 at Southern Miss 10/17/S 104. 342 Jason McKinley 26-42-0 2 at Louisville 10/25/S 105. 340 Gerald Landry 17-26-0 3 lexas Iech 11/13/S 106. 339 Kevin Kolib 22-38-0 2 at Southern Miss 10/17/K 107. 338 Jason McKinley 28-47-0 3 lexas Iech 11/13/S 108. 336 Greg Ward Ir. 30-45-5 2 lulane 11/8/S 108. 336 Greg Ward Ir. 30-45-5 2 lulane 11/8/S 108. 336 Greg Ward Ir. 30-45-5 2 lulane 11/8/S 11. 334 David Piland 27-44-2 4 UCF 11/5/I 11. 334 David Piland 27-44-2 4 UCF 11/5/I 11. 334 David Ringler 30-88-4 1 at Illinois 9/21/S 11. 335 David Ringler 30-88-4 1 at Illinois 9/21/S 11. 335 Case Keenum 23-38-0 1 at Illinois 9/21/S 11. 335 Greg Ward Ir. 24-36-2 1 at Gincinnati 10/17/I 11. 336 David Ringler 30-51-2 2 at Rius 9/3/S 11. 337 Case Keenum 25-31-0 3 ECU 11/3/S 11. 338 David Ringler 30-51-2 2 at Rius 9/3/S 11. 339 Case Keenum 25-31-0 3 ECU 11/3/S 11. 331 Gase Keenum 25-31-0 3 ECU 11/3/S 11. 332 Gase Keenum 25-31-0 3 ECU 11/3/S 11. 334 David Ringler 30-51-2 2 at Rius 9/3/S 11. 335 Case Keenum 23-38-0 1 at Illinois 9/21/S 11. 337 Gase Keenum 25-31-0 3 ECU 11/3/S 11. 338 Greg Ward Ir. 24-36-2 3 ECU 11/3/S 11. 339 Charlot Greg Ward Ir. 24-36-2 3 ECU 11/3/S 11. 331 Gase Keenum 25-31-0 3 ECU 11/3/S 11. 331	87.	362					10/13/12
20, 360 Greg Ward Ir. 27-45-1 2							9/13/08
Casé Keenum 24-36-0 2							
23 35 Greg Ward Jr. 32 - 50 - 2 3 at Navy 10/8/ Gase Keenum 23 - 30 - 1 Northwestern State 9/5/5 53 56 David Piland 22 - 51 - 1 4 at East Carolina 11/3/3/ 57 53 50 David Piland 22 - 51 - 1 4 at East Carolina 11/3/3/ 57 57 57 57 57 57 57 5	90.	360					
Casé Reenum 23-30-1 4 Northwestern State 99/50	•	250					
4. 358 Nick Eddy 25-49-7 2 USF 11/23/C 5. 356 Javid Piland 22-51-1 4 at East Carolina 11/37/C 5. 356 Javid Piland 22-51-1 4 at East Carolina 11/37/C 5. 354 Jason McKinley 29-53-2 2 at LSU 9/9/000 797, 352 David Klingler 24-51-2 1 lexas & M. 10/13/S 9. 351 Case Keenum 25-40-2 3 at Louislana Tech 9/17/C 100. 350 Kevin Kolb 24-41-1 3 Tulane 9/9/C 101. 349 Jason McKinley 32-47-1 2 at Rice 9/2/C 102. 348 Andre Ware 32-47-1 2 at Rice 9/2/C 103. 345 Kevin Kolb 19-36-0 1 at Southern Miss 10/7/C 103. 345 Kevin Kolb 19-36-0 1 at Southern Miss 10/7/C 105. 340 Gerald Landry 17-26-0 3 lexas Iech 11/19/S 105. 3340 Gerald Landry 17-26-0 3 lexas Iech 11/19/S 105. 3340 Gerald Landry 17-26-0 3 lexas Iech 11/19/S 108. 336 Greg Ward Jr. 30-45-5 2 Iulane 11/18/S 108. 336 Greg Ward Jr. 30-45-5 2 Iulane 11/18/S 108. 336 Greg Ward Jr. 30-45-5 2 Iulane 11/18/S 108. 336 Greg Ward Jr. 30-48-2 1 Army 9/16/C 11/5/S 103-134 David Piland 27-44-2 4 UCF 11/5/S 11. 334 David Piland 27-44-2 4 UCF 11/5/S 11. 334 David Piland 27-44-2 4 UCF 11/5/S 11. 335 Kevin Kolb 19-34-2 2 at Hawaif 12/2/S/C David Klingler 30-58-4 1 at Illinois 9/21/S 11. 331 Kevin Kolb 32-50-5 5 at UTEP 9/16/C 11/5/S 11. 331 Kevin Kolb 32-50-5 5 at UTEP 9/16/C 11/5/S 11. 331 Kevin Kolb 32-50-5 5 at UTEP 9/16/C 11/5/S 11. 335 Kevin Kolb 32-50-5 5 at UTEP 9/16/C 11/5/S 11/	92.	359				at Navy	10/8/16
5. 356 David Piland 22-51-1 4 at East Carolina 11/3/1 6. 354 Jason McKinley 29-53-2 2 at LSU 9/9/900 97. 352 David Klingler 24-51-2 1 lexas A&M 10/13/8 André Ware 34-64-0 3 vs. Krahasas 10/28/8 99. 351 Case Keenum 25-40-2 3 at Louisiana Tech 9/17/7 00. 350 Kevin Kolb 24-41-1 3 Tulane 9/9/7 01. 349 Jason McKinley 32-47-1 2 at Rice 9/2/7 02. 348 Andre Ware 35-61-1 2 at lexas Iech 11/19/8 03. 345 Kevin Kolb 19-36-0 1 at Southern Miss 10/7/7 04. 342 Jason McKinley 26-42-0 2 at Louisville 10/25/9 05. 340 Gerald Landry 17-26-0 3 lexas Iech 11/19/8 06. 339 Kevin Kolb 22-38-0 2 at Southern Miss 10/7/8 07. 338 Jason McKinley 28-47-0 2 SMU 9/30/0 108. 336 Greg Ward Lr. 30-45-5 2 Tulane 11/8/7 11. 334 David Piland 27-44-2 4 UCF 11/5/7 11. 334 David Riland 27-44-2 4 UCF 11/5/7 11. 334 David Riland 27-44-2 4 UCF 11/5/7 11. 334 David Klingler 30-58-4 1 at Illinois 9/21/9 114. 331 Kevin Kolb 32-50-5 5 at UTEP 9/16/0 115. 302 David Klingler 30-58-4 1 at Illinois 9/21/9 116. 310 Dring King 15-21-0 3 ECU 11/8/7 117. 318 David Klingler 30-58-4 1 at Illinois 9/21/9 118. 328 Chuck Clements 18-24-1 4 Memphis 10/13/9 129. 326 Greg Ward Jr. 24-36-2 1 at Cincinnati 9/15/7 120. 326 Greg Ward Jr. 24-36-2 1 at Cincinnati 9/15/7 121. 332 Case Keenum 23-39-0 2 Rice 11/10/7 122. 323 Gase Keenum 23-29-0 3 at Louise 11/10/7 123. 320 Dring King 30-40-1 1 at Cincinnati 9/15/7 124. 322 Dring King 17-24-0 3 at Rice 11/10/7/1 125. 321 Greg Ward Jr. 24-36-2 1 at Gincinnati 9/15/7 126. 336 Greg Ward Jr. 24-36-2 1 at Cincinnati 9/15/7 127. 325 Case Keenum 22-29-0 3 at Louise 11/10/7/1 138. 328 Chuck Clements 82-4-1 4 Memphis 10/13/9 139. 319 Cayton Tune 20-33-2 2 Vs. Oklahoma 9/37/1 130. 319 Cayton Tune 20-33-2 2 Vs. Oklahoma 9/37/1 131. 318 Gase Keenum 30-45-0 1 SMU 11/19/7 132. 310 Gase Keenum 30-45-0 1 SMU 11/19/7 133. 311 Cayton Tune 24-34-0 2 Vs. Oklahoma State 9/20/1 138. 315 Kyle Postma 29-40-1 1 Memphis 10/16/7 139. 310		250		23-30-1		Northwestern State	9/5/09
6. 354 Jason McKinley 29-33-2 2 at LSU 9/9/000 97. 352 David Klingler 24-51-2 1 lexas A&M 10/13/9 97. 352 David Klingler 24-51-2 1 lexas A&M 10/13/9 97. 352 David Klingler 34-46-0 3 vs. Arkansas 10/28/8 97. 351 Case Keenum 23-40-2 3 at Louislana Iech 9/17/1 00. 350 Kevin Kolb 24-41-1 3 Iulane 9/9/7 01. 349 Jason McKinley 32-47-1 2 at Rice 9/2/7 02. 348 Andre Ware 35-61-1 2 at Texas Tech 11/19/8 03. 345 Kevin Kolb 19-36-0 1 at Southern Miss 10/7/7 04. 342 Jason McKinley 26-42-0 2 at Louisville 10/2/5/8 05. 340 Gerald Landry 17-26-0 3 lexas Tech 11/19/8 06. 339 Kevin Kolb 28-47-0 2 MU 9/30/0 108. 336 Greg Ward Jr. 30-45-5 2 Tulane 11/8/7 109. 335 Case Keenum 23-38-0 1 vs TCU 12/28/6 109. 335 Case Keenum 23-38-0 1 vs TCU 12/28/6 11. 334 David Piland 27-44-2 UCF 11/5/7 11. 334 David Piland 27-44-2 UCF 11/5/7 11. 334 David Piland 27-44-2 UCF 11/5/7 11. 334 David Klingler 30-88-4 1 at Illinois 9/21/8 112. 332 Kevin Kolb 19-34-2 2 at Hawai'i 12/25/0 114. 331 Kevin Kolb 32-50-5 5 at UTEP 9/16/6 116. 330 Pririg King 15-21-0 3 ECU 11/4/4 12. 332 Kevin Kolb 19-34-2 2 Memphis 10/13/6 116. 330 Pririg King 15-21-0 3 ECU 11/4/4 131 Kevin Kolb 32-50-5 5 at UTEP 9/16/6 116. 330 Pririg King 15-21-0 3 ECU 11/4/4 131 Kevin Kolb 32-50-5 5 at UTEP 9/16/6 116. 330 Pririg King 15-21-0 3 ECU 11/4/4 132 Jimmy Klingler 30-51-2 2 at Gincinnati 10/7/6 138. 328 Chuck Clements 18-24-1 4 Memphis 10/13/6 125. 321 Greg Ward Jr. 23-40-0 2 vs. Oklahoma 19/3/7 126. 332 Crase Keenum 25-31-0 2 Rice 11/28/6 130. 319 Case Keenum 22-29-0 3 at Tulane 11/10/19/19/19/19/19/19/19/19/19/19/19/19/19/							11/23/02
1973 1974 1975							
Andre Ware							
9. 351 Case Keenum 25-40-2 3 at Louisiana Tech 9717/1000 350 Kevin Kolb 24-41-1 3 Tulane 9,997 (20. 348 Andre Ware 35-61-1 2 at Rice 972/102. 348 Andre Ware 35-61-1 2 at Lexas Tech 11/19/8 (20. 348 Kevin Kolb 19-36-0 1 at Southern Miss 10/7/104 (20. 342 Jason McKinley 26-42-0 2 at Louisville 10/25/8 (20. 346 Lexas Tech 11/19/8 (20. 346 Lexas Tech 11/	1/.	332					
10. 350 Kevin Kolb 24-41-1 3 Tulane 9/9/C 10. 349 Jason McKinley 32-47-1 2 at Rice 9/7/C 10. 349 Jason McKinley 32-47-1 2 at Rice 9/7/C 10. 348 André Ware 35-61-1 2 at Texas Tech 11/19/8 10. 345 Kevin Kolb 9/3-60 1 at Southern Miss 10/7/C 10. 340 Gerald Landry 17-26-0 2 at Tousville 10/25/5 10. 334 Gerald Landry 17-26-0 3 texas Tech 11/19/8 10. 336 Greg Ward Ir. 30-45-5 2 Tulane 11/18/1 10. 336 Greg Ward Ir. 30-45-5 2 Tulane 11/18/1 10. 335 Gase Keenum 23-38-0 1 vs TCU 12/28/C 11. 334 David Filand 27-44-2 4 UCF 11/5/T 11. 334 David Filand 27-44-2 4 UCF 11/5/T 11. 332 Kevin Kolb 31-48-2 2 at Hawai'i 12/25/C 11. 331 Kevin Kolb 32-50-5 5 at UTEP 9/16/C 11. 331 Kevin Kolb 32-50-5 5 at UTEP 9/16/C 11. 332 Kevin Kolb 32-50-5 5 at UTEP 9/16/C 11. 333 Kevin Kolb 32-50-5 5 at UTEP 9/16/C 11. 334 Kevin Kolb 32-50-5 5 at UTEP 9/16/C 11. 335 Kevin Kolb 32-50-5 5 at UTEP 9/16/C 11. 330 Kevin Kolb 32-50-5 5 at UTEP 9/16/C 12. 332 Kevin Kolb 32-50-5 3 at Tulane 11/10/1 13. 338 Kevin Kolb 32-50-5 3 at Tulane 11/10/1 14. 331 Kevin Kolb 32-50-5 3 at Tulane 11/10/1 15. 330 Kring 53-21-0 3 ECC 11/47 16. 330 D'Eriq King 53-21-0 3 ECC 11/47 17. 325 Gase Keenum 22-90-0 3 at Tulane 11/10/1 17. 327 Jimmy Klinqler 30-51-2 2 at Tulsa 9/5/5 20. 326 Greg Ward Jr. 24-36-2 1 at Cincinnati 11/10/1 12. 332 Kevin Kolb 20-29-0 4 Mississippi State 9/20/C 20. 320 D'Eriq King 3-40-0 2 North Jexas 10/6/3 334 David Piland 31-41-0 2 Rice 11/10/1 335 Jimmy Klinqler 24-36-2 1 at Cincinnati 11/10/1 343 344 347 Gase Keenum 26-36-1 3 Sam Housto	0	251					
01. 349 Jason McKinley 32-67-1 2 at Rice 9/2/2 02. 348 André Ware 35-61-1 2 at Texas Eech 11/19/8 03. 345 Kevin Kolb 19-36-0 1 at Southern Miss 10/7/0 04. 342 Jason McKinley 26-42-0 2 at Louisville 10/25/8 05. 330 Gerald Landry 17-26-0 3 fexas Eech 11/19/8 06. 339 Kevin Kolb 22-38-0 2 at Southern Miss 10/14/8 07. 338 Jason McKinley 28-47-0 2 SMU 9/30/0 08. 336 Greg Ward Ir 30-45-5 2 Iulane 11/87/0 07 Worth Bowl (Fort Worth, Fexas) 10. 335 Case Keenum 23-38-0 1 vs TCU 12/28/0 10. 332 Kevin Kolb 31-42-2 4 UCF 11/5/7 11. 334 David Piland 27-44-2 4 UCF 11/5/7 12. 332 Kevin Kolb 19-34-2 2 at Hawai'i 12/25/0 14. 33 Kevin Kolb 23-50-5 5 at UTEP 9/16/0 16. 330 Přírq King 35-20-5 5 at UTEP 9/16/3 16. 330 Přírq King 35-21-0 3 ECU 11/17/1	9.	331				Tulana	0/0/00
17.50 17.5							9/9/00
33 345 Kevin Kolb 19-36-0 1 at Southern Miss 107/76 40 342 Jason McKinley 26-42-0 2 at Louisville 10/25/5 53 340 Gerald Landry 17-26-0 3 lexas lech 11/19/8 50 339 Kevin Kolb 22-38-0 2 at Southern Miss 10/14/6 50 339 Kevin Kolb 23-38-0 2 at Southern Miss 10/14/6 50 339 Sevin Kolb 23-38-0 2 at Southern Miss 10/14/6 50 336 Greg Ward Ir. 30-45-5 2 Tulane 11/8/7 50 336 Greg Ward Ir. 30-45-5 2 Tulane 11/8/7 50 336 Greg Ward Ir. 30-45-5 2 Tulane 11/8/7 50 335 Case Keenum 23-38-0 v sTCU 12/28/6 11. 334 David Piland 27-44-2 4 UCF 11/5/7 50 20 20 20 20 20 20 20							
194, 242 Jason McKinley 26-42-0 2 at Louisville 10/15/5 53. 340 Gerald Landry 17-26-0 3 Jexas Tech 17/15/6 505, 330 Revin Kolb 22-38-0 2 at Southern Miss 10/14/6 507, 338 Jason McKinley 31-48-2 2 MU 9/30/6 508, 336 Greg Ward Ir. 30-45-5 2 Tulane 11/8/7 Jason McKinley 31-48-2 1 Army 9/16/6 507 Worth Bowl (Fort Worth, Texas) 10. 335 Case Keenum 23-38-0 1 vs TCU 12/28/6 11. 334 David Piland 27-44-2 4 UCF 11/5/7 11. 332 Kevin Kolb 9-34-2 2 at Hawaii 12/25/6 320 David Klingler 30-58-4 1 at Illinois 9/21/5 14. 331 Kevin Kolb 32-50-5 5 at UTEP 9/16/6 16. 330 VFriq King 15-21-0 3 ECU 11/4/7 18. 328 Chuck Clements 18-24-1 4 Memphis 10/13/6 19. 327 Jimmy Klingler 30-51-2 2 at Tulsa 9/5/7 20. 326 Greg Ward Ir. 24-36-2 1 at Tulsa 9/5/7 21. 325 Case Keenum 22-39-0 3 at Tulsa 9/15/7 22. 323 Case Keenum 22-39-0 3 at Tulsa 9/15/7 22. 323 Case Keenum 22-39-0 3 at Tulsa 9/15/7 22. 323 Case Keenum 22-30-2 3 at Tulsa 9/15/7 24. 322 D'Eriq King 28-46-1 5 Temple 11/10/7 25. 316 Greg Ward Ir. 23-40-0 2 vs. Oktahoma 9/37/1 327 Jimmy Klingler 30-51-2 2 at Tulsa 9/15/7 24. 322 D'Eriq King 28-46-1 5 Temple 11/10/7 25. 321 Greg Ward Ir. 23-40-0 3 at Rice 11/18/7 25. 321 Greg Ward Ir. 23-40-0 3 at Rice 11/18/7 26. 320 D'Eriq King 28-46-1 5 Temple 11/10/7 321 322 323 Argen 32-40-0 3 at Rice 11/18/7 323 334 33							
05. 340 Gerald Landry 17-26-0 3 lexas Eech 117/19/6 06. 339 Kevin Kolb 22-38-0 2 at Southern Miss 107/14/6 07. 338 Jason McKinley 28-47-0 2 SMU 9/30/0 108. 336 Greg Ward Jr. 30-45-5 2 Iulane 1178/1 10. 335 Case Keenum 23-38-0 1 vs TCU 12/28/0 11. 334 David Piland 27-44-2 4 UCF 117/57/1 heraton Hawai'i Bowl (Honolulu) 112. 32 Kevin Kolb 19-34-2 2 at Hawai'i 12/25/0 114. 331 Kevin Kolb 28-42-2 Memphis 10/13/0 10/13/0 116. 330 Přírig King 35-50-5 5 at UFP 9/16/0 118. 328 Chuck Clements 18-24-1 4 Memphis 10/1/3 19. 327 Jimmy Klingler 30-51-2 2 at Tulsa 9/15/7 21. 325 Case Keenum 22-29-0 3 at Tulsa 11/10/1 12. 325 Case Keenum 36-66-2 0 Cincinnati 11/10/							
106. 339 Kevin Kolb 22-38-0 2 at Southern Miss 10/14/C 107. 338 Jason McKinley 28-47-0 2 SMU 9/30/C 108. 336 Greg Ward Jr. 30-45-5 2 Tulane 11/8/J 118. 335 Case Keenum 23-38-0 1 vs TCU 12/28/C 11. 334 David Piland 27-44-2 4 UCF 11/7/5/J 11. 334 David Piland 27-44-2 4 UCF 11/7/5/J 11. 332 Kevin Kolb 19-34-2 2 at Hawai'i 12/25/C 11. 332 Kevin Kolb 32-50-5 5 at UTEP 9/16/C 114. 331 Kevin Kolb 32-50-5 5 at UTEP 9/16/C 116. 330 D'Eriq King 15-21-0 3 ECU 11/4/J 118. 328 Chuck Clements 30-40-1 1 at Cincinnati 10/7/C 119. 327 Jimmy Klingler 30-51-2 2 at Tulsa 9/5/5 120. 326 Greg Ward Jr. 24-36-2 1 at Cincinnati 9/15/7 121. 322 Case Keenum 22-29-0 3 at Tulane 11/10/7 122. 323 Case Keenum 25-31-0 2 Rice 11/28/C 123. 324 Chuck Clements 36-66-2 0 Cincinnati 9/15/7 125. 321 Greg Ward Jr. 23-40-0 2 vs. Oklahoma 9/3/7 126. 327 D'Eriq King 13-41-0 2 North Texas 10/6/1 126. 330 D'Eriq King 13-41-0 3 At North Texas 10/6/1 126. 331 Case Keenum 22-33-2 2 Tulane 10/8/2 127. 328 Chuck Clements 26-36-1 3 Sam Houston State 8/31/9 128. 329 D'Eriq King 17-24-0 3 at Rice 10/8/2 129. 320 D'Eriq King 17-24-0 3 at Rice 10/8/2 129. 320 D'Eriq King 17-24-0 3 at Rice 10/8/2 129. 320 D'Eriq King 17-24-0 3 at Rice 10/8/2 331 Gase Keenum 24-34-0 2 southern Miss 11/19/1 332 318 Case Keenum 24-34-0 3 at Navy 10/24/2 321 318 Gase Keenum 30-45-0 2 Southern Miss 11/19/1 333 319 Clayton Tune 24-34-0 3 at Navy 10/24/2 322 333 Case Keenum 30-45-0 2 Southern Miss 11/19/1 343 317 Case Keenum 24-34-0 3 at Navy 10/16/2 328 At North Kingler 24-35-0 2 Southern Miss							
17. 338 Jason McKinley 28-47-0 2 SMU 9/30/C			Kovin Kolh			-4 C 4 L M'	10/11/06
108. 336 Greg Ward Jr. 30-45-5 2 Tulane 11/8/1 Jason McKinley 31-48-2 1 Army 9/16/C					7	CLUI	
Jason McKinley 31-48-2 1							11/8/1/
10. 335 Case Keenum 23-38-0 1 vs TCU 12/28/C	.00.	220					
10. 335 Case Keenum 23-38-0 1 vs TCU 12/28/C	ort W	Inrth R	owl (Fort Worth Te	vas)		7 unity	2/ 10/ 00
11. 334	10.	335	Case Keenum	23-38-0	1	vs TCU	12/28/07
							11/5/10
112. 332 Kevin Kolb		ton Hav	vai'i Bowl (Honolul	u)	•		. 1/5/10
David Klingler 30-58-4 1 at Illinois 9/21/5					2	at Hawai'i	12/25/03
114. 331					1		9/21/91
Nick Eddy	114.	331			5		9/16/05
Jason McKinley 30-40-1 1 at Cincinnati 10/7/87 328 Chuck Clements 18-24-1 4 Memphis 10/19/8 19. 327 Jimmy Klingler 30-51-2 2 at Tulsa 9/15/7 20. 326 Greg Ward Jr. 24-36-2 1 at Cincinnati 9/15/1 21. 325 Case Keenum 22-29-0 3 at Tulane 11/10/1 11/128/0 23-31-0 2 Rice 11/28/0 22. 32. Case Keenum 25-31-0 2 Rice 11/28/0 24. 322 D'Erig King 28-46-1 5 Temple 11/10/1 25. 321 Greg Ward Jr. 23-40-0 2 vs. Oklahoma 9/3/1 25. 321 Greg Ward Jr. 23-40-0 2 vs. Oklahoma 9/3/1 26. 27. 28. 29. 29. 20. 4 Mississippi State 9/20/0 29. 320 D'Erig King 17-24-0 3 at Rice 9/17 30. 319 Clayton Tune 20-33-2 2 Tulane 10/8/2 310. 319 Clayton Tune 20-33-2 2 Tulane 10/8/2 321. 318 Case Keenum 30-45-0 1 SMU 11/19/1 323. 316 Clayton Tune 24-34-0 3 at Marshall 10/28/0 324. 317 Case Keenum 22-41-2 2 at Marshall 10/28/0 325. 316 Clayton Tune 24-34-0 3 at Marshall 10/28/0 318. 315 Kyle Postma 29-40-1 Memphis 10/19/1 318. 315 Kyle Postma 29-40-1 Memphis 10/19/1 328. 319 Clayton Tune 24-35-0 2 Southern Miss 11/13/0 319 Clayton Tune 24-35-0 2 Southern Miss 11/13/0 310 Clayton Tune 24-35-0 2 Southern Miss 11/13/0 311 312 John O'Korn 24-35-0 2 Southern Miss 11/13/0 313 Kevin Kolb 21-28-0 4 Oklahoma State 9/23/0 325 Steenum 30-40-0 2 UCLA 9/3/1 326 Greg Ward Jr. 26-35-0 3 Navy 11/27/1 327 John O'Korn 24-36-0 4 At UFS 9/28/1 328 Greg Ward Jr. 26-35-0 3 Rase 9/19/1 329 Savin McKinley 27-24-1 3 UCF 10/28/0 320 Kyle Allen 31-33-0 2 Rice 9/16/1 320 Savin Kolb 22-34-1 3 UCF 10/28/0 320 Kyle Allen 31-33-0 2 Rice 9/16/1 320 Savin Kolb 22-34-1 3 UCF 10/28/0 320			Nick Eddy	28-42-2		Memphis	10/13/01
18. 328 Cliuck Cleffients 18-24-1 4 Melliphis 10/19/3 19. 327 Jimmy Klingler 30-51-2 2 at Tulsa 9/15/1 20. 326 Greg Ward Jr. 24-36-2 1 at Cincinnati 9/15/1 21. 325 Case Keenum 22-29-0 3 at Tulane 11/10/1 22. 323 Case Keenum 25-31-0 2 Rice 11/28/6 24. 322 D'Erig King 28-46-1 5 Temple 11/10/1 25. 321 Greg Ward Jr. 23-40-0 2 vs. Oklahoma 9/3/1 25. 321 Greg Ward Jr. 23-40-0 2 vs. Oklahoma 9/3/1 25. 321 Greg Ward Jr. 23-40-0 2 vs. Oklahoma 9/3/1 26. Abril Mississippi State 9/20/6 27. Abril Mississippi State 9/20/6 29. 320 D'Erig King 17-24-0 3 at Rice 9/17 30. 319 Clayton Tune 20-33-2 2 Tulane 10/8/2 310. 319 Clayton Tune 20-33-2 2 Tulane 10/8/2 312. 318 Case Keenum 30-45-0 1 SMU 11/19/1 313. 316 Clayton Tune 24-34-0 3 at Marshall 10/28/6 315. 316 Clayton Tune 24-34-0 3 at Marshall 10/28/6 318. 317 Case Keenum 22-41-2 2 at Tunshall 10/19/1 318. 318 Kyle Postma 29-40-1 Memphis 10/19/1 319. 319. Clayton Tune 24-35-0 2 Southern Miss 11/13/6 318. 315 Kyle Postma 29-40-1 Memphis 10/19/1 319. 310 Clayton Tune 24-35-0 2 Southern Miss 11/13/6 310 Clayton Tune 24-35-0 2 Southern Miss 11/13/6 311 Abril Mingler 24-35-0 2 Southern Miss 11/13/6 312 John O'Korn 24-36-0 4 at UFS 9/28/6 313 Revin Kolb 21-28-0 4 Oklahoma State 9/23/6 314 317 Case Keenum 30-40-0 2 UCLA 9/3/1 318 319 Clayton Tune 27-31-0 2 Rice 9/16/1 319 Adril Mingler 24-35-0 3 At Marshall 11/15/6 310 Olaydon Tune 27-31-0 2 Rice 9/16/1 311 Abril Mingler 24-35-0 3 At Marshall 11/15/6 310 Clayton Tune 27-31-0 2 Rice 9/16/1 311 Abril Mingler 24-35-0 3 At Marshall 9/27/6 311 Abril Mingl	116.	330		15-21-0	3	ECU	11/4/17
18. 328 Cliuck Cleffients 18-24-1 4 Melliphis 10/19/3 19. 327 Jimmy Klingler 30-51-2 2 at Tulsa 9/15/1 20. 326 Greg Ward Jr. 24-36-2 1 at Cincinnati 9/15/1 21. 325 Case Keenum 22-29-0 3 at Tulane 11/10/1 22. 323 Case Keenum 25-31-0 2 Rice 11/28/6 24. 322 D'Erig King 28-46-1 5 Temple 11/10/1 25. 321 Greg Ward Jr. 23-40-0 2 vs. Oklahoma 9/3/1 25. 321 Greg Ward Jr. 23-40-0 2 vs. Oklahoma 9/3/1 26. 321 Greg Ward Jr. 23-40-0 2 vs. Oklahoma 9/3/1 27. 40-0 2 vs. Oklahoma 9/3/1 28. 320 D'Erig King 31-41-0 2 North Texas 10/6/1 29. 320 D'Erig King 17-24-0 3 at Rice 9/10/8 310. 319 Clayton Tune 20-33-2 2 Tulane 10/8/2 310. 319 Clayton Tune 20-33-2 2 Tulane 10/8/2 312. 318 Case Keenum 30-45-0 1 SMU 11/19/1 313. 316 Clayton Tune 24-34-0 3 at Marshall 10/28/6 315. 316 Clayton Tune 24-34-0 3 at Marshall 10/28/6 318. 317 Case Keenum 22-41-2 2 at Tunshall 10/18/6 318. 318 Kyle Postma 29-40-1 Memphis 10/19/1 318. 315 Kyle Postma 29-40-1 Memphis 10/19/1 318. 315 Kevin Kolb 24-35-0 2 Southern Miss 11/13/6 319 Clayton Tune 24-35-0 2 Southern Miss 11/13/6 310 Clayton Tune 24-35-0 2 Southern Miss 11/13/6 311 At Sevin Kolb 21-28-0 4 Oklahoma State 9/23/6 312 John O'Korn 24-36-0 4 at UFS 9/28/6 313 Revin Kolb 21-28-0 4 Oklahoma State 9/23/6 314 317 Case Keenum 30-40-0 2 UCLA 9/3/1 318 310 Clayton Tune 27-31-0 2 BYU 10/16/2 319 Clayton Tune 27-31-0 2 BYU 10/16/2 310 Clayton Tune 27-31-0 2 BYU 10/16/2 311 312 John O'Korn 24-36-0 4 At UFS 9/28/6 313 At UFS 27-31-0 3 At UFS 9/28/6 314 315 Clayton Tune 27-31-0 2 BYU 10/16/2 315 307 Clayton						at Cincinnati	10/7/00
20. 326 Greg Ward Jr. 24-36-2 1 at Cincinnati 9/15/7 21. 325 Case Keenum 22-29-0 3 at Tulane 11/710/7 22. 323 Case Keenum 22-39-0 2 Rice 11/28/6 232 D'Erig King 28-46-1 5 Emple 11/10/7 24. 322 D'Erig King 28-46-1 5 Emple 11/10/7 25. 321 Greg Ward Jr. 23-40-0 2 Vs. Oklahoma 9/3/7 26. Abay		328	Chuck Clements			Memphis	10/19/90
20. 326 Greg Ward Jr. 24-36-2 1 at Cincinnati 9/15/2 12. 325 Case Keenum 22-29-0 3 at Tulane 11/10/2 122. 323 Case Keenum 25-31-0 2 Rice 11/28/0 Chuck Clements 36-66-2 0 Cincinnati 11/13/2 125. 321 Greg Ward Jr. 23-40-0 2 vs. Oklahoma 9/3/1 125. 321 Greg Ward Jr. 23-40-0 2 vs. Oklahoma 9/3/1 125. 321 Greg Ward Jr. 23-40-0 2 vs. Oklahoma 9/3/1 126. 321 Greg Ward Jr. 23-40-0 2 vs. Oklahoma 9/3/1 127. 328 Greg Ward Jr. 23-40-0 2 vs. Oklahoma 9/3/1 128. 329 Greg Ward Jr. 23-40-0 2 vs. Oklahoma 9/3/1 129. 320 D'Eriq King 17-24-0 3 at Rice 9/1/1 130. 319 Clayton Tune 20-33-2 2 Tulane 10/8/2 131. 319 Clayton Tune 20-33-2 2 SMU 10/19/9 132. 318 Case Keenum 30-45-0 1 SMU 11/19/1 138. 317 Case Keenum 30-45-0 1 SMU 11/19/1 34. 317 Case Keenum 22-41-2 2 at Marshall 10/28/0 318. 316 Clayton Tune 24-34-0 3 at Navy 10/28/0 318. 316 Clayton Tune 24-34-0 3 at Navy 10/28/0 318. 315 Kyle Postma 29-40-1 1 Memphis 10/19/18 318. 315 Kyle Postma 29-40-1 1 Memphis 10/19/18 319. 10/10/7 24-35-0 2 Southern Miss 11/13/0 319. 10/10/7 24-36-0 4 at UTSA 9/28/18 319. 310 Clayton Tune 21-31-0 2 BYU 10/16/5 310 Clayton Tune 21-31-0 2 BYU 10/16/5 311. 312 John O'Korn 24-36-0 4 at UTSA 9/28/18 315 Kevin Kolb 21-28-0 4 Oklahoma State 9/23/0 318. 319 Sekenum 30-37-0 3 vs. East Carolina 10/8/7 319. 309 Kyle Allen 31-33-0 2 Rice 9/16/18 310 Solve Keenum 30-37-0 3 vs. East Carolina 10/8/15 310 Clayton Tune 21-31-0 2 Rice 9/16/18 310 Solve Keenum 30-37-0 3 vs. East Carolina 10/8/15 310 Solve Keenum 30-37-0 3 vs. East Carolina 10/8/15 310 Solve Keenum 30-37-0 3			Jimmy Klingler		2		9/5/92
122. 323 Case Keenum 25-31-0 2 Rice 11/28/C Chuck Clements 36-66-2 0 Cincinnati 11/13/S 24. 322 D'Erig King 28-46-1 5 Temple 11/10/I 125. 321 Greg Ward Jr. 23-40-0 2 Vs. Oklahoma 9/3/I						at Cincinnati	9/15/16
Chuck Clements							11/10/11
24. 322 D'Eriq King 28-46-1 5 Temple 11/10/1 25. 321 Greg Ward Jr. 23-40-0 2 vs. Oklahoma 9/3/1 David Piland 31-41-0 2 North Texas 10/6/1 Kevin Kolb 20-29-0 4 Mississippi State 9/20/C Chuck Clements 26-36-1 3 Sam Houston State 8/31/S 29. 320 D'Eriq King 17-24-0 3 at Rice 9/1/1 130. 319 Clayton Tune 20-33-2 2 Tulane 10/8/2 Donald Douglas 19-28-2 2 SMU 10/19/S 132. 318 Case Keenum 30-45-0 1 SMU 11/19/1 34. 317 Case Keenum 22-41-2 2 at Marshall 10/28/C 135. 316 Clayton Tune 24-34-0 3 at Navy 10/24/C 137. Jimmy Klingler 24-42-0 3 SMU 10/16/S 138. 315 Kyle Postma 29-40-1 Memphis 10/16/S Jimmy Klingler 24-35-0 2 Southern Miss 10/19/1 141. 313 Kevin Kolb 24-35-0 2 Southern Miss 10/19/1 143. 312 John O'Korn 24-36-0 4 at UTSA 9/28/1 145. 310 Clayton Tune 21-31-0 2 at UCF 11/5/C 143. 312 John O'Korn 24-36-0 4 at UTSA 9/28/1 48. 309 Kyle Allen 31-33-0 2 Rice 9/16/7 50. 308 Greg Ward Jr. 26-35-0 3 Navy 11/27/1 51. 307 Clayton Tune 21-31-0 2 BYU 10/16/2 52. 305 Kevin Kolb 22-34-1 3 UCF 10/16/S 51. 307 John O'Korn 24-36-0 2 at Minnesota 9/27/S 52. 305 Kevin Kolb 22-34-1 3 UCF 10/28/C 52. 305 Kevin Kolb 22-34-1 3 UCF 10/28/C 53. 304 Case Keenum 30-37-0 3 xs. East Carolina 10/8/1 51. 307 John O'Korn 30-32-0 3 at BYU 9/11/7 52. 305 Kevin Kolb 22-34-1 3 UCF 10/28/C 53. 306 Greg Ward Jr. 26-35-0 3 Alayy 11/27/1 51. 307 John O'Korn 30-37-0 3 xs. East Carolina 10/8/1 52. 305 Kevin Kolb 22-34-1 3 UCF 10/28/C 53. 307 John O'Korn 30-37-0 3 xs. East Carolina 10/8/1 54. 300 David Piliand 30-57-1 2 Mississippi State 10/10/5/C	122.	323					11/28/09
125. 321 Greg Ward Jr. 23-40-0 2 vs. Óklahoma 9/3/1			Chuck Clements				11/13/93
David Piland S1-41-0 Z			D'Eriq King		5		
Kevin Kolb	125.	321			2		
Chuck Clements					2		
29. 320 D'Eriq King 17-24-0 3 at Rice 9/1/1 30. 319 Clayton Tune 20-33-2 2 Tulane 10/8/2						Mississippi State	
130. 319 Clayton Tune 20-33-2 2 Tulane 10/8/2	20	220					
Donald Douglas 19-28-2 2 SMU 10/19/5 312. 318 Case Keenum 30-45-0 1 SMU 11/19/1 314. 317 Case Keenum 22-41-2 2 at Marshall 10/28/6 315. 316 Clayton Tune 24-34-0 3 at Navy 10/24/2 316. Crawford Jones 31-44-0 5 at Marshall 11/17/7 317 Jimmy Klingler 24-34-0 3 SMU 10/16/5 318. 315 Kyle Postma 29-40-1 1 Memphis 10/19/5 318. 315 Kyle Postma 29-40-1 1 Memphis 10/19/5 318. 315 Kyle Postma 29-40-1 1 Memphis 10/19/1 318. 315 Kyle Nolb 24-35-0 2 Southern Miss 11/13/6 318. 318 Kevin Kolb 21-28-0 4 Oklahoma State 9/23/6 319. 319. Skevin Kolb 21-28-0 4 Oklahoma State 9/23/6 319. 310 Clayton Tune 21-31-0 2 at UCF 11/5/6 310 Clayton Tune 21-31-0 2 BYU 10/16/2 48. 309 Kyle Allen 31-33-0 2 Rice 9/16/7 50. 308 Greg Ward Jr. 26-35-0 3 Navy 11/27/1 51. 307 John O'Korn 30-52-0 3 at BYU 9/11/5 52. 305 Kevin Kolb 22-34-1 3 UCF 10/28/6 53. 304 Case Keenum 30-37-0 3 xs. East Carolina 10/8/7 51. 307 John O'Korn 30-52-0 3 at BYU 9/11/5 51. 307 John O'Korn 30-52-0 3 at BYU 9/11/5 51. 307 John O'Korn 30-52-0 3 at BYU 9/11/5 51. 307 John O'Korn 30-52-0 3 at BYU 9/11/5 51. 308 Greg Ward Jr. 26-35-0 3 Navy 11/27/7 51. 307 John O'Korn 30-52-0 3 at BYU 9/11/5 51. 308 Kevin Kolb 22-34-1 3 UCF 10/28/6 51. 309 Kyle Allen 31-33-0 2 Rice 9/16/7 52. 305 Kevin Kolb 22-34-1 3 UCF 10/28/6 53. 304 Case Keenum 30-37-0 3 xs. East Carolina 10/8/7 51. 307 John O'Korn 30-52-0 3 at BYU 9/11/5 51. 307 John O'Korn 30-52-0 3 at BYU 9/11/5 51. 307 John O'Korn 30-52-0 3 at BYU 9/11/5 51. 307 Kevin Kolb 22-34-1 3 UCF 10/28/6 51. 308 Kevin Kolb 22-34-							
132. 318 Case Keenum 30-45-0 1 SMU 11/19/1 34. 317 Case Keenum 22-41-2 2 at Marshall 10/13/6 135. 316 Clayton Tune 24-34-0 3 at Navy 10/24/2 137. 316 Clayton Tune 24-34-0 3 at Navy 10/24/2 138. 315 Kyle Postma 29-40-1 1 Memphis 10/16/5 138. 315 Kyle Postma 29-40-1 1 Memphis 10/19/1 138. 315 Kyle Postma 29-40-1 1 Memphis 10/19/1 141. 313 Kevin Kolb 24-35-0 2 Southern Miss 11/13/6 141. 313 Kevin Kolb 21-28-0 4 Oklahoma State 9/23/6 143. 312 John O'Korn 24-36-0 4 at UTSA 9/28/1 145. 310 Clayton Tune 21-31-0 2 BYU 10/16/2 145. 310 Clayton Tune 21-31-0 2 BYU 10/16/2 148. 309 Kyle Allen 31-33-0 2 Rice 9/16/1 148. 309 Kyle Allen 31-33-0 2 Rice 9/16/1 150. 308 Greg Ward Jr. 26-35-0 3 Navy 11/27/1 51. 307 John O'Korn 30-52-0 3 at BYU 9/11/1 52. 305 Kevin Kolb 22-34-1 3 UCF 10/28/6 151. 302 Kyle Allen 31-33-0 2 Rice 9/16/1 152. 305 Kevin Kolb 22-34-1 3 UCF 10/28/6 153. 304 Case Keenum 30-37-0 3 xs. East Carolina 10/8/1 156. 302 Kyle Allen 31-33-0 2 Rice 9/16/1 158. 301 David Piland 30-57-1 2 Mississippi State 10/9/1	130.	319					
Blake Joseph	122	210					
34. 317 Case Keenum 22-41-2 2 at Marshall 10/28/C 316 Clayton Tune 24-34-0 3 at Navy 10/24/C 317 Case Keenum 24-34-0 3 at Navy 10/24/C 318. 315 Kyle Postma 29-40-1 1 Memphis 10/19/S 318. 315 Kyle Postma 29-40-1 1 Memphis 10/19/S 318. 315 Kevin Kolb 24-35-0 2 Southern Miss 11/13/C 318. 318 Kevin Kolb 24-35-1 5 Louisiana-Lafayette 10/3/S 319 Kevin Kolb 21-28-0 4 Oklahoma State 9/23/C 310 Kevin Kolb 19-30-1 2 at UCF 11/5/C 311 312 John O'Korn 24-36-0 4 at UTSA 9/28/T 312 Kevin Kolb 24-43-2 2 Oregon 9/11/C 310 Clayton Tune 21-31-0 2 BYU 10/16/Z 310 Clayton Tune 21-31-0 2 BYU 10/16/Z 310 Clayton Tune 21-33-0 2 BYU 10/16/Z 310 Clayton Tune 21-33-0 2 BYU 10/16/Z 310 Clayton Tune 21-33-0 2 BYU 10/16/Z 310 South David Dacus 25-43-2 2 Vs. Louisiana Tech 9/10/S 301 David Dacus 22-34-1 3 UCF 10/28/C 302 Kevin Kolb 22-34-1 3 UCF 10/28/C 303 Case Keenum 30-37-0 3 Vs. East Carolina 10/8/T 304 Case Keenum 30-37-0 3 Vs. East Carolina 10/8/T 305 Kevin Kolb 22-34-1 3 UCF 10/28/C 306 South Keel Mare 20-44-1 5 at Texas 11/5/8 307 Jason McKinley 29-50-1 4 Army 10/10/5/S 308 David Pilland 30-57-1 2 Mississippi State 10/9/T	132.	318					
135. 316 Clayton Tune 24-34-0 3 at Navy 10/24/2 11/17/1 11/17/1 11/17/1 11/17/1 11/17/1 13/18 315 Kyle Postma 29-40-1 1 Memphis 10/19/3 10/19/3 11/13/2	2.4	217					10/13/0/
Jimmy Klingler 24-42-0 3 SMU 10/16/5 138. 315 Kyle Postma 29-40-1 1 Memphis 10/19/5 Kevin Kolb 24-35-0 2 Southern Miss 11/13/6 141. 313 Kevin Kolb 21-28-0 4 Oklahoma State 9/23/6 143. 312 John O'Korn 24-36-0 4 at UTSA 9/28/1 144. 312 John O'Korn 24-36-0 4 at UTSA 9/28/1 145. 310 Clayton Tune 21-31-0 2 BYU 10/16/2 145. 310 Clayton Tune 21-31-0 2 BYU 10/16/2 148. 309 Kyle Allen 31-33-0 2 Rice 9/16/1 149. 308 Greg Ward Jr. 26-35-0 3 Navy 11/27/1 50. 308 Greg Ward Jr. 26-35-0 3 Navy 11/27/1 51. 307 John O'Korn 30-52-0 3 at BYU 9/11/7 52. 305 Kevin Kolb 22-34-1 3 UCF 10/28/6 53. 304 Case Keenum 30-37-0 3 xs. East Carolina 10/8/1 54. 305 Kyle Allen 31-33-0 2 Rice 9/16/7 55. 307 Kevin Kolb 22-34-1 3 UCF 10/28/6 56. 302 Kyle Allen 31-33-0 2 Rice 9/16/7 308 Jason McKinley 29-50-1 4 Army 10/10/8 309 Kyle Allen 31-33-0 2 Rice 9/16/7 300 Kyle Allen 31-33-0 2 Rice 9/16/7 301 302 Kyle Allen 31-33-0 2 Rice 9/16/7 302 Kyle Allen 31-33-0 2 Rice 9/16/7 303 Jason McKinley 29-50-1 4 Army 10/10/8					2	at Many	10/28/08
Jimmy Klingler 24-42-0 3 SMU 10/16/5 138. 315 Kyle Postma 29-40-1 1 Memphis 10/19/5 149. Kevin Kolb 24-35-0 2 Southern Miss 11/13/6 141. 313 Kevin Kolb 21-28-0 4 Oklahoma State 9/23/6 143. 312 John O'Korn 24-36-0 4 at UTSA 9/28/1 144. 312 John O'Korn 24-36-0 4 at UTSA 9/28/1 145. 310 Clayton Tune 21-31-0 2 BYU 10/16/2 145. 310 Clayton Tune 21-31-0 2 BYU 10/16/2 148. 309 Kyle Allen 31-33-0 2 Rice 9/16/1 149. 308 Greg Ward Jr. 26-35-0 3 Navy 11/27/1 50. 308 Greg Ward Jr. 26-35-0 3 Navy 11/27/1 51. 307 John O'Korn 30-52-0 3 at BYU 9/11/7 52. 305 Kevin Kolb 22-34-1 3 UCF 10/28/6 53. 304 Case Keenum 30-37-0 3 xs. East Carolina 10/8/1 54. 309 Kyle Allen 31-33-0 2 Rice 9/16/1 55. 302 Kyle Allen 31-33-0 2 Rice 9/16/1 56. 302 Kyle Allen 31-33-0 2 Rice 9/16/1 305 Jason McKinley 29-50-1 4 Army 10/10/8/158. 301 David Piland 30-57-1 2 Mississippi State 10/9/15/15/15/15/15/15/15/15/15/15/15/15/15/	133.	210			5	at Navy at Marchall	
138. 315					2		
Kevin Kolb	138	315					
Jimmy Klingler 24-35-1 5 Louisiana-Lafayette 10/3/9 141. 313 Kevin Kolb 21-28-0 4 Oklahoma State 9/23/0 143. 312 John O'Korn 24-36-0 4 at UTSA 9/28/1 143. 312 John O'Korn 24-36-0 4 at UTSA 9/28/1 145. 310 Clayton Tune 21-31-0 2 BYU 10/16/2 145. 310 Clayton Tune 21-31-0 2 BYU 10/16/2 148. 309 Kyle Allen 31-33-0 2 Rice 9/16/1 149. 309 Kyle Allen 31-33-0 2 Rice 9/16/1 149. 309 Kyle Allen 31-33-0 3 Navy 11/27/1 150. 308 Greg Ward Jr. 26-35-0 3 Navy 11/27/1 151. 307 John O'Korn 30-52-0 3 at BYU 9/11/1 152. 305 Kevin Kolb 22-34-1 3 UCF 10/28/0 153. 304 Case Keenum 30-37-0 3 vs. East Carolina 10/8/1 154. 302 Kyle Allen 31-33-0 2 Rice 9/16/1 155. 302 Kyle Allen 31-33-0 2 Rice 9/16/1 156. 302 Kyle Allen 31-33-0 2 Rice 9/16/1 158. 301 David Pilland 30-57-1 2 Mississippi State 10/9/1	٠٥٥.	رار					
141. 313 Kevin Kolb 21-28-0 4 Oklahoma State 9/23/C Kevin Kolb 19-30-1 2 at UCF 11/5/C					5		
Kevin Kolb 19-30-1 2 at UCF 11/5/C 143. 312 John O'Korn 24-36-0 4 at UTSA 9/28/T Kevin Kolb 24-43-2 2 Oregon 9/1/C 145. 310 Clayton Tune 21-31-0 2 BYU 10/16/2 Case Keenum 30-40-0 2 UCLA 9/3/T Jason McKinley 17-26-0 2 at Minnesota 9/27/S 48. 309 Kyle Allen 31-33-0 2 Rice 9/16/T David Dacus 25-43-2 2 vs. Louisiana Tech 9/10/8 50. 308 Greg Ward Jr. 26-35-0 3 Navy 11/27/T 51. 307 John O'Korn 30-52-0 3 at BYU 9/11/T 52. 305 Kevin Kolb 22-34-1 3 UCF 10/28/C 51. 307 Solon Ges Keenum 30-37-0 3 vs. East Carolina 10/8/T Chuck Clements 23-38-0 1 Kansas 9/1/S André Ware 20-44-1 5 at Texas 11/5/8 Jason McKinley 29-50-1 4 Army 10/10/5 158. 301 David Piland 30-57-1 2 Mississippi State 10/9/T	141	312			1		0/3/32
Kevin Kolb 24-43-2 2	171.	213		19-30-0			
Kevin Kolb 24-43-2 2	143	317		74-36-N			9/78/13
145. 310	. 13.	J 12					9/1/05
Case Keenum 30-40-0 2 UCLA 9/3/1	145	310					10/16/20
Jason McKinley 17-26-0 2 at Minnesota 9/27/5		510					9/3/11
48. 309 Kyle Allen 31-33-0 2 Rice 9/16/1					5		9/27/97
David Dacus 25-43-2 2 Vs. Louisiana Tech 9/10/8	48.	309					9/16/17
50. 308 Greg Ward Jr. 26-35-0 3 Navy 11/27/1 51 307 John O'Korn 30-52-0 3 at BYU 9/11/7 52. 305 Kevin Kolb 22-34-1 3 UCF 10/28/C 153. 304 Case Keenum 30-37-0 3 vs. East Carolina 10/8/1 Chuck Clements 23-38-0 1 Kansas 9/1/5 André Ware 20-44-1 5 at Texas 11/5/8 156. 302 Kyle Allen 31-33-0 2 Rice 9/16/1 Jason McKinley 29-50-1 4 Army 10/10/9 158. 301 David Piland 30-57-1 2 Mississippi State 10/9/1							9/10/88
51 307 John O'Korn 30-52-0 3 at BYU 9/11/1 52. 305 Kevin Kolb 22-34-1 3 UCF 10/28/0 153. 304 Case Keenum 30-37-0 3 vs. East Carolina 10/8/1 Chuck Clements 23-38-0 1 Kansas 9/1/9 André Ware 20-44-1 5 at Texas 11/5/8 156. 302 Kyle Allen 31-33-0 2 Rice 9/16/1 Jason McKinley 29-50-1 4 Army 10/10/9 158. 301 David Piland 30-57-1 2 Mississippi State 10/9/1	50.	308	Grea Ward Jr.	26-35-0	3	Navy	11/27/15
52. 305 Kevin Kolb 22-34-1 3 UCF 10/28/0 153. 304 Case Keenum 30-37-0 3 vs. East Carolina 10/8/1 156. 302 Kyle Allen 31-33-0 2 Rice 9/16/1 156. 302 Kyle Allen 31-33-0 2 Rice 9/16/1 158. 301 David Piland 30-57-1 2 Mississippi State 10/9/1	51	307	John O'Korn	30-52-0	3	at BYU	9/11/14
153. 304 Case Keenum Chuck Clements Chuck	52.	305	Kevin Kolb	22-34-1	3	UCF	10/28/06
Chuck Clements 23-38-0 1 Kansas 9/1/5			Case Keenum	30-37-0	3		10/8/11
156. 302 Kyle Allen 31-33-0 2 Rice 9/16/1 Jason McKinley 29-50-1 4 Army 10/10/9 158. 301 David Piland 30-57-1 2 Mississippi State 10/9/1			Chuck Clements		1	Kansas	9/1/94
156. 302 Kyle Allen 31-33-0 2 Rice 9/16/1 Jason McKinley 29-50-1 4 Army 10/10/9 158. 301 David Piland 30-57-1 2 Mississippi State 10/9/1						at Texas	11/5/88
Jáson McKinley 29-50-1 4 Army 10/10/9 158. 301 David Piland 30-57-1 2 Mississippi State 10/9/1	156.	302	Kyle Allen	31-33-0			9/16/17
158.			Jáson McKinley	29-50-1			10/10/98
Kevin Kolb 24-28-0 2 at Army 11/15/0	158.	301	David Piland	30-57-1			10/9/10
			Kevin Kolb			at Army	11/15/03
						· 	

165

HOUSTON FOOTBALL

300-YARD PASSERS

	Yds.	C-A-I	TDs	500-yard • 19 400-ya Opponent	ra) Date
1.	559	44-54-1	5	Southern Miss	10/31/09
2.	536	51-76-0	5	at UTEP	10/3/09
3.	534	24-37-1	9	Rice	10/27/11
4.	532	45-69-0	3	vs. Penn State	1/1/12
Tick		Bowl (Fort	Worth	, Texas)	
5.	527	56-75-3	5	at East Carolina	12/5/09
6.	524	40-60-0	3	at Tulsa	11/7/09
7.	494	30-54-1	5	at Rice	11/29/08
8.	480	41-51-0	3	UTEP	11/22/08
9.	471	30-46-0	2	at UTEP	9/29/11
10.	458	26-41-0	5	at North Texas	9/10/11
11.	457	33-46-0	5	at Tulsa	11/25/11
12.	435	38-58-1	1	Texas Tech	9/26/09
13.	434	39-52-2	4	at Mississippi State	10/10/09
14.	415	29-34-0	2	Georgia State	9/24/11
<u>15.</u>	407	39-44-0	2	at UAB	11/5/11
16.	405	29-39-0	5	Memphis	11/21/09
17. 18.	404	28-36-1 24-37-0	2	at SMU	10/18/08
18. 19.	402 401	24-37-0 37-45-1	6 3	Tulsa at East Carolina	11/15/08 9/27/08
19. 20.	392	33-43-0	5	Southern	8/30/08
20. 21.	387	35-61-0	4	at Oklahoma State	9/6/08
21.	385	37-54-3	3	at Colorado State	9/20/08
23.	384	29-40-1	4	Tulane	11/8/08
23. 24.	376	24-28-0	6	Marshall	10/22/11
				hip (Robertson Stadiı	
25.	373	41-67-2		Southern Miss	12/3/11
26.	371	33-46-0	2	at Tulane	10/24/09
27.	366	32-46-1	3	at #5/6 Oklahoma St.	9/12/09
28.	362	34-57-1	4	vs Air Force	9/13/08
29.	360	24-36-0	2	UAB	10/8/08
30.	359	23-30-1	4	Northwestern State	9/5/09
31.	351	25-40-2	3	at Louisiana Tech	9/17/11
32.	337	33-56-1	3	at UCF	11/14/09
		Bowl (For			40/00/00
	335	23-38-0	1	vs. TCU	12/28/07
34.	325	22-29-0	3	at Tulane	11/10/11
35.	323	25-31-0	2	Rice SMU	11/28/09
36. 37.	318	30-45-0	1 2	at Marshall	11/19/11
37. 38.	317 310	22-41-2 30-40-0	2	UCLA	10/28/08 9/3/11
30. 39.	304	30-40-0	3	vs. East Carolina	10/8/11
37.	304	30-37-0	3	vs. East Calvilla	10/0/11
VE	VIN K	OLB (17	1 /1 40	(August)	
1.	434	17-36-0	4	TCU	10/25/03
				mphis, Tenn.)	10/25/05
t2.	386	26-39-1	3	vs. South Carolina	12/29/06
		25-44-0	1	Memphis	10/15/05
4.	375	29-44-1	2	Louisville	11/20/04
5.	367	24-31-0	2	Louisiana-Lafayette	10/7/06
6.	350	24-41-1	3	Tulane	9/9/06
7.	345	19-36-0	1	at Southern Miss	10/7/04
8.	339	22-38-0	2	at Southern Miss	10/14/06
		lawai'i Boı			
9.	332	19-34-2	2	at Hawai'i	12/25/03
10.	331	32-50-5	5	at UTEP	9/16/05
11.	321	20-29-0	4	Mississippi State	9/20/03
12.	315	24-35-0	2	Southern Miss	11/13/05
t13.	313	21-28-0	4	Oklahoma State	9/23/06
		19-30-1	2	at UCF	11/5/05
	312	24-43-2	2	Oregon	9/1/05
<u>15.</u> 16. 17.	305 301	22-34-1 24-28-0	3 2	UCF at Army	10/28/06 11/15/03

DΑ	VID K	LINGLER	(16)	
		a • 5 500-ya ne (Tokyo)	ara •	13 400-yard)	
1.	716	41-70-1	7	vs. Arizona State	12/1/90
2.	572	41-58-2	11	Eastern Washington	11/17/90
3.	563	36-53-4	7	TCU	11/3/90
4.	533	41-70-2	6	Texas Tech	11/30/91
5.	510	36-57-0	9	Louisiana Tech	8/31/91
6.	461	48-76-1	5	at SMU	10/20/90
7.	460	35-57-3	2	Baylor	10/5/91
8. 9.	457 454	34-51-3 34-56-2	7 2	Arkansas Rice	10/27/90 9/29/90
9. 10.	435	29-54-0	5	at Texas Tech	9/29/90
11.	429	30-63-1	4	at TCU	11/23/91
12.	426	30-54-1	5	UNLV	9/8/90
13.	405	35-68-0	2	at Baylor	10/6/90
14.	395	27-37-2	5	at Rice	11/16/91
15.	352	24-51-2	1	Texas A&M	10/13/90
16.	332	30-58-4	1	at Illinois	9/21/91
				500-yard • 10 400-ya	
1.	517	25-41-1	6	SMU	10/21/89
2.	514	33-53-1	6	Baylor	10/7/89
3.	503	41-69-4	2	at Arizona State	9/23/89
4.	477	42-63-0	6	at TCU	11/4/89
5.	475	37-63-2	4	Texas Tech	11/25/89
6.	471	39-53-0	1	Rice	11/26/88
7.	413	30-45-0	7	Temple	9/30/89
8.	411	29-47-2	4	Texas	11/11/89
9.	404	31-62-3	1	Baylor	10/3/87
10.	400	36-51-1	2	at Rice	12/2/89
11.	390	30-48-1	5	at UNLV	9/2/89
12.	352	34-46-0	3	vs. Arkansas at Texas Tech	10/28/89
13. 14.	348 304	35-61-1 20-44-1	5	at Texas	11/19/88 11/5/88
17.	301	20 11 1	,	ut icxus	11/3/00
DA	VID P	ILAND (9) (1 !	500-yard • 3 400-yard)
1.	580	53-77-0	4	Louisiana Tech	9/8/12
2.	467	28-47-1	4	at Southern Miss	11/20/10
3.	441	32-61-3	2	at Texas Tech	11/27/10
4.	362	32-44-0	1	UAB	10/13/12
5.	361	26-43-1	2	vs. Rice	9/29/12
6.	356	22-51-1	4	at East Carolina	11/4/12
7.	334	27-44-2	4	UCF	11/5/10
8.	321	31-41-0	2	North Texas	10/6/13
9.	301	30-57-2	2	Mississippi State	10/9/10
		IcKINLEY	<i>l</i> (9)		
1.	376	25-42-1	5	at Cincinnati	11/14/98
2.	354	29-53-2	2	at LSU	9/9/00
3.	349	32-47-1	2	at Rice	9/2/00
4.	342	26-42-0	2	at Louisville	10/25/97
5.	338	28-47-0	2	SMU	9/30/000
6.	336	31-48-2	1	Army	9/16/00
7. 8.	330 310	30-40-1 17-26-0	2	at Cincinnati at Minnesota	10/7/00
8. 9.	302	17-26-0 29-50-1	4	Army	9/27/97 10/10/98
٦.	JUZ	∠ <i>7</i> -JU ⁻ I		, umy	10/ 10/ 70
JIN 11.6	IMY K	LINGLEF	R (9)	9 300-yard)	
1.	613	46-71-1	7 7	Rice	11/28/92
2.	488	28-57-1	3	Texas A&M	11/12/92
3.	464	24-49-3	5	at Texas	10/24/92
4.	412	33-57-1	2	at Texas Tech	11/21/92
5.	392	42-65-5	4	TCU	10/31/92
6.	385	34-52-2	2	at SMU	11/7/92
_	227	20 51 2	2	4 T. I.	0/5/02

GR	FG W	ARD Jr. (8	R)		
1	487	47-67-1	4	at Memphis	11/25/16
2	389	32-38-0	3	UConn	9/29/16
3.	360	27-45-1	2	at Cincinnati	12/6/14
4	359	32-50-2	3	at Navy	10/8/16
5.	336	30-45-5	2	Tulane	11/8/14
6.	326	24-36-2	1	at Cincinnati	9/15/16
7.	321	23-40-0	2	vs. Oklahoma	9/3/16
8.	308	26-35-0	3	Navy	11/27/15
D'E	ERIO I	(ING (6)	3 40	0-vard)	
1.	431	30-51-0	5	at Texas Tech	9/15/18
2.	419	28-40-2	5	#21/20 SMU	10/27/18
3.	413	25-38-0	3	at Navy	10/20/18
4.	330	15-21-0	3	ECU	11/4/17
5.	322	28-46-1	5	Temple	11/10/18
6.	320	17-24-0	3	at Rice	9/1/18
CH	uck (LEMENT	S (5	(1 400-yard)	
1.	401	35-48-2	3	at TCU	10/7/95
2.	328	18-24-1	4	Memphis	10/19/96
3.	323	36-66-2	0	Cincinnati	11/13/93
4.	321	26-36-1	3	Sam Houston State	8/31/96
5.	304	23-38-0	1	Kansas	9/1/94
		N TUNE (
1.	407	18-33-1	2	SMU	10/24/19
2.	393 319	23-35-4	2	Navy	11/30/19
3. 4.	319	20-33-2 24-34-0	3	Tulane	10/8/20 10/24/20
5.	310	21-31-0	2	at Navy BYU	10/24/20
٥.	310	21310	_	510	10/10/20
DA		ACUS (4)	(14	00-yard)	
1.	450	34-58-2	2	at Rice	11/28/87
2.	376	36-50-1	3	at Temple	11/14/87
3.	368	20-25-0	4	Tulsa	10/15/88
4.	309	25-43-2	2	vs. Louisiana Tech	9/10/88
JOI	HN O'	KORN (4)			
1.	364	24-30-0	5	at Rutgers	10/26/13
2.	363	29-45-3	3	vs. BYÜ	10/19/13
3.	312	24-36-0	4	at UTSA	9/28/13
4.	307	30-52-0	3	at BYU	9/11/14
MI	CK ED	DY (2)			
1.	358	25-49-7	2	USF	11/23/02
2.	331	28-42-2	2	Memphis	10/13/01
		RD JONE	S (2	·	
1.	368	25-46-3	2	Tulane	11/24/12
2.	316	31-44-0	5	at Marshall	11/17/12
GE	RALD	LANDRY	(2)		
1.	388	23-43-3	3	at Arkansas	10/26/85
2.	340	17-26-0	3	Texas Tech	11/19/83
				- 1	
KE		OBERTSO		•	10/5/01
1.	367	27-41-2	1	at Army	10/6/01
2.	364	20-33-1	3	Texas	9/22/01
ΚY	LE AL	LEN (1)			
1.	309	31-33-0	2	Rice	9/16/17
BL	<u>ake</u> j	OSEPH (1			
1.	318	11-18-1	3	Rice	10/13/07
DΛ	MAIR	DOUGLA	C /	1)	
טע 1.	NALU 319	19-28-2	1 3 (2	SMU	10/19/91
1.	J17	17-20-2		JIVIU	10/ 13/ 31





7. 327 30-51-2

8. 316 24-42-0 3 SMU

24-35-1 5

2

at Tulsa

Louisiana-Lafayette

at Wyoming

Memphis

ED POWERS (1)

364 23-49-3

KYLE POSTMA (1)1. 315 29-40-1

9/5/92

10/16/93

10/3/92

10/17/87

10/19/17

RECORDS

		RE		IVII	VG
RE	CEIV	ING YARDS •	GAMI		
Rk.		Player	Rec.	Opponent	Date
1.	346	Donnie Avery	13	Rice	10/13/07
2.	318	Patrick Edwards	7	Rice	10/27/11
3.	262	Elmo Wright	4	Wyoming	11/22/69
4.	255	Paul Smith	6	SMU	10/21/89
5.	249	Elmo Wright	7	Idaho	11/16/68
6.	244	Elmo Wright	8	Cincinnati	10/4/68
Con	ferenc	e USA Champions	hip (G	reenville, N.C.)	
7.	241	James Cleveland	19	at East Carolina	12/5/09
8.	235	Linell Bonner	17	at Memphis	11/25/16
9.	232	Brandon Middleto	on 6	TCU	10/25/03
10.	231	Robert Ford	7	San Diego State	10/14/72
Tick	etCity	Bowl (Fort Worth	n, Texas	:)	
11.	228	Patrick Edwards	10	vs. Penn State	1/1/12
12.	223	Manny Hazard	19	Texas	11/11/89
13.	224	Jason Phillips	16	at Louisiana Tech	9/10/88
14.	218	Manny Hazard	13	Baylor	10/7/89
15.	211	Marquez Stevens	on 5	SMU	10/24/19
16.	207	Jason Phillips	11	Rice	11/26/88
17.	205	Ken Hebert	5	Tampa	10/26/56
Aut	oZone	Liberty Bowl (Me	mphis,	Tenn.)	
t18.	201	Vincent Marshall	9	vs. South Carolina	12/29/06
		Manny Hazard	8	vs. Arizona	12/1/90
		Warren McVea	6	Mississippi State	11/6/65
21.	200	Elmo Wright	12	Oklahoma State	9/27/69
		ING YARDS •	SEAS	ON	
Rk.	Yd				Year
1.	1,7				2011
2.	1,6	,			1989
3.	1,4				2007
4.	1,4				1988
5.	1,2		,		1969
6.	1,2				1991
7.	1,2			ton	2003
8.	1,2				2011
9.	1,2				2015
10.	1,2				2009
11.	1,2			erry	2013
12.	1,1				1968
13.	1,1				2016
14.	1,1				1988
15.	1,1				2010
16.	1,0				2017
17.	1,0			l	2004
18.	1,0				2009
19.	1,0	,			2008
20.	1,0				2009
21	1 0	10 Marguaz	Ltauran	-on	2010

21.	1,019	Marquez Stevenson	2018
		VADDA ALDEED	
KEC	EIVING.	YARDS • CAREER	
Rk.	Yds.	Player	Years
1.	4,507	Patrick Edwards	2008-11
2.	3,770	Vincent Marshall	2003-06
3.	3,493	Tyron Carrier	2008-11
4.	3,347	Elmo Wright	1968-70
5.	3,289	Donnie Avery	2004-07
6.	2,873	Brandon Middleton	1999-03
7.	2,810	Orlando Iglesias	1997-01
8.	2,635	Manny Hazard	1989-90
9.	2,612	Deontay Greenberry	2012-14
10.	2,430	Steven Dunbar	2014-17
11.	2,324	Linell Bonner	2013-17
12.	2,319	Jason Phillips	1987-88
13	2,269	Marquez Stevenson	2016-20
14.	2,014	James Cleveland	2009-10
15.	1,927	Marcus Grant	1989-91
16.	1,821	Don Bass	1974-77
17.	1,785	Ken Hebert	1965-67
18.	1,762	James Dixon	1987-88
19.	1,754	Daniel Spencer	2011-14
20.	1,718	Kimble Anders	1985-89

21.	1,707	Charles Sims	2009-12
22.	1,705	Brian Robinson	1998-02
23.	1,687	Demarcus Ayers	2013-15
24.	1,672	Freddie Gilbert	1991-92
25.	1,628	Ron Peters	1991-94
26.	1,624	Justin Johnson	2007-11
27.	1,602	Jeron Harvey	2005-07
28.	1,567	Chance Allen	2015-16
29.	1,566	Mark Hafner	2004-08
30.	1,516	Brian Williams	1987-90
31	1,467	Keith Corbin	2016-20
32.	1,449	Carl Hilton	1982-85
33.	1,408	Lonell Phea	1978-81
34.	1,375	Chuck Weatherspoon	1987-90
35.	1,371	Charles West	1993-96
36.	1,308	Kierrie Johnson	2008-10
37.	1,302	Patrick Cooper	1988-90
38.	1,295	Sherman Smith	1990-93
39.	1,287	Damion Johnson	1993-96
40.	1,278	Larry Shepherd	1982-85
41.	1,273	David Roberson	1980-83
42.	1,236	Tracy Good	1989-92
43.	1,224	Keith Jack	1992-93
44.	1,219	KeyKowa Bell	1998-02
45.	1,176	Paul Smith	1986-89
46.	1,149	Robbie Wheeler	1995-97
47.	1,141	Verlond Brown	1989-91
48.	1,004	Bryce Beall	2008-11

40.	1,0	104 bi yce beali		2000-11
DE	ren:	TIONS CAME		
	No.	Flons • GAME Player	Onnonont	Date
		ce USA Championshi	Opponent	vale
t1.	19	James Cleveland	at East Carolina	12/5/09
ιι.	12	Manny Hazard	Texas	11/11/89
		Manny Hazard	at TCU	11/4/89
4.	17	Linell Bonner	at Memphis	11/25/16
t5.	16	Freddie Gilbert	Texas Tech	11/30/91
IJ.	10	Freddie Gilbert	at Miami (Fla.)	9/12/91
		Manny Hazard	at Arizona State	9/23/89
		Jason Phillips	Louisiana Tech	9/10/88
t9.	15	James Dixon	Rice	11/26/88
		Jason Phillips	at TCU	10/31/87
		Brian Robinson	Army	9/16/00
		Sherman Smith	SMU	11/7/92
t13.	14	Deontay Greenberry	at Temple	9/7/13
		James Cleveland	at UTEP	10/3/09
		Freddie Gilbert	at Rice	11/16/91
		Manny Hazard	at Rice	12/2/89
		Manny Hazard	at Texas A&M	10/14/89
		Jason Phillips	Baylor	10/3/87
t19.	13	Linell Bonner	Tulsa	10/15/16
		Demarcus Ayers	Memphis	11/14/15
		Kimble Anders	at Rice	11/28/87
		Donnie Avery	Rice	10/13/07
		James Cleveland	Southern Miss	10/31/09
		James Dixon	at Texas Tech	11/19/88
		Orlando Iglesias	UAB	11/17/01
t26.	12	Linell Bonner	UConn	9/29/16
Ticke	etCity	Bowl (Fort Worth, 1		
		Justin Johnson	vs. Penn State	1/1/12
		Tyron Carrier	at UAB	11/5/11
		James Cleveland	at Tulsa	11/7/09
		James Dixon	at Temple	11/14/87
		James Dixon	at Louisiana Tech	9/10/88
		Patrick Edwards	East Carolina	10/8/11
		Orlando Iglesias	East Carolina	10/30/99
Conf	erenc	e USA Championship		-
		Justin Johnson	Southern Miss	12/3/11
		Jason Phillips	at Rice	11/28/87
		Brian Robinson	at East Carolina	11/11/00
		Brian Robinson	at Cincinnati	10/7/00
		Elmo Wright	at Oklahoma State	9/27/69

t39. 11 Deontay Greenberry Tulane

11/8/14

	Deontay Greenberry	BYU	10/19/13
	Dewayne Peace	Louisiana Tech	9/8/12
	Charles Sims	Louisiana Tech	9/8/12
Conference	e USA Championship	(Greenville, N.C.)	
	Tyron Carrier	at East Carolina	12/5/09
	Patrick Edwards	at Tulsa	11/7/09
	Tyron Carrier	at East Carolina	12/5/09
	James Cleveland	at Mississippi State	10/10/09
	Tyron Carrier	at UTEP	10/3/09
	Mark Hafner	Tulane	11/8/08
	Patrick Edwards	at East Carolina	9/27/08
	Brian Robinson	at Tulane	11/4/00
	Orlando Iglesias	Southern Miss	11/7/98
	Jerrian James	Army	10/10/98
	Jerrian James	at Tennessee	9/26/98
	James Dixon	Texas Tech	11/21/87
	Jason Phillips	at Arkansas	10/24/87
TicketCity	Bowl (Fort Worth, To	exas)	
t56. 10	Steven Dunbar	vs. Fresno State	12/24/17
	Steven Dunbar	at Tulsa	10/14/17
	Linell Bonner	Rice	9/16/17
	Linell Bonner	Rice	9/16/17
	Demarcus Ayers	Tennessee Tech	9/5/15
	Demarcus Ayers	at Cincinnati	12/6/14
	Deontay Greenberry	Tulsa	11/22/14
	Daniel Spencer	at BYU	9/11/14
	Ronnie Williams	Tulane	11/24/12
	Dewayne Peace	at UCLA	9/15/12
TicketCity	Bowl (Fort Worth, To		
	Patrick Edwards	vs. Penn State	1/1/12
Conference	e USA Championship		
	Charles Sims	Southern Miss	12/3/11
	Tyron Carrier	UCLA	9/3/11
	Patrick Edwards	at Texas Tech	11/27/10
	Patrick Edwards	UCF	11/5/10
	Tyron Carrier	Mississippi State	10/9/10
	Tyron Carrier	Southern Miss	10/31/09

Texas Tech

at East Carolina

at SMU

vs TCU

SMU at Southern Miss

SMU

at LSU

Tulane

at Temple

at Cincinnati

9/26/09

10/18/08

9/27/08

12/28/07 11/4/07 10/7/04

9/30/00

9/9/00

11/14/98

11/22/97

11/14/87

RECEPTIONS · SEASON

Charles Sims

Mark Hafner

Tyron Carrier Texas Bowl (Reliant Stadium, Houston) Donnie Avery

Donnie Avery

Kendal Briles KeyKowa Bell

Brian Robinson

Michael Kinslow

Kimble Anders

Jerrian James

Rk.	No.	Player	Year
1.	142	Manny Hazard	1989
2.	108	Jason Phillips	1988
3.	106	Freddie Gilbert	1991
4.	104	James Cleveland	2009
5.	103	Sherman Smith	1992
6.	102	James Dixon	1988
7.	99	Jason Phillips	1987
t8.	98	Linell Bonner	2016
		Demarcus Ayers	2015
10.	96	Tyron Carrier	2011
t11.	91	Donnie Avery	2007
		Tyron Carrier	2009
13.	89	Patrick Edwards	2011
14.	87	Justin Johnson	2011
15.	86	Mark Hafner	2008
16.	85	Patrick Edwards	2009
17.	82	Deontay Greenberry	2013
18.	81	Brian Robinson	2000
t19.	80	Tyron Carrier	2008
		Vincent Marshall	2006
		Jerrian James	1998
t22.	78	Marcus Grant	1991
		Manny Hazard	1990
24.	75	Marquez Stevenson	2018
25.	72	Deontary Greenberry	2014

RECEIVING RECORDS

RECEPTIONS • CAREER			
Rk.	No.	Player	Years
1.	320	Tyron Carrier	2008-11
2.	291	Patrick Edwards	2008-11
3.	272	Vincent Marshall	2003-06
4.	222	Orlando Iglesias	1997-01
5.	220	Manny Hazard	1989-90
6.	210	Donnie Avery	2004-07
7.	207	Jason Phillips	1987-88
8.	203	Linell Bonner	2013-17
9.	201	Deontay Greenberry	2012-14
10.	180	Steven Dunbar	2014-17
t11.	161	James Cleveland	2009-10
		James Dixon	1987-88
t13.	158	Charles Sims	2009-12
		Freddie Gilbert	1991-92
15.	155	Kimble Anders	1985-89
16.	153	Elmo Wright	1968-70
17.	147	Marquez Stevenson	2016-20
18.	145	Mark Hafner	2004-08
19.	142	Demarcus Ayers	2013-15
20.	140	Sherman Smith	1990-93
21.	138	Tracy Good	1989-92
22.	137	Brandon Middleton	1999-03
23.	136	Brian Robinson	1998-02
24	129	Daniel Spencer	2011-13
25.	127	Charles West	1993-96
26.	120	Justin Johnson	2007-11
27.	117	Chuck Weatherspoon	1987-90
28.	116	Marcus Grant	1989-91
29.	112	Chance Allen	2015-16
30.	110	Jeron Harvey	2005-07
31.	106	Carl Hilton	1982-85
32.	105	Don Bass	1974-77
33.	103	Robbie Wheeler	1995-97
34.	100	Ron Peters	1991-94
t35.	98	Damion Johnson	1993-96
		KeyKowa Bell	1998-02

TOUCHDOWN RECEPTIONS • GAME

James Cleveland

L.J. Castile

Mark Hafner

nĸ.	ALL.	riayer	opponent	vale
t1.	5	Patrick Edwards	Rice	10/27/11
		Manny Hazard	Baylor	10/7/89
t3.	4	Patrick Edwards	at Tulsa	11/25/11
		Jason Phillips	at Texas	11/5/88
		Don Bass	TCU	10/30/76
		Elmo Wright	Wyoming	11/22/69
		Elmo Wright	ldaho	11/16/68
		Ken Hebert	Tampa	10/29/66
t9.	3	Bryson Smith	Temple	11/10/18
		Deontay Greenberry	at Rutgers	10/26/13
		Patrick Edwards	at Tulane	11/10/11
		Patrick Edwards	UCF	11/5/10
		Patrick Edwards	at Rice	10/16/10
Conf	erence	USA Championship (G	reenville N.C.)	
		lames Cleveland	at Fast Carolina	12/5/09

Marcus Gr Played in Tokyo	ant
Freddie G	
Ron Peter	-

John Brown III	vs. Arizona State	12/1/90
Manny Hazard	vs. Arizona State	12/1/90
Marcus Grant	TCU	11/3/90
Manny Hazard	at SMU	10/20/90
Manny Hazard	at TCU	11/4/89
Manny Hazard	SMU	10/21/89
Paul Smith	SMU	10/21/89
Manny Hazard	Temple	9/3/89
James Dixon	at Missouri	9/17/88
Don Bass	TCU	10/30/76
Robert Ford	San Diego State	10/14/72
Elmo Wright	Mississippi State	10/4/69
Elmo Wright	at Florida State	9/20/69

at Tulsa

at Rice

Rice Texas Tech

at TCU

vs Air Force

11/7/09

11/29/08

9/13/08 11/28/92

11/30/91

11/23/91

10/13/51

TOUCDOWN RECEPTIONS • SEASON

Rk.	Att.	Player	Year
1.	22	Manny Hazard	1989
2.	20	Patrick Edwards	2011
3.	15	Jason Phillips	1988
t4.	14	James Cleveland	2009
		Brandon Middleton	2003
		Elmo Wright	1969
7.	13	Patrick Edwards	2010
8.	12	Justin Johnson	2011
t9.	11	Deontay Greenberry	2013
		Mark Hafner	2008
		Ron Peters	1992
		James Dixon	1988
		Elmo Wright	1968
		Ken Hebert	1966
t15.	10	Keith Corbin	2018
		Marcus Grant	1991
		Patrick Cooper	1990
t18.	9	Marquez Stevenson	2019
		Marquez Stevenson	2018
		Tyron Carrier	2008
		Manny Hazard	1990
		Paul Smith	1989
		Elmo Wright	1970

TOUCHDOWN RECEPTIONS • CAREER Rk. Att. Player

Patrick Edwards

43

Years

2008-11

Elmo Wright Manny Hazard Vincent Marshall Brandon Middleton Marquez Stevenson Tyron Carrier Ken Hebert Deontay Greenberry James Cleveland Donnie Avery Patrick Cooper Jason Phillips Orlando Iglesias L.J. Castile Mark Hafner Marcus Grant Don Bass	1968-70 1989-90 2003-06 1999-03 2016-20 2008-11 1965-67 2012-14 2009-10 2004-07 1988-90 1987-88 1997-01 2007-09 2004-08
Vincent Marshall Brandon Middleton Marquez Stevenson Tyron Carrier Ken Hebert Deontay Greenberry James Cleveland Donnie Avery Patrick Cooper Jason Phillips Orlando Iglesias L.J. Castile Mark Hafner Marcus Grant	2003-06 1999-03 2016-20 2008-11 1965-67 2012-14 2009-10 2004-07 1988-90 1987-88 1997-01 2007-09
Brandon Middleton Marquez Stevenson Tyron Carrier Ken Hebert Deontay Greenberry James Cleveland Donnie Avery Patrick Cooper Jason Phillips Orlando Iglesias L.J. Castile Mark Hafner Marcus Grant	1999-03 2016-20 2008-11 1965-67 2012-14 2009-10 2004-07 1988-90 1987-88 1997-01 2007-09
Marquez Stevenson Tyron Carrier Ken Hebert Deontay Greenberry James Cleveland Donnie Avery Patrick Cooper Jason Phillips Orlando Iglesias L.J. Castile Mark Hafner Marcus Grant	2016-20 2008-11 1965-67 2012-14 2009-10 2004-07 1988-90 1987-88 1997-01 2007-09
Tyron Carrier Ken Hebert Deontay Greenberry James Cleveland Donnie Avery Patrick Cooper Jason Phillips Orlando Iglesias L.J. Castile Mark Hafner Marcus Grant	2008-11 1965-67 2012-14 2009-10 2004-07 1988-90 1987-88 1997-01 2007-09
Ken Hebert Deontay Greenberry James Cleveland Donnie Avery Patrick Cooper Jason Phillips Orlando Iglesias L.J. Castile Mark Hafner Marcus Grant	1965-67 2012-14 2009-10 2004-07 1988-90 1987-88 1997-01 2007-09
Deontay Greenberry James Cleveland Donnie Avery Patrick Cooper Jason Phillips Orlando Iglesias L.J. Castile Mark Hafner Marcus Grant	2012-14 2009-10 2004-07 1988-90 1987-88 1997-01 2007-09
James Cleveland Donnie Avery Patrick Cooper Jason Phillips Orlando Iglesias L.J. Castile Mark Hafner Marcus Grant	2009-10 2004-07 1988-90 1987-88 1997-01 2007-09
Donnie Avery Patrick Cooper Jason Phillips Orlando Iglesias L.J. Castile Mark Hafner Marcus Grant	2004-07 1988-90 1987-88 1997-01 2007-09
Patrick Cooper Jason Phillips Orlando Iglesias L.J. Castile Mark Hafner Marcus Grant	1988-90 1987-88 1997-01 2007-09
Jason Phillips Orlando Iglesias L.J. Castile Mark Hafner Marcus Grant	1987-88 1997-01 2007-09
Orlando Iglesias L.J. Castile Mark Hafner Marcus Grant	1997-01 2007-09
L.J. Castile Mark Hafner Marcus Grant	2007-09
Mark Hafner Marcus Grant	
Marcus Grant	2004-08
Don Racc	1989-91
מכמע ווטע	1974-77
Justin Johnson	2007-11
Ron Peters	1991-94
Freddie Gilbert	1991-92
James Dixon	1987-88
Carl Hilton	1982-85
Keith Corbin	2016-20
Linell Bonner	2013-17
Daniel Spencer	2011-14
Verlond Brown	1989-91
Chance Allen	2015-16
Kierrie Johnson	2008-10
Tracy Good	1989-92
	1990-91
	2014-17
	1998-02
	1995-97
	1987-90
Paul Smith	1986-89
1/* 1 1 A 1	1985-89
	1969-71
	Verlond Brown Chance Allen Kierrie Johnson Tracy Good John Brown III Steven Dunbar Brian Robinson Robbie Wheeler Brian Williams

300-YARD RECEIVING GAMES • SEASON

Rk.	No.	Player	Years
1.	1	Patrick Edwards	2011
	1	Donnie Avery	2007

300-YARD RECEIVING GAMES • CAREER

Rk.	No.	Player	Years
1.	1	Patrick Edwards	2008-11
	1	Donnie Avery	2004-07

200-YARD RECEIVING GAMES • SEASON

Rk.	No.	Player	Years
t1.	2	Manny Hazard	1989
		Jason Phillips	1988
		Elmo Wright	1969
		Elmo Wright	1968
t5.	1	Marquez Stevenson	2019
		Linell Bonner	2016
		Patrick Edwards	2011
		James Cleveland	2009
		Donnie Avery	2007
		Vincent Marshall	2006
		Brandon Middleton	2003
		Manny Hazard	1990
		Paul Smith	1989
		Robert Ford	1972
		Warren McVea	1965
		Ken Hebert	1956

200-YARD RECEIVING GAMES • CAREER

Rk.	No.	Player	Years
1.	4	Elmo Wright	1968-70
2.	3	Manny Hazard	1989-90
3.	2	Jason Phillips	1987-88
t4.	1	Marquez Stevenson	2016-20
		Linell Bonner	2013-17
		Patrick Edwards	2008-11
		James Cleveland	2009-10
		Donnie Avery	2004-07
		Vincent Marshall	2003-06
		Brandon Middleton	1999-03
		Paul Smith	1987-89
		Robert Ford	1970-72
		Warren McVea	1965-67
		Ken Hebert	1965-67

100-VARD RECEIVING GAMES . CONSECUTIVE

IUU		RECEIVING GAN	IES • CONSECUTIVE
Rk.	No.	Player	Dates
t1.	6	Marcus Grant	Oct. 19 - Nov. 30, 1991
		Manny Hazard	Sept. 2 – Oct. 21, 1989
3.	5	James Dixon	Oct. 8 — Nov. 5, 1988
t4.	4	Patrick Edwards	Sept. 29 – Oct. 27, 2011
		Vincent Marshall	Oct. 2-30, 2004
		Manny Hazard	Nov. 4 – Dec. 2, 1989
		Elmo Wright	Nov. 29, 1968 – Oct. 4, 1969
t8.	3	Marquez Stevenson	Oct. 20 - Nov. 3, 2018
		Deontay Greenberry	Sept. 7 – Sept. 28, 2013
		Justin Johnson	Nov. 25, 2011 - Jan. 2, 2012
		Tyron Carrier	Sept. 12 - Oct. 3, 2009
		Tyron Carrier	Nov. 15-29, 2008
		Donnie Avery	Sept. 29 – Oct. 13, 2007
		Brandon Middleton	Nov. 15-29, 2003
		Brandon Middleton	Sept. 13-30, 2013
		Jason Phillips	Sept. 26 – Oct. 10, 1987
t17.	2	Steven Dunbar	Nov. 24 – Dec. 25, 2017
		Linell Bonner	Sept. 29 – Oct. 8, 2016
		Deontay Greenberry	Oct. 26 - Oct. 31, 2013
		Daniel Spencer	Oct. 19 – Oct. 26, 2013
		Dewayne Peace	Sept. 8-15, 2012
		Patrick Edwards	Nov. 20-27, 2011
		James Cleveland	Oct. 31 - Nov. 7, 2009
		James Cleveland	Oct. 3-10, 2009
		Donnie Avery	Nov. 24 – Dec. 29, 2007
		Vincent Marshall	Dec. 1-30, 2006
		Jeron Harvey	Oct. 7-14, 2006
		Brian Robinson	Nov. 4-11, 2000
		Jerrian James	Sept. 19-26, 1998
		Sherman Smith	Nov. 7-12, 1992
		Freddie Gilbert	Aug. 31 – Sept. 12, 1991
		Manny Hazard	Nov. 17 – Dec. 1, 1990
		Patrick Cooper	Sept. 29 – Oct. 6, 1990
		Jason Phillips	Nov. 19-26, 1988
		Jason Phillips	Oct. 8-15, 1988
		Jason Phillips	Sept. 10-17, 1988
		Elmo Wright	Nov. 1-8, 1969
		Riley Odoms	0ct. 2-15, 1971
		Elmo Wright	Oct. 26 - Nov. 2, 1968

Gene Shannon

RECEIVING RECORDS

100- Rk.	- YARD No.	RECEIVING GAMES • SEA! Player	SON Years
1.	10	Manny Hazard	1989
t2.	8	Patrick Edwards	2011
		Brandon Middleton	2003
		Marcus Grant	1991
5.	7	Donnie Avery	2007
		Jason Phillips	1988
		James Dixon	1988
t8.	6	Vincent Marshall	2004
		Elmo Wright	1969
t10.	5	Marquez Stevenson	2018
		Deontay Greenberry	2013
		Patrick Edwards	2010
		James Cleveland	2009
		Tyron Carrier	2008
		Elmo Wright	1968
t16.	4	Linell Bonner	2017
		Steven Dunbar	2017
		Linell Bonner	2016
		Demarcus Ayers	2015
		Daniel Spencer	2013
		Justin Johnson	2011
		Tyron Carrier	2009
		Vincent Marshall	2005
		Orlando Iglesias	2001
		Brian Robinson	2000
		Jerrian James	1998
		Freddie Gilbert	1991
		Manny Hazard	1990
		Jason Phillips	1987
		Ken Hebert	1966
t31.	3	Marquez Stevenson	2019
	,	Deontay Greenberry	2014
		Dewayne Peace	2012
		Patrick Edwards	2008
		Vincent Marshall	2006
		Donnie Avery	2005
		Orlando Iglesias	1998
		Sherman Smith	1992
		Chuck Weatherspoon	1989
		Bryan Willingham	1973
		Elmo Wright	1970
t42.	2	Marquez Stevenson	2020
112.	2	Keith Corbin	2018
		Steven Dunbar	2016
		Daniel Spencer	2013
		Tyron Carrier	2013
		James Cleveland	2010
		Patrick Edwards	2009
		Charles Sims	2009
		Mark Hafner	2009
		Kierrie Johnson	2008
		Jeron Harvey	2006
		Vincent Marshall	2003
		Brian Robinson	
		Orlando Iglesias	2002 1999
		Robbie Wheeler	1997
		Larkay James	1995
		Keith Jack	1993
		Freddie Gilbert	1992
		Ron Peters	1992
		John Brown III	1991
		Patrick Cooper	1990
		Paul Smith	1989
		David Roberson	1982
		Lonell Phea	1981
		Don Bass	1975
		Riley Odoms	1971
		Pat Orchin	1971

100	VADD	RECEIVING GAMES • CAREE	D
Rk.	No.	Player	n Years
1.	18	Patrick Edwards	2008-11
t2.	15	Vincent Marshall	2003-06
		Elmo Wright	1968-70
4.	14	Manny Hazard	1989-90
t5.	11	Tyron Carrier	2008-11
		Donnie Avery Brandon Middleton	2004-07 1999-03
		Jason Phillips	1987-88
t9.	10	Marquez Stevenson	2016-20
		Orlando Iglesias	1997-01
11.	9	Marcus Grant	1990-91
t12.	8	Linell Bonner	2013-17
		Deontay Greenberry	2012-14
.45		James Dixon	1987-88
t15.	7	Steven Dunbar	2014-17
t17.	6	James Cleveland Daniel Spencer	2009-10 2011-14
117.	U	Brian Robinson	1999-02
		Freddie Gilbert	1991-92
		Ken Hebert	1965-67
t21.	4	Chance Allen	2015-16
		Demarcus Ayers	2013-15
		Justin Johnson	2008-11
		John Brown III	1990-91
+26		Jerrian James	1998
t26.	3	Dewayne Peace Charles Sims	2011-12
		Mark Hafner	2009-12 2005-08
		Robbie Wheeler	1995-97
		Ron Peters	1991-94
		Sherman Smith	1990-93
		Keith Jack	1992-93
		Chuck Weatherspoon	1987-90
		Patrick Cooper	1987-90
		Brian Williams	1987-90
		Kimble Anders	1987-89
		Don Bass Bryan Willingham	1975-77 1972-74
t39.	2	Jeremy Singleton	2018 -
		Keith Corbin	2016-20
		Kierrie Johnson	2008-10
		Damion Johnson	1994-96
		Charles West	1993-96
		Larkay James	1992-95
		Paul Smith Kevin Johnson	1987-89 1983-85
		Carl Hilton	1982-85
		David Roberson	1981-83
		Lonell Phea	1979-81
		Pat Orchin	1970-71
		Riley Odoms	1969-71
		Warren McVea	1965-67
+52	1	Vic Hampel Nathaniel Dell	1951-52
t53.	1	Natnaniei veii Brvson Smith	2020 – 2018 –
		Courtney Lark	2016-19
		Markeith Ambles	2013-14
		Shane Ros	2010-14
		Xavier Maxwell	2012-13
		Larry McDuffey	2012-13
		L.J. Castile	2007-09
		Anthony Alridge	2005-07
		Kendal Briles Chad McCullar	2004-05 2003
		John Tyson	2003
		KeyKowa Bell	1999-02
		Daniel Adams	1991-94
		TiAndre Sanders	1990-93
		Tracy Good	1989-92
		Craig Alexander	1988-90
		Everett "Jet" Brown	1985-88
		Larry Shepherd	1982-85
		Willis Adams	1977-78

		Marshall Johnson	1972-74
		Robert Ford	1970-72
		Willie Roberts	1969
		Mike Spratt	1963-65
		Gene Shannon	1949-51
		George Nordgren	1946-47
1,00	O-YAR	D SEASONS • CAREER	
Rk.	No.	Player	Years
1.	3	Patrick Edwards	2008-11
t2.	2	Tyron Carrier	2008-11
		Elmo Wright	1968-70

t4.	1	Marquez Stevenson	2016-20
		Steven Dunbar	2013-17
		Demarcus Ayers	2013-15
		Deontay Greenberry	2012 -14
		Justin Johnson	2007-11
		James Cleveland	2009-10
		Vincent Marshall	2003-06
		Donnie Avery	2004-07
		Brandon Middleton	1999-03
		Jason Phillips	1987-88
		Manny Hazard	1989-90
		Marcus Grant	1990-91
		James Dixon	1987-88
MUL.	TIPLE	10+ RECEPTION RECEIV	ERS • GAME
Playe	rs		Date
n	D	. (11) Charles Cines (11)	

Dewayne Peace (11), Charles Sims (11)	
vs. Louisiana Tech	9/8/12
TicketCity Bowl (Fort Worth, Texas)	
Justin Johnson (12), Patrick Edwards (10)	
vs. Penn State	1/1/12
Conference USA Championship (Robertson Stadi	um, Houston)
Justin Johnson (12), Charles Sims (10)	
vs. Southern Miss	12/3/11
Conference USA Championship (Greenville, N.C.)	
James Cleveland (19), Tyron Carrier (11)	
at East Carolina	12/5/09
James Cleveland (12), Patrick Edwards (11)	
at Tulsa	11/7/09
James Cleveland (13), Tyron Carrier (10)	
vs. Southern Miss	10/31/09
Jason Phillips (16), James Dixon (12)	
at Louisiana Tech	9/10/88
Kimble Anders (13), Jason Phillips	

aı	at lemple 11/1						
MULTIPLE 1,000-YARD RECEIVERS • SEASON							
Rk.	Players	Years					
1.	James Cleveland (1,214), Tyron Carrier (1,029),						
	Patrick Edwards (1,021)	2009					
t2.	Patrick Edwards (1,752), Justin Johnson (1,229)	2011					
	Jason Phillips (1,444), James Dixon (1,103)	1988					

James Dixon (12), Kimble Anders (10)

Plaver	Rush Yds.	Rec. Yds.	Opponent	Date
Chuck Weatherspoon	163	111	at Rice	12/2/89
Chuck Weatherspoon	143	115	Arkansas	10/28/89

100+ RUSHING YDS/100+ RECEIVING YDS • GAME

11/28/87

169

HOUSTON FOOTBALL



RECEIVING RECORDS

RUSHING TD and RECEIVING TD • GAME Rush Rec					
Player	TDs	TDs	Opponent	Date	
Kyle Porter	1	1	at Navy	10/24/20	
Marguez Stevenson	1	1	at Rice	9/1/18	
Duke Catalon	<u> </u>	1	Rice	9/16/17	
Kenneth Farrow (2)	<u> </u>	1	at USF	11/1/14	
Daniel Spencer (2)	i	1	UNLV	9/11/14	
Greg Ward Jr.	1	1	Grambling State	9/6/14	
Kenneth Farrow	1	1	USF	10/31/13	
Ryan Jackson	1	1	vs. Rice	9/21/13	
Daniel Spencer	1	2	Southern	8/30/13	
Charles Sims (4)	2	2	at SMU	10/18/12	
Charles Sims (4)	1	1	North Texas	10/16/12	
Charles Sims (2)	2	1	at UTEP	9/29/11	
Michael Hayes (3)	1	1	at OTEP at North Texas	9/29/11	
, , ,	1	1			
Michael Hayes (2)			at Memphis	10/30/10	
Michael Hayes	1	11	Texas State	9/4/10	
Bryce Beall (4)	1	1	at #5/6 Oklahoma State	9/12/10	
Bryce Beall (3)	•	1	Northwestern State	9/5/09	
Charles Sims	1	1	Northwestern State	9/5/09	
Bryce Beall (2)	1	1	Marshall	10/28/08	
Bryce Beall	1	11	UTEP	11/22/08	
Anthony Alridge (3)	1	1	East Carolina	9/29/07	
Anthony Alridge (2)	1	1	at Tulane	9/15/07	
Anthony Alridge	1	1	at Oregon	9/1/07	
Roshawn Pope	1	1	Tulane	9/9/06	
Ryan Gilbert	2	1	at Tulane	10/8/05	
Vincent Marshall	1	2	TCU	10/25/03	
Chris Robertson	1	1	at UAB	10/12/02	
Joffrey Reynods	1	1	Texas	9/22/01	
Antowain Smith	5	1	Southern Miss	11/9/96	
Lamar Smith (3)	1	2	at Michigan	9/25/93	
Lamar Smith (2)	2	1	TCU	10/31/92	
Lamar Smith	2	1	Louisiana-Lafayette	10/3/92	
TiAndre Sanders	1	1	Texas	11/9/91	
Tokyo Dome (Tokyo)					
Chuck Weatherspoon (4)	1	1	vs. Arizona State	12/1/90	
Chuck Weatherspoon (3)	1	2	TCU	11/3/90	
Chuck Weatherspoon (2)	1	1	vs. Arkansas	10/28/89	
Chuck Weatherspoon	1	1	Baylor	10/7/89	
Kimble Anders (2)	1	1	at Texas A&M	10/10/87	
Kimble Anders	1	1	Sam Houston State	9/26/87	
Terald Clark	1	1	West Texas State	9/29/79	
Elmo Wright	1	1	Tulsa	11/23/68	
Tangerine Bowl (Orlan	do)				
Bobby Brezina	1	1	vs. Miami (Ohio)	12/22/62	
Don Brown	1	1	at Wichita State	11/16/57	
Harold Lewis	1	1	Mississippi State	9/29/56	
Tommy Hall	1	1	at Tulsa	11/5/55	
Max Clark (2)	1	1	Tulsa	12/2/50	
Max Clark	1	1	Midwestern State	11/24/50	
Gene Shannon	1	2	Trinity	11/19/49	
Conc Shamfoll	•	-	,	11/12/72	

THREE 100-YARD RECEIVERS • GAME		
Players (Yards)	Opponent	Date
Marquez Stevenson (141), Courtney Lark (106), Keith Corbin (104)	at Navy	10/20/18
L.J. Castile (144), Kierrie Johnson (142), Tyron Carrier (101)	at Rice	11/29/08
Freddie Gilbert (189), Sherman Smith (121, Ron Peters (105)	at Texas	10/24/92
Freddie Gilbert (156), John Brown III (136), Marcus Grant (133)	Texas Tech	11/30/91
Manny Hazard (201), John Brown III (174), Craig Alexander (100)	vs. Arizona State	12/1/90
Paul Smith (255), Brian Williams (173), Manny Hazard (143)	SMU	10/21/89
Manny Hazard (163), Kimble Anders (131), Paul Smith (104)	at Arizona State	9/23/89
Jason Phillips (155), James Dixon (124), Kimble Anders (100)	Tulsa	10/15/88

Jason Phillips (155), James Dixon (124), Kimble Ander	rs (100) Tulsa	10/15/88
TWO 100-YARD RECEIVERS • GAME		
Players (Yards)	Opponent "24 /20 HGE	Date
Jeremy Singleton (125), Marquez Stevenson (106)	#21/20 USF	10/27/18
Marquez Stevenson (177), Keith Corbin (103)	at Texas Tech	9/15/18
Linell Bonner (117), Steven Dunbar (112)	at Navy	10/8/16
Deontay Greenberry (168), Daniel Spencer (117)	at Rutgers	10/26/13
Daniel Spencer (186), Xavier Maxwell (136)	BYU	10/19/13
Daniel Spencer (157), Dewayne Peace (141)	Louisiana Tech	9/8/12
TicketCity Bowl (Fort Worth, Texas)		
Patrick Edwards (228), Justin Johnson (148)	vs. Penn State	1/1/12
Patrick Edwards (181), Justin Johnson (106)	at Tulsa	11/25/11
Patrick Edwards (125), James Cleveland (115)	at Southern Miss	11/20/10
Patrick Edwards (176), James Cleveland (167)	at Tulsa	11/7/09
James Cleveland (147), Tyron Carrier (115)	at UTEP	10/3/09
Charles Sims (122), Tyron Carrier (104)	Texas Tech	9/26/09
Mark Hafner (160), Patrick Edwards (103)	at SMU	10/18/08
Patrick Edwards (146), Kierrie Johnson (104)	at East Carolina	9/27/08
Vincent Marshall (139), Donnie Avery (112)	Memphis	10/15/05
Anthony Alridge (103), Donnie Avery (100)	Oregon	9/1/05
Vincent Marshall (190), Kendal Briles (101)	at Southern Miss	10/7/04
Sheraton Hawai'i Bowl (Honolulu)		
Vincent Marshall (157), Chad McCullar (103)	at Hawai'i	12/25/03
Brandon Middleton (122), Vincent Marshall (106)	TCU	10/25/03
Brandon Middleton (117), Orlando Iglesias (100)	Texas	9/22/01
Larkay James (133), Charles West (124)	at TCU	10/7/95
Ron Peters (163), Keith Jack (143)	Rice	11/28/92
Freddie Gilbert (115), Sherman Smith (110)	at SMU	11/7/92
Freddie Gilbert (132), Marcus Grant (123)	at Rice	11/16/91
Freddie Gilbert (180), Marcus Grant (173)	Louisiana Tech	8/31/91
Manny Hazard (164), Marcus Grant (103)	TCU	11/3/90
Chuck Weatherspoon (163), Manny Hazard (155)	at Rice	12/2/89
Chuck Weatherspoon (115), Patrick Cooper (101)	at Arkansas	10/28/89
Manny Hazard (218), Chuck Weatherspoon (115)	Baylor	10/7/89
John Brown III (168), Manny Hazard (100)	at UNLV	9/2/89
Jason Phillips (207), James Dixon (108)	Rice	11/26/88
Jason Phillips (171), James Dixon (129)	at Texas	11/5/88
Jason Phillips (121), James Dixon (116)	Texas A&M	10/8/88
James Dixon (160), Jason Phillips (129)	at Missouri	9/17/88
Jason Phillips (224), Brian Williams (105)	vs. Louisiana Tech	9/10/88
James Dixon (123), Jason Phillips (107)	Temple	11/14/87
Kimble Anders (120), Brian Williams (111)	at Wyoming	10/17/87
Riley Odoms (108), Willie Roberts (107)	Villanova	10/15/71





100-YARD RECEIVING GAMES

2021 SEASON

COACHING STAFF

k.	Yds.	GAMES (2) Player	Rec	TDs	Opponent	Date
1.	346	Donnie Avery	13	2	Rice	10/13/07
2.	318	Patrick Edwards	7	5	Rice	10/27/11
00	-YARD	GAMES (21)				
3.	262	Elmo Wright	7	4	Wyoming	11/22/69
1.	255	Paul Smith	6	3	SMU	10/21/89
5. ó.	249 244	Elmo Wright Elmo Wright	7 8	4	Idaho Cincinnati	11/16/68 10/4/68
		A Championship (Greenv			Circiniaci	10/7/00
7.	241	James Cleveland	19	3	at East Carolina	12/5/09
3.	235	Linell Bonner	17	1	at Memphis	11/25/16
9. 0.	232 231	Brandon Middleton Robert Ford	6 7	<u>2</u> 3	TCU San Diego State	10/25/03 10/14/72
1.	228	Patrick Edwards	10	2	vs. Penn State	1/1/12
2.	224	Manny Hazard	19	2	Texas	11/11/89
4	210	Jason Phillips	16	2	vs. Louisiana Tech	9/10/88
4. 5.	218 211	Manny Hazard Marquez Stevenson	13 5	5 2	Baylor SMU	10/7/89
б.	207	Jason Phillips	11	2	Rice	11/26/88
7.	205	Ken Hebert	5	4	Tampa	10/29/66
		erty Bowl (Memphis, Teni				42/22/24
8. Iava	201 d in Toky	Vincent Marshall	9	2	vs. South Carolina	12/29/06
iuye	u III IUK)	Manny Hazard	8	3	vs. Arizona State	12/1/90
		Warren McVea	6	2	Mississippi State	11/6/65
1.	200	Elmo Wright	12	1	at Oklahoma State	9/27/69
nn.	.VADD	GAMES (312)				
		(Honolulu)				
2.	197	Steven Dunbar	10	0	vs. Fresno State	12/24/17
3.	194	Manny Hazard	19	3	at TCU	11/4/89
24.	193	Manny Hazard	12	3	Temple	9/30/89
26.	190	Marcus Grant James Cleveland	13 13	2 2	SMU Southern Miss	10/19/9° 10/31/09
.0.	130	Vincent Marshall	4	0	at Southern Miss	10/31/02
18.	189	Donnie Avery	9	2	East Carolina	9/29/07
		Freddie Gilbert	11	1	at Texas	* 10/24/92
0.	188	Don Bass	5	3	TCU	10/30/76
1. 2.	187 186	Patrick Edwards Daniel Spencer	8 7	1 1	at North Texas BYU	9/10/11 10/19/13
3.	181	Patrick Edwards	8	4	at Tulsa	11/25/1
1.	180	Freddie Gilbert	11	2	Louisiana Tech	8/31/9
5.	177	Marquez Stevenson	9	2	at Texas Tech	9/15/18
7.	177 176	Patrick Edwards Patrick Edwards	10 11	0	at Texas Tech at Tulsa	11/27/10 11/7/09
, . 38.	175	Brandon Middleton	8	2	at LSU	9/9/00
		Jason Phillips	14	1	Baylor	10/3/87
10.	174	Jeron Harvey	5	2	Southern Miss	10/14/06
laye	d in Toky		,	2	Animama Chaha	12/1/0
12.	173	John Brown III Marcus Grant	<u>6</u> 8	3 1	vs. Arizona State Louisiana Tech	12/1/90 8/31/9
12.	173	Brian Williams	4	2	SMU	10/21/89
14.	171	Steven Dunbar	6	1	ECU	11/4/17
onfe	rence US	A Championship Game (I				42/2/4
		Justin Johnson Orlando Iglesias	12 8	<u>2</u> 1	Southern Miss at Minnesota	12/3/1 ² 9/27/97
		Jason Phillips	11	4	at Texas	11/5/88
		Kevin Johnson	6	2	Texas Tech	11/19/83
9.	170	Everett "Jet" Brown	8	2	TCU	11/1/86
). i1.	169 168	Patrick Edwards Deontay Greenberry	9	3	at Rice at Rutgers	10/16/10 10/26/13
٠	100	John Brown III	11	2	at UNLV	9/2/89
3.	167	James Cleveland	12	3	at Tulsa	11/7/09
4.	166	Pat Orchin	6	1	Memphis	11/6/7
<u>.</u>	165	Riley Odoms	7 14	2	San Jose State	10/2/7
o. i7.	164	Deontay Greenberry Jerrian James	9	1	at Temple at UCLA	9/7/13 9/19/98
, .	101	Manny Hazard	13	Ó	TCU	11/3/90
		Patrick Cooper	5	2	Rice	9/29/90
0.	163	Ron Peters	6	3	Rice	11/28/92
		Chuck Weatherspoon	13 16	0 1	at Rice	12/2/89
3.	162	Manny Hazard Patrick Edwards	10	3	at Arizona State UCF	9/23/89 11/5/10
٠.,	162	Elmo Wright	3	2	Tulane	9/14/68
5.	161	Demarcus Ayers	8	1	Navy	11/27/15
66.	160	Mark Hafner	10	0	at SMU	10/18/08
58.	159	James Dixon Linell Bonner	7 12	3 1	at Missouri UConn	9/17/88
10.	139					
		Marcus Grant	11	3	at TCU	11/23/9

71. Shora	157	Daniel Spencer vai'i Bowl (Honolulu)	7	11	Louisiana Tech	9/8/12
nieru	ton naw	Vincent Marshall	7	1	at Hawai'i	12/25/03
		KeyKowa Bell	10	1	SMU	9/30/00
		Jason Phillips	11	1	at Texas Tech	11/19/88
75.	156	Freddie Gilbert	16	3	Texas Tech	11/30/91
76.	155	Orlando Iglesias	11	0	Southern Miss	11/7/98
		Manny Hazard	14 11	1	at Rice	12/2/89
79.	154	Jason Phillips Brian Robinson	11	2	Tulsa at Tulane	10/15/88 11/4/00
19.	134	Patrick Cooper	8	2	at Baylor	10/6/90
		Elmo Wright	5	2	Syracuse	9/19/70
32.	152	Vincent Marshall	8	1	Louisville	11/20/04
83.	151	Brian Robinson	15	1	Army	9/16/00
		Elmo Wright	6	1	at Georgia	11/2/68
35.	150	Steven Dunbar	7	0	Tulsa	11/22/14
86.	149	Deontay Greenberry	9	1	at UTSA	9/28/13
		Tyron Carrier	9	2	at UCF	11/14/09
		vl (Fort Worth, Texas)			D C · ·	4 /4 /4 9
88.	148 147	Justin Johnson	12	1	vs. Penn State	1/1/12
89.	14/	Linell Bonner	7	1	ECU	11/4/17
		James Cleveland Brian Robinson	14 12	2	at UTEP at Cincinnati	10/3/09 10/7/00
92.	146	Deontay Greenberry	6	1	vs. Rice	9/21/13
JZ.	140	Patrick Edwards	11	1	at East Carolina	9/21/13
94.	144	Patrick Edwards	8	0	at UTEP	9/29/11
<i>,</i>		James Cleveland	7	1	at UCLA	9/18/10
		L.J. Castile	5	3	at Rice	11/29/08
97.	143	Donnie Avery	6	1	Texas Southern	11/24/07
		Larkay James	6	1	at Florida	9/2/95
		Keith Jack	8	2	Rice	11/28/92
		Manny Hazard	9	3	SMU	10/21/89
101.	142	Steven Dunbar	8	1	Navy	11/24/17
		Kierrie Johnson	6	1	at Rice	11/29/08
		Orlando Iglesias	9 5	0	at Southern Miss	10/27/01
105.	141	Kevin Johnson	8	0	at Arkansas at Navy	10/26/85 10/20/18
105.	141	Marquez Stevenson Dewayne Peace	o 11	1	Louisiana Tech	9/8/12
		Tyron Carrier	9	1	UTEP	11/22/08
08.	140	Ken Hebert	7	- i-	Oklahoma State	10/1/66
109.	139	Vincent Marshall	6	0	Memphis	10/15/05
		Vincent Marshall	9	1	Army	9/18/04
111.	138	Tyron Carrier	10	1	UCLÁ	9/3/11
		Marcus Grant	7	1	Baylor	10/5/91
113.	137	Vincent Marshall	8	1	at Tulsa	10/1/05
		Damion Johnson	8	1 1	Texas Tech	11/25/95
		Don Bass	6 8	1	SMU Miami (Fla.)	9/27/75 11/1/69
117.	136	Elmo Wright Xavier Maxwell	5	1	Miami (Fla.) BYU	10/19/13
117.	150	John Brown III	4	i	Texas Tech	11/30/91
119.	135	Brandon Middleton	5	2	at East Carolina	9/30/03
		Ron Peters	7	1	Kansas	11/1/94
		Lonell Phea	6	0	at Baylor	10/4/80
		Don Bass	4	0	Tulsa	11/29/75
		Marshall Johnson	6	1	Arizona State	9/16/72
24.	134	Bryan Willingham	4	0	Florida State	11/3/73
125.	133	Marquez Stevenson	8	2	Navy	11/30/19
		Daniel Spencer	10	1	at BYU	9/11/14
		Patrick Edwards Larkay James	12 8	2	East Carolina at TCU	10/8/11 10/7/95
		Marcus Grant	o 10	1	Texas Tech	11/30/91
130.	132	Linell Bonner	10	0	Rice	9/16/17
		Freddie Gilbert	14	1	at Rice	11/16/91
		Lonell Phea	6	i	Miami (Fla.)	9/20/80
133.	131	James Cleveland	11	2	at Mississippi State	10/10/09
		Vincent Marshall	8	1	at Memphis	10/2/04
		Sherman Smith	9	0	Texas A&M	11/12/92
	420	Kimble Anders	7	0	at Arizona State	9/23/89
137.	130	Deontay Greenberry	11	1	Tulane	11/8/14
		Brandon Middleton Orlando Iglesias	7 12	2	Louisville East Carolina	11/22/03
		Larry Shepherd	12 8	1	Louisville	10/30/99 9/29/84
		Elmo Wright	6	0	at Mississippi State	10/10/70
142.	129	Marguez Stevenson	9	2	at Navy	10/24/20
		Patrick Edwards	5	3	at Tulane	11/10/11
		Vincent Marshall	7	2	Southern Miss	11/13/05
		Brandon Middleton	6	2	at Army	11/15/03
		John Tyson	2	0	at UAB	10/12/02
		James Dixon	9	1	at Texas	11/5/88
4.40	422	Jason Phillips	10	0	at Missouri	9/17/88
149.	128	Mark Hafner	6	1	Marshall	11/17/07
		Charles Sims Pat Orchin	6 6	1 1	Northwestern State Utah	9/5/09 11/27/71
					HIAH	11/////
		Ken Hebert	3	i	at Michigan State	9/23/67



100-YARD RECEIVING GAMES

		Vic Hampel	3	1	Detroit	9/28/51
t155.	127	Vic Hampel Demarcus Ayers	13	0	Memphis	11/14/15
(133.	127	Tyron Carrier	6	2	Tulsa	11/15/08
		Brian Robinson	5	ī	Louisville	11/30/02
		Keith Jack	7	0	at TCU	10/30/93
		Elmo Wright	6	3	at Florida State	9/20/69
t160.	126	Demarcus Ayers	8	2	Texas State	9/26/15
		Damion Johnson	7	0	Southern Miss	11/9/96
		Ken Hebert	6	1	Chattanooga	10/30/65
t164.	125	Mike Spratt	<u>4</u> 5	<u>2</u> 1	at Alabama #21/20 USF	10/26/63 10/27/18
1104.	123	Jeremy Singleton Steven Dunbar	3 7	0	vs. Oklahoma	9/3/16
		Patrick Edwards	7	2	at Southern Miss	11/20/10
		Vincent Marshall	6	1	Rice	11/26/05
		Jerrian James	10	1	at Cincinnati	11/14/98
		Robbie Wheeler	9	1	at Louisville	10/25/97
t170.	124	Brandon Middleton	4	1	Mississippi State	9/20/03
		Brian Robinson	12	1	at East Carolina	11/11/00
		Robbie Wheeler Charles West	7 8	2	Texas at TCU	11/11/95
		James Dixon	6	2	Tulsa	10/7/95 10/15/88
t175.	123	Vincent Marshall	9	1	at TCU	10/13/04
(175.	123	Marcus Grant	7	i	at Rice	11/16/91
		Manny Hazard	10	2	Texas Tech	11/25/89
		James Dixon	12	1	at Temple	11/14/87
t179.	122	Patrick Edwards	9	1	SMU	10/24/09
		Charles Sims	10	0	Texas Tech	9/26/09
		Brandon Middleton	4	2	Rice	8/31/03
		Brian Robinson	3	1	East Carolina	11/9/02
		Marcus Grant John Brown III	7 4	0 1	Texas at Illinois	11/9/91 9/21/91
t185.	121	Linell Bonner	8	0	Memphis	10/19/17
1105.	121	Demarcus Ayers	10	Ö	Tennessee Tech	9/5/15
		Jerrian James	11	2	Army	10/10/98
		Sherman Smith	8	1	at Texas	10/24/92
		Jason Phillips	6	0	Texas A&M	10/8/88
		Vic Hampel	5	2	Tulsa	10/11/52
.402	120	Gene Shannon	5	3	at Tulsa	10/13/51
t192.	120	Marquez Stevenson liant Stadium, Housto	3	1	Cincinnati	10/12/19
rexus D	owi (nei	Donnie Avery	0	0	TCU	12/28/07
		Brandon Middleton	4	1	at Louisiana-Lafayette	9/13/03
		Marcus Grant	7	0	at Texas A&M	10/26/91
		Kimble Anders	8	1	at Wyoming	10/17/87
t197.	119	Linell Bonner	8	0	at Cincinnati	9/15/16
		Vincent Marshall	6	1	Tulane	9/9/06
		Brandon Middleton	5 9	2	USF at Paylor	11/23/02
t201.	118	David Roberson Marquez Stevenson	5	1	at Baylor Tulane	10/2/82 10/8/20
1201.	110	Patrick Edwards	6	0	UTEP	9/10/10
		Jeron Harvey	6	1	Louisiana-Lafayette	10/7/06
		Elmo Wright	7	Ö	at Florida State	11/29/68
t205.	117	Bryson Smith	7	3	Temple	11/10/18
		Linell Bonner	9	0	at Navy	10/8/16
		Daniel Spencer	6	0	at Rutgers	10/26/13
		Brandon Middleton	3	1	Texas	9/22/01
		Manny Hazard	14 9	3 1	at SMU	10/20/90
t211.	116	Jason Phillips Donnie Avery	10	1	Sam Houston State SMU	9/26/87 11/4/07
1211.	110	James Dixon	7	0	Texas A&M	10/8/88
		Carl Hilton	5	1	at Baylor	10/6/85
t214.	115	James Cleveland	9	1	at Southern Miss	11/20/10
		Tyron Carrier	11	1	at UTEP	10/3/09
		Freddie Gilbert	6	1	at SMU	11/7/92
		Chuck Weatherspoon	6	1	at Arkansas	10/28/89
		Chuck Weatherspoon	7	1	Baylor	10/7/89
+220	114	Elmo Wright Charles Sims	<u>3</u> 7	2	at Mississippi	10/26/68
t220.	114	Shane Ros	7	1	at SMU vs. UAB	10/18/12 10/13/12
		Jason Phillips	9	0	at Texas A&M	10/13/12
t223.	113	Donnie Avery	3	0	Tulsa	11/4/06
		Bryan Willingham	4	0	at Miami (Fla.)	10/19/73
t225.	112	Nathaniel Dell	6	1	vs. Hawai'i	12/24/20
		Steven Dunbar	9	1	at Navy	10/8/16
		Donnie Avery	8	1	Memphis	10/15/05
4320 ·	111	Elmo Wright	9	2	Alabama	10/24/70
t229.	111	Tyron Carrier	7 3	1	at Oklahoma State at UCF	9/12/09 11/5/05
		Donnie Avery Charles West	3 7	1	Sam Houston State	11/5/05 8/31/96
		TiAndre Sanders	5	0	at Tulsa	9/5/92
						113112
			9	2	Eastern Washington	11/17/90
		Manny Hazard Tracy Good	9 9	2	Eastern Washington UNLV	11/17/90 9/8/90
		Manny Hazard Tracy Good James Dixon		2	UNLV TCU	9/8/90 10/29/88
-22-	110	Manny Hazard Tracy Good James Dixon Brian Williams	9 11 4	2 1 1	UNLV TCU at Wyoming	9/8/90 10/29/88 10/17/87
t237.	110	Manny Hazard Tracy Good James Dixon	9 11	2	UNLV TCU	9/8/90 10/29/88

	Vincent Marshall	7	0	Tulane	10/30/04
	Sherman Smith	15	1	at SMU	11/7/92
1241 100	Elmo Wright	5	1	at Tulsa	11/8/69
241. 109	Patrick Edwards Keith Jack	7 4	1	Marshall Baylor	10/22/11 10/2/93
	Freddie Gilbert	16	0	at Miami (Fla.)	9/12/91
244. 108	Tyron Carrier	7	1	UAB	10/9/08
277. 100	Brandon Middleton	5	i	UAB	11/29/03
	James Dixon	15	i	Rice	11/26/88
	Riley Odoms	8	i	Villanova	10/15/71
	Elmo Wright	3	3	Mississippi State	10/4/69
249. 107	Marquez Stevenson	5	1	at Rice	9/1/18
	Steven Dunbar	10	0	at Tulsa	10/14/17
	Robbie Wheeler	6	1	at Alabama	8/30/97
	Jason Phillips	7	0	at Temple	11/14/87
	Willie Roberts	2	1	Villanova	10/15/71
254. 106	Marquez Stevenson	6	2	#21/20 USF	10/27/18
	Courtney Lark	5	1	at Navy	10/20/18
	Deontay Greenberry	4	1	USF .	10/31/13
	Justin Johnson	7	1	at Tulsa	11/25/11
	Patrick Edwards	8	0	at Oklahoma State	9/6/08
	Vincent Marshall	5	1	TCU	10/25/03
261 105	David Roberson	5	1	Texas A&M	10/9/82
261. 105	Chance Allen	4 6	1	#3/3 Louisville	11/17/16
	Chance Allen	-	1	at UConn	11/21/15
	Markeith Ambles Tyron Carrier	6 12	1	vs. Vanderbilt at UAB	1/4/14 11/5/11
	Orlando Iglesias	13	1	UAB	11/17/01
	Orlando Iglesias	7	1	at Tulane	11/17/01
	Orlando Iglesias	6	i	at Alabama	9/11/99
	Jerrian James	11	Ó	at Tennessee	9/26/98
	Ron Peters	3	1	at Texas	10/24/92
	Brian Williams	6	Ö	vs. Louisiana Tech	9/10/88
luebonnet l	Bowl (Houston Astrodome	, Housto			
	Bryan Willingham	3	0	vs. Tulane	12/29/73
272. 104	Marquez Stevenson	3	1	at SMU	11/3/18
	Keith Corbin	6	1	at Navy	10/20/18
	Tyron Carrier	8	0	Texas Tech	9/26/09
	Donnie Avery	4	1	Alabama	10/6/07
	Tyron Carrier	6	0	at Marshall	10/28/08
	Kierrie Johnson	4	1	at East Carolina	9/27/08
279. 103	Paul Smith	2	<u>1</u> 1	at Arizona State at UConn	9/23/89
2/9. 103	Jeremy Singleton Keith Corbin	2 7	2	at Texas Tech	10/19/19 9/15/18
	Deontay Greenberry	9	0	at Cincinnati	12/6/14
		,			
	Dewayne Peace	10		at II(I A	9/15/12
	Dewayne Peace	10 5	0 1	at UCLA at SMII	9/15/12 10/18/08
	Dewayne Peace Patrick Edwards	5	1	at SMU	10/18/08
	Dewayne Peace Patrick Edwards Mark Hafner	5 7	1	at SMU Southern	10/18/08 8/30/08
	Dewayne Peace Patrick Edwards Mark Hafner Donnie Avery Anthony Alridge	5	1	at SMU Southern Tulane	10/18/08 8/30/08 9/15/07
heraton Ha	Dewayne Peace Patrick Edwards Mark Hafner Donnie Avery Anthony Alridge	5 7 7	1 2 0	at SMU Southern	10/18/08 8/30/08
heraton Ha	Dewayne Peace Patrick Edwards Mark Hafner Donnie Avery	5 7 7 3	1 2 0 1	at SMU Southern Tulane	10/18/08 8/30/08 9/15/07
heraton Ha	Dewayne Peace Patrick Edwards Mark Hafner Donnie Avery Anthony Alridge wai'i Bowl (Honolulu) Chad McCullar Marcus Grant	5 7 7 7 3	1 2 0 1 1 3	at SMU Southern Tulane Oregon at Hawai'i	10/18/08 8/30/08 9/15/07 9/1/05 12/25/03 11/3/90
	Dewayne Peace Patrick Edwards Mark Hafner Donnie Avery Anthony Alridge wai'i Bowi (Honolulu) Chad McCullar Marcus Grant Carl Hilton	5 7 7 3 5 3 4	1 2 0 1 1 3 1	at SMU Southern Tulane Oregon at Hawai'î TCU at SMU	10/18/08 8/30/08 9/15/07 9/1/05 12/25/03 11/3/90 10/20/84
	Dewayne Peace Patrick Edwards Mark Hafner Donnie Avery Anthony Alridge wai'i Bowl (Honolulu) Chad McCullar Marcus Grant Carl Hilton Daniel Spencer	5 7 7 3 5 3 4	1 2 0 1 1 3 1 2	at SMU Southern Tulane Oregon at Hawai'î TCU at SMU Southern	10/18/08 8/30/08 9/15/07 9/1/05 12/25/03 11/3/90 10/20/84 8/30/13
	Dewayne Peace Patrick Edwards Mark Hafner Donnie Avery Anthony Alridge wai'i Bowl (Honolulu) Chad McCullar Marcus Grant Carl Hilton Daniel Spencer Daniel Adams	5 7 7 3 5 3 4 9 6	1 2 0 1 1 3 1 2 0	at SMU Southern Tulane Oregon at Hawai'î TCU at SMU Southern at Texas Tech	10/18/08 8/30/08 9/15/07 9/1/05 12/25/03 11/3/90 10/20/84 8/30/13 11/21/92
	Dewayne Peace Patrick Edwards Mark Hafner Donnie Avery Anthony Alridge wai'i Bowl (Honolulu) Chad McCullar Marcus Grant Carl Hilton Daniel Spencer Daniel Adams James Dixon	5 7 7 3 3 5 3 4 9 6 9	1 2 0 1 1 3 1 2 0 0	at SMU Southern Tulane Oregon at Hawai'i TCU at SMU Southern at Texas Tech Arkansas	10/18/08 8/30/08 9/15/07 9/1/05 12/25/03 11/3/90 10/20/84 8/30/13 11/21/92 10/22/88
290. 102	Dewayne Peace Patrick Edwards Mark Hafner Donnie Avery Anthony Alridge wai'i Bowi (Honolulu) Chad McCullar Marcus Grant Carl Hilton Daniel Spencer Daniel Adams James Dixon Ken Hebert	5 7 7 3 5 3 4 9 6 9 5	1 2 0 1 1 3 1 2 0 0 1	at SMU Southern Tulane Oregon at Hawai'i TCU at SMU Southern at Texas Tech Arkansas Georgia	10/18/08 8/30/08 9/15/07 9/1/05 12/25/03 11/3/90 10/20/84 8/30/13 11/21/92 10/22/88 11/4/67
290. 102	Dewayne Peace Patrick Edwards Mark Hafner Donnie Avery Anthony Alridge wai'i Bowi (Honolulu) Chad McCullar Marcus Grant Carl Hilton Daniel Spencer Daniel Adams James Dixon Ken Hebert Dewayne Peace	5 7 7 3 5 3 4 9 6 9 5	1 2 0 1 1 3 1 2 0 0 1 0	at SMU Southern Tulane Oregon at Hawai'i TCU at SMU Southern at Texas Tech Arkansas Georgia Tulane	10/18/08 8/30/08 9/15/07 9/1/05 12/25/03 11/3/90 10/20/84 8/30/13 11/21/92 10/22/88 11/4/67 11/24/12
290. 102	Dewayne Peace Patrick Edwards Mark Hafner Donnie Avery Anthony Alridge wai'i Bowl (Honolulu) Chad McCullar Marcus Grant Carl Hilton Daniel Spencer Daniel Adams James Dixon Ken Hebert Dewayne Peace Tyron Carrier	5 7 7 3 5 3 4 9 6 9 5 7 6	1 2 0 1 1 3 1 2 0 0 1 0 1	at SMU Southern Tulane Oregon at Hawai'î TCU at SMU Southern at Texas Tech Arkansas Georgia Tulane at Rice	10/18/08 8/30/08 9/15/07 9/1/05 12/25/03 11/3/90 10/20/84 8/30/13 11/21/92 10/22/88 11/4/67 11/24/12 11/29/08
290. 102	Dewayne Peace Patrick Edwards Mark Hafner Donnie Avery Anthony Alridge wai' Bowl (Honolulu) Chad McCullar Marcus Grant Carl Hilton Daniel Spencer Daniel Adams James Dixon Ken Hebert Dewayne Peace Tyron Carrier Kendal Briles	5 7 7 3 5 3 4 9 6 9 5 7 6 10	1 2 0 1 1 3 1 2 0 0 1 0 1	at SMU Southern Tulane Oregon at Hawai'i TCU at SMU Southern at Texas Tech Arkansas Georgia Tulane at Rice at Southern Miss	10/18/08 8/30/08 9/15/07 9/1/05 11/3/90 10/20/84 8/30/13 11/21/92 10/22/88 11/4/67 11/24/12 11/29/08 10/7/04
290. 102	Dewayne Peace Patrick Edwards Mark Hafner Donnie Avery Anthony Alridge wai'i Bowi (Honolulu) Chad McCullar Marcus Grant Carl Hilton Daniel Spencer Daniel Adams James Dixon Ken Hebert Dewayne Peace Tyron Carrier Kendal Briles Orlando Iglesias	5 7 7 3 5 3 4 9 6 9 5 7 6 10 8	1 2 0 1 1 3 1 2 0 0 1 0 1 0 1	at SMU Southern Tulane Oregon at Hawai'i TCU at SMU Southern at Texas Tech Arkansas Georgia Tulane at Rice at Southern Miss Memphis	10/18/08 8/30/08 9/15/07 9/1/05 12/25/03 11/3/90 10/20/84 8/30/13 11/21/92 10/22/88 11/4/67 11/24/12 11/29/08 10/7/04 10/13/01
290. 102	Dewayne Peace Patrick Edwards Mark Hafner Donnie Avery Anthony Alridge wai'i Bowi (Honolulu) Chad McCullar Marcus Grant Carl Hilton Daniel Spencer Daniel Adams James Dixon Ken Hebert Dewayne Peace Tyron Carrier Kendal Briles Orlando Iglesias Orlando Iglesias	5 7 7 3 5 3 4 9 6 9 5 7 6 10 8 9	1 2 0 1 1 3 1 2 0 0 0 1 0 1 0 1	at SMU Southern Tulane Oregon at Hawai'i TCU at SMU Southern at Texas Tech Arkansas Georgia Tulane at Rice at Southern Miss Memphis	10/18/08 8/30/08 9/15/07 9/1/05 12/25/03 11/3/90 10/20/84 8/30/13 11/21/92 10/22/88 11/4/67 11/24/12 11/29/08 10/7/04 10/13/01 10/3/98
290. 102	Dewayne Peace Patrick Edwards Mark Hafner Donnie Avery Anthony Alridge wai'i Bowl (Honolulu) Chad McCullar Marcus Grant Carl Hilton Daniel Spencer Daniel Adams James Dixon Ken Hebert Dewayne Peace Tyron Carrier Kendal Briles Orlando Iglesias Orlando Iglesias Patrick Cooper	5 7 7 3 5 3 4 9 6 9 5 7 6 10 8 9 6	1 2 0 1 1 3 1 2 0 0 0 1 1 0 1 1	at SMU Southern Tulane Oregon at Hawai'î TCU at SMU Southern at Texas Tech Arkansas Georgia Tulane at Rice at Southern Miss Memphis Memphis at Arkansas	10/18/08 8/30/08 9/15/07 9/1/05 12/25/03 11/3/90 10/20/84 8/30/13 11/21/92 10/22/88 11/4/67 11/24/12 11/29/08 10/7/04 10/13/01 10/3/98 10/28/89
290. 102	Dewayne Peace Patrick Edwards Mark Hafner Donnie Avery Anthony Alridge wai'i Bowi (Honolulu) Chad McCullar Marcus Grant Carl Hilton Daniel Spencer Daniel Adams James Dixon Ken Hebert Dewayne Peace Tyron Carrier Kendal Briles Orlando Iglesias Orlando Iglesias Patrick Cooper Manny Hazard	5 7 7 3 5 3 4 9 6 9 5 7 6 10 8 9 6	1 2 0 1 1 3 1 2 0 0 0 1 0 1 0 1 0 1	at SMU Southern Tulane Oregon at Hawai'i TCU at SMU Southern at Texas Tech Arkansas Georgia Tulane at Rice at Southern Miss Memphis Memphis at Arkansas at Texas A&M	10/18/08 8/30/08 9/15/07 9/1/05 12/25/03 11/3/90 10/20/84 8/30/13 11/21/92 10/22/88 11/4/67 11/24/12 11/29/08 10/7/04 10/13/01 10/3/98 10/28/89 10/14/89
290. 102 294. 101	Dewayne Peace Patrick Edwards Mark Hafner Donnie Avery Anthony Alridge wai'i Bowi (Honolulu) Chad McCullar Marcus Grant Carl Hilton Daniel Spencer Daniel Adams James Dixon Ken Hebert Dewayne Peace Tyron Carrier Kendal Brilles Orlando Iglesias Orlando Iglesias Patrick Cooper Manny Hazard Willis Adams	5 7 7 3 5 3 4 9 6 9 5 7 6 10 8 9 6 14 5	1 2 0 1 1 3 1 2 0 0 0 1 0 1 0 1 1 0 1	at SMU Southern Tulane Oregon at Hawai'i TCU at SMU Southern at Texas Tech Arkansas Georgia Tulane at Rice at Southern Miss Memphis Memphis at Arkansas at Texas A&M Rice	10/18/08 8/30/08 9/15/07 9/1/05 12/25/03 11/3/90 10/20/84 8/30/13 11/21/92 10/22/88 11/4/67 11/24/12 11/29/08 10/7/04 10/13/01 10/3/98 10/14/89 10/14/89 12/2/78
290. 102 294. 101	Dewayne Peace Patrick Edwards Mark Hafner Donnie Avery Anthony Alridge wai'i Bowi (Honolulu) Chad McCullar Marcus Grant Carl Hilton Daniel Spencer Daniel Adams James Dixon Ken Hebert Dewayne Peace Tyron Carrier Kendal Briles Orlando Iglesias Orlando Iglesias Patrick Cooper Manny Hazard Willis Adams Linell Bonner	5 7 7 3 5 3 4 9 6 9 5 7 6 10 8 9 6 14 5 7	1 2 0 1 1 3 1 2 0 0 0 1 0 1 0 1 1 0 1 0 1 1 0 1 0 1	at SMU Southern Tulane Oregon at Hawai'i TCU at SMU Southern at Texas Tech Arkansas Georgia Tulane at Rice at Southern Miss Memphis Memphis at Arkansas at Texas A&M Rice at Tulane	10/18/08 8/30/08 9/15/07 9/1/05 12/25/03 11/3/90 10/20/84 8/30/13 11/21/92 10/22/88 11/4/67 11/24/12 11/29/08 10/7/04 10/13/01 10/3/98 10/28/89 10/14/89 12/2/78 11/18/17
290. 102 294. 101	Dewayne Peace Patrick Edwards Mark Hafner Donnie Avery Anthony Alridge wai'i Bow (Honohulu) Chad McCullar Marcus Grant Carl Hilton Daniel Spencer Daniel Adams James Dixon Ken Hebert Dewayne Peace Tyron Carrier Kendal Briles Orlando Iglesias Orlando Iglesias Orlando Iglesias Patrick Cooper Manny Hazard Willis Adams Linell Bonner Daniel Spencer	5 7 7 3 5 3 4 9 6 9 5 7 6 10 8 9 6 14 5 7 7	1 2 0 1 1 3 1 2 0 0 0 1 0 1 1 0 1 1 0 1 1 0 1 1 1 0 1 1 1 0 1	at SMU Southern Tulane Oregon at Hawai'i TCU at SMU Southern at Texas Tech Arkansas Georgia Tulane at Rice at Southern Miss Memphis Memphis at Arkansas at Texas A&M Rice at Tulane SMU	10/18/08 8/30/08 9/15/07 9/1/05 12/25/03 11/3/90 10/20/84 8/30/13 11/21/92 10/22/88 11/4/67 11/24/12 11/29/08 10/7/04 10/13/01 10/3/98 10/28/89 10/14/89 12/2/78 11/18/17 11/29/13
290. 102 294. 101	Dewayne Peace Patrick Edwards Mark Hafner Donnie Avery Anthony Alridge wai' Bowl (Honolulu) Chad McCullar Marcus Grant Carl Hilton Daniel Spencer Daniel Adams James Dixon Ken Hebert Dewayne Peace Tyron Carrier Kendal Briles Orlando Iglesias Orlando Iglesias Orlando Iglesias Patrick Cooper Manny Hazard Willis Adams Linell Bonner Daniel Spencer Larry McDuffey	5 7 7 3 5 3 4 9 6 9 5 7 6 10 8 9 6 14 5 7 7 8	1 2 0 1 1 3 1 2 0 0 0 1 0 1 0 1 1 0 1 0 1 1 0 0 1 1 0 0 1 1 1 0 0 1 1 1 1 0 0 1	at SMU Southern Tulane Oregon at Hawai'i TCU at SMU Southern at Texas Tech Arkansas Georgia Tulane at Rice at Southern Miss Memphis Memphis at Arkansas at Texas A&M Rice at Tulane SMU	10/18/08 8/30/08 9/15/07 9/1/05 12/25/03 11/3/90 10/20/84 8/30/13 11/21/92 10/22/88 11/4/67 11/24/12 11/29/08 10/7/04 10/13/01 10/3/98 10/28/89 10/14/89 12/2/78 11/18/17 11/29/13 9/29/12
290. 102 294. 101 302. 100	Dewayne Peace Patrick Edwards Mark Hafner Donnie Avery Anthony Alridge wai'i Bowi (Honolulu) Chad McCullar Marcus Grant Carl Hilton Daniel Spencer Daniel Adams James Dixon Ken Hebert Dewayne Peace Tyron Carrier Kendal Briles Orlando Iglesias Orlando Iglesias Patrick Cooper Manny Hazard Willis Adams Linell Bonner Daniel Spencer Larry McDuffey Justin Johnson	5 7 7 3 5 3 4 9 6 9 5 7 6 10 8 9 6 14 5 7 7 7 7 8 8 8 9 6 14 15 16 16 16 16 16 16 16 16 17 17 17 17 18 18 18 18 18 18 18 18 18 18 18 18 18	1 2 0 1 1 1 3 1 2 0 0 0 1 1 0 0 1 1 1 0 0 1 1 0 0 1 1 0 0 1 1 1 0 0 1 1 1 0 0 1 1 1 0 0 1 1 1 0 0 1 1 1 0 0 1 1 1 0 0 1 1 1 0 0 1 1 1 1 1 0 0 1 1 1 1 1 0 0 1 1 1 1 1 0 0 1 1 1 1 1 0 0 1 1 1 1 1 0 0 1 1 1 1 1 1 0 0 1	at SMU Southern Tulane Oregon at Hawai'i TCU at SMU Southern at Texas Tech Arkansas Georgia Tulane at Rice at Southern Miss Memphis Memphis at Arkansas at Texas A&M Rice at Tulane SMU at Rice at Louisiana Tech	10/18/08 8/30/08 9/15/07 9/1/05 12/25/03 11/3/90 10/20/84 8/30/13 11/21/92 10/22/88 11/4/67 11/24/12 11/29/08 10/7/04 10/13/01 10/3/98 10/28/89 10/14/89 12/2/78 11/18/17 11/29/13
290. 102 294. 101 302. 100	Dewayne Peace Patrick Edwards Mark Hafner Donnie Avery Anthony Alridge wai'i Bowi (Honolulu) Chad McCullar Marcus Grant Carl Hilton Daniel Spencer Daniel Adams James Dixon Ken Hebert Dewayne Peace Tyron Carrier Kendal Briles Orlando Iglesias Orlando Iglesias Patrick Cooper Manny Hazard Willis Adams Linell Bonner Daniel Spencer Larry McDuffey Justin Johnson ISA Championship (Rober)	5 7 7 3 5 3 4 9 6 9 5 7 6 10 8 9 6 10 8 9 6 17 7 7 7 8 8 9 6 10 10 10 10 10 10 10 10 10 10 10 10 10	1 2 0 1 1 3 1 2 0 0 0 1 1 0 0 1 1 1 1 0 0 1 1 1 1 0 0 1 1 1 1 0 0 1 1 1 1 1 0 0 1 1 1 1 1 0 0 1 1 1 1 1 0 0 1 1 1 1 1 0 0 1 1 1 1 1 0 0 1 1 1 1 1 0 0 1 1 1 1 1 1 0 0 1 1 1 1 1 1 0 0 1 1 1 1 1 1 0 0 1 1 1 1 1 1 1 0 0 1	at SMU Southern Tulane Oregon at Hawai'i TCU at SMU Southern at Texas Tech Arkansas Georgia Tulane at Rice at Southern Miss Memphis Memphis at Arkansas at Texas A&M Rice at Tulane SMU at Rice at Tulane SMU at Rice at Louisiana Tech	10/18/08 8/30/08 9/15/07 9/1/05 12/25/03 11/3/90 10/20/84 8/30/13 11/21/92 10/22/88 11/4/67 11/24/12 11/29/08 10/7/04 10/13/01 10/3/98 10/28/89 10/14/89 12/2/78 11/18/17 11/29/13 9/29/12
290. 102 294. 101 302. 100	Dewayne Peace Patrick Edwards Mark Hafner Donnie Avery Anthony Alridge wai'i Bow (Honohulu) Chad McCullar Marcus Grant Carl Hilton Daniel Spencer Daniel Adams James Dixon Ken Hebert Dewayne Peace Tyron Carrier Kendal Briles Orlando Iglesias Orlando Iglesias Orlando Iglesias Patrick Cooper Manny Hazard Willis Adams Linell Bonner Daniel Spencer Larry McDuffey Justin Johnson SK Championship (Rober) Vincent Marshall	5 7 7 3 5 3 4 9 6 9 5 7 6 10 8 9 6 14 5 7 7 7 8 8 5 5 7 8 8 8 8 9 6 14 8 7 8 8 8 8 8 8 8 8 8 8 8 8 8 8 8 8 8	1 2 0 1 1 3 1 2 0 0 0 1 1 0 0 1 1 1 1 0 0 1 1 1 1 0 0 0 1 1 1 1 1 0 0 0 1 1 1 1 1 0 0 0 1 1 1 1 1 0 0 0 1 1 1 1 1 0 0 0 1 1 1 1 1 0 0 0 1 1 1 1 1 0	at SMU Southern Tulane Oregon at Hawai'i TCU at SMU Southern at Texas Tech Arkansas Georgia Tulane at Rice at Southern Miss Memphis Memphis at Arkansas at Texas A&M Rice at Tulane SMU at Rice at Louisiana Tech	10/18/08 8/30/08 9/15/07 9/1/05 12/25/03 11/3/90 10/20/84 8/30/13 11/21/92 10/22/88 11/4/67 11/24/12 11/29/08 10/7/04 10/13/01 10/3/98 10/28/89 10/14/89 12/2/78 11/18/17 11/29/13 9/29/12 9/17/11
290. 102 294. 101 302. 100	Dewayne Peace Patrick Edwards Mark Hafner Donnie Avery Anthony Alridge wai' Bowl (Honolulu) Chad McCullar Marcus Grant Carl Hilton Daniel Spencer Daniel Adams James Dixon Ken Hebert Dewayne Peace Tyron Carrier Kendal Briles Orlando Iglesias Orlando Iglesias Orlando Iglesias Patrick Cooper Manny Hazard Willis Adams Linell Bonner Daniel Spencer Larry McDuffey Justin Johnson ISA Championship (Robert Vincent Marshall Donnie Avery	5 7 7 3 5 3 4 9 6 9 5 7 6 10 8 9 6 14 5 7 7 8 5 7 8 5 7 8 8 9 6 10 10 10 10 10 10 10 10 10 10 10 10 10	1 2 0 1 1 1 2 0 0 1 1 0 0 1 1 1 0 0 1 1 1 0 0 0 1 1 1 0 0 0 1 1 1 0 0 0 1 1 1 0 0 0 1 1 1 0 0 0 1 1 1 0 0 0 1 1 1 1 0 0 0 0 1 1 1 1 0 0 0 0 1 1 1 1 0 0 0 0 1 1 1 1 0 0 0 0 1 1 1 1 0 0 0 0 1 1 1 1 0 0 0 0 0 1 1 1 1 1 0 0 0 0 0 1 1 1 1 1 0 0 0 0 0 1 1 1 1 1 0 0 0 0 0 1 1 1 1 1 0 0 0 0 0 0 1 1 1 1 1 0	at SMU Southern Tulane Oregon at Hawai'i TCU at SMU Southern at Texas Tech Arkansas Georgia Tulane at Rice at Southern Miss Memphis Memphis at Arkansas at Texas A&M Rice at Tulane sMU S	10/18/08 8/30/08 9/15/07 9/1/05 12/25/03 11/3/90 10/20/84 8/30/13 11/21/92 10/22/88 11/4/67 11/24/12 11/29/08 10/7/04 10/13/01 10/3/98 10/28/89 10/14/89 12/2/78 11/18/17 11/29/13 9/29/12 9/17/11
290. 102 294. 101 302. 100	Dewayne Peace Patrick Edwards Mark Hafner Donnie Avery Anthony Alridge wai Bowl (Honolulu) Chad McCullar Marcus Grant Carl Hilton Daniel Spencer Daniel Adams James Dixon Ken Hebert Dewayne Peace Tyron Carrier Kendal Briles Orlando Iglesias Orlando Iglesias Orlando Iglesias Patrick Cooper Manny Hazard Willis Adams Linell Bonner Daniel Spencer Larry McDuffey Justin Johnson [SA Championship (Robert Vincent Marshall Donnie Avery Orlando Iglesias	5 7 7 3 5 3 4 9 6 9 5 7 6 10 8 9 6 14 5 7 7 7 8 8 5 5 7 8 8 8 8 9 6 14 8 7 8 8 8 8 8 8 8 8 8 8 8 8 8 8 8 8 8	1 2 0 1 1 3 1 2 0 0 0 1 1 0 0 1 1 1 1 0 0 1 1 1 1 0 0 0 1 1 1 1 1 0 0 0 1 1 1 1 1 0 0 0 1 1 1 1 1 0 0 0 1 1 1 1 1 0 0 0 1 1 1 1 1 0	at SMU Southern Tulane Oregon at Hawai'i TCU at SMU Southern at Texas Tech Arkansas Georgia Tulane at Rice at Southern Miss Memphis Memphis at Arkansas at Texas A&M Rice at Tulane SMU at Rice at Louisiana Tech	10/18/08 8/30/08 9/15/07 9/1/05 12/25/03 11/3/90 10/20/84 8/30/13 11/21/92 10/22/88 11/4/67 11/24/12 11/29/08 10/13/98 10/14/89 12/2/78 11/18/17 11/29/13 9/17/11
290. 102 294. 101 302. 100	Dewayne Peace Patrick Edwards Mark Hafner Donnie Avery Anthony Alridge wai'i Bowi (Honolulu) Chad McCullar Marcus Grant Carl Hilton Daniel Spencer Daniel Adams James Dixon Ken Hebert Dewayne Peace Tyron Carrier Kendal Briles Orlando Iglesias Orlando Iglesias Patrick Cooper Manny Hazard Willis Adams Linell Bonner Daniel Spencer Larry McDuffey Justin Johnson (SA Championship (Rober) Vincent Marshall Donnie Avery Orlando Iglesias George Nordgren	5 7 7 3 3 4 9 6 9 5 7 6 10 8 9 6 14 5 7 7 8 8 5	1 2 0 1 1 1 2 0 0 1 1 1 0	at SMU Southern Tulane Oregon at Hawai'i TCU at SMU Southern at Texas Tech Arkansas Georgia Tulane at Rice at Southern Miss Memphis Memphis at Arkansas at Texas A&M Rice at Tulane SMU at Rice at Louisiana Tech Duston) Southern Miss Oregon Texas	10/18/08 8/30/08 9/15/07 9/1/05 12/25/03 11/3/90 10/20/84 8/30/13 11/21/92 10/22/88 11/4/67 11/24/12 11/29/08 10/7/04 10/13/01 10/3/98 10/28/89 10/14/89 12/2/78 11/18/17 11/29/13 9/29/12 9/17/11
290. 102 294. 101 302. 100	Dewayne Peace Patrick Edwards Mark Hafner Donnie Avery Anthony Alridge wai'i Bowi (Honolulu) Chad McCullar Marcus Grant Carl Hilton Daniel Spencer Daniel Adams James Dixon Ken Hebert Dewayne Peace Tyron Carrier Kendal Briles Orlando Iglesias Orlando Iglesias Patrick Cooper Manny Hazard Willis Adams Linell Bonner Daniel Spencer Larry McDuffey Justin Johnson (SA Championship (Rober) Vincent Marshall Donnie Avery Orlando Iglesias George Nordgren	5 7 7 3 5 3 4 9 6 9 5 7 7 6 10 8 9 6 14 5 7 7 8 5 5 5 5 5 7 8 8 8 9 6 8 8 8 8 8 8 8 8 8 8 8 8 8 8 8	1 2 0 1 1 1 2 0 0 1 1 0 0 1 1 1 0 0 0 1 1 0 0 1 0 0 1 0 0 1 0 0 1 0 0 1 0 0 1 0 0 1 0 0 1 0 0 1 0 0 0 1 0 0 0 1 0 0 0 1 0 0 0 0 1 0	at SMU Southern Tulane Oregon at Hawai'i TCU at SMU Southern at Texas Tech Arkansas Georgia Tulane at Rice at Southern Miss Memphis Memphis at Arkansas at Texas A&M Rice at Tulane SMU at Rice at Louisiana Tech Duston) Southern Miss Oregon Texas	10/18/08 8/30/08 9/15/07 9/1/05 12/25/03 11/3/90 10/20/84 8/30/13 11/21/92 10/22/88 11/4/67 11/24/12 11/29/08 10/13/98 10/14/89 12/2/78 11/18/17 11/29/13 9/17/11
290. 102 294. 101 302. 100	Dewayne Peace Patrick Edwards Mark Hafner Donnie Avery Anthony Alridge wai' Bow (Honohulu) Chad McCullar Marcus Grant Carl Hilton Daniel Spencer Daniel Adams James Dixon Ken Hebert Dewayne Peace Tyron Carrier Kendal Briles Orlando Iglesias Orlando Iglesias Orlando Iglesias Patrick Cooper Manny Hazard Willis Adams Linell Bonner Daniel Spencer Larry McDuffey Justin Johnson SK Championship (Rober) Vincent Marshall Donnie Avery Orlando Iglesias George Nordgren (Tokyo)	5 7 7 3 5 3 4 9 6 9 5 7 6 10 8 9 6 14 5 7 7 7 8 8 5 5 5 7 8 8 8 9 6 14 8 9 8 8 8 8 8 8 8 8 8 8 8 8 8 8 8 8 8	1 2 0 1 1 3 1 2 0 0 0 1 1 0 0 1 1 1 1 0 0 1 1 1 1 0 0 1 1 1 1 0 0 1 1 1 1 1 0 0 1 1 1 1 1 0 0 1 1 1 1 1 0 0 1 1 1 1 1 0 0 1 1 1 1 1 0 0 1 1 1 1 1 1 0 0 1	at SMU Southern Tulane Oregon at Hawai'i TCU at SMU Southern at Texas Tech Arkansas Georgia Tulane at Rice at Southern Miss Memphis Memphis at Arkansas at Texas A&M Rice at Tulane SMU at Rice at Tulane SMU at Rice at Louisiana Tech Puston) Southern Miss Oregon Texas at Florida State	10/18/08 8/30/08 9/15/07 9/1/05 12/25/03 11/3/90 10/20/84 8/30/13 11/21/92 10/22/88 11/4/67 11/24/12 11/29/08 10/7/04 10/13/01 10/3/98 10/28/89 10/14/89 10/14/89 12/2/78 11/18/17 11/29/13 9/29/12 9/17/11



171



100-YARD RECEIVERS

PATRICK EDWARDS (18)					
Yds.	Att.	TD	Opponent	Date	
318	7	5	Rice	10/27/11	
Ticke	tCity .	Bowl ((Fort Worth, Texas	5)	
228	10	2	vs. Penn State	1/1/12	
187	8	1	at North Texas	9/10/11	
181	8	4	at Tulsa	11/25/11	
177	10	0	at Texas Tech	11/27/10	
176	11	0	at Tulsa	11/7/09	
169	9	3	at Rice	10/16/10	
162	10	3	UCF	11/5/10	
146	11	1	at East Carolina	9/27/08	
144	8	0	at UTEP	9/29/11	
133	12	2	East Carolina	10/8/11	
129	5	3	at Tulane	11/10/11	
125	7	2	at Southern Miss	11/20/10	
122	9	1	SMU	10/24/09	
118	6	0	UTEP	9/10/10	
109	7	1	Marshall	10/22/11	
106	8	0	at Oklahoma Stat	e 9/6/08	
103	5	1	at SMU	10/18/08	

VIN	ŒNI	[MAI	RSHALL (15)			
Auto	Zone	Libert	ty Bowl (Memphis	, Tenn.)		
201	9	2	vs. South Carolina	a 12/29/06		
190	4	0	at Southern Miss	10/7/04		
Shero	iton l	Hawa	i'i Bowl (Honolulu)		
157	7	1	at Hawai'i	12/25/03		
152	8	1	Louisville	11/20/04		
139	6	0	Memphis	10/15/05		
139	9	1	Army	9/18/04		
137	8	1	at Tulsa	10/1/05		
131	8	1	at Memphis	10/2/04		
129	7	2	Southern Miss	11/13/05		
125	6	1	Rice	11/26/05		
123	9	1	at TCU	10/23/04		
119	6	1	Tulane	9/9/06		
110	7	0	Tulane	10/30/04		
106	5	1	TCU	10/25/03		
C-USA	C-USA Championship (Robertson Stadium, Houston)					
100	8	0	Southern Miss	12/1/06		

ELMO WRIGHT (15)

262	7	4	Wyoming	11/22/69
249	7	4	ldaho	11/16/18
244	8	1	Cincinnati	10/4/68
200	12	1	at Oklahoma Stat	e 9/27/69
162	3	2	Tulane	9/14/68
154	5	2	Syracuse	9/19/70
151	6	1	at Georgia	11/2/68
137	8	1	Miami (Fla.)	11/1/69
130	6	0	at Mississippi Stat	te10/10/70
127	6	3	at Florida State	9/20/69
118	7	0	at Florida State	11/29/68
115	3	1	at Mississippi	10/26/68
112	9	2	Alabama	10/24/70
110	5	1	at Tulsa	11/8/69
108	3	3	Mississippi State	10/4/69

MANNY HAZARD (14)

Playe	ed in 1	Tokyo		
224	19	2	Texas	11/11/89
218	13	5	Baylor	10/7/89
201	8	3	vs. Arizona State	12/1/90
194	19	3	at TCU	11/4/89
193	12	3	Temple	9/30/89
164	13	0	TCU	11/3/90
163	16	1	at Arizona State	9/23/89
155	14	1	at Rice	12/2/89
143	9	3	SMU	10/21/89
123	10	2	Texas Tech	11/25/89
117	14	3	at SMU	10/20/90
111	9	2	Eastern Washington	11/17/90
101	14	0	at Texas A&M	10/14/89
100	5	1	at UNLV	9/2/89

DONNIE AVERY (11) 346 13 2 Rice

189 9 2

143	6	1	Texas Southern	11/24/07				
Texas	Texas Bowl (Reliant Stadium, Houston)							
120	0	0	TCU	12/28/07				
116	10	1	SMU	11/4/07				
113	3	0	Tulsa	11/4/06				
112	8	1	Memphis	10/15/05				
111	3	1	at UCF	11/5/05				
104	4	1	Alabama	10/6/07				
103	7	0	Tulane	9/15/07				
100	4	1	Oregon	9/1/05				

East Carolina

10/13/07

9/29/07

TVDON CARRIER (11)

UNC	HNN	IEN (II)	
9	2	at UCF	11/14/09
9	1	UTEP	11/22/08
10	1	UCLA	9/3/11
6	2	Tulsa	11/15/08
11	1	at UTEP	10/3/09
7	1	at Oklahoma S	tate 9/12/09
7	1	UAB	10/9/08
12	1	at UAB	11/5/11
8	0	Texas Tech	9/26/09
6	0	at Marshall	10/28/08
6	1	at Rice	11/29/08
	9 9 10 6 11 7 7 12 8 6	9 2 9 1 10 1 6 2 11 1 7 1 7 1 12 1 8 0 6 0	9 1 UTEP 10 1 UCLA 6 2 Tulsa 11 1 at UTEP 7 1 at Oklahoma S 7 1 UAB 12 1 at UAB 8 0 Texas Tech 6 0 at Marshall

BRANDON MIDDLETON (11)

232	6	2	TCU	10/25/03
175	8	2	at LSU	9/9/00
135	5	2	at East Carolina	9/30/03
130	7	2	Louisville	11/22/03
124	4	1	Mississippi State	9/20/03
129	6	2	at Army	11/15/03
120	4	1	at Louisiana-Lafaye	tte 9/13/03
119	5	2	USF	11/23/02
117	3	1	Texas	9/22/01
108	5	1	UAB	11/29/03
122	4	2	Rice	8/31/03

JASON PHILLIPS (11)

224	16	2	vs. Louisiana Teo	th 9/10/88
207	11	2	Rice	11/26/88
175	14	1	Baylor	10/3/87
171	11	4	at Texas	11/5/88
157	11	1	at Texas Tech	11/19/88
155	11	2	Tulsa	10/15/88
129	10	0	at Missouri	9/17/88
121	6	0	Texas A&M	10/8/88
117	9	1	Sam Houston St	ate 9/26/87
114	9	0	at Texas A&M	10/10/87
107	7	0	at Temple	11/14/87

ORLANDO IGLESIAS (10)

171	δ	- 1	at Minnesota	9/2//9/
155	11	0	Southern Miss	11/7/98
142	9	0	at Southern Miss	10/27/01
130	12	0	East Carolina	10/30/99
105	13	1	UAB	11/17/01
105	6	1	at Alabama	9/11/99
105	7	1	at Tulane	11/21/98
101	8	1	Memphis	10/13/01
100	6	0	Texas	9/22/01
101	9	1	Memphis	10/3/98

MARQUEZ STEVENSON (10)

211	5	2	SMU	10/24/19
177	9	2	at Texas Tech	9/15/18
141	8	9	at Navy	10/20/18
133	8	2	Navy	11/30/19
129	9	2	Navy	10/24/20
120	3	1	Cincinnati	10/12/19
118	5	1	Tulane	10/8/20
107	5	1	at Rice	9/1/18
106	6	2	#21/20 USF	10/27/18
104	3	1	at SMU	11/3/18

MARCUS GRANT (9)

193	13	2	SMU	10/19/91
173	8	1	Louisiana Tech	8/31/91
159	11	3	at TCU	11/23/91
138	7	1	Baylor	10/5/91
133	10	1	Texas Tech	11/30/91
123	7	1	at Rice	11/16/91
122	7	0	Texas	11/9/91
120	7	0	at Texas A&M	10/26/91
103	3	3	TCU	11/3/90

LINELL BONNER (8)

235	17	1	at Memphis	11/25/16
159	12	1	UConn	9/29/16
147	7	1	ECU	11/4/17
132	10	0	Rice	9/16/17
121	8	0	Memphis	10/19/17
119	8	0	at Cincinnati	9/15/16
117	9	0	at Navy	10/8/16
100	7	0	at Tulane	11/18/17

JAMES DIXON (8)

160	/	3	at Missouri	9/1//88
129	9	1	at Texas	11/5/88
124	6	2	Tulsa	10/15/88
123	12	1	at Temple	11/14/87
116	7	0	Texas A&M	10/8/88
111	11	1	TCU	10/29/88
108	15	1	Rice	11/26/88
102	9	0	Arkansas	10/22/88

DEONTAY GREENBERRY (8)

168	8	3	at Kutgers	10/26/13
165	14	0	at Temple	9/7/13
149	9	1	at UTSA	9/28/13
146	6	1	vs. Rice	9/21/13
136	12	1	vs. Tulane	11/8/14
110	5	0	Grambling State	9/6/14
106	4	1	USF	10/31/13
103	9	0	at Cincinnati	12/6/14

JAMES CLEVELAND (7) 241 19 3 at East Carolina 12/5/09

131 11

190	13	2	Southern Miss	10/31/09		
167	12	3	at Tulsa	11/7/09		
144	7	1	at UCLA	9/18/10		
C-USA Championship (Greenville, N.C.)						
147	14	ົາ	at IITED	10/3/00		

at Mississippi State10/10/09

at Southern Miss 11/20/10

maman bonn (monorana)						
197	10	0	vs. Fresno State	12/24/17		
171	6	1	ECU	11/4/17		
150	7	0	Tulsa	11/22/14		
142	8	1	Navy	11/24/17		
Advocare Texas Kickoff (NRG Stadium, Houston)						
Advo	care T	exas k	(ickoff (NRG Stadiu	m, Houston)		
Advo 125	care T	exas k 0	<i>(ickoff (NRG Stadiu</i> vs. Oklahoma	m, Houston) 9/3/16		
	care T 7 9			,,		
125	7	0	vs. Oklahoma	9/3/16		

FREDDIE GILBERT (6)

STEVEN DUNBAR (7) Hawai'i Bowl (Honolulu)

189	1	1	at Texas	10/24/92
180	11	2	Louisiana Tech	8/31/91
156	16	3	Texas Tech	11/30/91
132	14	1	at Rice	11/16/91
115	6	1	at SMU	11/7/92
109	16	0	at Miami (Fla.)	9/12/91

KEN HEBERT (6)

			(0)	
205	5	4	Tampa	10/29/66
158	5	1	at Kentucky	11/12/66
140	7	1	Oklahoma State	10/1/66
128	3	1	at Michigan State	9/23/67
126	6	1	Chattanooga	10/30/65
102	5	1	Georgia	11/4/67

BRIAN ROBINSON (6)

154	11	0	at Tulane	11/4/00
151	15	1	Army	9/16/00
147	12	0	at Cincinnati	10/7/00
127	5	1	Louisville	11/30/02
124	12	1	at East Carolina	11/11/00
122	3	1	East Carolina	11/9/02

DANIEL SPENCER (6)

186	7	1	BYU	10/19/13
157	7	1	Louisiana Tech	9/8/12
133	10	1	at BYU	9/11/14
117	6	0	at Rutgers	10/26/13
102	9	2	Southern	8/30/13
100	7	1	SMU	11/29/13

DEMARCUS AYERS (4)

161	8	1	Navy	11/27/15
127	13	0	Memphis	11/4/15
126	8	2	Texas State	9/26/15
121	10	0	Tennessee Tech	9/5/15

JOHN BROWN III (4) Played in Tokyo

174	6	3	vs. Arizona State	12/1/90
168	11	2	at UNLV	9/2/89
136	4	1	Texas Tech	11/30/91
122	4	1	at Illinois	9/21/91

JERRIAN JAMES (4)

164	9	1	at UCLA	9/19/98
125	10	1	at Cincinnati	11/14/98
121	11	2	Army	10/10/98
105	11	0	at Tennessee	9/26/98

JUSTIN JOHNSON (4)

C-USA	Cham	pions	hip (Robertson Stadiı	ım, Houston)
171	12	2	Southern Miss	12/3/11
Ticke	tCity I	Bowl	(Fort Worth, Texas	5)
148	12	1	vs. Penn State	1/1/12
106	7	1	at Tulsa	11/25/11
100	5	0	at Louisiana Tech	9/17/11

20

100-YARD RECEIVERS

Į]

1/1 84	DIF	AND	FDC	/a\
KIM	DLC	ANL	ERS	131

7	0	at Arizona State	9/23/89
8	1	at Wyoming	10/17/87
8	0	Tulsa	10/15/88
	7 8 8	7 0 8 1 8 0	8 1 at Wyoming

DON BASS (3)

188	5	3	TCU	10/30/76
137	6	1	SMU	9/27/75
135	4	0	Tulsa	11/29/75

PATRICK COOPER (3)

164	5	2	Rice	9/29/90
154	8	2	at Baylor	10/6/90
101	6	1	at Arkansas	10/28/89

MARK HAFNER (3)

160	10	0	at SMU	10/18/08
128	6	1	Marshall	11/17/07
103	7	2	Southern	8/30/08

KEITH JACK (3)

143	8	2	Rice	11/28/92
127	7	0	at TCU	10/30/93
109	4	0	Baylor	10/2/93

DEWAYNE PEACE (3)

141	11	1	Louisiana Tech	9/8/12
103	10	0	at UCLA	9/15/12
101	7	0	Tulane	11/24/12

RON PETERS (3)

163	6	3	Rice	11/28/92
135	7	1	Kansas	11/1/94
105	3	1	at Texas	10/24/92

CHARLES SIMS (3)

128	6	1	Northwestern State 9/5/09	
122	10	0	Texas Tech	9/26/09
114	7	2	at SMU	10/18/12

SHERMAN SMITH (3)

131	9	0	Texas A&M	11/12/92
121	8	1	at Texas	10/24/92
110	15	1	at SMU	11/7/92

CHUCK WEATHERSPOON (3)

		at Kice	12/2/89
6	1	at Arkansas	10/28/89
7	1	Baylor	10/7/89
	6 7	6 1 7 1	o i acrimansus

ROBBIE WHEELER (3)

125	9	1	at Louisville	10/25/97
124	7	2	Texas	11/11/95
107	6	1	at Alabama	8/30/97

BRIAN WILLIAMS (3)

173	4	2	SMU	10/21/89	
111	4	1	at Wyoming	10/17/87	
105	6	0	vs. Louisiana Tech	9/10/88	

BRYAN WILLINGHAM (3)

Bluebornet Bowl (Houston Astrodome, Houston) 134 4 0 Florida State 11/3/73 113 4 0 at Miami (Fla.) 10/19/73 105 3 0 vs. Tulane 12/29/73

CHANCE ALLEN (2)

105	4	1	#3/3 Louisville	11/17/16
105	6	1	at UConn	11/21/15

KEITH CORBIN (2)

104	6	1	at Navy	10/20/18
103	7	2	at Texas Tech	9/15/18

VIC HAMPEL (2)

128	3	1	Detroit	9/28/51
121	5	2	Tulsa	10/11/52

JERON HARVEY (2)

174	5	2	Southern Miss	10/14/06
118	6	1	Louisiana-Lafayette	10/7/06

CARL HILTON (2)

116	5	1	at Baylor	10/6/85
103	4	1	at SMU	10/20/84

LARKAY JAMES (2)

143	6	1	at Florida	9/2/95
133	8	2	at TCU	10/7/95

DAMION JOHNSON (2)

137	8	1	Texas Tech	11/25/95
126	7	0	Southern Miss	11/9/96

KEVIN JOHNSON (2)

171	6	2	Texas Tech	11/19/83
142	5	1	at Arkansas	10/26/85

KIERRIE JOHNSON (2)

142	6	1	at Rice	11/29/08	
104	4	1	at Fast Carolina	9/27/08	

WARREN McVEA (2)

201	6	2	Mississippi State	11/6/65
128	3	1	Washington State	9/23/66

DII EV ODOMS (2

KILET UDUNIS (2)							
166	7	2	San Jose State	10/2/71			
108	8	1	Villanova	10/15/71			

PAT ORCHIN (2)

166	6	1	Memphis	11/6/71
128	6	1	Utah	11/27/71

LONELL PHEA (2

LUN		rnu	4 (2)	
135	6	0	at Baylor	10/04/80
137	6	1	Miami (Fla.)	9/20/80

DAVID ROBERSON (2)

119	9	0	at Baylor	10/2/82
106	5	1	Texas A&M	10/9/82

IFREMY SINGLETON (2)

125	5	1	#21/20 USF	10/27/18
103	2	1	at UConn	10/19/19

PAUL SMITH (2)

255	6	3	SMU	10/21/89
104	2	1	at Arizona State	9/23/89

CHARLES WEST (2)

124	8	0	at TCU	10/7/95
111	7	1	Sam Houston	State 8/31/96

MARKEITH AMBLES (1)

105	6	1	vs. Vanderbilt	1/4/14

DANIEL ADAMS (1)

102	6	0	at Texas Tech	11/21/92

WILLIS ADAMS (1)

****	-10 /	· DA		
101	5	1	Rice	12/2/78

CRAIG ALEXANDER (1)

Played in Tokyo100 6 0 vs. Arizona State 12/1/90

ANTHONY ALRIDGE (1)

103	3	1	Oregon	9/1/05

KEYKOWA BELL (1)

57	10	1	SMU	9/30/00

KENDAL BRILES (1)

101	10	0	at Southern Miss	10/7/04

EVERETT "JET" BROWN (1)

			D.1.0 11 11 (1)	
170	8	2	TCU	11/1/86

L.J. CASTILE (1)

			/	
144	5	3	at Rice	11/29/08

NATHANIEL DELL (1)

New Mexico Bowl (Frisco, Texas)

112	6	1	vs. Hawai'i	12/24/20

ROBERT FORD (1)

231 7 3 San Diego State 10/14/72

TRACY GOOD (1)

111	9	2	UNLV	9/8/90

MARSHALL JOHNSON (1)

135	6	1	Arizona State	9/16/72

COURTNEY LARK (1)

106	5	-	at Navy	10/20/18

XAVIER MAXWELL (1)

136	5	1	BYU	10/19/13

CHAD McCULLAR (1)

Sheraton Hawai'i Bowl (Honolulu)

03	5	1	at Hawai'i	12/25/03

LARRY McDUFFEY (1)

100 8 1 at Rice	9/29/1
-----------------	--------

GEORGE NORDGREN (1)

100	2	1	at Florida State	9/17/96

WILLIE ROBERTS (1)

107	2	1	Villanova	10/15/71

SHANE ROS (1)

114	7	1	vs. UAB	10/13/12

TIANDRE SANDERS (1)

111	5	0	at Tulsa	9/5/92

GENE SHANNON (1)121 5 3 at Tulsa

LAR	RY S	HEP	HERD (1)	
130	8	1	Louisville	9/29/84

10/13/51

11/29/13

10/26/63

DDVCON CHITH (1)

DKI	DUM	SMI	I n (I)	
117	7	3	Temple	11/10/18

DANIEL SPENCER (1) 100 7 1 SMU

126 4 2 at Alabama

MIKE SPRATT (1)	

JOHN TYSON (1)

2	0	at UAB	10/12/02

J21 SEASU



ALL-PURPOSE RECORDS

>	
\equiv	
ธ	
Ť	
ш	
S	
Z	
ωi	
o	
ត	

11.

t13.

15.

16.

17.

18

19.

20.

21.

1,752

1,729

1,704

1,689

1,680

1,668

1,659

1,589

1,562

1,530

1,498

Bryce Beall

Tyron Carrier

Tyron Carrier

Gene Shannon

Manny Hazard

Joffrey Reynolds

Demarcus Ayers

Ketric Sanford

James Dixon

Ketric Sanford

Kimble Anders

James Dixon

ΔΙΙ	ALL-PURPOSE YARDS • GAME								ΔΙΙ	-PIIRE	POSE YARDS • CAI	RFFR					
Rk.	Yds.	Player	Ru	R	K	PR	Opponen	ıt	Date		Rk.	Yds.	Player	Plays	Rush	Rec	KR
1.	427	Donnie Avery	0	346	81	0	Rice		10/13/07	_	1.	7,490	Tyron Carrier	504	330	3,493	3,517
2.	372	Chuck Weatherspoon	123	85	34	130		ashingtor	11/17/90		2.	5,817	Ketric Sanford	873	3,636	476	1,705
3.	350	Donnie Avery	0	189	161	0	East Caroli	,	9/29/07		3.	5,715	Chuck Weatherspoon	595	3,247	1,375	482
4.	330	Gene Shannon	148	84	96	2	Villanova		10/27/51		4.	5,503	Patrick Edwards	351	49	4,507	441
5.	328	Chuck Weatherspoon	123	53	0	152	at Arizona	State	9/23/89		5.	4,762	Vincent Marshall	357	299	3,770	370
6.	325	Anthony Alridge	20	-88	32	0	at Oregon		9/1/07		6.	4,438	Anthony Alridge	474	2,595	997	846
7.	318	Patrick Edwards	0	318	0	0	Rice		10/27/11		7.	4,213	Donnie Avery	253	0	3,289	896
8.	300	Joffrey Reynolds	300	0	0	0	East Caroli	ina	11/9/02	2	8.	4,111	Bryce Beall	641	3,098	1,004	9
9.	294	Anthony Evans	282	12	0	0	Army		9/18/04		9.	4,096	Brandon Middleton	200	21	2,873	1,200
10.	292	Tyron Carrier	23	127	142	0	Tulsa		11/15/08	3	10.	4,077	Charles Sims	542	2,370	1,707	0
11.	284	Parick Edwards	0	106	178	0	at Oklahoi	ma State	9/6/08	3	11.	3,763	Demarcus Ayers	273	151	1,687	1,613
12.	283	Demarcus Ayers	15	93	0	175	at Tulane		10/16/15	5	12.	3,755	Gene Shannon	439	2,332	658	657
13.	282	Paul Gipson	282	0	0	0	Tulsa		11/23/68	3	13.	3,673	Joffrey Reynolds	722	2,946	677	50
Auto	Zone Li	berty Bowl (Memphis,	Tenn.)							_	14.	3,649	Kenneth Farrow	637	2,975	546	128
14.	279	Vincent Marshall	0	201	67	11	vs South C	arolina	12/29/06	5	15.	3,482	Elmo Wright	166	135	3,347	0
15.	272	Antowain Smith	231	26	15	0	Southern	Miss	11/9/96	<u> </u>	16.	3,416	Robert Newhouse	472	2,961	39	416
t16.	270	Anthony Alridge	225	33	12	0	at SMU		11/11/06	5	17.	3,409	Marquez Stevenson	211	231	2,269	889
		Marshall Johnson	0	135	120	15	Arizona St	ate	9/16/72	2	18.	3,314	Kimble Anders	438	1,359	1,718	32
		Chuck Weatherspoon	178	92	0	0	TCU		11/3/90)	19.	3,255	Paul Gipson	479	2,769	122	364
t19.	267	Elmo Wright	5	262	0	0	Wyoming		11/22/69)	20.	3,230	James Dixon	219	0	1,762	1,468
		Paul Gipson	229	0	38	0	Georgia		11/4/67	7	21.	3,009	Warren McVea	286	1,461	841	685
t21.	265	Tyron Carrier	32	141	78	14	UTEP		11/22/08	3	22.	3,006	Ryan Jackson	490	1,930	708	368
		Tyron Carrier	2	101	142	20	at Rice		11/29/08	3	23.	2,957	Max Clark	370	1,580	366	434
		Charles Sims	210	55	0	0	North Texa	as	10/6/12		24.	2,810	Orlando Iglesias	222	0	2,810	0
24.	264	Robert Newhouse	237	0	27	0	at Cincinn	ati	9/25/71	1	25.	2,679	Alois Blackwell	439	2,467	108	104
25.	263	Bryce Beall	167	96	0	0	UTEP		11/22/08	3	26.	2,672	Greg Ward Jr.	594	2,375	228	0
26.	262	Elmo Wright	13	249	0	0	Idaho		11/16/68	3	27.	2,638	Manny Hazard	221	3	2,635	0
27.	259	Anthony Alridge	204	43	12	0	at UTEP		10/27/07	7	28.	2,618	Deontay Greenberry	203	6	2,612	0
28.	258	Don Bass	33	137	89	(-1)	SMU		9/27/75	5	29.	2,490	Jason Phillips	224	0	2,319	0
29.	254	James Dixon	0	37	217	0	Sam Hous	ton State	9/26/87	7	30.	2,487	Steven Dunbar	185	0	2,430	51
30.	252	Charles Sims	207	45	0	0	at Tulane		11/10/11	l	31.	2,456	Anthony Evans	506	2,295	74	87
31.	250	Gene Shannon	183	41	26	0	at Detroit		9/28/51		32.	2,393	Terald Clark	475	2,144	173	76
32.	243	Ketric Sanford	212	5	26	0	Tulane		11/6/99	9	32.	2,368	Lonell Phea	166	57	1,408	313
١											34.	2,334	Don Bass	152	145	1,821	336
		POSE YARDS • SE	ASON								35.	2,331	Linell Bonner	204	4	2,324	3
Rk.	Yds.	Player		Plays	Rus			KR P			36.	2,267	Ken Bolin	251	1,058	242	798
1.	2,391		on	226	1,1			95 41			37.	2,226	Antowain Smith	398	1,847	323	56
2.	2,258	, ,		310	1,5			233 (38.	2,214	D'Eriq King	329	1,421	504	260
3.	2,213			142	12		,	73 98			39.	2,204	Jackie Battle	450	2,120	45	39
4.	2,038		on	229	1,0			185 19			40.	2,179	Michael Hayes	363	1,356	810	13
5.	1,988			286	1,7			196 0			41.	2,178	Marshall Johnson	293	1,587	347	229
6.	1,968			106	6		, .	0 21			t42.	2,088	Jim Strong	308	1,936	152	0
7.	1,880	,		106	0		,	124 0					TiAndre Sanders	272	959	876	253
8.	1,844	,		127	14		,	501 7			44.	2,055	Robbie Wheeler	170	38	1,149	765
9.	1,836			141	95			603 C			45.	2,040	Joe Lopasky	256	668	321	343
10.	1,786	Paul Gipson		253	1,5	50	9 2	227 (1968		46.	2,015	Willie Roberts	111	129	399	1,456

233

129

106

177

142

335

127

151

249

92

259

219

1,247

15

50

1,036

0

1,621

0

147

1,199

0

1,135

815

9

756

1,174

323 0

0 0

0 0

565

0

903 0

305 0

0

0

0

0

290

2008

2010

1951

1989

2002

1988

2015

1999

1987

1998

1987

496

958

480

345

1,689

19

1,103

1,222

113

659

171

707

47.

49 2,001

50. 1,951

2.013

2,002

James Cleveland

Daniel Spencer

Tracy Good

Charles West

162

179

177

(-1)

179

9

2

PR IR

150 0 2008-11

0 0 1996-99 1987-90

611 0 0 2008-11

323

0 0 2004-07 2008-11

0 0 0 1999-03

0

312 0 2013-15

108 0 1949-51

0 0 1999-02

0 0 2011-15

0 0 1968-70

0 0 1969-71 2016-20

20 0

205 0 1985-89

0 0 1966-68

0 0 1987-88 1965-67

0 0 2012-15

566 11 1948-50 1997-01

0 0

0 0 1975-77

69 0 2013-16 1989-90

0 0

0 0 2012-14

156 0 1987-88

6 0 2014-17 2001-05

0 0

590 0 1978-81

32 0 1974-77

0 0 2013-17

121 48 1959-61 1995-96

0 0

29

0 0 2002-06

0 0 2010-11

15 0 1972-74

0 0 1967-69

0 0 1990-93

103

708 0 1962-64

31

0 0 0

756 0 0 1989-92

237 341 0 1993-96

2,014

1,754

1,236

1,371

1978-80

2016-19

1995-97 0

1969-71 0

2009-10

2011-14

Years

2003-06 0 0 0 2005-07

> 2009-12 0

TOTAL OFFENSE RECORDS

TOTAL OFFENSE • SEASON

PLAYS • GAME									
Rk.	Plays	Player	Rush	Pass	Opponent	Date			
1.	83	Greg Ward Jr.	16	67	at Memphis	11/25/16			
t2.	82	Case Keenum	7	75	at East Carolina	12/5/09			
		David Klingler	6	76	at SMU	10/20/90			
4.	81	David Piland	4	77	vs. Louisiana Tech	9/8/12			
5.	80	David Klingler	10	70	Texas Tech	11/30/91			
t6.	79	Case Keenum	3	76	at UTEP	10/3/09			
		David Klingler	16	63	at TCU	11/23/91			
Play	ed in Tol	cyo							
		David Klingler	9	70	vs. Arizona State	12/1/90			
Ticke	tCity Bo	wl (Fort Worth, Te	xas)						
9.	76	Case Keenum	7	69	vs. Penn State	1/1/12			
t10.	73	Case Keenum	6	67	Southern Miss	12/3/11			
		David Klingler	5	68	at Baylor	10/6/90			
12.	72	Jimmy Klingler	1	71	Rice	11/28/92			
13	71	Andre Ware	2	69	at Arizona State	9/23/89			
t14.	70	Case Keenum	9	61	at Oklahoma State	9/6/08			
		Jimmy Klingler	5	65	TCU	10/31/92			
		Andre Ware	8	62	Baylor	10/3/87			

	• \$		

Rk.	No.	Player	Rush	Pass	Year	
1.	760	Case Keenum	60	700	2009	
2.	704	David Klingler	61	643	1990	
3.	666	Greg Ward Jr.	469	196	2016	
4.	665	Case Keenum	76	589	2008	
5.	660	Case Keenum	57	603	2011	
6.	628	André Ware	50	578	1989	
7.	590	David Klingler	92	48	1991	
8.	544	Jimmy Klingler	40	504	1992	
t9.	543	Greg Ward Jr.	198	345	2015	
		Kevin Kolb	111	432	2006	

PLAYS • CAREER

Rk.	No.	Player	Rush	Pass	Years	
1.	2,529	Case Keenum	300	2,229	2007-11	
2.	2,037	Kevin Kolb	472	1,565	2003-06	
3.	1,664	Greg Ward Jr.	558	1,106	2013-16	
4.	1,533	Jason McKinley	145	1,385	1997-00	
5.	1,432	David Klingler	170	1,262	1988-91	
6.	1,284	Chuck Clements	92	1,182	1993-96	
7.	1,260	Gerald Landry	552	708	1983-86	
8.	1,194	André Ware	120	1,074	1987-89	
9	906	David Piland	73	833	2010-13	
10.	885	Lionel Wilson	459	426	1980-83	

TOTAL OFFENSE • GAME

	AL VI	I FIASE - AVIME				
Rk.	Yds.	Player	Rush	Pass	Opponent	Date
1.	732	David Klingler	16	716	vs. Arizona State	12/1/90
2.	625	David Klingler	62	563	TCU	11/3/90
3.	612	Jimmy Klingler	-1	613	Rice	11/28/92
4.	584	David Piland	4	580	Louisiana Tech	9/8/12
t5.	578	Kevin Kolb	144	534	TCU	10/25/03
		David Klingler	6	572	Eastern Washington	11/17/90
7.	569	Case Keenum	10	559	Southern Miss	10/31/09
8.	552	Greg Ward Jr.	65	487	at Memphis	11/25/16
9.	551	D'Eriq King	132	419	#21/20 USF	10/27/18
10.	545	Case Keenum	21	524	at Tulsa	11/7/09
11.	544	Case Keenum	8	536	at UTEP	10/3/09
Ticke	tCity Bo	wl (Cotton Bowl, Do	allas)			
12.	542	Case Keenum	10	532	vs. Penn State	1/1/12
13.	539	Case Keenum	12	527	at East Carolina	12/5/09
14.	527	David Klingler	17	510	Louisiana Tech	8/31/91
t15.	519	Case Keenum	-15	534	at Rice	10/27/11
		David Klingler	-14	533	Texas Tech	11/30/91
17.	513	Case Keenum	19	494	at Rice	11/29/08
18.	510	Andre Ware	-5	517	SMU	10/21/89
19.	507	Andre Ware	30	477	at TCU	11/4/89

KK.	Yas.	Player	Plays	Kusn	Pass	Year	
1.	5,829	Case Keenum	760	158	5,671	2009	
2.	5,666	Case Keenum	660	35	5,631	2011	
3.	5,241	Case Keenum	665	221	5,020	2008	
4.	5,221	David Klingler	704	81	5,140	1990	
5.	4,661	André Ware	528	-38	4,669	1989	
6	4,075	Greg Ward Jr.	666	518	3,557	2016	
7.	3,953	Kevin Kolb	543	154	3,809	2006	
8.	3,936	Greg Ward Jr.	543	1,108	2,282	2015	
9.	3,768	Jimmy Klingler	544	-50	3,818	1992	
10.	3,656	D'Eriq King	456	674	2,982	2018	
11.	3,477	Kevin Kolb	499	346	3,131	2003	
12.	3,458	Kevin Kolb	524	200	3,258	2005	
13.	3,226	David Klingler	590	-162	3,388	1991	
14	3,221	John O'Korn	523	104	3,117	2013	
15.	3,119	David Piland	493	190	2,929	2012	
16.	2,817	Kevin Kolb	471	51	2,766	2004	
17.	2,671	Case Keenum	376	412	2,259	2007	
18.	2,669	David Piland	368	28	2,641	2010	
19.	2,585	Chuck Clements	473	-56	2,641	1995	

381

501

391

380

409

357

408

302

573

-131

-48

-83

-117

253

414

-39

2,010

2,696

2,507

2,417

2,437

2,048

1,624

2,054

2014

2000

1988

1996

1998

2020

1985

2002

Dlave

TOTAL OFFENSE • CAREER

Greg Ward Jr.

Jason McKinley

Chuck Clements

Jason McKinley

Clayton Tune

Gerald Landry

Nick Eddy

Andre Ware

20. 2,583

21. 2,565

22. 2,459

23. 2,334

24. 2,320

25. 2,301

26. 2,038

27. 2,015

Rk.	Yds.	Player	Rush	Pass	Plays	Years
1.	20,114	Case Keenum	897	19,217	2,529	2007-11
2.	13,715	Kevin Kolb	751	12,964	2,037	2003-06
3.	11,080	Greg Ward Jr.	2,375	8,705	1,664	2013-16
4.	9,327	David Klingler	-103	9,430	1,432	1988-91
5.	8,277	Jason McKinley	-417	8,694	1,533	1997-00
6.	8,058	André Ware	-144	8,202	1,194	1987-89
7.	6,893	Chuck Clements	-219	7,112	1,285	1993-96
8.	6,346	D'Eriq King	1,421	4,925	850	2016-19
9.	6,039	David Piland	249	5,790	906	2010-13
10.	5,829	Gerald Landry	1,317	4,512	1,260	1983-86
11.	5,122	Jimmy Klingler	-122	5,244	830	1991-93
12.	4,929	Clayton Tune	760	4,929	760	2018 –
13.	4,698	Gary Mullins	4,095	756	603	1969-71
14.	4,387	Lionel Wilson	1,338	3,049	459	1980-83
15.	4,190	John O'Korn	122	4,068	728	2013-14
16.	3,752	Ketric Sanford	3,636	116	743	1996-99
17.	3,697	D.C. Nobles	991	2,706	234	1971-73
18.	3,663	Bo Burris	415	3,248	208	1964-66
19.	3,575	Danny Davis	873	2,702	303	1976-78
20.	3,247	Chuck Weatherspoon	3,247	0	395	1987-90
21.	3,246	David Dacus	-200	3,446	585	1987-88
22.	3,098	Bryce Beall	0	3,098	553	2008-11
23.	3,003	Nick Eddy	-74	3,077	507	2001-02
24.	2,975	Kenneth Farrow	2,975	0	561	2012-15
25.	2,961	Robert Newhouse	2,961	0	461	1969-71
26.	2,946	Joffrey Reynolds	2,946	0	640	1998-02
27.	2,843	Paul Gipson	2,769	74	450	1966-68
28.	2,719	Delrick Brown	798	1,921	460	1975-79
29	2,629	Anthony Alridge	2,595	34	368	2003-07
30.	2,528	Ken Bailey	486	2,042	454	1967-69
31.	2,467	Alois Blackwell	2,467	0	428	1975-77
32.	2,370	Charles Sims	2,370	0	385	2009-12
33.	2,332	Gene Shannon	2,332	0	369	1949-51
34.	2,330	Kyle Postma	542	1,788	371	2013-17
35.	2,295	Anthony Evans	2,295	0	492	2001-05
36.	2,144	Terald Clark	2,144	0	456	1978-80
37.	2,126	Bobby Clatterbuck	125	2,001	516	1951-53
38.	2,120	Jackie Battle	2,120	0	441	2002-06
39.	2,108	Bubba McGallion	854	1,254	405	1974-76



RETURNS RECORDS

2021 SEASON

		URN YARDS • GAME	•		_
Rk. 1.	Yds. 199	Player Don Bean	Ret. 5	Year Tulsa	11/5/6
1. 2.	175		8	at Tulane	11/5/6 10/16/1
3.	173	Demarcus Ayers Don Bean	6	Mississippi State	10/10/1
4.	152	Chuck Weatherspoon	8	Arizona State	9/23/8
5.	137	Jamie Mouton	5	TCU	10/31/9
6.	132	Pat Orchin	8	Villanova	10/31/7
7.	130	Chuck Weatherspoon	5	Eastern Washington	11/17/9
8.	120	Don Bean	8	Utah	12/3/6
9.	118	Don Bean	7	Mississippi	10/28/6
10.	115	Eric Herring	5	Texas Tech	11/25/7
11.	109	Chad McCullar	6	Rice	8/30/0
12.	108	Marcus Jones	7	Tulane	10/8/2
13.	97	Jolly Hartsell	5	West Texas State	10/15/4
DIII	MT DET	URN YARDS • SEASO	M (min 10 ra	turns)	
Rk.	Yds.	Player	Ret.	Year	
1.	522	Don Bean	45	1967	
2.	415	Chuck Weatherspoon	46	1989	
3.	384	Don Bean	19	1966	
4.	337	Marcus Jones	337	2020	
5.	290	Demarcus Ayers	28	2015	
6.	282	Chad McCullar	28	2003	
7.	278	Jamie Mouton	18	1992	
8.	277	Kenny Hill	29	1999	
9.	260	Billy Polson	22	1952	
10.	256	Jolly Hartsell	25	1949	
11.	249	KeyKowa Bell	30	2002	
t12.	236	Robert Ford	23	1972	
	236	Charles West	18	1996	
14.	232	Lonell Phea	17	1980	
t15.	231	Mike Simpson	19	1968	
17.	227	Patrick Edwards Lonell Phea	15 21	2010 1981	
1. 2.	906 611	Don Bean Chuck Weatherspoon	64 58	1966-67 1987-90	
3.	590	Lonell Phea	59	1978-81	
4.	450	Robert Ford	50	1970-72	
5.	441	Patrick Edwards	30	2008-11	
			2.2		
6.	434	Max Clark	33	1948-50	
<u>6.</u> 7.	434 367		33	1948-50 1952-54	
7. 8		Max Clark	33 19		
7.	367	Max Clark Billy Polson	33	1952-54	
7. 8 9. 10.	367 343 341 337	Max Clark Billy Polson Joe Lopasky Charles West Marcus Jones	33 19 33 17	1952-54 1962-64 1993-96 2020 –	
7. 8 9. 10. 11.	367 343 341 337 332	Max Clark Billy Polson Joe Lopasky Charles West Marcus Jones Orby Crenshaw	33 19 33 17 61	1952-54 1962-64 1993-96 2020 – 1982-86	
7. 8 9. 10. 11. 12.	367 343 341 337 332 325	Max Clark Billy Polson Joe Lopasky Charles West Marcus Jones Orby Crenshaw Harold Lewis	33 19 33 17 61 22	1952-54 1962-64 1993-96 2020 – 1982-86 1956-58	
7. 8 9. 10. 11. 12.	367 343 341 337 332	Max Clark Billy Polson Joe Lopasky Charles West Marcus Jones Orby Crenshaw Harold Lewis Vincent Marshall	33 19 33 17 61 22 32	1952-54 1962-64 1993-96 2020 – 1982-86 1956-58 2003-06	
7. 8 9. 10. 11. 12. t13.	367 343 341 337 332 325 323	Max Clark Billy Polson Joe Lopasky Charles West Marcus Jones Orby Crenshaw Harold Lewis Vincent Marshall Kennie Stegall	33 19 33 17 61 22 32 19	1952-54 1962-64 1993-96 2020 – 1982-86 1956-58 2003-06 1953-55	
7. 8 9. 10. 11. 12. t13.	367 343 341 337 332 325 323	Max Clark Billy Polson Joe Lopasky Charles West Marcus Jones Orby Crenshaw Harold Lewis Vincent Marshall Kennie Stegall Demarcus Ayers	33 19 33 17 61 22 32 19	1952-54 1962-64 1993-96 2020 – 1982-86 1956-58 2003-06 1953-55 2013-15	
7. 8 9. 10. 11. 12. t13.	367 343 341 337 332 325 323 312 296	Max Clark Billy Polson Joe Lopasky Charles West Marcus Jones Orby Crenshaw Harold Lewis Vincent Marshall Kennie Stegall Demarcus Ayers Kenny Hill	33 19 33 17 61 22 32 19 33	1952-54 1962-64 1993-96 2020 – 1982-86 1956-58 2003-06 1953-55 2013-15 1998-99	
7. 8 9. 10. 11. 12. t13. 15. 16.	367 343 341 337 332 325 323 312 296 291	Max Clark Billy Polson Joe Lopasky Charles West Marcus Jones Orby Crenshaw Harold Lewis Vincent Marshall Kennie Stegall Demarcus Ayers Kenny Hill Jolly Hartsell	33 19 33 17 61 22 32 19 33 32 28	1952-54 1962-64 1993-96 2020 – 1982-86 1956-58 2003-06 1953-55 2013-15 1998-99 1948-50	
7. 8 9. 10. 11. 12. t13. 15. 16. 17.	367 343 341 337 332 325 323 312 296 291 288	Max Clark Billy Polson Joe Lopasky Charles West Marcus Jones Orby Crenshaw Harold Lewis Vincent Marshall Kennie Stegall Demarcus Ayers Kenny Hill Jolly Hartsell Jamie Mouton	33 19 33 17 61 22 32 19 33 32 28 21	1952-54 1962-64 1993-96 2020 – 1982-86 1956-58 2003-06 1953-55 2013-15 1998-99 1948-50 1989-95	
7. 8 9. 10. 11. 12. t13. 15. 16. 17. 18.	367 343 341 337 332 325 323 312 296 291 288	Max Clark Billy Polson Joe Lopasky Charles West Marcus Jones Orby Crenshaw Harold Lewis Vincent Marshall Kennie Stegall Demarcus Ayers Kenny Hill Jolly Hartsell Jamie Mouton	33 19 33 17 61 22 32 19 33 32 28 21	1952-54 1962-64 1993-96 2020 – 1982-86 1956-58 2003-06 1953-55 2013-15 1998-99 1948-50 1989-95 returns)	
7. 8 9. 10. 11. 12. t13. 15. 16. 17.	367 343 341 337 332 325 323 312 296 291 288	Max Clark Billy Polson Joe Lopasky Charles West Marcus Jones Orby Crenshaw Harold Lewis Vincent Marshall Kennie Stegall Demarcus Ayers Kenny Hill Jolly Hartsell Jamie Mouton URN AVERAGE • SEA	33 19 33 17 61 22 32 19 33 32 28 21	1952-54 1962-64 1993-96 2020 – 1982-86 1956-58 2003-06 1953-55 2013-15 1998-99 1948-50 1989-95	
7. 8 9. 10. 11. 12. t13. 15. 16. 17. 18.	367 343 341 337 332 325 323 312 296 291 288 NT RET Avg.	Max Clark Billy Polson Joe Lopasky Charles West Marcus Jones Orby Crenshaw Harold Lewis Vincent Marshall Kennie Stegall Demarcus Ayers Kenny Hill Jolly Hartsell Jamie Mouton	33 19 33 17 61 22 32 19 33 32 28 21 28 21	1952-54 1962-64 1993-96 2020 – 1982-86 1956-58 2003-06 1953-55 2013-15 1998-99 1948-50 1989-95 returns) et. Year	
7. 8 9. 10. 11. 12. t13. 15. 16. 17. 18. PUI Rk.	367 343 341 337 332 325 323 312 296 291 288 NT RET Avg. 24.57	Max Clark Billy Polson Joe Lopasky Charles West Marcus Jones Orby Crenshaw Harold Lewis Vincent Marshall Kennie Stegall Demarcus Ayers Kenny Hill Jolly Hartsell Jamie Mouton URN AVERAGE • SE/ Player Ken Stegall	33 19 33 17 61 22 32 19 33 32 28 21 28 21 28 21 28 21 28 21	1952-54 1962-64 1993-96 2020 — 1982-86 1956-58 2003-06 1953-55 2013-15 1998-99 1948-50 1989-95 returns) et. Year	
7. 8 9. 10. 11. 12. t13. 16. 17. 18. PUI Rk. 1. 2.	367 343 341 337 332 325 323 312 296 291 288 NT RET Avg. 24.57 21.60	Max Clark Billy Polson Joe Lopasky Charles West Marcus Jones Orby Crenshaw Harold Lewis Vincent Marshall Kennie Stegall Demarcus Ayers Kenny Hill Jolly Hartsell Jamie Mouton URN AVERAGE • SE/ Player Ken Stegall Damian Payne	33 19 33 17 61 22 32 19 33 32 28 21 ISON (min. 5 Yds. R	1952-54 1962-64 1993-96 2020 — 1982-86 1956-58 2003-06 1953-55 2013-15 1998-99 1948-50 1989-95 returns) et. Year 7 1955 5 2011	
7. 8 9. 10. 11. 12. t13. 15. 16. 17. 18. PUI Rk. 1. 2. 3.	367 343 341 337 332 325 323 312 296 291 288 NT RET Avg. 24.57 21.60 20.21	Max Clark Billy Polson Joe Lopasky Charles West Marcus Jones Orby Crenshaw Harold Lewis Vincent Marshall Kennie Stegall Demarcus Ayers Kenny Hill Jolly Hartsell Jamie Mouton URN AVERAGE • SEJ Player Ken Stegall Damian Payne Don Bean	33 19 33 17 61 22 32 19 33 32 28 21 1SON (min. 5 Yds. R 172 108 384	1952-54 1962-64 1993-96 2020 — 1982-86 1956-58 2003-06 1953-55 2013-15 1998-99 1948-50 1989-95 returns) et. Year 7 1955 5 2011 19 1966	
7. 8 9. 10. 11. 12. t13. 15. 16. 17. 18. PUI Rk. 1. 2. 3.	367 343 341 337 332 325 323 312 296 291 288 NT RET Avg. 24.57 21.60 20.21	Max Clark Billy Polson Joe Lopasky Charles West Marcus Jones Orby Crenshaw Harold Lewis Vincent Marshall Kennie Stegall Demarcus Ayers Kenny Hill Jolly Hartsell Jamie Mouton URN AVERAGE • SEJ Player Ken Stegall Damian Payne Don Bean Marcus Jones	33 19 33 17 61 22 32 19 33 32 28 21 1SON (min. 5 Yds. R 172 108 384	1952-54 1962-64 1993-96 2020 - 1982-86 1956-58 2003-06 1953-55 2013-15 1998-99 1948-50 1989-95 returns) et. Year 7 1955 5 2011 19 1966 17 2020 8 1963 7 1956	
7. 8 9. 10. 11. 12. t13. 15. 16. 17. 18. PUI Rk. 1. 2. 3. 4. 5.	367 343 341 337 332 325 323 312 296 291 288 NT RET Avg. 24.57 21.60 20.21 19.82	Max Clark Billy Polson Joe Lopasky Charles West Marcus Jones Orby Crenshaw Harold Lewis Vincent Marshall Kennie Stegall Demarcus Ayers Kenny Hill Jolly Hartsell Jamie Mouton URN AVERAGE • SEJ Player Ken Stegall Damian Payne Don Bean Marcus Jones Joe Lopasky Harold Lewis Ken Stegall	33 19 33 17 61 22 32 19 33 32 28 21 21 SSON (min. 5 Yds. R 172 108 384 172 108 384 172 152 87	1952-54 1962-64 1993-96 2020 - 1982-86 1956-58 2003-06 1953-55 2013-15 1998-99 1948-50 1989-95 returns) et. Year 7 1955 5 2011 19 1966 17 2020 8 1963 7 1956 5 1953	
7. 8 9. 10. 11. 12. t13. 15. 16. 17. 18. PUI Rk. 1. 2. 3. 4. 5. 6.	367 343 341 337 332 325 323 312 296 291 288 NT RET Avg. 24.57 21.60 20.21 19.82 19.00 17.43	Max Clark Billy Polson Joe Lopasky Charles West Marcus Jones Orby Crenshaw Harold Lewis Vincent Marshall Kennie Stegall Demarcus Ayers Kenny Hill Jolly Hartsell Jamie Mouton URN AVERAGE • SEJ Player Ken Stegall Damian Payne Don Bean Marcus Jones Joe Lopasky Harold Lewis Ken Stegall Chuck Weatherspoon	33 19 33 17 61 22 32 19 33 32 28 21 21 SSON (min. 5 Yds. R 172 108 384 172 108 384 172 152 87	1952-54 1962-64 1993-96 2020 — 1982-86 1956-58 2003-06 1953-55 2013-15 1998-99 1948-50 1989-95 returns) et. Year 7 1955 5 2011 19 1966 17 2020 8 1963 7 1956	
7. 8 9. 10. 11. 12. t13. 15. 16. 17. 18. PUI Rk. 2. 3. 4. 5. 6. 7.	367 343 341 337 332 325 323 312 296 291 288 NT RET Avg. 24.57 21.60 20.21 19.82 19.00 17.43 17.40	Max Clark Billy Polson Joe Lopasky Charles West Marcus Jones Orby Crenshaw Harold Lewis Vincent Marshall Kennie Stegall Demarcus Ayers Kenny Hill Jolly Hartsell Jamie Mouton URN AVERAGE • SEJ Player Ken Stegall Damian Payne Don Bean Marcus Jones Joe Lopasky Harold Lewis Ken Stegall	33 19 33 17 61 22 32 19 33 32 28 21 1SON (min. 5 Yds. R 172 108 384 175 108 384 152 122 87 196 114	1952-54 1962-64 1993-96 2020 - 1982-86 1956-58 2003-06 1953-55 2013-15 1998-99 1948-50 1948-50 1989-95 returns) et. Year 7 1955 5 2011 19 1966 17 2020 8 1963 7 1956 5 1953 12 1990 7 1958	
7. 8 9. 10. 11. 12. t13. 15. 16. 17. 18. PUI Rk. 2. 3. 4. 5. 6. 7. 8.	367 343 341 337 332 325 325 323 312 296 291 288 NT RET Avg. 24.57 21.60 20.21 19.82 19.82 19.82 17.43 17.40 16.33	Max Clark Billy Polson Joe Lopasky Charles West Marcus Jones Orby Crenshaw Harold Lewis Vincent Marshall Kennie Stegall Demarcus Ayers Kenny Hill Jolly Hartsell Jamie Mouton URN AVERAGE • SEJ Player Ken Stegall Damian Payne Don Bean Marcus Jones Joe Lopasky Harold Lewis Ken Stegall Chuck Weatherspoon	33 19 33 17 61 22 32 19 33 32 28 21 1SON (min. 5 Yds. R 172 108 384 175 108 384 152 122 87 196 114	1952-54 1962-64 1993-96 2020 — 1982-86 1956-58 2003-06 1953-55 2013-15 1998-99 1948-50 1989-95 returns) et. Year 7 1955 5 2011 19 1966 17 2020 8 1963 7 1956 5 1953 12 1990	
7. 8 9. 10. 11. 12. t13. 15. 16. 17. 18. PUI Rk. 1. 2. 3. 4. 5. 6. 7. 8. 9.	367 343 341 337 332 325 323 312 296 291 288 NT RET Avg. 24.57 21.60 20.21 19.82 19.00 17.43 17.40 16.33 16.29	Max Clark Billy Polson Joe Lopasky Charles West Marcus Jones Orby Crenshaw Harold Lewis Vincent Marshall Kennie Stegall Demarcus Ayers Kenny Hill Jolly Hartsell Jamie Mouton URN AVERAGE • SEA Player Ken Stegall Damian Payne Don Bean Marcus Jones Joe Lopasky Harold Lewis Ken Stegall Chuck Weatherspoon Harold Lewis	33 19 33 17 61 22 32 19 33 32 28 21 15SON (min. 5 Yds. R 172 108 384 337 152 122 87 196	1952-54 1962-64 1993-96 2020 — 1982-86 1956-58 2003-06 1953-55 2013-15 1998-99 1948-50 1989-95 returns) et. Year 7 1955 5 2011 19 1966 17 2020 8 1963 7 1956 5 1953 12 1990 7 1958 7 1974 11 1960	
7. 8 9. 10. 11. 12. t13. 15. 16. 17. 18. 1. 2. 3. 4. 5. 6. 7. 8. 9. 10.	367 343 341 337 332 325 323 312 296 291 288 NT RET Avg. 24.57 21.60 20.21 19.82 19.00 17.43 17.40 16.33 16.29 16.14 15.91 15.60	Max Clark Billy Polson Joe Lopasky Charles West Marcus Jones Orby Crenshaw Harold Lewis Vincent Marshall Kennie Stegall Demarcus Ayers Kenny Hill Jolly Hartsell Jamie Mouton URN AVERAGE • SE/ Player Ken Stegall Damian Payne Don Bean Marcus Jones Joe Lopasky Harold Lewis Ken Stegall Chuck Weatherspoon Harold Lewis Robert Giblin Larry Lindsey Billy Smith	33 19 33 77 61 22 32 19 33 32 28 21 15SON (min. 5 Yds. R 172 108 384 337 152 122 87 196 114 113 175 78	1952-54 1962-64 1993-96 2020 — 1982-86 1956-58 2003-06 1953-55 2013-15 1998-99 1948-50 1989-95 returns) et. Year 7 1955 5 2011 19 1966 17 2020 8 1963 7 1956 5 1953 12 1990 7 1958 7 1974 11 1960 5 1962	
7. 8 9. 10. 11. 12. t13. 15. 16. 17. 18. PUI Rk. 1. 2. 3. 4. 5. 6. 7. 8. 9. 10. 11. 12. 13.	367 343 341 337 332 325 323 312 296 291 288 NT RET Avg. 24.57 21.60 20.21 19.82 19.00 17.43 17.40 16.33 16.29 16.14 15.91 15.60 15.44	Max Clark Billy Polson Joe Lopasky Charles West Marcus Jones Orby Crenshaw Harold Lewis Vincent Marshall Kennie Stegall Demarcus Ayers Kenny Hill Jolly Hartsell Jamie Mouton URN AVERAGE • SE/ Player Ken Stegall Damian Payne Don Bean Marcus Jones Joe Lopasky Harold Lewis Ken Stegall Chuck Weatherspoon Harold Lewis Robert Giblin Larry Lindsey Billy Smith Jamie Mouton	33 19 33 19 33 17 61 22 32 19 33 32 28 21 18SON (min. 5 Yds. R 172 108 384 337 152 122 87 196 114 113 175 78 278 177 178 178 278 178 178 178 178 178 178 178 178 178 1	1952-54 1962-64 1993-96 2020 - 1982-86 1956-58 2003-06 1953-55 2013-15 1998-99 1948-50 1989-95 returns) et. Year 7 1955 5 2011 19 1966 17 2020 8 1963 7 1956 5 1953 12 1990 7 1958 7 1974 11 1960 5 1962 18 1992	
7. 8 9. 10. 11. 12. 13. 15. 16. 17. 18. PUI Rk. 1. 2. 3. 4. 5. 6. 7. 8. 9. 10. 11. 12. 13. 14.	367 343 341 337 332 325 323 312 296 291 288 NT RET Avg. 24.57 21.60 20.21 19.82 19.00 17.43 17.40 16.33 16.29 16.14 15.91 15.60 15.44 15.40	Max Clark Billy Polson Joe Lopasky Charles West Marcus Jones Orby Crenshaw Harold Lewis Vincent Marshall Kennie Stegall Demarcus Ayers Kenny Hill Jolly Hartsell Jamie Mouton URN AVERAGE • SE/ Player Ken Stegall Damian Payne Don Bean Marcus Jones Joe Lopasky Harold Lewis Ken Stegall Chuck Weatherspoon Harold Lewis Robert Giblin Larry Lindsey Billy Smith Jamie Mouton Patrick Edwards	33 19 33 17 61 22 32 19 33 32 28 21 SSON (min. 5 Yds. R 172 108 384 172 108 384 172 108 384 172 172 172 178 175 175 175 176 177 178 178 178 178 178 178 178 178 178	1952-54 1962-64 1993-96 2020 - 1982-86 1956-58 2003-06 1953-55 2013-15 1998-99 1948-50 1989-95 returns) et. Year 7 1955 5 2011 19 1966 17 2020 8 1963 7 1956 5 1953 12 1990 7 1958 7 1954 11 1960 5 1962 18 1992 15 2010	
7. 8 9. 10. 11. 12. 113. 15. 16. 17. 18. 1. 2. 3. 4. 5. 6. 7. 8. 9. 10. 11. 12. 13.	367 343 341 337 332 325 323 312 296 291 288 NT RET Avg. 24.57 21.60 20.21 19.82 19.00 17.43 17.40 16.33 16.29 16.14 15.91 15.60 15.44	Max Clark Billy Polson Joe Lopasky Charles West Marcus Jones Orby Crenshaw Harold Lewis Vincent Marshall Kennie Stegall Demarcus Ayers Kenny Hill Jolly Hartsell Jamie Mouton URN AVERAGE • SE/ Player Ken Stegall Damian Payne Don Bean Marcus Jones Joe Lopasky Harold Lewis Ken Stegall Chuck Weatherspoon Harold Lewis Robert Giblin Larry Lindsey Billy Smith Jamie Mouton	33 19 33 17 61 22 32 19 33 32 28 21 ASON (min. 5 Yds. R 172 108 384 1337 152 122 87 196 114 113 175 78 278 231 120	1952-54 1962-64 1993-96 2020 - 1982-86 1956-58 2003-06 1953-55 2013-15 1998-99 1948-50 1989-95 returns) et. Year 7 1955 5 2011 19 1966 17 2020 8 1963 7 1956 5 1953 12 1990 7 1958 7 1974 11 1960 5 1962 18 1992	

PUN	NT RET	URN AVERAGE • CA	REER (mir.	. 10 returns)		
Rk.	Avg.	Player	Yds.	Ret	Years	
1.	19.82	Marcus Jones	337	17	2020 -	
2.	18.05	Joe Lopasky	343	19	1962-64	
3.	17.00	Kennie Stegall	323	19	1953-55	
4.	14.77	Harold Lewis	325	22	1956-58	
5.	14.70	Patrick Edwards	441	30	2008-11	
6.	14.16	Don Bean	906	64	1966-67	
7.	13.71	Jamie Mouton	288	21	1989-92	
8.	13.50	Larry Lindsey	189	14	1959-61	
9.	13.15	Max Clark	434	33	1948-50	
10.	12.06	Kimble Anders	205	17	1985-89	
11.	11.79	Don Brown	165	14	1957-58	
12.	11.67	Mike Simpson	245	21	1966-68	
13.	11.47	Billy Polson	367	32	1952-54	
14.	11.00	Ken Bolin	121	11	1959-61	
15.	10.53	Chuck Weatherspoon	611	58	1987-90	

Rk.	Avg.	Player	Yds.	Opponent	Date
1.	2	Don Bean	63-66	vs. Tulsa	11/5/66
2.	1	Marcus Jones	72	USF	11/14/20
	1 (BK)	Cole McGowan	0	Memphis	11/16/19
	1	Bryson Smith	60	at North Texas	9/28/19
	1	Demarcus Ayers	73	at Tulane	10/16/15
	1	Damian Payne	76	at Tulane	11/10/11
	1	Patrick Edwards	70	at Tulane	11/10/11
	1	Patrick Edwards	74	Memphis	10/30/10
	1	Vincent Marshall	56	at Mississippi State	10/22/05
	1	Charles West	87	Southern Miss	11/9/96
	1	Jamie Mouton	78	TCU	10/31/92
	1 (BK)	Michael Newhouse	2	SMU	10/19/91
	1 (BK)	Zach Chatman	0	at Arkansas	10/12/91
	1	Chuck Weatherspoon	58	at Arizona State	9/23/89
	1 (BK)	Patrick Cooper	1	at UNLV	9/2/89
	1	David Bearden	28	Baylor	10/5/85
	1	Eric Herring	72	Texas Tech	11/25/78
	1 (BK)	Mark Mohr	0	at Virginia Tech	9/28/74
	1	Joe Rust	53	Virginia Tech	10/12/73
	1	Pat Orchin	62	Villanova	10/15/71
	1	Frank Ditta	52	Oregon State	10/17/70
	1	Mike Simpson	58	Tulsa	11/23/68
	1	Mike Simpson	67	Tulane	9/14/68
	1	Don Bean	75	at Mississippi	10/28/67
	1	Don Bean	65	Mississippi State	10/21/67
	1	Don Bean	60	Utah	12/3/66
	1	Dick Spratt	82	Florida State	9/17/66
	1	Joe Lopasky	82	Auburn	9/21/63
	1	Frank Brewer	26	Cincinnati	12/1/62
	1	Clem Beard	46	Tulsa	11/10/62
	1	Harold Lewis	64	Texas Tech	11/29/58
	1	Harold Lewis	65	Wichita State	11/3/56
	1	Kennie Stegall	71	Montana	9/17/55
	1 (BK)	Frank James	9	Wyoming	12/6/52
	1 (BK)	Buddy Gillioz	0	Baylor	11/15/52
	1 (BK)	Buddy Gillioz	0	Tulsa	10/11/52
	1	Phil Koonce	8	Wichita State	10/28/50
		Jolly Hartsell	72	West Texas State	9/15/49
	1 (BK)	Bill Hollis	0	Sam Houston State	11/25/48
	1	Max Clark	70	Texas A&I	9/18/48

PUNT RETURN TOUCHDOWNS • SEASON						
Rk.	No.	Player	Yds.	Year		
1.	4	Don Bean	63-66-60-82	1966		
2.	2	Mike Simpson	58-81	1968		
	2	Don Bean	75-65	1967		
	2	Buddy Gillioz	0 (BK)-0 (BK)	1952		
4.	1	done 32 times;				
		most recently by Marcus Jones	72	2020		

PUN	PUNT RETURN TOUCHDOWNS • CAREER					
Rk.	No.	Player	Years			
1.	5	Don Bean	1966-67			
t2.	2	Patrick Edwards	2008-11			
		Mike Simpson	1966-68			
		Joe Lopasky	1962-64			
		Harold Lewis	1956-58			
		Buddy Gillioz	1951-53			
t4.	1	done 27 times;				
		most recently by Marcus Jones	2020 –			

RETURNS RECORDS

KIC	KOFFI	RETURN YARDS •	GAME		
Rk.	Yds.	Player	Ret.	Year	
1.	217	James Dixon	7	Sam Houston State	9/26/87
2.	204	Tyron Carrier	8	at Southern Miss	11/20/10
3.	178	Patrick Edwards	8	at Oklahoma State	9/6/08
4.	171	James Dixon	5	at Texas A&M	10/10/87
5.	176	Ricky Wilson	5	at Louisville	11/22/03
6.	167	Demarcus Ayers	4	BYU	10/19/13
7.	161	Donnie Avery	4	East Carolina	9/29/07
8.	159	Tyron Carrier	4	SMU	10/24/09
9.	150	James Dixon	4	at Arkansas	10/24/87
10.	148	Brandon Wilson	4	at Louisville	9/12/15
11.	145	Ketric Sanford	4	at Alabama	8/30/97
12.	144	Demarcus Ayers	5	Memphis	10/12/03
		Tyron Carrier	3	Rice	10/27/11
14.	143	Tyron Carrier	6	Mississippi State	10/9/10
15.	142	Tyron Carrier	8	at Rice	11/29/08
		Tyron Carrier	4	Tulsa	11/15/08

KIC	KICKOFF RETURN YARDS • SEASON							
Rk.	Yds.	Player	Ret.	Year				
1.	1,174	Tyron Carrier	50	2010				
2.	1,021	Demarcus Ayers	37	2013				
3.	986	Tyron Carrier	34	2009				
4.	903	James Dixon	33	1987				
5.	814	Donald Moffett	36	1993				
6.	756	Tyron Carrier	30	2011				
7.	611	Brandon Wilson	23	2015				
8.	603	Anthony Alridge	27	2006				
9.	601	Tyron Carrier	27	2008				
10.	600	Ricky Wilson	23	2003				
11.	593	Ketric Sanford	25	1996				
12.	592	Demarcus Ayers	34	2014				
13.	579	Willie Roberts	25	1971				
14.	572	John Leday	25	2017				
15.	565	James Dixon	25	1988				
16.	530	Ketric Sanford	19	1997				
17.	510	Brandon Wilson	21	2016				
18.	513	Leif Penn	26	2000				
19.	506	Patrick Edwards	25	2008				

KIC					
Rk.	Yds.	Player	Ret.	Year	
1.	3,517	Tyron Carrier	141	2008-11	
2.	1,705	Ketric Sanford	68	1996-99	
3.	1,613	Demarcus Ayers	71	2013-15	
4.	1,468	James Dixon	58	1987-88	
5.	1,456	Willie Roberts	63	1969-71	
6.	1,282	Donald Moffett	59	1992-93	
7.	1,242	Roshawn Pope	61	2002-06	
8.	1,200	Brandon Middleton	57	1999-03	
9	1,121	Brandon Wilson	44	2012-16	
10.	990	Ricky Wilson	41	2003-05	
11.	932	Leif Penn	50	1998-01	
12.	896	Donnie Avery	40	2004-07	
13.	889	Marquez Stevenson	34	2016-20	
14.	846	Anthony Alridge	38	2003-07	
15.	798	Ken Bolin	32	1959-61	
16.	792	Anthony Ketchum	42	1983-85	
17.	765	Robbie Wheeler	38	1995-97	

17.	765	Robbie Wheeler	38		1995-97				
KICKOFF RETURN AVERAGE • SEASON (min. 10 returns)									
Rk.	Avg.	Player	Yds.	Ret.	Year				
1.	29.10	Claude King	291	10	1958				
2.	29.08	Mike Smith	349	12	1998				
3.	29.00	Tyron Carrier	986	34	2009				
4.	28.27	Donnie Avery	424	15	2007				
5.	27.89	Ketric Sanford	530	19	1997				
6.	27.82	Marquez Stevenson	473	17	2019				
7.	27.59	Demarcus Ayers	1,021	37	2013				
8.	27.36	James Dixon	903	33	1987				
9.	26.88	Joe Lopasky	430	16	1963				
10.	26.57	Brandon Wilson	611	23	2015				
11.	26.091	Mike Spratt	287	11	1963				
12.	26.087	Ricky Wilson	600	23	2003				
13.	25.20	Tyron Carrier	756	30	2011				
14.	25.18	Warren McVea	428	17	1965				
15.	25.10	Vernell Ramsey	502	20	1986				
16.	25.10	Willie Roberts	502	20	1969				
17.	24.29	Brandon Wilson	510	21	2016				
18.	23.83	Ken Bolin	429	18	1961				

KIC	KICKOFF RETURN AVERAGE • CAREER (min. 20 returns)									
Rk.	Avg.	Player	Yds.	Ret	Years					
1.	27.23	Joe Lopasky	708	26	1962-64					
2.	26.15	Marquez Stevenson	889	34	2016-20					
3.	25.48	Brandon Wilson	1,121	44	2013-16					
4.	25.31	James Dixon	1,468	58	1987-88					
5.	25.10	Vernell Ramsey	502	20	1986					
6.	25.07	Ketric Sanford	1,705	68	1996-99					
7.	24.943	Tyron Carrier	3,517	141	2008-11					
8.	24.938	Ken Bolin	798	32	1959-61					
9.	24.15	Ricky Wilson	990	41	2003-05					
10.	23.62	Warren McVea	685	29	1965-67					
11.	23.11	Willie Roberts	1,456	63	1969					
12.	22.88	John Leday	572	25	2013-17					
13.	22.72	Demarcus Ayers	1,613	71	2013-15					
14.	22.64	Max Clark	566	25	1948-50					
15.	22.40	Donnie Avery	896	40	2004-07					
16.	22.26	Anthony Alridge	846	38	2003-07					
17.	22.07	Kendall Williams	618	28	1997-00					

Rk.	No.	Player	Yds.	Opponent	Date
1.	1	Marquez Stevenson	97	Tulane	10/8/20
		Marquez Stevenson	94	at Tulsa	11/23/19
		Marquez Stevenson	92	at North Texas	9/28/19
		D'Eriq King	99	at Texas State	9/24/16
		Brandon Wilson	94	at UConn	11/21/15
		Brandon Wilson	100	at Louisville	9/12/15
		Demarcus Ayers	95	BYU	10/19/13
		Tyron Carrier	* 100	Rice	10/27/11
		Tyron Carrier	91	at SMU	10/23/10
Bell I	Helicopte	er Armed Forces Bowl (Fort	t Worth, Texas)		
		Tyron Carrier	79	Air Force	12/31/09
		Tyron Carrier	* 99	Rice	11/28/09
		Devin Mays	100	at UCF	11/14/09
		Tyron Carrier	98	at Tulsa	11/7/09
		Tyron Carrier	92	SMU	10/24/09
		Tyron Carrier	93	Tulsa	11/15/08
		Donnie Avery	100	East Carolina	9/29/07
		Ricky Wilson	100	at Louisville	11/22/03
		Mike Smith	92	at North Texas	10/24/98
		James Dixon	94	Sam Houston State	9/26/87
		Larry Jefferson	95	Virginia Tech	10/12/73
		Paul Gipson	* 91	Cincinnati	10/4/68
		Warren McVea	92	Florida State	11/20/65
		Ronnie Powledge	100	Detroit	11/2/63
		Gene Ritch	84	at Oklahoma State	11/18/61
		Claude King	93	Miami (Fla.)	11/21/58

*-0	penina	kickoff

at Villanova

Jimmy Dickey

Rk.	Avg.	Player	Year	
1.	4	Tyron Carrier	2009	
t2.	2	Marquez Stevenson	2019	
		Brandon Wilson	2015	
t4.	1	done 18 times; Most recently		
		by Marquez Stevenson	2020	

-			
н	VICVALE	RETURN TOUCHDOWNS • CARE	ED.
П	RICKUFF	KETUKN TUULHUUWNS• LAKE	ER.

Rk.	Avg.	Player	Years	
1.	7	Tyron Carrier	2008-11	
2	3	Marquez Stevenson	2016-20	
3.	2	Brandon Wilson	2013-15	
t4.	1	done by 14 players;		
		most recently by D'Eriq King	2016-19	



10/22/54



SCORING RECORDS

P0	INTS	SCORED • GAME						
Rk.	Pts.	Player	TDs	FGs	PAT	2Pt	Opponent	Date
1.	36	Antowain Smith	6	0	0	0	Southern Miss	11/9/96
2.	30	Patrick Edwards	5	0	0	0	Rice	10/27/11
		Manny Hazard	5	0	0	0	Baylor	10/7/89
		Ken Hebert	4	0	6	0	Tampa	10/29/66
5.	26	Ken Hebert	3	0	6	1	Wake Forest	9/29/67
6.	24	Greg Ward Jr.	4	0	0	0	SMU	10/8/15
		Kenneth Farrow	4	0	0	0	Tulsa	11/22/14
		Charles Sims	4	0	0	0	at SMU	10/18/12
		Patrick Edwards	4	0	0	0	at Tulsa	11/25/11
		Patrick Edwards	4	0	0	0	at Tulane	11/10/11
		Bryce Beall	4	0	0	0	Tulane	9/25/10
		Anthony Alridge	4	0	0	0	Rice	10/13/07
		Joffrey Reynolds	4	0	0	0	ECU	11/9/02
		Jason Phillips	4	0	0	0	at Texas	11/5/88
		Don Bass	4	0	0	0	TCU	10/30/76
		Elmo Wright	4	0	0	0	Wyoming	11/22/69
		Elmo Wright	4	0	0	0	Idaho	11/16/68
17.	23	Ken Hebert	2	0	11-11	0	Idaho	11/18/67
18.	21	Matt Hogan	0	6-7	3-3	0	UAB	10/13/12
		Max Clark	3	0	3-4	0	William & Mary	11/18/50
20.	20	Elmo Wright	3	0	0-0	1	Florida State	9/20/69

SCO	RING	SEASON					
Rk.	Pts.	Player	TDs	PAT	2Pt	FG	Year
1.	134	Manny Hazard	22	0-0	1	0-0	1989
2.	131	Roman Anderson	0	65-67	0	22-36	1989
3.	130	Matt Hogan	0	91-92	0	13-17	2011
t4.	126	Greg Ward Jr.	21	0	0	0	2015
		Patrick Edwards	21	0	0	0	2011
6.	115	Roman Anderson	0	58-58	0	19-25	1990
7.	114	Anthony Alridge	19	0-0	0	0-0	2007
8.	113	Ken Hebert	11	41-46	0	2-7	1966
9.	108	Roman Anderson	0	51-51	0	19-25	1988
10.	105	Matt Hogan	0	45-45	0	20-25	2012
11.	103	Ty Cummings	0	55-58		16-20	2016
12.	102	Bryce Beall	17	0-0	0	0-0	2008
13.	100	Dalton Witherspoon	0	40-40	0	20-24	2017 —
13.	98	Dustin Bell	0	56-56	0	14-19	2003
14.	96	Matt Hogan	0	54-58	0	14-17	2010
t15.	93	Dalton Witherspoon	0	72-72	0	7-9	2018
		T.J. Lawrence	0	54-55	0	13-22	2007
		Ben Bell	0	51-53	0	14-18	2006

SCO	RING	· CAREER					
Rk.	Pts.	Player	TDs	PAT	2Pt	FG	Years
1.	423	Roman Anderson	0	213-216	0	70-101	1988-91
2.	405	Matt Hogan	0	228-238	0	59-71	2009-12
3.	276	Bryce Beall	46	0	0	0	2008-11
4.	272	Patrick Edwards	45	0	1	0	2008-11
t5.	246	Greg Ward Jr.	41	0	0	0	2013-16
		Ken Hebert	22	89-104	2	7-20	1965-67
7.	241	Ben Bell	0	139-146	0	33-48	2005-09
8.	237	Dalton Witherspoon	0	132-132	0	35-43	2017 –
9.	226	Dustin Bell	0	109-115	0	39-55	2001-04
t10.	224	Kenneth Farrow	37	0	1	0	2011-15
		Chuck Weatherspoon	37	0-0	1	0-0	1987-90
12.	222	Charles Sims	37	0-0	0	0-0	2009-12
13.	216	Elmo Wright	35	0-0	3	0-0	1968-70
14.	207	Mike Clendenen	0	84-88	0	41-59	1981-84
15.	194	Anthony Alridge	32	0-0	1	0-0	2005-07
t16.	192	D'Eriq King	31	0	3	0	2016-19
		Manny Hazard	31	0	3	0	1989-90
18.	188	Jackie Battle	31	0	1	0	2002-06
19.	186	Tyron Carrier	31	0	0	0	2008-11

TOU	CHDO	WNS RESPONSI	BLE FOR	• GAME		
Rk.	TDs	Player	Pass	Rush	Opponent	Date
1.	11	David Klingler	11	0	Eastern Washington	11/17/90
t2.	9	Case Keenum	9	0	Rice	10/27/11
		David Klingler	9	0	Louisiana Tech	8/31/91
t4.	7	D'Eriq King	5	2	#21/20 USF	10/27/18
		Case Keenum	6	1	Tulsa	11/15/08
		Jimmy Klingler	7	0	Rice	11/28/92
		David Klingler	7	0	vs. Arizona State	12/1/90
		David Klingler	7	0	at TCU	11/3/90
		David Klingler	7	0	Arkansas	10/27/90
		André Ware	7	0	Temple	9/30/89

t11.	6	D'Eriq King	5	1	Temple	11/10/18
		D'Eriq King	5	1	at Texas Tech	9/15/18
		D'Eriq King	4	2	Arizona	9/8/18
		Greg Ward Jr.	4	2	Texas State	9/26/15
		Case Keenum	6	0	Marshall	10/22/11
		André Ware	6	0	at TCU	11/4/89
		André Ware	6	0	SMU	10/21/89
		André Ware	6	0	Baylor	10/7/89
t19.	5	Clayton Tune	3	2	USF	11/14/20
		D'Ériq King	3	2	Tulsa	10/4/18
		Greg Ward Jr.	3	2	UConn	9/29/16
		John O'Korn	5	0	at Rutgers	10/26/13
		Antowain Smith	0	5	Southern Miss	11/9/96
t24.	4	Clayton Tune	4	0	Navy	11/30/19
		D'Ériq King	3	1	at Navy	10/20/18
		D'Eriq King	3	1	Texas Śouthern	9/22/18
		D'Eriq King	3	1	at Rice	9/1/18
		D'Erig King	3	1	ECU	11/18/17
		Greg Ward Jr.	4	0	at Memphis	11/25/16
		Greg Ward Jr.	3	1	at Navy	10/8/16
		Greg Ward Jr.	0	4	SMU	10/8/15
		Kenneth Farrow	0	4	Tulsa	11/22/14
		John O'Korn	4	0	at UTSA	9/28/13
		Bryce Beall	0	4	Tulane	9/25/10
		Anthony Alridge	0	4	Rice	10/13/07
		Joffrey Řeynolds	0	4	East Carolina	11/9/02

TOU	CHDO	WNS RESPONSIBLE	FOR • SEASON	
Rk.	TDs	Player	Year	
1.	55	David Klingler	1990	
t2.	51	Case Keenum	2011	
		Case Keenum	2008	
4.	50	D'Eriq King	2018	
5.	49	André Ware	1989	
6.	48	Case Keenum	2009	
7.	38	Greg Ward Jr.	2015	
8.	34	Kevin Kolb	2006	
t9.	32	Greg Ward Jr.	2016	
		Kevin Kolb	2003	
		Jimmy Klingler	1992	
12.	30	David Klingler	1990	
13.	29	John O'Korn	2013	
14.	27	André Ware	1988	
<u>15.</u>	26	Bo Burris	1966	
t16.	24	David Piland	2010	
		Kevin Kolb	2005	

TOU	CHD0	WNS RESPONSIBL	E FOR • CAREER	
Rk.	TDs	Player	Years	
1.	178	Case Keenum	2007-11	
2.	106	Kevin Kolb	2003-06	
t3.	93	Greg Ward Jr.	2013-16	
	93	David Klingler	1988-91	
5.	81	André Ware	1987-89	
6.	78	D'Eriq King	2016-19	
7.	52	Gary Mullins	1969-71	
8.	47	Jason McKinley	1997-00	
9.	46	Bryce Beall	2008-11	
10.	45	Patrick Edwards	2008-11	
t11.	43	David Piland	2010-13	
		Chuck Clements	1993-96	
13.	42	Clayton Tune	2018 –	
14.	41	Bo Burris	1964-66	
15.	40	Gerald Landry	1983-86	
16.	39	Jimmy Klingler	1991-93	

TOI	UCHD	OWNS • GAME					
Rk.	TDs	Player	Rush	Rcv.	Ret.	Opponent	Date
1.	6	Antowain Smith	5	1	0	Southern Miss	11/9/96
2	5	Patrick Edwards	0	5	0	Rice	10/27/11
	5	Manny Hazard	0	5	0	Baylor	10/7/89
4.	4	Greg Ward Jr.	4	0	0	SMU	10/8/15
	4	Kenneth Farrow	4	0	0	Tulsa	11/22/14
	4	Charles Sims	2	2	0	at SMU	10/18/12
	4	Patrick Edwards	0	4	0	at Tulsa	11/25/11
	4	Patrick Edwards	0	3	1	at Tulane	11/10/11
	4	Bryce Beall	4	0	0	Tulane	9/25/10
	4	Anthony Alridge	4	0	0	Rice	10/13/07
	4	Joffrey Řeynolds	4	0	0	East Carolina	11/9/02
	4	Jason Phillips	0	4	0	Texas	11/5/88
	4	Don Bass	0	4	0	TCU	10/30/76
	4	Elmo Wright	0	4	0	Wyoming	11/22/69
	4	Elmo Wright	0	4	0	Idaho	11/16/68
	4	Ken Hebert	0	4	0	Tampa	10/29/66

FIELD GOALS • GAME Rk. FGs. Player

2021 SEASON

COACHING STAFF

COUGARS

Date

SCORING RECORDS

FG-A

Opponent

<u>k.</u>	TDs	WNS • SEASON Player	Rush	Rcv.	Ret.	Yea
1.	22	Manny Hazard	22	0	0	1989
2.	21	Greg Ward Jr.	21	0	0	2015
3.	21	Patrick Edwards	0	20	1	201
4.	19	Anthony Alridge	14	5	0	2007
5.	17	Bryce Béall	13	4	0	2008
5.	15	Kenneth Farrow	14	1	0	2014
		Michael Hayes	11	4	0	201
		Jason Phillips	0	15	0	1988
		Antowain Smith	14	1	0	1996
		Jackie Battle	15	0	0	2006
11.	14	D'Eriq King	14	0	0	2018
		Charles Sims	11	3	0	2012
		Patrick Edwards James Cleveland	13	0	1	2010
		Brandon Middleton	0	14 14	0	2009
		Kimble Anders	8			2003
			0	6 14	0	1987
		Elmo Wright	13	14	0	1969 1968
		Paul Gipson	13	<u> </u>	U	1900
		WNS • CAREER			_	
1.	TDs 46	Pryco Poall	Rush 39	Rcv.	Ret. 0	Yea 2008-1
1. 2.	46 45	Bryce Beall Patrick Edwards	43	7	2	2008-1
z. 3.	41	Greg Ward Jr.	39	2	0	2013-16
3. 4.	37	Kenneth Farrow	34	3	0	2011-15
١.	31	Charles Sims	29	8	Ö	2009-12
		Chuck Weatherspoon	27	8	2	1987-90
7.	35	Elmo Wright	1	34	0	1968-70
3.	32	D'Eriq King	28	3	ĭ	2016-19
		Anthony Alridge	22	9	i	2005-07
9. 3	31	Tyron Carrier	1	22	8	2008-1
		Manny Hazard	0	31	0	1989-9
		Jackie Battle	31	0	0	2003-0
13.	29	Ketric Sanford	28	1	0	1996-99
		Vincent Marshall	2	26	1	2003-06
		Gene Shannon	24	6	0	1949-51
16.	27	Marquez Stevenson	2	22	3	2016-20
		Kimble Anders	16	11	0	1987-89
18.	26	Joffrey Reynolds Paul Gipson	23 25	3 1	0	1998-02 1966-68
					0	1500-00
		RING • GAME	DAT		0	D-4
k.	Pts. 21	Player Matt Hogan	PAT	FG	Opponent UAB	Dat 10/13/1
1		Matt Hogan	3 4	6		10/13/1
		Miles Claudenes		5	Texas Tech	11/19/8
2.	19	Mike Clendenen				
2. 3.	19 18	Roman Anderson	6	4	Baylor Grambling State	
2. 3.	19	Roman Anderson Kyle Bullard	<u>6</u> 5	4	Grambling State	9/6/1
2. 3.	19 18	Roman Anderson Kyle Bullard Roman Anderson	6 5 8	4	Grambling State Temple	9/6/1 9/30/8
2. 3.	19 18	Roman Anderson Kyle Bullard Roman Anderson Roman Anderson	6 5 8 5	4 3 4	Grambling State Temple Texas	9/6/1 9/30/8 11/11/8
2. 3. 4.	19 18 17	Roman Anderson Kyle Bullard Roman Anderson Roman Anderson Mike Clendenen	6 5 8 5 2	4 3 4 5	Grambling State Temple Texas at SMU	10/7/8 9/6/1 9/30/8 11/11/8 10/20/8
2. 3. 4.	19 18	Roman Anderson Kyle Bullard Roman Anderson Roman Anderson Mike Clendenen Richie Leone	6 5 8 5 2	4 3 4	Grambling State Temple Texas	9/6/1 9/30/8 11/11/8 10/20/8 9/7/1
2. 3. 4.	19 18 17	Roman Anderson Kyle Bullard Roman Anderson Roman Anderson Mike Clendenen Richie Leone Matt Hogan	6 5 8 5 2	4 3 4 5	Grambling State Temple Texas at SMU at Temple	9/6/1 9/30/8 11/11/8 10/20/8
2. 3. 4.	19 18 17	Roman Anderson Kyle Bullard Roman Anderson Roman Anderson Mike Clendenen Richie Leone Matt Hogan Matt Hogan	6 5 8 5 2 5 4	4 3 4 5 1 4	Grambling State Temple Texas at SMU at Temple Tulane	9/6/1 9/30/8 11/11/8 10/20/8 9/7/1 11/24/1 11/7/0
2. 3. 4.	19 18 17	Roman Anderson Kyle Bullard Roman Anderson Roman Anderson Mike Clendenen Richie Leone Matt Hogan	5 8 5 2 5 4 4	4 3 4 5 1 4 4	Grambling State Temple Texas at SMU at Temple Tulane at Tulsa	9/6/1 9/30/8 11/11/8 10/20/8 9/7/1 11/24/1 11/7/0 11/23/6
2. 3. 4.	19 18 17	Roman Anderson Kyle Bullard Roman Anderson Roman Anderson Mike Clendenen Richie Leone Matt Hogan Matt Hogan Terry Leiweke Roman Anderson	5 8 5 2 5 4 4 13	4 3 4 5 1 4 4 1	Grambling State Temple Texas at SMU at Temple Tulane at Tulsa Tulsa	9/6/1 9/30/8 11/11/8 10/20/8 9/7/1 11/24/1 11/7/0 11/23/6
2. 3. 4.	19 18 17	Roman Anderson Kyle Bullard Roman Anderson Roman Anderson Mike Clendenen Richie Leone Matt Hogan Matt Hogan Terry Leiweke Roman Anderson	6 5 8 5 2 5 4 4 4 13 10	4 3 4 5 1 4 4 1	Grambling State Temple Texas at SMU at Temple Tulane at Tulsa Tulsa Tulsa	9/6/1 9/30/8 11/11/8 10/20/8 9/7/1 11/24/1 11/7/0 11/23/6 10/15/8
2. 3. 3. 4. 4.	19 18 17	Roman Anderson Kyle Bullard Roman Anderson Roman Anderson Mike Clendenen Richie Leone Matt Hogan Matt Hogan Terry Leiweke Roman Anderson RING • SEASON Player Roman Anderson	5 8 5 2 5 4 4 13	4 3 4 5 1 4 4 1 2	Grambling State Temple Texas at SMU at Temple Tulane at Tulsa Tulsa Tulsa 4 4 5 7 8 7 8 7 8 7 8 7 8 7 8 7 8 8 7 8	9/6/1 9/30/8 11/11/8 10/20/8 9/7/1 11/24/1 11/7/0 11/23/6 10/15/8
2. 3. 4. 4. 8. 8.	19 18 17 16 K SCOI Pts. 131 130	Roman Anderson Kyle Bullard Roman Anderson Roman Anderson Mike Clendenen Richie Leone Matt Hogan Matt Hogan Terry Leiweke Roman Anderson RING • SEASON Player Roman Anderson Matt Hogan	6 5 8 5 2 5 4 4 13 10 PAT 65-67 91-92	4 3 4 5 1 4 4 1 2 FC 22- 13-	Grambling State Temple Texas at SMU at Temple Tulane at Tulsa Tulsa Tulsa 5 Ye 34 15 17 20	9/6/1- 9/30/8 11/11/8 10/20/8 9/7/1 11/24/1 11/7/0 11/23/6 10/15/8
22. 33. 44. 45. 46. 46. 46. 47. 47. 47. 47. 47. 47. 47. 47. 47. 47	19 18 17 16 K SCOI Pts. 131 130 115	Roman Anderson Kyle Bullard Roman Anderson Roman Anderson Mike Clendenen Richie Leone Matt Hogan Matt Hogan Terry Leiweke Roman Anderson RING • SEASON Player Roman Anderson Matt Hogan Roman Anderson Matt Hogan	6 5 8 5 2 5 4 4 13 10 PAT 65-67 91-92 58-58	4 3 4 5 1 4 4 1 2 2 22- 13- 19-	Grambling State Temple Texas at SMU at Temple Tulane at Tulsa Tulsa Tulsa 34 19 17 20 25 19	9/6/1- 9/30/8 11/11/8 10/20/8 9/7/1- 11/24/1 11/7/0 11/23/6 10/15/8
22. 33. 44. 83. 84.	19 18 17 16 K SCOI Pts. 131 130 115 108	Roman Anderson Kyle Bullard Roman Anderson Roman Anderson Mike Clendenen Richie Leone Matt Hogan Matt Hogan Terry Leiweke Roman Anderson RING - SEASON Player Roman Anderson Matt Hogan Roman Anderson Roman Anderson Roman Anderson	6 5 8 5 2 5 4 4 4 13 10 PAT 65-67 91-92 58-58 51-51	4 3 4 5 1 4 4 1 2 FC 22- 13- 19- 19-	Grambling State Temple Texas at SMU at Temple Tulane at Tulsa Tulsa Tulsa 4 4 5 4 7 20 25 19 25 19	9/6/1- 9/30/8 11/11/8 10/20/8 9/7/1 11/24/1 11/7/0 11/23/6 10/15/8
22. 33. 44. 38. 81. 11. 22. 33. 44.	19 18 17 16 K SCOI Pts. 131 130 115 108 105	Roman Anderson Kyle Bullard Roman Anderson Roman Anderson Mike Clendenen Richie Leone Matt Hogan Matt Hogan Terry Leiweke Roman Anderson RING • SEASON Player Roman Anderson Matt Hogan Roman Anderson Raman Anderson Roman Anderson	6 5 8 5 2 5 4 4 13 10 PAT 65-67 91-92 58-58 51-51 45-45	4 3 4 5 1 4 4 4 1 2 22- 13- 19- 20-	Grambling State Temple Texas at SMU at Temple Tulane at Tulsa Tulsa Tulsa 5 4 7 7 8 7 8 7 8 7 8 7 8 7 8 8 7 8 8 7 8 8 8 8 8 8 9 8 8 8 8	9/6/1 9/30/8 11/11/8 10/20/8 9/7/1 11/24/1 11/7/0 11/23/6 10/15/8 Par 89 11 190 88
1. 2. 3. 4. 5.	19 18 17 16 K SCOI Pts. 131 130 115 108 105 103	Roman Anderson Kyle Bullard Roman Anderson Roman Anderson Richie Leone Matt Hogan Matt Hogan Terry Leiweke Roman Anderson RING • SEASON Player Roman Anderson Matt Hogan Roman Anderson Matt Hogan Roman Anderson Matt Hogan Roman Anderson Roman Anderson Matt Hogan Roman Anderson Matt Hogan Roman Anderson Matt Hogan Roman Anderson	6 5 8 5 2 5 4 4 13 10 PAT 65-67 91-92 58-58 51-51 45-45 55-58	## 4	Grambling State Temple Texas at SMU at Temple Tulane at Tulsa Tulsa Tulsa 1917 20 25 19 25 20 20	9/6/1 9/30/8 11/11/8 10/20/8 9/7/1 11/24/1 11/7/0 11/23/6 10/15/8 ear 89 11 90 88 12
2. 3. 4. 8. 8. 8. 1. 2. 3. 4. 5. 6.	19 18 17 16 K SCOI Pts. 131 130 115 108 105 103 100	Roman Anderson Kyle Bullard Roman Anderson Roman Anderson Mike Clendenen Richie Leone Matt Hogan Matt Hogan Terry Leiweke Roman Anderson RING • SEASON Player Roman Anderson Matt Hogan Roman Anderson Matt Hogan Roman Anderson Matt Hogan Roman Anderson More Anderson Matt Hogan Roman Anderson More Anderson More Anderson More Anderson Matt Hogan Ty Cummings Dalton Witherspoon	6 5 8 5 2 5 4 4 4 13 10 PAT 65-67 91-92 58-58 51-51 45-45 55-58 40-40	## 3	Grambling State Temple Texas at SMU at Temple Tulane at Tulsa Tulsa Tulsa 19 34 19 17 20 25 19 25 20 20 20 24 20	9/6/1 9/30/8 11/11/8 10/20/8 9/7/1 11/24/1 11/7/0 11/23/6 10/15/8 Par 889 111 90 88 88 112 116
2. 33. 4. 4. 33. 4. 5. 6. 7. 8.	19 18 17 16 K SCOI Pts. 131 130 115 108 105 103 100 98	Roman Anderson Kyle Bullard Roman Anderson Roman Anderson Mike Clendenen Richie Leone Matt Hogan Matt Hogan Terry Leiweke Roman Anderson RING • SEASON Player Roman Anderson Matt Hogan Roman Anderson Matt Hogan Roman Anderson Matt Hogan Roman Anderson Matt Hogan Ty Cummings Dalton Witherspoon Dustin Bell	6 5 8 5 2 5 4 4 4 13 10 PAT 65-67 91-92 58-58 51-51 45-45 55-58 40-40 56-56	4 3 4 5 1 4 4 1 2 22- 13- 19- 20- 16- 20- 14-	Grambling State Temple Texas at SMU at Temple Tulane at Tulsa Tulsa Tulsa 5 4 7 5 7 7 8 7 8 7 8 7 8 7 8 8 7 8 8 7 8	9/6/1 9/30/8 11/11/8 10/20/8 9/7/1 11/24/1 11/7/0 11/23/6 10/15/8 2ar 89 11 90 88 112 16
2. 33. 4. 4. 33. 4. 5. 6. 7. 88. 99.	19 18 17 16 K SCOI Pts. 131 130 115 108 105 103 98 96	Roman Anderson Kyle Bullard Roman Anderson Roman Anderson Mike Clendenen Richie Leone Matt Hogan Matt Hogan Terry Leiweke Roman Anderson RING • SEASON Player Roman Anderson Matt Hogan Roman Anderson Roman Anderson Roman Anderson Roman Anderson Roman Anderson Matt Hogan Ty Cummings Dalton Witherspoon Dustin Bell Matt Hogan	6 5 8 5 2 5 4 4 13 10 PAT 65-67 91-92 58-58 51-51 45-45 55-58 40-40 56-56 54-58	## 4	Grambling State Temple Texas at SMU at Temple Tulane at Tulsa Tulsa Tulsa Tulsa 14 17 20 25 19 25 26 20 20 24 20 17 20 17 20	9/6/1 9/30/8 11/11/8 10/20/8 9/7/1 11/24/1 11/7/0 10/15/8 89 11 1990 88 12 16 19
2. 33. 4. 4. 33. 4. 5. 6. 7. 8.	19 18 17 16 K SCOI Pts. 131 130 115 108 105 103 100 98	Roman Anderson Kyle Bullard Roman Anderson Roman Anderson Mike Clendenen Richie Leone Matt Hogan Matt Hogan Terry Leiweke Roman Anderson RING • SEASON Player Roman Anderson Matt Hogan Roman Anderson Matt Hogan Ty Cummings Dalton Witherspoon Dustin Bell Matt Hogan Dalton Witherspoon	6 5 8 5 2 5 4 4 13 10 PAT 65-67 91-92 58-58 51-51 45-45 55-58 40-40 56-56 54-58 72-72	## 3	Grambling State Temple Texas at SMU at Temple Tulane at Tulsa Tulsa Tulsa 1917 20 25 19 25 20 20 24 20 29 20 9 20	9/6/1 9/30/8 11/11/8 10/20/8 9/7/1 11/24/1 11/7/0 11/23/6 10/15/8 8ar 111 190 88 112 116 119 03
2. 33. 4. 4. 33. 4. 5. 6. 7. 88. 99.	19 18 17 16 K SCOI Pts. 131 130 115 108 105 103 98 96	Roman Anderson Kyle Bullard Roman Anderson Roman Anderson Mike Clendenen Richie Leone Matt Hogan Matt Hogan Terry Leiweke Roman Anderson Matt Hogan Roman Anderson Matt Hogan Roman Anderson Matt Hogan Roman Anderson Matt Hogan Roman Anderson Datton Witherspoon Dustin Bell Matt Hogan Dalton Witherspoon Ben Bell	6 5 8 8 5 2 5 4 4 4 13 10 PAT 65-67 91-92 58-58 51-51 45-45 55-58 40-40 56-56 54-58 72-72 51-53	## 3	Grambling State Temple Texas at SMU at Temple Tulane at Tulsa Tulsa Tulsa 5 4 7 9 17 20 19 20 20 20 20 21 20 21 21 22 20 20 21 20 21 20 21 20 21 20 21 20 21 20 21 20 21 20 21 20 21 20 21 20 20 21 20 21 20 21 20 21 20 21 20 21 20 21 20 21 20 21 20 21 20 20 21 20 21 20 21 20 21 20 21 20 21 20 21 20 21 20 21 20 21 20 21 20 21 20 21 20 21 20 21 20 21 21 21 21 21 21 21 21 21 21 21 21 21	9/6/1 9/30/8 11/11/8 10/20/8 9/7/1 11/24/1 11/7/0 11/23/6 10/15/8 89 111 190 88 12 16 119 03 110 118
2. 3. 4. 33. 4. 5. 6. 7. 88. 99.	19 18 17 16 K SCOI Pts. 131 130 115 108 105 103 98 96	Roman Anderson Kyle Bullard Roman Anderson Roman Anderson Mike Clendenen Richie Leone Matt Hogan Matt Hogan Terry Leiweke Roman Anderson RING • SEASON Player Roman Anderson Matt Hogan Roman Anderson Matt Hogan Ty Cummings Dalton Witherspoon Dustin Bell Matt Hogan Dalton Witherspoon	6 5 8 5 2 5 4 4 13 10 PAT 65-67 91-92 58-58 51-51 45-45 55-58 40-40 56-56 54-58 72-72	## 3	Grambling State Temple Texas at SMU at Temple Tulane at Tulsa Tulsa Tulsa 5 4 7 5 9 20 20 21 21 29 20 20 21 29 20 20 21 20 21 20 21 20 22 22 20 20 20 20 20 21 20 20 20 20 20 20 20 20 20 20 20 20 20	9/6/1 9/30/8 11/11/8 10/20/8 9/7/1 11/24/1 11/7/0 11/23/6 10/15/8 8ar 111 190 88 112 116 119 03

1.	6	Matt Hogan	6-7	UAB	10/13/12
2.	5	Richie Leone	5-6	at Temple	9/7/13
		Mike Clendenen	5-5	at SMU	10/20/84
		Mike Clendenen	5-5	Texas Tech	11/19/83
t5.	4	Ty Cummings	4-4	vs. Oklahoma	9/3/16
		Kyle Bullard	4-4	UCF	10/2/14
		Kyle Bullard	4-4	Grambling State	9/6/14
		Matt Hogan	4-4	Tulane	11/24/12
		Matt Hogan	4-4	at Tulsa	11/7/09
t10.	3	Dalton Witherspoon	3-3	at Navy	10/24/20
		Dalton Witherspoon	3-3	at UCF	11/2/19
		Dalton Witherspoon	3-3	SMU	10/24/19
		Dalton Witherspoon	3-3	Prairie View A&M	9/7/19
		Matt Hogan	3-3	North Texas	10/6/12
Ticke	etCity B	Rowl (Fort Worth, Texas)			
		Matt Hogan	3-5	vs. Penn State	1/1/12
		Matt Hogan	3-3	SMU	11/19/11
		Jordan Mannisto	3-5	Texas Tech	9/26/09
		Ben Bell	3-4	at Memphis	11/18/06
		Dustin Bell	3-3	at TCU	10/23/04
		Dustin Bell	3-4	at Southern Miss	10/7/04
		Dustin Bell	3-3	Louisiana-Lafayette	9/14/02
		Mike Waddell	3-4	Southern Miss	11/7/98
		Mike Waddell	3-3	UCLA	9/19/98
		Sebastian Villarreal	3-4	at Minnesota	9/27/97
		Sebastian Villarreal	3-3	Pittsburgh	9/13/97
		Sebastian Villarreal	3-4	USC	9/21/96
		Kenny Hatfield	3-3	SMU	10/20/79
		Lennard Coplin	3-3	at Texas	11/6/76
		Lennard Coplin	3-3	Florida State	11/22/75
FIE	LD GO	DALS • SEASON			
Rk.	FGs.	Player	FG-A	Years	

FIE	LD GC	JALS • SEASUN			
Rk.	FGs.	Player	FG-A	Years	
1.	22	Roman Anderson	22-36	1989	
t2.	20	Dalton Witherspoon	20-24	2019	
		Matt Hogan .	20-25	2012	
t4.	19	Roman Anderson	19-25	1990	
		Roman Anderson	19-25	1988	
		Chip Browndyke	19-24	1987	
7.	18	Mike Clendenen	18-22	1984	
t8.	16	Ty Cummings	16-20	2016	
		Kyle Bullard	16-22	2014	
		Sébastian Villarreal	16-21	1997	
t11.	14	Matt Hogan	14-17	2010	
		Ben Bell	14-18	2006	
		Dustin Bell	14-19	2003	
		Mike Clark	14-21	1999	
t15.	13	Matt Hogan	13-17	2011	
		Dustin Bell	13-22	2004	
		T.J. Lawrence	13-22	2007	
t18.	12	Cade Novikoff	12-15	2017	
		Matt Hogan	12-12	2009	
		Dustin Bell	12-14	2002	
		Mike Waddell	12-19	1998	
t22.	11	Richie Leone	11-17	2013	
		Sebastian Villarreal	11-15	1996	
		Kenny Hatfield	11-16	1979	
t25.	10	Ben Bell	10-15	2008	
		Mike Clark	10-21	2000	
		Roman Anderson	10-15	1991	

FIE	LD GO	DALS • CAREER			
Rk.	FGs.	Player	FG-A	Years	
1.	70	Roman Anderson	70-101	1988-91	
2.	59	Matt Hogan	59-71	2008-12	
3.	41	Mike Clendenen	41-59	1981-84	
4	39	Dustin Bell	39-55	2001-04	
5.	37	Chip Browndyke	37-52	1985-87	
6. 7.	35	Dalton Witherspoon	35-43	2017 –	
7.	34	Ben Bell	34-48	2005-09	
8.	31	Sebastian Villarreal	31-44	1995-97	
9.	27	Kyle Bullard	27-37	2013-15	
t10.	24	Ty Cummings	24-28	2013-16	
		Mike Clark	24-42	1999-00	
12.	21	Trace Craft	21-36	1992-94	
t13.	19	T.J. Lawrence	19-34	2005-07	
		Kenny Hatfield	19-33	1976-79	
		Lennard Coplin	19-29	1974-76	
16.	13	Caden Novikoff	13-17	2017-18	
17.	12	Mike Waddell	12-19	1998	
		A. I			

11-17

Richie Leone

18. 11

Pts.

423 405

241 237

226

180 179

161

3. **4.** 5.

9. 10. 11. 169 Player

Roman Anderson

Matt Hogan

Dustin Bell

Kyle Bullard

Kenny Hatfield

Trace Craft Lennard Coplin

Mike Clendenen

Chip Browndyke Ty Cummings Sebastian Villarreal

Ren Rell Dalton Witherspoon



PAT

213-216 228-238

139-145 **132-132**

109-115

84-88

69-71 107-110

76-79

86-91

104-112

FG

70-101 59-71

34-48 **35-43**

39-55 41-59 37-52 24-28 31-44 27-37

19-33 21-36 19-29

Years

2009-12

2005-09 **2017** -

2001-04

1981-84

1985-87 2014-16

2013-15 1977-79 1992-94 1974-76

2010-13



SCORING RECORDS

FIE	LD GO	attempts)			
Rk.	FGs.	Player	FG-À	Years	
1.	100.0	Matt Hogan	12-12	2009	
2.	85.7	Dustin Bell	12-14	2002	
3.	83.3	Dalton Witherspoon	20-24	2019	
4.	82.4	Matt Hogan	14-17	2010	
5.	81.8	Mike Clendenen	18-22	1984	
t6.	80.0	Dalton Witherspoon	8-10	2020	
		Caden Novikoff	12-15	2017	
		Ty Cummings	16-20	2016	
		Matt Hogan	20-25	2012	
10.	79.2	Chip Browndyke	19-24	1987	
11.	77.8	Ben Bell	14-18	2006	
12.	76.5	Matt Hogan	13-17	2011	
13.	76.2	Sebastian Villarreal	16-21	1997	
t14.	76.0	Roman Anderson	19-25	1990	
		Roman Anderson	19-25	1988	
t16.	75.0	Chip Browndyke	9-12	1985	
		David Humphreys	9-12	1980	
18.	73.7	Dustin Bell	14-19	2003	
19.	73.3	Sebastian Villarreal	11-15	1996	

FIELD GOAL PERCENTAGE • CAREER (min. 20 attempts)

KK.	FGs.	Player	FG-A	Years	
1.	85.7	Ty Cummings	24-28	2013-16	
2.	83.1	Matt Hogan	59-71	2008-12	
3.	81.4	Dalton Witherspoon	35-43	2017 –	
4.	73.0	Kyle Bullard	27-37	2013-15	
5.	71.2	Chip Browndyke	37-52	1985-87	
6.	70.9	Dustin Bell	39-55	2001-04	
7.	70.8	Ben Bell	34-48	2005-09	
8.	70.5	Sebastian Villarreal	31-44	1995-97	
9.	69.5	Mike Clenden	41-59	1981-84	
10.	69.3	Roman Anderson	70-101	1988-91	
11.	65.5	Lennard Coplin	19-29	1974-76	
12.	58.3	Trace Craft	21-36	1992-94	

PATs • GAME

Rk.	FGs.	Player	PATs-A	Opponent	Date
1.	13	Terry Leiweke	13-14	Tulsa	11/23/68
2.	12	Roman Anderson	12-12	SMU	10/21/89
t3.	10	Matt Hogan	10-10	at Tulane	11/10/11
		Matt Hogan	10-10	Rice	10/27/11
		Roman Anderson	10-10	Tulsa	10/15/88
t6.	9	Matt Hogan	9-9	Marshall	10/22/11
		Matt Hogan	9-9	Rice	11/28/09
		Ben Bell	9-9	Tulsa	11/15/08
t9.	8	Ty Cummings	8-8	at UCF	10/24/15
		Kyle Bullard	8-8	Texas State	9/26/15
		Matt Hogan	8-8	at UAB	11/5/11
		Matt Hogan	8-8	East Carolina	10/8/11
		Matt Hogan	8-8	Georgia State	9/24/11
		Matt Hogan	8-8	at Memphis	10/30/10
		Matt Hogan	8-10	Texas State	9/4/10
		T.J. Lawrence	8-8	Rice	10/13/07
		Dustin Bell	8-8	UAB	11/29/03
		Dustin Bell	8-8	Army	10/19/02
		Sebastian Villarreal	8-8	Southern Miss	11/9/96

PATs • SEASON

	PAI	2 · 2F	ASUN			
	Rk.	PATs	Player	PATs-A	Years	
	1.	91	Matt Hogan	91-92	2011	
	2.	72	Dalton Witherspoon	72-72	2018	
	3.	65	Roman Anderson	65-67	1989	
	4.	58	Roman Anderson	58-58	1990	
	5.	56	Dustin Bell	56-56	2003	
	6.	55	Ty Cummings	55-58	2016	
	t7.	54	Matt Hogan	54-58	2010	
			T.J. Lawrence	54-55	2007	
	9.	52	Terry Leiweke	52-57	1968	
	t10.	51	Ty Cummings	51-51	2015	
			Ben Bell	51-53	2006	
			Roman Anderson	51-51	1988	
	13.	48	Ben Bell	48-50	2008	
	14.	45	Matt Hogan	45-45	2012	
	15.	42	Kyle Bullard	42-47	2014	
	16.	43	Caden Novikoff	43-43	2017	
ı	t17.	41	Trace Craft	41-43	1992	
			Ken Hebert	41-46	1966	
71						

PAT	's • CA	REER			
Rk.	FGs.	Player	PATs-A	Years	
1.	228	Matt Hogan	228-238	2008-12	
2.	213	Roman Anderson	213-217	1988-91	
3.	139	Ben Bell	139-146	2005-09	
4.	132	Dalton Witherspoon	132-132	2017-	
5.	109	Dustin Bell	109-115	2001-04	
6.	107	Ty Cummings	107-110	2013-16	
7.	104	Kenny Hatfield	104-112	1976-79	
8.	92	Ricky Terrell	92-102	1971-73	
9.	89	Ken Hebert	89-103	1965-67	
10.	86	Kyle Bullard	86-91	2013-15	
11.	84	Mike Clendenen	84-88	1981-84	
t12.	76	Sebastian Villarreal	76-79	1995-97	
		Lennard Coplin	76-89	1974-76	
14.	72	Trace Craft	72-75	1992-94	
15.	69	Chip Browndyke	69-71	1985-87	
16.	61	Carlos Lopez	61-74	1968-70	
17.	58	T.J. Lawrence	58-59	2005-07	
18.	52	Terry Leiweke	52-57	1968	
19.	46	Caden Novikoff	43-43	2017-18	

PATs PERCENTAGE • SEASON (min. 25 made)

Rk.	FGs.	Player	PATs-A	Years	
t1.	100.0	Dalton Witherspoon	40-40	2019	
		Dalton Witherspoon	72-72	2018	
		Caden Novikoff	43-43	2017	
		Ty Cummings	51-51	2015	
		Richie Leone	32-32	2013	
		Matt Hogan	45-45	2012	
		Dustin Bell	56-56	2003	
		Roman Anderson	58-58	1990	
		Mike Clendenen	27-27	1983	
		Roman Anderson	51-51	1988	
		Kenny Hatfield	32-32	1979	
12.	98.9	Matt Hogan	91-92	2011	
13.	98.2	T.J. Lawrence	54-55	2007	
14.	97.0	Roman Anderson	65-67	1989	
15.	96.8	Chip Browndyke	30-31	1985	
16.	96.6	Mike Waddell	28-29	1998	
17.	96.3	Mike Clendenen	26-27	1982	
18.	96.2	Ben Bell	51-53	2006	
19.	96.2	Chip Browndyke	25-26	1987	
20.	96.0	Ben Bell	48-50	2008	
21.	95.3	Trace Craft	41-43	1992	
22.	95.1	Roman Anderson	39-41	1991	
t23.	94.9	Ben Bell	37-39	2005	
		Sebastian Villarreal	37-39	1996	

PATs PERCENTAGE • CAREER (min. 50 made)

Rk.	FGs.	Player	PATs-A	Years	
1.	100.0	Dalton Witherspoon	132-132	2017 –	
2.	98.3	T.J. Lawrence	58-59	2005-07	
3.	98.2	Roman Anderson	213-217	1988-91	
4.	97.27	Ty Cummings	107-110	2013-16	
5.	97.18	Chip Browndyke	69-71	1985-87	
6.	96.2	Sebastian Villarreal	76-79	1995-97	
7.	96.0	Trace Craft	72-75	1992-94	
8.	95.8	Matt Hogan	228-238	2008-12	
9.	95.5	Mike Clendenen	84-88	1981-84	
10.	95.2	Ben Bell	139-146	2005-09	
11.	94.8	Dustin Bell	109-115	2001-04	
12.	94.5	Kyle Bullard	86-91	2013-15	
13.	92.9	Kenny Hatfield	104-112	1976-79	
14.	91.2	Terry Leiweke	52-57	1968	
15.	90.2	Ricky Terrell	92-102	1971-73	
16.	86.4	Ken Hebert	89-103	1965-67	
17.	85.4	Lennard Coplin	76-89	1974-76	
18.	82.4	Carlos Lopez	61-74	1968-70	



PUNTING RECORDS

PUNTING AVERAGE • GAME (min. 3 punts)							
Rk.	Avg.	Player	Yds.	No.	Opponent	Date	
1.	55.33	Jimmy McClary	166	3	at Louisville	11/22/03	
2.	54.00	Dane Roy	216	4	Cincinnati	10/12/19	
3.	53.67	Chase Turner	161	3	at Tulsa	11/7/09	
4.	53.00	Alan Neveux	318	6	at West Texas State	10/30/48	
5.	52.67	Mark Ford	158	3	Florida	9/15/79	
6.	52.50	Ken Hebert	315	6	Mississippi State	10/15/66	
7.	51.75	Richie Leone	207	4	Louisiana Tech	9/8/12	
8.	51.50	Chase Turner	309	6	UAB	10/8/08	
9.	51.25	Robert Myers	205	4	at Arkansas	10/27/79	
t10.	51.00	Chase Turner	153	3	Marshall	11/17/07	
	51.00	Mark Ford	153	3	Arkansas	10/27/79	
12.	50.50	Richie Leone	202	4	Tulane	9/25/10	
13.	50.33	Simon Rodriguez	151	3	Tulsa	10/15/88	
14.	50.25	Ken Hebert	201	4	Memphis	11/11/67	
Texas Bowl (Reliant Stadium, Houston)							
15.	50.17	Chase Turner	301	6	vs. TCU	12/28/07	
16.	50.00	Owen Mulholland	150	3	Mississippi State	9/29/56	
17.	49.33	Richie Leone	148	3	UCLA	9/3/11	

PUNTING	AVFRAGE •	SFASON	(min 20 nunts)

Rk.	Avg.	Player	Yds.	Punts	Year	
1.	46.87	Dane Roy	2,531	54	2019	
2.	45.50	Richie Leone	2,730	60	2012	
3.	45.46	Chase Turner	1,864	41	2008	
4.	43.57	Ken Hebert	1,830	42	1967	
5.	43.49	Robert Myers	2,740	63	1985	
6.	43.192	Charles Langston	2,246	52	1991	
7.	43.191	Richie Leone	3,153	73	2013	
8.	42.91	Mike Clark	1,373	32	1999	
9.	42.69	Chase Turner	1,921	45	2007	
10.	42.60	Chase Turner	1,832	43	2009	
11.	42.05	Dane Roy	2,523	60	2018	
12.	41.97	Jimmy McClary	2,584	62	2003	
13.	41.96	Ken Hebert	3,147	75	1965	
14.	41.88	Jay Wyatt	2,387	57	1977	
15.	41.78	Dane Roy	2,423	58	2017	
16.	41.73	Jason Stoft	2,754	66	1994	
17.	41.71	Robert Myers	1,752	42	1983	
18.	41.66	Laine Wilkins	1,583	38	2020	
19.	41.52	Mike Parrott	2,657	64	1970	
20.	41.43	Richie Leone	1,450	35	2010	
21.	41.38	Simon Rodriguez	2,731	66	1988	
22.	41.33	Ken Hebert	1,653	40	1966	
23.	41.12	Richie Leone	2,097	51	2011	
24.	41.09	Ignacio Sauceda	2,794	68	1997	
25.	40.74	Mike Parrott	1,874	46	1969	
26.	40.63	Dane Roy	2,397	59	2016	
27.	40.52	Ignacio Sauceda	2,188	54	1996	

۲U	PUNTING AVERAGE • CAREER (min. 30 punts)							
Rk.	Avg.	Player	Yds.	Punts	Years			
1.	43.54	Chase Turner	5,617	129	2007-09			
2.	43.06	Richie Leone	9,430	219	2010-13			
3.	42.78	Robert Myers	4,492	105	1983-85			
4.	42.74	Dane Roy	9,874	231	2016-19			
5.	42.23	Ken Hebert	6,630	157	1965-67			
6.	41.73	Jason Stoft	2,754	66	1993-94			
7.	41.34	Charles Langston	4,093	99	1990-91			
8.	40.235	Mike Parrott	5,472	136	1968-70			
9.	40.231	Mike Clark	4,345	108	1999-00			
10.	40.13	Ignacio Sauceda	7,785	194	1995-97	,		
11.	39.96	Simon Rodriguez	9,789	245	1986-89			
12.	39.95	Logan Piper	4,275	107	2014-15			
13.	39.65	Jimmy McClary	7,374	186	2001-03			
14.	39.64	Jay Wyatt	7,809	197	1975-78			
15.	39.35	Justin Laird	4,525	115	2002-06			
16.	39.22	Hal Roberts	5,373	137	1971-73	,		
17.	39.05	Lonnie Stokes	7,770	199	1981-84			
18.	38.97	Larry Lindsey	3,897	100	1959-61			
19.	38.89	Don Willhelm	2,372	61	1948-49	,		
20.	38.42	Thery George	2,651	69	1993			
21.	37.57	Alan Neveux	4,771	127	1948-49			
22.	37.42	Preasley Cooper	1,871	50	1963-64			
23.	37.25	Jack Patterson	1,900	51	1952-54			
24.	37.16	Ken Pridgeon, Jr.	1,858	50	1974			
25.	36.99	Joey Saavedra	2,515	68	1998-00	,		
26.	36.75	Ken Pridgeon	3,197	87	1951-52			

181





DEFENSIVE RECORDS

TACKLES • GAME						
Rk.	No.	Player	Opponent	Date		
1.	26	Frank Ditta	at Arizona State	9/18/71		
Bell Helicopter Armed Forces Bowl (Fort Worth, Texas)						
t2.	23	Marcus McGraw	vs. Air Force	12/31/09		
		Deryl McGallion	at Virginia Tech	10/7/72		
		Gary McGuire	at TCU	10/31/87		
t5.	22	Richard Harrington	Syracuse	9/19/70		
		Weedy Harris	Arkansas	10/23/82		
		Hanik Milligan	TCU	9/29/01		
t8.	21	Austin Robinson	at Navy	10/20/18		
		Trevon Stewart	at East Carolina	11/3/12		
		Rocky Schwartz	at UCF	11/5/05		
		Ryan McCoy	Baylor	10/2/93		
t12.	20	D'Juan Hines	at Tulsa	10/14/17		
		Hanik Milligan	at Army	10/6/01		
		Hanik Milligan	Rice	9/1/01		

TΛ	CKI	EC.	CE/	ISON
I M	CUL	EJ·	JEF	IJUN

Rk.	No.	Player	Year	
1.	177	Frank Ditta	1970	
2.	174	Hanik Milligan	2001	
3.	167	Bryant Winn	1984	
4.	163	Gary McGuire	1986	
5.	157	Ryan McCoy	1993	
6.	156	Marcus McGraw	2009	
7.	155	Gary McGuire	1985	
t8.	148	Hanik Milligan	2002	
		Gary McGuire	1987	
t10.	143	C.J. Cavness	2009	
		Kenny HII	1999	

TACKLES · CAREER

Rk.	No.	Player	Years	
1.	510	Marcus McGraw	2008-11	
2.	507	Ryan McCoy	1990-93	
3.	472	Gary McGuire	1984-87	
4.	411	Hanik Milligan	2000-02	
5.	400	Derrick Mathews	2011-14	
6.	391	Mike Parker	1994-97	
7.	378	Phillip Steward	2009-12	
8.	376	David Hodge	1975-79	
9.	367	Trevon Stewart	2012-15	
10.	350	Greg Brezina	1965-67	

SACKS • GAME

Rk.	No.	Player	Opponent	Date	
1.	6	Glenn Montgomery	Wyoming	11/12/88	
2.	5	Reggie Burnette	at SMU	10/20/90	
3.	4	Alton Montgomery	Texas	11/11/89	
4.	3	Isaiah Chambers	at Tulsa	11/23/19	
		Isaiah Chambers	at Rice	9/1/18	
		Tyus Bowser	Tulane	11/12/16	
		Derrick Mathews	BYU	10/19/13	
		Sammy Brown	SMU	11/19/11	
		Lloyd Allen	at UAB	11/5/11	
		George Bamfo	East Carolina	10/8/11	
		Phillip Hunt	UAB	10/8/08	
		Wade Koehl	at Rice	9/5/04	
		Allen Aldridge	at SMU	11/7/92	
		Steve Clarke	Illinois	9/19/92	
		Keith Jenkins	Wyoming	11/12/88	
		Reggie Burnette	Wyoming	11/12/88	
		Alfred Oglesby	Wyoming	11/12/88	
		Glenn Montomery	at Wyoming	10/17/87	
		Darren Warren	at Rice	11/28/87	
		T.J. Turner	Rice	12/1/84	
		Eddie Gilmore	at Texas Tech	11/24/84	

SAC	SACKS · SEASON					
Rk.	No.	Player	Year			
1.	14.0	Phillip Hunt	2008			
2.	13.5	Sammy Brown	2011			
t3.	13.0	Craig Veasey	1989			
		Mack Mitchell	1973			
t5.	12.0	Glenn Cadrez	1991			
		Reggie Burnette	1990			
		Glenn Montgomery	1988			
		Sam Proctor	1979			
t9.	11.0	Phillip Steward	2012			
		T.J. Turner	1984			
		Mack Mitchell	1974			

SACKS · CAREER

Rk.	No.	Player	Years	
1.	34.0	Phillip Hunt	2005-08	
2.	33.0	Mack Mitchell	1972-74	
3.	30.0	T. J. Turner	1982-85	
4.	26.0	Hosea Taylor	1977-80	
5.	25.5	Steven Taylor	2013-16	
6.	22.0	Leonard Mitchell	1977-80	
7.	21.5	Tyus Bowser	2013-16	
t8.	21.0	Sammy Brown	2010-11	
		Glenn Montgomery	1985-88	
		Larry Keller	1972-74	

TACKLES FOR LOSS • SEASON

In	IVEES I	OIL FODD - DEVIDOR		
Rk.	No.	Player	Year	
1.	30.0	Sammy Brown	2011	
2.	26.0	Wayne Rogers	2000	
t3.	23.0	Ed Oliver	2016	
		T.J. Turner	1984	
5.	22.0	Reggie Burnette	1990	
t6.	21.0	T.J. Turner	1985	
		Craig Veasey	1989	
t8.	20.0	Wilson Whitley	1976	
		Glenn Montgomery	1988	
		Sammy Brown	2010	
11.	19.5	Phillip Steward	2012	
t12.	19.0	Elandon Roberts	2015	
		Wayne Rogers	1999	
		Sam Proctor	1979	

TACKLES FOR LOSS - CAREER

176	WEF2 I	OIL FODD - CHILEFIE		
Rk.	No.	Player	Years	
1.	66	T.J. Turner	1982-85	
2.	60	Wayne Rogers	1997-00	
3.	54	Ed Oliver	2016-18	
4.	51	Phillip Hunt	2005-08	
t5.	50	Steven Taylor	2013-16	
		Sammy Brown	2010-11	
7.	43	Derrick Mathews	2011-14	
8.	41	Wilson Whitley	1973-76	
9.	40.5	Phillip Steward	2009-12	
10.	39	Glenn Montgomery	1985-88	



DEFENSIVE RECORDS

PΔS	PASSES DEFENDED • GAME							
Rk.	No.	Player	PBU	INT	Opponent	Date		
Ame	American Championship Game (TDECU Stadium, Houston)							
1	7	WIlliam Jackson III	7	0	Temple	12/5/15		
2.	6	Willie Gaston	6	0	at UTEP	9/16/05		
		William Pettis	5	1	Tulane	11/6/99		
t4.	5	Everett Daniels	5	0	Tulane	11/24/12		
		Loyce Means	2	3	Tulsa	11/15/08		
		Cornelius Price	4	1	at UNLV	9/2/89		
		Johnny Jackson	5	0	at Wyoming	10/17/87		
		Byron Beaver	0	5	Baylor	9/22/62		
t9.	4	William Jackson III	4	0	at Tulane	10/16/15		
		Thomas Bates	4	0	USF	10/31/13		
		Ernest Miller	4	0	at UTEP	10/27/07		
		Ernest Miller	4	0	at Tulane	9/15/07		
		Willie Gaston	4	0	at Rice	9/2/06		
		Delmonico Montgomery	4	0	at Louisiana-Lafayette	10/5/96		
		Johnny Jackson	3	1	Texas	11/7/87		
		Orsby Crenshaw	4	0	at Baylor	10/4/86		
		David Martel	4	0	at Oklahoma State	9/20/86		
		Audray McMillian	4	0	Lamar	9/17/83		
		Paul Shires	1	3	at Memphis	11/9/68		
		Jack Howton	0	4	at Texas Tech	11/1/52		

PASSES DEFENDED • SEASON	PASS	ES DI	EFENDED	• SEASON
--------------------------	------	-------	---------	----------

Rk.	No.	Player	PBU	INT	Year
1.	28	William Jackson III	23	5	2015
2.	25	Cornelius Price	13	12	1989
3.	24	Johnny Jackson	16	8	1987
4.	22	Delmonico Montgomery	16	6	1996
t5.	20	Willie Gaston	19	1	2006
		William Pettis	17	3	1999
7.	19	Brandon Brinkley	15	4	2008
t8.	17	Butch LaCroix	10	7	1981
		Jerry Parks	9	8	1990
t10.	16	Brandon Brinkley	12	4	2009
		Jason Parker	13	3	2000
		William Fields	14	2	1998
		Dedric Mathis	11	5	1995

PASSES DEFENDED · CAREER

Rk.	No.	Player	PBU	INT	Year
1.	54	Brandon Brinkley	43	11	2006-09
2.	48	William Jackson III	40	8	2013-15
3.	46	Willie Gaston	40	6	2003-06
4.	45	Johnny Jackson	31	14	1985-88
5.	38	Kenneth Fontenette	29	9	2004-08
6.	36	Jason Parker	30	6	1998-01
t7.	34	William Fields	31	3	1996-99
		Cornelius Price	18	16	1988-89
t9.	32	Trevon Stewart	20	12	2012-15
		Delmonico Montgomery	24	8	1993-96
		John W. Brown	27	5	1990-93
		Elvis Bradley	24	8	1976-79

FORCED FUMBLES • GAME

Rk.	No.	Player	Opponent	Date
t1.	3	Scott Lee	Rice	11/26/05
		Mike James	Rice	9/4/99
t3.	2	Emeke Egbule	vs. Army	12/22/18
		Adrian McDonald	Tulane	11/24/12
		David Hunter	Texas Tech	9/26/09
		Jake Ebner	Southern	8/30/08
		Will Gulley	UCF	10/28/06
		Will Gulley	TCU	10/25/03
		Farouk Adelekan	Tulane	9/7/02
		William Pettis	East Carolina	10/30/99
		Thomathan Good	Tulane	11/22/97
		Darren Warren	Temple	9/30/89
		Glenn Montgomery	TCU .	10/29/88
		T.J. Turner	Arkansas	10/27/84
		Donnie Love	SMU	10/20/79

FORCED FUMBLES - SEASON

KK.	NO.	riayer	rears	
t1.	5	Phillip Steward	2012	
		D.J. Hayden	2011	
		Hanik Milligan	2002	
		Lee Canalito	1974	
t5.	4	Mike James	1999	
		Sam Proctor	1979	
t7.	3	done 28 times; Most recently		
		by D'Juan Hines	2018	

FORCED FUMBLES • CAREER

Rk.	No.	Player	Years	
1.	10	Leonard Mitchell	1977-80	
2.	9	Hanik Milligan	2000-02	
t3.	8	Marcus McGraw	2008-11	
		Will Gulley	2002-06	
t5.	7	Steven Taylor	2013-16	
		Adrian McDonald	2012-15	
		Steve Bradham	1977-80	
t8.	6	Ed Oliver	2016-18	
		Derrick Mathews	2011-14	
		D.J. Hayden	2011-12	
		Phillip Steward	2009-12	
		Phillip Hunt	2005-08	
		Hosea Taylor	1977-80	

FUMBLE RECOVERIES • GAME

Rk.	No.	Player	Opponent	Date
1.	3	Tray Hooper	Temple	9/30/90
t2.	2	Emeke Egbule	Tulsa	10/4/18
		Vincent Hall	Grambling State	9/6/14
		Derrick Mathews	Memphis	10/12/13
		Efrem Oliphant	at Texas Tech	11/27/10
		C.J. Cavness	SMU	10/24/09
		David Hunter	at Oklahoma State	9/12/09
		Jesse Sowells	at Southern Miss	10/27/01
		Lee Ingersoll	at Rice	9/2/00
		T.J. Light	Army	10/10/98
		Malik Ledbetter	East Carolina	11/9/97
		Reggie Davis	Louisiana Tech	9/19/95
		Craig Veasey	Baylor	10/7/89
		Chuck Weatherspoon	at Missouri	9/17/88
		Keith Jenkins	at Arkansas	10/24/87
		Eugene Lockhart	SMU	10/17/81

FUMBLE RECOVERIES - SEASON

Rk.	No.	Player	Year	
1.	6	Trevon Stewart	2013	
2.	5	Chuck Weatherspoon	1988	
t3.	4	Emeke Egbule	2018	
		Trevon Stewart	2015	
		C.J. Cavness	2009	
		Craig Veasey	1989	
		Leo Truss	1981	
		Ronnie Peacock	1970	

FUMBLE RECOVERIES • CAREER

Rk.	No.	Player	Years	
1.	10	Trevon Stewart	2012-15	
2.	8	Wilson Whitley	1973-76	
t3.	7	Adrian McDonald	2012-15	
		David Hodge	1975-79	
		Jerry Drones	1966-69	
		Wade Phillips	1965-68	
t7.	6	Emeke Egbule	2015-18	
		MIcah Malone	1996-99	
		Ryan McCoy	1990-93	
		Tray Hooper	1988-90	
		Keith Jenkins	1985-88	
		Gary McGuire	1984-87	
		TJ. Turner	1982-85	



155

154

151

147

140

139

13.

14.

t15.

17.

18.

10/22/49

Hardin-Simmons

L.D. Rowden

Anthony Francis

Johnny Peacock

Will Gulley

Paul Sweeten

DeWayne Bowden

Delmonico Montgomery



DEFENSIVE RECORDS

Rk.	Yds.	TIONS • GAME Player	Yds.	Opponent	Date
1.	5	Byron Beaver	18	Baylor	9/22/62
2.	4	Jack Howton	74	at Texas Tech	11/1/52
z. t3.	3	Loyce Means	95	Tulsa	11/1/52
٥.	3	,		East Carolina	
		Will Gulley	32		11/6/04
		Johnny Jackson	181	Texas	11/7/87
		Donnie Love	9	at Texas A&M	10/13/79
		Bill Jones	4	Virginia Tech	10/12/73
		Paul Shires	3	at Memphis	11/9/68
		Tom Paciorek	34	at Florida State	9/17/66
		Ken Bolin	23	Boston College	10/7/61
INT	ERCEP	TIONS • SEASON			
Rk.	INTs	Player	Yds.	Year	
1.	12	Cornelius Price	187	1989	
2.	10	Anthony Francis	118	1976	
۷.	10	,			
		Paul Shires	45	1968	
		Byron Beaver	58	1962	
5.	8	Jerry Parks	124	1990	
		Johnny Jackson	218	1987	
		L.D. Rowden	113	1969	
8.	7	Butch LaCroix	52	1981	
	,	Mike James	69	1999	
10.	6		76		
IU.	0	Adrian McDonald		2013	
		Phillip Steward	61	2011	
		Delmonico Montgomery	87	1996	
		Stephen Harris	53	1992	
		Chris Ellison	66	1989	
		DeWayne Bowden	140	1984	
		Mark Mohr	79	1976	
		Harold Evans	83	1970	
		Nick Holm	45	1971	
		Gus Hollomon	80	1966	
		Tom Paciorek	36	1966	
		Jack Howton	94	1952	
INT Rk.	ERCEP INTs	TIONS • CAREER Player		Years	
1.	17	Adrian McDonald		2012-15	
2.	16	Cornelius Price		1988-89	
t3.	14	Johnny Jackson		1986-88	
		Anthony Francis		1975-77	
		Gus Hollomon		1965-67	
_	12				
6.	13	Will Gulley		2002-06	
t7.	12	Trevon Stewart		2012-15	
		Calvin Eason		1980-82	
		Paul Shires		1966-68	
t10.	11	Zach McMillian		2010-13	
		Phillip Steward		2009-12	
		•		2006-09	
		Brandon Brinkley			
		Reggie Vonner		1980-82	
		Mark Mohr		1974-76	
		Harold Evans		1972-74	
		Robert Giblin		1972-74	
		L.D. Rowden		1969-70	
		Tom Paciorek		1964-66	
INT	ERCEP	TION RETURN YARD	S • GAMI		
Rk.	No.	Player	Ret.	Opponent	Date
1.	181	Johnny Jackson	3	Texas	11/7/87
2.	103	Cornelius Price	2	at Rice	12/2/89
3.	100	Frank Ditta	1	San Jose State	10/2/71
4.	96	William Jackson	1	at UTSA	9/28/13
5.	95	D.J. Hayden	2	UTEP	10/27/12
		Loyce Means	3	Tulsa	11/15/08
7.	89	Paul Sweeten	1	Auburn	10/26/57
8.	78	James Reddish	i	SMU	
					10/21/95
9.	76	Pat Studstill	11	Wichita State	10/11/58
t10.	75	D.J. Hayden	1	at SMU	10/18/12
		Willie Gaston	2	at Memphis	10/2/04
		Kenny Hill	1	Tulane	11/6/99
13.	74	Brandon McDowell	1	ECU	11/4/17
	74	Jack Howton	4	at Texas Tech	11/1/52
		JUCK HOWIUII	4	at icvas iccii	1 1/ 1/ 3/
acl		Poul (Honolulu)			
	Aloha E	Rowl (Honolulu)	1	us Washington Chat	12/25/00
Eagle t15.		Rowl (Honolulu) Alton Montgomery Carl Mittag	1	vs. Washington State Hardin-Simmons	12/25/88

		TION RETURN YARDS •			
Rk.	Yds.	Player	Ret.	Year	
1.	218	Johnny Jackson	8	1987	
2.	187	Cornelius Price	12	1989	
3.	171	D.J. Hayden	4	2012	
4.	160	Loyce Means	4	2008	
5.	145	Adrian McDonald	5	2014	
6.	140	DeWayne Bowden	6	1984	
7.	124	Jerry Parks	8	1990	
8.	119	Red Purdum	5	1949	
9.	118	Anthony Francis	10	1976	
t10.	113	Mike Simpson	4	1967	
		L.D. Rowden	8	1969	
		Johnny Peacock	4	1967	
13.	110	William Jackson, III	5	2015	
14.	108	Brandon Brinkley	4	2009	
15.	107	Calvin Eason	5	1981	
16.	106	Gene Ritch	3	1962	
17.	102	Frank Ditta	3	1971	
INTE	ERCEP1	TION RETURN YARDS •	CAREER		
Rk.	Yds.	Player	Ret.	Year	
1.	325	Johnny Jackson	14	1985-88	
2.	289	Adrian McDonald	17	2012-15	
3.	238	Loyce Means	8	2007-10	
4.	229	D.J. Hayden	6	2011-12	
5.	226	Cornelius Price	16	1988-89	
6.	211	William Jackson, III	8	2013-15	
7.	200	Gus Hollomon	14	1965-67	
8.	194	Calvin Eason	12	1980-82	
9.	186	Brandon Brinkley	11	2006-09	
10.	157	Mike Simpson	9	1966-68	
11.	156	Trevon Stewart	12	2012-15	

11

14

9

9

13

3

1968-70

1975-77

1983-84

1966-68

2002-06

1955-57

1993-96

Carl Mittag



DEFENSIVE RECORDS

IEKCEP No.	TION RETURN TOUC Player	HDUWNS (Yds.	Opponent	Date
3	Johnny Jackson	97-53-31	Texas	11/7/87
2	Cornelius Price	58-45	at Rice	12/2/89
1	Damarion Williams	25	at Tulsa	11/23/19
'	Gleson Sprewell	63	at Memphis	11/23/18
	Nick Watkins	50	at Navy	10/20/18
	Brandon McDowell	74	ECU	11/4/17
	Howard Wilson	28	at Cincinnati	9/15/16
	Steven Taylor	74	at Cincinnati	9/15/16
	Brandon Wilson	51	Cincinnati	11/7/15
	William Jackson, III	55	Vanderbilt	10/31/15
	William Jackson, III	35	Texas State	9/26/15
	Trevon Stewart	29	Temple	10/17/14
	Derrick Mathews	29	BYU	10/17/14
	William Jackson	29 96	at UTSA	9/28/13
		90	UTEP	10/27/12
	D.J. Hayden			
	D.J. Hayden	75 54	at SMU UAB	10/18/12
	D.J. Hayden		0715	11/5/11
	Derrick Mathews	20	Marshall	10/22/11
	Loyce Means	42	Tulane	9/25/10
	Matt Nicholson	42	Texas State	9/4/10
	Brandon Brinkley	45	Rice	11/28/09
	Jamal Robinson	26	at #5/6 Oklahoma State	9/12/09
	Loyce Means	69	#24 Tulsa	11/15/08
	Brandon Brinkley	35	UAB	10/8/08
	Mamoon Barbandi	41	Texas Southern	11/24/07
	Willie Gaston	75	at Memphis	10/2/04
	Jason Parker	35	Cincinnati	10/20/01
	Jason Parker	28	Louisville	11/18/00
	Kenny Hill	75	Tulane	11/6/99
	Mike James	28	at Louisville	10/23/99
	Emile White	22	Memphis	10/3/98
	James Reddish	78	SMU	10/21/95
	Delmonico Montgomery	52	at Texas A&M	10/9/93
	Eric Blount	37	Eastern Washington	11/17/90
	Jerry Parks	26	Arkansas	10/27/90
	Reggie Burnette	21	at Rice	12/2/89
	Cornelius Price	26	vs. Louisiana Tech	9/10/88
	Randy Thornton	19	at Temple	11/14/87
	Randy Thornton	17	Texas	11/7/87
	Gary McGuire	22	at Wyoming	10/17/87
	DeWayne Bowden	62	at Texas	11/10/84
	Orsby Crenshaw	22	Lamar	9/17/83
	Albert Pope	32	at Rice	9/1/83
	Reggie Vonner	40	Miami (Fla.)	9/19/81
	Leonard Mitchell	34	TCU	11/4/78
	Leonard Mitchell	30	SMU	10/21/78
	David Hodge	21	Utah	11/23/78
	Bill Hamrick	14	Cincinnati	11/25/72
	Deryl McGallion	23	Cincinnati	11/25/72
	Robert Giblin	51	Colorado State	11/11/72
	Harold Evans	20	Arizona State	9/16/72
	Buddy Stohler	13	Utah	11/27/71
	Deryl McGallion	40	San Jose State	10/2/71
	Frank Ditta	100	San Jose State	10/2/71
	Frank Ditta	30	Florida State	11/26/70
	L.D. Rowden	55 55	Florida State Florida State	11/26/70
	Johnny Peacock	34	Tulsa	
				11/23/68
	Jerry Drones	6	Cincinnati	10/4/68
	Mike Simpson	30	ldaho	11/18/67
	Johnny Peacock	39	Mississippi State	10/21/67
	Mike Simpson	59	Michigan State	9/23/67
	Billy Richardson	45	Tulsa	11/26/60
	Pat Studstill	76	Wichita State	10/11/58
	Charlie Brown	35	Cincinnati	10/4/58
	Paul Sweeten	89	Auburn	10/26/57
	Bob Borah	11	Detroit	12/1/56
	Paul Carr	44	North Texas	11/30/51
	Leo Van Haverbeke	25	Oklahoma State	11/24/51
	Phil Koonce	25	WIchita State	10/28/50
	Carl Mittag	72	Hardin-Simmons	10/22/49
	Red Purdum	41	Louisiana Lafayette	10/8/49
		42	Louisiana Tech	10/9/48
	Maurice Elliott	47		[[]/4/4×

Rk.	Avg.	Player	Year	
1.	3	Johnny Jackson	1987	
t2.	2	William Jackson, III	2015	
		D.J. Hayden	2012	
		Cornelius Price	1989	
		Randy Thornton	1987	
		Leonard Mitchell	1978	
		Mike Simpson	1967	
t8.	1	done 60 times Most recently		
		by Damarion Williams	2019	

Rk.	No.	Player	Year	
t1.	3	William Jackson, III	2013-15	
		D.J. Hayden	2011-12	
		Cornelius Price	1988-89	
		Johnny Jackson	1985-88	
t5.	2	Derrick Mathews	2011-14	
		Loyce Means	2007-10	
		Brandon Brinkley	2006-09	
		Jason Parker	1998-01	
		Randy Thornton	1984-87	
		Leonard Mitchell	1977-80	
		Deryl McGallion	1971-73	
		Frank Ditta	1969-71	
		Mike Simpson	1966-68	
		Johnny Peacock	1966-68	
t15.	1	done 46 times; Most recently by		
		Damarion Williams	2019 –	



ANNUAL LEADERS

2021 SEASON

Year	HING YARDS Player	Pos.	CI.	Carries	Net	Avg.	TD	LG
2020	Kyle Porter	RB	Sr.	105	424	4.0	4	18
2019	Kyle Porter	RB	Jr.	130	615	4.7	3	33
2018 2017	Patrick Carr Duke Catalon	RB RB	Jr. Jr.	152 149	868 637	5.7 4.3	<u>5</u>	39 52td
2017		RB	So.	145	528	3.6	4	35
2015		OB	Jr.	198	1,108	5.6	21	47td
2014		RB	Jr.	186	1,037	5.6	14	58
2013	Ryan Jackson	RB	So.	139	661	4.8	6	37td
	Charles Sims	RB	r-Jr.	142	851	6.0	11	53
2011	Charles Sims	RB	r-So.	110	821	7.5	9	72td
2010		RB	Jr.	153	870	5.3	12	43
2009		RB	Fr.	132	698	5.3	9	31td
2008 2007	Bryce Beall	RB	Fr. r-Sr.	198	1,247	6.3	13 14	78td
2007	Anthony Alridge Anthony Alridge	RB RB	1-31. r-Jr.	259 95	1,597 959	6.2 10.1	8	60 87td
2005	Ryan Gilbert	RB	Sr.	170	1,037	6.1	9	58td
	Anthony Evans	RB	r-Jr.	153	788	5.2	4	36
2003	Anthony Evans	RB	r-So.	236	1,149	4.9	9	48td
	Joffrey Reynolds	RB	r-So.	316	1,545	4.9	11	72td
2001	Joffrey Reynolds	RB	r-Jr.	181	818	4.5	7	76td
2000	Joffrey Reynolds	RB	r-So.	136	534	3.9	5	35
1999		RB	Sr.	224	1,199	5.4	12	72td
1998	neune sannora	RB	Jr.	222	1,054	4.7	6	75td
1997	Ketric Sanford	RB	So.	151	636	4.2	3	25
1996	Antowain Smith Antowain Smith	RB RB	Sr. Jr.	202	1,239 608	6.1 4.0	14 5	96td 65td
1993	Jermaine Williams	RB	Jr. Jr.	152 136	670	4.0	5	45
1993	Lamar Smith	RB	Sr.	96	417	4.3	2	34
	Lamar Smith	RB	Jr.	111	845	7.6	9	41
	TiAndre Sanders	RB	Jr.	70	397	5.7	5	64
	Chuck Weatherspoon	RB	Sr.	158	1,097	6.9	7	35
1989	Chuck Weatherspoon	RB	Jr.	119	1,146	9.6	10	60
1988		RB	So.	118	1,004	8.5	10	70
1987	Kimble Anders	RB	So.	158	791	5.0	8	57
1986		RB	Jr.	97	391	4.0	3	30
1985	Sloan Hood	RB	So.	114	652	5.7	8	47td
1984 1983	Raymond Tate Donald Jordan	RB RB	So. Sr.	180 191	864	4.8 5.5	6 7	72td 59
1982	Dallas Wiggins	RB	Jr.	169	1,049 895	5.3	5	39
1981	Lionel Wilson	QB	So.	191	656	3.4		61td
1980	Terald Clark	RB	Sr.	219	859	3.9	4	43td
	Terald Clark	RB	Jr.	193	1,063	5.5	7	46td
1978	Emmett King	RB	Jr.	183	1,095	6.0	5	83td
1977	Alois Blackwell	RB	Sr.	213	1,169	5.5	11	71td
1976	Alois Blackwell	RB	Jr.	151	934	6.2	8	57td
1975	John Housman	RB	Jr.	107	466	4.4	5	30td
	John Housman	RB	So.	192	988	5.2	8	40
1973	Leonard Parker	RB	Sr.	224	1,123	5.0	12	56
1972 1971	Nat "Puddin" Jones Robert Newhouse	RB RB	Sr. Sr.	222	1,216	5.5 6.3	10 12	33 75
1971	Tommy Mozisek	RB	Jr.	277 153	1,757 935	6.1	11	70td
1969		RB	Sr.	190	1,293	6.8	11	50
	Paul Gipson	RB	Sr.	242	1,550	6.4	13	66
1967		RB	Jr.	187	1,100	5.9	11	52
1966	Dick Post	RB	Sr.	185	1,061	5.7	5	40td
1965	Dick Post	RB	Jr.	156	630	4.0	3	37
	Dick Post	RB	So.	116	528	4.6	5	66
1963		RB	Jr.	96	353	3.7	3	18
1962		RB	Sr.	102	512	5.0	6	73td
1961		RB	Sr.	60	356	5.9	3	80td
	Ken Bolin	RB	Jr.	75 97	542	7.2	4	56td
	Charlie Rieves Claude King	RB RB	So.	87 76	347 439	4.0 5.8	3	19 47td
	Don Brown	RE	Jr. Jr.	86	378	4.4	3	4/tu
	Don Flynn	RB	Sr.	90	412	4.4	4	
	Curley Johnson	RB	Jr.	82	469	5.7	3	_
	Jack Patterson	RB	Sr.	77	361	4.7	3	
	Donn Hargrove	RB	So.	69	407	5.9	7	80td
	S. M. Meeks	RB	So.	78	366	4.7	4	40td
	Gene Shannon	RB	Sr.	143	1,036	7.3	11	72td
	Max Clark	RB	Sr.	129	860	6.7	8	45td
	Gene Shannon	RB	So.	88	498	5.7	5	41td
1948	Jack Gwin	RB		78	357	4.6	2	
1947	Boyd Tingle	RB		54	299	5.5	5	81td

PΔS	SING YARDS								
Year	Player	CI.	G	Cmp	Att	Int	Pct.	Yds.	TD
2020	Clayton Tune	Jr.	7	170	285	10	59.6	2,048	15
2019	Clayton Tune	So.	7	107	179	9	59.2	1,533	11
2018	D'Eriq King	Jr.	11	219	345	6	.635	2,982	36
2017	D'Eriq King	So.	10	90	139	2	.647	1,260	7
2016 2015	Greg Ward Jr. Greg Ward Jr.	Sr. Jr.	12 14	319 232	469 345	13 6	.680 .672	3,557	22
2013	Greg Ward Jr.	So.	13	177	263	7	.673	2,828 2,010	<u>17</u> 12
2013	John O'Korn	Fr.	13	259	446	10	.581	3,117	28
2012	David Piland	r-So.	11	256	448	12	.571	2,929	16
2011	Case Keenum	r-Sr.	14	428	603	5	.710	5,631	48
2010	David Piland	Fr.	8	201	345	14	.583	2,641	24
2009	Case Keenum	r-Jr.	14	492	700	15	.703	5,671	44
2008 2007	Case Keenum Case Keenum	r-So. r-Fr.	13 13	397 187	589 273	11 10	.674 .685	5,020 2,259	44 14
2007	Kevin Kolb	Sr.	14	292	432	4	.676	3,809	30
2005	Kevin Kolb	Jr.	12	254	420	15	.605	3,258	19
2004	Kevin Kolb	So.	11	198	353	6	.561	2,766	11
2003	Kevin Kolb	Fr.	13	220	360	6	.611	3,131	25
2002	Nick Eddy	Jr.	11	134	265	18	.506	2,054	16
2001	Kelly Robertson	Jr.	7	149	267	6	.558	1,704	9
2000 1999	Jason McKinley Jason McKinley	r-Sr. r-Jr.	11 11	251 148	428 257	13 10	.586 .576	2,696 1,651	<u>14</u> 5
1999	Jason McKinley	1-J1. r-So.	11	218	386	13	.656	2,437	3 18
1997	Jason McKinley	r-Fr.	11	166	314	11	.529	1,910	9
1996	Chuck Clements	r-Sr.	11	223	354	13	.630	2,417	21
1995	Chuck Clements	r-Jr.	11	245	437	11	.561	2,641	15
1994	Chuck Clements	So.	5	91	162	5	.562	838	3
1993	Jimmy Klingler	Jr.	8	117	230	9	.509	1,291	7
1992 1991	Jimmy Klingler David Klingler	So. Sr.	11 10	303 278	504 497	18 17	.601 .559	3,818 3,388	32 29
1990	David Klingler	Jr.	11	374	643	20	.582	5,140	54
1989	André Ware	Jr.	11	365	578	15	.631	4,699	46
1988	André Ware	So.	11	212	356	8	.596	2,507	25
1987	David Dacus	Jr.	7	168	291	10	.577	1,849	8
1986	Mark Davis	Jr.	10	45	91	9	.495	590	6
1985 1984	Gerald Landry	Jr. So.	11 11	117 113	241 235	9 18	.486 .481	1,624	10 12
1983	Gerald Landry Gerald Landry	50. Fr.	7	56	120	10 4	.467	1,503 957	5
1982	Lionel Wilson	Jr.	10	85	171	13	.497	1,386	5
1981	Lionel Wilson	So.	11	85	170	11	.500	1,225	9
1980	Brent Chinn	So.	11	58	109	8	.440	749	2
1979	Delrick Brown	Sr.	11	59	117	6	.504	737	6
1978	Danny Davis	Sr.	11	76	155	7	.490	1,053	9
1977 1976	Delrick Brown	So. So.	10 11	69 77	136 161	3 10	.507 .478	977 1,348	13 11
1975	Danny Davis Bubba McGallion	Jr.	9	47	103	11	.455	697	4
1974	David Husmann	Jr.	10	90	328	6	.420	524	2
1973	D.C. Nobles	Sr.	11	70	156	7	.449	1,148	7
1972	D.C. Nobles	Jr.	11	101	209	7	.483	1,351	15
1971	Gary Mullins	Sr.	11	94	184	9	.511	1,616	14
1970	Gary Mullins	Jr.	11	68	159	9	.428	1,046	10
1969 1968	Gary Mullins Ken Bailey	So. Jr.	11 10	83 71	166 152	6 12	.500 .467	1,433 1,279	13 11
1967	Dick Woodall	Sr.	10	65	132	10	.492	1,224	12
1966	Bo Burris	Sr.	10	98	204	21	.480	1,666	22
1965	Bo Burris	Jr.	10	81	175	11	.463	1,256	12
1964	Jack Skog	Sr.	9	30	55	4	.545	436	6
1963	Jack Skog Billy Roland	Jr. Sr.	10	100	182	9 4	.549 .488	1,145	7
1962 1961	Don Sessions	Sr. Sr.	10 10	60 48	123 111	4 10	.488 .432	753 549	5 4
1960	Don Sessions	Jr.	10	65	133	12	.489	724	5
1959	Lonnie Holland	Sr.	10	45	76	9	.592	423	3
1958	Lonnie Holland	Jr.	9	48	84	8	.571	542	4
1957	Sammy Blount	Sr.	10	22	50	3	.440	306	0
1956	Don Flynn	Sr.	10	22	53	3	.415	464	6
1955	Jimmy Dickey	Sr.	10	32	81	8	.395	454	4
1954 1953	Jimmy Dickey Bobby Clatterbuck	Jr. Sr.	10 9	32 30	77 61	8	.416 .492	474 276	5
1952	Bobby Clatterbuck	Jr.	10	30 47	128	5	.367	736	4
1951	Bobby Clatterbuck	So.	10	57	111	14	.514	966	8
1950	Bobby Rogers		10	28	61	5	.459	287	2
1949	Alan Neveux		10	63	144	14	.438	939	7
1948	Alan Neveux		10	46	116	10	.397	549	5



ANNUAL LEADERS

r P	L OFFENSE Y	Pos.	CI.	Plays	Rush	Pass	Total	TDR
	layton Tune	QB	Jr.	357	253	2,048	2,301	20
	layton Tune	QB	So.	245	244	1,533	1,777	13
	'Eriq King	QB	Jr.	456	674	2,982	3,656	50
	'Eriq King reg Ward Jr.	QB QB	So. Sr.	211 666	379 510	1,260	1,639	15 32
	reg Ward Jr.	QB QB	Jr.	543	518 1,108	3,557 2,828	4,075 3,936	38
	reg Ward Jr.	QB	So.	381	573	2,010	2,583	18
	ohn O'Korn	QB	Fr.	523	104	3,117	3,221	29
	avid Piland	OB	r-So.	493	190	2,929	3,119	18
	ase Keenum	QB	r-Sr.	660	35	5,631	5,666	51
	avid Piland	QB	Fr.	368	28	2,641	2,669	24
-	ase Keenum	QB	r-Jr.	760	158	5,671	5,829	48
8 (ase Keenum	QB	r-So.	665	221	5,020	5,241	51
7 C	ase Keenum	QB	r-Fr.	376	412	2,259	2,671	23
16 K	evin Kolb	QB	Sr.	543	154	3,809	3,963	34
5 K	evin Kolb	QB	Jr.	524	200	3,258	3,458	24
4 K	evin Kolb	QB	So.	471	51	2,766	2,817	16
3 K	evin Kolb	QB	Fr.	499	346	3,131	3,477	30
2 N	ick Eddy	QB	Jr.	302	-39	2,054	2,015	18
	elly Robertson	QB	Jr.	295	-93	1,704	1,611	9
	ason McKinley	QB	r-Sr.	504	-131	2,696	2,565	15
	ason McKinley	QB	r-Jr.	277	-60	1,651	1,591	5
	ason McKinley	QB	r-So.	409	-117	2,437	2,320	18
	ason McKinley	QB	r-Fr.	343	-109	1,910	1,801	9
	huck Clements	QB	r-Sr.	380	-83	2,417	2,334	21
5 (huck Clements	QB	r-Jr.	474	-56	2,641	2,585	15
4 (huck Clements	QB	So.	178	-44	838	794	3
3 Ji	mmy Klingler	QB	Jr.	262	-58	1,291	1,233	7
2 Ji	mmy Klingler	QB	So.	544	-50	3,818	3,768	32
1 D	avid Klingler	QB	Sr.	590	-162	3,388	3,226	30
0 D	avid Klingler	QB	Jr.	704	81	5,140	5,221	55
9 A	ndré Ware	QB	Jr.	628	-38	4,699	4,661	49
88 A	ndré Ware	QB	So.	391	-48	2,507	2,459	27
7 D	avid Dacus	QB	Jr.	334	-105	1,849	1,744	8
6 G	erald Landry	QB	Sr.	220	273	428	701	1
5 G	erald Landry	QB	Jr.	408	414	1,624	2,038	17
	erald Landry	QB	So.	412	384	1,503	1,887	15
	erald Landry	QB	Fr.	220	246	957	1,203	7
2 Li	ionel Wilson	QB	Jr.	343	403	1,386	1,789	8
1 Li	ionel Wilson	QB	So.	361	656	1,225	1,881	16
80 B	rent Chinn	QB	So.	210	453	749	1,202	7
'9 D	elrick Brown	QB	Sr.	227	377	737	1,114	8
'8 D	anny Davis	QB	Sr.	280	349	1,053	1,402	14
7 D	elrick Brown	QB	So.	241	225	977	1,202	17
'6 D	anny Davis	QB	So.	303	420	1,348	1,768	16
'5 B	ubba McGallion	QB	Jr.	232	392	697	1,089	9
4 Jo	ohn Housman	QB	Jr.	192	988	0	988	8
	. C. Nobles	QB	Sr.	278	591	1,148	1,739	12
	. C. Nobles	QB	Sr.	302	289	1,351	1,640	22
	ary Mullins	QB	Sr.	271	148	1,616	1,764	21
	ary Mullins	QB	Jr.	222	57	1,046	1,103	10
	ary Mullins	QB	So.	263	398	1,433	1,831	21
	aul Gipson	QB	Sr.	245	1,550	74	1,624	14
	ick Woodall	QB	Sr.	225	39	1,224	1,263	13
	o Burris	QB	Sr.	274	180	1,666	1,846	26
	o Burris	QB	Jr.	257	81	1,256	1,337	12
	ick Post	QB	So.	118	528	2	530	5
	ack Skog	QB	Jr.	241	34	1,145	1,179	10
	illy Roland	QB	Sr.	182	-62	753	691	5
	illy Roland	QB	Jr.	187	288	420	708	8
	on Sessions	QB	Jr.	193	95	724	819	7
	onnie Holland	QB	Sr.	120	95	423	518	3
	onnie Holland	QB	Jr.	133	83	542	625	7
	on Brown	RE	Jr.	91	378	25	403	4
	on Flynn	QB	Sr.	143	412	464	876	7
	mmy Dickey	QB	Sr.	136	176	454	630	6
	mmy Dickey	QB	Jr.	129	181	474	655	6
	onn Hargrove	QB		69	407	0	407	7
	obby Clatterbuck	QB	Jr.	220	34	736	702	5
	ene Shannon	HB	Sr.	143	1,036	0	1,036	11
	lax Clark	HB	Sr.	137	860	35	895	8
	lan Neveux	QB		216	36	939	975	11
	lan Neveux	QB		209	209	549	758	9

ALL. Year	·PURPOSE YAR Player	Pos.	CI.	Plays	Rush	Rec	PR	KR	INT	Total	Y/P
2020	Nathaniel Dell	WR	So.	35	0	428	7	129	0	564	16.11
2019	Marquez Stevenson	WR	Jr.	78	89	907	0	473	0	1,469	18.83
2018	Marquez Stevenson	WR	So.	104	126	1,019	22	269	0	1,436	13.81
2017	Steven Dunbar	WR	Sr.	76	0	1,070	0	0	0	1,070	14.08
2016	Linell Bonner	WR WR	Jr. Jr.	99 151	6 146	1,118 1,222	0 290	0	0	1,124	11.35
	Demarcus Ayers Kenneth Farrow	RB	Jr.	206	1,037	149	0	0	0	1,659 1,186	10.99 5.03
2013	Deontay Greenberry	WR	So.	84	6	1,202	0	0	0	1,208	14.38
2012	Charles Sims	RB	r-Jr.	179	851	373	0	0	0	1,224	6.84
2011	Patrick Edwards	WR	r-Sr.	106	6	1,752	210	0	0	1,968	18.57
2010	Tyron Carrier	WR	r-Jr.	106	50	480	0	1,174	0	1,704	16.08
2009	Tyron Carrier	WR	r-So.	142	125	1,029	73	986	0	2,213	15.58
2008	Tyron Carrier	WR	r-Fr.	127	140	1,026	77	601	0	1,844	14.52
2007 2006	Anthony Alridge Anthony Alridge	RB WR	r-Sr. r-Jr.	310 141	1,597 959	428 274	0	233 603	0	2,258 1.836	7.28 13.02
2005	Vincent Marshall	WR	Sr.	100	84	939	175	186	0	1,385	13.85
2004	Vincent Marshall	WR	Jr.	69	8	1,040	0	0	0	1,048	15.19
2003	Brandon Middleton	WR	r-Sr.	62	0	1,250	0	171	0	1,421	22.92
2002	Joffrey Reynolds	RB	r-Sr.	335	1,545	135	0	0	0	1,680	5.01
2001	Joffrey Reynolds	RB	r-Jr.	220	818	349	0	50	0	1,217	5.53
2000	Brian Robinson	WR	r-So.	80	-2	899	0	0	0	897	11.21
1999 1998	Ketric Sanford Ketric Sanford	TB RB	Sr. Jr.	249 259	1,199 1,054	113 171	0	277 305	0	1,589 1,530	4.82 5.91
1997		RB	So.	184	636	101	0	530	0	1,267	6.89
1996	Antowain Smith	TB	Sr.	255	1,239	201	0	15	0	1,455	5.71
1995	Charles West	WR	r-Jr.	67	2	548	98	218	0	866	12.93
1994	Jermaine Williams	RB	Jr.	153	670	93	0	0	0	763	4.99
1993	Donald Mofett	WR	Sr.	134	290	135	0	814	0	1,239	9.25
1992 1991	Lamar Smith Marcus Grant	SB WR	Jr. Jr.	141	845	315	0	0	0	1,160	8.23
1990	Chuck Weatherspoon	SB	Sr.	78 229	1,097	1,262 560	196	185	0	1,262 2.038	17.18 8.90
1989	Chuck Weatherspoon	SB	Jr.	226	1,146	735	95	415	0	2,391	10.58
1988	James Dixon	WR	Sr.	127	0	1,103	0	565	0	1,668	13.13
1987	James Dixon	WR	Jr.	92	0	659	0	903	0	1,562	16.98
1986	Vernell Ramsey	RB	So.	65	252	0	2	502	0	756	11.63
1985	Sloan Hood	FB	So.	118	652	25	0	0	0	677	5.74
1984	Raymond Tate	RB	So. Sr.	183	864	27	9	0	0	891	4.87
1983 1982	Donald Jordan Dallas Wiggins	RB RB	Sr. Sr.	200 182	1,049 895	67 122	0	35 0	0	1,151 1,017	5.76 5.59
1981	Lonell Phea	SE	Sr.	64	29	614	227	0	0	870	13.59
1980	Terald Clark	RB	Sr.	226	859	84	0	0	0	943	4.17
1979		RB	Jr.	199	1,063	80	0	0	0	1,143	5.74
1978	Emmett King	RB	Sr.	189	1,095	47	0	0	0	1,142	6.04
1977 1976	Alois Blackwell Alois Blackwell	RB	Sr.	220	1,169	108	0	0	0	1,277	5.80
1975	Don Bass	RB TE	Jr. So.	153 68	934 95	0 646	32	40 212	0	974 985	6.37 14.49
1974	John Housman	FB	So.	193	988	0	0	10	0	998	5.17
1973	Leonard Parker	FB	Sr.	228	1,123	3	0	27	0	1,153	5.06
1972	Nat "Puddin" Jones	RB	Sr.	234	1,216	53	0	163	0	1,432	7.12
1971	Robert Newhouse	FB	Sr.	286	1,757	35	0	196	0	1,988	6.96
1970	Tommy Mozisek	FB	Jr.	154	935	10	0	0	0	945	6.14
1969	Jim Strong Paul Gipson	FB FB	Sr. Sr.	197 253	1,293 1,550	92 9	0	0 227	0	1,385 1,786	7.03 7.06
	Paul Gipson	RB	So.	207	1,100	107	0	137	0	1,760	6.49
1966	Warren McVea	RH	Jr.	99	648	414	1	173	0	1,236	12.48
1965	Warren McVea	RH	So.	75	114	341	21	428	0	904	12.05
	Dick Post	LH	So.	140	528	100	11	168	0	807	5.76
1963	Joe Lopasky	LH	Jr.	135	353	150	152	430	0	1,085	8.04
1962		FB	Sr.	127	567	123	0	158	0	848	6.68
1961	Ken Bolin Ken Bolin	LH LH	Sr. Jr.	93 97	356 542	81 88	0 81	429 251	39 9	905 971	9.73
1959		RH	Jr. Jr.	59	183	68	4	183	0	438	7.42
1958		RHB	Jr.	99	439	132	8	291	0	870	8.79
1957		RE	Jr.	99	378	106	45	101	23	604	6.10
	Harold Lewis	RHB	So.	78	233	90	122	105	0	550	7.05
	Curley Johnson	FB	Jr.	89	469	50	0	98	0	617	6.93
	Jimmy Dickey	QB	Jr.	95 70	181	0	110	148	44	483	5.08
1953 1952	Kennie Stegall Tom Bailes	B B	So. So.	70 75	340 339	-2 58	87 24	270 0	0	695 450	9.93 6.00
1951	Gene Shannon	НВ	Sr.	185	1,036	345	94	323	0	1,798	9.72
1950		НВ	Sr.	149	860	213	0	173	0	1,246	8.36
1949		НВ	Jr.	119	461	77	159	173	11	881	7.40
1948	Max Clark	НВ	So.	94	259	76	275	0	0	610	6.49
1947	Boyd Tingle			92	299	116	0	0	0	415	4.51



ANNUAL LEADERS

2021 SEASON

COACHING STAFF

ear	PTIONS Player	Pos.	CI.	Catches	Yards	Avg.	TD
020	Nathaniel Dell	WR	So.	29	428	14.8	3
019	Marquez Stevenson	WR	Jr.	52	907	17.4	9
)18	Marquez Stevenson	WR	So.	75	1,019	13.6	9
017	Linell Bonner	WR	Sr.	80	889	11.1	5
016	Linell Bonner	WR	Jr.	98	1,118	93.2	3
015	Demarcus Ayers	WR	Jr.	98	1,222	12.5	6
014	Deontay Greenberry	WR	Jr.	72	841	11.7	6
013 012	Deontay Greenberry	WR WR	So. Jr.	82 54	1,202 603	14.7 11.2	11
012	Dewayne Peace Tyron Carrier	WR	r-Jr.	96	958	10.0	
010	Patrick Edwards	WR	r-Jr	71	1,100	15.5	13
009	James Cleveland	WR	Jr.	104	1,100	11.7	14
008	Mark Hafner	TE	r-Sr.	86	907	10.5	11
007	Donnie Avery	WR	r-Sr.	91	1,456	16.0	7
006	Vincent Marshall	WR	Sr.	80	979	12.2	8
005	Vincent Marshall	WR	Jr.	71	939	13.2	6
004	Vincent Marshall	WR	So.	61	1,040	17.0	5
003	Vincent Marshall	WR	Fr.	60	812	13.5	7
002	KeyKowa Bell	WR	r-Sr.	35	422	12.1	2
001	Orlando Iglesias	WR	r-Sr.	63	710	11.3	5
000	Brian Robinson	WR	r-So.	80	890	11.1	6
999	Orlando Iglesias	SE	Jr.	59	750	12.7	2
998	Jerrian James	WR	Jr.	80	931	11.6	5
997	Robbie Wheeler	WR	Jr.	42	470	11.2	2
996	Damion Johnson	WR	Sr.	52	708	13.6	5
995	Larkay James	WR	Sr.	50	706	14.1	4
104	Charles West	WR	Jr.	50	548	10.9	2
994	Ron Peters	WR	Sr.	28	342	12.3	2
993	Jay McGuire Keith Jack	RB WR	Fr. Sr.	28 41	158 556	5.6 13.6	1 4
993 992	Sherman Smith	IR	Sr. Jr.	103	923	9.0	6
992 991	Freddie Gilbert	IR IR	Jr. Jr.	105	923 957	9.0	7
990	Manny Hazard	IR	Sr.	78	946	12.1	9
989	Manny Hazard	IR	Jr.	142	1,689	11.9	2
988	Jason Phillips	WR	Sr.	108	1,444	13.4	15
987	Jason Phillips	WR	Jr.	99	875	8.8	3
986	Jet Brown	SE	So.	33	556	16.9	5
985	Carl Hilton	TE	Sr.	34	450	13.2	5
84	Carl Hilton	TE	Jr.	38	517	13.6	5
•	Larry Shepherd	DL	Jr.	38	503	13.2	3
983	David Roberson	FL	Sr.	32	354	11.1	1
982	David Roberson	FL	Jr.	48	667	13.9	1
981	Lonell Phea	FL	Sr.	40	614	15.4	2
980	Lonell Phea	SR	Jr.	29	533	18.4	2
979	Garrett Jurgajtis	TE	Sr.	23	275	12.0	0
78	Willis Adams	FL	Sr.	29	534	18.4	4
77	Don Bass	SE	Sr.	42	580	13.8	7
76	Eddie Foster	TE	Sr.	26	524	20.2	4
975	Don Bass	TE	So.	38	646	17.0	2
974	Robert Lavergne	FL	So.	13	184	14.2	0
973	Bryan Willingham	FL	Jr.	16	328	20.5	2
972	Robert Ford	SE	Sr.	35	538	15.4	4
971	Riley Odoms	TE	Sr.	45	730	16.2	8
970	Elmo Wright	SE	Sr.	47	874	18.6	9
969	Elmo Wright	SE	Jr.	63	1,275	20.3	14
968	Elmo Wright	SE	So.	43	1,198	27.9	11
967	Ken Hebert	SE	Sr.	28	626	22.4	7
966	Ken Hebert	SE	Jr.	38	800	21.1	11
965	Ken Hebert	LH	So.	24	359	15.0	4
964 963	Dick Post Clem Beard	LH RE	So. Sr.	12 19	100	8.3	3
962	Bill Van Osdel	LE	Sr. Sr.	19	240 218	12.6 15.6	3
762 161	Bill McMillan	RH	Sr. So.	14	218 244	16.3	1
60	Erroll Linden	RE	Sr.	12	146	12.2	0
)59	Randall Dorsett	LE	Jr.	12	139	11.6	1
958	Bob Borah	LE	Sr.	29	375	12.9	3
)57	Charles Mallia	LE	So.	9	116	12.9	0
956	Bob Borah	LE	So.	6	73	12.3	2
955	Ronnie Embera	RE	Jr.	12	173	14.4	0
954	Ronnie Emberg	RE	So.	12	152	12.7	1
953	Ben Wilson	E	Jr.	12	128	10.7	1
952	Vic Hampel	Ë	Sr.	19	396	20.8	2
951	Vic Hampel	Ē	Jr.	24	499	20.8	3
950	Max Clark	-	٦١.	11	203	18.5	3
949	Maurice Elliott			13	177	13.6	1
				17			

SCOR	ING							
Year	Player	Pos.	CI.	TD	PAT	2-PT	FG	TP
2020	Dalton Witherspoon	K	Sr.	0	20-20	0	8-10	44
2019 2018	Dalton Witherspoon Dalton Witherspoon	K K	Jr. So.	0	40-40 72-72	0	20-24 7-9	100 93
2017	Caden Novikoff	K	Jr.	0	43-43	0	12-15	79
2016	Ty Cummings	K	Sr.	0	55-58	0	16-20	103
2015 2014	Greg Ward Jr. Kenneth Farrow	QB RB	Jr. Jr.	21 15	0	0	0	126 90
2014	Kvle Bullard	K	Jr. Jr.	0	42-47	0	16-22	90
2013	Deontay Greenberry	WR	So.	11	0	0	0	66
2012	Matt Hogan	K	r-Sr.	0	45-45	0	20-25	105_
2011 2010	Matt Hogan Matt Hogan	K K	r-Jr. r-So.	0	91-92 54-58	0	13-17 14-17	130 96
2009	James Cleveland	WR	Sr.	14	0-0	0	0-0	84
2008	Bryce Beall	RB	Fr.	17	0-0	0	0-0	102
2007 2006	Anthony Alridge Ben Bell	RB K	r-Sr. So.	19 0	0-0 51-53	0	0-0 14-18	114 93
2005	Ryan Gilbert	RB	Sr.	10	0-0	1	0-0	62
2004	Dustin Bell	K	r-Sr.	0	21-24	0	13-22	60
2003	Dustin Bell	K	r-Jr.	0	56-56	0	14-19	98
2002 2001	Joffrey Reynolds Joffrey Reynolds	RB RB	r-Sr. r-Jr.	13 8	0-0 0-0	0 1	0-0 0-0	78 50
2000	Mike Clark	K	Sr.	Ö	17-19	Ö	10-21	47
1999	Ketric Sanford	TB	Sr.	12	0-0	0	0-0	72
1998 1997	Mike Waddell Sebastian Villarreal	K K	r-Sr. r-Jr.	0	28-29 20-20	0	12-19 16-21	64 68
1996	Antowain Smith	TB	Sr.	15	0-0	1	0-0	92
1995	Sebastian Villarreal	K	r-So.	0	19-20	0	4-8	31
1994	Jermaine Williams	RB	Jr.	5	0-0	0	0-0	30
1993 1992	Trace Craft Trace Craft	K K	Jr. So.	0	20-21 41-43	0	6-9 9-17	38 68
1991	Roman Anderson	K	Sr.	0	39-41	0	10-15	69
1990	Roman Anderson	K	Jr.	0	58-58	0	19-25	115
1989 1988	Manny Hazard Roman Anderson	IR K	Jr. r-Fr.	22 0	0-0 51-51	1 0	0-0 19-25	134 108
1987	Kimble Anders	WB	So.	14	0-0	1	0-0	86
1986	Chip Browndyke	K	Jr.	0	14-14	0	9-16	41
1985	Chip Browndyke	K	So.	0	30-31	0	9-12	57
1984 1983	Mike Clendenen Mike Clendenen	K K	Sr. Jr.	0	18-21 27-27	0	18-22 8-14	72 51
1982	Dwyane Love	FB	Sr.	10	0-0	Ö	0-0	60
1981	Lionel Wilson	QB	So.	7	0-0	0	0-0	42
1980 1979	David Humphreys Kenny Hatfield	LB K	Jr. Jr.	0	22-23 32-32	0	9-12 11-19	49 65
1978	Randy Love	FB	Sr.	9	0-0	0	0-0	54
1977	Alois Blackwell	RB	Sr.	11	0-0	1	0-0	68
1976 1975	Lennard Coplin Bubba McGallion	K QB	Sr. Jr.	5	34-38 0-0	2	9-15 0-0	61 34
1974	John Housman	FB	So.	8	0-0	0	0-0	48
1973	Leonard Parker	FB	Sr.	12	0-0	1	0-0	74
1972 1971	Nat "Puddin" Jones Robert Newhouse	RB FB	Sr. Sr.	12 12	0-0 0-0	1 1	0-0 0-0	74 74
1971	Tommy Mozisek	FB	Jr.	11	0-0	0	0-0	66
1969	Elmo Ŵright	SE	Sr.	14	0-0	3	0-0	90
1968	Paul Gipson	FB	Sr.	14	0-0	0	0-0	84
1967 1966	Ken Hebert Ken Hebert	SE SE	Sr. Jr.	7 11	36-42 41-46	0	2-6 2-7	86 113
1965	Ken Hebert	LH	So.	4	12-16	1	3-7	47
1964	Dick Post	LH	So.	5	0-0	0	0-0	30
1963 1962	Mike Spratt Bobby Brezina	LH FB	So. Sr.	5 6	0-0 0-0	0	0-0 0-0	30 36
1961	Billy Roland	QB	Jr.	4	0-0	0	0-0	24
4040	Larry Broussard	FB	Jr.	4	0-0	0	0-0	24
1960 1959	Charles Rieves Charles Rieves	FB FB	Jr. So.	6 3	0-0 0-0	1 0	0-0 0-0	38 18
1,,,,	Larry Lindsey	QB	So.	3	0-0	0	0-0	18
1958	Don McDonald	QB	Jr.	4	11-14	0	0-0	35
1957	Don Brown Claude King	RE RHB	Jr. So.	4 4	0-0 0-0	0 0	0-0 0-0	24 24
1956	Don Flynn	QB	Sr.	4	15-20	0	0-0	24 39
1955	Ken Stegall	LHB	Sr.	7	11-14	0	0-0	53
1954	Jim Baughman	RHB	Sr.	3	0-0	0	0-0	18
1953	Jack Patterson Donn Hargrove	FB B	Sr. So.	3 7	0-0 0-0	0 0	0-0 0-0	18 42
1952	Ken Pridgeon	В	Sr.	5	0-0	0	0-0	30
1051	S. M. Meeks	В	So.	5	0-0	0	0-0	30
1951 1950	Gene Shannon Max Clark	HB HB	Sr. Sr.	13 11	0-0 24-33	0	0-0 0-0	78 90
1949	Alan Neveux	טוו	JI.	4	29-33	0	0-0	53
1948	Alan Neveux			4	12-22	0	1-4	39
1947 1946	Boyd Tingle Charles Manichia			5 8	0-0 0-0	0	0-0 0-0	30 48
17 10	country mainting			J	~ ~	J	~ ~	10



ANNUAL LEADERS

TACK	LES						
Year	Player	Pos.	CI.	Solo	Assist	Total	
2020	Grant Stuard	LB	Sr.	35	26	61	
2019	Grant Stuard	S	Jr.	62	35	97	
2018	Austin Robinson	LB	Sr.	75	53	128	
2017	D'Juan Hines	LB	Sr.	57	53	110	
2016	Matthew Adams	LB	Jr.	57	25	82	
2015	Elandon Roberts	ILB	Sr.	88	54	142	
2014	Efrem Oliphant	LB	Sr.	68	68	136	
2013	Efrem Oliphant	LB	Jr.	70	64	134	
2012	Phillip Steward	LB	Sr.	57	71	128	
2011	Marcus McGraw	LB	Sr.	67	74	141	
2010	Marcus McGraw	LB	Jr.	56	54	110	
2009	Marcus McGraw	LB	So.	75	81	156	
2008	Marcus McGraw	MLB	Fr.	48	55	103	
2007	Rocky Schwartz	OLB	r-Sr.	48	55	103	
2006	Will Gulley	S	r-Sr.	66	39	105	
2005	Rocky Schwartz	S	Sr.	74	40	114	
2004	Lance Everson	LB	Sr.	72	43	115	
	Wade Koehl	LB	So.	64	51	115	
2003	Lance Everson	LB	Jr.	87	39	126	
2002	Hanik Milligan	DB	Sr.	72	77	149	
2001	Hanik Milligan	DB	Jr.	102	72	174	
2000	Wayne Rogers	DB	Sr.	87	47	134	
1999	Kenny Hill	LB	Sr.	93	47	140	
1998	Mike James	SS	Jr.	62	10	72	
1997	Mike Parker	LB	Sr.	48	33	81	
1996	Mike Parker	LB	Jr.	57	47	104	
1995	Mike Parker	LB	So.	61	46	107	
1994	Mike Parker	LB	Fr.	64	35	99	
1993	Ryan McCoy	LB	Sr.	100	57	157	
1992	Ryan McCoy	LB	Jr.	83	54	137	
1991	Ryan McCoy	LB	So.	56	41	97	
1990	Eric Blount	LB	So.	91	32	123	
1989	Alfred Oglesby	DT	Sr.	63	41	104	
1988	Glenn Montgomery	DL	Sr.	68	39	107	
1987	Gary McGuire	LB	Sr.	101	47	148	
1986	Gary McGuire	LB	Jr.	118	45	163	
1985	Gary McGuire	LB	So.	100	55	155	
1984	Bryant Winn	LB	Sr.	101	66	167	
1983	Eugene Lockhart	LB	Sr.	90	44	134	
1982	Weedy Harris	LB	Sr.	88	40	128	
1981	Weedy Harris	LB	Jr.	80	41	121	
1980	Steve Bradham	LB	Sr.	107	37	144	
1979	David Hodge	LB	Sr.	87	38	125	
1978	David Hodge	LB	Jr.	85	25	110	
1977	Willis Williams	LB	Sr.	60	34	94	
1976	Paul Humphreys	LB	Sr.	81	27	108	
1975	Paul Humphreys	LB	Jr.	60	48	108	
1974	Bubba Broussard	LB	Sr.	41	64	105	
1973	Deryl Ray McGallion	LB	Sr.	58	58	116	
1972	Deryl Ray McGallion	LB	Jr.	55	77 50	132	
1971	Frank Ditta	LB	Sr.	52	59	111	
1970	Frank Ditta	LB	Jr.	87	90	177	
1969	Charlie Hall	LB	Jr.	62	37	99	
1968	Jerry Drones	DE	Jr.	57 E1	79 75	136	
1967	Greg Brezina	LB	Jr.	51	75	126	

SACKS					
Year	Player	Pos.	CI.	Sacks	
2020	Payton Turner	DL	Sr.	5.0	
2019	David Anenih	DL	Jr.	5.0	
	Isaiah Chambers	DL	Jr.	5.0	
2018	Austin Robinson	LB	Sr.	6	
2017	Ed Oliver	DT	So.	5.5	
2016	Tyus Bowser	LB	Sr.	8.5	
2015	Steven Taylor	LB	Sr.	8.5	
2015	Steven Taylor	LB LB	Jr. So.	10.0	
2014 2013	Steven Taylor Derrick Mathews	LB	30. Jr.	4.0 7	
2013	Phillip Steward	LB	Sr.	11	
2011	Sammy Brown	LB	Sr.	13.5	
2010	Sammy Brown	LB	Jr.	7.5	
2009	Tyrell Graham	DE	Sr.	7	
2008	Phillip Hunt	DE	r-Sr.	14	
2007	Phillip Hunt	DE	r-Jr.	10.5	
2006	Phillip Hunt	DE	r-So.	8	
2005	Wade Koehl	LB	Jr.	4	
	Cody Pree	DE	r-Fr.	4	
2004	Joe Clay	DE	r-Sr.	8	
2003	Joe Clay	DL	r-Jr.	7	
2002	Farouk Adelekan	DL	Jr.	9	
2001	Arthur Gissendanner Adrian Lee	LB DL	Sr.	2 2	
	Jason Parker	DE DB	r-Jr. Sr.	2	
2000	Wayne Rogers	LB	Sr.	10	
1999	Nikia Adderson	DL	Jr.	8	
1998	Louis Hampton	LB	r-Sr.	10	
1997	Rusty Foster	DE	Sr.	5	
1996	Rusty Foster	DE	Jr.	9	
1995	Reggie Davis	LB	So.	3	
1994	Marlon Foots	DE	Jr.	4	
1993	Allen Aldridge	DE	Sr.	4	
	Stephen Dixon	RT	Sr.	4	
1992	Steve Clarke	DE	Sr.	6	
1001	Stephen Dixon	DT	Jr.	6	
1991 1990	Glenn Cadrez Reggie Burnette	DE LB	Sr. Sr.	12 12	
1989	Craig Veasey	DE	Sr.	13	
1988	Glenn Montgomery	DL	Sr.	12	
1987	Craig Veasey	DL	Jr.	4	
1986	Robby Brezina	RT	Sr.	3	
	Gary McManus	LB	Sr.	3	
1985	T.J. Turner	DE	Sr.	8	
1984	T.J. Turner	DE	Jr.	11	
1983	DeWayne Calloway	DT	Sr.	6	
1982	T.J. Turner	DT	Fr.	8	
1981	Craig McGallion	NG	Jr.	5	
1000	Leo Truss	DE	Sr.	5	
1980	Hosea Taylor	DT	Sr.	6	
1979 1978	Sam Proctor Hosea Taylor	LB DT	Sr. So.	12 7	
1977	Leonard Mitchell	DT	Fr.	8	
1976	Wilson Whitley	DT	Sr.	5	
1975	Wilson Whitley	DT	Jr.	3	
1974	Mack Mitchell	DE	Sr.	11	
1973	Mack Mitchell	DE	Jr.	13	
1972	Mack Mitchell	DE	So.	9	
1971	Butch Brezina	DE	Sr.	5	
1970	Kent Branstetter	DE	Jr.	4	
1969	Jerry Drones	DE	Sr.	5	
1968	Jerry Drones	DE	Jr.	6	
1967	Jerry Drones	DE	So.	5	

SEASON REVIEW

2021 SEASON

COACHING STAFF



ANNUAL LEADERS

2021 SEASON

COACHING STAFF

THE COUGARS

INTER Year	RCEPTIONS Player	Pos.	CI.	INT	Yards	Avg.	TD	
2020	Three players tied at			1				
2019	Damarion Williams	CB	Jr.	2	36	18.0	1	
2018 2017	Gleson Sprewell Garrett Davis	<u>DB</u> SAF	So. Jr.	<u>3</u> 4	71 94	23.7 23.5	<u>1</u> 0	
2017	Terrell Williams	SAF	Sr.	4	62	15.5	0	
2016	Howard Wilson	CB	So.	5	58	11.6	2	
2015	William Jackson III	CB	Sr.	5	110	22.0	2	
2014 2013	Adrian McDonald Adrian McDonald	DB DB	Jr. So.	5 6	145 76	29.5 12.7	0	
2012	Zach McMillian	DB	Jr.	5	8	1.6	0	
2011	Phillip Steward	LB	Jr.	6	61	10.2	0	
2010 2009	Loyce Means Jamal Robinson	DB CB	Sr. r-Jr.	3 5	74 42	24.7 8.4	1 1	
2009	Loyce Means	CB	So.	4	160	40.0	1	
	Brandon Brinkley	CB	r-Jr.	4	32	8.0	1	
2007	Kenneth Fontenette	CB	r-Jr.	4	21	5.2	0	
2006 2005	Will Gulley Kenneth Fontenette	<u>S</u> S	r-Sr. r-Fr.	<u>5</u> 4	<u>43</u> 17	8.6 4.2	0	
2004	Will Gulley	Š	Jr.	4	48	12.0	0	
2003	Will Gulley	DB	So.	4	56	14.0	0	
2002	Stanford Routt Victor Malone	DB DB	<u>Jr.</u> Sr.	<u>4</u> 3	<u>44</u> 62	11.0 20.7	0	
2002	Hamin Milligan	DB	r-Sr.	2	9	4.5	0	
2000	Hanik Milligan	DB	Jr.	5	77	15.4	0	
1999	Mike James	S	Sr.	7	69	9.9	1	
1998 1997	Three players tied at Thomathan Good	CB	r-Sr.	2	0	0.0	0	
	Malik Ledbetter	FS	So.	2	31	15.5	0	
1996	Delmonico Montgomery	CB	r-Sr.	6	87	14.5	0	
1995 1994	Dedric Mathis Three players tied at	CB	Sr.	5 1	42	8.4	0	
1994	Gerome Williams	DB	So.	2	32	16.0	0	
1992	Steve Harris	CB	Sr.	6	53	8.8	0	
1991	Lorenzo Dickson	DB DB	Jr.	3	20 124	6.7	<u>0</u> 1	
1990 1989	Jerry Parks Cornelius Price	CB	Jr. Jr.	8 12	124 187	15.5 15.6	2	
1988	Johnny Jackson	DB	Sr.	4	86	21.5	0	
4007	Cornelius Price	CB	So.	4	39	9.8	1	
1987 1986	Johnny Jackson Robert Jones	DB FS	Jr. Jr.	8 4	218 22	27.3 5.5	3 0	
1985	Five players tied			1				
1984	DeWayne Bowden	CB	Sr.	6	140	23.3	1	
1983 1982	Audrey McMillian Calvin Eason	FS FS	Jr. Sr.	4 4	52 37	13.0 9.3	0	
1702	Reggie Vonner	CB	Sr.	4	22	5.5	0	
1981	Butch LaCroix	CB	Jr.	7	52	7.4	0	
1980 1979	Reggie Vonner	DB CB	So. So.	4 5	17 14	4.3 2.8	0	
1978	Donnie Love Gerald Cook	CB	Jr.	4	44	11.0	0	
1977	Gerald Cook	CB	So.	2	19	9.5	0	
1076	Anthony Francis	CB	Sr.	2	16	8.0 11.8	0	
1976 1975	Anthony Francis Anthony Francis	<u>CB</u> CB	<u>Jr.</u> So.	<u>10</u> 2	118 20	10.0	0	
1773	Paul Humphreys	LB	Jr.	2	9	4.5	Õ	
1974	Mark Mohr	FS	So.	4	25	6.3	0	
1973	Jeff Bouche Robert Giblin	LS CB	Sr. Jr.	5 5	28 3	5.6 0.6	0	
1972	Harold Evans	LB	So.	6	83	3.8	1	
1971	Nick Holm	RS	Sr.	6	45	7.5	0	
1970 1969	Ronny Peacock L. D. Rowden	<u>CB</u> RS	<u>Jr.</u> Jr.	<u>5</u> 8	71 113	14.2 14.1	<u>0</u> 1	
1968	Paul Shires	LS	Sr.	o 10	45	4.5	0	
1967	Mike Simpson	DHB	Jr.	4	113	28.3	2	
1966	Johnny Peacock	<u>DHB</u> S	<u>Jr.</u> Jr.	<u>4</u> 6	113 80	28.3 13.3	<u>1</u> 0	
1700	Gus Hollomon Tom Paciorek	S R	Jr. Jr.	6	36	6.0	0	
1965	Gus Hollomon	S	So.	5	83	16.6	0	
1964	Tim Wright	SE	Jr.	4	46	11.5	0	
1963 1962	Joe Rafter Byron Beaver	RHB QB	So. Sr.	2 10	33 56	16.5 5.6	0	
<u>1961</u>	Kén Bolin	LHB	Sr.	4	39	9.8	0	
1960	John Semian	C	Sr.	3	32	10.7	0	
1959 1958	John Semian Don Brown	C RE	Jr. Sr.	2	32 43	16.0 21.5	0 1	
1957	Billy Ray Dickey	QB	Jr.	4	45	11.3	0	
1956	Joe Bob Smith	RHB	Sr.	2	21	10.5	0	
1955 1954	Ronnie Logan Frank Paul	<u>LHB</u> QB	<u>Jr.</u> So.	3	<u>5</u> 45	1.7 15.0	0	
1954	Eight players tied at		50. ——	3 1	45	_		
1952	Jack Howton	DB	Jr.	6	94	15.7	0	
1951 1950	Four players tied at James McNeil	HB	So.	1 4	36	9.0	0	
1950	Red Purdum	ПD	JU.	5	36 119	23.8	1	
1948	John O'Hara			3	19	6.3	0	

ear	S DEFENDED Player	Pos.	CI.	PD	INT-Yds	PBU
)20	Damarion Williams	CB	Sr.	7	0	7
)19	Deontay Anderson	S	Jr.	9	0	9
)18	Gleson Sprewell	DB	So.	9	3-71	6
017	Isaiah Johnson Terrell Williams	CB SAF	Sr. Sr.	9 11	2-45 4-62	7
)17)16	Howard Wilson	CB	So.	15	4-62 5-58	10
)15	William Jackson III	CB	Sr.	28	5-110	23
014	William Jackson III	DB	Jr.	12	2-5	10
)13	Zach McMillian	DB	Jr.	12	5-65	7
	Thomas Bates	DB	Sr.	11	2-0	9
	Trevon Stewart	DB	Fr.	11	4-16	7
)12	D.J. Hayden	DB	Sr.	12	4-171	8
	Zach McMillian	DB	So.	11	5-8	6
	Thomas Bates	DB	r-Jr.	10	0	10
)11	D.J. Hayden	DB	Jr.	13	2-58	11
)10	Phillip Steward	LB	So.	9	2-27	7
	Jamal Robinson	DB	r-Sr.	8	1-0	7
009	Brandon Brinkley	CB	r-Sr.	16	4-108	12
)08)07	Brandon Brinkley	CB CB	r-Jr. r-So.	19 12	4-32 2-1	15 10
U/	Brandon Brinkley Ernest Miller	S CR	r-50. r-Jr.	12	2-1 0	10
	Phillip Hunt	DE	r-Jr. r-Jr.	11	0 1-8	10
06	Willie Gaston	CB	Sr.	20	1-0	19
05	Willie Gaston	CB	Sr.	14	1-0	13
04	Stanford Routt	CB	Sr.	10	2-37	8
003	Stanford Routt	DB	Jr.	12	4-44	8
02	Victor Malone	DB	Sr.	13	3-62	10
01	Victor Malone	DB	Jr.	6	0	6
00	Jason Parker	DB	Jr.	19	3-46	16
99	William Pettis	DB	Jr.	23	3-45	20
98	William Fields	CB	Jr.	16	2-0	14
97	Malik Ledbetter	FS	So.	9	2-31	7
96	Delmonico Montgomery	CB	r-Sr.	22	6-87	16
95	Dedric Mathis	CB	Sr.	16	5-42	11
	Gerome Williams	FS	r-Sr.	13	1-14	12
94	Alfred Young	LCB	Sr.	8	1-0	7
93	John W. Brown	CB	Sr.	7	1-4	6
	John H. Brown	CB	Jr.	7	1-2	6
92	Alfred Young	DB LCB	Jr. Sr.	6 10	0 6-53	6 4
72	Stephen Harris John W. Brown	CB	Sr. Jr.	10 8	6-53 1-32	4 7
91	John W. Brown John W. Brown	CB	Jr. So.	8 7	1-32 2-1	5
71	Stephen Harris	LCB	50. Jr.	7	2-1 2-0	5
90	Jerry Parks	DB	Fr.	17	8-124	9
,0	John W. Brown	CB	гг. Jr.	17	0-12 4 2-16	9
89	Cornelius Price	CB	Sr.	25	12-187	13
38	Johnny Jackson	DB	Jr.	14	4-86	10
87	Johnny Jackson	DB	Jr.	24	8-218	16
86	Robert Jones	FS	Ĵr.	12	4-22	8
	Orsby Crenshaw	CB	Sr.	10	0	10
85	Israel Martin	RCB	So.	9	1-12	8
	Earl Allen	RCB	Sr.	9	1-0	8
84	DeWayne Bowden	RCB	Sr.	14	6-140	8
	Randy Thornton	FS	Fr.	11	3-16	8
83	Audray McMillian	SS	Jr.	12	4-52	8
	Greg Purcell	SS	So.	10	1-42	9
102	Orsby Crenshaw	LCB	So.	10	2-30	8
82	Reggie Vonner	RCB	Sr.	12	4-22	8
81 90	Butch LaCroix	LCB DR	Jr.	17 g	7-52 3-50	10 5
80	Calvin Eason Donnie Love	DB DB	So. Jr.	8 7	3-50 2-0	5
79	Donnie Love	DB	So.	6	2-u 5-14	1
. ,	Kenny Hatfield	DB	50. Sr.	6	4-11	2
	Elvis Bradley	FS	Sr.	5	1-0	4
	Tommy Ebner	DB	Sr	5	2-0	3
	Gerald Cook	DB	Sr.	5	2-1	3
78	Kenny Hatfield	RCB	Jr.	8	1-42	7
-	Elvis Bradley	FS	Jr.	8	2-(-2)	6
	Tommy Ebner	SS	Jr.	8	3-30	5
77	Elvis Bradley	FS	So.	8	1-0	7
76	Mark Mohr	LCB	Sr.	15	6-79	9
75	Mark Mohr	LCB	Jr.	5	1-13	4
974	Robert Giblin	CB	Sr.	7	3-9	4
	Todd Williamson	CB	Sr.	6	2-9	4
	Lee Canalito	DT	So.	5	0	5
	Harold Evans	LB	Sr.	5	3-24	2



ANNUAL LEADERS

FUME	BLE RECOVERIES					
Year	Player	Pos.	CI.	FR	Yards	
2020	Three players tied at			1		
2019	Jordan Moore	S	r-Fr.	2	0	
2018	Emeke Egbule	LB	Sr.	4	11	
2017	Six players tied at			1		
2016	Three players tied at			2		
2015	Trevon Stewart	S	Sr.	4	0	
2014	Adrian McDonald	DB	Jr.	3	28	
2013	Trevon Stewart	DB	Sr.	6	15	
2012	Radermon Scypion	DL	Sr.	2	0	
2011 2010	Three players tied at Marcus McGraw	LB	—— Jr.	3	33	
2010	Matt Nicholson	LB	ı. r-Sr.	3	0	
2009	C.J. Cavness	OLB	1-31. r-Sr.	3 4	0	
2009	Tate Stewart	DT	r-Sr.	2	0	
2007	Three players tied at	υI	I-3I.	2		
2007	Will Gulley	S	r-Sr.	2	0	
2005	Wade Koehl	OLB	Jr.	2	49	
_005	Scott Lee	DE	Jr.	2	0	
2004	Courtney Brooks	S	Sr.	2	0	
2003	Five players tied at			1	0	
2002	Three players tied at			2		
2001	Jesse Sowells	DB	r-Jr.	2	0	
2000	Three players tied at			2		
1999	Ahmad Charles	DE	Jr.	3	66	
	Micah Malone	S	r-Sr.	3	0	
1998	Adriano Bell	DE	Jr.	2	99	
	T.J. Light	OLB	Jr.	2	0	
1997	Three players tied at			3		
1996	Louis Hampton	DE	r-So.	2		
1995	Rusty Foster	DE	So.	2		
4004	Edwin Sai	CB	r-So.	2		
1994	Eight players tied at			1		
1993	Ryan McCoy	LB	Sr.	3		
1992 1991	Allen Aldridge Kevin Batiste	DRE OB	Jr. Fr.	2		
1990	Ryan McCoy	LB	Fr.	3		
1989	Craig Veasey	DRE	Sr.	3 4		
1988	Chuck Weatherspoon	SB	So.	5		
1987	Gary McGuire	LB	Sr.	3		
1707	Keith Jenkins	DL	Jr.	3		
1986	Four tied at			2		
1985	Gary McManus	RE	Jr.	3		
1984	Audray McMillian	FS	Sr.	3		
	Israel Martin	RCB	Fr.	3		
1983	10 tied at			1		
1982	Three players tied at			2		
1981	Leo Truss	DE	Sr.	4		
1980	Steve Bradham	LB	Sr.	3		
1979	Six tied at			2		
1978	Theodis Williams	NT	Jr.	3		
40==	Kenny Hatfield	LCB	Jr.	3		
1977	Four players tied at			2		
1976	Three players tied at			3		
1975	Paul Humphreys	RLB	Jr.	4		
1974	Larry Keller	DE	Sr.	4		
1973 1972	Not available Steve George	DT	Jr.	5		
17/4	sieve deorge	וע	JI.	J		

FIELD	GOALS					
Year	Player	CI.	FG	Att.	Pct.	
2020	Dalton Witherspoon	Sr.	8	10	80.0	
2019 2018	Dalton Witherspoon	Jr.	20 7	20 9	83.3	
2017	Dalton Witherspoon Caden Novikoff	So. Jr.	12	15	77.8 80.0	
2016	Ty Cummings	Sr.	16	20	80.0	
2015	Ty Cummings	Jr.	8	8	100.0	
2014	Kyle Bullard	Jr.	16	22	72.7	
2013	Richie Leone	Sr. r-Sr.	11 20	17 25	64.7	
2012 2011	Matt Hogan Matt Hogan	r-3r. r-Jr.	13	25 17	80.0 76.5	
2010	Matt Hogan	r-So.	14	17	82.4	
2009	Matt Hogan	r-Fr.	12	12	100.0	
2008	Ben Bell	r-Jr.	10	15	66.7	
2007	T.J. Lawrence	Sr.	13	22	59.1	
2006	Ben Bell Ben Bell	So. Fr.	14 8	18 12	77.8 66.7	
2004	Dustin Bell	r-Sr.	13	22	59.1	
2003	Dustin Bell	r-Jr.	14	19	73.7	
2002	Dustin Bell	r-So.	12	14	85.7	
2001	Jeff Patterson Mike Clark	r-Sr. Sr.	2	4	50.0	
2000 1999	Mike Clark	Jr.	10 14	21 21	47.6 66.7	
1998	Mike Waddell	r-Sr.	12	19	63.2	
1997	Sebastian Villarreal	r-Sr.	16	21	76.2	
1996	Sebastian Villarreal	r-Jr.	11	15	733	
1995	Sebastian Villarreal	r-So.	4	8	50.0	
1994 1993	Trace Craft Trace Craft	Sr. Jr.	6	10 9	60.0	
1992	Trace Craft	So.	9	17	52.9	
1991	Roman Anderson	Sr.	10	15	66.7	
1990	Roman Anderson	Jr.	19	25	76.0	
1989	Roman Anderson	So.	22	36	61.1	
1988 1987	Roman Anderson Chip Browndyke	r-Fr. Sr.	19 19	25 24	76.0 79.2	
1986	Chip Browndyke	Jr.	9	16	56.3	
1985	Chip Browndyke	So.	9	12	75.0	
1984	Mike Clendenen	Sr.	18	22	81.8	
1983	Mike Clendenen	Jr.	8	14	.571	
1982 1981	Mike Clendenen Mike Clendenen	So. Fr.	7 8	11 12	63.6	
1980	David Humphreys	Jr.	9	12	75.0	
1979	Kenny Hatfield	Sr.	11	16	68.8	
1978	Kenny Hatfield	Jr.	2	4	50.0	
1977	Kenny Hatfield	So.	6	13	46.2	
1976 1975	Lennard Coplin Lennard Coplin	Sr. Jr.	9 13	15 19	60.0	
1974	Lennard Coplin	So.	4	8	50.0	
1973	Ricky Terrell	Sr.	4	8	50.0	
1972	Ricky Terrell	So.	1	5	20.0	
1971	Sandy McCrea	So.	1	7	14.3	
1970 1969	Carlos Lopez Carlos Lopez	Sr. Jr.	<u>1</u> 4	7	50.0 57.1	
1968	Terry Leiweke	So.	3	11	27.3	
1967	Ken Hebert	Sr.	2	6	33.3	
1966	Ken Hebert	Jr.	2	7	28.6	
1965	Ken Hebert	So.	3	7	42.9	
1964	Jim Dyar Bill McMillan	So. Sr.	3	<u>6</u> 2	50.0 0.0	
1963 1962	Bill McMillan	Sr. Jr.	2	3	66.7	
1961	Eddie Mitchamore	Sr.	0	3	0.0	
1960	Eddie Mitchamore	Jr.	1	4	25.0	
1959	Errol Linden	Jr.	0	1	0.0	
1958	Not available					
1957 1956	None attempted Donnie Caraway	Sr.	0	1	0.0	
1955	Donnie Caraway	Jr.	2	4	50.0	
1954	Verle Cray	Sr.	1	2	50.0	
1953	Verle Cray	Jr.	2	4	50.0	





ANNUAL LEADERS

2021 SEASON

COACHING STAFF

ar	Player	CI.	Punts	Yards	Avg
20	Laine Wilkins	Fr.	38	1,583	41.7
19	Dane Roy	Sr.	54	2,531	46.9
118	Dane Roy	Jr.	60	2,523	42.0
17	Dane Roy	So.	58	2,423	41.8
16	Dane Roy	Fr.	59	2,397	40.6
15	Logan Piper	Sr. Jr.	64 43	2,584	40.4
14	Logan Piper	Jr. Sr.		1,691	39.3
)13)12	Richie Leone	ar. Jr.	73	3,153	43.2
)112)11	Richie Leone Richie Leone	So.	60 51	2,730	45.5 41.1
)10	Richie Leone	30. Fr.	35	2,097	41.1
100	Chase Turner	Sr.	43	1,450	41.4
109	Chase Turner		43	1,832 1,864	45.5
007	Chase Turner	So.	45	1,921	42.7
006	Justin Laird	r-Sr.	40	1,552	38.8
005	Justin Laird	r-Jr.	47	1,858	39.5
04	Justin Laird	r-So.	28	1,115	39.8
003	Jimmy McClary	Sr.	61	2,560	42.0
002	Jimmy McClary	Jr.	62	2,411	38.9
01	Jimmy McClary	So.	63	2,403	38.1
000	Mike Clark	Sr.	76	2,972	39.1
99	Mike Clark	Jr.	32	1,373	42.9
98	Joey Saavedra	r-Fr.	69	2,552	37.0
97	Ignacio Sauceda	Jr.	68	2,794	41.1
96	Ignacio Sauceda	So.	54	2,188	40.5
95	Ignacio Sauceda	Fr.	72	2,803	38.9
94	Jason Stoft	Jr.	70	2,754	39.3
93	Thery George		69	2,651	38.4
92	Cody Avants	Fr.	34	1,317	38.7
91	Charles Langston	Sr.	52	2,246	43.2
90	Charles Langston	Jr.	47	1,847	39.3
89	Simon Rodriguez	Sr.	33	1,267	38.4
88	Simon Rodriguez	Jr.	66	2,731	41.4
87	Simon Rodriguez	So.	70	2,816	40.2
86	Simon Rodriguez	Fr.	76	2,975	39.1
85	Robert Myers	So.	63	2,740	43.5
84	Lonnie Stokes	Sr.	66	2,530	38.3
83	Robert Myers	Fr.	42	1,752	41.7
82	Lonnie Stokes	So.	65	2,626	40.0
81	Lonnie Stokes	Fr.	57	2,166	38.0
080	Mark Ford	Jr.	59	2,151	36.5
79	Mark Ford	So.	48	1,937	40.4
78	Jay Wyatt	Sr.	54	2,104	39.0
77	Jay Wyatt	Jr.	57	2,387	41.9
76	Jay Wyatt	So.	58	2,259	39.0
75	Jay Wyatt	Fr.	28	1,059	37.8
74	Ken Pridgeon	So.	50	1,858	37.2
73	Hal Roberts	Sr.	42	1,610	38.3
72	Hal Roberts	Jr.	57	2,231	39.1
71	Hal Roberts	So.	38	1,532	40.3
70	Mike Parrott	Sr.	64	2,657	41.5
169	Mike Parrott	Jr.	46	1,874	40.7
68	Mike Parrott	So.	26	941	36.2
)67)66	Ken Hebert	Sr.	42	1,830	43.6
)66 165	Ken Hebert Ken Hebert	Jr.	40 75	1,653	41.3
)65)64		So.	75 44	3,147	42.0 37.9
)64)63	Preasley Cooper Morris Wilson	Jr. So.	44 42	1,666	37.9
	Morris Wilson			1,437	
)62)61	Bobby Brezina Larry Lindsey	Sr.	61 61	2,102	34.5
)61)60	Larry Lindsey Larry Lindsey	Sr. Jr.	61 37	2,392 1,439	39.2 38.9
159	Gerald Ripkowski	Jr. Jr.	28		38.9 37.8
158 158	Pat Studstill	So.	28 28	1,059 931	
158 157	Mike Michon	50. Sr.	28 18	697	33.3 38.7
)56	Owen Mulholland	ar. Jr.	18 16	646	38.7 40.4
)55	Donnie Carraway	Jr. Jr.	13	538	40.4 41.4
)54	Jack Patterson	Sr.	28	1,011	36.1
)53	Jack Patterson	Jr.	23	889	38.7
)52	Ken Pridgeon	Sr.	58	2,133	36.8
)52)51	Ken Pridgeon		29	1,064	36.7
)50	Jolly Hartsell	Sr.	40	1,004	33.9
149	Alan Neveux	JI.	61	2,372	38.9
	Alan Neveux		66	2,372	36.4
48			00	4,377	JU.4

DIINT	RETURNS						
Year	Player	Pos.	CI.	Returns	Yards	Avg.	TD
2020	Marcus Jones	СВ	Jr.	17	337	19.8	1
2019	Bryson Smith	WR	r-So.	11	95	8.6	1
2018	Bryson Smith	WR DB	r-Fr. Sr.	12 14	93	7.8	0
2017 2016	Brandon McDowell Collin Wilder	SAF	Si. Fr.	9	62 40	3.3	0
2015	Demarcus Ayers	WR	Jr.	28	290	10.4	1
2014	Greg Ward Jr.	QB/WR	So.	9	63	7.0	0
2013	Damian Payne	WR	Jr.	15	64	4.3	0
2012 2011	Dewayne Peace Patrick Edwards	WR WR	Jr. r-Sr.	11 15	48 210	4.4 14.0	1
2010	Patrick Edwards	WR	r-Jr.	15	231	15.4	1
2009	Tyron Carrier	WR	r-So.	7	73	10.4	Ö
2008	Tyron Carrier	WR	r-Fr.	8	77	9.6	0
2007	Perry McDaniel	WR	r-Sr.	9	89	9.9	0
2006 2005	Vincent Marshall Vincent Marshall	WR WR	Sr. Jr.	20 12	148 175	7.4 14.6	1
2003	Mialon Collins	IB	r-Fr.	10	76	7.6	0
2003	Chad McCullar	WR	So.	28	281	10.1	0
2002	KeyKowa Bell	WR	r-Sr.	30	249	8.3	0
2001	Gerard Daniels	WR WR	r-Fr.	3 13	20	6.7	0
2000 1999	Choni Francis Kenny Hill	CB	Fr. Sr.	29	33 277	2.5 9.6	0
1998	Jason deGroot	WR	r-Fr.	14	86	6.1	0
1997	Robbie Wheeler	WR	Jr.	13	76	5.8	0
1996	Charles West	WR	r-Sr.	18	236	13.1	1
1995 1994	Charles West	WR RB	r-Jr. Jr.	13 12	98 85	7.5 7.1	0
1994	Lawrence McPherson Lawrence McPherson	RB	So.	7	37	5.3	0
1992	Jamie Mouton	CB	Sr.	18	278	15.4	1
1991	Jerry Parks	CB	Sr.	11	75	6.8	0
1990	Chuck Weatherspoon	SB	Sr.	12	196	16.3	0
1989 1988	Chuck Weatherspoon Kimble Anders	SB SB	Jr. Jr.	43 17	415 205	9.7 12.1	1 0
1987	Jason Phillips	WR	Jr.	15	156	10.4	0
1986	Orsby Crenshaw	RCB	Jr.	16	91	5.7	0
1985	Dwayne LeBlanc	FL	So.	8	51	6.4	0
1984 1983	Larry Shepherd Larry Shepherd	FL SE	Jr. Jr.	18 10	132 76	7.3 7.6	0
1982	Orsby Crenshaw	DB	Fr.	15	93	6.2	0
1981	Lonell Phea	SE	Sr.	21	227	10.8	0
1980	Lonell Phea	SE	Jr.	17	232	13.7	0
1979	Lonell Phea	FL SE	So.	12	83	6.9	0
1978 1977	Eric Herring Rickey Maddox	FL FL	So. Sr.	8 29	120 178	15.0 6.1	1 0
1976	Elrick Brown	SE	So.	15	84	5.6	0
1975	Don Bass	TE	So.	4	32	8.0	0
1974	Robert Giblin	RCB	Sr.	7	113	16.1	0
1973 1972	Joe Rust Robert Ford	DHB SE	So. Sr.	30 23	98 236	3.3 10.3	1 0
1971	Pat Orchin	SE	Sr.	26	189	7.3	1
1970	Robert Ford	FL	So.	27	214	7.9	0
1969	Calvin Achey	FL	Sr.	18	80	4.4	0
1968	Mike Simpson	DRH	Jr.	19 45	231	12.2	2
1967 1966	Don Bean Don Bean	FL FL	Sr. Jr.	45 19	522 384	11.6 20.2	3
1965	Tom Paciorek	LB	So.	14	132	9.4	0
1964	Joe Lopasky	LH	Sr.	7	76	10.9	0
1963	Joe Lopasky	LH	Jr.	8	152	19.0	1
1962 1961	Gene Ritch Bill McMillan	LH RH	Sr. Sr.	10 15	62 77	6.2 5.1	0
1960	Larry Lindsey	QB	Jr.	11	175	15.9	0
1959	Pat Studstill	LH	Jr.	6	42	7.0	0
1958	Harold Lewis	RHB	Sr.	7	114	16.3	1
1957 1956	Harold Lewis Harold Lewis	RHB	Jr.	9 7	89 122	9.9 17.4	0 1
1955	Ken Stegall	RHB LHB	So. Sr.	7	122 172	17.4 24.6	1
1954	Jimmy Dickey	QB	Jr.	11	110	10.0	0
1953	Ken Stegall	В	So.	5	87	17.4	0
1952	Billy Polson	QB	So.	22	260	11.8	0
1951 1950	Ken Pridgeon Carl Mittag	B HB	Jr. Jr.	10 12	105 143	10.5 11.9	0
1949	Jolly Hartsell	טוו	JI.	25	268	10.7	1
1948	Max Clark			18	266	14.8	1



ear	OFF RETURNS Player	Pos.	CI.	Returns	Yards	Avg.	TD
20	Marcus Jones	CB	Jr.	5	102	20.4	0
110	Nathaniel Dell	WR	So.	5	129	25.8	0
)19)18	Marquez Stevenson	WR WR	Jr. So.	17 12	473	27.8 22.4	2
)17	Marquez Stevenson John Leday	WR	Sr.	25	269 572	22.4	0
116	Brandon Wilson	RB	Sr.	21	510	24.3	0
)15	Brandon Wilson	DB/RB	Jr.	23	611	26.6	2
)14	Demarcus Ayers	WR	So.	34	592	17.4	0
013	Demarcus Ayers	WR	Fr.	37	1,021	27.6	1
)12	Ryan Jackson	RB	Fr.	14	304	21.7	0
)11	Tyron Carrier	WR	r-Sr.	30	756	25.2	1
10	Tyron Carrier	WR	r-Jr.	50	1174	23.5	1
009	Tyron Carrier	WR	r-So.	34	986	29.0	4
800	Tyron Carrier	WR	r-Fr.	27	601	22.3	1
007	Donnie Avery	WR	r-Sr.	15	424	28.3	1
006	Anthony Alridge	RB	r-Jr.	27	603	22.3	0
005	Ricky Wilson	WR	r-So.	18	390	21.7	0
04	Harold Taylor	RB DB	Fr. Fr.	14 23	316 600	22.6	0 1
)03)02	Ricky Wilson Roshawn Pope	WR	Fr.	23	501	26.1	0
102 101	Brandon Middleton	WR	r-So.	25	482	19.3	0
000	Leif Penn	RB	1-30. Jr.	26	513	19.3	0
999	Ketric Sanford	RB	Sr.	9	277	30.8	0
98	Mike Smith	DB	r-Sr.	12	349	29.1	1
997	Ketric Sanford	RB	So.	19	530	27.9	0
996	Ketric Sanford	RB	Fr.	25	593	23.7	0
995	Robbie Wheeler	WR	Fr.	14	309	22.1	0
994	Michael Smith	CB	Fr.	13	257	19.8	0
993	Donald Moffett	WR	Sr.	36	814	22.6	0
992	Donald Moffett	WR	Jr.	23	468	20.3	0
991	Kenny Perry	FS	Sr.	12	278	23.2	0
990	Tracy Good	IR	So.	22	435	19.8	0
989	Paul Smith	WR	Sr.	12	269	22.4	0
988	James Dixon	WR	Sr.	25	565	22.6	0
987	James Dixon	WR	Jr.	33	903	27.4	1
986	Vernell Ramsey	RB	So.	20	502	25.1	0
985	Earl Allen	RCB	Sr.	15	349	23.3	0
984	Anthony Ketchum	WR	Jr.	17	299	17.6	0
983	Anthony Ketchum	WR	So.	16	296	18.5	0
98 <u>2</u> 981	Orsby Crenshaw Donald Jordan	DB RB	Fr. So.	10 7	175 135	17.5 19.3	0
980	Jimmie Wright	SE	30. Sr.	10	219	21.9	0
979	Lonell Phea	FLK	51. So.	11	197	17.9	0
978	Terry Elston	QB	So.	9	176	19.6	0
977	Don Bass	SE	Sr.	8	124	15.5	0
76	Emmett King	RB	So.	14	236	16.9	0
975	Delrick Brown	QB	Fr.	13	256	19.7	0
974	Eddie Foster	SE	So.	15	275	18.3	0
973	Joe Rust	HB	So.	14	267	19.1	0
972	Robert Ford	SE	Sr.	14	331	23.6	0
971	Willie Roberts	SE	Sr.	25	579	23.2	0
970	Willie Roberts	RB	Jr.	18	375	20.8	0
969	Willie Roberts	RB	So.	20	502	25.1	0
68	Jake Green	RB	So.	13	268	20.6	0
967	Paul Gipson	RB	Jr.	8	137	17.1	0
966	Don Bean	FL	Jr.	9	214	23.8	0
965	Warren McVea	HB	So.	17	428	25.2	1
964	Dick Post	HB	So.	9	168	18.7	0
963	Joe Lopasky	HB	Jr.	16	430	26.9	0
962 961	Boyd Timmons	HB	So.	6	168	28.0	0
	Ken Bolin Ken Bolin	HB HB	Sr. Jr.	18 9	429 251	23.8 27.9	0
)60)59	Jim Kuehne	HB HB	Jr. Jr.	8	183	27.9	0
158 158	Claude King	RB	Jr. Jr.	8 10	291	22.9	1
)57	Harold Lewis	HB	Jr. Jr.	9	185	29.1	0
)56	Harold Lewis	НВ	So.	4	105	26.3	0
955	Donn Hargrove	НВ	Sr.	4	124	31.0	0
954	Ken Stegall	нв НВ	Jr.	6	157	26.2	0
953	Ken Stegall	HB	So.	15	270	18.0	0
952	Billy Polson	QB	So.	9	178	19.8	0
951	Gene Shannon	RB	Sr.	16	323	20.2	0
950	Gene Shannon	RB	Jr.	12	221	18.4	0
949	Max Clark	RB	Jr.	8	173	21.6	0
948	Max Clark	RB	So.	8	220	27.5	0

Most Attempts:	OPPO	NENTS' II	NDIVIDUAL RECORDS
Most Attempts: 41 Trevor Cobb, Rice (11/16/91) Most Yards: 262 Donald Buckram, at UTEP (10/30/9) Pedangelo Williams, Memphis (10/20/9) Pedangelo Williams, Memphis (10/20/9) Highest Average per Carry: 16.6 (10-166) Fred Wendt, UTEP (9/25/48) Most Touchdowns: 6 Ryquell Amstead, Temple (11/10/18) Passing Value of the Minshew, ECU (11/4/17) Most Completions: 52 Gardner Minshew, ECU (11/4/17) Most Attempts: 79 Matt Vogler, TCU (11/3/90) Most Touchdowns: 5 Brady White, Memphis (11/16/91) Most Touchdowns: 5 Brady White, Memphis (11/16/91) Alan Bowman, Texas Tech (9/15/18): Chase Clement, Rice (11/29/08); Paul Smith, Uni/10/07); Timmy Chang, Hawafi (12/25/03); Onis Redman, Louisville (10/23/99): Most Had Intercepted: 6 Passe Kaye, Fampa (10/29/66) Longest Pass: 95 (1D) Jay Christophe to Bobby Hartzog, Texas Southern (9/22/18) Most Tards: 17 Trey Quinn, SMU (10/7/17) Most Tards: 264 Brock McCoin, Tennessee Tech (9/5/15) Most Tards: 3 Billy Mitchell, Texas A&M (10/8/8)			
Most Yards: 262		41	Trevor Cohb. Rice (11/16/91)
DeAngelo Williams, Memphis (10/2/04) Highest Average per Carry:			
Highest Average per Carry: 16.6 (10-166) Fred Wendt, UTEP (9/25/48) Most Touchdowns: 6 Ryquell Armstead, Temple (11/10/18) Toursey Gibson, Oklahoma State (10/17/53)		202	
Most Touchdowns: 6	Highest Average per Carry:	16 6 (10-16	
Passing			
Dorsey Gibson, Oklahoma State (10/17/53) Passing Most Completions: 52 Gardner Minshew, ECU (11/4/17) Most Attempts: 79 Matt Wogler, TCU (11/3/90) Most Yards: 690 Matt Wogler, TCU (11/3/90) Most Touchdowns: 5 Brady White, Memphis (11/16/19); Alan Bowman, Texas Tech (9/15/18): Chase Clement, Rice (11/29/08); Paul Smith, Tulsa (11/10/07); Timmy Chang, Hawaii (12/25/03); Chris Memphis (10/23/99); Shaun King, Tulane (11/21/98); Matt Vogler, TCU (11/3/90); John Reaves, Florida (19/20/69) John Reaves, John Re			
Most Completions: 52 Gardner Minshew, ECU (11/4/17) Most Nattempts: 79 Mart Wogler, TCU (11/3/90) Most Touchdowns: 690 Matt Wogler, TCU (11/3/90) Most Touchdowns: 5 Brady White, Memphis (11/16/19); Alan Bowman, Texas Tech (9/15/18): Chase Clement, Rice (11/29/08); Paul Smith, Tulsa (11/10/207); Timmy Chang, Hawaii (12/25/03); Chris Redman, Louiswille (10/23/99); Shaun King, Tulane (11/21/98); Matt Vogler, TCU (11/3/90); John Reaves, Florida (9/20/69) Most Had Intercepted: 6 Jesse Kaya, Tampa (10/29/66) Longest Pass: 95 (TD) Jay Christophe to Bobby Hartzog, Texas Southern (9/22/18) Most Catches: 17 Trey Quinn, SMU (10/7/17) Most Yards: 264 Brock McCoin, Tennessee Tech (9/5/15) Most Touchdowns: 4 Lavell Boyd, Louisville (10/23/99) All-Purpose Yardage Most Plays: 41 Trevor Cobb, Rice (11/16/91) Darren Lewis, Texas A&M (10/8/88); Woody Green, Arizona State (9/16/72) Most Yards: 324 Damaris Johnson, at Tulsa (11/7/09) Punt Returns Most Returns: 8 Billy Mitchell, Texas A&M (10/8/94) Most Yards: 12 Marcus Rho		<i>)</i> / (10)	
Most Completions: 52 Gardner Minshew, ECU (11/4/17) Most Nattempts: 79 Mart Wogler, TCU (11/3/90) Most Touchdowns: 690 Matt Wogler, TCU (11/3/90) Most Touchdowns: 5 Brady White, Memphis (11/16/19); Alan Bowman, Texas Tech (9/15/18): Chase Clement, Rice (11/29/08); Paul Smith, Tulsa (11/10/207); Timmy Chang, Hawaii (12/25/03); Chris Redman, Louiswille (10/23/99); Shaun King, Tulane (11/21/98); Matt Vogler, TCU (11/3/90); John Reaves, Florida (9/20/69) Most Had Intercepted: 6 Jesse Kaya, Tampa (10/29/66) Longest Pass: 95 (TD) Jay Christophe to Bobby Hartzog, Texas Southern (9/22/18) Most Catches: 17 Trey Quinn, SMU (10/7/17) Most Yards: 264 Brock McCoin, Tennessee Tech (9/5/15) Most Touchdowns: 4 Lavell Boyd, Louisville (10/23/99) All-Purpose Yardage Most Plays: 41 Trevor Cobb, Rice (11/16/91) Darren Lewis, Texas A&M (10/8/88); Woody Green, Arizona State (9/16/72) Most Yards: 324 Damaris Johnson, at Tulsa (11/7/09) Punt Returns Most Returns: 8 Billy Mitchell, Texas A&M (10/8/94) Most Yards: 12 Marcus Rho	Paccing		
Most Natempts: 79		52	Gardner Minshew FCII (11/4/17)
Most Yards: 690			
Most Touchdowns:			
Alan Bowman, Texas Tech (9/15/18): Chase Clement, Rice (11/29/08); Paul Smith, Julsa (11/10/07); Timmy/Chang, Hawaii (12/25/03); Chris Redman, Louisville (10/23/99); Shaun King, Tulane (11/21/98); Matt Vogler, TCU (11/390); John Reaves, Florida (9/20/69) Most Had Intercepted: 6			
Chase Clement, Rice (11/29/08); Paul Smith, Tulsa (11/10/07); Timmy Chang, Hawaii (12/25/03); Chris Redman, Louisville (10/23/99); Shaun King, Tulane (11/21/98); Matt Vogler, TCU (11/3/90); John Reaves, Florida (9/20/69) Most Had Intercepted: 6	most routinowns.	,	, , , , , , , , , , , , , , , , , , , ,
Timmry Chang, Hawaii (12/25/03); Chris Redman, Louisville (10/23/99); Shaun King, Tulane (11/21/98); Matt Vogler, TCU (11/3/90); John Reaves, Florida (9/20/69)		C	
Shaun King, Tulane (11/21/98); Matt Vogler, TCU (11/3/90);			
John Reaves, Florida (9/20/69) Most Had Intercepted: 6 Jesse Kaye, Tampa (10/29/66) Longest Pass: 95 (TD) Jay Christophe to Bobby Hartzog, Texas Southern (9/22/18) 95 (TD) Robert Hall to Rodney Blackshear, Texas Tech (11/30/91) Receiving Most Catches: 17 Trey Quinn, SMU (10/7/17) Most Yards: 264 Brock McCoin, Tennessee Tech (9/5/15) Most Touchdowns: 4 Lavell Boyd, Louisville (10/23/99) All-Purpose Yardage Most Plays: 41 Trevor Cobb, Rice (11/16/91) Darren Lewis, Texas A&M (10/8/88); Woody Green, Arizona State (9/16/72) Most Yards: 324 Damaris Johnson, at Tulsa (11/7/09) Punt Returns 8 Billy Mitchell, Texas A&M (10/8/94) Most Yards: 132 Marcus Rhoden, Mississippi State (9/18/65) Kickoff Returns Most Returns: 11 Ken Dotson, Idaho (11/18/67) Most Yards: 260 Ken Dotson, Idaho (11/18/67) Longest Kickoff Return: 99 (TD) Tyrone Wheatley, Michigan (9/26/92) Interceptions 4 Wesley Hopkins, SMU (10/17/81) Most Yards: 97 Chiffon Allen, Pittsburgh (9/13/97) Most Yards: 97 Chiffon Allen, Pittsburgh (9/13/97) Most Yards: 20 J.B. Patterson, Texas State (11/22/47) Most Yards: 738 J.B. Patterson, Texas State (11/22/47) Most Yards: 738 J.B. Patterson, Texas State (11/22/47) Kick Scoring Most Field Goals: 5 Jake Elliott, Memphis (10/12/13); Reagan Schneider, UTEP (9/16/05); Paul Martinez, Oregon (9/105); Jeff Jaeger, Washington (9/21/85);		"	
Most Had Intercepted: Longest Pass: 95 (TD) Robert Hall to Rodney Blackshear, Texas Southern (9/22/18) 95 (TD) Robert Hall to Rodney Blackshear, Texas Southern (9/22/18) 95 (TD) Robert Hall to Rodney Blackshear, Texas Tech (11/30/91) Receiving Most Catches: 17 Trey Quinn, SMU (10/7/17) Most Yards: 264 Brock McCoin, Tennessee Tech (9/5/15) Most Touchdowns: 4 Lavell Boyd, Louisville (10/23/99) All-Purpose Yardage Most Plays: 41 Trevor Cobb, Rice (11/16/91) Darren Lewis, Texas A&M (10/8/88); Woody Green, Arizona State (9/16/72) Most Yards: 324 Damaris Johnson, at Tulsa (11/7/09) Punt Returns Most Returns: 8 Billy Mitchell, Texas A&M (10/8/94) Most Yards: 132 Marcus Rhoden, Mississippi State (9/18/65) Kickoff Returns Most Returns: 11 Ken Dotson, Idaho (11/18/67) Longest Kickoff Return: 99 (TD) Tyrone Wheatley, Michigan (9/26/92) Interceptions Most Interceptions: 4 Wesley Hopkins, SMU (10/17/81) Most Yards: 97 Chiffon Allen, Pittsburgh (9/13/97) Most Touchdowns: 2 Wilbert Heineman, Trinity (10/25/47) Punting Most Pounts: 20 J.B. Patterson, Texas State (11/22/47) Most Yards: 738 J.B. Patterson, Texas State (11/22/47) Kick Scoring Most Field Goals: 5 Jake Elliott, Memphis (10/12/13); Reagan Schneider, UTEP (9/16/05); Paul Martinez, Oregon (9/1/05); Jeff Jaeger, Washington (9/21/85); Most PATs: 9 Chase Hover, SMU (10/18/12);			
Second Pass: 95 (TD) Jay Christophe to Bobby Hartzog, Texas Southern (9/22/18) 95 (TD) Robert Hall to Rodney Blackshear, Texas Tech (11/30/91)	Mark II ad International		
Receiving Most Catches: 17 Trey Quinn, SMU (10/7/17) Most Yards: 264 Brock McCoin, Tennessee Tech (9/5/15) Most Touchdowns: 4 Lavell Boyd, Louisville (10/23/99) All-Purpose Yardage Most Plays: 41 Trevor Cobb, Rice (11/16/91) Darren Lewis, Texas A&M (10/8/88); Woody Green, Arizona State (9/16/72) Most Yards: 324 Damaris Johnson, at Tulsa (11/7/09) Punt Returns Most Returns: 8 Billy Mitchell, Texas A&M (10/8/94) Most Yards: 132 Marcus Rhoden, Mississippi State (9/18/65) Kickoff Returns Most Returns: 11 Ken Dotson, Idaho (11/18/67) Most Yards: 260 Ken Dotson, Idaho (11/18/67) Longest Kickoff Return: 99 (TD) Tyrone Wheatley, Michigan (9/26/92) Interceptions Most Interceptions: 4 Wesley Hopkins, SMU (10/17/81) Most Yards: 97 Chiffon Allen, Pittsburgh (9/13/97) Most Touchdowns: 2 Wilbert Heineman, Trinity (10/25/47) Punting Most Pouts: 20 J.B. Patterson, Texas State (11/22/47) Most Yards: 738 J.B. Patterson, Texas State (11/22/47) Most Yards: 738 J.B. Patterson, Texas State (11/22/47) Most Field Goals: 5 Jake Elliott, Memphis (10/12/13); Reagan Schneider, UTEP (9/16/05); Paul Martinez, Oregon (9/1/05); Jeff Jaeger, Washington (9/21/85); Most PATs: 9 Chase Hover, SMU (10/18/12);			
Receiving Most Catches: 17	Longest Pass:	,	
Most Catches:17Trey Quinn, SMU (10/7/17)Most Yards:264Brock McCoin, Tennessee Tech (9/5/15)Most Touchdowns:4Lavell Boyd, Louisville (10/23/99)All-Purpose YardageMost Plays:41Trevor Cobb, Rice (11/16/91)Darren Lewis, Texas A&M (10/8/88); Woody Green, Arizona State (9/16/72)Most Yards:324Damaris Johnson, at Tulsa (11/7/09)Punt ReturnsMost Returns:8Billy Mitchell, Texas A&M (10/8/94)Most Yards:132Marcus Rhoden, Mississippi State (9/18/65)Kickoff Returns11Ken Dotson, Idaho (11/18/67)Most Yards:260Ken Dotson, Idaho (11/18/67)Longest Kickoff Return:99 (TD)Tyrone Wheatley, Michigan (9/26/92)Interceptions4Wesley Hopkins, SMU (10/17/81)Most Yards:97Chiffon Allen, Pittsburgh (9/13/97)Most Touchdowns:2Wilbert Heineman, Trinity (10/25/47)PuntingMost Punts:20J.B. Patterson, Texas State (11/22/47)Most Yards:738J.B. Patterson, Texas State (11/22/47)Kick ScoringMost Field Goals:5Jake Elliott, Memphis (10/12/13); Reagan Schneider, UTEP (9/16/05); Paul Martinez, Oregon (9/1/05); Jeff Jaeger, Washington (9/21/85);Most PATS:9Chase Hover, SMU (10/18/12);		95 (10)	Robert Hall to Rodney Blackshear, Jexas Jech (11/30/91)
Most Catches:17Trey Quinn, SMU (10/7/17)Most Yards:264Brock McCoin, Tennessee Tech (9/5/15)Most Touchdowns:4Lavell Boyd, Louisville (10/23/99)All-Purpose YardageMost Plays:41Trevor Cobb, Rice (11/16/91)Darren Lewis, Texas A&M (10/8/88); Woody Green, Arizona State (9/16/72)Most Yards:324Damaris Johnson, at Tulsa (11/7/09)Punt ReturnsMost Returns:8Billy Mitchell, Texas A&M (10/8/94)Most Yards:132Marcus Rhoden, Mississippi State (9/18/65)Kickoff Returns11Ken Dotson, Idaho (11/18/67)Most Yards:260Ken Dotson, Idaho (11/18/67)Longest Kickoff Return:99 (TD)Tyrone Wheatley, Michigan (9/26/92)Interceptions4Wesley Hopkins, SMU (10/17/81)Most Yards:97Chiffon Allen, Pittsburgh (9/13/97)Most Touchdowns:2Wilbert Heineman, Trinity (10/25/47)PuntingMost Punts:20J.B. Patterson, Texas State (11/22/47)Most Yards:738J.B. Patterson, Texas State (11/22/47)Kick ScoringMost Field Goals:5Jake Elliott, Memphis (10/12/13); Reagan Schneider, UTEP (9/16/05); Paul Martinez, Oregon (9/1/05); Jeff Jaeger, Washington (9/21/85);Most PATS:9Chase Hover, SMU (10/18/12);	Receiving		
Most Yards: 264 Brock McCoin, Tennessee Tech (9/5/15) Most Touchdowns: 4 Lavell Boyd, Louisville (10/23/99) All-Purpose Yardage Most Plays: 41 Trevor Cobb, Rice (11/16/91)	· · · · · · · · · · · · · · · · · · ·	17	Troy Ouinn SMII (10/7/17)
Most Touchdowns: 4 Lavell Boyd, Louisville (10/23/99) All-Purpose Yardage Most Plays: 41 Trevor Cobb, Rice (11/16/91)			
### All-Purpose Yardage Most Plays:			
Most Plays: 41 Trevor Cobb, Rice (11/16/91)	MOSE TOUCHUOWIIS.	*	Lavell boyd, Louisville (10/23/77)
Most Plays: 41 Trevor Cobb, Rice (11/16/91)	All-Purpose Yardage		
Darren Lewis, Texas A&M (10/8/88); Woody Green, Arizona State (9/16/72) Most Yards: 324 Damaris Johnson, at Tulsa (11/7/09) Punt Returns Most Returns: 8 Billy Mitchell, Texas A&M (10/8/94) Most Yards: 132 Marcus Rhoden, Mississippi State (9/18/65) Kickoff Returns Most Returns: 11 Ken Dotson, Idaho (11/18/67) Most Yards: 260 Ken Dotson, Idaho (11/18/67) Longest Kickoff Return: 99 (TD) Tyrone Wheatley, Michigan (9/26/92) Interceptions Most Interceptions: 4 Wesley Hopkins, SMU (10/17/81) Most Yards: 97 Chiffon Allen, Pittsburgh (9/13/97) Most Touchdowns: 2 Wilbert Heineman, Trinity (10/25/47) Punting Most Punts: 20 J.B. Patterson, Texas State (11/22/47) Most Yards: 738 J.B. Patterson, Texas State (11/22/47) Kick Scoring Most Field Goals: 5 Jake Elliott, Memphis (10/12/13); Reagan Schneider, UTEP (9/16/05); Paul Martinez, Oregon (9/1/05); Jeff Jaeger, Washington (9/21/85); Most PATs: 9 Chase Hover, SMU (10/18/12);		41	Trevor Cobb. Rice (11/16/91)
Most Yards:324Damaris Johnson, at Tulsa (11/7/09)Punt ReturnsMost Returns:8Billy Mitchell, Texas A&M (10/8/94)Most Yards:132Marcus Rhoden, Mississippi State (9/18/65)Kickoff ReturnsMost Returns:11Ken Dotson, Idaho (11/18/67)Most Yards:260Ken Dotson, Idaho (11/18/67)Longest Kickoff Return:99 (TD)Tyrone Wheatley, Michigan (9/26/92)InterceptionsMost Interceptions:4Wesley Hopkins, SMU (10/17/81)Most Yards:97Chiffon Allen, Pittsburgh (9/13/97)Most Touchdowns:2Wilbert Heineman, Trinity (10/25/47)PuntingMost Punts:20J.B. Patterson, Texas State (11/22/47)Most Yards:738J.B. Patterson, Texas State (11/22/47)Kick ScoringMost Field Goals:5Jake Elliott, Memphis (10/12/13); Reagan Schneider, UTEP (9/16/05); Paul Martinez, Oregon (9/1/05); Jeff Jaeger, Washington (9/21/85);Most PATs:9Chase Hover, SMU (10/18/12);		Darren Lewis	
Punt Returns Most Returns: 8 Billy Mitchell, Texas A&M (10/8/94) Most Yards: 132 Marcus Rhoden, Mississippi State (9/18/65) Kickoff Returns Nost Returns: 1 Ken Dotson, Idaho (11/18/67) Most Yards: 260 Ken Dotson, Idaho (11/18/67) Longest Kickoff Return: 99 (TD) Tyrone Wheatley, Michigan (9/26/92) Interceptions Most Interceptions: 4 Wesley Hopkins, SMU (10/17/81) Most Yards: 97 Chiffon Allen, Pittsburgh (9/13/97) Most Touchdowns: 2 Wilbert Heineman, Trinity (10/25/47) Punting Most Punts: 20 J.B. Patterson, Texas State (11/22/47) Most Yards: 738 J.B. Patterson, Texas State (11/22/47) Kick Scoring Kick Scoring Most Field Goals: 5 Jake Elliott, Memphis (10/12/13); Reagan Schneider, UTEP (9/16/05); Paul Martinez, Oregon (9/1/05); Jeff Jaeger, Washington (9/21/85); Most PATs: 9 Chase Hover, SMU (10/18/12);	Most Yards:		
Most Returns:8Billy Mitchell, Texas A&M (10/8/94)Most Yards:132Marcus Rhoden, Mississippi State (9/18/65)Kickoff ReturnsKen Dotson, Idaho (11/18/67)Most Returns:11Ken Dotson, Idaho (11/18/67)Most Yards:260Ken Dotson, Idaho (11/18/67)Longest Kickoff Return:99 (TD)Tyrone Wheatley, Michigan (9/26/92)InterceptionsMost Interceptions:4Wesley Hopkins, SMU (10/17/81)Most Yards:97Chiffon Allen, Pittsburgh (9/13/97)Most Touchdowns:2Wilbert Heineman, Trinity (10/25/47)PuntingMost Punts:20J.B. Patterson, Texas State (11/22/47)Most Yards:738J.B. Patterson, Texas State (11/22/47)Kick ScoringMost Field Goals:5Jake Elliott, Memphis (10/12/13); Reagan Schneider, UTEP (9/16/05); Paul Martinez, Oregon (9/1/05); Jeff Jaeger, Washington (9/21/85);Most PATs:9Chase Hover, SMU (10/18/12);			<u> </u>
Most Yards: 132 Marcus Rhoden, Mississippi State (9/18/65) Kickoff Returns Most Returns: 11 Ken Dotson, Idaho (11/18/67) Most Yards: 260 Ken Dotson, Idaho (11/18/67) Tyrone Wheatley, Michigan (9/26/92) Interceptions Most Interceptions: 4 Wesley Hopkins, SMU (10/17/81) Most Yards: 97 Chiffon Allen, Pittsburgh (9/13/97) Most Touchdowns: 2 Wilbert Heineman, Trinity (10/25/47) Punting Most Punts: 20 J.B. Patterson, Texas State (11/22/47) Most Yards: 738 J.B. Patterson, Texas State (11/22/47) Kick Scoring Most Field Goals: 5 Jake Elliott, Memphis (10/12/13); Reagan Schneider, UTEP (9/16/05); Paul Martinez, Oregon (9/1/05); Jeff Jaeger, Washington (9/21/85); Most PATs: 9 Chase Hover, SMU (10/18/12);	Punt Returns		
Most Yards:132Marcus Rhoden, Mississippi State (9/18/65)Kickoff ReturnsKen Dotson, Idaho (11/18/67)Most Returns:11Ken Dotson, Idaho (11/18/67)Most Yards:260Ken Dotson, Idaho (11/18/67)Longest Kickoff Return:99 (TD)Tyrone Wheatley, Michigan (9/26/92)InterceptionsMost Interceptions:4Wesley Hopkins, SMU (10/17/81)Most Yards:97Chiffon Allen, Pittsburgh (9/13/97)Most Touchdowns:2Wilbert Heineman, Trinity (10/25/47)PuntingMost Punts:20J.B. Patterson, Texas State (11/22/47)Most Yards:738J.B. Patterson, Texas State (11/22/47)Kick ScoringMost Field Goals:5Jake Elliott, Memphis (10/12/13); Reagan Schneider, UTEP (9/16/05); Paul Martinez, Oregon (9/1/05); Jeff Jaeger, Washington (9/21/85);Most PATs:9Chase Hover, SMU (10/18/12);	Most Returns:	8	Billy Mitchell, Texas A&M (10/8/94)
Most Returns: 11 Ken Dotson, Idaho (11/18/67) Most Yards: 260 Ken Dotson, Idaho (11/18/67) Longest Kickoff Return: 99 (TD) Tyrone Wheatley, Michigan (9/26/92) Interceptions Wesley Hopkins, SMU (10/17/81) Most Interceptions: 4 Wesley Hopkins, SMU (10/17/81) Most Yards: 97 Chiffon Allen, Pittsburgh (9/13/97) Most Touchdowns: 2 Wilbert Heineman, Trinity (10/25/47) Punting Most Punts: 20 J.B. Patterson, Texas State (11/22/47) Most Yards: 738 J.B. Patterson, Texas State (11/22/47) Kick Scoring S Jake Elliott, Memphis (10/12/13); Reagan Schneider, UTEP (9/16/05); Paul Martinez, Oregon (9/1/05); Jeff Jaeger, Washington (9/21/85); Most PATs: 9 Chase Hover, SMU (10/18/12);	Most Yards:	132	
Most Returns: 11 Ken Dotson, Idaho (11/18/67) Most Yards: 260 Ken Dotson, Idaho (11/18/67) Longest Kickoff Return: 99 (TD) Tyrone Wheatley, Michigan (9/26/92) Interceptions Wesley Hopkins, SMU (10/17/81) Most Interceptions: 4 Wesley Hopkins, SMU (10/17/81) Most Yards: 97 Chiffon Allen, Pittsburgh (9/13/97) Most Touchdowns: 2 Wilbert Heineman, Trinity (10/25/47) Punting Most Punts: 20 J.B. Patterson, Texas State (11/22/47) Most Yards: 738 J.B. Patterson, Texas State (11/22/47) Kick Scoring S Jake Elliott, Memphis (10/12/13); Reagan Schneider, UTEP (9/16/05); Paul Martinez, Oregon (9/1/05); Jeff Jaeger, Washington (9/21/85); Most PATs: 9 Chase Hover, SMU (10/18/12);			
Most Yards: 260 Ken Dotson, Idaho (11/18/67) Longest Kickoff Return: 99 (TD) Tyrone Wheatley, Michigan (9/26/92) Interceptions Wesley Hopkins, SMU (10/17/81) Most Interceptions: 4 Wesley Hopkins, SMU (10/17/81) Most Yards: 97 Chiffon Allen, Pittsburgh (9/13/97) Most Touchdowns: 2 Wilbert Heineman, Trinity (10/25/47) Punting Most Punts: 20 J.B. Patterson, Texas State (11/22/47) Most Yards: 738 J.B. Patterson, Texas State (11/22/47) Kick Scoring Most Field Goals: 5 Jake Elliott, Memphis (10/12/13); Reagan Schneider, UTEP (9/16/05); Paul Martinez, Oregon (9/1/05); Jeff Jaeger, Washington (9/21/85); Most PATs: 9 Chase Hover, SMU (10/18/12);	Kickoff Returns		
Longest Kickoff Return: 99 (TD) Tyrone Wheatley, Michigan (9/26/92) Interceptions Most Interceptions: 4 Wesley Hopkins, SMU (10/17/81) Most Yards: 97 Chiffon Allen, Pittsburgh (9/13/97) Most Touchdowns: 2 Wilbert Heineman, Trinity (10/25/47) Punting Most Punts: 20 J.B. Patterson, Texas State (11/22/47) Most Yards: 738 J.B. Patterson, Texas State (11/22/47) Kick Scoring Most Field Goals: 5 Jake Elliott, Memphis (10/12/13); Reagan Schneider, UTEP (9/16/05); Paul Martinez, Oregon (9/1/05); Jeff Jaeger, Washington (9/21/85); Most PATs: 9 Chase Hover, SMU (10/18/12);	Most Returns:	11	Ken Dotson, Idaho (11/18/67)
Interceptions Most Interceptions: 4 Wesley Hopkins, SMU (10/17/81) Most Yards: 97 Chiffon Allen, Pittsburgh (9/13/97) Most Touchdowns: 2 Wilbert Heineman, Trinity (10/25/47) Punting Most Punts: 20 J.B. Patterson, Texas State (11/22/47) Most Yards: 738 J.B. Patterson, Texas State (11/22/47) Kick Scoring Most Field Goals: 5 Jake Elliott, Memphis (10/12/13); Reagan Schneider, UTEP (9/16/05); Paul Martinez, Oregon (9/1/05); Jeff Jaeger, Washington (9/21/85); Most PATs: 9 Chase Hover, SMU (10/18/12);	Most Yards:	260	Ken Dotson, Idaho (11/18/67)
Most Interceptions: 4 Wesley Hopkins, SMU (10/17/81) Most Yards: 97 Chiffon Allen, Pittsburgh (9/13/97) Most Touchdowns: 2 Wilbert Heineman, Trinity (10/25/47) Punting Most Punts: 20 J.B. Patterson, Texas State (11/22/47) Most Yards: 738 J.B. Patterson, Texas State (11/22/47) Kick Scoring Most Field Goals: 5 Jake Elliott, Memphis (10/12/13); Reagan Schneider, UTEP (9/16/05); Paul Martinez, Oregon (9/1/05); Jeff Jaeger, Washington (9/21/85); Most PATs: 9 Chase Hover, SMU (10/18/12);	Longest Kickoff Return:	99 (TD)	Tyrone Wheatley, Michigan (9/26/92)
Most Interceptions: 4 Wesley Hopkins, SMU (10/17/81) Most Yards: 97 Chiffon Allen, Pittsburgh (9/13/97) Most Touchdowns: 2 Wilbert Heineman, Trinity (10/25/47) Punting Most Punts: 20 J.B. Patterson, Texas State (11/22/47) Most Yards: 738 J.B. Patterson, Texas State (11/22/47) Kick Scoring Most Field Goals: 5 Jake Elliott, Memphis (10/12/13); Reagan Schneider, UTEP (9/16/05); Paul Martinez, Oregon (9/1/05); Jeff Jaeger, Washington (9/21/85); Most PATs: 9 Chase Hover, SMU (10/18/12);			
Most Yards: 97 Chiffon Allen, Pittsburgh (9/13/97) Most Touchdowns: 2 Wilbert Heineman, Trinity (10/25/47) Punting Most Punts: 20 J.B. Patterson, Texas State (11/22/47) Most Yards: 738 J.B. Patterson, Texas State (11/22/47) Kick Scoring Most Field Goals: 5 Jake Elliott, Memphis (10/12/13); Reagan Schneider, UTEP (9/16/05); Paul Martinez, Oregon (9/1/05); Jeff Jaeger, Washington (9/21/85); Most PATs: 9 Chase Hover, SMU (10/18/12);			
Most Touchdowns: 2 Wilbert Heineman, Trinity (10/25/47) Punting Most Punts: 20 J.B. Patterson, Texas State (11/22/47) Most Yards: 738 J.B. Patterson, Texas State (11/22/47) Kick Scoring Most Field Goals: 5 Jake Elliott, Memphis (10/12/13); Reagan Schneider, UTEP (9/16/05); Paul Martinez, Oregon (9/1/05); Jeff Jaeger, Washington (9/21/85); Most PATs: 9 Chase Hover, SMU (10/18/12);			
Punting Most Punts: 20 J.B. Patterson, Texas State (11/22/47) Most Yards: 738 J.B. Patterson, Texas State (11/22/47) Kick Scoring Most Field Goals: 5 Jake Elliott, Memphis (10/12/13); Reagan Schneider, UTEP (9/16/05); Paul Martinez, Oregon (9/1/05); Jeff Jaeger, Washington (9/21/85); Most PATs: 9 Chase Hover, SMU (10/18/12);		97	
Most Punts: 20 J.B. Patterson, Texas State (11/22/47) Most Yards: 738 J.B. Patterson, Texas State (11/22/47) Kick Scoring 5 Jake Elliott, Memphis (10/12/13); Reagan Schneider, UTEP (9/16/05); Paul Martinez, Oregon (9/1/05); Jeff Jaeger, Washington (9/21/85); Most PATs: 9 Chase Hover, SMU (10/18/12);	Most Touchdowns:	2	Wilbert Heineman, Trinity (10/25/47)
Most Punts: 20 J.B. Patterson, Texas State (11/22/47) Most Yards: 738 J.B. Patterson, Texas State (11/22/47) Kick Scoring 5 Jake Elliott, Memphis (10/12/13); Reagan Schneider, UTEP (9/16/05); Paul Martinez, Oregon (9/1/05); Jeff Jaeger, Washington (9/21/85); Most PATs: 9 Chase Hover, SMU (10/18/12);	Punting		
Most Yards:738J.B. Patterson, Texas State (11/22/47)Kick Scoring Most Field Goals:5 Reagan Schneider, UTEP (9/16/05); Paul Martinez, Oregon (9/1/05); Jeff Jaeger, Washington (9/21/85);Most PATs:9Chase Hover, SMU (10/18/12);		20	LR Patterson Toyas State (11/22/47)
Kick Scoring Most Field Goals: 5 Jake Elliott, Memphis (10/12/13); Reagan Schneider, UTEP (9/16/05); Paul Martinez, Oregon (9/1/05); Jeff Jaeger, Washington (9/21/85); Most PATs: 9 Chase Hover, SMU (10/18/12);			
Most Field Goals: 5 Jake Elliott, Memphis (10/12/13); Reagan Schneider, UTEP (9/16/05); Paul Martinez, Oregon (9/1/05); Jeff Jaeger, Washington (9/21/85); Most PATs: 9 Chase Hover, SMU (10/18/12);			The state (. II EE II)
Most Field Goals: 5 Jake Elliott, Memphis (10/12/13); Reagan Schneider, UTEP (9/16/05); Paul Martinez, Oregon (9/1/05); Jeff Jaeger, Washington (9/21/85); Most PATs: 9 Chase Hover, SMU (10/18/12);	Kick Scoring		
Reagan Schneider, UTEP (9/16/05); Paul Martinez, Öregon (9/1/05); Jeff Jaeger, Washington (9/21/85); Most PATs: 9 Chase Hover, SMU (10/18/12);		5	Jake Elliott, Memphis (10/12/13):
Most PATs: 9 Chase Hover, SMU (10/18/12);			the state of the s
Most PATs: 9 Chase Hover, SMU (10/18/12);			_
	Most PATs:	9	
			Art Carmody, Louisville (11/20/04)









HOUSTON YEAR-BY-YEAR

2021 SEASON

COACHING STAFF

THE COUGARS

			TOT	AL OFFE	NSE			RUSHING	í				- 1	PASSIN	G				SCOI	RING							PUNTING
				Yds./	Yds./			Yds./	Yds./		_					Yds./		1st		Pts./		Pen		Fmbl-	Punt	Kickoff	
020	G 8	Plays 590	Yds. 3,271	Game 408.9	Play 5.5	Att. 293	Yds. 1,318	Game 143.1	Att. 39	TD	C 175	A 297	10	Pct. 58.9	Yds. 2.126	Gm 265.8	TD 15	Dns 183	Pts 240	GM 30.0	Pen 61	Yds. 546	T0	Lost 7-6	20 369	Ret Yds. 17 425	P Yds. Avg 38 1,583 41.7
	12	780	4,697	391.4	6.0	466	2,257	188.1	4.8	20	176	314	12	56.1	2,440	203.3	19	233	368	30.7	58	579	21	17-9	16 182	26 564	54 2,531 46.9
018	13	1,010	6,663	512.5	6.6	536	2,822	217.1	5.3	29	284	474	9	59.9	3,841	295.5	45	334	571	43.9	87	683	19	18-10	17 167	23 484	61 2,523 41.4
017 016	12 12	857 1,084	5,158 5,764	429.8 443.4	6.0 5.3	446 561	2,002 1,912	166.8 147.1	4.5 3.4	25 29	281 352	411 523	12 15	68.4 67.3	3,156 3,852		16 24	253 314	339 466	28.2 35.8	72 58	646 554	23 25	17-11 21-10	16 70 18 73	32 721 37 783	58 2,423 41.8 59 2,397 40.6
	14	1,101	6,778	484.1	6.2	669	3,301	235.8	4.9	46	285	432	7	65.9	3,477		22	332	566	40.4	85	783	14	19-7	29 302	33 777	64 2,584 40.4
014	13	945	5,384	414.2	5.7	495	2,391	183.9	4.8	28	272	450	15	67.3	2,993	230.2	18	286	387	29.8	84	771	22	16-7	15 85	44 728	56 2,241 40.0
013 012	13 12	953 984	5,454 5,750	419.5 328.0	5.7 5.8	435 393	2,195	139.0 151.2	4.2 4.6	19 18	299 337	518 591	10 20	57.7 57.0	,		30 27	282 292	431 389	33.2 32.4	98 74	881 648	54 35	17-8 19-15	20 73 24 93	47 1187 41 801	73 3,153 43.2 61 2,769 45.4
_	14	1,102	6,301	599.1	7.6	420	1,814 2,086	149.0	5.0	33	479	682	6	70.2	6,301	450.1	54	393	690	49.3	85	699	15	12-9	24 317	41 906	51 2,097 41.1
010	12	894	5,766	480.5	6.4	410	1,839	153.2	4.5	20	298	484	20	61.5	,		34	307	452	37.7	61	491	27	14-7	16 228	60 1331	36 1,499 41.6
009	14	1,150	7,887	563.4	6.9	232	2,047	129.6	4.5	23	525	747	15	70.3		433.7	47	424	591	42.2	63	571	26	17-11	16 141	67 1555	45 1,888 42.0
	13 13	1,016 1,036	7,316 6,525	562.8 501.9	7.2 6.3	406 599	2,095 2,911	161.2 223.9	5.2 4.9	23 32	411 291	610 437	11 15	67.4 66.6	5,221 3.614	401.6 278.0	45 24	355 333	528 449	40.6 34.5	82 101	757 880	28 30	32-17 33-15	21 163 28 246	61 1249 57 1192	41 1,864 45.5 52 2,096 40.3
006	14	935	6,245	446.1	6.7	490	2,356	168.3	4.8	29	300	445	5	67.4	,	277.8	30	311	462	33.0	95	813	16	21-11	21 160	50 1072	41 1,552 37.9
005	12	899	5,265	438.8	5.9	477	1,997	166.4	4.2	23	255	422	15	60.4	3,268		19	265	337	28.1	93	380	28	23-13	26 299	40 762	55 2,073 37.7
2004	11 13	820 1,018	4,287 5,958	389.7 458.3	5.2 5.9	466 651	1,521 2,802	138.3 215.5	3.3 4.3	25 31	198 223	354 367	6 7	55.9 60.8	2,766 3,156	251.5	11 26	233 309	230 448	20.9 34.5	85	666 942	14 26	24-8 40-19	17 106 28 282	43 841 58 1318	54 1,965 36.4 63 2,611 41.4
2002	12	881	4,713	392.8	5.3	524	2,043	170.2	3.9	22	184	357	22	51.5	2,670	222.5	19	232	320	26.7	77	675	39	34-17	31 251	54 1106	62 2,411 38.9
001	11	782	,	342.5	4.8	328	1,027	93.4	3.1	11	251	454	14	55.3	,		15	207	190	17.3		745	26	20-12	9 35	56 966	63 2,403 38.1
999	11	828 751	3,744 4,064	340.4 369.5	4.5 7.4	353 465	782 2,306	71.1	5.0	35 22	274 158	476 286	15 12	57.7 55.2	2,955 1,758	269.3 159.8	17 5	209	211 254	19.2 23.1	100	939	28 19	30-13 13-7	26 69 33 291	56 1135 26 543	78 2,973 38.1 68 2,649 39.0
	11	808	4,064	367.4	7.4 5.0	412	1,572	142.9	3.8	9	220	396	14	55.6	2,469		5 19	204	254	23.1		1009	22	15-8	35 291	44 987	71 2,595 36.5
997	11	799	3,644	331.3	4.6	404	1,343	122.1	3.3	13	202	395	15	51.1	2,301	209.2	10	197	216	19.6	84	739	27	16-12	25 132	45 982	68 2,794 41.1
996	12	753 700	4,457	405.2	5.9	397	1,993	181.1	5.0	21	244	356	13	62.9	2,464	224.0	22	238	344	31.3	85	756	19	10-6	23 263	50 1094	54 2,188 40.5
995	11 11	788 681	3,832 3,089	348.3 280.8	4.9 4.5	343 327	1,161 1,043	105.5 94.8	3.4 3.2	8	248 196	445 354	12 17	55.9 55.4	2,6/1	242.8 186.0	15 8	205 164	188 115	17.1 10.5	93	879 787	25 27	21-13 17-10	13 98 16 116	50 1008 57 927	73 2,803 38.4 70 2,754 39.3
993	11	796	3,555	323.2	4.5	322	1,045	95.0	3.2	10	242	473	19	51.2	2,510	228.2	11	204	171	15.5	64	502	36	32-17	26 91	51 980	69 2,651 38.4
	11	842	,	519.5	6.8	223	1,236	112.4	5.5	12	368	619	24	59.5	,		36	264	378	34.4	108	983	46	30-22	28 374	48 879	45 1,604 35.6
991	11	878 905	4,909 6,455	446.3 586.8	5.6 7.1	286	808 1,242	73.5 112.9	5.0	11 9	368 386	619	24	55.8 58.6		372.8 473.9	33 54	263 311	353 511	32.1 46.5	112	1154	42 26	28-18 16-6	33 219 28 358	47 887 45 771	53 2,256 42.6 48 1,847 39.3
	11	904	6,873	624.9	7.6	210	1,250	113.6	6.0	15	434	694	16	62.5	,	511.3		298	589	53.5		1227	22	25-6	47 436	30 570	37 1,368 37.0
988	12	832	5,331	444.3	6.4	252	1,178	98.2	4.6		344	580	15	59.3			38	236	452	41.1	113	973	35	28-20	45 441	37 755	68 2,796 41.1
	11 11	765 703	4,041 2,801	367.4 254.6	5.3 4.0	266 498	776 1,738	70.5 158.0	2.9 3.5	9	283 86	499 205	18 15	56.7 42.0	3,265 1,063	329.5 96.6	15 8	192 149	284 125	25.8 11.4	86	840	34 36	31-16 38-21	25 183 19 104	51 1183 40 820	71 2,716 39.7 78 2,975 38.1
1985	11	807	4,142	376.6	5.1	549	2,469	224.5	4.5	21	121	258	9	46.9	1,673	152.1	10	236	253	23.0	75	592	26	30-17	28 180	33 610	63 2,740 43.5
	11	829	3,657	332.5	4.4	591	2,144	194.9	3.6	14	115	238	18	48.3	1,513	137.5	12	204	238	21.6	58	455	37	39-19	25 175	31 504	66 2,530 38.3
	11	887 841	4,288	389.8	4.8	642	2,646	240.6	4.1	20 22	113 107	245 220	13 17	46.1	642	149.3	7 5	226 233	225 215	20.5	89	836	45 34	54-32	27 165 18 102	39 619 32 548	54 2,200 40.7
1982 1981	11	873	4,130 3,853	375.5 350.3	4.9	621	2,510 2,458	228.2	4.0 3.7	18	107	200	13	48.6 50.5	1,620	147.3	9	225	224	19.6 19.8	73	562 650	33	37-17 39-20	18 102 28 283	32 548 20 355	67 2,626 39.2 57 2,166 38.0
1980	11	836	3,784	344.0	4.5	624	2,426	220.6	3.9	19	91	212	17	42.9	1,358		6	214	201	19.7	61	601	49	47-32	31 332	22 366	61 2,167 35.5
	11	808	4,285	389.5	5.3	653	3,257	296.1	5.0	29	77	155	8	49.7	1,028	93.5	6	236	278	25.3	50	401	25	39-17	12 83	22 380	50 1,937 38.7
1978 1977	11 11	845 823	4,619 4,179	419.9 379 9	5.5 5.1	656 628	3,306 2,801	300.5 254.6	5.0 4.5	30 22	93 96	189 195	7 5	49.2 50.0	1,313 1,378	119.4 125.3	13 14	244 223	330 282	27.5 28.1	87 90	737 835	34 34	44-27 45-29	19 163 30 177	29 455 27 353	54 2,104 39.0 57 2,387 41.9
	11	853	4,555	414.1	5.3	669	2,968	269.8	4.4	28	90	184	19	48.9	1,587	144.3	13	230	313	28.5	75	716	29	43-19	25 127	25 338	58 2,259 39.0
	10	708	3,473	347.3	4.9	528	2,084	208.4	3.9	17	90	180	17	50.0	1,389	138.9	8	192	185	18.5	69	660	46	47-29	23 656	38 727	49 1,872 38.2
1974 1973	11 11	868 896	4,458 5,093	405.3 463.0	5.1 5.7	720 712	3,448 3,798	313.5 345.3	4.8 5.3	27 32	60 77	48 181	9 10	40.6 42.5	1,010 1,295	91.8 117.7	6 9	230 247	280 363	22.6 28.7	68	610 550	41 36	61-32 44-26	31 215 40 159	28 494 33 661	50 1,858 37.2 42 1,610 38.3
	11	826	4,418	401.6	5.3	573	2,761	251.0	4.8	26	77	181	10		1,657		17	217	325	29.5	01	433	28	30-17	38 444	39 812	58 2,231 39.5
	11	836	4,993	453.9	6.0	617	3,094	281.3	5.0	23	117	253	11			172.6		245	339	26.8	91		34	28-23	34 306	35 828	43 1,679 39.0
1970		790	4,393 5 136		5.6	542 583	2,624	238.5	4.9 5.4	26	105	248	18			160.8		209	307	27.9	70	262 750	40	43-22	33 273	38 654 40 785	65 2,657 40.9 46 1,874 40.7
	10 10	845 846	5,136 5,620		6.2 6.4	633	3,170 3,617	317.0 361.7	5.4	32 36	116 105	252 213	11 13	46.0 49.3	1,968 2,003	46.0 200.3	21 19	247 260	442 425	38.6 42.5	80 65	759 645	31 44	43-20 57-31	23 135 21 250	40 785 29 623	35 1,292 36.9
967	10	738	4,279	427.9	5.8	553	2,709	270.9	4.9	29	89	185	16	47.0	1,570	157.0	12	198	322	32.2	60	571	45	46-29	49 548	27 433	49 2,174 44.4
	10	678	4,372		6.4	439	2,420	242.0	5.5	21	112	239	21	46.8		195.2		198	335	33.5	58	575	39	35-18	30 479	24 502	45 1,836 40.8
1965 1964	10 9	618 504	2,653 2,156		4.2 4.2	391 362	1,071 1,229	107.1 136.5	2.7 3.3	8 7	108 65	227 142	11 16	47.5 45.7	927	158.2 103.0	8	130 111	159 115	15.9 12.8	49 55	515 448	30 34	34-19 25-18	30 229 17 150	34 667 29 613	75 3,047 42.0 44 1,666 37.9
963	10	594	2,565	256.5	4.3	387	1,247	124.7	3.1	12	110	207	11	54.5	1,318	131.8	8	135	149	14.9	62	577	25	30-14	25 308	38 998	48 1,642 34.2
962		529	2,177		4.2	424	1,251	102.9	3.4	13	67	145	8	48.8	926	93.9	8	108	198	19.8	48	482	20	25-12	33 408	30 695	65 2,330 34.2
961	10	596 652	2,242		3.8 4.2	404	1,273 1,872	127.3 187.2	3.2	12 14	89 75	192 166	15 14	46.4	969 839	96.9 83.9	5	120 151	144	14.4	29	283	33 41	25-18 43-27	31 335	32 811	64 2,483 38.8 40 1,552 38.8
959		633	2,592		4.1	454	1,577		3.5	11	92	179	1		1,015	101.5	6	153	105	10.5		375	16	23-15	21 141	28 636	51 1,856 36.4
_	9	635	2,905		4.6	447	1,730	193.8	3.9	17	88	198	16	52.4	1,175	130.0	8	156	209	23.2	58	517	25	23-9	31 336	35 741	39 1,198 31.0
957 956		622 611	2,444 2,874	244.4 287.4	3.9 4.7	492 514	1,749 2,145	174.9 214.5	3.6 4.2	18	51 40	130 93	11 10	41.5 40.9	695 729	69.5 72.9	4 7	132 148	113 185	11.3 18.5	54	452 532	34 21	35-23 28-11	23 230 27 312	27 513 21 99	55 1,861 33.8 45 1,792 39.7
955		602	2,853		4.7	480		207.7	4.3	16	51	112	13	43.4	776	77.6	9	148	176	17.6	31	JJL	32	38-19	19 305	30 545	35 1,327 37.9
954	10	571	2,622	262.2	4.6	447	1,905	190.5	4.3		53	124	9	42.7	717	71.7	4	141	125	12.5	43	411	41	45-32	29 261	36 777	48 1,566 32.6
	9	530 680	2,412 2,767		4.6 4.1	406	2,027 1 914	225.2 191.4	5.0		43 53	92 137	5 6	46.7 38.7	385 853	42.8 85.3	2 4	113 141	189 180	21.0 18.0			23 35	28-18 51-29	23 256	35 592	52 1,793 35.5 63 2,312 36.7
952 951	$\overline{}$	630	3,786		6.0	469	1,914 2,326	232.6	5.0		76	160	14	47.5	1,198	119.8	9	156	247	24.7			35	49-21			36 1,350 37.5
950		659	3,060	306.0	4.6	529	2,451	245.1	4.6	26	47	126	13	37.3	609	60.9	6	134	223	22.3	54	411	-	NA	25 249	33 613	50 1,350 34.5
_	10	632	2,981		4.7		1,845	184.5			75	176	19	42.6	1,136			121	229	22.9				NA			71 2,428 34.2
948	11 11	675 576	2,568 1,775		3.8 3.1		1,825 1,505	165.9 136.8			61 19	150 107	14 18	40.7 17.8	743 270	67.5 24.5		110 82	149 96	13.5 8.7				NA NA			66 2,402 36.4 105 3,801 36.2
		5,0		184.3	٥.,		1,447	144.7			22	88		25.0		39.6		82	140	14				NA NA			81 2,927 36.7

OPPONENT YEAR-BY-YEAR

Τ	Г			TOTAL	OFFENS	E			RUSH	ING]			PASSIN	G				SCOF	RING]				-	PUNTING	
					Yds./	Yds./			Yds./			_					Yds./		1st		Pts./		en		Fmbl	Pu			ckoff	_		
5	2020	G 8	Plays 552	Yds. 3,188	Game 398.5	Play 5.8	Att. 314	Yds. 1,340	Game 167.5		TD 12	C 130	238	3	.546	Yds. 1,848	Gm 231.0	TD 13.2	Dns 256	Pts. 166	GM 32.0	Pen 41	Yds. 360	TO	Lost 9-3	Ret 4	Yds. -5	Ret 11	Yds. 313	P 45	Yds. 1,946	Avg. 43.2
	2019	12	824	5,609	467.4	6.8		2,148	179.0		24	251	410	8	61.2	,	288.4	29	259	408	34.0	91	826	14	10-6	19	137	31	546	57	2235	39.2
-	2018	13	1,087	6,454	496.5	5.9		2,872	220.9	4.7	42	279	470	14	59.4		275.5	19	335	483	37.2	94	826	24	21-10	19	159	59	1,218	68	2,842	41.8
	2017 2016	12 12	944 866	5,066 4,155	422.2 319.6	5.4 4.8	471 447	1,775 1,302	147.9 100.2		19 16	295 235	473 419	15 7	62.4 56.1	3,291 2,853	263.0 219.5	10 19	274 213	286 305	23.8	79 74	637 632	21 18	16-6 23-11	9 13	48 34	36 43	767 991	61 91	2,487 3,753	40.8 41.2
	2015	14	980	5,370	383.6	5.5		1,524	108.9	3.2	16	278	500	21	55.6	3,846	274.7	20	253	290	20.7	96	768	35	21-14	16	35	68	1,389	86	3,603	41.9
	2014	13	915	4,464	343.4	4.9	503	2,130	143.3	3.7	18	230	412	19	55.8	2,601	200.1	15	268	268	20.6	104	981	30	25-11	22	99	52	1,117	69	2,805	40.7
	2013 2012	13 12	1,034 1,031	5,405 5,786	415.8 482.2	5.2 5.6		1,937 2,308	149.0 192.3	3.0 4.4	18 23	298 302	493 510	25 19	60.4 59.2	3,468 3,478	289.8	15 25	290 316	283 432	21.8 36.0	103	884 726	43 31	26-18 21-12	18 21	73 205	42 46	903 984	71 66	2,837 2,784	40.0 42.2
-	2011	14	1,045	5,324	208.7	6.2			171.6	4.2	18	258	469	21	55.0	2,922	208.7	19	279	314	22.4	88	729	31	24-10	11	110	88	1,878	90	3,818	42.4
	2010	12	896	5,194	432.8	5.8		2,505	208.8	4.8	28	219	370	13	59.2		224.1	21	275	386	32.2	64	557	21	18-8	13	160	63	1403	50	2,146	42.9
-	2009	14	1049 966	6,318 5,375	451.3 413.5	5.6		3,172 2,277	226.6 175.2		37 23	268 252	428 419	11	62.6	3,146	238.3	15 27	340 285	421	30.1	81 91	675 762	30 22	28-19	13 16	158 209	95 79	1986 1498	62	2,598	41.9
	2007	13	864	4,753	365.6	5.5		1,818	139.8		21	203	390	14	52.1	2,935		28	232	379	29.2	76	674	23	16-9	27	394	15	104	78	3,264	41.8
-	2006	14	883	4,920	351.4	5.6		2,008	143.4		18	232	404	12	57.4	2,912		21	253	329	23.5	77	617	25	22-13	25	281	60	1025	47	1,947	41.4
	2005	12 11	875 736	4,769 4,392	397.4 399.3	5.5 6.0		2,127 2,116	177.2 192.4	4.6 4.7	12 25	219 174	415 288	12 14	52.8 60.4	2,642 2,276	220.2	21 18	253 221	324 354	27.0 32.2	85 74	743 682	24 20	15-12 12-6	35 26	456 252	45 31	921 748	56 46	2,338 1,879	41.8 40.8
	2003	13	909	5,725	440.4	6.3		2,713	208.7		33	205	375	14	54.7	3,012		27	290	468	36.0	73	635	20	20-6	44	489	39	766	66	2,629	39.8
	2002	12	831	4,841	403.4	5.8	437	1,609	134.1	3.7	20	220	394	10	55.8	3,232	269.3	24	232	393	32.8	78	715	23	26-13	30	186	32	680	61	2,390	39.2
	2001	11 11	785 806	4,792 3,977	435.6 361.5	6.1 4.9		2,326 1,511	211.5 137.4		31 18	178 177	297 356	7 13	59.9 49.7	2,466 2,466		22 18	244 221	432 370	39.3 33.6	78 66	658 574	15 23	20-8 18-10	28 40	407 522	23 26	499 529	32 67	1,230 2,545	38.4 38.0
-	1999	11	747	3,510	319.1	4.7	418	1,200	109.1	2.9	8	154	329	16	46.8	2,310	210.0	18	196	211	19.0	87	789	28	20-12	23	261	35	761	63	2,541	40.3
	1998	11	738	4,050	368.2	5.5		1,564	142.2		19	171	302	8	56.6		226.0	22	223	317	28.8	87	738	15	20-7	33	286	35	663	71		36.8
	1997 1996	11	762 779	4,544 4,340	413.1 394.5	5.6	432	1,686	153.3 169.1	4.1	23 19	206 176	330 329	7 11	62.4 53.5	2,858 2,480	259.8 225.5	26 21	225	410 311	37.3 28.7	89	711 681	24 17	24-17 17-6	43 27	375 372	35 51	742 970	56 63	2,202	39.3 41.7
	1995	11	810	5,006	455.1	6.2		2,488	226.2		23	183	330	8	55.4	2,518		21	258	360	32.7	94	719	20	20-12	28	512	29	595	47	1,895	40.3
-	1994	11	864	4,959	450.4	5.7		2,799	254.0	4.9	32	181	291	3	62.2	2,160	196.4	19	288	402	36.5	82	690	11	19-8	30	344	23	521	49	1,740	35.5
	1993 1992	11 11	871 860	4,921 4,529	447.4 411.7	5.6 5.3	540	2,403	218.5 193.4	4.5 4.0	29 26	203 171	332 323	5 12	61.1 52.9	2,518 2,402	228.9	20 19	258 249	392 386	35.6 35.1	93	732 774	15 25	28-10 26-13	30 18	169 222	30 58	631 1105	60 65	2,236 2,478	37.3 38.1
	1991	11	875	4,503	409.4	5.1		1,806		3.5	24	172	352	15	48.9	2,697		21	230	344	31.3	101	797	23	19-8	28	200	43	797	70	2,642	37.7
	1990	11	966	5,285	480.5	5.5	504	1,901	172.8	3.8	20	245	462	21	53.0	3,384	307.6	18	277	303	27.5	81	660	38	31-17	20	160	68	1211	65	2,362	36.3
	1989 1988	11 12	871 938	3,481 3,456	316.5	4.0		1,651 1,500	150.1 136.4		11 16	158 161	368 393	32 17	42.9 41.0	1,830 1,956	166.4 189.9	7 8	199 211	150 195	13.6 17.7	87 83	751 700	52 45	36-20 41-28	17 34	172 195	92 79	1590 1299	90 98	3,544 4,028	39.4 41.1
-	1987	11	891	4,634	421.5	5.2	487	1,696	154.2		13	217	404	22	53.7	2,938	267.1	16	248	292	26.5	92	791	33	23-11	39	285	59	954	63	2,563	42.0
	1986	11	846	3,984	362.2	4.7	570	2,268	450.0		18	131	273	8	48.0	1,716		7	215	267	25.3	74	5.63	26	33-18	34	267	29	566	60		40.0
-	1985 1984	11	851 774	4,487 3,433	407.9 312.1	5.3 4.4		2,585 1,749	159.9 159.9		28 17	139 120	281	5 20	49.5 45.3	1,902 1,684	172.9 153.1	13	244 172	339 222	30.8	71	563 665	17 37	25-12 30-17	32	349 204	42	945	52 65	2,090	40.2
	1983	11	745	3,812		5.1		1,628	148.0		16	145	291	16	49.8		198.5	19	185	294	26.7	85	697	27	29-11	23	173	39	672	71	3,135	44.2
-	1982	11	774	3,586	326.0	4.6		1,903	173.0	3.7	19	126	256	12	49.2	1,683	153.0	12	183	262	23.8	68	566	25	22-13	27	163	40	813	72	3,056	42.4
	1981 1980	11 11	703 769	2,592 3,254	235.6 296.2	3.7 4.2		1,115 1,533	101.4 139.4	2.7 3.1	5 10	124 131	287 281	25 17	43.2 46.6	1,477 1,719	134.3 156.3	6 10	151 168	134 190	14.5 15.8	84	769 742	36 31	19-11 25-14	21 22	81 62	34	621 687	74 72	2,976 2,996	40.2 41.6
	1979	11	689	2,786	253.2	4.0		1,697	154.3	3.3	9	84	180	3	46.7	1,089	99.0	19	147	121	11.0	57	490	33	27-14	23	85	52	900	70	2,698	38.5
	1978	11	725	3,740	340.0	4.9	471	1,531	139.2	3.3	9	146	286	17	51.0	2,209	200.8	12	185	178	16.2	78	783	34	26-17	24	130	40	608	66	2,669	40.4
	1977 1976	11 11	807 725	3,666	326.96 333.3	4.5 5.1		1,697 1,752	154.3 160.2	3.9	22 12	146 130	294 273	10 29	49.7 47.6	1,899 1,904	172.6 173.1	10 9	202 171	259 217	25.6 13.4	76 61	697 608	27 42	34-17 29-13	36 21	306 136	28 38	546 543	63 66	2,608 2,635	41.4 39.9
-	1975	10	686	3,206	320.6	4.7		2,131	213.1	533	17	72	153	7	47.1	1,075	107.5	8	74	244	24.4	55	648	33	41-26	25	117	37	903	51	2,010	39.4
	1974	11	714	2,779 2,690	252.6 244.5	3.9		1,456 1,090	132.4	3.0	12 10	99 117	238 283	18 25	41.2 41.3	1,323	120.3 145.5	5 5	146 143	185 142	14.0 12.3	9	104 483	35 39	29-17	22 17	83 169	44 57	883 1350	79 71	3,056 2,719	38.7
	1973 1972	11	714 808	3,545	322.3	3.8 4.4	520	1,964	99.1	3.0	15	120	288	15	52.1	1,600 1,581	178.5	10	187	202	18.4	56 44	433	42	33-14 38-17	27	174	57	1164	68	2,719	38.3 40.7
	1971	11	748	2,935	266.8	3.9		1,504	136.7		12	120	258	25		1,431	130.1	9	179	199	15.5	53	443	41	39-16	20	246		1192	66	2,613	39.6
		11	829	2,954	268.5	3.5		1,551	141.0		7	120	253	20	17 15	.,	127.5	9	167	160	14.5	63	671	33	30-13	38	275		1019	76	2,859	38.2
	1969 1968	10 10	698 711	2,899 2,618	289.9 261.8	4.2 3.7	406 413	984 1,671	98.4 167.1		10 13	148 140	332 298	6 31	44.6 47.0	1,915 947	191.5 94.7	16 9	171 144	208 154	20.1 15.4	54 44	549 454	40 52	22-14 29-21	26 14	248 71	65 65	1290 1251	70 74	2,701 2,704	38.7 36.5
	1967	10	677	2,076	207.6	3.1	450	943	94.3	2.1	6	94	227	2	41.4	1,133	113.3	10	121	122	12.2	49	848	18	21-16	30	299	55	1153	86	3,401	37.5
	1966 1965	10 10	695 679	2,681	268.1 277.4	3.8 4.0	404	943 1,243	94.3 124.3	2.3	4 8	121 114	291 248	26 17	38.5 45.5	1,738 1,531		12 10	146 149	125 174	12.5 17.4	48 40	418 397	36 28	21-10 19-11	24 34	274 433	54 27	1018 517	67 72	2,665 2,995	39.8 41.6
	1964	9	561	2,398	266.4	4.2		1,443	160.3		16	72	179	11	40.2	855	95.0	4	121	174	19.3	61	519	15	11-4	14	170	28	568	49		35.3
	1963	10	608	2,942	294.2	4.6		1,995	199.5		21	80	162	11	49.4	947	94.7	7	173	208	20.8	54	464	23	27-12	19	177	32	579	44	1,683	38.2
	1962 1961	10 10	677 638	2,820 2,139	282.0 213.9	4.2 3.4	449	1,134 1,073	113.4 107.3	2.6	8 10	131 85	252 190	11 11	49.0 44.7	1,686 1,066		14 8	161 130	171 138	17.1 13.8	60	542	38 20	20-17 18-9	34	190	39	771	59 64	2,180	33.7 34.1
	1960	10	595	2,592		4.4	404	1,337	133.7	3.3	9	98	191	12	51.3	1,255		12	141	150	15.0	66	547	21	18-9	19	120	23	509	59	2,206	
	1959	10	642	2,981	298.1	4.6		1,869	186.9		19	77	170	10	45.3	1,081		5	165	170	17.0	61	595	24	27-14	24	244	26	565	43		40.2
	1958 1957	9	526 612	2,241	249.0 251.0	4.3		1,037	115.2 193.6		11 18	102 43	192 116	13	53.1 37.9	1,204 574	133.8 57.4	11	126 124	161 141	16.8	58 62	547 615	20	24-12 22-11	13 28	211 313	32 25	534 489	50 56	1,803 2,039	36.1 36.4
	1956	10	604		243.0	4.0		1,791	179.1		5	49	126	13	38.9	639	63.9	3	136	90	9.0	43	402	32	30-19	22	202	30	142	50		37.6
	1955	10	574	2,531	253.1	4.4	449	1,812	181.2		15	54	125	15	43.5	719	71.9	6	139	139	13.9	72	(22	27	24-12	24	391	30	544	42	1,464	34.9
	1954 1953	10	644 523	3,088 2.322	308.8 258.0	4.8 4.4		2,024 1,950	202.4 172.2		20 17	66 48	171 120	10 8	38.6 40.0	1,064 772	106.4 85.8	8 7	140 110	203 185	20.3	72	620	23 30	23-13 33-22	21	275	29	444	55 46	1,863	33.8 32.6
	1952	10	637	2,150	215.0	3.4	130	1,147	114.7	1.0	7	73	220	21	33.2	1,003	100.3	6	115	80	8.0			39	34-18					82		34.4
	1951	10	660	3,034	303.4	4.6		1,758	175.8		22	78	177	14	67.2	1,276	127.6	1	137	228	22.8			35	36-21					52		36.4
	1950 1949	10 10	678 616	3,035 2,444	303.5 244.4	4.5 4.0		772 1,302	77.2 130.2		13	85 84	202 207	15 17	42.1 40.6	1,263 1,142	126.3 114.2	13	103	190 169	19.0 16.9									55 80		35.3 38.9
	1948	11	533	2,117	192.5	4.0		1,536	.50.2			35	103	11	34.0	581	52.8		91	182	16.5									78		36.7
	1947	11	537			4.4		1,649	102.0			48	143	15	33.6	718	65.3		91	182	16.5									82		37.2
1	1946	10		2,169	216.9			1,020	102.0			81	182	14	44.5	1,149	114.9		100	142	14.2									80		35.8

2021 SEASON

2021 SEASON

196

NCAA RECORDS

NCAA INDIVIDUAL CHAMPIONS

Total 0	Offense		
2011	404.7	Case Keenum	
2009	416.4	Case Keenum	
2008	403.2	Case Keenum	
1992	342.6	Jimmy Klingler	
1990	474.6	David Klingler	
1989	423.7	André Ware	

Yards	per Rus	sh
2004	- 404	

2006	10.1	Anthony Alridge
1989	9.6	Chuck Weatherspoon

necep	LIONS		
1989	142	Manny Hazard	
1988	108	Jason Phillips	
1987	99	Jason Phillips	

Recentions ner Game

1992	9.4	Sherman Smith	
1991	9.6	Freddie Gilbert	
1990	7.8	Manny Hazard	

Points Responsible For per Game

2018	27.5	D'Eriq	King

Tackles for Loss

2000	2.45	Wayne Rogers
2011	2.14	Sammy Brown

Passes Defended per Game

2015	2.2	William Jackson, III

Interceptions

1962 Byron Beaver

interc	epuons p	er dame	
1990	0.73	Jerry Parks	
1989	1.09	Cornelius Price	
1976	0.91	Anthony Francis	

Scoring

1966 Ken Hebert

Field Goals per Game

Roman Anderson 2.0

Punt Return Average

Marcus Jones

NCAA TEAM

Total	Offense
2011	599.1
2009	563.4
1992	519.5
1990	586.8
1989	624.9
1968	562.0
1967	427.9
1966	437.2

Passing Offense

2011	450.1
2009	433.7
1992	407.1
1991	372.8
1990	473.9
1989	511.3

Rushing Offense

1968	361.7
1967	270.9

СПАМ	CHUIT	į
Scoring	g	
2011	49.3	
2009	42.2	
1990	46.5	
1989	53.6	
1968	42.5	

-	•	
1	967	44.4
Ц	70/	44.4

Puntina

Turnover Margin

41110	rei maigii
989	2.6
2013	1.9

Turnovers Gained 2013 43

Blocked Kicks 2019 6

Blocked Punts 2019 5

NCAA INDIVIDUAL RECORDS

HOUSTON FOOTBALL

Team with 300-Yard Receiver & 200-Yard Rusher

Game: Donnie Avery (346 rec.), Anthony Alridge (205 rush), vs. Rice (10/13/07)

Team with 5,000-Yard Passer, 1,000-Yard Rusher & 1,000-Yard Receiver

Season: Case Keenum (5,020 pass), Bryce Beall (1,247 rush), Tyron Carrier (1,029 rec.), 2008 Tied with four others

TOTAL OFFENSE

Most Plays Per Game

Season: 64.0, David Klingler (1990)

Most Yards

Half: 517 (1st), André Ware, vs. SMU (10/21/89) Consecutive Games: 1,310, David Klingler (578, vs. Eastern Washington, 11/17/90; 732 vs. Arizona State, 12/2/90) Season per Game: 474.6 (5,221 in 11), David Klingler (1990) Career: 20,114 (897 rush, 19,217 pass), Case Keenum (2007-11)

Most Seasons with 4,000+ Yards

3, Case Keenum (2008-11) Tied with seven others

Most Games with 300+ Yards

40, Case Keenum (2007-11)

Most Games with 400+ Yards

Career: 21, Case Keenum (2007-11) Tied with Graham Harrell, Texas Tech (2006-08)

Most Yards Gained against One Opponent

1,985, Case Keenum, vs. UTEP (2007-11)

Most Yards Gained against One Opponent

Career per Game (min. 4 games): 397.0, Case Keenum, vs. UTEP (2007-11)

Most Points Responsible For

Game: 66, David Klingler, vs. Eastern Washington (11/17/9		
Season per Game: 5.0 (55 in 11), David Klingle		
Career:	1,078, Case Keenum (2007-11)	
	23 rush TDs, 155 pass TDs, 5 2-pt PATs	

Most Touchdowns Responsible For

Game: 11, David Klingler, vs. E	astern Washington (11/17/90)
Season per Game:	5.00 (55 in 11) (1990)
Career:	178, Case Keenum (2007-11)

Gaining 400 Yards Passing and 100 Yards Rushing

D'Eriq King (419-132), vs. USF (10/27/18); Game: Kevin Kolb (434-144), vs. TCU (10/25/03) Tied with 10 others Houston is only school with two QBs in list

Gaining 1,000 Yards Rushing and 2,000 Yards Passing

Greg Ward Jr. (1,108 rush; 2,828 pass), 2015 Season: Tied with 34 others

Quarterback Gaining 2,000 Yards Rushing and 4,000 Yards Passing

Greg Ward Jr. (2,375 rush; 8,705 pass), 2013-16 Tied with 46 others

Scoring 200 Points and Passing for 200 Points

Season: Greg Ward Jr. (246 score; 312 pass), 2013-16 Tied with 22 others

RUSHING

Highest Average Gain per Rush (min. 100 rushes)

9.6 (119-1,146), Chuck Weatherspoon (1989)

PASSING

Most Yards

Half: 517 (1st), André Ware, vs. SMU (10/21/89) **Consecutive Games:** 1,288, David Klingler (572, vs. Eastern Washington, 11/17/90; 716 vs. Arizona State, 12/2/90)

Three Consecutive Games: 1,798, David Klingler, (572 vs. Eastern Washington, 11/17/90;

(716 vs. Arizona State, 12/2/90; 510 vs. Louisiana Tech, 8/31/91) 5,140, David Klingler (1990) Season (11 games): Career: 19,217 Case Keenum (2007-11)

Most Yards per Game

467.3 (5,140- in 11), David Klingler (1990) Season:

Most Yards Gained against One Opponent

1,882, Case Keenum, vs. UTEP (2007-11)

Most Yards Gained against One Opponent

Career per Game (min. 4 games): 376.4, Case Keenum, vs. UTEP (2007-11)

Most Completions

Career: 1,546, Case Keenum (2007-11)

Completion Percentage (min. 30 comps.)

93.9 (31-33), Kyle Allen, vs. Rice (9/16/17)) Game:

Most Seasons with 5,000+ Yards

3, Case Keenum (2007-11)

Most 300-Yard Games

Season: 14, Case Keenum (2011); Tied with Paul Smith, Tulsa (2007) 39, Case Keenum (2007-11) Career:

Most Consecutive Games with 300+ Yards

Season: 14, Case Keenum (2011, 2009) Tied with Paul Smiith, Tulsa (2007)

Two Players, Same Team, Each Passing for 250+ Yards

Game: Andre Ware (517), David Klingler (254), vs. SMU(10/21/89)

Tied with two others



NCAA RECORDS

Most Pass Attempts per Game

Season: 58.5, David Klingler (1990)

Most Pass Attempts Without An Interception

77, David Piland vs. Louisiana Tech (9/8/12) Game:

Most Touchdown Passes

Quarter: 6 (2nd), David Klingler, vs. Louisiana Tech (8/31/91) Game: 11, David Klingler, vs. Eastern Washington (11/17/90) 4.9 (54 in 11) David Klingler (1990) Season per Game:

155, Case Keenum (2007-11) Career:

Longest Pass Play

Game: 99 vards (TD), Bo Burris to Warren McVea, vs. Washington State (9/23/66);

99 yards, Terry Peel to Robert Ford, vs. Syracuse (9/19/70); 99 yards, Terry Peel to Robert Ford, vs. San Diego State (10/14/72)

RECEIVING

Receptions per Game

Career: 10.5 (220-21), Manny Hazard (1989-90)

Consecutive Games with 2+ Receptions

53, Tyron Carrier (2008-11)

Three Players Gaining 1,000 Yards

James Cleveland (1,214), Tyron Carrier (1,209), Season: Patrick Edwards (1,021) (2009);

tied with five others

Two Players Ranked Nos. 1-2 in Final Rankings

Season: Jason Phillips (9.8 rpg), James Dixon (9.3 rpg) (1988)

Most 50+ Yard Touchdown Receptions

Season: 8 (87, 50, 75, 80, 79, 67, 61, 60), Elmo Wright (1968) tied with two others

KICKING

Most Points Scored per Game Kicking

Career: 9.6 (423 in 44), Roman Anderson (1988-91)

(70 FGs, 213 PATs, 423 in 44 games)

Most PATs Attempted

Game: 14, Terry Leiweke, vs. Tulsa (11/23/68)

Most PATs Made

Game: 13, Terry Leiweke, vs. Tulsa (11/23/68)

Tied with Derek Mahoney, Fresno State (1991)

FIELD GOALS

Most Field Goals Made by a Freshman

6, Matt Hogan, vs. UAB (10/13/12);

Tied with four others

KICK RETURNS

Most Kickoff Return Touchdowns

Career: 7, Tyron Carrier (2008-11); Tied with two others **RUN BACKS**

Most Touchdowns Scored on Runbacks

3, Johnny Jackson, vs. Texas (11/07/87)

Tied with Antonio Perkins, Oklahoma State (Sept. 20, 2003)

TACKLES FOR LOSS

Most Tackles for Loss

Career per Game: 1.92 (50.0 in 26), Sammy Brown(2010-11)

INTERCEPTIONS

Most Passes Intercepted

Game: 5, Byron Beaver, vs. Baylor (9/22/62)

tied with three others

Most Touchdowns on Interception Returns

3, Johnny Jackson, vs. Texas (11/07/87)

(31, 53, 97 yards)

Longest Interception Return

Game: 100 yards (TD), Frank Ditta, vs. San Jose State (10/2/71)

NCAA TEAM RECORDS SINGLE-GAME

TOTAL OFFENSE

Most Plays (Both Teams):

209, Houston (115) vs. Louisiana Tech (94) (9/8/12)

Most First Downs (Both Teams):

78, Houston, 40 vs. Louisiana Tech, 38 (9/8/12)

Most Yards: 1,021, vs. SMU (10/21/89)

11.9, vs. SMU (10/21/89) Highest Average Gain per Play (min. 75):

PASSING

Most Passes Attempted (Both Teams):

135, Houston (56) vs. TCU (79) (11/03/90)

Most Passes Attempted without an Interception:

71, vs. UTEP(10/3/09) tied with Eastern Michigan (2008)

Most Passes Attempted without an Interception (Both Teams):

129, Houston (77) vs. Louisiana Tech (52) (9/8/12)

Most Passes Completed (Both Teams):

87, Houston (53) vs. Louisiana Tech (34) (9/8/12)

771, vs. SMU (10/21/89) **Most Yards Passing:**

Most Touchdown Passes: 11, vs. Eastern Washington (11/17/90)

Most Touchdown Passes vs. Major College Opponent:

10, vs. SMU (10/21/89); tied with San Diego State (1969)

SCORING

Most Points in a Quarter: 49 (4th), vs. Tulsa (11/23/68);

tied with two others

Most Points in a Half: 76 (2nd), vs. Tulsa (11/23/68)

Most Points vs. Major College Opponent:

100, vs. Tulsa (11/23/68) Most Extra Points Made: 13, vs. Tulsa (11/23/68)

tied with two others

Most Defensive Touchdowns: 4, vs. Texas (11/7/87);

tied with three others

RUSHING

Fewest Rushes: 5, vs. Texas Tech (11/25/89)

DEFENSE

0, vs. Air Force (9/13/08); **Fewest Completions:**

tied with many teams

INTERCEPTIONS

Most Touchdowns on Interception Returns: 4, vs. Texas (11/7/87)

PUNTING

Fewest Punts by Losing Team: 0, vs. Navy (11/13/09);

tied with many teams

SINGLE SEASON TOTAL OFFENSE

Yards per Game: 624.9 (6,874-11), (1989)

Averaging 300 Yards Rushing & 200 Yards Passing per Game:

361.7 (rush), 200.3 (pass) (1968);

tied with two others

PASSING

Most Yards Passing: 6,301 (2011)

511.3 (5,624 yds.-11 gms.) (1989) Most Yards per Game:

Highest Avg. Gain per Comp. (min. 100 comps.):

19.1 (105 comp. - 2,003 yds) (1968) Most Touchdown Passes per Game: 5.0 (55 TD – 11 gms.) (1989)

SCORING

Points Scored (11-game Season): 589 (1989)

Most Points in Consecutive Games:

(77 vs. Idaho, 11/16/68; 100 vs. Tulsa, 11/23/68)

KICK RETURNS

Most Touchdowns Scored: 5 (2009);

tied with Tulsa (2004)





MISCELLANEOUS RECORDS

HOMECOMING GAMES 37-33-5			
11/16/46	North Texas	L	3-7
11/22/47	Texas State	L	0-2
11/6/48	Stephen F. Austin	L	13-21
10/22/49	Hardin-Simmons	T	27-27
11/18/50	William & Mary	W	36-18
9/22/51	Baylor	L	0-19
10/11/52	Tulsa	W	33-7
12/5/53	Tennessee	W	33-19
11/27/54	Arkansas	L	0-19
11/19/55	Villanova	W	26-14
10/13/56	Texas A&M	T	14-14
10/26/57	Auburn	L	7-48
11/1/58	Tulsa	L	20-25
10/24/59	North Texas	L	6-7
11/5/60	Cincinnati	W	14-0
10/28/61	Alabama	L	0-14
11/10/62	Tulsa	W	35-31
10/5/63	Mississippi	L	6-20
11/7/64	Florida State	T	13-13
11/6/65	Mississippi	W	17-3
11/5/66	Tulsa	W	73-14
11/4/67	Georgia	W	15-14
11/23/68	Tulsa	W	100-6
10/25/69	Mississippi	W	25-11
10/24/70	Alabama	L	21-30
10/30/71	Florida State	W	14-7
11/11/72	Colorado State	W	48-13
11/3/73	Florida State	W	34-7
11/16/74	Memphis	W	13-10
9/27/75	SMU	L	16-26
10/30/76	TCU	W	49-21
10/15/77	SMU	L	23-37
10/28/78	Arkansas	W	20-9
10/20/79	SMU	W	37-10
10/25/80	Arkansas	W	24-17
10/17/81	SMU	L	22-38
10/23/82	Arkansas	L	3-38
11/5/83	Texas	L	3-9
10/27/84	Arkansas	L	3-17
10/19/85	SMU	L	13-37
10/25/86	Arkansas	L	13-30
11/21/87	Texas Tech	T	10-10
10/29/88	TCU	W	40-12
10/21/89	SMU	W	95-21
11/3/90	TCU	W	56-35
10/19/91	SMU	W	49-20
10/31/92	TCU	W	49-46
10/16/93	SMU	Ţ	28-28
10/8/94	Texas A&M	L	7-38
11/11/95	Texas	L W (OT)	20-52
11/9/96	Southern Miss	W (0T)	56-49
11/8/97	East Carolina	L	27-28
11/7/98	Southern Miss	L	15-21
11/9/99	Cincinnati	W	23-20
10/28/00	Southern Miss	L	3-6
10/20/01	Cincinnati East Carolina	L (20T)	29-28
11/9/02		L (30T)	48-54
11/8/03	Southern Miss East Carolina	L W	10-31
11/6/04		W	34-24
11/13/05 11/4/06	Southern Miss Tulsa	W	27-24 27-10
11/4/06	Marshall	W	
	Tulane	W	35-28 42-14
11/8/08 10/24/09	SMU	W	38-15
	Tulsa	L VV	
11/13/10 10/22/11	Marshall	W	25-28 63-28
11/10/12	Tulsa	L	7-41
10/19/13	BYU	L	7-41 46-47
11/8/14	Tulane	Ĺ	24-31
11/8/14	Cincinnati	W	33-30
11/1/13	Tulano	VV \//	33-30 30 10

SEASON OPENERS

40	-33	5-Z			
Α.	40	47	3	M. 4	

40-33-2					
	16 • A: 10-17-2				
9/21/46	Louisiana-Lafayette	L W	7-13		
9/20/47 9/18/48	Centenary Texas A&I	W	19-7 14-0		
9/17/49	William & Mary	L	13-14		
9/23/50	St. Bonaventure	Ĺ	14-29		
9/22/51	Baylor	L	0-19		
9/20/52	Texas A&M	ŗ	13-21		
9/26/53	at Texas A&M	T L	14-14		
9/18/54 9/17/55	at Baylor Montana	W	13-53 54-12		
9/29/56	Mississippi State	W	18-7		
9/21/57	Miami (Fla.)	W	7-0		
9/27/58	Texas A&M	W	39-14		
9/19/59 9/17/60	Mississippi Mississippi	L	0-16 0-42		
9/23/61	at Texas A&M	Ť	7-7		
9/22/62	Baylor	w	19-0		
9/21/63	Auburn	L	14-21		
9/12/64	Trinity	W	34-7		
9/11/65	Tulsa	L W	0-14		
9/17/66 9/15/67	at Florida State Florida State	W	21-13 33-13		
9/14/68	Tulane	W	54-7		
9/20/69	at Florida	L	34-59		
9/19/70	Syracuse	W	42-15		
9/11/71	at Rice	W	23-21		
9/9/72 9/15/73	at Rice	W	13-14 24-6		
9/7/74	at Arizona State	L	9-30		
9/6/75	Lamar	W	20-3		
9/11/76	* at Baylor	W	23-5		
9/12/77	UCLA	W	17-13		
9/16/78 9/8/79	at Memphis at UCLA	L W	3-17 24-16		
9/13/80	at Arizona State	Ľ	13-29		
9/5/81	New Mexico	W	21-10		
9/11/82	at Miami (Fla.)	L	31-12		
9/1/83	at Rice	W	45-14		
9/15/84 9/7/85	Miami (Ohio) at Tulsa	W	30-17 24-31		
9/6/86	at Arizona	Ĺ	3-37		
9/12/87	Oklahoma State	Ĺ	0-35		
9/10/88	at Louisiana Tech	W	60-0		
9/2/89	at UNLV	W	69-0		
9/8/90 8/31/91	UNLV Louisiana Tech	W	37-9 73-3		
9/5/92	at Tulsa	L	25-28		
9/4/93	USC	Ĺ	7-49		
9/1/94	Kansas	L	13-35		
9/2/95	at Florida	L	21-45		
8/31/96 8/30/97	at Alabama	W	43-25 17-42		
9/5/98	at California	Ĺ	10-14		
9/4/99	Rice	w	28-3		
9/2/00	at Rice	L (0T)	27-30		
9/1/01	Rice	L	21-14		
8/31/02	at Rice	W	24-10 48-14		
8/30/03 9/5/04	vs. Rice (Reliant)	L	7-10		
9/1/05	Oregon (Reliant)	Ĺ	24-38		
9/2/06	at Rice	W	31-30		
9/1/07	at Oregon	L	27-48		
8/30/08	Southern	W	55-3		
9/5/09 9/4/10	Northwestern Texas State	W	55-7 68-28		
9/3/11	UCLA	W	38-34		
9/1/12	Texas State	L	13-30		
8/30/13	Southern	W	62-13		
8/29/14	UTSA Toppossoo Tosh	L W	7-27		
9/5/15 9/3/16	Tennessee Tech vs. #3/3 Oklahoma (1)	W	52-24 33-23		
9/9/17	at Arizona	W	19-16		
9/1/18	at Rice	W	45-27		
9/1/19	at Oklahoma	L	31-49		
10/8/20	* Tulane	W House	49-31		
1 – Advocare Texas Kickoff (NRG Stadium, Houston) Home games listed in bold * – conference game					

Home games listed in **bold** * - conference game

HAME ADENEDS

HOME OPENERS				
	45-30			
9/21/46	Louisiana-Lafayette	L	7-13	
9/20/47	Centenary	W	19-7	
9/18/48 9/17/49	Texas A&I William & Mary	L	14-0 13-14	
9/23/50	St. Bonaventure	Ĺ	14-29	
9/22/51	#9 Baylor	L	0-19	
9/20/52	Texas A&M	L	13-21	
10/17/53 10/9/54	Oklahoma State Texas A&M	L W	7-14 10-7	
9/17/55	Montana	W	54-12	
9/29/56	Mississippi State	W	18-7	
9/21/57	#14 Miami (Fla.)	W	7-0	
9/27/58 9/19/59	Texas A&M #8 Mississippi	W L	39-14 0-16	
9/17/60	#2 Mississippi	Ĺ	0-10	
9/30/61	Mississippi State	L	7-10	
9/22/62	Baylor	W	19-0	
9/21/63 9/12/64	Auburn Trinity	L W	14-21 34-7	
9/11/65	Tulsa	L	0-14	
9/23/66	Washington State	W	21-7	
9/15/67	Florida State	W	33-13	
9/14/68	Tulane	W	54-7	
10/4/69 9/19/70	Mississippi State Svracuse	W	74-0 42-15	
10/2/71	San Jose State	W	34-20	
9/16/72	Arizona State	L	28-33	
9/15/73	Rice	W	24-6	
9/21/74 9/6/75	Miami (Fla.) Lamar	L W	3-20 20-3	
9/25/76	* #9 Texas A&M	W	21-10	
9/12/77	UCLA	W	17-13	
9/23/78	Utah	W	42-25	
9/15/79 9/20/80	Florida Miami (Fla.)	W L	14-10 7-14	
9/5/81	New Mexico	W	21-10	
9/18/82	Arizona State	Ĺ	10-24	
9/10/83	Miami (Fla.)	L	7-29	
9/15/84 9/21/85	Miami (Ohio) Washington	W L	30-17 12-29	
9/27/86	Tulsa	Ĺ	14-24	
9/12/87	Oklahoma State	Ĺ	0-35	
10/8/88	* Texas A&M	L	16-30	
9/30/89 9/8/90	Temple UNLV	W	65-7 37-9	
8/31/91	Louisiana Tech	W	73-3	
9/19/92	Illinois	W	31-13	
9/11/93	Tulsa	L	24-38	
9/1/94 9/9/95	Kansas Louisiana Tech	L	13-35 7-19	
8/31/96	Sam Houston State	W	43-25	
9/6/97	California	L	3-35	
9/12/98	Minnesota	L	7-14	
9/4/99 9/16/00	Rice Army	W	28-3 31-30	
9/1/01	Rice	L	14-21	
9/7/02	Tulane	Ĺ	13-34	
8/30/03	Rice	W	48-14	
9/18/04	Army	W	35-21	
9/1/05 9/9/06	Oregon * Tulane	W	24-38 45-7	
9/22/07	Colorado State	W	38-27	
8/30/08	Southern	W	55-3	
9/5/09	Northwestern State	W	55-7	
9/4/10 9/3/11	Texas State UCLA	W	68-28 38-34	
9/1/12	Texas State	L	13-30	
8/30/13	Southern	W	62-13	
8/29/14	UTSA Tannassaa Tash	L W	7-27	
9/5/15 9/10/16	Tennessee Tech Lamar	W	52-24 42-0	
9/16/17	Rice	W	38-3	
9/8/18	Arizona	W	45-18	
9/7/19	Prairie View A&M	W	37-17	

9/7/19

10/8/20

Prairie View A&M

* – conference game

* Tulane

W 37-17

49-31

ROAD OPENERS

ROAD OPENERS				
- <u></u>	24-47-3			
9/27/46	at West Texas State	W	14-12	
10/11/47 9/25/48	at Texas A&I at UTEP	L L	0-13 7-35	
10/8/49	at Louisiana-Lafayette		28-7	
9/30/50	at Baylor	L	7-34	
9/28/51	at Detroit	W	33-7	
9/27/52	at Arkansas at Texas A&M	W T	17-7 14-14	
9/26/53 9/18/54	at Baylor	Ĺ	3-53	
10/1/55	at Texas A&M	L	3-21	
10/6/56	at Ole Miss	L	0-14	
9/28/57	at Baylor at Cincinnati	L W	6-14	
10/4/58 10/10/59	at Texas A&M	L VV	34-13 6-28	
9/24/60	at Mississippi State	W	14-10	
9/23/61	at Texas A&M	Ţ	7-7	
9/22/62	at Mississippi	L	7-40	
9/28/63 9/19/64	at Baylor at Auburn	<u>L</u>	0-27 0-30	
10/9/65	at Texas A&M	Ĺ	7-10	
10/22/66	at Mississippi	L	6-27	
9/23/67	at Michigan State	W	37-7	
9/21/68 9/20/69	at Texas at Florida	T L	20-20 34-59	
9/26/70	at Oklahoma State	Ĺ	17-26	
9/11/71	at Rice	W	23-21	
9/9/72	at Rice	L	13-14	
9/29/73 9/7/74	at Memphis at Arizona State	W L	35-21 9-30	
10/11/75	at North Texas	Ĺ	0-28	
9/11/76	at Baylor	W	23-5	
9/17/77	at Penn State	L	14-31	
9/16/78 9/8/79	at Memphis at UCLA	L W	3-17 24-16	
9/13/80	at Arizona State	Ľ	13-29	
9/19/81	at Miami (Fla.)	L	7-12	
9/11/82	at Miami (Fla.)	L	12-31	
9/1/83 9/22/84	at Rice at Washington	W L	45-14 7-35	
9/7/85	at Tulsa	L	24-31	
9/6/86	at Arizona	L	3-37	
10/10/87	at Texas A&M	L	17-22	
9/10/88 9/2/89	at Louisiana Tech at UNLV	W	60-0 69-0	
9/13/90	at Texas Tech	W	51-35	
9/12/91	at Miami (Fla.)	L	10-40	
9/5/92	at Tulsa	L	25-28	
9/4/93 9/10/94	at USC at Louisiana Tech	L	7-49 7-32	
9/2/95	at Florida	Ĺ	21-45	
9/7/96	at LSU	L	34-35	
8/30/97	at Alabama	L L	17-42	
9/5/98 9/11/99	at California at Alabama	L	10-14 10-37	
9/2/00	at Rice	L (0T)	27-30	
10/6/01	at Army	L	14-28	
8/31/02	at Rice	W	24-10	
9/6/03 9/5/04	at Michigan at Rice	L L	3-50 7-10	
9/16/05	at UTEP	L (20T)	41-44	
9/2/06	at Rice	W	31-30	
9/1/07	at Oregon	L L	27-48	
9/6/08 9/12/09	at Oklahoma State at #5/6 Oklahoma State		37-56 45-35	
9/18/10	at UCLA	L	13-31	
9/10/11	at North Texas	W	48-23	
9/15/12	at UCLA	L	6-37	
9/7/13 9/11/14	*at Temple at BYU	W L	22-13 25-33	
9/12/15	at Louisville	W	34-31	
9/15/16	at Cincinnati	W	40-16	
9/16/17	at Arizona	W	19-16	
9/1/18 9/1/19	at Rice at Oklahoma	W L	45-27 31-49	
10/24/20	* at Navy	W	37-21	
-	* (

 * – conference game

11/12/16

11/4/17

11/10/18

11/16/19

11/14/20

Tulane

Memphis

ECU

W

30-18

52-27

49-59

27-45

56-21

MISCELLANEOUS RECORDS

CONFERENCE OPENERS

39-18-1

H: 14-6	• A:	25-1	12-1
---------	------	------	------

Lone Star Conference (1-2)						
10/19/46	at East Texas State	L	14-20			
10/18/47	East Texas State	L	33-7			
10/16/48	at East Texas State 7	W	18-7			

Gulf Coast Conference (0-1)

10/29/49	at Midwestern State	L	21-33

Missouri Valley Conference (9-0) 9/22/51 at Detroit W

10/3/59	Cincinnati	W	13-12
10/4/58	at Cincinnati	W	34-13
10/5/57	at Cincinnati	W	7-0
10/20/56	at Oklahoma State	W	13-0
10/7/55	at Detroit	W	7-0
10/16/54	at Oklahoma State	W	14-7
10/9/53	at Detroit	W	25-19
10/4/52	at Oklahoma State	W	10-7
9/22/51	at Detroit	W	33-7
	tuncy conference		,

Southwest Conference (11-8-1)

9/11/76	at Baylor	W	23-5
10/1/77	Baylor	W	28-24
10/7/78	at Baylor	W	20-18
10/6/79	Baylor	W	13-10
10/4/80	at Baylor	L	12-24
10/3/81	Baylor	W	24-3
10/2/82	at Baylor	T	21-21
9/1/83	at Rice	W	45-14
10/6/84	at Baylor	W	27-17
10/5/85	Baylor	L	21-24
10/4/86	at Baylor	L	13-27
10/3/87	Baylor	L	18-30
10/1/88	at Baylor	W	27-24
10/7/89	Baylor	W	66-10
9/13/90	at Texas Tech	W	51-35
10/5/91	Baylor	L	21-38
10/17/92	at Baylor	L	23-29
10/2/93	Baylor	W	24-3
10/8/94	Texas A&M	L	7-38

Conference USA (12-5)

10/12/96	Memphis	W	37-20
10/18/97	Cincinnati	W (20	Г)41-38
10/3/98	Memphis	W	35-14
9/25/99	at UAB	L	10-29
9/16/00	Army	W	31-30
9/29/01	TCU	L	17-34
9/7/02	Tulane	L	13-34
9/30/03	at East Carolina	W	27-13
9/18/04	Army	W	35-31
9/16/05	at UTEP	L (20	T) 41-44
9/2/06	at Rice	W	31-30
9/15/07	at Tulane	W	34-10
9/27/08	at East Carolina	W	41-24
10/3/09	at UTEP	L	41-58
9/10/10	UTEP	W	54-24
9/29/11	at UTEP	W	49-42
9/29/12	at Rice	W	35-14

American Athletic Conference (6-2)

71111-011-00			~ -,
9/7/13	at Temple	W	22-13
10/2/14	UCF	L	12-17
10/3/15	at Tulsa	W	38-24
9/15/16	at Cincinnati	W	40-16
9/30/17	at Temple	W	20-13
10/4/18	Tulsa	W	41-26
9/19/19	at Tulane	L	31-38
10/8/20	Tulane	W	49-31

Home games listed in bold

CONFERENCE ROAD OPENERS

33-24-1

Lone Star Conference (1-2)					
10/19/46	at East Texas State	L	14-20		
11/8/47	at Stephen F. Austin	L	14-25		
10/16/48	at East Texas State	W	18-7		

Gulf Coast Conference (0-1)

10/29/49 at Midwestern State L

Missouri Valley Conference (9-0)

9/22/51	at Detroit	W	33-7
10/4/52	at Oklahoma State	W	10-7
10/9/53	at Detroit	W	25-19
10/16/54	at Oklahoma State	W	14-7
10/7/55	at Detroit	W	7-0
10/20/56	at Oklahoma State	W	13-0
10/5/57	at Cincinnati	W	7-0
10/4/58	at Cincinnati	W	34-13
10/31/59	at Tulsa	W	22-13

Southwest Conference (8-11-1)

Journing	or connecting	: (0-11-1	,
9/11/76	at Baylor	W	23-5
10/22/77	at Arkansas	L	0-34
10/7/78	at Baylor	W	20-18
10/13/79	at Texas A&M	W	17-14
10/4/80	at Baylor	L	12-24
10/10/81	at Texas A&M	L	6-7
10/2/82	at Baylor	T	21-21
9/1/83	at Rice	W	45-14
10/6/84	at Baylor	W	27-17
10/12/85	at Texas A&M	L	16-43
10/4/86	at Baylor	L	13-27
10/10/87	at Texas A&M	L	17-22
10/1/88	at Baylor	W	27-24
10/14/89	at Texas A&M	L	13-17
9/13/90	at Texas Tech	W	51-35
10/12/91	at Arkansas	L	17-29
10/17/92	at Baylor	L	23-29
10/9/93	at Texas A&M	L	10-34
10/15/94	at SMU	W	33-39
10/7/95	at TCU	L	21-31

Conference USA (8-9)

10/19/96	at Cincinnati	L	20-31
10/25/97	at Louisville	W	36-22
10/31/98	at East Carolina	W	34-31
9/25/99	at UAB	L	10-29
10/7/00	at Cincinnati	L	31-48
10/6/01	at Army	L	14-28
10/5/02	at TCU	L	17-34
9/30/03	at East Carolina	W	13-27
10/2/04	at Memphis	L	14-41
9/16/05	at UTEP	L (20T)	41-44
9/2/06	at Rice	W	31-30
9/15/07	at Tulane	W	34-10
9/27/08	at East Carolina	W	41-24
10/3/09	at UTEP	L	41-58
10/16/10	at Rice	L	31-34
9/29/11	at UTEP	W	49-42
9/29/12	at Rice	W	35-14

American Athletic Conference (7-1)

9/7/13	at Temple	W	22-13
10/11/14	at Memphis	W	28-24
10/3/15	at Tulsa	W	38-24
9/15/16	at Cincinnati	W	40-16
9/30/17	at Temple	W	20-13
10/13/18	at ECU	W	42-20
9/19/19	at Tulane	L	31-38
10/24/20	at Navy	W	37-21

REGULAR-SEASON FINALES

	46-28-1		
	* Sam Houston State		
11/28/46 11/27/47	* at Sam Houston State		28-6 0-23
11/25/48	* Sam Houston State	W	22-13
11/24/49	at Saint Louis	W	35-0
12/2/50 11/30/51	Tulsa at North Texas	L W	21-28 20-14
12/6/52	Wyoming	W	20-0
12/5/53	Tennessee	W	33-19
12/4/54 12/3/55	* Detroit Wyoming	W	19-7 26-14
12/1/56	* Detroit	W	39-7
11/23/57	* at Tulsa	W	13-7
11/29/58	Texas Tech	W	22-17
11/26/59 11/26/60	Washington State Tulsa	Ĺ	18-32 16-26
12/2/61	Oregon State	W	23-12
12/1/62	Cincinnati	W	42-14
12/14/63 11/28/64	Louisville Cincinnati	W L	21-7 6-20
11/20/65	at Florida State	Ī	16-16
12/3/66	Utah	W	34-14
11/25/67	at Tulsa	L	13-22
11/29/68 11/29/69	at Florida State Florida State	L W	20-40 41-13
12/5/70	at Miami (Fla.)	W	36-3
11/27/71	Utah	W	42-16
11/25/72	Cincinnati Tulsa	W	49-0
12/1/73 11/30/74	at Tulsa	L	35-16 14-30
11/29/75	Tulsa	W	42-30
12/4/76	Miami (Fla.)	W	21-16
12/3/77 12/2/78	* at Texas A&M * Rice	L W	7-27 49-25
12/1/79	* at Rice	W	63-0
11/29/80	* Rice	L	7-35
11/28/81	* at Rice	W	40-3
11/27/82 11/26/83	* Rice * vs. SMU	W L	28-21 23-34
12/1/84	* Rice	w	38-26
11/30/85	* at Rice	W	24-20
11/29/86 11/28/87	* Rice * at Rice	L W	13-14 45-21
11/26/88	* Rice	W	45-14
12/2/89	* at Rice	W	64-0
12/1/90	vs. Arizona State	W L	62-45 46-52
11/30/91 11/28/92	* Texas Tech * Rice	W	61-34
11/28/93	* at Rice	Ĺ	7-37
11/26/94	* Rice	L	13-31
12/2/95 11/16/96	* at Rice * Louisville	W	18-17 38-7
11/10/90	* Tulane	L	10-44
11/21/98	* at Tulane	Ĺ	20-48
11/20/99	* at Army	W	26-14
11/18/00 12/1/01	* Louisville at Georgia	L L	13-32 7-35
11/30/02	* Louisville	W	27-10
11/29/03	* UAB	W	56-28
11/20/04 11/26/05	* Louisville * Rice	L W	27-65 35-18
11/18/06	* at Memphis	W (OT	
11/24/07	Texas Southern	W	59-6
11/29/08	* at Rice	W	42-56
11/28/09 11/27/10	* Rice at Texas Tech	L	73-14 20-35
11/25/11	* at Tulsa	W	48-16
11/24/12	* Tulane	W	40-17
11/29/13 12/6/14	* SMU * at Cincinnati	W L	34-0 31-37
11/27/15	* Navy	W	52-31
11/25/16	* at Memphis	L	44-48
11/24/17	* Navy	W	24-14
11/23/18 11/30/19	* at Memphis * Navy	L L	31-52 41-56
12/12/20	* at Memphis	Ĺ	27-30
Home a		ence aai	ne

Home games listed in **bold** *- conference game

	54-20-1		
11/28/46	* Sam Houston State	L	6-28
11/22/47	* Texas State	L	0-2
11/25/48 11/19/49	* Sam Houston State * Trinity	W	22-13 28-21
12/2/50	Tulsa	Ľ	21-28
11/24/51	* Oklahoma State	W	31-7
12/6/52	Wyoming	W	20-0
12/5/53 12/4/54	Tennessee * Detroit	W	33-19 19-7
12/3/55	Wyoming	W	26-14
12/1/56	* Detroit	W	39-7
10/26/57	Auburn	L W	7-48
11/29/58 11/26/59	Texas Tech Washington State	L VV	22-17 18-32
11/26/60	Tulsa	Ĺ	16-26
12/2/61	Oregon State	W	23-12
12/1/62	Cincinnati Louisville	W	42-14
12/14/63 11/28/64	Cincinnati	L	21-7 6-20
11/13/65	Kentucky	W	38-21
12/3/66	Utah	W	34-14
11/18/67	Idaho	W W	77-6
11/23/68 11/29/69	Tulsa Florida State	W	100-6 41-13
11/21/70	Wake Forest	W	26-2
11/27/71	Utah	W	42-16
11/25/72 12/1/73	Cincinnati Tulsa	W	49-0
12/1//3 11/16/74	Memphis	W	35-16 13-10
11/29/75	Tulsa	W	42-30
12/4/76	Miami (Fla.)	W	21-16
11/19/77	* Texas Tech * Rice	W	45-7 49-25
12/2/78 11/23/79	* Texas Tech	W	14-10
11/29/80	* Rice	Ĺ	7-35
11/21/81	* Texas Tech	W	15-7
11/27/82 11/19/83	* Rice * Texas Tech	W W	28-21 43-41
12/1/84	* Rice	W	38-26
11/23/85	* Texas Tech	W	17-16
11/29/86	* Rice	L	13-14
11/21/87 11/26/88	* Texas Tech * Rice	T_ W	10-10 45-14
11/25/89	* Texas Tech	W	40-24
11/17/90	Eastern Washington	W	84-21
11/30/91	* Texas Tech	L	46-52
11/28/92 11/13/93	* Rice Cincinnati	W L	61-34 17-41
11/26/94	* Rice	Ĺ	13-31
11/25/95	* Texas Tech	L	26-38
11/16/96 11/22/97	* Louisville * Tulane	W L	38-7 10-44
11/7/98	* Southern Miss	Ĺ	15-21
11/6/99	* Tulane	W	36-31
11/18/00	* Louisville	L	13-32
11/17/01 11/30/02	* UAB * Louisville	L W	21-43 27-10
11/29/03	* UAB	W	56-28
11/20/04	* Louisville	L	27-65
11/26/05	* Rice	W	35-18
12/1/06 11/24/07	* Southern Miss Texas Southern	W W	34-20 59-6
11/22/08	* UTEP	W	42-37
11/28/09	* Rice	W	73-14
11/20/10	* Tulsa * CMII	L W	25-28
11/19/11 11/24/12	* SMU * Tulane	W	37-7 40-17
11/29/13	* SMU	W	34-0
11/22/14	* Tulsa	W	38-28
11/27/15 11/17/16	* Navy vs. #3/3 Louisville	W W	52-31 36-10
11/1//16	* Navy	W	24-14
11/15/18	* Tulane	W	48-17
11/30/19	* Navy	L	41-56
11/14/20	* USF *- conference game	W	56-21
	– conterence game		





BOWL RECORDS

INDIVIDUAL RECORDS

Rushing

Atten	ipts
35	Robert Newhouse, vs. Colorado, Bluebonnet Bowl (12/31/71
32	Jim Strong, vs. Auburn, Bluebonnet Bowl (12/31/69
28	Gene Shannon, vs. Dayton, Salad Bowl (1/1/52

Yards	
184	Jim Strong, vs. Auburn, Bluebonnet Bowl (12/31/69)
175	Gene Shannon, vs. Dayton, Salad Bowl (1/1/52)
168	Robert Newhouse, vs. Colorado, Bluebonnet Bowl (12/31/71)

Average per R	ush (min. 10 carries)
8.3 (13-108)	Donnie McGraw, vs. Tulane, Bluebonnet Bowl (12/29/73
7.7 (11-85)	Jackie Battle, vs. South Carolina, Liberty Bowl (12/29/06
7.4 (14-104)	Dyral Thomas, vs. Maryland, Cotton Bowl (1/1/77

Touc	hdowns
4	Gene Shannon, vs. Dayton, Salad Bowl (1/1/52)
3	Terald Clark, vs. Navy, Garden State Bowl (12/14/80)
3	Jackie Battle, vs. Hawai'i, Sheraton Hawai'i Bowl (12/25/03)

Case Keenum, vs. Penn State, TicketCity Bowl (1/1/12)
case Rectium, vs. Ferm State, ficketerly bowl (1/1/12)
John O'Korn, vs. Vanderbilt, BBVA Compass Bowl (1/4/14)
Kevin Kolb, vs. Kansas, Fort Worth Bowl (12/23/05)
D'Eriq King, vs. Fresno State, Hawai'i Bowl (12/24/17)
Case Keenum, vs. Air Force, Armed Forces Bowl (12/31/09)
Greg Ward Jr., vs. Florida State, Peach Bowl (12/31/15)

Completions		
4.	Case Keenum, vs. Penn State, TicketCity Bowl (1/1/1	12)
2	Kevin Kolb, vs. South Carolina, Liberty Bowl (12/29/0)6)
2	Greg Ward Jr., vs. San Diego State, Las Vegas Bowl (12/17/1	16)
2	Greg Ward Jr., vs. Florida State , Peach Bowl (12/31/1	15)
2	Case Keenum, vs. Air Force, Armed Forces Bowl (12/31/0)9)

2.7	case rectiant, vs. All Force, Allifed Forces bowl (12/51/07)
Yards	
532	Case Keenum, vs. Penn State, TicketCity Bowl (1/1/12)
386	Kevin Kolb, vs. South Carolina, Liberty Bowl (12/29/06)
335	Case Keenum, vs. TCU, Texas Bowl (12/28/07)
332	Kevin Kolb, vs. Hawai'i, Sheraton Hawai'i Bowl (12/25/03)
274	Greg Ward Jr., vs. Pittsburgh, Armed Forces Bowl (1/2/15)

Completion Percentage (min. 10 att.)

72.7 (8-11) David Dacus, vs. Washington State, Aloha Bowl (12/25/88)

Touchdowns

3	Greg Ward Jr., vs. Pittsburgh, Armed Forces Bowl (1/2/15)
3	Kevin Kolb, vs. South Carolina, Liberty Bowl (12/29/06)
3	Case Keenum, vs. Penn State, TicketCity Bowl (1/1/12)
2	Clayton Tune, vs. Hawai'i, New Mexico Bowl (12/24/20)
2	John O'Korn, vs. Vanderbilt, BBVA Compass Bowl (1/4/14)
2	Kevin Kolb, vs. Hawai'i, Sheraton Hawai'i Bowl (12/25/03)
2	Billy Roland, vs. Miami (Ohio), Tangerine Bowl (12/22/62)

Consecutive Completions

Billy Roland, vs. Miami (Ohio), Tangerine Bowl (12/22/62)

Total Offense

Yards	
542	Case Keenum, vs. Penn State, TicketCity Bowl (1/1/12)
381	Kevin Kolb, vs. South Carolina, Liberty Bowl (12/29/06)
366	Greg Ward Jr., vs. Pittsburgh, Armed Forces Bowl (1/2/15)
339	Kevin Kolb, vs. Hawai'i, Sheraton Hawai'i Bowl (12/25/03)
333	Case Keenum, vs. TCU, Texas Bowl (12/28/07)

Receiving

Yards	_
228	Patrick Edwards, vs. Penn State, TicketCity Bowl (1/1/12)
201	Vincent Marshall, vs. South Carolina, Liberty Bowl (12/29/06)
197	Steven Dunbar, vs. Fresno State, Hawai'i Bowl (12/24/17)
157	Vincent Marshall, vs. Hawai'i, Sheraton Hawai'i Bowl (12/25/03)
120	Donnie Avery, vs. TCU, Texas Bowl (12/28/07)
112	Nathaniel Dell, vs. Hawai'i, New Mexico Bowl (12/24/20)
105	Markeith Ambles, vs. Vanderbilt, BBVA Compass Bowl (1/4/14)
103	Chad McCullar, vs. Hawai'i, Sheraton Hawai'i Bowl (12/25/03)

Receptions

12	Justin Johnson, vs. Penn State, TicketCity Bowl (1/1/12)
10	Steven Dunbar, vs. Fresno State, Hawai'i Bowl (12/24/17)
10	Tyron Carrier, vs. Penn State, TicketCity Bowl (1/1/12)
10	Donnie Avery, vs. TCU, Texas Bowl (12/28/07)
9	Vincent Marshall, vs. South Carolina, Liberty Bowl (12/29/06)
9	Demarcus Ayers, vs. Florida State, Peach Bowl (12/31/15)

Punting

HOUSTON FOOTBALL

50.2 - 6 punts	Chase Turner, vs. TCU, Texas Bowl (12/28/07)
----------------	--

Scoring

Points	
24	Gene Shannon, vs. Dayton, Salad Bowl (1/1/52)
24	Joe Lopasky, vs. Miami (Ohio), Tangerine Bowl (12/22/62)
18	Terald Clark, vs. Navy, Garden State Bowl (12/14/80)
18	Jackie Battle, vs. Hawai'i, Sheraton Hawai'i Bowl (12/25/03)

PATs	
7	Bill McMillan, vs. Miami (Ohio), Tangerine Bowl (12/22/62
6	Dustin Bell, vs. Hawai'i, Sheraton Hawai'i Bowl (12/25/03
5	Ricky Terrell vs. Tulane, Rhuehonnet Rowl (12/29/7)

Field Goals Made

Average

3	Matt Hogan, vs. Penn State, TicketCity Bowl (1/1/12)
2	Caden Novikoff, vs. Fresno State, Hawai'i Bowl (12/24/17)
2	Matt Hogan, vs. Air Force, Armed Forces Bowl (12/31/09)
2	Jordan Mannisto, vs. Air Force, Armed Forces Bowl (12/31/08)
2	T.J. Lawrence, vs. TCU, Texas Bowl (12/28/07)
2	Kenny Hatfield, vs. Notre Dame, Cotton Bowl (1/1/79)
2	Dustin Bell, vs. Hawai'i, Sheraton Hawai'i Bowl (12/25/03)

Longest Plays

Kusn	
75	Marshall Johnson, vs. Tulane, Bluebonnet Bowl (12/29/73)
74	Jim Strong, vs. Auburn, Bluebonnet Bowl (12/31/69)
62	Daniel Spencer, vs. Vanderbilt, BBVA Compass Bowl (1/4/14)
51	Antowain Smith, vs. Syracuse, Liberty Bowl (12/27/96)

Pass	
81	Vincent Marshall from Kevin Kolb, vs. Hawai'i
	Hawai'i Bowl (12/25/03
77	Vincent Marshall from Kevin Kolb, vs. South Carolina
	Liberty Bowl (12/29/06
75	Patrick Edwards from Case Keenum
	vs. Penn State, TicketCity Bowl (1/1/12
73	Eddie Foster from Bubba McGallion, vs. NC State
	Bluebonnet Bowl (12/23/74
67	Andre Kohn from Case Keenum, vs. TCU, Texas Bowl (12/28/07)
67	Deontay Greenherry from John O'Korn, vs. Vanderhilt

Punt	Return	

Joe Lopasky, vs. Miami (Ohio), Tangerine Bowl (12/22/62)

BBVA Compass Bowl (1/4/14)

Interception Return

Alton Montgomery, vs. Washington St., Aloha Bowl (12/25/88)

Kickoff Return

Earl Allen, vs. Boston College, Cotton Bowl (1/1/85)

Field Goal

Kenny Hatfield, vs. Nebraska, Cotton Bowl (1/1/80)

Punt

Simon Rodriguez, vs. Washington State, Aloha Bowl (12/25/88)

TEAM RECORDS

Points

Most:	49, vs. Miami (Ohio), Tangerine Bowl (12/22/62)
Most Allowed:	70, by Army, Armed Forces Bowl (12/22/18)
Fewest:	14, vs. Hawai'i, New Mexico Bowl (12/24/20)
	14, vs. Oklahoma, Sun Bowl (12/26/81)
Fewest Allowed:	0, by Navy, Garden State Bowl (12/14/80)
Most in a Quarter:	29 (4th), vs. Pittsburgh, Armed Forces Bowl (1/2/15)

First Downs

Most:	31, vs. Dayton, Salad Bowl (1/1/52)
Most Allowed: 30, b	y Hawai'i, Sheraton Hawai'i Bowl (12/25/03)
Fewest: 12,	vs. Vanderbilt, BBVA Compass Bowl (1/4/14)
Fewest Allowed:	10, by Tulane, Bluebonnet Bowl (12/29/73)
Most Rushing:	25, vs. Dayton, Salad Bowl (1/1/52)
Most Rushing Allowed:	22, by Army, Armed Forces Bowl (12/22/18)
	22, by Syracuse, Liberty Bowl (12/27/96)
Fewest Rushing:	3, vs. Fresno State, Hawai'i Bowl (12/24/17);
	3, vs. TCU, Texas Bowl (12/28/07)
Fewest Rushing Allowed:	1, by Florida State, Peach Bowl (12/31/15)
Most Passing:	19, vs. Penn State, TicketCity Bowl (1/1/12)
Most Passing Allowed:	17, by Hawai'i, Hawai'i Bowl (12/25/03)
Fewest Passing:	2, vs. Navy, Garden State Bowl (12/14/80)
Fewest Passing Allowed	l: 0, by Oklahoma, Sun Bowl (12/26/81)
Most Penalty:	3, vs. Florida State, Peach Bowl (12/31/15)
Fewest Penalty Allowed	
most recer	itly vs. Hawai'i, New Mexico Bowl (12/24/20)

Rushing Attempts

Most:	78, vs. Navy, Garden State Bowl (12/14/80)
Most Allowed:	72, by Air Force, Armed Forces Bowl (12/31/09)
Fewest:	16, vs. Penn State, TicketCity Bowl (1/1/12)
Fewest Allowed:	23, by Florida State, Peach Bowl (12/31/15)

Rushing Yards

Most:	405, vs. Navy, Garden State Bowl (12/14/80
Most Allowed:	491, by Army, Armed Forces Bowl (12/22/18
Fewest:	24, vs. Kansas, Fort Worth Bowl (12/23/05
Fewest Allowed:	1, by Auburn, Bluebonnet Bowl (12/31/69

Passing Attempts

Most:	69, vs. Penn State, TicketCity Bowl (1/1/12)
Most Allowed:	49, by Fresno State, Hawai;i Bowl (12/24/17)
Fewest:	7, done two times;
m	ost recently vs. Navy, Garden State Bowl (12/14/80)
Fewest Allowed:	3, by Army, Armed Forces Bowl (12/22/18)

Pass Completions

Most:	45, vs. Penn State, TicketCity Bowl (1/1/12)
Most Allowed:	40, by Miami (Ohio), Tangerine Bowl (12/22/62)
Fewest:	3, vs. Navy, Garden State Bowl (12/14/80)
Fewest Allowed:	1, by Oklahoma, Sun Bowl (12/26/81)

Passing Yards

Most:	532, vs. Penn State, TicketCity Bowl (1/1/12)
Most Allowed:	527, by Hawai'i, Sheraton Hawai'i Bowl (12/25/03)
Fewest:	45, vs. Navy, Garden State Bowl (12/14/80)
Fewest Allowed:	(-2), by Oklahoma, Sun Bowl (12/26/81)

Plays

Most:	99, vs. Florida State, Peach Bowl (12/31/15)
Most Allowed:	92, by Washington St., Aloha Bowl (12/25/88)
Fewest:	55, vs. Syracuse, Liberty Bowl (12/27/96)
Fewest Allowed:	51, by San Diego State, Las Vegas Bowl (12/17/16)

Total Offense

Most:	655, Vs. Tulane, Bluebonnet Bowl (12/29/73)
Most Allowed:	641, by Hawai'i, Sheraton Hawai'i Bowl (12/25/03)
Fewest:	254, vs. San Diego State, Las Vegas Bowl (12/17/16)
Fewest Allowed:	173, by Tulane, Bluebonnet Bowl (12/29/73)

Interceptions

Most:	4, done three times;
	most recently vs. Florida State, Peach Bowl (12/31/15)
Fewest:	0, vs. San Diego State, Las Vegas Bowl (12/17/16);
	vs. Pittsburgh, Armed Forces Bowl (2/1/15);
	vs. Penn State, TicketCity Bowl (1/1/12);
	vs. Syracuse, Liberty Bowl (12/27/96)
Most Thrown:	6, vs. Air Force, Armed Forces Bowl (12/31/09)
Fewest Throw	n: 0, done six times;
m	ost recently by Pittsburgh, Armed Forces Bowl (1/2/15)

Fumbles

Most:	8, vs. Navy, Garden State Bowl (12/14/80)
Most Lost:	4, vs. Tulane, Bluebonnet Bowl (12/29/73)
Most Recovere	ed: 3, done twice;
	most recently vs. Navy, Garden State Bowl (12/14/80)

Penalties

Most:	10, vs. Hawai'i, Sheraton Hawai'i Bowl (12/25/03)
Fewest:	2, done four times;
most	recently vs. San Diego State, Las Vegas Bowl (12/17/16)
Most Yards:	105, vs. Hawai'i, Sheraton Hawai'i Bowl (12/25/03)
Fewest Yards:	10; vs. Nebraska, Las Vegas Bowl (12/17/16)





130 Teams 10 Conferences 44 Bowls 25 Awards

collegepressbox is the official media website for Division I football

Access and download game notes, quotes, statistics, media guides, headshots, logos and more for all FBS schools, conferences, postseason games, awards and the College Football Playoff

For access, please register for an account at: collegepressbox.com/register