

TWO THOUSAND TWENTY-ONE AND TWENTY-O







130 Teams 10 Conferences 44 Bowls 25 Awards

collegepressbox is the official media website for Division I football

Access and download game notes, quotes, statistics, media guides, headshots, logos and more for all FBS schools, conferences, postseason games, awards and the College Football Playoff

For access, please register for an account at: collegepressbox.com/register

SCHEDULES

2021 SCHEDULE

Date	Opponent	Time	Series Record	TV	Location
Sept. 4	Marshall	3:30 PM	First Meeting	CBS SN	Annapolis, Md.
Sept. 11	Air Force	3:30 PM	Air Force leads 31-22	CBS	Annapolis Md.
Sept. 25	at Houston ★	TBA	Houston leads 5-2	TBA	Houston, Texas
Oct. 2	UCF ★	3:30 PM	UCF leads 2-0	CBS SN	Annapolis, Md.
Oct. 9	SMU ★	3:30 PM	Navy leads 13-9	CBS SN	Annapolis, Md.
Oct. 14	at Memphis ★	7:30 PM	Series tied 3-3	ESPN	Memphis, Tenn.
Oct. 23	Cincinnati ★	12:00 PM	Navy leads 3-1	TBA	Annapolis, Md.
Oct. 29	at Tulsa ★	7:30 PM	Navy leads, 6-2	ESPN2	Tulsa, Okla.
Nov. 6	at Notre Dame	3:30 PM	Notre Dame leads 79-13-1	NBC	South Bend, Ind.
Nov. 20	East Carolina ★	3:30 PM	Navy leads, 7-1	CBS SN	Annapolis, Md.
Nov. 27	at Temple ★	TBA	Temple leads, 8-7	TBA	Philadelphia, Pa.
Dec. 4	AAC Championship Game	TBA	N/A	TBA	TBA
Dec. 11	vs. Army	3:00 PM	Navy leads, 61-53-7	CBS	East Rutherford, N.J.

[★] American Athletic Conference game All Times Eastern

2020 IN REVIEW

Date	Opponent	Result	Attendance	TV	Location
Sept. 7	BYU	Lost 55-3		ESPN	Annapolis, Md.
Sept. 19	at Tulane ★	Won 27-24		ABC	New Orleans, La.
Oct. 3	at Air Force	Lost 40-7	5,000	CBS Sports Network	Colorado Springs, Colo.
Oct. 10	Temple ★	Won 31-29	4,400	CBS Sports Network	Annapolis, Md.
Oct. 17	at East Carolina ★	Won 27-23	3,500	ESPN2	Greenville, N.C.
Oct. 24	Houston ★	Lost 37-21	3,600	CBS Sports Network	Annapolis, Md.
Oct. 31	at SMU ★	Lost 51-37	7,898	ESPN2	Dallas, Texas
Nov. 28	Memphis ★	Lost 10-7		CBS Sports Network	Annapolis, Md.
Dec. 5	Tulsa ★	Lost 19-6		ESPN2	Annapolis, Md.
Dec. 12	at Army	Lost 15-0	12,722	CBS	West Point, N.Y.

[★] American Athletic Conference game

FUTURE SCHEDULES

Sept. 3	Delaware
Oct. 1	at Air Force
Oct. 29	(Homecoming)
Nov. 12	Notre Dame (Baltimore)
Dec. 10	vs. Army (Philadelphia)

2023

Sept. 2	at Marshall
Oct. 7	(Homecoming)
Oct. 21	Air Force
Nov. 11	at Notre Dame
Dec. 10	vs. Army (TBA)

2024

Aug. 31	Bucknelll
Oct. 5	at Air Force
Oct. 19	Homecoming
Oct. 26	Notre Dame (TBA)
Dec. 14	vs. Army (TBA)




TABLE OF CONTENTS

THIS IS NAVY FOOTBALL	
Game Day in Annapolis	6-7
1926 National Champions	8-9
Joe Bellino, 1960 Heisman Trophy Winner	10
Roger Staubach, 1963 Heisman Trophy Winner	11
	12-13
	14-15
The American Athletic Conference	16
	17-19
	20-21
	22-27
The Construction of NMCMS	24
Significant Moments in Stadium History	25
Daniel F. Akerson Tower	26
Cmdr. Michael B. Clark & Lisa Quadrini Postgame Media Center	26
Rear Adm. Hamilton Locker Room Complex	26
Jack Stephens Field	26
Terwilliger Family Scoreboard	26
NMCMS 50th Anniversary Team	27
	28-29
Ricketts Hall	28
Bellino Auditorium	28
Staubach Locker Room	29
Jack Lengyel Strength & Conditioning Facility	29
Red Romo Training Center	29
	30-31
	32-33
	34-35
	36-37
Midshipmen in Professional Football The National Spotlight	38
2021 SEASON OUTLOOK	
2021 Preseason Notes	42-46
Preseason Depth Chart	47
Numerical Roster	48-49
Alphabetical Roster	50-51
Geographic Breakdown	52-53
COACHING STAFF Ken Niumatalolo, Head Coach	56
Ivin Jasper, Offensive Coordinator / Quarterbacks	58
Brian Newberry, Defensive Coordinator / Safeties	59
Ashley Ingram, Running Game Coordinator / Offensive Line	60
Danny O'Rourke, Special Teams Coordinator / Offensive Line	61
Joe Coniglio, Defensive Assistant	62
Kevin Downing, Defensive Ends / Raiders	63
Joe DuPaix, Slot Backs	64
Robert Green, Cornerbacks	65
Jerrick Hall, Defensive Line	66
Steve Johns, Strikers	67
Jason MacDonald, Fullbacks	68
Billy Ray Stutzmann, Offensive Assistant	68
P.J. Volker, Inside Linebackers	69
Mick Yokitis, Wide Receivers	70
	71-73
Support Staff	73

MIDSHIPMEN PROFILES	
Player Profiles	76-103
COCA CODONENTO	
2021 OPPONENTS	
Marshall Thundering Herd (9/4)	106
Air Force Falcons (9/11)	106
Houston Cougars (9/25) UCF Golden Knights (10/2)	106 107
SMU Mustangs (10/9)	107
Memphis Tigers (10/14)	107
Cincinnati Bearcats (10/23)	108
Tulsa Golden Hurricane (10/29)	108
Notre Dame Fighting Irish (11/6)	108
East Carolina Pirates (11/20)	109
Temple Owls (11/27)	109
Army Black Knights (12/11	109
All-Time Results vs. Opponents	110-119
2020 SEASON REVIEW	
Season Results	122
Team Statistics	122
Offensive Statistics	122-123
Defensive Statistics	124
Game Recaps	125-131
RECORD BOOK	104.141
Individual Records	134-141
Rushing	134 135
Passing Receiving	136
Total Offense	137
Scoring	137
Kicking / Punting	137
Interceptions	139
Punt Returns	139
Kickoff Returns	140
All-Purpose	140
Defense	141
Team Records	141-143
Single-Game Offense	141
Season Offense	142
Single-Game Defense	143
Season Defense	143
All-Time Leaders	144-145
Longest Plays	146
Year-By-Year Leaders	147-150
Additional Statistics	151-152
The Last Time	153
Navy-Marine Corps Memorial Stadium Records	153
Coaching Records	154
All-Time Assistant Coaches	154
All-Star Game Appearances	155
Football Honors Toam Awards	156





157-158

Team Awards

Naval Academy Athletic Awards

TABLE OF CONTENTS

PROGRAM HISTORY

All-Time Scores	162-170
All-Time Homecoming Results	170
Series Records	171
All-Time Letterwinners	172-185

BOWL HISTORY

David December	100 201
Bowl Recaps	188-201
1924 Rose Bowl	188
1955 Sugar Bowl	188
1958 Cotton Bowl	188
1961 Orange Bowl	189
1964 Cotton Bowl	189
1979 Holiday Bowl	190
1980 Garden State Bowl	190
1981 Libert Bowl	190
1996 Aloha Bowl	191
2003 EV1.net Houston Bowl	191
2004 Emerald Bowl	192
2005 Poinsettia Bowl	193
2006 Meineke Car Care Bowl	193
2007 Poinsettia Bowl	194
2008 EagleBank Bowl	195
2009 Texas Bowl	195
2010 Poinsettia Bowl	196
2012 Kraft Fight Hunger Bowl	197
2013 Bell Helicopter Armed Forces Bowl	197
2014 Poinsettia Bowl	198
2015 Military Bowl presented by Northrop Grumman	198
2016 Lockheed Martin Armed Forces Bowl	199
2017 Military Bowl presented by Northrop Grumman	200
2019 Liberty Bowl	201
Bowl Records	202-203

MEDIA INFORMATION

Media Information	206
Sports Information	207
Stadium Directions	207
Media Outlets	208
Navy Football Radio Network	209
Stadium Policies	210





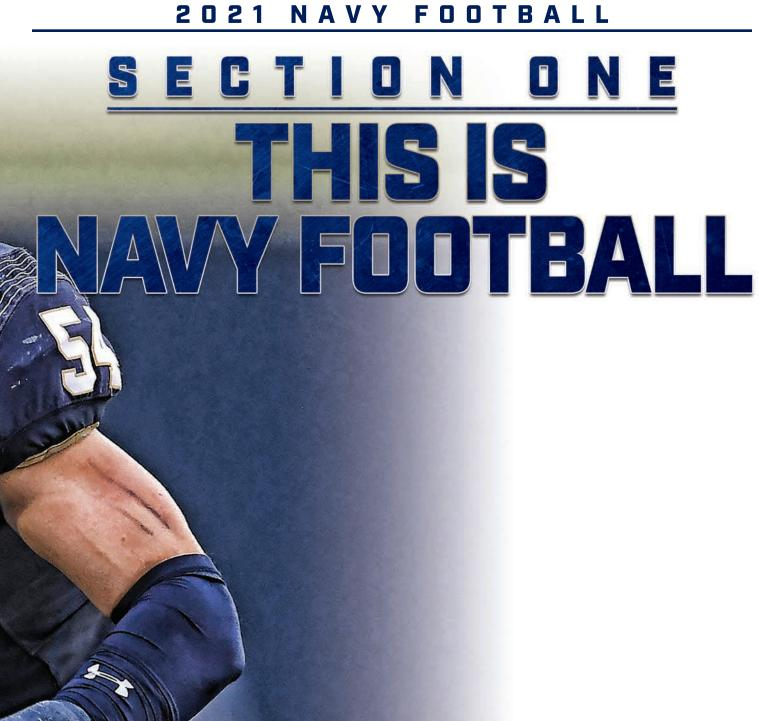








 \star







*

GAME DAY IN ANNAPOLIS

NAVY FOOTBALL

An American treasure, Navy football will bring a small historic district to life six times this fall. A Navy football "Game Day Experience" is unrivaled by any other collegiate football game in the country. Each home game lends itself to an entire day of fun, an event to say the least, for fans of all ages. From the minute fans arrive at the stadium, they are entrenched in wholesome entertainment everywhere they turn.

NAVYFEST

Looking for a more intimate setting for your group event? NavyFest is an area that provides space for groups of 30 to 1,000 to gather with friends, family, employees, clients and neighbors in anticipation of the heated action on the field. From your game ticket to a buffet lunch by one of our preferred caterers, everything can be provided as you experience one of the best tailgating traditions in college football. It is also the best place to view the march-on of the Brigade of Midshipmen. Please contact our group sales office at grouptickets@usna.edu or by calling (410) 293-8743 or (410) 293-8791.

PAGEANTRY

True patriotism and pride in one's country are felt every home game when the entire Brigade of Midshipmen marches from the grounds of the Academy to midfield of Navy-Marine Corps Memorial Stadium to salute its school, its team and most importantly, its country. Immediately following the National Anthem, often sung by the Naval Academy glee club, fans experience one of the most breathtaking moments of their lives, as planes flyby overhead to welcome the start of the game.







TEAM WALK

Don't miss the Navy football team's arrival at the stadium as it makes its way from the team buses through NavyFest and into the locker room. Join the Navy cheerleaders and fellow fans at the Mid Walk, two-and-a-half hours before every home game near the Blue Angel on the blue (press box) side parking lot.

THE GAME

Game day features even more tradition and pageantry, beginning with the sounding of the cannon, symbolizing the official start of the game and heard again only when Navy scores. When the Mids put points on the board, fans witness another spectacle as a sea of plebes race to the North end zone to do push-ups that match their team's point total on the scoreboard.

POSTGAME

At the conclusion of the game, the Navy football team will stand in front of the Brigade of Midshipmen and sing Navy Blue & Gold, the school's alma mater. It is the greatest tradition in college football.



RATIONAL CHAMPIONS

In today's modern era, three undefeated teams with nearly identical records would cause a stir among fans and pollsters alike. This was the case when Navy earned its lone national championship in 1926, as the Midshipmen shared the honor with Stanford and Alabama.


A 7-7 tie between Alabama and Stanford in the 1926 Rose Bowl gave the Cardinal a 10-0-1 mark, while the Crimson Tide and the Mids each had identical 9-0-1 records.

The Midshipmen opened the '26 season with a new coach, Bill Ingram. A former Navy standout from 1916-1918, Ingram took over a Navy team that had only won seven games in the previous two seasons combined. One of the keys to Navy's 1926 squad was a potent offense led by All-America tackle and team captain Frank Wickhorst, who proved to be a punishing blocker for the Navy offense. One member of the Navy offense that appreciated the blocking of Wickhorst was Tom Hamilton. The quarterback and kicker had a pair of 100-yard rushing games en route to All-America honors.

Navy's biggest win that year was against Michigan in front of 80,000 fans in Baltimore. The Mids scored 10 second-half points to upset the Wolverines, 10-0. Navy's offense tallied 165 yards behind the powering attack of Hamilton and Henry Caldwell who scored Navy's lone touchdown on a one-yard plunge. Jubilation from the victory continued after the game, as the Midshipmen tore down the goal post at each end of the field and carried away all the markers that lined both sides of the field. The joy replaced the disappointment of the previous year when Michigan handed Navy its worst loss in school history at the time, 54-0.

Navy headed into its season finale against Army with a 9-0 record. The game was to be played in Chicago at Soldier Field, which had been built as a memorial to the men killed in World War I. It was only natural Army and Navy would be invited to play the inaugural contest there. James R. Harrison of the New York Times described the game as "the greatest of its time and as a national spectacle." Over 110,000 people witnessed the Midshipmen open up a 14-0 lead on the Cadets, only to see Army fight back to take a 21-14 lead early in the third quarter. The Navy offense responded behind its strong ground game led by running back Alan Shapley. On fourth down and three yards to go, Shapley ran eight yards for a touchdown to tie the game at 21. As the final quarter concluded, Army mounted a brief threat only to miss a 25-yard field goal.

The tie gave the Midshipmen a share of the national championship, as a pair of polls, Boand and Houlgate, named Navy the national champion.



8



1926 Schedule/Results

October

2	Purdue	Win	17-13
9	Drake	Win	24-7
9	Richmond	Win	26-0
16	at Princeton	Win	27-13
23	Colgate	Win	13-7
30	Michigan •	Win	10-0


November

6	W. Va. Wesleyan	Win	53-7
13	Georgetown	Win	10-7
20	Loyola	Win	35-13
27	Army +	Tie	21-21


- Municipal Stadium Baltimore, Md.
- + Soldier Field Chicago, III.







JOE BELLING 1960 HEISMAN TROPHY



Naval Academy legend and 1960 Heisman Trophy winner Joe Bellino passed away on March 27, 2019, in Massachusetts at the age of 81. Bellino was a 1961 graduate of the Naval Academy and was Navy's first Heisman Trophy winner and first football player to have his number retired.

Bellino, a native of Winchester, Mass., was known as the player who was never caught from behind. In just three seasons, he scored 31 touchdowns, rushed for 1,664 yards on 330 carries, returned 37 kicks for 833 yards and set 15 school records.

Bellino was a unanimous All-America selection at halfback in 1960 and was also the winner of the Maxwell Award. His end zone interception preserved Navy's 17-12 win over Army that season. The Midshipmen were ranked as a high as fourth in the country and went on to play in the Orange Bowl on Jan. 1, 1961.

Bellino was also an outstanding catcher and outfielder on the Navy baseball team. He hit .428 in 22 games in 1959 and led the Eastern Intercollegiate League in stolen bases. He had a .320 average in 1960 and was the baseball team captain in 1961.

Army partisans can hardly forget the 1959-60 academic year for what Bellino did to the Cadets. In addition to his three-touchdown performance in the 1959 Army-Navy game, he was equally sensational in the Army-Navy baseball game in 1960. Bellino went 4-for-4 at the plate, drove in three runs, stole two bases and threw out two Army runners attempting to steal as Navy carved out a 9-1 win.

Bellino capped off his senior year (1960-61) at the Academy by winning the school's top two athletic awards, the Thompson Trophy and the Naval Academy Athletic Association Sword, marking the first time in 41 years that one midshipman received both of these awards.

Bellino's number 27 jersey in football was retired after the 1960 season. He had a three-year stint with the Boston Patriots after he had completed his four-year service obligation. He stayed in the Navy Reserves for 24 more years and reached the rank of Captain.

Bellino was a 1977 inductee into the National Football Foundation Hall of Fame and was a charter inductee into the Maryland Football Shrine in 1984. The Bellino Auditorium in Ricketts Hall is named after this outstanding athlete and in 2009, he was named to the Navy-Marine Corps Memorial All-Stadium Team. During its annual season-ending football banquet, Navy presents the Joe Bellino Award to the varsity football player whose inspiring on-field performance made a significant impact on the team and contributed to its overall success during the season.

Bellino worked for 40 years in the auto leasing and auction industry and prior to that was an independent business owner. He was also a longtime member of the Board of Directors of the Northern Bank and Trust, but was most proud of his participation in local or national charities, including that for the Disabled and Limbless Veterans.

Bellino is survived by his wife of 57 years, Ann; his son, John, a 1989 graduate of the Naval Academy; and his daughter, Therese, as well as his daughter-in-law Annette and three grandsons, Ian, Evan and Eric; and his son-in-law Cary.

"I remember watching Joe dominate Army in the 1959 Army-Navy game and his performance that day helped me decide that I wanted to go to the Naval Academy," said Roger Staubach, who won the Heisman Trophy in 1963. "When I got to the Naval Academy in 1961, Joe was there as a TAD coach. He coached the plebe backfield and was my first college position coach. I've always been a big fan of his. He was as good as it gets as a person, I idolized him. I watched Navy football quite a bit on television when I was in high school and the biggest reason was to watch Joe Bellino. He was known for his big calves. He was so strong and had great speed. He will certainly be missed."

"Joe was my first hero and football inspiration. His standard of excellence was a great example for me, as well as everyone associated with the Naval Academy and college football fans," said New England Patriots head coach Bill Belichick, who grew up in Annapolis and whose father, Steve, was a longtime assistant coach at Navy.

"Joe excelled in football and baseball at Navy and I attended many of his games with my father. My father held Joe in high esteem and my parents remained close with Joe and his family," continued Belichick. "Joe was a warm and unselfish person – I feel privileged to have enjoyed a lifelong friendship with him. The first football game I remember was in 1959 when Joe scored three touchdowns in Navy's 43-12 victory over Army. When Joe graduated in 1961 he gave me his midshipman cover – 50 years later, I gave it back to him because it belongs in his family. He was very helpful to me when I came to the Patriots. He spoke to our team several times and helped many of our players and coaches through his connections in this area. I enjoyed the opportunity to see and talk to him on a regular basis for the last 20 years. Joe was a great man and I will miss him greatly."

Bellino's	Career Stat	tistics									
	Ru	shing	Rece	iving	Punt	Ret.	KO	Ret.	Sco	ring	
Year	No.	Yds.	No.	Yds.	No.	Yds.	No.	Yds.	TD	Conv.	
1958	63	266	19	240	3	36	4	203	5	5	
1959	99	564	9	100	6	123	6	88	8	0	
1960	168	834	17	280	5	97	13	286	18	1	
Career	330	1664	45	620	14	256	23	577	31	6	
Career	330	1664	45	620	14	256	23	5//	3	ı	I 6

10

ROGER STAUBACH 1963 HEISMAN TROPHY

Known as "Roger the Dodger," Roger Staubach has scrambled his way to success as a college athlete, an All-Pro NFL quarterback and as a successful businessman.

In 1963, Staubach became the second Naval Academy football player in four years to win the Heisman Trophy. It was his junior season with the Midshipmen, and all he did was lead Navy to a ranking of second in the country and a berth in the Cotton Bowl, where he set Bowl records for pass completions (21-of-31) and yards passing (228). The Midshipmen posted wins over West Virginia, Michigan, Notre Dame and Maryland that season. He completed 106 passes in 161 attempts for 1,474 yards, while earning consensus All-America honors, as well as the Maxwell Trophy and Walter Camp Memorial Trophy.

At one time, Staubach, who was hampered by injuries in his senior season of 1964, had set 28 Naval Academy records in football. He also had some outstanding performances as a varsity baseball player and a brief but significant moment as a varsity basketball player. He lettered in baseball three-straight years (1963-65) as an outfielder and pitcher. In 1963, he hit .420, and in 1965 he was the team captain. He also won a letter in basketball in 1962-63.

Staubach was the recipient of the Thompson Trophy Cup at the Academy for three-consecutive years and was the 1965 winner of the Naval Academy Athletic Association Sword. He was the first sophomore to win the Thompson Trophy Cup and is its only three-time winner. He was only the fourth midshipman since 1900 to win both the Thompson Trophy Cup and NAAA Sword.

After four years in the United States Navy, including a tour in Vietnam, Staubach joined the Dallas Cowboys and led that team to unprecedented heights. Again, displaying the daring play he had shown at Navy, Staubach directed the Cowboys to 23 fourth-quarter comeback wins, 14 in the final two minutes of a game or in overtime. He played 11 seasons with the Cowboys and led them to the Super Bowl four times, including world championships in 1972 and 1978. The Cowboys were 90-31 with Staubach as their starting quarterback.


Among his awards were the NFL Players Association Most Valuable Player and The Sporting News NFL Player of the Year in 1971, Most Valuable Player of Super Bowl VI (1972), Washington Touchdown Club NFC Player of the Year in 1976 and 1978, NFC Pro Bowl selection five times, the Vince Lombardi Sportsman of the Year Award in 1975, NFL Players' Association NFC Offensive Player of the Year (1978), and the Byron "Whizzer" White Humanitarian Award in 1979.

Staubach was named Walter Camp Foundation Man of the Year in 1985, was selected to the Pro Football Hall of Fame in 1985, his first year of eligibility, and inducted into the National Football Foundation and Hall of Fame in 1981.

The football locker room in Ricketts Hall was named in his honor in 1996 and in 2008, Staubach received the National Football Foundation's Gold Medal, the highest honor one can receive from that organization. Staubach has also been honored as a "Distinguished Graduate" of the United States Naval Academy.

He was named to the Walter Camp All-Century Team, was elected into the Cotton Bowl Hall of Fame, spearheaded a successful movement to land North Texas and the Dallas Cowboys the Super Bowl in 2011 and was named to the Navy-Marine Corps Memorial Stadium All-Stadium Team.

Staubach married his high school sweetheart, Marianna, and the couple have been married for 54 years. They have five children, 15 grandchildren and three great grandchildren.



			Passi	ng				Rushing		Total Offense
Year	Comp.	Att.	Pct.	Yds.	Int.	TD	No.	Yds.	TD	Yds.
1962	67	98	68.4	966	3	7	85	265	7	1231
1963	107	161	66.4	1474	6	7	156	418	8	1892
1964	119	204	58.3	1131	10	4	104	-1	2	1130
Career	293	463	63.6	3571	19	18	345	682	17	4253

GU NAVY!

At the Naval Academy, beating Army is important. Plebes yell "Beat Army!" in Bancroft Hall, "Beat Army!" is on every weight in the Naval Academy weight rooms, and alums and fans alike yell "Beat Army!" at the end of Blue & Gold, the Naval Academy's alma mater.

The annual showdown between the two rivals in each sport is deemed the Star Game with the players from the winning team receiving a Star for their letter sweaters. For those sports that face Army multiple times in a season, the Star Game is designated prior to the start of the year.

Navy once again won the Star and overall series against Army in 2020-21. The Mids were 13-7 (.650) in star competitions against the Black Knights and 17-10 (.630) overall.

Navy is 44-4-2 against the Black Knights over the last 50 years in the overall series and 37-4-2 over the last 43 years in the Star series.

Navy leads the all-time series against Army in all sports, 1,114-844-44 (.567)

2020-21 STAR SERIES PRESENTED BY USAA

MEN'S CROSS COUNTRY

Navy repeated as Star champions over Army as the host squad used a victory by team captain Julian Perez and a sweep of the fourth, fifth, sixth and seventh positions to earn a 23-34 win at the USNA Cross Country Course. Racing on a 4.9-mile trail, the Mids' depth was key throughout the contest as their top-seven runners held spots within the top-10 for most of the event.

MEN'S BASKETBALL

Greg Summers notched a double-double and led the Navy men's basketball team in points (17), rebounds (12) and assists (5) during a 69-62 victory over Army. Summers, who posted his first double-double of the season and fourth of his career, totaled 13 points, eight rebounds and two assists in the second half. Patrick Dorsey set a personal career high for points with 13 to go along with a career-best eight rebounds. Cam Davis ended the game with 11 points and both Richard Njoku and Jalen Walker contributed 10 points.

WRESTLING

12

The 20th-ranked Navy wrestling team won four of the final six matches, including a match-clinching 14-3 major decision by 157-pound freshman Andrew Cerniglia, to capture a 20-13 victory over Army at Christl Arena. Heavyweight John Birchmeier broke the 7-7 tie and sparked the Mids' run after scoring a takedown with just three seconds left in his bout to earn the 6-4 victory over Bobby Heald who had never lost a match to the Mids.

MEN'S AND WOMEN'S INDOOR TRACK & FIELD

The Navy men's track and field team posted a 101-80 victory over Army at Gillis Field House. The 101 points scored marked the second consecutive season the Midshipmen recorded triple digits in the meet. The Mids earned max points in seven events, while winning 10 of 17 events to cruise to the victory. Clayton Thompson set the meet record with a Navy record time of 7.87 to win the 60 meter hurdles. Navy clinched the meet by sweeping the 3,000 meter run. Grant Van Valkenburg won the race with a time of 8:13.84, while teammates Julian Perez (8:14.04) and Miguel Mathias (8:19.67) completed the sweep to seal the victory, 93-72.

The Navy women's track and field team recorded a 98-83 victory over Army at Gillis Field House. It was the first time Navy posted consecutive indoor victories over Army since the Midshipmen recorded nine consecutive wins from 2006 to 2014. The 98 points scored by Navy was the most since the Mids posted a 104-77 win in 2014 in Annapolis. It was the most points scored in West Point since tallying 103.5 points in a victory in 2011. Navy won nine of the 17 events on the day, including earning max points in seven events. Sophomore Molly Mangan led the way with first place finishes in the 60 meter dash, 200 meter dash and in the 4X400 meter relay.





EATARMY

WOMEN'S LACROSSE

Trailing 12-10 with 16-and-a-half minutes to play, the No. 19 Navy women's lacrosse team scored the final three goals to claim a 13-12 victory over Army at Michie Stadium in West Point, N.Y. The final 11 minutes were all Navy as team captain Marina Lazarides scored a goal to pull the Midshipmen to within one, 12-11. Ellie Lecker scored her fourth goal of the game to knot the score. With just under four minutes to play, Nicole Victory broke the tie with a goal to put Navy in front 13-12. With time counting down, Lazarides caused a turnover on an Army clear attempt and picked up the loose ball. The Mids were able to close out the game and secure the one-goal win.

MEN'S AND WOMEN'S OUTDOOR TRACK & FIELD

The Navy track and field teams posted a sweep of the 2021 Army-Navy Outdoor Star Meet. The men's team opened the day with a 103-100 victory, while the women's team claimed a 111.5-88.5 win. For the men, it was the ninth consecutive outdoor victory in the series for Navy, while the women claimed their sixth-consecutive outdoor Star.

On the men's side, Navy won nine of the 19 events, while earning maximum points in five events. The women's team won 12 events, including max points in seven events. In addition, the Mids set a pair of school records, while notching five additional performances that rank in the program's all-time top 10.

Senior captain Clayton Thompson tied his own school record in the 110 meter hurdles with a time of 13.98 to finish first in the event. In the javelin, Emma Foster registered a school-record distance of 51.97 meters (170-06) to break her previous mark by 2.49 meters.

MEN'S TENNIS

Derrick Thompson, who won both his doubles and singles matches, was one of six members of the Navy men's tennis team to win at least one match during a 4-1 victory by the Mids over Army. Navy has now won five-straight Star Matches. Thompson clinched the match with a 7-6 (7-3), 6-2 victory at No. 2 singles.

MEN'S AND WOMEN'S SWIMMING & DIVING

Success for the Navy swimming and diving teams continued as both teams defeated Army West Point at Crandall Pool in West Point, N.Y. The Mids won the women's meet by the score of 220-77 and the men's meet by the count of 198-102. The Navy teams combined for 26 victories in the 32 events. Additionally, Mids placed at least first and second in 16 events, at least first, second and third in nine events and first, second, third and fourth (only three can score points) in eight events. Navy has now won the women's meet in each of the last 32 years and the men's meet in 30-straight seasons.

MEN'S LACROSSE

Midfielder Joe deLyra scored a career-high three goals, while Spencer Rees orchestrated a spectacular defensive effort from between the pipes with a career-best 19 saves to lead the 16th-ranked Navy men's lacrosse team to a 9-4 victory over No. 10 Army at Navy-Marine Corps Memorial Stadium. The victory marked Navy's sixth in a row against Army when the Black Knights have been ranked in the top 10. Additionally, the Mids have won five of the last six Star Games.

BASEBALL

Navy scored two runs in the seventh inning to force extra innings and then put up six runs in the eighth inning to come from behind and beat Army, 10-5, in eight innings. Navy freshmen Eduardo Diaz and Logan Keller guided the Midshipmen late in the game as they each had three-RBI doubles in the eighth inning to help Navy to the win. Keller finished with a 2-for-4 game with four RBIs and Diaz went 2-for-5 with three RBIs and two runs scored. Colin Smith also had a multi-hit game after going 2-for-4 with an RBI.



COMMANDER-IN-

The Commander-In-Chief's Trophy is presented annually to the winner of the football competition among the three major service academies — Army, Navy and Air Force — and is named in honor of the President of the United States.

Navy has won the trophy in 11 of the last 18 years and the Mids are 27-10 over the last 37 games against Army and Air Force.

Navy has won the trophy a total of 16 times: 1973, 1975, 1978, 1979, 1981, 2003, 2004, 2005, 2006, 2007, 2008, 2009, 2012, 2013 and 2015, 2019

When there is no clear-cut winner, the trophy remains with the winner of the previous year's competition.

The three-sided trophy stands two-and-a-half-feet tall and is engraved with the academy seals. Reproductions of the three mascots — the Army Mule, the Navy Goat and the Air Force Falcon — are ensconced on the respective sides of this bauble. The trophy is sponsored by the West Point Association of Graduates, the Naval Academy Alumni Association and the Air Force Association of Graduates.

The year in which the trophy is won is engraved on a plate gracing the respective academy's side of the trophy.





history to rush for 300 yards,

running for an Army-Navy Game record 304 yards

and two touchdowns in

Navy's 31-7 rout in 2019.

CHIEF'S TROPHY

1972

Winner – Army Navy 21, Air Force 17 Army 17, Air Force 14 Army 23, Navy 15

1973

☆ WINNER - NAVY ☆
Navy 42, Air Force 6
Air Force 43, Army 10
Navy 51, Army 0

1974

☆ RETAINED BY NAVY ☆ Air Force 19, Navy 16 Army 17, Air Force 16 Navy 19, Army 0

1975

★ WINNER - NAVY ★ Navy 17, Air Force 0 Air Force 33, Army 3 Navy 30, Army 6

1976

☆ RETAINED BY NAVY ☆ Air Force 13, Navy 3

Army 24, Air Force 7 Navy 38, Army 10

1977

Winner – Army Navy 10, Air Force 7 Army 31, Air Force 6 Army 17, Navy 14

1978

☆ WINNER - NAVY ☆
Navy 37, Air Force 8

Army 28, Air Force 14 Navy 28, Army 0

1979

☆ WINNER – NAVY ☆ Navy 13, Air Force 9

Air Force 28, Army 7 Navy 31, Army 7

1980

☆ RETAINED BY NAVY ☆

Air Force 21, Navy 20 Army 47, Air Force 24 Navy 33, Army 6

1981

☆ WINNER - NAVY ☆

Navy 30, Air Force 13 Air Force 7, Army 3 Navy 3, Army 3

1982

Winner – Air Force Air Force 24, Navy 21 Air Force 27, Army 9 Navy 24, Army 7

1983

Winner – Air Force Air Force 44, Navy 17 Air Force 41, Army 20 Navy 42, Army 13

1984

Winner - Army Air Force 29, Navy 22

Army 24, Air Force 12 Army 28, Navy 11

1985

Winner – Air Force Air Force 24, Navy 7 Air Force 45, Army 7 Navy 17, Army 7

1986

Winner – Army Air Force 40, Navy 6 Army 21, Air Force 11 Army 27, Navy 7

1987

Winner – Air Force Air Force 23, Navy 13 Air Force 27, Army 10 Army 17, Navy 3

1988

Winner – Army Air Force 34, Navy 24 Army 28, Air Force 15 Army 20, Navy 15

1989

Winner - Air Force Air Force 35, Navy 7

Air Force 35, Navy / Air Force 29, Army 3 Navy 19, Army 17

1990

Winner - Air Force

Air Force 24, Navy 7 Air Force 15, Army 3 Army 30, Navy 20

1991

Winner – Air Force Air Force 46, Navy 6 Air Force 25, Army 0 Navy 24, Army 3

1992

Winner – Air Force Air Force 18, Navy 16 Air Force 7, Army 3 Army 25, Navy 24

1993

Retained by Air Force

Navy 28, Air Force 24 Air Force 25, Army 6 Army 16, Navy 14

1994

Winner – Air Force Air Force 43, Navy 21 Air Force 10, Army 6 Army 22, Navy 20

1995

Winner – Air Force Air Force 30, Navy 20 Air Force 38, Army 20

Army 14, Navy 13

Winner – Army Navy 20, Air Force 17 Army 23, Air Force 7 Army 28, Navy 24

1997

Winner – Air Force Air Force 10, Navy 7 Air Force 24, Army 0 Navy 39, Army 7

1998

Winner – Air Force Air Force 49, Navy 7 Air Force 35, Army 7 Army 34, Navy 30

1999

Winner – Air Force Air Force 19, Navy 14 Air Force 28, Army 0 Navy 19, Army 9

2000

Winner – Air Force Air Force 27, Navy 13 Air Force 41, Army 27 Navy 30, Army 28

2001

Winner – Air Force Air Force 24, Navy 18 Air Force 34, Army 24 Army 26, Navy 17

2002

Winner – Air Force Air Force 48, Navy 7 Air Force 49, Army 30 Navy 58, Army 12

2003

☆ WINNER - NAVY ☆
Navy 28, Air Force 25

Air Force 31, Army 3 Navy 34, Army 6

2004

★ WINNER - NAVY ☆ Navy 24, Air Force 21 Air Force 31, Army 22

Navy 42, Army 13

☆ WINNER - NAVY ☆
Navy 27, Air Force 24
Army 27, Air Force 24

Navy 42, Army 23 **2006**

★ WINNER - NAVY ★ Navy 24, Air Force 17 Air Force 43, Army 7 Navy 26, Army 14

2007

★ WINNER - NAVY ★ Navy 31, Air Force 20 Air Force 30, Army 10 Navy 38, Army 3

2008

★ WINNER - NAVY ★ Navy 33, Air Force 27 Air Force 16, Army 7 Navy 34, Army 0

2009

☆ WINNER - NAVY ☆
Navy 16, Air Force 13 (OT)
Air Force 35, Army 7
Navy 17, Army 3

2010

Winner – Air Force Air Force 14, Navy 6 Air Force 42, Army 22 Navy 31, Army 17

2011

Winner – Air Force Air Force 35, Navy 34 (OT) Air Force 24, Army 14 Navy 27, Army 21

2012

☆ WINNER - NAVY ☆
Navy 28, Air Force 21 (OT)
Army 41, Air Force 21
Navy 17, Army 13

2013

★ WINNER - NAVY ★ Navy 28, Air Force 10 Air Force 42, Army 28 Navy 34, Army 7

2014

Winner – Air Force Air Force 30, Navy 21 Air Force 23, Army 6 Navy 17, Army 10

2015

★ WINNER - NAVY ☆ Navy 33, Air Force 11 Air Force 20, Army 3 Navy 21, Army 17

2016

Winner – Air Force Air Force 28, Navy 14 Air Force 31, Army 12 Army 21, Navy 17

2017

Winner – Army Navy 48, Air Force 45 Army 21, Air Force 0 Army 14, Navy 13

2018

Winner – Army Air Force 35, Navy 7 Army 17, Air Force 14 Army 17, Navy 10

2019

★ WINNER - NAVY ★ Navy 34, Air Force 25 Air Force 17, Army 13 Navy 31, Army 7

2020

Winner – Army Air Force 40, Navy 7 Army 15, Navy 0 Army 10, Air Force 7





AMERICAN ATHLETIC CONFERENCE

The American Athletic Conference consists of 12 prestigious institutions: the University of Central Florida, the University of Cincinnati, East Carolina University, the University of Houston, the University of Memphis, the U.S. Naval Academy (in football only), the University of South Florida Southern Methodist University, Temple University, Tulane University, the University of Tulsa, and Wichita State University (in basketball and Olympic sports).

Under the leadership of commissioner Mike Aresco, the American Athletic Conference has fashioned an impressive list of accomplishments in the competitive arena, in the classroom and in support of student-athlete welfare. The American is firmly established as a Power 6 conference thanks to its collection of national team and individual championships, football and basketball postseason victories, expansive media rights contract with ESPN, and its commitment to providing the highest levels of support for student-athletes.

The league has produced four NCAA championship teams in addition to three New Year's Six bowl champions (UCF in 2013 and 2017; Houston in 2015), two NCAA Men's Final Four participants, six Women's Final Four teams, an NIT champion, 13 NCAA individual championships, and a Rhodes Scholar. Additionally, American Athletic Conference teams have advanced to the College World Series, qualified for the match play round of the NCAA Men's Golf Championship and registered multiple top-10 finishes at the NCAA Cross Country and Outdoor Track and Field championships.

The American has seen a member school claim a spot in a New Year's Six bowl six times in the league's first eight football seasons, including the 2020 campaign, when Cincinnati reached the Chick-fil-A Peach Bowl. The American finished the 2019 football season with four top-25 teams; among the 10 FBS conferences, only the SEC and Big Ten had more ranked teams in the final polls.

Individual teams in The American have enjoyed some of their best football seasons in program history as members of the conference. UCF finished in the national top 10 twice as a conference member – in 2013 and 2017. Houston went 13-1 in the 2015 football season, setting a school record for wins, while Navy won a program-record 11 games in 2015, its first season in the conference, and matched that mark with its 2019 campaign. Memphis, which had not won 10 games in a season since 1938, has registered three 10-win seasons in the last six years (2015, 2017, 2019), including a school-record 12 wins in 2019. Temple enjoyed its first 10-win season in school history in 2015. South Florida finished in the top 25 for the first two times in program history (2016, 2017). Cincinnati registered its third and fourth 11-win seasons in program history in 2018 and 2019 and was ranked No. 8 at the end of the 2020 season. SMU returned to national prominence in 2019 with a 10-win season, during which the Mustangs were ranked as high as No. 14 nationally. Tulsa returned to the top 25 for the first time in 11 years in 2020. East Carolina earned a top-20 ranking in 2014, while Tulane has played in three consecutive bowl games for the first time in school history. Since the conference's reconstitution in 2013-14, teams from The American have registered top-10 national rankings in football, men's basketball, women's basketball, baseball, men's soccer, women's soccer, women's lacrosse, men's golf, men's cross country and men's track and field.

Under The American's banner, Houston's men's basketball team reached the 2021 NCAA Final Four and was ranked No. 3 in the final coaches' poll, while Memphis claimed the 2021 NIT title. Houston's men's track and field team took third place at the 2018 and 2019 NCAA Outdoor Championships. Tulsa has registered top-six national finishes at the 2019 and 2020 NCAA Men's Cross Country Championships.

American Athletic Conference student-athletes have distinguished themselves in all facets of intercollegiate athletics. Memphis quarterback Brady White was the 2020 winner of the National Football Foundation's James V. Campbell Trophy as the top scholar-athlete in college football. Temple linebacker Tyler Matakevich won the Bednarik Award and the Nagurski Trophy as the nation's top defensive player in 2015, while Tulsa linebacker Zaven

Collins repeated that feat in 2020. Houston's Ed Oliver won the 2017 Outland Trophy as the nation's best interior lineman. The American has had three top-10 Heisman Trophy finishes as UCF quarterback McKenzie Milton was eighth in 2017 and sixth in 2018, while Navy quarterback Keenan Reynolds was fifth in 2015. Reynolds was also selected as the winner of the 2016 AAU James E. Sullivan Award as the nation's top amateur athlete.

Additionally, SMU's Avery Acker was chosen as the Division I women's volleyball Academic All-America of the Year in 2015, while Tulsa cross country standout Kirk Smith was chosen as a Rhodes Scholar in the fall of 2016.

American Athletic Conference alumni have made their mark in professional and international sports as well, beginning with the selection of UCF quarterback Blake Bortles by the Jacksonville Jaguars with the No. 3 pick in the 2014 NFL Draft. A number of American Athletic Conference athletes have been selected in the first round of the professional entry drafts in football, basketball, baseball and soccer, including former Memphis center James Wiseman, who was the No. 2 pick in the 2020 NBA Draft, and former Wichita State thirdbaseman Alec Bohm, the No. 3 selection in the 2018 Major League Baseball Draft. Former SMU standout Bryson DeChambeau, who was the 2014 American Athletic Conference individual champion, went on to win the 2015 NCAA Championship, the 2015 US Amateur title and has since become one of the top players on the PGA Tour, including a win at the 2020 U.S. Open. Former Memphis tennis player Joe Salisbury, a 2014 all-conference selection, has gone on to win the 2020 Australian Open men's doubles championship and the 2021 French Open mixed doubles title. Former Tulane standout Dominik Koepfer has earned a top-50 world ranking in men's tennis. Cincinnati's Jordan Thompson was named to the 12-player United States Olympic volleyball team, which will compete in Tokyo in 2021. The American announced a lucrative and comprehensive media rights extension with ESPN in May of 2019, providing the conference with a stronger and more extensive presence on ESPN's primary television networks (ABC, ESPN, ESPN2, ESPNU). Since the extension took effect in the 2020-21 academic year, a minimum of 40 regular-season football telecasts and 60 regular-season men's basketball games per season will appear on those primary networks. Nearly every conference-controlled game in all sports will appear either on an ESPN network or on ESPN+. The football championship game, all rounds of the men's basketball championship, and multiple rounds of the women's basketball championship, will be on linear ESPN television networks.

The first six American Athletic Conference Football Championships were televised by ABC as part of Championship Saturday. Subsequent championship games will appear on either ABC or ESPN through the duration of the 12-year extension.


American Athletic Conference teams have access to the pinnacle of college football's postseason structure. An American representative would be chosen for the College Football Playoff semifinals if it is among the top four teams in the CFP selection committee's final ranking. Otherwise, the league would place its champion in a New Year's Bowl if it is ranked higher than the champions of Conference USA, the Mid-American Conference, the Mountain West Conference and the Sun Belt Conference.

Additionally, The American holds primary or secondary partnerships with an expansive group bowls for the new cycle, which began in 2020, ensuring multiple annual matchups against the nation's top conferences and providing desirable postseason destinations for member institutions.

Away from the competitive arena, The American has established itself as a leader in the area of student-athlete wellness, both through the adoption of NCAA autonomous legislation on matters including full cost of attendance and nutrition. The conference, in conjunction with its Student-Athlete Advisory Committee has also launched the Pow6rful Minds campaign to improve awareness and education on mental issues and recognize the scholarly achievements of the conference's student-athletes.



UNITED STATES



USNA MISSION STATEMENT

"To develop midshipmen morally, mentally and physically and to imbue them with the highest ideals of duty, honor and loyalty in order to graduate leaders who are dedicated to a career of naval service and have potential for future development in mind and character to assume the highest responsibilities of command, citizenship and government."

USNA QUICK FACTS

Location	Annapolis, Md.
Founded	
Superintendent	Vice Adm. Sean S. Buck, USN
Commandant of Midshipmen (Col. James "J.P." McDonough III, USMC
Enrollment	4,400

CLASS OF 2025 PROFILE

Midshipmen were admitted from every state in the country, as well as the District of Columbia, American Samoa, Guam, and Northern Mariana Islands. International Midshipmen from Egypt (1), Fiji (1), Ghana (1), Indonesia (2), Jordan (1), Maldives (1), Malaysia (1), Peru (1), Philippines (2), Sri Lanka (1), Taiwan (1), Thailand (1), and Tunisia (2). Alumni Sons and Daughters77 (55 sons and 22 daughters) Military Background (Former Enlisted)*...... Navy 63, Marine Corps 13 * Includes 21 Direct Accessions from the Fleet (19 USN and 2 USMC) and 55 from the Naval Academy Prep School (44 USN and 11 USMC)

NAVY ASSIGNMENTS

Graduates of the Naval Academy entering the Navy do so as ensigns and have the following service options:

- Aviation pilot, flight officer
- Special Operations explosive ordnance disposal
- Navy Special Warfare
- Surface Warfare conventional, nuclear powered
- Submarines
- · Restricted Line and Staff Corps Civil Engineering, Information Professional, Cryptologic Warfare, Intelligence, Aviation Maintenance Duty Officer, Medical, Oceanography, Supply Corps. These communities have a limited number of billets and make up no more than five percent of USNA accessions to the Navy.

MARINE CORPS ASSIGNMENTS

Graduates enter the Marine Corps with a rank of second lieutenant. Those officers have the following service options:

- · Aviation Air Command and Control, Anti-Air Warfare, Aviation Maintenance, Aviation Supply, Pilot]
- Ground Armor, Artillery, Communications (information systems), Engineering, Financial Management, Infantry, Logistics, Military Police
- Cyber

Commandant of Midshipmen

From the first athletic competition played on the gridiron in 1879 to Navy's recent triumphs, several events, people, rivalries and personalities have shaped the entire Naval Academy athletic program. Below is a look at just some of the history and traditions that make Navy one of the most storied programs in all of collegiate athletics.

ANCHORS AWEIGH

"Anchors Aweigh" was written by Lt. Charles Zimmermann, Musical Director of the Naval Academy in 1906, with the lyrics provided by Alfred H. Miles of the Class of 1906, as a fight song for the 1907 graduating class instead of the usual class march Zimmermann had composed for previous classes. The song made its debut at the 1906 Army-Navy game, and when the Midshipmen won the game, the song became traditional at this game. It gained national exposure in the 1920s and 1930s when it was heard on the radio and was in a number of popular movies. In 1997 a one-hour documentary on the history of Navy football, titled "Anchors Aweigh for Honor and Glory", was produced by NFL Films. The film was deemed a success by both critics and fans alike. Here are the words:

Stand Navy down the field, Sails set to the sky, We'll never change our course, So Army you steer shy. Roll up the score, Navy, Anchors Aweigh, Sail Navy down the field, And sink the Army, Sink the Army Grey

BILL THE GOAT

The first recorded use of a goat mascot for Navy athletic teams was in 1893 when an animal named El Cid (The Chief) was turned over to the Brigade by young officers of the USS New York. El Cid helped Navy to a 6-4 triumph over Army that year. Two cats, a dog, and a carrier pigeon have also enjoyed brief reigns as the Navy mascot, but goats have served without interruption since 1904.

Bill XXXVI (36) and Bill XXXVII (37) are the current mascots. A group of midshipmen from the 8th company, known as Team Bill, are trained as goat handlers to ensure the goats' safety, security and comfort on the sidelines during football games.

BLUE & GOLD

This song was written in 1923 by Cmdr. Roy de Saussure Horn, USN (Ret.) with music composed by J.W. Crosley. Following every home athletic competition, the team faces its fans with its hand on its heart and sings the following:

Now, colleges from sea to sea May sing of colors true; But who has better right than we To hoist a symbol hue? For sailors brave in battle fair, Since fighting days of old, Have proved the sailor's right to wear The Navy Blue and Gold



HISTORY

ENTERPRISE BELL

From the bridge of the famed World War II aircraft carrier, it has been a part of the Naval Academy tradition since 1950. The late Admiral Harry W. Hill, then Superintendent, was instrumental in bringing the "E" Bell to Annapolis. It rings during special ceremonies honoring the sports teams that won the N-Star against Army. The bell is stationed in front of Bancroft Hall.

MIDSHIPMAN

The word midshipman first appeared in English in the 17th century in the form of the word midshipman to designate those men who were stationed "amidships," i.e. in the waist or middle portion of the vessel, while on duty. By 1687, however, the second 's' had been dropped to give the current form of the word. Midshipmen were originally boys, sometimes as young as seven or eight, who were apprenticed to sea captains to learn the sailor's trade.

In the early days of the American Navy, midshipmen trained aboard ship until they were eventually commissioned as ensigns. With the founding of the Naval Academy in 1845, it became possible, as it still is, for a midshipman to enter the Navy directly from civilian life. The name of students at the Naval Academy changed several times between 1870 and 1902, when Congress restored the original title of Midshipman, and it has remained unchanged since.

ATHLETIC FAGILITIES

Navy is dedicated to providing its student-athletes top-notch game day and practice atmospheres in every sport. Navy annually ranks among the league leaders in attendance in nearly every sport, and has hosted numerous Patriot League and NCAA Championship events. Recently, many of the facilities have undergone extensive renovations, showing Navy's commitment, dedication and passion to provide the very best for its athletes.

Navy has played host to the NCAA Men's Lacrosse Quarterfinals six times, the NCAA Women's Lacrosse Championship Weekend, the season-opening Veterans Classic for men's basketball featuring some of the top teams in the country including two teams that went to the Final Four the same year they participated, Michigan State and North Carolina, the College Squash Association Individual Championship, the CWPA Eastern Water Polo Championship, the EIWA Wrestling Championship, the NCAA Zone Diving Championship, the ECAC Swimming Championship, the Women's Intercollegiate Sailing National Championship, the ECAC and the USAG Collegiate Gymnastics Championship, is the yearly home of the Military Bowl and in 2017 hosted the Naval Academy Baseball Classic exhibition game between the Washington Nationals and Boston Red Sox at Terwilliger Brothers Field at Max Bishop Stadium. In 2018, the Naval Academy hosted an NHL hockey game at Navy-Marine Corps Memorial Stadium between the Washington Capitals and the Toronto Maple Leafs. The Glenn Warner Soccer Facilitiy hosted the U.S. Men's National Team for a 10-day training camp in the summer of 2019.

In addition, Navy has also played host to Patriot League championships in the following sports: men's and women's basketball, men's and women's soccer, baseball, men's and women's tennis, men's and women's indoor and outdoor track and field, men's and women's lacrosse, men's and women's cross country, men's and women's yolleyball and men's and women's swimming and diving.

Navy's facilities have also undergone major renovations and construction improvements, from the building of the \$52 million Wesley A. Brown Field House to a \$64 million overhaul of Navy-Marine Corps Memorial Stadium that gives the Midshipmen a dominant home-field football presence and made the facility the finest in college lacrosse.

The renovation of Ricketts Hall was completed this fall with the 25,000 square foot Ron Terwilliger Center for Student-Athletes at Ricketts Hall (\$27 million), which will provide the public with extensive information regarding the physical mission and will provide much needed program space for the varsity teams including a new auditorium. The center also includes a 5,000 square-foot rehabilitation center for student-athletes.

Other major facility improvements include the \$18.5 million Brigade Sports Complex, the \$18 million Hubbard Hall Rowing facility renovation, a \$10 million renovation to the Lejeune Hall pool that included new tile throughout both the 50 meter pool and dive well, a replacement of the dive towers and the addition of video boards, a \$5 million renovation of Rip Miller Field (removed crown, installed vertical drainage, replaced bleacher and press box), the \$1.8 million Willis Bilderback-

Dinty Moore Navy Lacrosse Hall of Fame, a \$6 million renovation at the Naval Academy Golf Course, a \$3 million expansion of the Prager Family squash facility at Halsey Field House that added a doubles squash court, new bleacher seating, digital displays and upgraded team spaces, the \$5 million Prusmack Rugby complex, a \$5.1 million renovation and expansion of the Halsey Field House multipurpose basketball facility giving both teams new locker rooms, player lounges with adjacent film rooms, expanded athletic training room with dedicated hydrotherapy room and new coaches' locker rooms and a \$1.2 million renovation to Max Bishop Stadium (baseball) for lights and a new video board.

Other facility improvements have included the Athletic Hall of Fame at Lejeune Hall, a new scoreboard and outdoor track surface for men's and women's track & field at Ingram Field, Ricketts Hall training room expansion, a new video board at Alumni Hall, a new press box at the Glenn Warner Soccer facility, new hammer throw venues for track & field, installation of FieldTurf in Halsey Fieldhouse, a new scoreboard at Lejeune Hall and new wrestling locker rooms, as well as major renovations at Macdonough Hall for water polo.







Navy-Marine Corps Memorial Stadium was initially renovated with the first of three phases over a four-year time period (2002-05) and transformed into a state-of-the-art multi-use facility hosting Navy football, sprint football and men's and women's lacrosse as well as a myriad of other local, regional, national and international events.

A fourth phase (2011-15) of renovations enhanced the venue's recruiting suites, hospitality facilities, scoreboards and locker rooms.

The \$78M project was privately funded by the Naval Academy Foundation and the Naval Academy Athletic Association (NAAA). 360 Architecture of Kansas City, Kan. and Alt, Breeding, Schwarz of Annapolis, Md. directed the design.

The newest components include two state-of-the-art video scoreboards, chair back seating, ADA seating platforms and access ramps, concession stands, end zone seating, luxury suites, and additional sideline seating created by lowering the playing field to give the stadium a more intimate look and feel.

In 2004, a 12,000 square-foot banquet facility was constructed to host class reunion dinners and other Naval Academy functions.

The first floor Admiral William Lawrence N-Room houses plaques listing the names of all USNA varsity letterwinners and can seat 600 for a banquet or formal dinner.

The second floor is the home of the Bilderback-Moore Navy Lacrosse Hall of Fame. The James H.H. Carrington Room is part of the Hall of Champions that displays lacrosse photos, trophies, memorabilia and a multimedia presentation representing the proud tradition of Navy lacrosse.

The banquet rooms are serviced by a full kitchen and bar areas with a fully-integrated audio and video system that features ten large screen televisions and the ability to give business presentations on both levels of the banquet facility.

The banquet facility is just one of many hospitality areas located in the stadium complex. Ten sideline suites are located on the lower east side of the stadium and

eight in the south end zone. Large party tents are utilized with great views of the field in the southeast and southwest corners of the facility. Class reunions are frequently held in Class Ring North, located behind the battle arches in the north end, offering alumni an in-stadium tailgating opportunity.

A renovated press tower was completed prior to the 2004 season.

The fourth level, named the Flag Bridge, was erected under the old press area in the seating bowl. It has 71 permanent seats in front of additional stools, tables and chairs which allows for flexibility in hosting game day viewing or special events on non-game days.

The fifth level is dedicated to the writing press, radio booths, coaches' booths, scoreboard, public address and operations areas and the sixth level holds six suites.

In 2005, the lower concourse restrooms were expanded and the concourse was totally resurfaced. A major change to the stadium came with the installation of a new synthetic field surface which allows the stadium to be used 365 days a year.

In the summer of 2010, four luxury boxes, a television booth and camera locations were constructed on the Upper East Side. The relocation of the television production allows television to better capture the Navy sideline and Brigade of Midshipmen. In order to enhance the Stadium's ADA capabilities, two new elevators make stops at the lower portion of the upper deck to allow for fans to access their seats via a pedestrian bridge.

In the summer of 2011, a new playing surface was installed at Navy-Marine Corps Memorial Stadium. The monoblade monofilament turf system was installed by FieldTurf making Navy the first FBS program with this type of field.

In the summer of 2013 two new state-of-the-art high-definition video boards were installed, the brand new construction of two enclosed recruiting and hospitality reception areas (Yeager and Minter Pavilions) were completed in the south end zone

INEGORPS SEADUM

and the home team locker from was completely refurbished. The Yeager Pavilion, on the press box side of the stadium, is also home of the Cmdr. Michael B. Clark and Lisa Quadrini Postgame Media Center.

In the summer of 2014, following a private dedication, the east tower formally became known as Akerson Tower, named in honor of distinguished Naval Academy graduate, Daniel F. Akerson '70. Additionally, two identical club lounges (The Athletic and Scholarship Programs Trustee Club and the 1963 Football Team Club), with dedicated seating, were constructed on either side of the existing Akerson Tower upper-level suites to provide a premium game day experience for up to 350 people. The two clubs officially opened before the 2015 season. Two additional suites were also added with the new club level.

In 2016, a new south end zone video board was added to match the exact size and dimensions of the north end board. This gives the stadium two of the largest boards in the country in venues of comparable size.

The stadium also got new Field Turf in the summer of 2019.

In the summer of 2021, ALL IN nameplates were affixed to a section of benches in the midshipmen seating area. The name plates represent those season ticket holders who donated their 2020 football season tickets during the Coronavirus pandemic. Due to county and state health guidelines, general public fan attendance was prohibited during the 2020 football season in Annapolis.

The multi-purpose nature of Navy-Marine Corps Memorial Stadium has allowed it to play host to six NCAA Men's Lacrosse Quarterfinals, the 2005 NCAA Women's Lacrosse Championship, the 2005 Women's Lacrosse World Cup, the 2013 First and Second Rounds of the NCAA Women's Lacrosse Tournament, Major League Lacrosse games, as well as numerous high school, professional and local youth events. The stadium is the home of the Military Bowl and the site of several Baltimore Ravens'

practices. In March of 2018 it hosted an NHL game between the Washington Capitals and the Toronto Maple Leafs and a DC United soccer game.

The memorial aspects of the original structure were preserved and enhanced during the renovations. More than 8,000 chair back memorial plates were removed, refurbished and reinstalled in the new seats. Hundreds of memorial plaques received the same treatment and are featured on the Memorial Plaque Wall in the North Memorial Plaza. Battle arches and class arches have been constructed to tell the illustrious story of the Naval Services. Each combination of battle arches contains a history lesson on the left arch and a description of the particular battle on the right. Each and every battle fought by either the Navy or Marine Corps is depicted through the use of color-coded battle streamers allowing visitors to chronologically view the story of the brave men and women who we honor for their service to our country. There was also an arch dedicated to those that went on to serve in the Air Force.

The stadium was rededicated on Oct. 8, 2005 before Navy's annual battle with Air Force. The Mids won the game 27-24.

The dedication plaque for Navy-Marine Corps Memorial Stadium reads as follows:

"This Stadium is dedicated to those who have served and will serve as upholders of the traditions and renown of the Navy and Marine Corps of the United States.

May it be a perpetual reminder that the Navy and Marine Corps are organizations of men trained to live nobly and serve courageously in peace, champions of our integrity; in war, defenders of our freedom."

NAVY-MARINE CORPS MEMORIAL STADIUM THE CONSTRUCTION

Navy unveiled its newest pride and joy, the \$3 million dollar Navy-Marine Corps Memorial Stadium, before 25,000 spectators by beating William & Mary, 29-2, on Sept. 26, 1959. Joe Bellino scored the first points in stadium history on a 53-yard touchdown run, while fullback Joe Matalavage rumbled for an 86-yard touchdown run. Quarterback Jim Maxfield led the Navy offense to two more touchdowns as the Midshipmen piled up 289 yards rushing while holding The Tribe to just 101 yards of total offense.

"I remember that we were all very proud of our new stadium and so impressed with how big and beautiful it was," Jim Dunn, an offensive center and captain of the 1959 squad, told the Annapolis Capital. "That stadium really helped put Navy football on the map. It made home games much more of an event."

Plans to construct a new stadium actually began more than two decades before and in 1939, the Naval Academy Athletic Association bought a 106-acre tract of farmland in West Annapolis.

By 1941, architects had completed preliminary plans and specifications, so rough grading of the former Davis-Smith site began.

However, World War II intervened and delayed construction of the stadium until 1956. That is when a survey showed the available athletic space for the Naval Academy intramural program to be woefully inadequate. Demolishing Thompson Stadium, home to Navy football since 1912, would free up five acres of valuable on-campus space for outdoor exercise activities.

Thompson Stadium had become terribly outdated in terms of seating, parking and other amenities and had deteriorated tremendously during its 48-year existence.

Academy officials estimated it would require \$300,000 in renovations just to restore the stadium to limited utility without adding another seat, parking space or improved facilities. As a result, a drive to raise private funds for a new stadium began and was coordinated by Rear Admiral William R. Smedberg III, Superintendent of the Naval Academy at the time. Captain Eugene B. Fluckey served as campaign director and is credited with generating contributions that more than covered the cost of constructing the stadium. The stadium was funded by thousands of dedicated alumni, sailors, marines and friends of the United States Naval Academy, who donated the \$3 million in private gifts. As a result, Navy was able to build a stadium that was worthy of its great football tradition.

"Thompson Stadium wasn't much to speak of. It was like a high school stadium to most of the players," quarterback Joe Tranchini told the Capital. "Navy-Marine Corps Memorial Stadium was definitely a major upgrade."

A portion of this story was reprinted from the Annapolis Capital.



NAVY-MARINE CORPS MEMORIAL STADIUM SIGNIFICANT DATES

This year marks the 63rd year Navy has played football at Navy-Marine Corps Memorial Stadium. This 34,000-seat facility was built at a cost of \$3 million with all of the money raised through private contributions. The stadium was dedicated on Sept. 26, 1959, when Navy defeated William & Mary 29-2 and was rededicated on Oct. 8, 2005, when Navy defeated Air Force 27-24.

In the 280 games played in the stadium, the Midshipmen have attracted 7,336,304 fans. Navy drew the largest crowd in stadium history in 2013 when 38,225 fans packed Navy-Marine Corps Memorial Stadium to watch Navy beat Air Force 28-10.

Ås it heads into the 2021 season, Navy owns a 170-107-1 (.620) record in games played at Navy-Marine Corps Memorial Stadium.

SIGNIFICANT MOMENTS

Sept. 26, 1959 - Navy defeats William & Mary 29-2 in the first game played at the stadium

Sept. 24, 1960 – President Eisenhower watches as the Midshipmen defeat Villanova 41-7.

Nov. 12, 1960 – Heisman Trophy winner Joe Bellino of Navy sets a school record by scoring four touchdowns in a 41-6 win over Virginia.

Oct. 26, 1963 – Heisman Trophy winner Roger Staubach leads the Mids to a 24-12 win over unbeaten Pittsburgh by completing 14-of-19 passes, seven to Jim Campbell.

Sept. 23, 1967 – Navy receiver Rob Taylor sets school records for most catches (10) and most yards receiving (140) in a game, as Navy beats Penn State 23-22 when Taylor catches a 16-yard TD pass with 57 seconds left.

Nov. 12, 1977 – Navy beats Georgia Tech 20-12 as Naval Academy alumnus President Jimmy Carter watches.

Sept. 12, 1981 - Navy defeats The Citadel for its 500th all-time win.

Nov. 7, 1981 – Eddie Meyers sets a Navy record for most rushing yardage in a game with 298 yards and four touchdowns in the Mids' 35-23 win over Syracuse.

Nov. 17, 1984 – Navy defeats second-ranked South Carolina 38-21 in one of the biggest upsets ever for the Mids. It marks only the third time Navy has beaten an opponent ranked this high.

Sept. 22, 1990 – Alton Grizzard becomes Navy's all-time career total offense leader in a 23-21 win over Villanova.

Oct. 5, 1996 – The Mids explode for 64 points to top Duke 64-27 on Homecoming.

Nov. 9, 1996 – Navy clinches its first winning season since 1982 with a 30-14 victory over Delaware.
Sept. 13, 1997 – Chris McCoy ties an NCAA record by rushing for three touchdowns on consecutive carries, as Navy defeated Rutgers 36-7.

Oct. 18, 1997 – Gerald Wilson returns an interception 95 yards for a touchdown, as Navy defeats VMI 42-7. The 95-yard interception return is a stadium record and second longest in school history.

Nov. 22, 1997 – Pat McGrew had a 91-yard touchdown run, second longest in school history and longest in stadium history, as Navy rolls over Kent State 62-29.

Nov. 22, 2003 – Quarterback Craig Candeto directed touchdown drives on all eight possessions he played as Navy destroyed Central Michigan 63-34 in front of a Senior Day crowd of 29,527. The win made Navy bowl eliqible for the first time since 1996.

Nov. 20, 2004 – Seniors Kyle Eckel, Aaron Polanco and Eric Roberts rushed for two touchdowns apiece as Navy routed Rutgers 54-21, in front of a Senior Day crowd of 33,615. Navy, which scored 47-consecutive points in the game, rushed for 476 yards and 613 yards of total offense. The victory gave the Mids an undefeated record at home for the first time since 1996.

Oct. 8, 2005 – On a day that was already special because of the rededication of Navy-Marine Corps Memorial Stadium, sophomore Joey Bullen made it even more memorable by drilling a 46-yard field goal with four-tenths of a second remaining to give Navy a thrilling 27-24 comeback victory over Air Force.

Aug. 30, 2008 – Shun White rushed for a school-record 348 yards and three touchdowns on just 19 carries to lead Navy to a season-opening 41-13 victory over Towson.

Nov. 1, 2008 – Linebacker Clint Sovie's 42-yard fumble return for a touchdown with 37 seconds left in regulation capped a 20-point rally in the final 9:16 to send the game into overtime and quarterback Ricky Dobbs' one-yard run in overtime gave Navy a miraculous 33-27 overtime victory over Temple.

Sept. 26, 2009 – Navy celebrated the 50th anniversary of the first game played at Navy-Marine Corps Memorial Stadium by wearing replica 1959 jerseys against Western Kentucky. Quarterback Ricky Dobbs rushed for 143 yards and four touchdowns in the 38-22 victory.

Oct. 3, 2009 – The Navy defense completely shut down the nation's top rushing offense, while junior kicker Joe Buckley drilled three field goals, including a 38-yarder in overtime, to lead Navy to a 16-13 victory over Air Force in front of a sellout crowd of 37,820.

Nov. 14, 2009 – Ricky Dobbs rushed for a Navy-Marine Corps Memorial Stadium-record five touchdowns on 26 carries to help lead Navy to a 35-18 victory over Delaware.

Oct. 20, 2012 – Navy scored 10 points in the final 5:30 to come from behind and shock Indiana 31-30 in front of 33,441 fans on Homecoming. Keenan Reynolds hit Matt Aiken with a touchdown pass with 2:02 remaining to give Navy the lead and a Parrish Gaines interception clinched the Mids' first win over a BIG TEN opponent at home since 1926.

Oct. 26, 2013 – One week after missing an extra-point in the second overtime that cost his team a chance to defeat Toledo, Nick Sloan redeemed himself against Pittsburgh booting a 30-yard field goal as time expired to give Navy a thrilling 24-21 come-from-behind victory.

Oct. 25, 2014 – Keenan Reynolds rushed for 251 yards and three touchdowns on 39 carries to give Navy a 49-39 Homecoming victory over San Jose State. Reynolds' first touchdown of the day set the school record for career rushing touchdowns with 50.

Nov. 15, 2014 – Keenan Reynolds rushed for a career-high 277 yards and a stadium-record six touchdowns to lead Navy to a 52-19 victory over Georgia Southern.

Sept. 19, 2015 – Keenan Reynolds ran for five touchdowns and 142 yards as the Midshipmen dominated East Carolina in their American Athletic Conference debut 45-21.

Oct. 3, 2015 – Keenan Reynolds rushed for 183 yards to lead Navy to a 33-11 rout of Air Force. It was Navy's largest margin of victory in the series since 1978.

Oct. 31, 2015 – Keenan Reynolds scored twice in the fourth quarter to tie the collegiate mark for career rushing touchdowns and Navy set a school record with three 100-yard rushers in a 29-17 victory over USF. Reynolds finished with 117 yards rushing, while Chris Swain rushed for a gamehigh 131 yards and Dishan Romine had 117 yards. It marked the first time in program history that three players each rushed for 100 or more yards in a game.

Nov. 14, 2015 – Keenan Reynolds shatted the FBS career rushing touchdown record, scoring four rushing touchdowns against SMU in Navy's 55-14 rout of the Mustangs. The four rushing touchdowns gave Reynolds 81 in his career, surpassing Montee Ball's record of 77.

Dec. 28, 2015 – Keenan Reynolds wrapped up his record-setting career in spectacular fashion, rushing for three scores and passing for another to lead Navy to a 44-28 victory over Pittsburgh in the Military Bowl. Reynolds' final touchdown, with 4:19 remaining, clinched the win and gave him 88 total touchdowns for his career, breaking the tie with Louisiana Tech's Kenneth Dixon for most touchdowns in FBS history. The win was the 11th on the year for Navy, which is a school record.

Oct. 22, 2016 – Will Worth rushed for 115 yards and threw two touchdown passes to help lead Navy to a 46-40 victory over #6 Houston. It was Navy's first win over a team ranked in the Top 10 since 1984. Navy entered the game as a 17-point underdog, but shredded the No. 1-ranked rushing defense in the country for 306 yards on the ground. Josiah Powell's 34-yard interception return for a touchdown was the big play of the game.

Oct. 7, 2017 – Zach Abey threw a 16-yard touchdown pass to Tyler Carmona with 15 seconds left to lead Navy to a 48-45 victory over Air Force in front of a stadium-record crowd of 38,792.

Nov. 11, 2017 – Malcolm Perry rushed for 282 yards and four touchdowns in his first career start at quarterback and backup kicker JR Osborn hit an 18-yard game-winning field goal as time expired to give Navy a 43-40 victory over SMU. Perry's 282 yards rushing are the third most in school history.

Dec. 28, 2017 – Zach Abey came off the bench to rush for five touchdowns, and starting quarterback Malcolm Perry ran for 114 yards and two touchdowns as Navy rolled to an easy 49-7 victory over Virginia in the Military Bowl presented by Northrop Grumman.

Oct. 5, 2019 – Malcolm Perry scored on a 4-yard touchdown run with 23 seconds remaining to give Navy a stunning 34-25, victory over Air Force. The Falcons had scored 16 consecutive points in the final quarter and took the lead on a 1-yard run by Taven Birdow with 3:15 left in the game. However, Perry led an 11-play, 75-yard scoring drive to claim the victory in the first leg of the Commander-In-Chief's Trophy. Navy linebacker Tony Brown returned a fumble 7 yards in the closing seconds to round out the scoring.

Oct. 26, 2019 – Bijan Nichols kicked a 48-yard field goal as time expired and Navy edged Tulane 41-38. Nichols' kick - a yard shy of a career long - capped a seven-play drive in the final 61 seconds to secure bowl eligibility for the Midshipmen for the 15th time in 17 years. Sophomore fullback Jamale Carothers rushed for a career-high 154 yards and accounted for four touchdowns and quarterback Malcolm Perry rushed for 142 yards and threw for a touchdown for the Midshipmen.





NAVY-MARINE CORPS MEMORIAL STADIUM

THE DANIEL F. AKERSON TOWER

The east side tower of Navy-Marine Corps Memorial Stadium was officially dedicated the Daniel F. Akerson Tower in a private ceremony on May 1, 2014. Dan '70 and Karin Akerson established the largest private gift in Naval Academy history with their \$20 million commitment to the school, a significant portion of which served as the lead gift for the Phase IV renovations to Navy-Marine Corps Memorial Stadium that commenced in the summer of 2013. Their generous contribution paved the way for the installation of two new state-of-the-art high-definition video boards, the construction of two enclosed recruiting and hospitality reception areas in the south end zone, the complete refurbishment of the home team locker room and the construction of two premium club lounges on the upper level of Akerson Tower adjacent to the stadium's existing upper-level suites.

THE FREDERICK & DIANE SMITH ATRIUM IN AKERSON TOWER

Located outside the main elevators in Akerson Tower, the Frederick & Diane Smith Atrium was dedicated in 2019. In recognition of a leadership contribution from the Smith's towards the Phase IV renovations at Navy-Marine Corps Memorial Stadium, the Atrium was named in their honor. This space serves as a lasting tribute in recognition of fellow Marines who fought together in Viet Nam, and in honor of those who made the ultimate sacrifice.

ATHLETIC & SCHOLARSHIP PROGRAMS TRUSTEES CLUB

Located in the south club of Akerson Tower, the Athletic & Scholarship Programs Trustees Club was formally dedicated in the spring of 2016. In recognition of a \$3 million dollar commitment to establish a sustainment and preservation fund for Navy-Marine Corps Memorial Stadium and for over seven decades of dedicated support by the USNA Foundation's Athletic & Scholarship Program Trustees, this space will serve as a lasting tribute to the organization's commitment to Navy athletics.

CMDR. MICHAEL B. CLARK & LISA QUADRINI POSTGAME MEDIA CENTER

Located inside of the Yeager Pavilion, the Cmdr. Michael B. Clark '69 & Lisa Quadrini Postgame Media Center serves as the site for the Navy football program's postgame media interviews. Professional grade audio-visual equipment allows the space to be converted from its in-game hospitality use to its postgame media use. Six video monitors throughout the room ensure that all attendees can have a front-row seat during the Midshipmen's postgame interviews.

THE REAR ADM. HAMILTON LOCKER ROOM COMPLEX

The Rear Adm. Thomas J. Hamilton Locker Room Complex at Navy-Marine Corps Memorial Stadium was officially dedicated at the opening game of the 1992 season. The \$800,000 facility includes home and visiting team locker rooms, training rooms, an officials' dressing area and an office for the stadium supervisor. There are separate dressing and shower areas for coaches in each of the locker rooms. The locker rooms accommodate approximately 100 players and coaches for each team. The 16,000-square-foot structure is of masonry construction and is completely air conditioned. The facility actually includes two buildings and incorporates the arch which has been a traditional part of the entrance at the south end of the stadium. The arch was refurbished to match the decor of the complex. The home team locker room was renovated in the summer of 2013.

CHARLES S. MINTER JR. '37 PAVILION

The gold side recruiting suite was officially dedicated as the Vice Admiral Charles S. Minter Jr. '37 Pavilion in the fall of 2018. Dave '79 and Susan Rich made a leadership commitment towards the Phase IV renovations at Navy-Marine Corps Memorial Stadium and named the Pavilion in honor of Vice Admiral Minter. Vice Admiral Minter served as Commandant of Midshipmen and Superintendent of the United States Naval Academy. The Minter Pavilion provides a versatile space, and is used for hosting prospective midshipmen student-athletes, entertaining athletic donors, holding postgame press conferences, and catering to other special events on non-football weekends.

JACK STEPHENS FIELD

The United States Naval Academy Campaign: Leaders to Serve the Nation received a \$10 million gift from Mr. Jackson T. Stephens of Little Rock, Arkansas in 2003. The late Mr. Stephens was a 1947 graduate of the Naval Academy and the former Chairman of Stephens Group, Inc. His gift supported the renovations of Navy-Marine Corps Memorial Stadium, the Class of 1947 Legacy project to benefit the Academy's Museum, and other important Campaign priorities. The field at Navy-Marine Corps Memorial Stadium is named "Jack Stephens Field" in his honor.

TERWILLIGER FAMILY SCOREBOARD

The Terwilliger Family is honored to have the north scoreboard named after it for its contribution to the Naval Academy and to the Navy-Marine Corps Memorial Stadium renovation project. Ron Terwilliger is a member of the Class of 1963. His brother Bruce is a member of the Class of 1965. Both were varsity athletes, scholars and served on active duty upon graduation. They are honored to give back to the Naval Academy, which gave so much to them.

MIKE & ROBIN YEAGER PAVILION

The blue side recruiting suite was officially dedicated as the Mike & Robin Yeager Pavilion in the fall of 2015. Mike '76, was an outstanding football player at the Naval Academy before serving in the Marine Corps and pursuing a successful career in the energy industry. He and his wife, Robin, made a significant contribution towards the Phase IV renovations to Navy-Marine Corps Memorial Stadium. Their pavilion provides a versatile space, suitable for hosting prospective midshipmen student-athletes, entertaining athletic donors, holding postgame press conferences and catering to a variety of other uses on non-football weekends.

1963 NAVY FOOTBALL TEAM CLUB

Located in the north club of Akerson Tower, the 1963 Navy Football Team Club was formally dedicated in the fall of 2018. In recognition of the team members' significant contribution towards the Phase IV renovations at Navy-Marine Corps Memorial Stadium, this space serves as a lasting tribute to the team. The 1963 team, one of Navy's all-time best, was coached by Wayne Hardin and the captain was Tom Lynch. Roger Staubach won the Heisman Trophy while leading the Midshipmen to a 9-1 regular-season record and a final ranking of No. 2 in the nation.

	Stac	lium Attendance	Records
1.	38,792	vs. Air Force	October 7, 2017
2.	38,225	vs. Air Force	October 5, 2013
3.	37,970	vs. Pitt	October 18, 2008
4.	37,957	vs. Air Force	Oct. 5, 2019
5.	37,821	vs. Rutgers	September 20, 2008
6.	37,820	vs. Air Force	October 3, 2009
7.	37,615	vs. Air Force	September 29, 2007
8.	37,506	vs. Air Force	October 1, 2011
9.	37,094	vs. Pitt	October 26, 2013
10.	36,992	vs. Wake Forest	October 20, 2007



NAVY-MARINE CORPS MEMORIAL STADIUM

50TH ANNIVERSARY

In 2009, the Naval Academy Athletic Association celebrated the 50th anniversary of Navy-Marine Corps Memorial Stadium by honoring the 1959 Navy team that defeated William & Mary in the first game played at the stadium and announcing an all-time Navy-Marine Corps Memorial Stadium team. The 2009 team wore 1959 replica jerseys against Western Kentucky to celebrate the 50th anniversary of the first game.

NAVY-MARINE CORPS MEMORIAL STADIUM 50TH ANNIVERSARY TEAM

Offensive Line

Terrence Anderson (1996-99)
Skip Dittmann (1963-66)
Brian Drechsler (1994-97)
Jim Freeman (1961-64)
J.D. Gainey (1995-98)
Anthony Gaskins (2005-08)
Antron Harper (2004-07)
Jeff Johnson (1980-83)
Tom Lynch (1960-63)
Frank McCallister (1977-80)

Wide Receivers

Bert Calland (1970-73) Greg Mather (1958-61) Phil McConkey (1975-78) Rob Taylor (1964-67)

Running Backs

Joe Bellino (1957-60) Cleveland Cooper (1971-74) Reggie Campbell (2004-07) Napoleon McCallum (1981-85) Eddie Meyers (1978-81)

Quarterbacks

Kaipo-Noa Kaheaku-Enhada (2005-08) Chris McCoy (1994-97) Roger Staubach (1961-64)

Defensive Line

Bill Dow (1964-67) Tim Jordan (1978-81) Bob Kuberski (1989-92) Andy Person (1992-95) Eric Rutherford (1981-84) Jeff Sapp (1973-76) Charlie Thornton (1976-79)

Linebackers

Clint Bruce (1993-96) Andy Bushak (1972-75) Mike Kronzer (1977-80) David Mahoney (2003-06) Vince McBeth (1983-86) Andy Ponseigo (1980-83) Tyler Tidwell (2003-06)

Secondary

Gervy Alota (1994-97) Sean Andrews (1994-97) Rick Bayer (1964-67) Marc Firlie (1983-86) Chris Lepore (1997-00) Chet Moeller (1972-75) Josh Smith (2001-04) John Sturges (1974-77)

Specialists

Tray Calisch (1996-99) Steve Fehr (1978-81) Matt Harmon (2005-08) John Skaggs (2000-03)

Coaches

Wayne Hardin (1959-64) Paul Johnson (2002-07) George Welsh (1973-81)






Chris McCoy, QB (1994-97)



John Skaggs, P (2000-03)



FOOTBALL FACILITIES

RICKETTS HALL

Navy's football team has the use of one of the top facilities in the country in Ricketts Hall. A \$12 million renovation of Ricketts Hall has provided upgraded meeting rooms for the football team, offices for the football coaches, a player's lounge for the football team and offices for the Naval Academy Athletic Association administrators, business and ticket offices, sports information and sports promotions and marketing.

In 2004, a renovation was completed that added a trophy and reception room, as well as new football offices and meeting rooms.

In 2007, the weight room was renovated with new lighting, synthetic turf sprint lanes and a new paint scheme. The football locker room was also completely renovated to increase the size of the facility, which included a player's lounge area complete with big screen televisions and video games.

In 2011, the training room was completely renovated, as were Rip Miller Field and the coaches locker rooms.

In 2014, a new turf field was installed on Rip Miller Field that was identical to the turf at Navy-Marine Corps Memorial Stadium.

In 2015, a new 1,800-square-foot lounge with a glass wall overlooking the weight room was added, as well as a newly created nutrition room, renovated office space for six strength and conditioning coaches and a new 1,350 square-foot football coaches locker room adjacent to the coaching offices on the third floor

The most recent addition is the Ron Terwilliger Center for Student-Athletes at Ricketts Hall, which will be a must-see destination for Navy recruits and visitors to the Academy. This state-of-the-art facility will illustrate the Academy's robust physical mission, showcase Navy's rich and vibrant athletic history and celebrate the achievements of Navy's student-athletes on and off the field. The facility is designed to contain an immersion theater, a 250-seat auditorium, an Army-Navy tribute exhibit, an executive conference room and an interactive display that celebrates the many facets of midshipmen student-athletes.

Ricketts Hall is named after Admiral Claude Vernon Ricketts, a 1929 graduate who played end for the Midshipmen, earning a varsity letter in 1928. During the battle at Pearl Harbor, Ricketts received a Letter of Commendation for his efforts to save his ship and his mortally wounded captain. He later became Commander Second Fleet and then assumed duties as the Vice Chief of Naval Operations.

THE CLASS OF 1972 SPORTS PERFORMANCE AND REHABILITATION FACILITY

A new state of the art rehabilitation center will be opening this fall to service all Midshipmen athletes. It will consist of six treatment tables with modalities ranging from a Hivamat to Gameready, plus a fully operational Physicians Clinic to provide initial care or follow-up care. There will also be a designated space for our athletes to utilize recovery equipment. The recovery area will consist of Vibe Plates, foam rollers and five Deluxe Lounge chairs that recline and allow the student athlete



to utilize a compression garment created by Recovery Pump. Another key item that will be utilized in this area is a piece of rehabilitation equipment created by Delos. It helps prevent and rehabilitate lower body injuries by providing instant feedback and allows the athlete to have better proprioceptive output. Well As the athlete departs the rehabilitation center, they will be able to utilize a Grab and Go nutrition center in order to continue with the recovery process and to stay fueled up for practice or competition. The 1972 Sports Performance and Rehabilitation Facility was made possible through a leadership gift from the Class of 1972.

STAUBACH LOCKER ROOM

The football locker room, which is named after 1963 Heisman Trophy winner Roger Staubach, was completely renovated in the summer of 2019 and includes 175 custom built lockers.

THE RED ROMO TRAINING CENTER

The Romo Physical Training Center, which is named for Navy's former athletic trainer the late Leon (Red) Romo, incorporates a state-of-the-art rehabilitation therapy pool, Hydroworx, for use by athletic teams and the Brigade of Midshipmen, an AlterG anti-gravity Treadmill, a computerized injury management system which will network with all other training rooms around the Naval Academy and with the Naval Academy Medical Department, updated equipment and treatment modalities and a doctor's examination area with a portable x-ray unit and self chilling cold whirlpools.

JACK LENGYEL STRENGTH & CONDITIONING FACILITY

Overlooking the Severn River and the Chesapeake Bay sits the Ricketts Hall weight room.

Bryan Fitzpatrick and his strength and conditioning staff instruct the Midshipmen in their daily workouts. Programs are structured to help the athletes maximize their overall athletic abilities. A variety of speed/strength workouts are organized throughout the year, both in-season and off-season. Olympic-style lifts, which include the snatch and the clean and jerk, are the core exercises used at the Naval

Academy. Variations of these lifts, along with squatting and pressing exercises, are performed during each workout. Flexibility, speed and agility development, conditioning and nutritional information are the final components of each daily workout.

Encompassing 12,000-square feet of prime weightlifting space, the Midshipmen complete their speed/strength workouts on:

- 24 Rogers Pendulum Half Racks (each station includes):
- Plae Olympic platform
- · Multi-purpose cable pulley unit
- Dip bars
- Pull up bars
- Hyper-extension
- · Multi-purpose bench
- 500+lbs of Intek weights plus bar
- 12 Intek dumbbell stations 20lbs-135lbs
- 12 Rogers Pendulum 5-way Neck mechanics
- 12 Rogers Pendulum Glute Hams
- State-of-the-art speed development equipment which includes a 10x20 yard indoor turf
- 12 Rotating 65" flat screen TV's with integrated high tech computer system split into 4 separate zones, used to post individualized workout programs, messages, timing clocks and training videos all of which are connected to a 3,000-watt speaker system for premium sound. The system also has a built in video control system which enables the strength & conditioning staff to video an athlete performing an exercise and play it back instantly to ensure proper technique is being performed.

LYNCH FOOTBALL WARDROOM

The Lynch Football Wardroom, which features a nutritional center, provides Midshipmen football student-athletes a place to gather, relax and re-energize between training, classes and practice. The wardroom was renovated in the summer of 2019 and is named in honor of the Navy Football Brotherhood and the 1963 Navy football team through a leadership gift from Tom Lynch '64, the Captain of the 1963 Navy football team.



CHET GLADGHUK DIRECTOR OF ATHLETICS

In his 20 years as Director of Athletics, Chet Gladchuk has overseen the greatest era in the history of Navy Athletics.

In 2020-21, despite being thrown into constant turmoil due to COVID-19, the Mids still found a way to win 62 percent of their contests (127-78-4) and dominate Army in both the Star (13-7) and overall (17-10) competitions. The Mids won three national championships, 10 conference championships, producted 23 All-Americans, four Academic All-Americans, seven Patriot League Scholar Athletes of the Year, 14 national or conference coaches of the year and 11 conference athletes of the year.

Navy also won the Patriot League Presidents' Cup, which is awarded annually to the member institution with the highest cumulative sports point total based on conference championships and final regular-season standings in sponsored men's and women's sports, for the seventh-straight year and for the eighth time in the last nine years despite the league not holding championships in four sports Navy traditionally dominates (men's and women's swimming & diving and men's and women's indoor track & field). Navy has finished no lower than second in the Presidents' Cup standings in each of the

last 14 seasons and since 2003-04, it has won 40 more conference titles (111) than the next closest school (Bucknell).

The Mids had never won the Presidents' Cup prior to Gladchuk coming to Navy. Navy got it done in the classroom as well with 22 of its 24 NCAA sponsored teams above the national average for their respective sport in the Academic Progress Report.

Gladchuk's efforts have been recognized on a national level. He was one of four finalists in the spring of 2016 for the Sports Business Journal's Athletic Director of the Year award and received the John L. Toner Award from the National Football Foundation in December of 2016, which recognizes an athletics director who has demonstrated superior administrative abilities and shown outstanding dedication to college athletics and particularly college football. Gladchuk was lauded for engineering the move to the American Athletic Conference for football, which will secure Navy's future as a strong FBS program for years to come.

Gladchuk won the Bobby Dodd Athletic Director of the Year Award in 2005. The award is presented in recognition of an athletic director's support and commitment toward the successful advancement of the department, most specifically in the sport of football. Additionally, he was recognized by the Secretary of the Navy for his contributions and service to the Navy and the Naval Academy with the Superior Public Service Award to the Department of the Navy.

Gladchuk has been able to parlay Navy's athletic success into a television deal with CBS Sports Network that has increased Navy's television exposure both in the United States and internationally. CBS Sports Network, the first 24-hour college sports network, televises every Navy home and select neutral site football games (excluding Notre Dame and Army which are televised nationally by CBS), as well as other Midshipmen men's and women's athletic events, original programming and



documentaries centered on the storied Navy athletic program. The long-term, multi-media agreement includes internet streaming, broadband and video-on-demand rights and high definition rights. A major part of the agreement was that all home football games would be played on Saturday for the convenience of the Navy alumni. Navy sports are seen all over the world with the international distribution of Navy programming, especially to the troops serving abroad. Navy's contract with CBS Sports Network runs through 2027. In addition, as a member of the American Athletic Conference for football, every road game is now televised.

Gladchuk has also added radio giants WBAL (1090 AM) in Baltimore and WFED (1500 AM, 1050 AM, 820 AM) in Washington D.C./Northern Virginia to Navy's radio network. WBAL Radio, which is also the home of the Baltimore Ravens, is Maryland's dominant and most powerful radio station. WFED Radio, which is also the home of the Washington Nationals, is a 50,000-watt station that will air a minimum of 10 regular-season football games.

Since being introduced as the Academy's 28th Director of Athletics on Sept. 4, 2001, Gladchuk has

pressed forward on numerous fronts with energy and vision. From the hiring of some of the top coaches in the country to the renovation of Navy-Marine Corps Memorial Stadium, Gladchuk has made improvements in several key areas that will prove more success on the athletic fields for years to come.

During Gladchuk's tenure at the Naval Academy, he has seen the Midshipmen win three national championships, 203 conference titles, produce 286 All-Americans and 109 Academic All-American honors.

He has embraced the local community and alumni base and is an often-requested speaker, visiting areas all over the country as he shares the vision of the Naval Academy and the Naval Academy Athletic Association.

Gladchuk's biggest impact on the Naval Academy has been the \$78 million renovation of Navy-Marine Corps Memorial Stadium where under his leadership the stadium was completely refurbished over a 10-year time frame. Gladchuk has worked closely with the city, county, state and neighborhood associations to ensure proper communication and sensitivity to issues that benefit both the NAAA and community at large. The NAAA was awarded the Green Star award by former Annapolis Mayor Ellen Moyer for commitment to the environment during the ongoing renovation of Navy-Marine Corps Memorial Stadium.

Gladchuk and the NAAA have also teamed up with the Naval Academy Foundation to raise private funds for facilities such as the Brigade Sports Complex (golf, tennis, hockey and rugby), Max Bishop Stadium (baseball), varsity squash courts, various team locker rooms and a number of practice facilities. Over the past decade, more than \$200 million dollars has been raised in support of the physical mission and intercollegiate athletics.

Other highlights during Gladchuk's tenure at the Naval Academy include the

2020-21 NAVY ATHLETICS A YEAR IN REVIEW

Overall Record 127-78-4 (.617)

BY THE NUMBERS

3 National Championships

10 Conference Championships

23 All-Americans

11 Conference Athletes of the Year

14 Conference / National Coaches of the Year

4 Academic All-Americans

Patriot League Presidents' Cup Champs For Eighth Time In Nine Years

renegotiation of the Army-Navy contract which resulted in over \$46 million to the two schools over an eight-year period, scheduling Maryland, Notre Dame, Ohio State and Army at M&T Bank Stadium in Baltimore to promote Navy football in the community, negotiating the extension of the Navy-Notre Dame football game television contract with CBS through 2018 and the Army-Navy contract with CBS through 2028 and negotiating bowl deals with the Houston, Emerald, Poinsettia, Meineke Car Care, EagleBank, Texas, Armed Forces and Military Bowls.


Gladchuk is heavily involved with NCAA, the American Athletic Conference and Patriot League committees. He was selected to serve on the NCAA Leadership Council, which is one of the highest NCAA appointments an athletic director can realize. The council helps set the Division I legislative agenda and advises the NCAA regarding major legislative issues being considered.

Gladchuk has been on the NACDA (National Association of Collegiate Athletic Directors) Executive Committee and currently serves as the Chairman of the Executive Committee in the Patriot League and a member of the NCAA Olympic Sport Liaison Committee.

Gladchuk came to the Naval Academy from the University of Houston, where he had been the Director of Athletics for four years and guided the Cougars to 19 Conference USA Championships, while making significant strides in the academic success of their student-athletes, gender equity and fiscal management.

Before Houston, Gladchuk was the Director of Intercollegiate Athletics, Intramurals and Recreation for seven years at his alma mater, Boston College. Under Gladchuk, Boston College emerged as one of the NCAA's elite programs of the 1990s winning numerous Big East and NCAA Championships. The school's graduation rate for all student-athletes was over 90 percent and the Eagles won the College Football Association's Academic Achievement Award for the highest graduation rates among all Division I schools in three of his last five years at Boston College. Gladchuk led the Alumni Stadium expansion effort, which resulted in a \$35 million improvement to the football stadium.

Prior to rejoining Boston College, Gladchuk served as AD at Tulane University from 1987-90. During his tenure, he directed the reinstatement of the Green Wave



basketball program to Division I status. In addition, he oversaw the construction of new facilities for the athletics administration as well as baseball, track and field and tennis teams after a \$25 million athletics campaign was successfully completed.

From 1985-87, he served as Associate AD at Syracuse University, heading operations, NCAA compliance, financial aid and facility operations.

Gladchuk lettered in football at Boston College and graduated with honors in business management in 1973. He earned a master's in sports administration from the University of Massachusetts-Amherst in 1974, where he began his career in intercollegiate athletics, including serving for seven years as Director of General Physical Education, Assistant and Associate Athletic Director for the university. He also has served as Director of Athletics and head football coach for the New Hampton (Prep) School in New Hampshire prior to leaving for UMass.

He and his wife, Kathy, have four children: John, a graduate of Loyola Marymount; Katie, a graduate of Boston College; Christie, a graduate of Trinity; and Julie, a graduate of the University of North Carolina.

Navy's Athletic Directors

Harris Laning 1895	1910-12
Arthur P. Fairchild '01	1912-15
Charles Earle Smith '03	1915-17
William F. Halsey Jr. '04	1917-18
Douglas L. Howard '06	1918-23
Byron McCandless '05	1923-25
Jonas H. Ingram '07	1925-30
Henry D. Cook Jr. '03	1930-31
John W. Wilcox Jr. '05	1931-34
Robert C. Giffen '07	1934-37
Ernest W. McKee '08	1937-40
Thomas S. King II '11	1940-42
Harvey E. Overesch '15	1942
Lyman S. Perry '20	1942-43
· · · · · · · · · · · · · · · · · · ·	

John E. Whelchel '20	1943-44
Harles O. Humphreys '22	1944-46
Edmund B. Taylor '25	1946-48
Thomas J. Hamilton '27	1948
Henry H. Caldwell '27	1949-51
lan C. Eddy '30	1951-54
Charles Elliott Loughlin '33	1954-57
Slade Cutter '35	1957-59
Asbury Coward '38	1959-62
William S. Busik '43	1962-65
Alan R. Cameron '44	1965-68
J. O. Coppedge '47	1968-88
Jack Lengyel	1988-2001
Chet Gladchuk	2001-present





ACADEMIC ACHIEVEMEN

FIRST-RATE FACULTY AND STAFF

The Naval Academy's philosophy of education stresses attention to individual students by highly qualified faculty members who are strongly committed to teaching. Classes are small, with an average size of fewer than 18 students and a student-faculty ratio of 8:1. All courses at the Naval Academy are taught and graded by faculty members, not by graduate assistants.

Our 600-member faculty is an integrated group of officers and civilians in nearly equal numbers. Officers bring fresh ideas and experiences from operational units and staffs of the Navy and Marine Corps. The academy's civilian faculty members give continuity to the educational program and form a core of professional scholarship and teaching experience. Working together closely, these military and civilian faculty members form one of the strongest and most dedicated teaching faculties of any college or university in the United States.

MAJORS

Students at the Naval Academy can select one of 25 different majors grouped into six different divisions: Division of Engineering and Weapons, Division of Mathematics and Science, Division of Humanities and Social Sciences, Division of Professional Development, Division of Leadership Education and Development, and the Division of Character Development and Training. In addition to graduating with a Bachelor's of Science, students can attain a minor in one of seven different languages: French, German, Spanish, Russian, Japanese, Arabic and Chinese.

Students who excel at the Naval Academy have many opportunities to challenge and advance themselves through several special programs -- Trident Scholars, Honors Programs, and Voluntary Graduate Education Program (VGEP).

ACADEMIC PROGRESS REPORT

Twenty-two of Navy's 24 NCAA sponsored varsity sports programs rank above the national average in their respective sport in the NCAA Academic Progress Report. Football's APR is a 988, while the national average is 964.

The Academic Progress Rate is a real-time measure of eligibility and retention of student-athletes competing on every Division I sports team. The APR awards two points each term to student-athletes who meet academic-eligibility standards and who remain with the institution. A team's APR is calculated by the total points earned by the team at a given time divided by the total points possible.

SENIOR CLASS AWARD

Sydney Fortson ('20) was named the 2019 Senior CLASS Award winner for women's soccer, becoming the third Navy student-athlete to win the award. The Senior CLASS Award was started in 2001 by Dick Enberg in response to the growing trend of men's basketball players leaving school early for the NBA. The award honors the attributes of senior student-athletes in four areas: classroom, community, character and competition. Evan Barnes of the men's soccer team ('08, 2007 winner) and Ricky Dobbs of the football team ('11, 2010 winner) have also won the award.

SCHOLARSHIP WINNERS

In addition to furthering their education at schools across the country, students at the Naval Academy annually are in competition for several prestigious scholarships. Since Navy's first Rhodes Scholar, E. Van Meter ('28), a total of 52 Naval Academy graduates have received the Rhodes Scholarship, including 2013 graduate Katie Whitcombe, a member of the women's track and field team. Also, 30 Mids have earned George C. Marshall Scholarships – most recently Christian Hoffman ('20, offshore sailing) who will attend the University of York in England to pursue a master's in physical and theoretical chemistry. He is also a Stamps Scholar and a Trident Scholar.

Standout swimmer Kelly Zahalka ('09) was a recipient of both the Harry S. Truman and Gen. George C. Marshall Scholarships, which paved the way for her to study for two years in the United Kingdom. Katie Davidson ('13) of the women's swimming team and Ronald Allen ('13) of the sprint football team won Marshall Scholarships in 2013.

Former women's track and cross country runner Kayla Sax ('10) was awarded a Gates





COMMUNIT SERVICE

The men and women of the United States Naval Academy have committed themselves to the service of our nation. During their four years in Annapolis, the Midshipmen demonstrate their willingness to give by taking part in several community service events.

From outreach opportunities such as autograph sessions following athletic events, to working with underprivileged youths, the student-athletes at Navy give back to the area they call home during their college years.

Due to COVID-19, the Mids were limited in what they could do during the 2020-21 academic year with community service. The following are a few examples of community service opportunities performed by Navy athletics during the 2019-20 and 2020-21 academic year.

BASEBALL

In 2019-20, the baseball team participated in the Bob Feller Act of Valor Ceremony.

MEN'S BASKETBALL

In 2019-20, the team held a free basketball clinic in November for children K-6th grades on campus in Halsey Field House, spending time teaching the fundamentals of the game and sharing the importance of working hard and staying in school. The team also continued its relationship with Sully Shields, a local youth cancer survivor and has continued to foster a tight-knit and valuable relationship with the child. A coach and player were guests at the Ryan Seacrest studios at Children's National Hospital in the fall and spent time talking with other cancer patients at the hospital. Sully continues to be an honorary assistant coach and sits on the bench during all home games throughout the year. A group of players went to Annapolis Middle School and spoke to around 75 students about being a midshipman. The player talked about working hard, being a good student and surrounding yourself with the right people. They also fielded questions from the students. A group of players went to the Naval Academy Primary School to speak to the students about what it is like to go to Navy.

In 2020-21, the team worked with the Baltimore YMCA and participated in a program called New Horizons II. The players were involved in monthly virtual meetings with Baltimore youth, to discuss academics, life choices, budgeting, service and more.

WOMEN'S BASKETBALL

In 2019-20, the team participated in the "Score for Schools" program, where the team goes to elementary/middle schools and gives motivational talks to the students at assemblies, instructed at basketball clinics at NSA Annapolis and was involved with the Back to School Backpacks Project, where the team adopted an underprivileged child in Annapolis and gave them a backpack with the school supplies they needed. Women's basketball was also involved in a "Pink Game" for breast cancer awareness, "We Back Pat Game" for Alzheimer's awareness and conducted a free basketball clinic at Halsey Field House.

FOOTBALL

In 2019-20, The football team adopted Devin, who was part of the Friends of Jacqueline program, and made him part of the team for the season as he attended practices and home games. Members of the football team, including head coach Ken Niumatalolo, visited the St. Jude's Children's Hospital in Memphis as part of the Liberty Bowl festivities.

MEN'S GYMNASTICS

In 2020-21, the team participated in the Making Waves Swimathon for Diversity, raising over \$800 for swimming opportunities in impoverished areas. The team also participated in the Salvation Army's Giving Tree and provided clothing and gifts to four children in need in the Annapolis area (1 child per class). The team also produced a Martin Luther King Junior Day Video, releasing a video on social media on what MLK Day means.







WOMEN'S LACROSSE

In 2019-20, members of the team surprised Wheatley Elementary School in Washington D.C, where they delivered gifts they collected for kindergarteners. The team also participated in the Travis Manion 5k while volunteering at the race for the Wings for Val Foundation. The team helped lead a group of youth through stretching and the run/walk.

In 2020-21, the team participated in the Giving Tree around the holiday season. Senior captain Caroline Kwon organized the giving for the entire brigade and each member of the women's lacrosse team contributed gifts to charity. The team also participated in the Travis Manion 5k on the Yard this year in coordination with the Wings for Val Foundation.

WOMEN'S SOCCER

In 2019-20, the team volunteered at Gigi's Playhouse (an Annapolis Down syndrome achievement center) and head coach Carin Gabarra attended a Fundraiser for Gigi's Playhouse and assisted young adults with Down syndrome in greeting members of the community and sharing the mission of Gigi's Playhouse. The team also participated in two Honor Flights (one at Reagan National and one at BWI).

In 2020-21, the team wrote cards for area nursing homes during quarantine and participated in Athletes for Hope FIT, which connects schools around the country with young athletes to teach kids the importance of physical fitness and character-building traits. The team had multiple groups do monthly virtual workshops with classrooms all over the country.

SQUASH

In 2019-20, the team participated in the Honor Flight program, welcoming Vietnam War, Korean War and World War II veterans into Baltimore before they made their way to view the memorials in Washington D.C.

MEN'S SWIMMING

In 2019-20, the men's swimming team participated in Making Waves to Fight Cancer. Swimmers of all ages and skill levels were invited to take part in this annual event at High Tide Farm. Swimmers choose their distance (1 or 3 mile) in the Magothy River and help fight Cancer at the Swim Across America Lab at Sidney Kimmel Comprehensive Cancer Center at Johns Hopkins Medicine. The swim team also served as "Angel Swimmers" to guide other participants in need of support in the water.

MEN'S TENNIS

In 2019-20, the team participated in a Honors Flight welcoming World War II veterans to Baltimore before they make their way to view the memorials in Washington D.C.

WOMEN'S TENNIS

In 2019-20, the team worked with Frontline Outreach Sportcenter during its spring break trip to Florida. Serving over 1,000 families annually, Frontline Outreach Youth and Family Center is one of Central Florida's oldest established Christian-based safe havens located in the heart of Orlando's west side for over 50 years. Frontline Outreach Youth and Family Center, Inc. is a year-round, faith-based community center offering cradle-to-career programs. Their mission is to provide youth with a variety of holistic learning opportunities that creatively integrate sports and education with mentorship and character education. The team did a variety of tennis drills and ran a clinic with kids for several hours.

MEN'S AND WOMEN'S TRACK & FIELD

In 2019-20, Track and field team members operated water stations for the Annapolis 10-miler at Gate 8 and Ferry Farms Road. The track and field athletes that traveled to San Diego, Calif. for spring training conducted a run, jump, and throw clinic at Heritage Elementary School in Chula Vista for approximately 450 elementary-aged kids.

WOMEN'S VOLLEYBALL

In 2019-20, the team hosted a free kids' volleyball clinic for boys and girls in grades 5-8. Over 50 kids attended the clinic and many left with a new found love for the game.

In 2020-21, the team participated in the Annapolis 9/11 Heroes Run raising over \$4,645.00 for the Travis Manion Foundation. In addition, the team joined forces with students in the Midshipmen Action Group project, Cards for Kids, mailing handmade cards to local middle-school students supporting them through two semesters of virtual learning.

ANNAPOLIS AND THE CHESAPEAKE REGION

The Naval Academy is located in historic Annapolis, the capital of Maryland. In 1650, Puritans seeking religious freedom nestled into a spot on the western shore of the Chesapeake Bay and called their new town Providence. Settlers soon spread across the Severn River to the land that now makes up Maryland's capital city. The small settlement grew and was renamed Anne Arundell in 1694 in honor of Lord Baltimore's wife.

Governor Francis Nicholson chose the growing town on the Severn as the new provincial capital because of its central location. He rechristened it Annapolis in 1695 in honor of King James II's daughter, Princess Anne, who became Queen of England in 1702. Annapolis was granted a royal charter as a city in 1708.

Annapolis became the nation's first peacetime capital in 1783. From November 1783 to August 1784, the Continental Congress met in the Maryland State House. It was here that they accepted George Washington's resignation as commander-in-chief of the Continental Army and ratified the Treaty of Paris, ending the Revolutionary War. The Maryland State House is the oldest in continuous legislative use in the country. It is also the first and only State House to serve as the nation's capitol.


The colonial heritage of Annapolis is still evident as the city boasts more brick buildings from the 1700s than any other city in the country.

The heart of downtown Annapolis has also been designated a National Historic District and a National Historic Treasure. Many fine examples of colonial architecture, including the Maryland State House, Hammond-Harwood House, Chase-Lloyd House and the William Paca House and Gardens, are open to visitors.

In August, 2009, Annapolis was named a Top Ten finalist for the International Award for Livable Communities, a competition focused on creating livable communities through sound environmental practices.

Annapolis is located on the western shore of the Chesapeake Bay, the largest estuary in the United States. The Chesapeake provides natural environs, sightseeing, sailing, fishing, kayaking and more, helping Annapolis become America's Sailing Capital. The water-lover will also revel in the fact that Maryland has nearly 4,000 miles of shoreline – more than any other state.

Within 30 minutes of Annapolis lies both Washington, D.C., and Baltimore, providing entertainment and sightseeing opportunities for residents and tourists alike.










MIDSHIPMEN IN PROFESSIONAL FOOTBALL

The Naval Academy has produced several significant NFL players, including Hall of Fame quarterback Roger Staubach of the Dallas Cowboys, Raiders running back Napoleon McCallum and New York Giants wide receiver Phil McConkey. In 2017, record-setting quarterback Keenan Reynolds was drafted in the sixth round by the Baltimore Ravens.

Player, Class	Professional Team	Years
Art Carney '24	New York Giants	1925-26
James Schuber '28	Chicago Bears	1930
Ed Sprinkle '44	Chicago Bears	1944-55
Ben Chase '46	Detroit Lions	1947
Dick Duden '47	New York Giants	1949
Don Whitmire '47	Green Bay Packers	1944
Jim Carrington '47	New York Giants	1947
Bob Hoernschemeyer '47	New York Giants	1947
Bob Kelly '47	Green Bay Packers	1947
Dick Scott '48	Chicago Bears	1948
Joe Bartos '48	Washington Redskins	1950
Ron Beagle '56	Chicago Cardinals	195 <u>6</u>
George Welsh '56	Chicago Cardinals	<u>1956</u>
Tom Forrestal '58	Baltimore Colts	1958
Bob Reifsnyder '59	New York Titans	1960-61
Joe Bellino '61	New England	1965-67
Greg Mather '62	New York Giants	1962
Roger Staubach '65	Dallas Cowboys	1969-79
Glen Nardi '73	Pittsburgh Steelers	1973
Phil McConkey '79	New York Giants	1984-87
Nanalaan MaCallum (0/	Phoenix Cardinals	1989
Napoleon McCallum '86	Los Angeles Raiders	1986, 1990-94
Bob Kuberski '93	Green Bay Packers	1994-98
	Atlanta Falcons	1999
Jim Kubiak '95	Denver Broncos	2000
JIII KUDIAK '95	Carolina Panthers	1996-97
	Indianapolis Colts	1998
	New York Jets	1999
Clint Bruce '97	Indianapolis Colts	1998-99, 2003
	Baltimore Ravens	1997
Chris McCoy '98	Green Bay Packers	1998-99
David Viger '98	New York Jets	1998-02
Travis Williams '00	Detroit Lions	2003 2001-03
Kyle Eckel '05	Green Bay Packers New England Patriots	2001-03
Nyle Eckel 05	Miami Dolphins	2005-06
	New England Patriots	2005-00
	Philadelphia Eagles	2007
	New Orleans Saints	2009
	Denver Broncos	2010
Tyree Barnes '09	New England Patriots	2009-10
Shun White '09	New England Patriots	2009-10
Eric Kettani '09	New England Patriots	2009-11
LIC Reliant 09	Washington Redskins	2012-13
	Cleveland Browns	2012-13
Joe Cardona '15	New England Patriots	2015-Present
Paul Quessenberry '15	New England Patriots	2020
raul Quessellberry 15	Houston Texans	2021
Keenan Reynolds '16	Baltimore Ravens	2016-17
Reenan Reynolds 10	Washington Redskins	2010-17
	Seattle Seahawks	2017
Chris Swain '16	San Diego Chargers	2016
OHIIS SWAIII 10	New York Jets	2016
Malcolm Perry '20	Miami Dolphins	2020-Present
Cameron Kinley '21	Tampa Bay Buccaneers	2020-F163611
Sumston Killicy 21	rampa day duccancers	2021



NATIONA LIGHT



Every time one of our Midshipmen student-athletes dons the Navy Blue and Gold, he or she represents the Brigade of Midshipmen, United States Naval Academy, United States Navy & Marine Corps, and the United States of America.

The Navy football program has had 183-consecutive games televised by either CBS, NBC, ABC, CBS Sports Network, Fox Sports Network, ESPN, ESPN2, ESPNU, ESPNEWS or ESPN+.

Whether it is CBS, CBS Sports Network, Showtime, ESPN, the Washington Post or the Annapolis Capital/Baltimore Sun, the varsity athletic programs at the United States Naval Academy are given the platform to tell the much bigger story of our United States Navy & Marine

In 2011, Showtime produced a documentary chronicling the annual Army-Navy Game, and in 2017 the network followed the Navy program for 13 episodes of "A Season with Navy Football." Navy was the third college football program featured in the Showtime series, following Notre Dame in 2015 and Florida State in 2016.

The national exposure given to our athletic programs is invaluable to our overall mission and with the move of the football program to the AMERICAN ATHLETIC CONFERENCE, it has increased substantially.

WIME

A GAME OF ☆ HONOR

A SEASON WITH

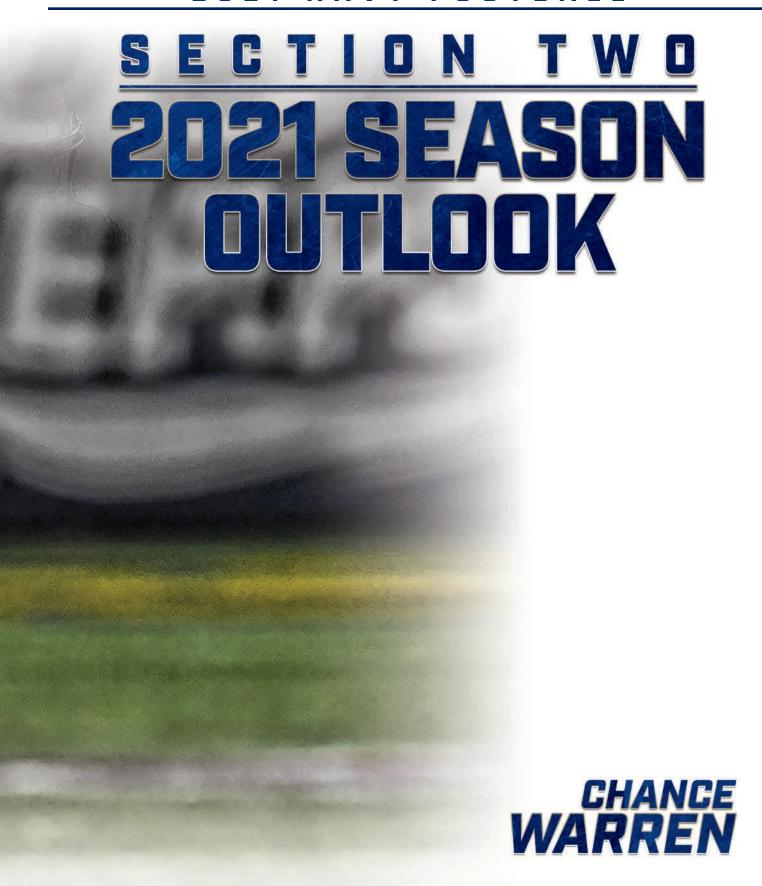
NAVY FOOTBALL





39





SEASON OUTLOOK

MIDS BITS

- Navy finished the 2020 season with a 3-7 record and a 3-4 mark in the American Athletic Conference. It was just the third losing season for the Mids in the last 18 years. Navy will return 10 players on offense and 13 players on defense that started multiple games in 2020.
- Rising senior linebacker Diego Fagot was named Second-Team All-American Athletic Conference in 2020 by the league's 11 head coaches.
- Navy started three different quarterbacks in its first three games of the season 2020 for
 the first time since 1992. Navy played at least two quarterbacks in eight of its 10 contests
 this year. The only games Navy played just one were against Temple and Houston (Dalen
 Morris went the distance in both games).
- Head coach Ken Niumatalolo, who enters his 14th year this fall, earned his 100th-career victory last year when the Mids defeated Temple in Annapolis on Oct. 10. He is the 24th active coach with 100-career wins and just the sixth active coach to achieve it at one school
- Navy is 42-28 (.600) in the Niumatalolo era (2008-present) in one-score games (8 points or less), including 3-1 (.750) in 2020.
- Navy saw 26 players make their first-career start during the 2020 campaign which tied for the most in the country with Clemson and Mississippi State.
- In each of the last three games of the 2020 season, the Navy defense held the opposition to under 300 yards of total offense (205 by Memphis, 296 by Tulsa and 162 by Army). It marked the first time that a Navy defense held the opposition to under 300 yards total offense in three-straight games since 1997 when the Mids did it in seven-consecutive games.
- Rising junior linebacker Tama Tuitele finished tied for second in the nation in forced fumbles with four.

NIUMATALOLO SPELLS SUCCESS

- Ken Niumatalolo has been on the Mids' sideline as either an assistant (1995-98, 2002-07) or head coach (2008-current) for 23 of the last 26 years (this year will be his 24th).
- Over those 23 years, Navy has compiled a 170-117 record (.592), won 11 Commander-In-Chief's Trophies, gone to 16 bowl games, won nine bowl games and either shared or won outright the American Athletic Conference West Division in three of its five years in the league.
- Navy is 29-17 (.630) in Service Academy games with Niumatalolo on the coaching staff and has won 27 of the last 37 Service Academy games (.730). He has the most wins in the history of the Army-Navy game and is the winningest Navy coach in the history of the Navy-Air Force series.
- In the 117 seasons without Niumatalolo, Navy has posted a 555-460-57 (.549) record, won five Commander-In-Chief's Trophies (in 26 yrs), gone to eight bowl games and won three of them. Navy is 54-64-7 (.460) in Service Academy games without Niumatalolo.

AAC CONFERENCE RECORD SINCE 2015

- Since joining the American Athletic Conference in 2015, Navy has compiled a 30-17 (.638) conference record, shared a West Division title in 2015 and 2019 and won the West Division outright in 2016.
- Navy's 30-17 cumulative record in the AAC is the fourth best within the league during that time span.

REGULAR-SEASON AAC RECORDS SINCE 2015

Rk	Record	Team	Games Back	
1.	34-14	Memphis		
2.	31-16	Temple	2.5	
3.	31-17	UCF	3	
4.	30-17	Navy	3.5	
5.	27-19	Houston	6	
6.	26-20	Cincinnati	7	
7.	24-23	USF	9.5	
8.	22-25	SMU	11.5	
9.	20-26	Tulsa	13	
10.	16-32	Tulane	18	
11.	10-38	East Carolii	na 24	

 \star

MOST PLAYED FBS RIVALRIES

 One of the most storied rivalries in college athletics, Army and Navy have met 121 times on the gridiron. It is the eighth-most played rivalry in FBS football.

MOST PLAYED RIVALRIES IN THE FRS

Rk	Gms	Series (2020 result)
1.	130	Wisconsin / Minnesota (Dec. 19 - Wisconsin, 20-17)
2.	125	Georgia / Auburn (Oct. 3 - Georgia, 27-6)
	125	North Carolina / Virginia (Oct. 31 - Virginia, 44-41)
4.	124	Oregon / Oregon State (Nov. 27 - Oregon St., 41-38)
	124	Miami (Ohio) / Cincinnati (2020 game canceled due to pandemic)
6.	123	Stanford / Cal (Nov. 27 - Stanford, 24-23)
	123	Indiana / Purdue (2020 game canceled due to pandemic)
8.	121	Army / Navy (Dec. 12 - Army, 15-0)
9.	120	Missouri / Kansas (last played in 2011)
10.	118	Texas / Texas A&M (last played in 2011)
	118	Kansas / Kansas State (Oct. 24 - Kansas State, 55-14)

FAGOT READY FOR BIG SENIOR CAMPAIGN

- Rising senior linebacker Diego Fagot was named a 2020 Preseason Third-Team All-American by Phil Steele and also appeared on the watch lists for both the Nagurski and Bednarik Awards. He was named 2020 Second Team All-American Athletic Conference by the league coaches.
- Fagot, despite injuries that plagued him throughout the year, led the Mids in tackles (72), tackles for a loss (11) and sacks (3) in 2020
- In 2019, Fagot led the team in tackles with 100 (52s-48a) and was second on the team in tackles for a loss (12) and sacks (5.5). Additionally, he forced 2 fumbles, broke up 2 passes and had an interception that he returned for a touchdown. Fagot earned 2019 First-Team All-AAC recognition and was named the Liberty Bowl Defensive Player of the Game for Navy.

NAVY AMONG NATION'S BEST IN GRADUATING STUDENT-ATHLETES

- The Naval Academy is once again one of the top 10 schools in the country for graduating student-athletes
- Navy's graduation success rate of 95 percent is tied for seventh in the country among schools that sponsor FBS football and is tops in the American Athletic Conference and among Service Academies.
- The graduation success rate measures those student-athletes that were enrolled from 2010-13 and graduated within 6 years.
- "Our student-athletes continually strive to set the standard on the playing fields, in the classroom and in Bancroft Hall," said Naval Academy Director of Athletics Chet Gladchuk. "The support and encouragement they receive through the Commandant and his staff and the academic dean and all of our outstanding professors and instructors is extraordinary and provides tremendous motivation to be successful morally, mentally and physically. Our midshipmen clearly define the true meaning of student-athlete."

TOP 20 GRADUATION SUCCESS RATES (ALL SPORTS / FBS SCHOOLS ONLY)

1.	.980	Duke
	.980	Northwestern
	.980	Notre Dame
4.	.970	Vanderbilt
5.	.960	Stanford
	.960	Wake Forest
7.	.950	Navy
	.950	Boston College
	.950	Miami (Ohio)
	.950	South Carolina
	.950	Virginia

FIRST-TIME STARTERS

 Navy saw 26 players make their first-career start during the 2020 campaign which was tied for the most in the country with Clemson.





SEASON OUTLOOK

- Broken down by class, Navy had 8 seniors, 8 juniors, 8 sophomores and 2 freshmen earn their first-career starts during the 2020 season.
- · Broken down by offense and defense, there were 11 players on offense to earn first-career starts and 15 on defense.

MOST FIRST-TIME STARTERS IN THE FBS

Rk	#	School
1.	26	Navy
	26	Clemson
	26	Mississippi State
4.	25	Army
5.	24	Air Force
6.	23	Utah State
7.	22	Kansas State
	22	Louisiana Monroe
	22	Temple
	22	Texas State
	22	LSU

NAVY'S GAME-BY-GAME FIRST-TIME STARTERS

BYU (8): Luca Fratianne (OT), Sean Rattay (OG), Justin Self (C), Mark Walker (WR), Dalen Morris (QB) // Mike Flowers (NG), Tommy Lawley (Raider), Austin Talbert-Loving (Striker) TULANE (6): Xavier Arline (QB), Justin Smith (SB), Bryce Texeira (OG), Pierce Banbury (C) // John Marshall (Striker), Chris Pearson (NG)

AIR FORCE (2): Tyger Goslin (QB) // Alefosio Saipaia (NG)

TEMPLE (4): --- // Nicholas Straw (LB), Terrell Adams (LB), Derek Atwaters (FS), Mitchell West (Bandit)

EAST CAROLINA (2): --- // Tobe Okafor (DT), Donald Berniard Jr. (NG)

HOUSTON (1): --- // Caleb Clear (CB)

SMU (0): --- // ---

MEMPHIS (2): Kip Frankland (OT) // Jamal Glenn (CB)

TULSA (0): --- // ---

ARMY (1): --- // Johnny Hodges (LB)

NAVY'S TRENDS UNDER NIUMATALOLO

- Ken Niumatalolo enters his 14th year as head coach at Navy and is the longest-tenured coach in school history and in the American Athletic Conference.
- With 101-career wins, Niumatalolo is the winningest coach in school history.
- · With his 9 wins against Army, he is the winningest coach in the history of the Army-Navy game and with 7 wins against Air Force, he's the winningest Navy coach in the history of the Navy-Air Force game.
- Navy is 65-15 (.813) under Niumatalolo when scoring first, including 2-2 (.500) in 2020.
- · Navy is 84-5 (.944) under Niumatalolo when entering the fourth quarter with the lead, including 2-0 (1.000) in 2020.
- The Mids are 70-17 (.805) under Niumatalolo when scoring 30 or more points in a game, including 1-1 (.500) in 2020.
- Navy is 87-23 (.791) when holding the opposition to under 30 points, including 3-3 (.500)
- The Mids are 54-17 (.761) at home under Niumatalolo, including 1-4 (.200) in 2020.
- The Mids are 94-42 (.691) when outrushing the opposition under Niumatalolo, including 2-2 (.500) in 2020.
- The Mids are 71-9 (.888) when having more total offense than the opposition under Niumatalolo, including 0-1 (.000) in 2020.
- The Mids are 81-33 (.711) when winning the time of possesion, including 3-4 (.429) in 2020.
- · Navy is 61-20 (.753) under Niumatalolo when scoring on its first possession (regardless of who had the ball first), including 1-1 (.500) in 2020, and 39-46 (.459) when it doesn't score on its first possession, including 2-5 (.286) in 2020.
- When Navy scores a touchdown on its first possession of the game (regardless of who had the ball first) in the Niumatalolo era, its record improves to 52-13 (.800), including 1-1 (.500)
- When Navy starts the game with the ball in the Niumatalolo era and scores, the Mids are an impressive 19-5 (.792), including 1-0 in 2020. When the Mids start the game with the ball and go down and score a touchdown, the record is even better at 14-2 (.875), including 1-0 in 2020. When Navy starts the game with the ball and kicks a field goal, the Mids are 5-3 (.625). When Navy starts the game with the ball and doesn't score, they are 15-16 (.484).
- When the opposition starts the game with the ball and scores a TD, Navy is 16-21 (.432)

- in the Niumatalolo era. If the Mids hold them to a field goal, Navy is 5-5 (.500). If the opposition starts the game with the ball and Navy holds them off the scoreboard, the Mids are 46-20 (.697)
- Navy is 36-52 (.409) under Niumatalolo when the opponent scores first in the game, including 1-5 (.167) in 2020.
- Under Niumatalolo, Navy is 32-24 (.571) with more than one week to prepare for an opponent, including 1-2 (.333) in 2020.

HOLDING OPPONENTS TO 10 OR LESS POINTS

- The 10-7 loss to Memphis last fall marked the first time in Ken Niumatalolo's head coaching career that Navy has lost a game when the defense gave up 10 points or less. Niumatalolo is now 20-1 in those situations.
- It's the first time Navy has lost a game when allowing 10 or less points since 1997 when the Mids lost to Air Force 10-7 at Navy-Marine Corps Memorial Stadium.

NARROW VICTORIES

· Since 2006, Navy has won 48 one-possession games which is tied with Northwestern for the most in the country. Auburn is third with 46.

MOST ONE-POSSESSION WINS SINCE 2006

		T COCCOOL WING CITTOR 2000
Rk	No.	Team
1.	48	Navy
	48	Northwestern
3.	46	Auburn

700 CLUB

- With its 66-31 victory over East Carolina on Nov. 19, 2016, Navy became the 24th school in the FBS and the only Service Academy to reach 700 wins.
- · Navy has put together a 725-577-57 (.554) record over 140 seasons and is tied with Syracuse for the 22nd-most wins in FBS history

MOST WINS IN FBS HISTORY

Rk	No	Team
1.	964	Michigan
2.	931	Ohio State
<u>2.</u> 3.	929	Alabama
<u>4.</u> 5.	923	Texas
5.	918	Notre Dame
6.	917	Oklahoma
7.	905	Nebraska
8.	902	Penn State
9.	852	USC
10.	849	Tennessee
11.	839	Georgia
12.	817	LSU
13.	781	Auburn
14.	768	Clemson
15.	761	West Virginia
16.	758	Texas A&M
17.	757	Virginia Tech
18.	746	Washington
19.	741	Georgia Tech
	741	Florida
21.	738	Pittsburgh
22.	725	Navy
	725	Syracuse
24.	720	Arkansas
25.	719	Wisconsin
1		· · · · · · · · · · · · · · · · · · ·

THE JASPER ERA

- · Ivin Jasper enters his 22nd year at the Naval Academy, including his 20th as the quarterbacks coach and his 14th as the offensive coordinator.
- Jasper is the second-longest tenured active coordinator (offense or defense // same school) in the country. He has been an integral part of a staff that has brought the Mids back into the national spotlight.





SEASON OUTLOOK

- Navy has won at least 9 games 8 times in the last 18 years. Prior to the current streak, Navy
 had won 9 or more games just 5 times in the previous 77 seasons.
- In 2019, Navy had one of the greatest seasons in school history, winning a school-record tying 11 games against just 2 losses, winning the Commander-In-Chief's Trophy, sharing the American Athletic Conference West Division title with Memphis and winning the prestigious Liberty Bowl. The Mids' turnaround of 8.0 games from 2018 was the secondbiggest improvement in FBS history.

LONGEST-TENURED ACTIVE COORDINATORS IN FBS ENTERING 2020

LON	GES1	TENURED ACTIVE COORDINATORS IN FBS ENTERING 2020
Rk	Yrs	Coach (Offensive / Defensive Coordinators)
1.	17	Tim Albin (Ohio, OC)
2.	14	Ivin Jasper (Navy, OC)
3.	12	Mike Thiessen (Air Force, OC)
4.	10	Phil Parker (Iowa, DC)

ARLINE DEBUTS

- Freshman quarterback Xavier Arline made his first career start at Tulane, making him just
 the fifth freshman in school history to start at quarterback and the earliest to do so, starting
 in his second game of the season.
- Arline carried the ball 7 times for 13 yards in about a quarter-and-a-half of play before being replaced by senior Dalen Morris, who led Navy from a 24-point deficit to stun Tulane 27-24.
- Arline carried the ball 5 times for 16 yards against Air Force.
- He came off the bench against Memphis and in a little more than a quarter of play, carried the ball 3 times for 12 yards.
- Arline made his second-career start against Tulsa and rushed for 60 yards on 27 carries, while completing 4 of 7 passes for 27 yards.
- Arline rushed for a career-high 109 yards on 17 carries against Army in his third career start.

NAVY FRESHMEN QBS MAKING THEIR FIRST-CAREER START

Player (Year)	Gm#	Opponent / Result
Xavier Arline (2020)	2	Tulane, W, 27-24
Jim Kubiak (1991)	5	Air Force, L, 46-6
Alton Grizzard (1987)	5	Air Force, L, 23-13
Keenan Reynolds (2012)	6	C. Michigan, W, 31-13
Mike Roban (1974)	10	Georgia Tech, L, 22-0

NAVY IN THE RED ZONE

- Navy finished 17-21 (.810) in red zone scoring this fall, scoring 13 touchdowns (.619) and kicking 4 field goals.
- Navy's only failures in the red zone came in the fourth quarter against Air Force when
 quarterback Maasai Maynor threw an interception in the end zone, in the fourth quarter
 against Houston when Bijan Nichols missed a 35-yard field goal, in the second quarter
 against Memphis when Tyger Goslin threw an interception and in the third quarter against
 Army when the Mids were stopped at the one yard line on downs.

A TRADITION OF EXCELLENCE

- Navy dominates the NCAA record book when it comes to single-season rushing touchdowns by a quarterback.
- Keenan Reynolds ran for 31 touchdowns in 2013, which is the most by a quarterback and tied for the fourth most among all players. He is also the NCAA record holder for career rushing touchdowns (by any player) with 88.
- Ricky Dobbs ran for 27 touchdowns in 2009, which is tied with Collin Klein of Kansas State for the second most in FBS history among quarterbacks and tied for 14th overall.
- Will Worth ran for 25 touchdowns in 2016, which is the fourth-most rushing touchdowns by a quarterback and tied for 26th overall.
- Reynolds ran for 24 touchdowns in 2015, which is the fifth-most rushing touchdowns by a quarterback and tied for 31st overall.
- Reynolds ran for 23 touchdowns in 2014, which is tied as the sixth most by a quarterback and tied for 44th overall.
- Malcolm Perry's 21 rushing touchdowns in 2019 are the 11th-most single-season TDs by a QB in FBS history.

MOST SINGLE-SEASON RUSHING TOUCHDOWNS BY A QUARTERBACK IN FBS HISTORY

Rk	Player (School)	No.	Year	
1.	Keenan Reynolds (Navy)	31	2013	
2.	Ricky Dobbs (Navy)	27	2009	
	Collin Klein (Kansas State)	27	2011	
4.	Will Worth (Navy)	26	2016	
5.	Keenan Reynolds (Navy)	24	2015	
6.	Keenan Reynolds (Navy)	23	2014	
	Jordan Lynch (NIU)	23	2013	
	Tim Tebow (Florida)	23	2007	
	Collin Klein (Kansas State)	23	2012	
10.	Chance Harridge (Air Force)	22	2002	
11.	Malcolm Perry (Navy)	21	2019	
	Johnny Manziel (Texas A&M)	21	2012	
	Nathan Rourke (Ohio)	21	2017	<u> </u>

NAVY'S RUSHING TRADITION

- Over the last 19 years, Navy has consistently been one of the top rushing teams in the country.
- The Mids kicked off the trend in 2002 when they finished third in the country in rushing, averaging 270.8 yds/gm.
- In 2003, Navy led the nation averaging a then school-record 323.2 yds/gm.
- In 2005, Navy led the country in rushing for the second time in three years, averaging 318.7 yds/gm.
- Navy finished the 2006 campaign averaging a nation's-best and then school-record 327.0 yds/gm.
- The Mids rushed for a then school-record 348.8 yds/gm in 2007, becoming the first team in NCAA history to lead the nation in rushing three-consecutive years.
- In 2008, Navy led the country in rushing for a fourth-straight year, averaging 292.4 yds/gm.
- The Mids finished No. 2 in the country in 2013, averaging 325.4 yds/gm.
- Navy finished No. 2 in the country in 2014, rushing for 338.1 yds/gm. It was the Mids' best rushing effort since 2007 when they set the school record.
- In 2015, Navy finished No. 2 in the country, averaging 326.7 yds/gm. Coached by current Tulane head coach Willie Fritz, Georgia Southern led the country with its whopping 363.0 yds/gm.
- Navy averaged a then school-record 351.4 yds/gm in 2017, which was the second most in the country.
- In 2018, the Mids averaged just 276.1 rushing yds/gm, the fifth-best rushing average in the country and Navy's lowest output since 2002 when it averaged 270.8 yds/gm.
- In 2019, Navy once again led the nation in rushing with its school-record 360.5 yds/gm. The Mids outrushed second-place Air Force by 62 yds/gm.
- Navy finished 2020 ranked 52nd in rushing offense, averaging 177.6 yards per game. It
 was the lowest average rushing yards per game by a Navy team since 1994.

NAVY RUSHING ATTACK

Year	Rk	Average
2002	3rd	270.8
2003	1st	323.2
2004	3rd	289.5
2005	1st	318.7
2006	1st	327.0
2007	1st	348.8
2008	1st	292.4
2009	4th	280.5
2010	6th	284.8
2011	4th	312.3
2012	6th	278.4
2013	2nd	325.4
2014	2nd	338.1
2015	T2nd	326.7
2016	4th	310.1
2017	2nd	351.4
2018	5th	276.1
2019	1st	360.5 - School Record
2020	52nd	177.6



SEASON OUTLOOK

BACK-TO-BACK GAMES OF 200 YARDS PASSING

- Navy threw for more than 200 yards in back-to-back games last year for the first time since 1994 when the Mids did it against Rice and Army.
- The Mids threw for 206 yards in a 37-21 loss to Houston and 239 yards in a 51-37 loss to SMLI
- In 1994, Navy threw for 242 yards in a 35-19 win over Rice and threw for 361 yards in a 22-20 loss against Army.

30 PASS ATTEMPTS EQUALS A LOSS

- Navy threw the ball 30 times against SMU in its 51-37 loss last fall.
- It marked the 11th-straight game Navy has lost when throwing the ball 30 or more times.
 The last time the Mids threw 30 times in a game prior to the SMU game was in 2016 vs.
 Air Force
- The last time Navy threw the ball 30 times or more and won was Nov. 19, 1994, when the Mids beat Rice 35-19.

BIG PLAY COOP

- Rising senior wide receiver Mychal Cooper has 35 catches in his career for 675 yards and 5 touchdowns.
- His 19.3 yards per reception is tied for the fifth-best career average in school history.

NAVY CAREER LEADERS IN YARDS PER CATCH

Rk	YPC	Player (Years)
1.	23.3	Eric Roberts (2002-04)
2.	21.3	Reggie Campbell (2004-07)
3.	20.8	Greg Jones (2008-10)
4.	19.7	Tyree Barnes (2005-08)
5.	19.3	Mychal Cooper (2018-current)
	19.3	Jim Stewart (1960-62)

GO FOR IT!!

- Navy converted 20 of its 30 (.667) fourth-down attempts in 2020
- The 20 conversions were the third the most in the country, while the 30 attempts tied for the sixth most.

2020 FBS LEADERS IN FOURTH DOWN CONVERSIONS

Rk	Conv.	Team
1.	23	Army
2.	22	Mississippi
3.	20	Navy
4.	18	Northwestern
	18	Western Kentucky

2020 FBS LEADERS IN FOURTH DOWN ATTEMPTS

Rk	Att.	Team
1.	34	South Alabama
	34	Alabama
3.	33	Mississippi
	33	Louisiana-Monroe
5.	32	Western Kentucky
6.	30	Navy
	30	Arkansas State
8.	28	Florida State
9.	26	Northwestern
	26	Texas State

TUITELE FINISHES SECOND IN THE COUNTRY IN FORCED FUMBLES

Rising junior linebacker Tama Tuitele tied for second in the country a year ago with 4 forced fumbles. He was tied with Bubba Bolden of Miami (Fla.), Azeez Ojulari of Georgia and David Perales of Fresno State. Jeffrey Gunter of Coastal Carolina led the country with 6.

BEND BUT DON'T BREAK

- The Navy defense allowed 44 trips into the red zone in 2020, but gave up just 23 touchdowns on those 44 trips (.523).
- The Mids stopped the opposition from scoring 4 times and held them to a field goal 17 times

KICKOFF RETURN TEAM DOING THE JOB

 Navy finished seventh in the nation in kickoff return defense in 2020, giving up just 16.71 yards per return.

GET 6

- Defensive coordinator Brian Newberry challenges his defense to "Get 6" every game.
- What does Get 6 mean? It's a combined total of 6 three-and-outs, fourth down stops and turnovers.
- If that turnover is returned for a score, it counts as an extra point towards the goal of six.
- Newberry believes that if his defense can accomplish the challenge, the Mids will have a great chance to win.
- Navy was 8-0 when it successfully reached its "Get 6" goal in 2019 and 3-2 when it didn't.
- Navy fnished 2-0 in 2020 when it successfully reached its "Get 6" goal and 1-7 when it didn't.

GET 6?

2019	
_	

Opponent	Y/N	No	Result
Holy Cross	N	4	W, 45-7
East Carolina	Υ	7	W, 42-10
Memphis	N	5	L, 35-23
Air Force	Υ	7	W, 34-25
Tulsa	Υ	7	W, 45-17
USF	Υ	6	W, 35-3
Tulane	Υ	7	W, 41-38
UConn	N	5	W, 56-10
Notre Dame	N	2	L, 52-20
SMU	Υ	6	W, 35-28
Houston	Υ	6	W, 56-41
Army	Υ	6	W, 31-7
Kansas State	N	4	W, 20-17
Totals	72-14	0 posses	ssions (.514)

2020

2020				
Opponent	Y/N	No	Result	
BYU	N	2	L, 55-3	
Tulane	Υ	9	W, 27-24	
Air Force	N	2	L, 40-7	
Temple	N	1	W, 31-29	
ECU	Υ	6	W, 27-23	
Houston	N	1	L, 37-21	
SMU	N	2	L, 51-37	
Memphis	N	5	L, 10-7	
Tulsa	N	3	L, 19-7	
Army	N	4	L, 15-0	
Totals	35-10	7 posses	ssions (.327)	

DISCIPLINED FOOTBALL

- Since 2008 when Ken Niumatalolo became the head coach, Navy had never finished lower than second in penalties per game or penalty yards per game until 2017 when it tied for ninth in fewest penalties per game (4.17) and 25th in fewest penalty yards per game (41.92).
- The Mids returned to form in 2018 where they concluded the season ranked second in both fewest penalties per game (3.69) and fewest penalty yards per game (30.00).
- In 2019, Navy finished fourth in both penalties per game (4.15) and penalty yards per game (35.31).
- In 2020, Navy ranked ninth in fewest penalties per game (4.40) and 16th in fewest penalty yards per game 40.20).





SEASON OUTLOOK

NAVY IN THE NCAA RANKINGS FOR

TEMPECT D	ENIAL TIEC	VVID	FEMILECT	DEVIAL	TY YARDS
FFVVFSIP	FINAL LIFS	AINII	FFVVFSI	PFINAL	I Y YAKUS

Year	PPG	Rank	PYPG	Rank	
2008	3.15	2	26.77	2	
2009	3.40	1	29.60	1	
2010	3.40	2	27.60	1	
2011	2.30	1	20.00	1	
2012	3.69	2	29.08	2	
2013	2.62	1	21.69	1	
2014	2.54	1	24.77	1	
2015	3.08	1	26.08	1	
2016	2.79	1	24.36	1	
2017	4.17	9	41.92	25	
2018	3.69	2	30.00	2	
2019	4.15	4	35.31	4	
2020	4.40	9	40.20	16	

BIJAN BINGO

- Bijan Nichols, Navy's first freshman starter at kicker since Nick Sloan in 2012, had a terrific debut in Navy's season-opening 45-7 win over Holy Cross in 2019.
- Nichols went 6-6 on extra points and booted a 44-yard field goal in his only attempt.
- Nichols was 6-6 on extra points again in Navy's 42-10 win over East Carolina.
- Nichols was 2-3 on extra points against Memphis and 1-2 on field goals. He missed a 46yard field goal, but nailed a then career-long 49-yarder.
- Against Air Force, Nichols made all four of his extra-point attempts, but missed a 41-yard field goal.
- · Against Tulsa, Nichols made a 37-yard field goal and was 6-6 on extra-points.
- · Against USF, Nichols was 5-5 on extra-points.
- Against Tulane, Nichols kicked a 48-yard field goal as time expired to give Navy a 41-38 win. It is believed to be the longest field goal by a Navy player in the final 1:00 of regulation or overtime to win a game in school history. The previous long was 46 yards by Joey Bullen against Air Force with one second left to give Navy the 27-24 win.
- Against UConn, Nichols went 8-8 on extra-points in Navy's 56-10 win.
- Against Notre Dame, Nichols made field goals of 27 and 38 yards and made both of his extra-points.
- Against SMU, Nichols was 2-3 on field goals and made all three of his extra-point attempts.
- Nichols made all eight of his extra-point attempts in Navy's 56-41 win over Houston.
- Against Army, Nichols was 4-4 on extra-points and 1-2 on field goals (29-yard field goal blocked, good from 37).
- Nichols kicked his second game-winning field goal of the year in the AutoZone Liberty Bowl, booting a 23-yard field goal with two seconds left to give Navy a 20-17 victory over Kansas State
- Nichols finished the year 12-17 on field goals and 61-62 on extra points. His 61 extra points are the second most in school history for a single season.
- In the 2020 season opener against BYU, Nichols drilled a 48-yard field goal for Navy's only points of the game.
- Nichols kicked his third career game-winner, and second against Tulane, in Navy's second game of 2020. He made a 33-yard field goal as time expired as the Mids pulled off the biggest comeback in Navy history by coming from 24 points down to beat the Green Wave 27.24
- He drilled a career-long 50-yard field goal against Temple with 4:56 left to give Navy a 31-23 lead and the Mids held on to beat the Owls 31-29. It was the longest field goal by a Navy kicker since 2011 when Jon Teague hit a school- record 54-yarder against Delaware.
- Nichols made both of his field goal attempts against Tulsa, hitting from 34 and 32 yards.
- He had made 56-consecutive extra points dating back to 2019, which is the second-longest streak in school history, before that streak came to an end against East Carolina when the holder mishandled the snap.

NAVY - MOST EXTRA POINTS IN A SINGLE SEASON

RK	XP	Player	year	
1.	66	Bennett Moehring	2016	
2.	61	Bijan Nichols	2019	
3.	58	Austin Grebe	2015	
4.	52	Joey Bullen	2005	
5.	51	Nick Sloan	2013	

NAVY - MOST CONSECUTIVE EXTRA POINTS

Rk	CXP	Player	Year(s)	
1.	70	Matt Harmon	2006-08	
2.	56*	Bijan Nichols	2019-20	
3.	52	Austin Grebe	2014-15	
	51	Tim Shuzda	1996-99	
5.	48	Nick Sloan	2012-13	
	48	Joe Buckley	2009-10	

*Streak was snapped against East Carolina

Current streak stands at 5

NAVY WINS AGAINST RANKED OPPONENTS

 Navy's 35-28 win over No. 21 SMU on senior day in 2019 marked the third time in the last 5 years that Navy has defeated a top-25 opponent.

NAVY WINS AGAINST RANKED OPPONENTS

Date	Opponent	AP-Coaches	
11-7-1936	Notre Dame	13-NP	3-0
11-1-1941	Penn	8-NP	13-6
11-7-1942	Penn	9-NP	7-0
10-9-1943	Duke	5-NP	14-13
11-6-1943	Penn	5-NP	24-7
11-27-1943	Army	7-NP	13-0
10-28-1944	Penn	T7-NP	26-0
11-4-1944	Notre Dame	2-NP	32-12
11-18-1944	Purdue	14-NP	32-0
10-27-1945	Penn	7-NP	14-7
11-10-1945	Michigan	7-NP	33-7
10-8-1949	Duke	14-NP	28-14
12-2-1950	Army	2-NP	14-2
11-8-1952	Duke	12-11	16-6
10-9-1954	Stanford	17-13	25-0
11-6-1954	Duke	11-11	40-7
11-27-1954	Army	5-5	27-20
1-1-1955	Mississippi	6-6	21-0
11-2-1957	Notre Dame	5-5	20-6
11-30-1957	Army	10-9	14-0
1-1-1958	Rice	8-7	20-7
10-11-1958	Michigan	14-12	20-14
10-1-1960	Washington	3-3	15-14
10-26-1963	Pitt	3-3	24-12
10-23-1971	Duke	19-NR	15-14
10-21-1972	Air Force	16-14	21-17
9-21-1974	Penn State	8-7	7-6
10-25-1975	Pitt	17-16	17-0
10-28-1978	Pitt	15-15	21-11
10-25-1980	Washington	18-19	24-10
11-17-1984	South Carolina	2-2	38-21
9-28-1985	Virginia	20-17	17-13
10-4-2003	Air Force	NR-25	28-25
9-27-2008	Wake Forest	16-15	24-21
11-7-2009	Notre Dame	19-21	23-21
11-7-2015	Memphis	15-16	45-20
10-8-2016	Houston	6-5	46-40
11-23-2019	SMU	21-21	35-28
NP - No Poll-	NR - Not Ranked		

NP = No Poll; NR = Not Ranked



DEPTH CHART

OFFENSE

OFF		E				
Pos.	No.	Name	Yr.	Ht.	Wt.	Hometown
X-WR	80	Mark Walker	Jr.	6-2	203	Paterson, N.J.
	82	Zachary Kuhlman	Jr.	6-1	193	Cincinnati, Ohio
	87	Jayden Umbarger	So.	6-0	190	Baltimore, Md.
LT	74	Jake Cossavella	Jr.	6-4	258	Orange, Calif.
	67	Bryce Texeira	Sr.	6-2	282	Waukesha, Wis.
	72	Joseph Petti	Jr.	6-6	285	Yonkers, N.Y.
LG	71	Joshua Pena	So.	6-2	269	Queen Creek, Ariz.
	79	Ahmad Bradley	So.	6-3	300	Harvey, La.
	60	Mattie Conlon	Sr.	6-2	290	Bronx, N.Y.
С	68	Pierce Banbury	Sr.	6-2	288	Aldie, Va.
	69	Darrellson Masaniai	So.	6-2	318	Honolulu, Hawai'i
	77	Luke Coleman	Jr.	6-4	294	Memphis, Tenn.
RG	65	Nick Bernacchi	Sr.	6-2	280	Fairfax, Va.
	63	Nicolas Rowan	Jr.	6-1	307	Ridgeland, Miss.
	73	Lirion Murtezi	So.	6-3	307	Pittsburgh, Pa.
RT	66	Kip Frankland	Jr.	6-1	280	Germantown, Tenn.
	75	Sam Glover	So.	6-3	265	Pickerington, Ohio
	61	Jamie Romo	Jr.	6-5	275	Annapolis, Md.
Z-WR	3	Mychal Cooper	Sr.	6-5	221	San Antonio, Texas
	83	Marcell Gleaton	Sr.	6-3	219	Ellenwood, Ga.
	89	Camari Williams	So.	6-2	205	Fayetteville, N.C.
SB	0	Chance Warren	Sr.	5-10	190	Enterprise, Ala.
	29	Daniel Jones	So.	5-9	187	Lauderhill, Fla.
	10	Kai Puailoa Rojas	So.	6-0	190	Santa Barbara, Calif.
QB	7	Xavier Arline	So.	5-9	176	Wading River, N.Y.
OR	1	Tai Lavatai	So.	6-2	210	St. Johns, Fla.
	9	Maasai Maynor	Jr.	6-0	200	North Brunswick, N.J.
SB	25	Carlinos Acie	Sr.	5-9	190	McKeesport, Pa.
	2	Tyger Goslin	Sr.	5-11	191	Moorpark, Calif.
	20	Daniel Taylor	Sr.	5-10	180	Franklin, Tenn.
FB	32	Isaac Ruoss	Sr.	6-1	220	Mohnton, Pa.
	37	James Harris II	Sr.	6-0	230	Mobile, Ala.
	40	Malcolm Terry II	So.	5-9	205	Odenton, Md.

DEFENSE

Pos.	No.	Name	Yr.	Ht.	Wt.	Hometown
LE	95	Jacob Busic	So.	6-4	250	Westminster, Md.
	98	Max Meeuwsen	So.	6-1	251	Green Bay, Wis.
	71	Tausili Fiatoa	So.	6-3	241	Laie, Hawai'i
NG	90	Donald Berniard Jr.	So.	6-0	267	Baton Rouge, La.
	99	Alefosio Saipaia	Jr.	6-0	300	Fort Collins, Colo.
	97	Clay Cromwell	So.	6-3	292	Oxford, Miss.
DT	94	J'arius Warren	Sr.	6-1	257	Long Beach, Miss.
	92	Deondrae Williams	Sr.	6-0	274	Phenix City, Ala.
	91	John Brand	Jr.	6-3	270	Flower Mound, Texas
RAIDER	51	Nicholas Straw	Jr.	6-2	230	Lebanon, Ohio
	55	John Kelly III	Sr.	6-2	227	Staten Island, N.Y.
	56	Max Sandlin	Jr.	6-4	220	Chandler, Ariz.
STRIKER	1	John Marshall	Jr.	6-2	204	Highland, Md.
	33	Ajani Cuevas-Gillis	So.	6-0	201	Ashburn, Va.
	31	Xavier McDonald	So.	5-11	206	St. Petersburg, Fla.
MIKE	54	Diego Fagot	Sr.	6-3	240	Fort Lauderdale, Fla.
	59	Will Harbour	So.	6-1	225	Frisco, Texas
	42	Chaisen Buckner	So.	6-1	222	Chatsworth, Ga.
WILL	45	Tama Tuitele	Jr.	6-1	237	Aurora, Colo.
OR	57	Johnny Hodges	Jr.	6-2	228	Darnestown, Md.
	41	Terrell Adams	Jr.	6-0	215	Birmingham, Ala.
FC	16	Jamal Glenn	Sr.	5-11	181	Laurel, Md.
	2	Caleb Clear	Sr.	6-1	188	Memphis, Tenn.
	4	Ebissa Sambo	Jr.	5-10	169	Laurel, Md.
FS	7	Kevin Brennan	Sr.	5-11	199	Westfield, N.J.
	13	Colin O'Connor	So.	6-1	191	Great Falls, Va.
	14	Joshua Adams	Jr.	6-0	198	Birmingham, Ala.
Bandit	6	Mitchell West	Sr.	5-10	192	Naperville, III.
	9	Taylor Robinson	Jr.	6-0	195	Weldon Spring, Mo.
	11	Eavan Gibbons	So.	5-10	191	San Diego, Calif.
BC	5	Michael McMorris	Sr.	5-9	173	Buford, Ga.
	10	Dre Grace	So.	6-0	178	Port St. Lucie, Fla
	24	Romaine Robinson	So.	5-9	175	Salisbury Mills, N.Y.

SPECIALISTS

Pos.	No.	Name	Yr.	Ht.	Wt.	Hometown
PK	43	Bijan Nichols	Jr.	6-1	211	Heath, Texas
	14	Evan Warren	So.	5-10	176	Finksburg, Md.
KO	39	Ben Fee	Sr.	5-10	231	Commerce Township, Mich.
	14	Evan Warren	So.	5-10	176	Finksburg, Md.
P	39	Ben Fee	Sr.	5-10	231	Commerce Township, Mich.
	18	Duke Pa'ane	So.	6-4	221	Carlsbad, Calif.
LS	44	Cole Williams	So.	6-0	207	Warrior, Ala.
Н	47	Daniel Davies	Jr.	5-10	179	Richardson, Texas
	39	Ben Fee	Sr.	5-10	231	Commerce Township, Mich.
PR	80	Mark Walker	Jr.	6-2	203	Paterson, N.J.
	0	Chance Warren	Sr.	5-10	190	Enterprise, Ala.
KR	0	Chance Warren	Sr.	5-10	190	Enterprise, Ala.
	80	Mark Walker	Jr.	6-2	203	Paterson, N.J.

NUMERICAL ROSTER

" 11	News				144	
# Ltr	Name Change Warren	Pos	Yr Cr	Ht F 10	Wt	Hometown / High School
0 **	Chance Warren	SB	Sr.	5-10	190	Enterprise, Ala. / Enterprise
1	John Marshall	Striker	Jr.	6-2	204	Highland, Md. / Gonzaga College
1 *	Tai Lavatai	QB	<u>So.</u>	6-2	210	St. Johns, Fla. / Creekside
2 ^	Caleb Clear	CB	Sr.	6-1	188	Memphis, Tenn. / Cordova
2 ***	Tyger Goslin	SB	Sr.	5-11	191	Moorpark, Calif. / Moorpark
3 ***	Mychal Cooper	WR	Sr.	6-5	221	San Antonio, Texas / Taft
3	Colton Higgins	Striker	Jr.	6-1	201	Theodore, Ala. / Theodore
4 *	Ebissa Sambo	CB	Jr.	5-10	169	Laurel, Md. / Reservoir
4	Zachary Branam	QB	Fr.	6-0	195	Cincinnati, Ohio / La Salle
5 ***	Michael McMorris	СВ	Sr.	5-9	173	Buford, Ga. / Buford
5	Kevin Thibodeaux	K	So.	5-9	186	Cincinnati, Ohio / Moeller
6 ***	Mitchell West	Bandit	Sr.	5-10	192	Naperville, III. / Montini Catholic
6	Luke Morley	QB	Fr.	6-4	200	Fredericksburg, Va. / Massaponax
7 **	Kevin Brennan	FS	Sr.	5-11	199	Westfield, N.J. / Don Bosco Prep
7 *	Xavier Arline	QB	So.	5-9	176	Wading River, N.Y. / Shoreham-Wading River
8	Willie Collins V	FS	So.	5-11	201	Mansfield, Texas / Lake Ridge
0	Isaiah Knowles	QB	Fr.	6-1	185	Riverview, Fla. / Seffner Christian
0		QB		6-0	200	North Brunswick, N.J. / Saint Peter's Prep
9	Maasai Maynor					
9	Taylor Robinson	Bandit	Jr.	6-0	195	Weldon Spring, Mo. / Christian Brothers
10	Dre Grace	CB	<u>So.</u>	6-0	178	Port Saint Lucie, Fla. / Centennial
10	Martel Carruthers	WR	Fr.	6-0	200	League City, Texas / Clear Spring
11	Eavan Gibbons	Bandit	So.	5-10	191	San Diego, Calif. / St. Augustine
11	Cam Jordan	QB	Fr.	5-11	215	Cadiz, Ky. / Trigg County
13	Colin O'Connor	S	So.	6-1	191	Great Falls, Va. / Gonzaga College
13	Dashaun Peele	WR	Fr.	5-11	175	Norfolk, Va. / Maury
14 *	Joshua Adams	FS	Jr.	6-0	198	Birmingham, Ala. / Ramsay
14	Evan Warren	K	So.	5-10	176	Finksburg, Md. / Westminster
15	John Meagher	S	So.	6-1	197	Oxford, Miss. / Oxford
15	Campbell Speights	SB	Fr.	5-9	185	McAllen, Texas / McAllen Memorial
16 *	Jamal Glenn	CB	Sr.	5-11	181	Laurel, Md. / Maret School (D.C.)
16	Vincent Terrell II	SB	So.	5-8	170	Honolulu, Hawai'i / Punahou
17	Marcus Moore	S	So.	6-0	189	Houston, Texas / Westfield
17	Cameron Smith	SB	Fr.	5-9	180	Charlotte, N.C. / Olympic
18	Duke Pa'ane	P	So.	6-4	221	Carlsbad, Calif. / Carlsbad
18	Elias Larry	CB		6-0	170	Newhall, Calif. / Garsbau Newhall, Calif. / Sierra Canyon
			Fr.			
20 *	Daniel Taylor	SB	Sr.	5-10	180	Franklin, Tenn. / Brentwood Academy
20	Rayuan Lane	<u>S</u>	Fr.	5-11	180	Jessup, Md. / Gilman School
21	Kai Puailoa Rojas	SB	<u>S</u> 0.	6-0	190	Santa Barbara, Calif. / Saint Bonaventure
21	Tyler Gaskin	CB	Fr.	5-9	160	Delray Beach, Fla. / Deerfield Beach
22	Chike Otaluka	SB	Sr.	6-0	195	Johns Creek, Ga. / Northview
22	Randy Franklin	S	Fr.	6-0	195	Linden, N.C. / E.E. Smith
23	Kamron Love	CB	So.	5-11	170	Edmond, Okla. / Edmond Santa Fe
23	Cameren Dalrymple	SB	Fr.	6-0	173	Rosehill, N.C. / Wallace-Rose Hill
24	Romaine Robinson	СВ	So.	5-9	175	Salisbury Mills, N.Y. / Don Bosco (N.J.)
24	Titan Case	SB	Fr.	6-0	195	Springboro, Ohio / Springboro
25 *	Carlinos Acie	SB	Sr.	5-9	190	McKeesport, Pa. / McKeesport Area
25	Joe Hutson	S	Fr.	6-1	175	Lake Oswego, Ore. / Lake Oswego
26	Colby Jacques	SB	Jr.	5-8	180	Novato, Calif. / Marin Catholic
26	Trace Jewell	Striker	Fr.	6-1	180	Lantana, Texas / John H. Guyer
28	Amin Hassan	SB	Fr.	5-7	160	Miami, Fla. / Gulliver Prep
28	Mbiti Williams Jr.	CB	Fr.	5-9	170	Roswell, Ga. / Pace Academy
29 31	Daniel Jones	SB	<u>So.</u>	5-9	187	Lauderhill, Fla. / Calvary Christian
31	Xavier McDonald	Striker	<u>So.</u>	5-11	206	St. Petersburg, Fla. / Northeast
31	Chris Smith	FB	Jr.	5-11	220	Mount Airy, Md. / McDonogh School
32 **	Isaac Ruoss	FB	Sr.	6-1	220	Mohnton, Pa. / Governor Mifflin
32	Elijah Perry	Striker	Fr.	6-2	195	North East, Md. / Elkton
33 *	Ajani Cuevas-Gillis	Striker	So.	6-0	201	Ashburn, Va. / Stone Bridge
33	Maquel Haywood	SB	Fr.	5-8	170	Wake Forest, N.C. / Rolesville
34	Marcus Bleazard	LB	Fr.	6-0	215	Kennesaw, Ga. / Harrison
35	Mike Mauai	SB	Jr.	5-10	193	Long Beach, Calif. / Long Beach Poly
35	JD Bengeston	LB	Fr.	6-2	220	Tifton, Ga. / Tift County
35 35 36 **	Derek Atwaters	FS	Jr.	6-1	193	Pompano Beach, Fla. / Cardinal Gibbons
36	Kroy Myers	SB	Fr.	5-11	170	Waldorf, Md. / North Point
	James Harris II	FB	Sr.	6-0	230	Mobile, Ala. / Faith Academy
37 ** 37	Luke Thiemann	LB	Fr.	6-2	218	Cincinnati, Ohio / La Salle
38	Logan Point	FB	Fr.	5-11	195	Celina, Texas / Celina
38					200	
	Turner Stepp	<u>LB</u>	Fr.	6-2		Decatur, Ala. / Decatur
39 **	Ben Fee	P	Sr.	5-10	231	Commerce Township, Mich. / Orchard Lake St. Mary's
39	Thomas Scully	LB	Fr.	6-2	195	Austin, Texas / Regents School of Austin
39	Cephas McKinney	SB	Fr.	5-8	165	Nokesville, Va. / Northern Virginia Home School
40	Malcolm Terry II	FB	So.	5-9	205	Odenton, Md. / Gonzaga College
40	Colin Ramos	LB	Fr.	5-11	205	Wayne, N.J. / Don Bosco
41 *	Terrell Adams	LB	Jr.	6-0	215	Birmingham, Ala. / Ramsay
41	Sky Lactaoen	FB	Fr.	5-10	190	Ewa Beach, Hawai'i / Campbell
42	Chaisen Buckner	LB	So.	6-1	222	Chatsworth, Ga. / North Murray
42 42	Thomas Marshall	FB	Fr.	5-11	195	Hiram, Ga. / South Paulding
43 **	Bijan Nichols	K	Jr.	6-1	211	Heath, Texas / Rockwall-Heath
43	Kyle Jacob	LB	Fr.	6-0	210	Paramus, N.J. / Paramus
44	Cole Williams	LS	So.	6-0	207	Warrior, Ala. / Hayden
44		LB			230	
	Patrick Turner		Fr.	6-2		Dallas, Texas / Highland Park
45 **	Tama Tuitele	LB	<u>Jr.</u>	6-1	237	Aurora, Colo. / Regis Jesuit
45	Daba Fofana	FB	Fr.	5-8	195	Cumming, Ga. / West Forsyth
46	RJ Davis	Raider	Fr.	6-4	230	Bowie, Md. / Duval
46	Anton Hall	FB	Fr.	5-8	170	Homestead, Fla. / Gulliver Prep
47 *	Daniel Davies	K	Jr.	5-10	179	Richardson, Texas / J.J. Pearce



*

NUMERICAL ROSTER

Figure Prop. Year He Will Minches Prop. He Will Hender Prop. He He He He He He He H							
Sept West West Sept West Sept West Sept West Sept West Sept West Sept Sept West Sept Sept West Sept							
Fig. Sept. Property Fig. 64 212 Problem Act Respect Property Act Problem Act Pro							
15							
1965 Need Seff	9	Regis Velez	WR	Fr.	6-4	212	Phoenix, Ariz. / Brophy Prep (Northern Arizona)
15 Service Service Service Service Service Service Service Service Service	0	Khalil Crawford	LB	So.	6-1	220	Prattville, Ala. / Lakeland Senior (Fla.)
1	0	Brent Self	OT	Fr.	6-2	275	Keller, Texas / Byron Nelson
Authors Description							
12							
22							Leeshurr Va / Gonzana College
Security December	2						
Section Figure Co. Fr. 6-1 270 Depreture Term (Depreture Section (Depreture Section (Depreture Section (Section Section Se	3						
5	2						
Serial Johnson							Eart Laudyddo Ele / Calvay Christian
Paint Refut Paint							Poll Ladueruaie, 1 ia. / Calvai y Chiristian
25							
Section Sect	5						
Declar Marianty							
15							
Fame Forum							
Section Sect							
Depth Hone							
Will Internace							
Connor McMallon							
Mattic Cardon O.G. St. 6-2 290 Boron, N.Y. Frodham Prep.		Will Harbour		So.			
Description	9	Connor McMahon	OT	Fr.	6-3	250	Canonsburg, Pa. / Canon-McMillan
Description		Mattie Conlon			6-2	290	Bronx, N.Y. TFordham Prep
Dave Bouton							Annapolis, Md. / St. Mary's
Microlas Rowan							Carrollton, Texas / Prestonwood Christian
Myell Telfacile Jadon Young NG Fr. 6-3 265 Camridge, Bases Buckinghum Browne & Nichols							Ridgeland, Miss. / Madison-Ridgeland Academy
Ageban Young MG							
Misk Bernacchi							
66 * Mile Petrol OT St. 6-1 280 Germanton, Tenn, Publish (Sp. 1984) 67 Blyce Teorita OT St. 6-2 260 Liponies, Par J Liponie Valley 68 Develor OT St. 6-2 282 Wouldscha Wis Viralisesha West 69 Develor OT St. 6-2 283 Black-No. No. 1984 St. 6-1 284 Black-No. 1984 St. 6-1 284 B							
66 Mike Petrof DT So. 6-2 250 Usponier, Pa. / Usponier Valley 67 Byte Deserta DT Sr. 6-2 282 Woutschaft Wist / West State West 68 Petro Endanty C. Sr. 6-2 288 Alle, vol. / Oakton 69 Desertation (Control of the Control of the Contro							
67 Michael Whitehouse DE Fr. 64.234 Blue Abo, Mohr JS. Xavder 68 Michael Whitehouse DE Fr. 64.234 Blue Abo, Mohr JS. Xavder 68 Perce Barbury C Sr. 6.2 288 Attle, Va. J Oakton 70 Jackson Bayee Raber So. 6.4 231 Hartselle, Ala. Hartselle 70 Jackson Bayee Raber So. 6.4 231 Hartselle, Ala. Hartselle 70 Jackson Bayee Raber So. 6.4 231 Hartselle, Ala. Hartselle 70 Jackson Bayee Raber So. 6.4 231 Hartselle, Ala. Hartselle 71 Jackson Bayee Raber So. 6.3 240 Debras, P. J. Uhrersell 71 Jackson Bayee Raber So. 6.3 241 Lie Harveit Machine 71 Jackson Bayee Raber So. 6.3 241 Lie Harveit Machine 71 Jackson Bayee Raber So. 6.1 222 Columbayee 71 Jackson Bayee Raber So. 6.3							
67 Michael Whitehouse 68 Pierce Barbury C S F 6-2 288 Addie, V. J Oaktom 69 Derrelson Massariai C So 6-2 318 Horolub, Hawari Radirdr 70 Jackson Beyer Raider Rai							
Pierce Banbuay C Sr. 6-2 288 Addie, Va. / Oakton							
Darrelson Massanial C So 6-2 318 Honolulu, Hawari F, Radurd							
Description Balder So							
Alex Howard							
Tausil Fiston DE So. 6-3 241 Laie, Hawari / Kahuku 172 Joseph Pettl OT Jr. 6-6 295 Yonkers, N.Y. / Fordham Prep 172 Akalea Kapono Raider So. 6-1 222 Kaltua, Hawari / Kamehameha 173 Keandre Harper Raider So. 6-3 227 Columbus, Ga. Carver 173 Lino Murtezi OG So. 6-3 307 Pittsturph, Pa. / North Hills 174 Jake Cossavella OT Jr. 6-4 258 Orange, Calif / Orange, Calif / Carmer 174 Jake Cossavella OT Jr. 6-4 258 Orange, Calif / Orange,							
Akalea Kapono							
Reandre Harper		Joseph Petti				295	
Tr	3	Keandre' Harper	Raider	So.	6-3	229	Columbus, Ga. / Carver
Andrew Kealing	3	Lirion Murtezi	OG	So.	6-3	307	Pittsburgh, Pa. / North Hills
Jacob Greenwood DE So. 6-2 255 Canton, Miss. / Germantown	4	Jake Cossavella	OT	Jr.	6-4	258	Orange, Calif / Orange Lutheran
Jacob Greenwood DE So. 6-2 255 Caton, Miss. / Germantown	4		Raider	So.	6-2		
Sam Glover							
Brandon Moore							
Daniel Green							
The Colombia C							
Jacobi Rice							
Annad Bradley							
Note							
Mark Walker							
Michael Maze							MOLICIOVA, OTILO / ALITHOTY WAYNE
Zachary Kuhlman WR	U						
Section Creedyn Foulger DE	1						
83 **** Marcelf Gleaton WR Sr. 6-3 219 Ellenwood, Ga. / Community Christian 84 Matthew Peters WR So. 6-2 185 Florala, Ala. / Cairo (Ga.) 84 Matthew Peters WR So. 6-2 185 Florala, Ala. / Cairo (Ga.) 84 Jordan Sanders Raider Fr. 6-5 210 Chattanooga, Tenn. / Silverdale Baptist 85 Michael Salisbury WR Sr. 6-2 194 Shelbyville, Fenn. / Shelbyville, Central 85 Nazir Rogers Raider Fr. 6-4 194 New Smyrna Beach, Fla. / New Smyrna Beach 86 Christlan Hutchinson WR Jr. 6-4 224 Mason, Ohlo / William Mason 86 Semari Johnson DE Fr. 6-2 235 Dallas, Teas / Woodrow Wilson 87 Jayden Umbarger WR So. 6-0 190 Baltimore, Md. / Archbishop Spalding 87 Justin Reed DE Fr. 6-3 230 Apex, N. C. / Apex							
Marthew Peters WR So. 6-2 195		Creedyn Foulger					
Marthew Peters WR So. 6-2 195	3 ***	Marcell Gleaton					
	3	Jianni Woodson-Brooks					
85 Michael Salisbury WR Sr. 6-2 194 Shelbyville, Tenn. / Shelbyville Central 85 Nazir Rogers Raider Fr. 6-4 194 New Smyrna Beach, Fla. / New Smyrna Beach 86 Christian Hutchinson WR Jr. 6-4 224 Mason, Ohio / William Mason 86 Semari Johnson DE Fr. 6-2 235 Dallas, Texas / Woodrow Wilson 87 Justin Reed DE Fr. 6-3 230 Apex, N.C. / Apex Friendship 88 Cal Long WR Sr. 6-2 230 Austin, Texas / Regents School of Austin 88 Jared Behrens Raider Fr. 6-3 220 Purcell, Va. / IMG Academy (Fla.) 89 Camari Williams WR So. 6-0 205 Fayetteville, N.C. / Seventy-First 89 D.J. Donovan Raider Fr. 6-2 220 Danbury, Conn. / Danbury 90 * Donald Berniard Jr. NG So. 6-0 267 Baton Rouge, La. / Universit							
85 Nazir Rogers Raider Fr. 6-4 194 New Smyrna Beach, Fla. / New Smyrna Beach 86 Christian Hutchinson WR Jr. 6-4 224 Mason, Ohio / William Mason 86 Semari Johnson DE Fr. 6-2 235 Dallas, Texas / Woodrow Wilson 87 Jayden Umbarger WR So. 6-0 190 Baltimore, Md. / Archbishop Spalding 87 Justin Reed DE Fr. 6-3 230 Apex, N.C. / Apex Friendship 88 Cal Long WR Sr. 6-2 230 Austin, Texas / Regents School of Austin 88 Jared Behrens Raider Fr. 6-3 220 Purcell, Va. / IMG Academy (Fla.) 89 Camari Williams WR So. 6-2 205 Fayetteville, N.C. / Seventy-First 89 D.J. Donovan Raider Fr. 6-2 220 Danbury, Conn. / Danbury 90 ** Donald Berniard Jr. NG So. 6-0 267 Baton Rouge, La. / University Lab							
85 Nazir Rogers Raider Fr. 6-4 194 New Smyrna Beach, Fla. / New Smyrna Beach 86 Christian Hutchinson WR Jr. 6-4 224 Mason, Ohio / William Mason 86 Semari Johnson DE Fr. 6-2 235 Dallas, Texas / Woodrow Wilson 87 Jayden Umbarger WR So. 6-0 190 Baltimore, Md. / Archbishop Spalding 87 Justin Reed DE Fr. 6-3 230 Apex, N.C. / Apex Friendship 88 Cal Long WR Sr. 6-2 230 Austin, Texas / Regents School of Austin 88 Jared Behrens Raider Fr. 6-3 220 Purcell, Va. / IMG Academy (Fla.) 89 Camari Williams WR So. 6-2 205 Fayetteville, N.C. / Seventy-First 89 D.J. Donovan Raider Fr. 6-2 220 Danbury, Conn. / Danbury 90 ** Donald Berniard Jr. NG So. 6-0 267 Baton Rouge, La. / University Lab							
86 Christian Hutchinson WR Jr. 6-4 224 Mason, Óhio / William Mason 86 Semari Johnson DE Fr. 6-2 235 Dallas, Texas / Woodrow Wilson 87 Jayden Umbarger WR So. 6-0 190 Baltimore, Md. / Archbishop Spalding 87 Justin Reed DE Fr. 6-3 230 Apex, N.C. / Apex Friendship 88 Cal Long WR Sr. 6-2 230 Austin, Texas / Regents School of Austin 89 Cal Long WR So. 6-2 230 Austin, Texas / Regents School of Austin 89 Camari Williams WR So. 6-2 205 Fayetteville, N.C. / Seventy-First 89 D.J. Donovan Raider Fr. 6-2 220 Danbury, Conn. / Danbury 90 * Donald Berniard Jr. NG So. 6-0 267 Baton Rouge, La. / University Laboratory 90 * Riley Riethman P / K Fr. 5-10 170 Keller, Texas / Nolan Catholic <td></td> <td>Nazir Rogers</td> <td>Raider</td> <td>Fr.</td> <td>6-4</td> <td>194</td> <td>New Šmyrna Beach, Fla. / New Smyrna Beach</td>		Nazir Rogers	Raider	Fr.	6-4	194	New Šmyrna Beach, Fla. / New Smyrna Beach
86 Semari Johnson DE Fr. 6-2 235 Dallas, Texas / Woodrow Wilson 87 Jayden Umbarger WR So. 6-0 190 Baltimore, Md. / Archbishop Spalding 87 Justin Reed DE Fr. 6-3 230 Apex, N.C. / Apex Friendship 88 Cal Long WR Sr. 6-2 230 Austin, Texas / Regents School of Austin 88 Jared Behrens Raider Fr. 6-3 220 Purcell, Va. / IMG Academy (Fla.) 89 Camari Williams WR So. 6-2 205 Fayetteville, N.C. / Seventy-First 89 D.J. Donovan Raider Fr. 6-2 220 Danbury, Conn. / Danbury 90 * Donald Berniard Jr. NG So. 6-0 267 Baton Rouge, La. / University Laboratory 90 * Riley Riethman P / K Fr. 5-10 170 Keller, Texas / Nolan Calholic 91 John Brand DT Jr. 6-3 270 Flower Mound, Texas / Edward S. Marcus						224	
87 Jayden Umbarger WR So. 6-0 190 Baltimore, Md. / Archbishop Spalding 87 Justin Reed DE Fr. 6-3 230 Apex, N.C. / Apex Friendship 88 Cal Long WR Sr. 6-2 230 Austin, Texas / Regents School of Austin 88 Jared Behrens Raider Fr. 6-3 220 Purcell, Va. / IMG Academy (Fla.) 89 Camari Williams WR So. 6-2 205 Fayetteville, N.C. / Seventy-First 89 D.J. Donovan Raider Fr. 6-2 205 Fayetteville, N.C. / Seventy-First 89 D.J. Donovan Raider Fr. 6-2 205 Fayetteville, N.C. / Seventy-First 90 Donald Berniard Jr. NG So. 6-0 267 Baton Rouge, La. / University Laboratory 90 Riley Riethman P / K Fr. 5-10 170 Keller, Texas / Nolan Catholic 91 John Brand DT Jr. 6-3 270 Flower Mound, Texas / Edwa						235	
87 Justin Reed DE Fr. 6-3 230 Apex, N.C. / Apex Friendship 88 Cal Long WR Sr. 6-2 230 Austin, Texas / Regents School of Austin 88 Jared Behrens Raider Fr. 6-3 220 Purcell, Va. / IMG Academy (Fla.) 89 Camari Williams WR So. 6-2 205 Fayetteville, N.C. / Seventy-First 89 D.J. Donovan Raider Fr. 6-2 220 Danbury, Conn. / Danbury 90 **Donald Berniard Jr. NG So. 6-0 267 Baton Rouge, La. / University Laboratory 90 Riley Riethman P / K Fr. 5-10 170 Keller, Texas / Nolan Catholic 91 John Brand DT Jr. 6-3 270 Flower Mound, Texas / Edward S. Marcus 92 *** Deondrae Williams DE Sr. 6-0 274 Phenix City, Ala. / Smiths Station 92 *** Deondrae Williams DE Sr. 6-1 195 La Verne, Calif. / Da							
88 Cal Long WR Sr. 6-2 230 Austin, Texas / Regents School of Austin 88 Jared Behrens Raider Fr. 6-3 220 Purcell, Va. / IMG Academy (Fla.) 89 Camari Williams WR So. 6-2 205 Fayetteville, N.C. / Seventy-First 89 D.J. Donovan Raider Fr. 6-2 220 Danbury, Conn. / Danbury 90 * Donald Berniard Jr. NG So. 6-0 267 Baton Rouge, La. / University Laboratory 90 Riley Riethman P / K Fr. 5-10 170 Keller, Texas / Nolan Catholic 91 John Brand DT Jr. 6-3 270 Flower Mound, Texas / Edward S. Marcus 92 ** Deondrae Williams DE Sr. 6-0 274 Phenix City, Ala. / Smiths Station 92 Ethan Nguyen LS Fr. 6-1 195 La Verne, Calif. / Damien 93 Ari Rodriquez NG So. 6-1 284 Charlotte, N.C. / Charlotte Cath							
88 Jared Behrens Raider Fr. 6-3 220 Purcell, Va. / IMC Academy (Fla.) 89 Camari Williams WR So. 6-2 205 Fayetteville, N.C. / Seventy-First 89 D.J. Donovan Raider Fr. 6-2 220 Danbury, Conn. / Danbury 90 * Donald Berniard Jr. NG So. 6-0 267 Baton Rouge, La. / University Laboratory 90 Riley Riethman P / K Fr. 5-10 170 Keller, Texas / Nolan Catholic 91 John Brand DT Jr. 6-3 270 Flower Mound, Texas / Edward S. Marcus 92 ** Deondrae Williams DE Sr. 6-0 274 Phenix City, Ala. / Smiths Station 92 Ethan Nguyen LS Fr. 6-1 195 La Verne, Calif. / Damien 93 Ari Rodriguez NG So. 6-1 284 Charlotte, N.C. / Charlotte Catholic 94 *** J'arius Warren DT Sr. 6-1 257 Long Beach, Miss. / Long B	8						Austin, Texas / Regents School of Austin
89 Camari Williams WR So. 6-2 205 Fayetteville, N.C. / Seventy-First 89 D.J. Donovan Raider Fr. 6-2 220 Danbury, Conn. / Danbury 90 * Donald Berniard Jr. NG So. 6-0 267 Baton Rouge, La. / University Laboratory 90 Riley Riethman P / K Fr. 5-10 170 Keller, Texas / Nolan Catholic 91 John Brand DT Jr. 6-3 270 Flower Mound, Texas / Edward S. Marcus 92 **Deondrae Williams DE Sr. 6-0 274 Phenix City, Ala. / Smiths Station 92 Ethan Nguyen LS Fr. 6-1 195 La Verne, Calif. / Damien 93 Ari Rodriguez NG So. 6-1 284 Charlotte, N.C. / Charlotte Catholic 94 ** J'arius Warren DT Sr. 6-1 284 Charlotte, N.C. / Charlotte Catholic 94 ** J'arius Warren DT So. 6-1 257 Long Beach, Miss. / Long	8						
89 D.J. Donovan Raider Fr. 6-2 220 Danbury, Conn. / Danbury 90 Donald Berniard Jr. NG So. 6-0 267 Baton Rouge, La. / University Laboratory 90 Riley Riethman P / K Fr. 5-10 170 Keller, Texas / Nolan Catholic 91 John Brand DT Jr. 6-3 270 Flower Mound, Texas / Edward S. Marcus 92 *** Deondrae Williams DE Sr. 6-0 274 Phenix City, Ala. / Smiths Station 92 Ethan Nguyen LS Fr. 6-1 195 La Verne, Calif. / Damien 93 Ari Rodriguez NG So. 6-1 284 Charlotte, N.C. / Charlotte Catholic 94 ** J'arius Warren DT Sr. 6-1 257 Long Beach, Miss. / Long Beach 94 Kellen Grave-De Peralta P Fr. 6-1 170 Peachtree Corners, Ga. / Norcross 95 Jacob Busic DT So. 6-4 250 Westminster, Md. / Westminster<	Q						
90 Donald Berniard Jr. NG So. 6-0 267 Baton Rouge, La. / University Laboratory 90 Riley Riethman P / K Fr. 5-10 170 Keller, Texas / Nolan Catholic 91 John Brand DT Jr. 6-3 270 Flower Mound, Texas / Edward S. Marcus 92 ** Deondrae Williams DE Sr. 6-0 274 Phenix City, Ala. / Smiths Station 92 Ethan Nguyen LS Fr. 6-1 195 La Verne, Calif. / Damien 93 Ari Rodriquez NG So. 6-1 284 Charlotte, N.C. / Charlotte Catholic 94 ** J'arius Warren DT Sr. 6-1 257 Long Beach, Miss. / Long Beach 94 Kellen Grave-De Peralta P Fr. 6-1 170 Peachtree Corners, Ga. / Norcross 95 Jacob Busic DT So. 6-4 250 Westminster, Md. / Westminster 96 Pryson Greer NG So. 6-1 294 San Antonio, Texas / Oxford <td><u>,</u> Q</td> <td></td> <td></td> <td></td> <td></td> <td>200</td> <td></td>	<u>,</u> Q					200	
90 Riley Riethman P / K Fr. 5-10 170 Keller, Texas / Nolan Catholic 91 John Brand DT Jr. 6-3 270 Flower Mound, Texas / Edward S. Marcus 92 *** Deondrae Williams DE Sr. 6-0 274 Phenix City, Ala. / Smiths Station 92 Ethan Nguyen LS Fr. 6-1 195 La Verne, Calif. / Damien 93 Ari Rodriquez NG So. 6-1 284 Charlotte, N.C. / Charlotte Catholic 94 *** J'arius Warren DT Sr. 6-1 257 Long Beach, Miss. / Long Beach 94 Kellen Grave-De Peralta P Fr. 6-1 170 Peachtree Corners, Ga. / Norcross 95 Jacob Busic DT So. 6-4 250 Westminster, Md. / Westminster 96 Pryson Greer NG So. 6-1 294 San Antonio, Texas / O'Connor 97 Clay Cromwell NG So. 6-1 292 Oxford, Miss. / Oxford <tr< td=""><td><u>/</u></td><td></td><td></td><td></td><td></td><td></td><td></td></tr<>	<u>/</u>						
91 John Brand DT Jr. 6-3 270 Flower Mound, Texas / Edward S. Marcus 92 *** Deondrae Williams DE Sr. 6-0 274 Phenix City, Ala. / Smiths Station 92 Ethan Nguyen LS Fr. 6-1 195 La Verne, Calif. / Damien 93 Ari Rodriguez NG So. 6-1 284 Charlotte, N.C. / Charlotte Catholic 94 ** J'arius Warren DT Sr. 6-1 257 Long Beach, Miss. / Long Beach 94 Kellen Grave-De Peralta P Fr. 6-1 170 Peachtree Corners, Ga. / Norcross 95 Jacob Busic DT So. 6-4 250 Westminster, Md. / Westminster 96 Pryson Greer NG So. 6-3 294 San Antonio, Texas / O'Connor 97 Clay Cromwell NG So. 6-3 292 Oxford, Miss. / Dorford 98 Max Meeuwsen DE So. 6-1 251 Green Bay, Wis. / Bay Port	0						
92 *** Deondrae Williams DE Sr. 6-0 274 Phenix City, Ala. / Smiths Station 92 Ethan Nguyen LS Fr. 6-1 195 La Verne, Calif. / Damien 93 Ari Rodriguez NG So. 6-1 284 Charlotte, N.C. / Charlotte Catholic 94 ** J'arius Warren DT Sr. 6-1 257 Long Beach, Miss. / Long Beach 94 Kellen Grave-De Peralta P Fr. 6-1 170 Peachtree Corners, Ga. / Norcross 95 Jacob Busic DT So. 6-4 250 Westminster, Md. / Westminster 96 Pryson Greer NG So. 6-1 294 San Antonio, Texas / O'Connor 97 Clay Cromwell NG So. 6-3 292 Oxford, Miss. / Dxford 98 Max Meeuwsen DE So. 6-1 251 Green Bay, Wis. / Bay Port	1						
92 Ethan Nguyen LS Fr. 6-1 195 La Verne, Calif. / Damien 93 Ari Rodriquez NG So. 6-1 284 Charlotte, N.C. / Charlotte Catholic 94 "* J'arius Warren DT Sr. 6-1 257 Long Beach, Miss. / Long Beach 94 Kellen Grave-De Peralta P Fr. 6-1 170 Peachtree Corners, Ga. / Norcross 95 Jacob Busic DT So. 6-4 250 Westminster, Md. / Westminster 96 Pryson Greer NG So. 6-1 294 San Antonio, Texas / O'Connor 97 Clay Cromwell NG So. 6-3 292 Oxford, Miss. / Oxford 98 Max Meeuwsen DE So. 6-1 251 Green Bay, Wis. / Bay Port							
93 Ari Rodríguez NG So. 6-1 284 Charlotte, N.C. / Charlotte Catholic 94 ** J'arius Warren DT Sr. 6-1 257 Long Beach, Miss. / Long Beach 94 Kellen Grave-De Peralta P Fr. 6-1 170 Peachtree Corners, Ga. / Norcross 95 Jacob Busic DT So. 6-4 250 Westminster, Md. / Westminster 96 Pryson Greer NG So. 6-1 294 San Antonio, Texas / O'Connor 97 Clay Cromwell NG So. 6-3 292 Oxford, Miss. / Oxford 98 Max Meeuwsen DE So. 6-1 251 Green Bay, Wis. / Bay Port							
94 *** J'arius Warren DT Sr. 6-1 257 Long Beach, Miss. / Long Beach 94 Kellen Grave-De Peralta P Fr. 6-1 170 Peachtree Corners, Ga. / Norcross 95 Jacob Busic DT So. 6-4 250 Westminster, Md. / Westminster 96 Pryson Greer NG So. 6-1 294 San Antonio, Texas / O'Connor 97 Clay Cromwell NG So. 6-3 292 Oxford, Miss. / Oxford 98 Max Meeuwsen DE So. 6-1 251 Green Bay, Wis. / Bay Port	2						
94 *** J'arius Warren DT Sr. 6-1 257 Long Beach, Miss. / Long Beach 94 Kellen Grave-De Peralta P Fr. 6-1 170 Peachtree Corners, Ga. / Norcross 95 Jacob Busic DT So. 6-4 250 Westminster, Md. / Westminster 96 Pryson Greer NG So. 6-1 294 San Antonio, Texas / O'Connor 97 Clay Cromwell NG So. 6-3 292 Oxford, Miss. / Oxford 98 Max Meeuwsen DE So. 6-1 251 Green Bay, Wis. / Bay Port	3						
95 Jacob Busic DT So. 6-4 250 Westminster, Md. / Westminster 96 Pryson Greer NG So. 6-1 294 San Antonio, Texas / O'Connor 97 Clay Cromwell NG So. 6-3 292 Oxford, Miss. / Oxford 98 Max Meeuwsen DE So. 6-1 251 Green Bay, Wis. / Bay Port	4 **						
96 Pryson Greer NG So. 6-1 294 San Antonio, Texas / O'Connor 97 Clay Cromwell NG So. 6-3 292 Oxford, Miss. / Oxford 98 Max Meeuwsen DE So. 6-1 251 Green Bay, Wis. / Bay Port	4						
96 Pryson Greer NG So. 6-1 294 San Antonio, Texas / O'Connor 97 Clay Cromwell NG So. 6-3 292 Oxford, Miss. / Oxford 98 Max Meeuwsen DE So. 6-1 251 Green Bay, Wis. / Bay Port	5						Westminster, Md. / Westminster
97 Clay Cromwell NG So. 6-3 292 Oxford, Miss. / Oxford 98 Max Meeuwsen DE So. 6-1 251 Green Bay, Wis. / Bay Port	6			So.			
98 Max Meeuwsen DE So. 6-1 251 Green Bay, Wis. / Bay Port	7						
	8						
77 Anorogio Gangara ING JI, O.O. JOO T.O.I. CONG. ENGLICITE ICENTIC		Alefosio Saipaia	NG	Jr.	6-0	300	Fort Collins, Colo. / McKinley (Ohio)



 \bigstar

 \star

ALPHABETICAL ROSTER

1	,			.,			
1							
1							
25							
Total Antenname							
Perce landary C St 2 2011 Mode No. Chester Section	7 *		QB	So.			
Novembers	36 **	Derek Atwaters	FS	Jr.	6-1	193	Pompano Beach, Fla. / Cardinal Gibbons
Barrel Behaver	68 *	Pierce Banbury	С	Sr.	6-2	288	Aldie, Va. / Oakton
18							
Ref. Med. Semench							
50							
Marcos Bisacent LB Fr. 6-0 215 Semesoux Cat Floritons							
Journ Boutern							
Authors (1997 Authors (199							
Amend Problem							
Proceedings Process						300	
John Kinnel	4						
Fig. Series Bernam File File Westfield KJ, I Dan Bosoc Page	91						
Cana Boson							
Pack Display Display	57						
Martie Carulhers Wife Fr 6-0 200 League City Toward Clear Spating	42	Chaisen Buckner		So.	6-1		Chatsworth, Ga. / North Murray
Table Case S8		Jacob Busic		So.	6-4	250	Westminster, Md. / Westminster
2 ** Calde Clear CB St. 6-1 388 Momphy, Fern I Codona 8 ** Wills Collers V F.P. So. 5-1 291 Mandad, Tease Lake Robge 8 ** Wills Collins V F.P. So. 5-1 201 Mandad, Tease Lake Robge 9 *** Wills Collins V F.P. So. 5-1 201 Mandad, Tease Lake Robge 14 Jake Cosswella OT Jr. 6-4 258 Orange, Calif Connect Lake Robge 15 Hall Coarded LB So. 6-1 220 Plankle, RA, Lakeand Senior (Fa) 7 Caly Cormell No. So. 6-1 220 Plankle, RA, Lakeand Senior (Fa) 7 Caly Cormell No. So. 6-1 220 Death Robes 2 Type Commons OG Fr. 6-1 285 Headen Robes 2 Type Commons SB Fr. 6-1 275 Robel N. C. Wallace Robe HI 2 Type Commons SB Fr. 6-0 173 Robel N. C. Wallace Robe HI 2 Type Commons SB							League City, Texas / Clear Spring
The Colorina	24						
Wille Collins V	2 *						
Mattle Corpier Valle Section Valle Section Valle Section Valle Section Valle Section Valle V	11 *						
3 mm Whybell Cooper WR Sr. 6.5 221 San Antonio Teas / 1811 4 able Cossewalia OT I.B. So. 6-1 228 Connoc. Call Comput. Connoc. Call Comput. 50 mm Khalil Coverbori U.B. So. 6-1 270 Praville, Bal. / Labodan Series (Pla.) 51 mm Cantender SS. For Countries O. 6-1 271 Abort. Mol. 7. No. Praville, Bal. / Labodan Series (Pla.) 52 mm Cantender Dahymple SB. Fr. 6-1 278 House, Ball. Praville, Bal. / Labodan Series Ball. Ball. <td><u>8</u></td> <td></td> <td></td> <td></td> <td></td> <td></td> <td></td>	<u>8</u>						
Mytel Society Mytel Societ							
Shall Crawford	3 74						Orango, Calif / Orango Luthoran
Clay Cornwell NG So 6-3 292						200 200	Prattville Ala / Lakeland Senior (Fla)
3							
Tery Cummings							
Carineron Darlymole SB Fr 6-0 173 Rosenili, N.C. / Walloce-Pose HIII							
Anthony D'Angelo OT Fr. 6-4 248 Queenstoom, Md. / Kent Island	23						
Agron Davis LB So 6-2 207 Upper Markhor D.v. M. J. Conzaga College							
R	47 *	Daniel Davies	K	Jr.	5-10	179	Richardson, Texas / J.J. Pearce
D.J. Donovan Rolder Fr. 6-2 220 Danbury, Come Filar Calvary Christian							Upper Marlboro, Md. / Gonzaga College
1969 Fage 1970 1971 1972							
39							
Description							
Type Fletcher	39						
Data Fofana							
Section							
Frankland							
22							
Type Gaskin							
Sample							
16							
2	83 ***		WR	Sr.	6-3	219	Ellenwood, Ga. / Community Christian
2	16 *	Jamal Glenn	СВ	Sr.	5-11	181	Laurel, Md. / Maret School (D.C.)
Dr. Grace CB So. 6-0 178 Port Saint Lucle, Fla. / Centennial	75						Pickerington, Ohio / Pickerington
May Fig. Fr. Fr.	2 *						
76 Daniel Green DT Fr. 6-2 260 Orlando, Fla. / Ior, Phillips 75 Jacob Greenwood DE So. 6-2 255 Canton, Miss. / Germantown 96 Pryson Greer NG So. 6-1 294 San Antonio, Texas / O'Connor 46 Anton Hall FB Fr. 5-8 170 Honestead, Fla. / Guillver Prep 59 Will Harbour LB So. 6-1 225 Firsco, Flexas / Reedy 73 Keander Harper Raider So. 6-3 229 Columbus, Ga. / Carver 73 "James Harris II FB Sr. 6-0 230 Mobile, Ala, J. Flath Academy 53 Sean Harris OG Fr. 6-1 270 Dyersburg, Een. / Dyersburg 84 Amin Hassan SB Fr. 5-7 160 Dyersburg, Een. / Dyersburg 33 Maquel Haywood SB Fr. 5-8 170 Wake Forest, N.C. / Rolesville 3 Colton Higdins							Port Saint Lucie, Fla. / Centennial
Text Text							Peachtree Corners, Ga. / Norcross
96 Pryson Greer NG So. 6-1 294 San Antonio, Texas / O'Connor 46 Anton Hall FB Fr. 5-8 170 Homestead, Fla. / Gulliver Prep 59 Will Harbour LB So. 6-1 225 Fisco, Cexas / Reedy 73 Keandre' Harper Ralder So. 6-3 229 Columbus, Ga. / Carver 37 "* James Harris II FB Sr. 6-0 230 Mobile, Ala. / Flath Academy 53 Sean Harris OG Fr. 6-1 270 Dyersburg, Tenn. / Dyersburg 28 Arnin Hassan SB Fr. 5-8 170 Wake Forest, N.C. / Rolesville 3 Saguel Haywood SB Fr. 5-8 170 Wake Forest, N.C. / Rolesville 3 Collon Higgins Striker Jr. 6-1 201 Theodore, Ala. / Theodore 4 David Hixon OT Fr. 6-3 250 Auburn, Ala. / Auburn 57 Johnny Hodges							Uriango, Fia. / Dr. Phillips Conton Mice. / Cormentous
46 Anton Hall FB Fr. 5-8 170 Homestead, Fla. / Gulliver Prep 59 Will Harbour LB So. 6-1 225 Frisco, Texas / Reedy 73 Keandre' Harper Raider So. 6-3 229 Columbus, Ga. / Carver 37 Yames Harris II FB Sr. 6-0 230 Mobile, Ala. / Faith Academy 53 Sean Harris OG Fr. 6-1 270 Dyersburg, Tenn. / Dyersburg 28 Amin Hassan SB Fr. 5-7 160 Mlami, Fla. / Gulliver Prep 33 Colton Higgins Striker Jr. 6-1 201 Theodore, Ala. / Theodore 58 David Hixon OT Fr. 6-3 250 Auburn, Ala. / Auburn 57 * Johnny Hodges LB Jr. 6-2 228 Darnestown, Md. / Quince Orchard 70 Alex Howard OT Fr. 6-3 260 Delton, Fla. / University 86 Christian Hutchinson							
Fig. Will Harbour LB So. 6-1 225 Frisco, Texas / Reedy							
Reandre Harper							
37 *** James Harris II FB Sr. 6-0 230 Mobile, Ala. / Faith Academy 53 Sean Harris OG Fr. 6-1 270 Dyersburg, Ern, I Dyersburg 28 Amin Hassan SB Fr. 5-7 160 Miami, Fla. / Gulliver Prep 33 Maquel Haywood SB Fr. 5-8 170 Wake Forest, N.C. / Rolesville 3 Collon Higgins Striker Jr. 6-1 201 Theodore, Ala. / Theodore 58 David Hixon OT Fr. 6-3 250 Auburn, Ala. / Auburn 57 Johnny Hodges LB Jr. 6-2 228 Darnestown, Md. / Quince Orchard 70 Alex Howard OT Fr. 6-3 260 Deltona, Fla. / University 86 Christian Hutchinson WR Jr. 6-1 175 Lake Oswego, Ore. / Lake Oswego 43 Kyle Jacob LB Fr. 6-0 210 Paramus, N.J. / Paramus 26 Colby Jacques </td <td></td> <td></td> <td></td> <td></td> <td></td> <td></td> <td></td>							
53 Sean Harris OG Fr. 6-1 270 Dyersburg, Tenn. / Dyersburg 28 Amin Hassan SB Fr. 5-7 160 Miami, Fla. / Guilliver Prep 33 Maquel Haywood SB Fr. 5-8 170 Wake Forest, N.C. / Rolesville 3 Colton Higgins Striker Jr. 6-1 201 Theodore, Ala. / Theodore 58 David Hixon OT Fr. 6-3 250 Auburn, Ala. / Auburn 57 Johnny Hodges LB Jr. 6-2 228 Darnestown, Md. / Oulnce Orchard 70 Alex Howard OT Fr. 6-3 260 Deltona, Fla. / University 86 Christian Hutchinson WR Jr. 6-4 224 Mason, Ohio / William Mason 25 Joe Hutson S Fr. 6-1 175 Lake Oswego, Ore. / Lake Oswego 43 Kyle Jacob LB Fr. 6-0 210 Paramus, N.J. / Paramus 26 Colby Jacques	37 **						
33 Maquel Haywood SB Fr. 5-8 170 Wake Forest, N.C. / Rolesville 3 Colton Higgins Striker Jr. 6-1 201 Theodore, Ala. / Theodore 58 David Hixon OT Fr. 6-3 250 Auburn, Ala. / Auburn 57 Johnny Hodges LB Jr. 6-2 228 Darnestown, Md. / Quince Orchard 70 Alex Howard OT Fr. 6-3 260 Deltona, Fla. / University 86 Christian Hutchinson WR Jr. 6-4 224 Mason, Ohio / William Mason 25 Joe Hutson S Fr. 6-1 175 Lake Oswego, Ore. / Lake Oswego 43 Kyle Jacob LB Fr. 6-0 210 Paramus, N.J. / Paramus 26 Colby Jacques SB Jr. 5-8 180 Novato, Calif. / Marin Catholic 26 Trace Jewell Striker Fr. 6-1 224 Leesburg, Va. / Gonzaga College 55 Brandon Jo							
33 Maquel Haywood SB Fr. 5-8 170 Wake Forest, N.C. / Rolesville 3 Colton Higgins Striker Jr. 6-1 201 Theodore, Ala. / Theodore 58 David Hixon OT Fr. 6-3 250 Auburn, Ala. / Auburn 57 Johnny Hodges LB Jr. 6-2 228 Darnestown, Md. / Quince Orchard 70 Alex Howard OT Fr. 6-3 260 Deltona, Fla. / University 86 Christian Hutchinson WR Jr. 6-4 224 Mason, Ohio / William Mason 25 Joe Hutson S Fr. 6-1 175 Lake Oswego, Ore. / Lake Oswego 43 Kyle Jacob LB Fr. 6-0 210 Paramus, N.J. / Paramus 26 Colby Jacques SB Jr. 5-8 180 Novato, Calif. / Marin Catholic 26 Trace Jewell Striker Fr. 6-1 224 Leesburg, Va. / Gonzaga College 55 Brandon Jo	28						
3 Colton Higgins Striker Jr. 6-1 201 Theodore, Ala. / Theodore 58 David Hixon OT Fr. 6-3 250 Auburn, Ala. / Auburn 57 Johnny Hodges LB Jr. 6-2 228 Darnestown, Md. / Quince Orchard 70 Alex Howard OT Fr. 6-3 260 Deltona, Fla. / University 86 Christian Hutchinson WR Jr. 6-4 224 Mason, Ohio / William Mason 25 Joe Hutson S Fr. 6-0 210 Paramus, N.J. / Paramus 26 Colby Jacques SB Jr. 5-8 180 Novato, Calif. / Marin Catholic 26 Trace Jewell Striker Fr. 6-1 120 Lantana, Texas / John H. Guyer 25 Mitchell Johns LB Sr. 6-1 124 Leesburg, Va. / Gonzaga College 55 Brandon Johnson OG Fr. 6-2 285 Moncks Comer, S.C. / Fort Dorchester 54		Maquel Haywood				170	
58 David Hixon OT Fr. 6-3 250 Auburn, Ala. / Auburn 57 * Johnny Hodges LB Jr. 6-2 228 Darnestown, Md. / Quince Orchard 70 Alex Howard OT Fr. 6-3 260 Deltona, Fla. / University 86 Christian Hulchinson WR Jr. 6-4 224 Mason, Ohio / William Mason 25 Joe Hutson S Fr. 6-1 175 Lake Oswego, Ore. / Lake Oswego 43 Kyle Jacob LB Fr. 6-0 210 Paramus, N.J. / Paramus 26 Colby Jacques SB Jr. 5-8 180 Novato, Calif., Marin Catholic 26 Trace Jewell Striker Fr. 6-1 180 Lantana, Texas / John H. Guyer 52 * Mitchell Johns LB Sr. 6-1 224 Leesburg, Va. / Gonzaga College 55 Brandon Johnson OG Fr. 6-2 285 Moncks Corner, S.C. / Fort Dorchester 54 <t< td=""><td>3</td><td>Colton Higgins</td><td>Striker</td><td>Jr.</td><td>6-1</td><td>201</td><td>Theodore, Ala. / Theodore</td></t<>	3	Colton Higgins	Striker	Jr.	6-1	201	Theodore, Ala. / Theodore
70 Alex Howard OT Fr. 6-3 260 Deltona, Fla. / University 86 Christian Hulchinson WR Jr. 6-4 224 Mason, Ohio / William Mason 25 Joe Hutson S Fr. 6-1 175 Lake Oswego, Ore. / Lake Oswego 43 Kyle Jacob LB Fr. 6-0 210 Paramus, N.J. / Paramus 26 Colby Jacques SB Jr. 5-8 180 Novato, Calif. / Marin Catholic 26 Trace Jewell Striker Fr. 6-1 180 Lantana, Texas / John H. Guyer 52 Mitchell Johns LB Sr. 6-1 224 Leesburg, Va. / Gonzaga College 55 Brandon Johnson OG Fr. 6-2 285 Moncks Corner, S.C. / Fort Dorchester 54 Semarj Johnson OL Fr. 6-2 245 Dallas, Texas / Woodrow Wilson 86 Semari Johnson DE Fr. 6-2 235 Dallas, Texas / Woodrow Wilson 29	58						Auburn, Ala. / Auburn
86 Christian Hutchinson WR Jr. 6-4 224 Mason, Ohio / William Mason 25 Joe Hulson S Fr. 6-0 210 Paramus, N.J. / Paramus 43 Kyle Jacob LB Fr. 6-0 210 Paramus, N.J. / Paramus 26 Colby Jacques SB Jr. 5-8 180 Novato, Calif. / Marin Catholic 26 Trace Jewell Striker Fr. 6-1 180 Lantana, Texas / John H. Guyer 52 * Mitchell Johns LB Sr. 6-1 1224 Leesburg, Va. / Gonzaga College 55 Brandon Johnson OG Fr. 6-2 285 Moncks Corner, S.C. / Fort Dorchester 54 Semaj Johnson OL Fr. 6-2 245 Dallas, Texas / Woodrow Wilson 86 Semari Johnson DE Fr. 6-2 235 Dallas, Texas / Woodrow Wilson 29 Daniel Jones SB So. 5-9 187 Lauderhill; Fla. / Calvary Christian 11 <td></td> <td></td> <td></td> <td></td> <td></td> <td></td> <td></td>							
25 Joe Hutson S Fr. 6-1 175 Lake Oswego, Ore. / Lake Oswego 43 Kyle Jacob LB Fr. 6-0 210 Paramus, N.J. / Paramus 26 Colby Jacques SB Jr. 5-8 180 Novato, Calif. / Marin Catholic 26 Trace Jewell Striker Fr. 6-1 180 Lantana, Texas / John H. Guyer 52 * Mitchell Johns LB Sr. 6-1 224 Leesburg, Va. / Gonzaga College 55 Brandon Johnson OG Fr. 6-2 285 Moncks Corner, S.C. / Fort Dorchester 54 Semarj Johnson OL Fr. 6-2 245 Dallas, Texas / Woodrow Wilson 86 Semari Johnson DE Fr. 6-2 235 Dallas, Texas / Woodrow Wilson 29 Daniel Jones SB So. 5-9 187 Lauderhill, Fla. / Calvary Christian 11 Cam Jordan OB Fr. 5-11 215 Cadiz, Ky. / Trigg County 72							
43 Kyle Jacob LB Fr. 6-0 210 Paramus, N.J. / Paramus 26 Colby Jacques SB Jr. 5-8 180 Novato, Calif. / Marin Catholic 26 Trace Jewell Striker Fr. 6-1 180 Lantana, Texas / John H. Guyer 52 Mitchell Johns LB Sr. 6-1 224 Leesburg, Va. / Gonzaga College 55 Brandon Johnson OG Fr. 6-2 285 Moncks Corner, S.C. / Fort Dorchester 54 Semarj Johnson OL Fr. 6-2 245 Dallas, Texas / Woodrow Wilson 86 Semari Johnson DE Fr. 6-2 235 Dallas, Texas / Woodrow Wilson 29 Daniel Jones SB So. 5-9 187 Lauderhill, Fla. / Calvary Christian 11 Cam Jordan OB Fr. 5-11 215 Cadiz, Ky. / Trigg County 72 Akalea Kapono Raider So. 6-1 222 Kallua, Hawai'i / Kamehameha 74 <td></td> <td></td> <td></td> <td></td> <td></td> <td></td> <td></td>							
26 Colby Jacques SB Jr. 5-8 180 Novato, Calif. / Marin Catholic 26 Trace Jewell Striker Fr. 6-1 180 Lantana, Texas / John H. Guyer 52 * Mitchell Johns LB Sr. 6-1 224 Leesburg, Va. / Gonzaga College 55 Brandon Johnson OG Fr. 6-2 285 Moncks Corner, S.C. / Fort Dorchester 54 Semarj Johnson OL Fr. 6-2 245 Dallas, Texas / Woodrow Wilson 86 Semari Johnson DE Fr. 6-2 235 Dallas, Texas / Woodrow Wilson 29 Daniel Jones SB So. 5-9 187 Lauderhill, Fla. / Calvary Christian 11 Cam Jordan QB Fr. 5-11 215 Cadiz, Ky. / Trigg County 72 Akalea Kapono Raider So. 6-1 222 Kailua, Hawai'i / Kamehameha 74 Andrew Keating Raider So. 6-2 222 Strongsville, Ohio / Strongsville <t< td=""><td></td><td></td><td></td><td></td><td></td><td></td><td></td></t<>							
26 Trace Jewell Striker Fr. 6-1 180 Lantana, Texas / John H. Guyer 52 * Mitchell Johns LB Sr. 6-1 224 Leesburg, Va. / Gonzaga College 55 Brandon Johnson OG Fr. 6-2 285 Moncks Corner, S.C. / Fort Dorchester 54 Semaj Johnson OL Fr. 6-2 245 Dallas, Texas / Woodrow Wilson 86 Semari Johnson DE Fr. 6-2 235 Dallas, Texas / Woodrow Wilson 29 Daniel Jones SB So. 5-9 187 Lauderhill, Fla. / Calvary Christian 11 Cam Jordan QB Fr. 5-11 215 Cadiz, Ky. / Trigg County 72 Akalea Kapono Raider So. 6-2 222 Kailua, Hawai'i / Kamehameha 74 Andrew Keating Raider So. 6-2 222 Strongsville, Ohio / Strongsville 55 * John Kelly III Raider Sr. 6-2 227 Staten Island, N.Y. / Monsignor Farrell							
55 Brandon Johnson OG Fr. 6-2 285 Moncks Corner, S.C. / Fort Dorchester 54 Semail Johnson OL Fr. 6-2 245 Dallas, Texas / Woodrow Wilson 86 Semari Johnson DE Fr. 6-2 235 Dallas, Texas / Woodrow Wilson 29 Daniel Jones SB So. 5-9 187 Lauderhill, Fla. / Calvary Christian 11 Cam Jordan OB Fr. 5-11 215 Cadiz, Ky. / Trigg County 72 Akalea Kapono Raider So. 6-1 222 Kallua, Hawai'i / Kamehameha 74 Andrew Keating Raider So. 6-2 222 Strongsville, Ohio / Strongsville 55 John Kelly III Raider Sr. 6-2 227 Staten Island, N.Y. / Monsignor Farrell	26						
55 Brandon Johnson OG Fr. 6-2 285 Moncks Corner, S.C. / Fort Dorchester 54 Semail Johnson OL Fr. 6-2 245 Dallas, Texas / Woodrow Wilson 86 Semari Johnson DE Fr. 6-2 235 Dallas, Texas / Woodrow Wilson 29 Daniel Jones SB So. 5-9 187 Lauderhill, Fla. / Calvary Christian 11 Cam Jordan OB Fr. 5-11 215 Cadiz, Ky. / Trigg County 72 Akalea Kapono Raider So. 6-1 222 Kallua, Hawai'i / Kamehameha 74 Andrew Keating Raider So. 6-2 222 Strongsville, Ohio / Strongsville 55 John Kelly III Raider Sr. 6-2 227 Staten Island, N.Y. / Monsignor Farrell	<u>20</u> 52 *						
54 Semaj Johnson OL Fr. 6-2 245 Dallas, Texas / Woodrow Wilson 86 Semari Johnson DE Fr. 6-2 235 Dallas, Texas / Woodrow Wilson 29 Daniel Jones SB So. 5-9 187 Lauderhill, Fla. / Calvary Christian 11 Cam Jordan QB Fr. 5-11 215 Cadiz, Ky. / Trigg County 72 Akalea Kapono Raider So. 6-1 222 Kailua, Hawai' / Kamehameha 74 Andrew Keating Raider So. 6-2 222 Strongsville, Ohio / Strongsville 55 John Kelly III Raider Sr. 6-2 227 Staten Island, N.Y. / Monsignor Farrell							
86 Semari Johnson DE Fr. 6-2 235 Dallas, Texas / Woodrow Wilson 29 Daniel Jones SB So. 5-9 187 Lauderhill, Fla. / Calvary Christian 11 Cam Jordan OB Fr. 5-11 215 Cadiz, Ky. / Trigg County 72 Akalea Kapono Raider So. 6-1 222 Kailua, Hawai'i / Kamehameha 74 Andrew Keating Raider So. 6-2 222 Strongsville, Ohio / Strongsville 55 John Kelly III Raider Sr. 6-2 227 Staten Island, N.Y. / Monsignor Farrell	54						
29 Daniel Jones SB So. 5-9 187 Lauderhill, Fla. / Calvary Christian 11 Cam Jordan QB Fr. 5-11 215 Cadiz, Ky. / Trigg County 72 Akalea Kapono Raider So. 6-1 222 Kailua, Hawai'i / Kamehameha 74 Andrew Keating Raider So. 6-2 222 Strongsville, Ohio / Strongsville 55 John Kelly III Raider Sr. 6-2 227 Staten Island, N.Y. / Monsignor Farrell	86						
11 Cam Jordan QB Fr. 5-11 215 Cadiz, Ky. / Trigg County 72 Akalea Kapono Raider So. 6-1 222 Kailua, Hawai'ı / Kamehameha 74 Andrew Keating Raider So. 6-2 222 Strongsville, Ohio / Strongsville 55 John Kelly III Raider Sr. 6-2 227 Staten Island, N.Y. / Monsignor Farrell	29						
72Akalea KaponoRaiderSo.6-1222Kailua, Hawai¹i / Kamehameha74Andrew KeatingRaiderSo.6-2222Strongsville, Ohio / Strongsville55* John Kelly IIIRaiderSr.6-2227Staten Island, N.Y. / Monsignor Farrell						215	
74 Andrew Keating Raider So. 6-2 222 Strongsville, Ohio / Strongsville 55 * John Kelly III Raider Sr. 6-2 227 Staten Island, N.Y. / Monsignor Farrell	72					222	
		Andrew Keating	Raider	So.		222	Strongsville, Ohio / Strongsville
8 Isaiah Knowles QB Fr. 6-1 185 Riverview, Fla. / Seffner Christian							
	8	Isaiah Knowles	QB	Fr.	6-1	185	Riverview, Fla. / Seffner Christian



 \star

ALPHABETICAL ROSTER

	Name	Pos	Yr	Ht	Wt	Hometown / High School
32	Zachary Kuhlman	WR	Jr.	6-1	193	Cincinnati, Ohio / Roger Bacon
11	Sky Lactaoen	FB	Fr.	5-10	190	Ewa Beach, Hawai'i / Campbell
20	Rayuan Lane	S	Fr.	5-11	180	Jessup, Md. / Gilman School
18	Elias Larry	CB	Fr.	6-0	170	Newhall, Calif. / Sierra Canyon
1	Tai Lavatai	QB	So.	6-2	210	St. Johns, Fla. / Creekside
38	Cal Long	WR	Sr.	6-2	230	Austin, Texas / Regents School of Austin
23	Kamron Love	CB	<u>So.</u>	5-11	170	Edmond, Okla. / Edmond Santa Fe Highland, Md. / Gonzaga College
1 <u> </u>	John Marshall	Striker FB	Jr.	6-2 5-11	204 195	Highland, Md. / Gonzaga College Hiram, Ga. / South Paulding
	Thomas Marshall Darrellson Masaniai	С	Fr. So.	6-2	318	Hiarri, Ga. 7 South Paulung Honolulu, Hawai'i / Radford
	Mike Mauai	SB		5-10	193	Long Beach, Calif. / Long Beach Poly
	Maasai Maynor	QB	Jr.	6-0	200	North Brunswick, N.J. / Saint Peter's Prep
, 31	Xavier McDonald	Striker	So.	5-11	206	St. Petersburg, Fla. / Northeast
	Cephas McKinney	SB	Fr.	5-8	165	Nokesville, Va. / Northern Virginia Home School
	Connor McMahon	OT	Fr.	6-3	250	Canonsburg, Pa. / Canon-McMillan
	Michael McMorris	CB	Sr.	5-9	173	Buford, Ga. / Buford
15	John Meagher	S	So.	6-1	197	Oxford, Miss. / Oxford
	Max Meeuwsen	DE	So.	6-1	251	Green Bay, Wis. / Bay Port
76	Brandon Moore	OG	Jr.	6-1	309	Kennesaw, Ga. / North Cobb
	Marcus Moore	S	So.	6-0	189	Houston, Texas / Westfield
56	Declan Moriarty	OG	Fr.	6-3	300	West Barnstable, Mass. / Barnstable
5	Luke Morley	QB	Fr.	6-4	200	Fredericksburg, Va. / Massaponax
73	Lirion Murtezi	OG	So.	6-3	307	Pittsburgh, Pa. / North Hills
	Kroy Myers	SB	Fr.	5-11	170	Waldorf, Md. / North Point
	Michael Naze	WR	Jr.	6-3	239	Oconomowoc, Wis. / Catholic Memorial
92	Ethan Nguyen	LS	Fr.	6-1	195	La Verne, Calif. / Damien
13 **	Bijan Nichols	K	Jr.	6-1	211	Heath, Texas / Rockwall-Heath
	Colin O'Connor	S	So.	6-1	191	Great Falls, Va. / Gonzaga College
	Chike Otaluka	SB	Sr.	6-0	195	Johns Creek, Ga. / Northview
18	Duke Pa'ane	Р	So.	6-4	221	Carlsbad, Calif. / Carlsbad
13	Dashaun Peele	WR	Fr.	5-11	175	Norfolk, Va. / Maury
71	Joshua Pena	OG	So.	6-2	269	Queen Creek, Ariz. / Chandler
	Elijah Perry	Striker	Fr.	6-2	195	North East, Md. / Elkton
34	Matthew Peters	WR	<u>So.</u>	6-2	185	Florala, Ala. / Cairo (Ga.)
	Mike Petrof	DT	So.	6-2	260	Ligonier, Pa. / Ligonier Valley
72	Joseph Petti	OT	<u>Jr.</u>	6-6	295	Yonkers, N.Y. / Fordham Prep
	Logan Point	FB CD	Fr.	5-11	195	Celina, Texas / Celina
21	Kai Puailoa Rojas	SB	<u>So.</u>	6-0	190	Santa Barbara, Calif. / Saint Bonaventure
	Colin Ramos	LB DE	Fr.	5-11	205	Wayne, N.J. / Don Bosco
	Justin Reed	DE DT	Fr.	6-3	230	Apex, N.C. / Apex Friendship
	Jacobi Rice Riley Riethman	P/K	<u>Jr.</u> Fr.	6-3 5-10	259 170	Memphis, Tenn. / Whitehaven Keller, Texas / Nolan Catholic
24	Romaine Robinson	CB	So.	5-10	175	Salisbury Mills, N.Y. / Don Bosco (N.J.)
)	Taylor Robinson	Bandit	Jr.	6-0	195	Weldon Spring, Mo. / Christian Brothers
	Ari Rodriguez	NG	So.	6-1	284	Charlotte, N.C. / Charlotte Catholic
	Nazir Rogers	Raider	Fr.	6-4	194	New Smyrna Beach, Fla. / New Smyrna Beach
51	Jamie Romo	OT	Jr.	6-5	275	Annapolis, Md. / St. Mary's
	Nicolas Rowan	OG	Jr.	6-1	307	Ridgeland, Miss. / Madison-Ridgeland Academy
	Isaac Ruoss	FB	Sr.	6-1	220	Mohnton, Pa. / Governor Mifflin
	Alefosio Saipaia	NG	Jr.	6-0	300	Fort Collins, Colo. / McKinley (Ohio)
	Michael Salisbury	WR	Sr.	6-2	194	Shelbyville, Tenn. / Shelbyville Central
	Ebissa Sambo	СВ	Jr.	5-10	169	Laurel, Md. / Reservoir
34	Jordan Sanders	Raider	Fr.	6-5	210	Chattanooga, Tenn. / Silverdale Baptist
	Max Sandlin	Raider	Jr.	6-4	220	Chandler, Ariz. / Chandler
39	Thomas Scully	LB	Fr.	6-2	195	Austin, Texas / Regents School of Austin
50	Brent Self	OT	Fr.	6-2	275	Keller, Texas / Byron Nelson
19	Trent Shiraki	LB	Jr.	6-0	215	Honolulu, Hawai'i / Punahou
17	Cameron Smith	SB	Fr.	5-9	180	Charlotte, N.C. / Olympic
31	Chris Smith	FB	Jr.	5-11	220	Mount Airy, Md. / McDonogh School
15	Campbell Speights	SB	Fr.	5-9	185	McAllen, Texas / McAllen Memorial
38	Turner Stepp	LB	Fr.	6-2	200	Decatur, Ala. / Decatur
	Nicholas Straw	Raider	Jr.	6-2	230	Lebanon, Ohio / Lebanon
	Daniel Taylor	SB	Sr.	5-10	180	Franklin, Tenn. / Brentwood Academy
54	Wyatt Terlaak	OG	So.	6-4	325	Orange, Calif. / El Modena
16	Vincent Terrell II	SB	So.	5-8	170	Honolulu, Hawai'i / Punahou
	Malcolm Terry II	FB	<u>So.</u>	5-9	205	Odenton, Md. / Gonzaga College
	Bryce Texeira	OT	Sr.	6-2	282	Waukesha, Wis. / Waukesha West
)	Kevin Thibodeaux	K	So.	5-9	186	Cincinnati, Ohio / Moeller
	Luke Thiemann	LB	Fr.	6-2	218	Cincinnati, Ohio / La Salle
15 **	Tama Tuitele	LB	Jr.	6-1	237	Aurora, Colo. / Regis Jesuit
	Patrick Turner	LB	Fr.	6-2	230	Dallas, Texas / Highland Park
37 19	Jayden Umbarger	WR	So.	6-0	190	Baltimore, Md. / Archbishop Spalding
	Regis Velez Mark Walker	WR WR	Fr.	6-4	212	Phoenix, Ariz. / Brophy Prep (Northern Arizona) Paterson, N.J. / Saint Peter's Prep
	Chance Warren	SB	Jr. Sr	6-2 5-10	203 190	Paterson, N.J. / Saint Peter's Prep Enterprise, Ala. / Enterprise
)	J'arius Warren	DL 2R	Sr. Sr.	6-1	257	Long Beach, Miss. / Long Beach
14 14	Evan Warren	K	So.	5-10	25 <i>1</i> 176	Long Beach, Miss. / Long Beach Finksburg, Md. / Westminster
	Mitchell West	K Bandit	Sr.	5-10	176	Naperville, III. / Montini Catholic
)	Michael Whitehouse	DE Bandil	Fr.	6-4	234	Naperville, III. / Montini Catholic Blue Ash, Ohio / St. Xavier
	Camari Williams	WR	So.	6-2	205	Fayetteville, N.C. / Seventy-First
	Cole Williams	LS	So.	6-0	205	Warrior, Ala. / Hayden
	Deondrae Williams	DE	Sr.	6-0	274	Phenix City, Ala. / Smiths Station
			Fr.	5-9	170	Roswell, Ga. / Pace Academy
08						
28	Mbiti Williams Jr. Jianni Woodson-Brooks	CB LB				
<u>28</u> 33	Jianni Woodson-Brooks Jaden Young	LB NG	Fr. Fr.	6-0	220 265	Washington, D.C. / Woodberry Forest Cambridge, Mass. / Buckingham Browne & Nichols



 \bigstar

AMERICA'S TEAM

ALABAMA (12)

Joshua Adams	Birmingham
Terrell Adams	Birmingham
Jackson Boyer	Hartselle
Khalil Crawford	Prattville
James Harris II	Mobile
Colton Higgins	Theodore
David Hixon	Auburn
Matthew Peters	Florala
Turner Stepp	Decatur
Chance Warren	Enterprise
Cole Williams	Warrior
Deondrae Williams	Phenix City

ARIZONA (3)

Joshua Pena	Queen Creek
Max Sandlin	Chandler
Regis Velez	Phoenix

CALIFORNIA (10)

Jake Cossavella	Orange
Eavan Gibbons	San Diego
Tyger Goslin	Moorpark
Colby Jacques	Novato
Elias Larry	Newhall
Mike Mauai	Long Beach
Ethan Nguyen	La Verne
Duke Pa'ane	Carlsbad
Kai Puailoa Rojas	Santa Barbara
Wyatt Terlaak	Orange

COLORADO (2)

Alefosio Saipaia	Fort Collins
Tama Tuitele	Aurora

CONNECTICUT (1)

D.J. Donovan Danbury

DISTRICT OF COLUMBIA (1)

Jianni Woodson-Brooks Washington

FLORIDA (14)

John Amell	Jacksonville
Derek Atwaters	Pompano Beach
Diego Fagot	Fort Lauderdale
Tyler Gaskin	Delray Beach
Dre Grace	Port St. Lucie
Daniel Green	Orlando
Anton Hall	Homestead
Amin Hassan	Miami
Alex Howard	Deltona
Daniel Jones	Lauderhill
Isaiah Knowles	Riverview
Tai Lavatai	St. Johns
Xavier McDonald	St. Petersburg
Nazir Rogers	New Smyrna Beach

*

GEORGIA (12)

JD Bengeston	Tifton
Marcus Bleazard	Kennesaw
Chaisen Buckner	Chatsworth
Daba Fofana	Cummings
Marcell Gleaton	Ellenwood
Kellen Grave-De Peralta	Peachtree Corners
Keandre' Harper	Columbus
Thomas Marshall	Hiram
Michael McMorris	Buford
Brandon Moore	Kennesaw
Chike Otaluka	Johns Creek
Mbiti Williams Jr.	Roswell

HAWAI'I (6)

Tausili Fiatoa	Laie
Akalea Kapono	Kailua
Sky Lactaoen	Ewa Beach
Darrellson Masaniai	Honolulu
Trent Shiraki	Honolulu
Vincent Terrell II	Honolulu

ILLINOIS (1)

Mitchell West	Naperville

KENTUCKY (2)

-	Evan Brown	Louisville
(Cam Jordan	Cadiz

LOUISIANA (2)

Donald Berniard Jr.	Baton Rouge
Ahmad Bradley	Harvey

MARYLAND (17)

Westminster
Queenstown
Upper Marlboro
Bowie
Laurel
Darnestown
Jessup
Highland
Waldorf
North East
Annapolis
Laurel
Mount Airy
Odenton
Baltimore
Finksburg
Columbia

MASSACHUSETTS (2)

Declan Moriarty	West Barnstable
Jaden Young	Cambridge

MICHIGAN (1)

Ben Fee	Commerce To	ownshir

MISSISSIPPI (5)

Clay Cromwell	Oxford
Jacob Greenwood	Canton
John Meagher	Oxford
Nicolas Rowan	Ridgeland
J'arius Warren	Long Beach

MISSOURI (1)

Taylor Robinson Weldon Springs

NEW JERSEY (5)

Kevin Brennan	Westfield
Kyle Jacob	Paramus
Maasai Maynor	North Brunswick, N.J.
Colin Ramos	Wayne
Mark Walker	Patterson

NEW YORK (5)

Xavier Arline	Wading River
Mattie Conlon	Bronx
John Kelly III	Staten Island
Joseph Petti	Yonkers
Romaine Robinson	Salisbury Mills

NORTH CAROLINA (7)

Cameren Dalrymple	Rosehill
Randy Franklin	Linden
Maquel Haywood	Wake Forest
Justin Reed	Apex
Ari Rodriguez	Charlotte
Cameron Smith	Charlotte
Camari Williams	Fayetteville

OHIO (10)

Nolan Barber	Monclova
Zachary Branam	Cincinnati
Titan Case	Springboro
Sam Glover	Pickerington
Christian Hutchinson	Mason
Andrew Keating	Strongsville
Zachary Kuhlman	Cincinnati
Nicholas Straw	Lebanon
Luke Thiemann	Cincinnati
Michael Whitehouse	Blue Ash

OKLAHOMA (1)

Kamron Love Edmond	Kamron Love	Edmond
--------------------	-------------	--------

OREGON (1)

Joe Hutson	Lake Oswego





AMERICA'S TEAM

PENNSYLVANIA (5)

Carlinos Acie	McKeesport
Connor McMahon	Canonsburg
Lirion Murtezi	Pittsburgh
Mike Petrof	Ligonier
Isaac Ruoss	Mohnton

SOUTH CAROLINA (1)

Brandon Johnson	Moncks Corner

TENNESSEE (9)

Caleb Clear	Memphis
Luke Coleman	Memphis
Tyler Fletcher	Nashville
Kip Frankland	Germantown
Sean Harris	Dyersburg
Jacobi Rice	Memphis
Michael Salisbury	Shelbyville
Jordan Sanders	Chattanooga
Daniel Taylor	Franklin

TEXAS (21)

Carrollton
Flower Mound
League City
Mansfield
San Antonio
Houston
Richardson
San Antonio
Frisco
Lantana
Dallas
Dallas
Austin
Houston
Heath
Celina
Keller
Austin
Keller
McAllen
Dallas

UTAH (1)

(Creedyn Foulger	Hyrum

VIRGINIA (9)

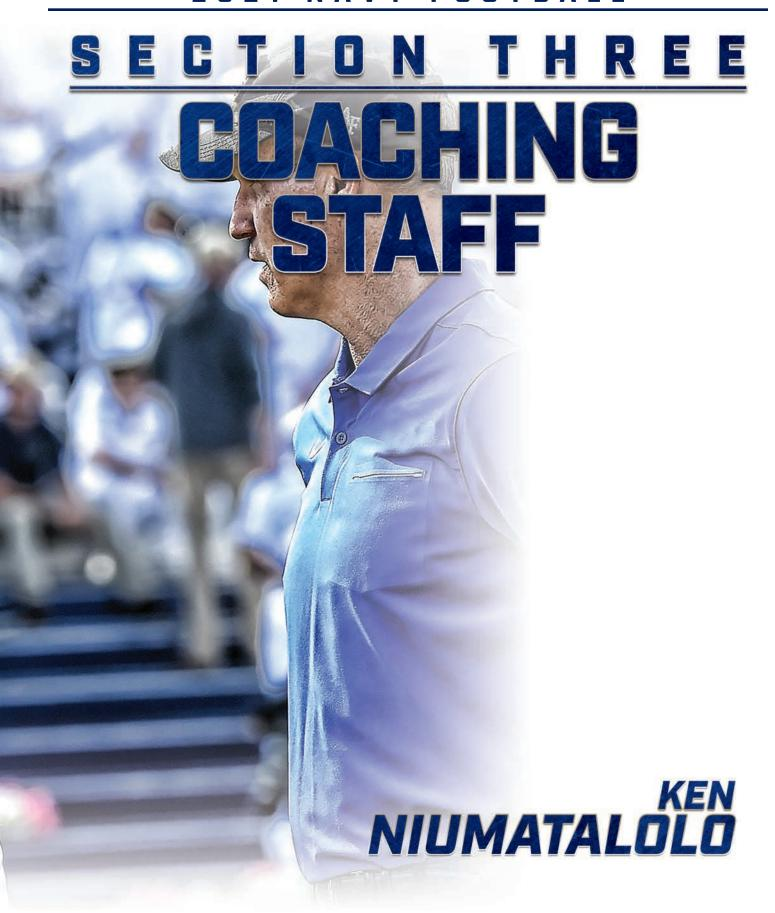
Pierce Banbury	Aldie
Jared Behrens	Purcell
Nick Bernacchi	Fairfax
Ajani Cuevas-Gillis	Ashburn
Mitchell Johns	Leesburg
Cephas McKinney	Nokesville
Luke Morley	Fredericksburg
Colin O'Connor	Great Falls
Dashaun Peele	Norfolk

WISCONSIN (3)

Max Meeuwsen	Green Bay
Michael Naze	Oconomowoc
Bryce Texeira	Waukesha







COACHING STAFF

KEN NIUMATALOLO **HEAD COACH**

Ken Niumatalolo enters his 14th season as the head coach at the Naval Academy and his 24th season in Annapolis overall

Navy has had 10 winning seasons and played in 10 bowl games during Niumatalolo's time as head coach, making it one of the greatest eras in school history.

Niumatalolo has repeatedly guided the Midshipmen to success both on and off the gridiron. Included in his accomplishments are a number of milestones never before achieved by a coach or team in the program's 140-year history.

Niumatalolo (101-67, .601) is the program's all-time winningest coach and is the only coach in the history of the

Army-Navy Game to start his coaching career 8-0 against the other Academy. Niumatalolo's nine wins against Army are the most in the history of the Army-Navy Game.

Niumatalolo led Navy to one of the greatest seasons in school history in 2019, winning a school-record tying 11 games against just two losses, winning the Commander-In-Chief's Trophy, sharing the American Athletic Conference West Division title with Memphis and winning the prestigious Liberty Bowl. The Mids' eight-game improvement from 2018 was the second-biggest turnaround in FBS history.

Navy finished the 2019 campaign ranked 20th in both the Associated Press and USA Today Coaches Polls. It marked just the second time in the last 56 years Navy finished in the AP Top 20 (18th in 2015).

Niumatalolo also led Navy to a school-record 11 wins in 2015, which included sharing the West Division title with Houston in Navy's first year in the American Athletic Conference, as well as winning the Lambert Trophy, awarded to the best team in the East, for the first time

He led Navy to its first outright division title in 2016 as the Mids went 7-1 in the AAC and won the West division.

Niumatalolo is the first coach in school history to win four-consecutive bowl games and his six overall bowl wins are the most in school history.

He has led Navy to six Commander-In-Chief's Trophies, which is the most in school history

Niumatalolo was one of just four coaches to be named a finalist for the Dodd Trophy and the Paul "Bear" Bryant National Coach Of The Year Award in 2015 and was a finalist for the Bryant Award again in 2019. He was a Dodd Trophy finalist again in 2016 and was also the AFCA Region 1 Coach of the Year in 2016. In 2019, he won the Stallings Award which is presented annually to a college football head coach who is both a humanitarian and an exceptional head coach.

He has been named American Athletic Conference Coach of the Year three times (2015, 2016, 2019) and the ECAC Coach of the Year twice (2015 and 2019).

In 2013, Niumatalolo was selected to the inaugural class of the Polynesian Football Hall

He is just the second coach since World War II to lead Navy to a winning record in each of his first three seasons at the helm and joins Eddie Erdelatz and Wayne Hardin as the only Navy coaches to beat Notre Dame in consecutive seasons. He beat Notre Dame for a third time in 2016 to tie Hardin as the only Navy coaches to beat Notre Dame three times.

Since joining the American Athletic Conference in 2015, the Mids have compiled a conference record of 30-17, which is the fourth best record over that time period in the conference

Navy finished the 2017 campaign with a 7-6 record and a 4-4 mark in the American Athletic Conference, which included a 49-7 rout of Virginia in the Military Bowl. The 42-point margin of victory was the largest by a Navy team over a team from the autonomy 5 since the Mids beat West Virginia 51-7 in the 1963 season opener. The Mids played eight games against teams that went to a bowl game and played five teams that won 10 or more games.

Navy compiled a 9-5 mark and a 7-1 record in the American Athletic Conference in 2016 despite a season that saw the Mids have 102 missed games by starters or key contributors. The Mids played Temple in the AAC Championship Game and played in a bowl game (Armed Forces) for the 13th time in the last 14 years. The nine wins tied for the fifth most in school history and the team set school records for points (531), touchdowns (73), touchdowns per game (5.2), rushing touchdowns (61), total offense (6,136 yards) and yards per play (6.8) despite playing four different quarterbacks.

In 2015, Navy won a school-record 11 wins against just two losses, gualified for a bowl game, won a bowl game (beat Pittsburgh 44-28 in the Military Bowl), won a bowl game for a third straight year for the first time in school history, defeated Army for a series-record 14th consecutive year, won the Commander-In-Chief's Trophy for the third time in the last four years, won the Lambert Trophy as the best team in the East for the first time since 1963, finished 18th in the country in both the Associated Press and Coaches polls and shared the West Division title of the American Athletic Conference with Houston in Navy's first year of being in a conference after being an Independent for 134 years.

In 2014, Navy was 8-5, qualified for a bowl game, won a bowl game (beat San Diego State 17-16 in the Poinsettia Bowl), and defeated Army for a series-record 13th consecutive year

Navy finished the 2013 season with a 9-4 record, won the Commander-In-Chief's Trophy for the ninth time in the last 11 years, qualified for a bowl game, won a bowl game for just the eighth time in school history (beat Middle Tennessee 24-6 in the Bell Helicopter Armed Forces Bowl) and defeated Army for a series-record 12th consecutive year.







COACHING STAFF

Niumatalolo led Navy to an 8-5 record in 2012 and a berth in the Kraft Fight Hunger Bowl, which was Navy's ninth bowl game in the last 10 years. Navy defeated Air Force 28-21 in overtime and Army 17-13 to give the Mids the Commander-In-Chief's Trophy.

Navy was 5-7 in 2011 that included a series record 10th-straight victory over Army. The Mids played seven teams that finished with a winning record and six that went to bowl games.

The Mids posted an impressive 9-4 record in 2010, defeated Army for a series record ninth-consecutive time, defeated Notre Dame in consecutive seasons for only the third time in school history and appeared in a school-record eighth consecutive bowl game.

The 2009 season was one to remember for the Midshipmen, as Navy tied a school record for wins with 10, won a school-record seventh consecutive Commander-In-Chief's Trophy, appeared in a seventh consecutive bowl game, beat Notre Dame in South Bend for the second straight time and ran their winning streak against the other two Service Academies to an amazing 15 straight games. The Mids capped the season off with a 35-13 rout of Missouri in the Texas Bowl.

In 2008, Niumatalolo became the first coach to lead Navy to a bowl game in his inaugural season and, thanks to a 33-27 victory over Air Force and a 34-0 win over Army, he became just the second Service Academy coach to win the Commander-In-Chief's Trophy in his first year. Niumatalolo led the Midshipmen to an 8-5 record, the most wins for a first-year coach at Navy since 1934. Included in those eight wins was a 24-17 victory over 16th-ranked Wake Forest, which was Navy's first win over a team ranked in the Associated Press Top 25 since 1985. Navy also beat teams currently in the BCS in back-to-back weeks (Rutgers and Wake Forest) for the first time since 1981 and defeated a program-record four bowl teams.

Niumatalolo was promoted to head football coach at the Naval Academy on Dec. 8, 2007, by Naval Academy Director of Athletics Chet Gladchuk.

He is the second Polynesian head coach in Football Bowl Subdivision (FBS) history and the first Samoan collegiate head coach on any level.

Prior to being named head coach, Niumatalolo had two coaching stints at the Naval Academy for a combined 10 seasons, including the last six where he served as assistant head coach and offensive line coach.

Niumatalolo and the majority of his coaching staff have been part of a staff that has brought the Midshipmen back into the national spotlight with a 130-77 (.628) record over the last 16 years, that includes 14 bowl games, 10 Commander-In-Chief's Trophies and a 13-3 mark against Army.

During that time, Navy made a school-record eight-consecutive bowl game appearances, won seven-consecutive Commander-In-Chief's Trophies, earned 15-consecutive wins over the other two Service Academies and claimed an NCAA-record four-consecutive NCAA rushing titles.

In 2007, with Niumatalolo as the Assistant Head Coach, he saw the Mids post an 8-5 record, win the Commander-In-Chief's Trophy, appear in a fifth-straight bowl game (Poinsettia Bowl, which was Niumatalolo's first game as a head coach), set a school record for rushing (348.8 yards per contest) and defeat Notre Dame for the first time since 1963.

In 2006, Navy averaged a then school-record 327.0 yards per contest, won the Commander-In-Chief's Trophy and participated in the Meineke Car Care Bowl.

In 2005, Niumatalolo helped develop an offensive line that, despite having just one returning starter, paved the way for the nation's best rushing offense (318.7 yards per contest), went to a bowl game for a third-straight year, won a second-straight bowl game and won the Commander-In-Chief's Trophy.

In 2004, Niumatalolo's efforts helped an offensive line that was hampered by injuries all year to perform well enough for the Midshipmen to finish third in the country in rushing (289.5), win a school-record tying 10 games (the most wins since 1905), go to back-to-back bowl games for the second time in school history, win the Emerald Bowl and win the Commander-In-Chief's Trophy.

Despite a lack of experience up front, the Mids led the nation in rushing (323.2 yards per contest) in 2003 and set seven school records as Navy went 8-5, won the Commander-In-Chief's Trophy and earned a berth in the Houston Bowl.

In 2002, the Navy offensive line helped the Mids to the third-best rushing average in the country (270.75).

Niumatalolo was also an assistant at Navy from 1995-98, serving as the offensive coordinator in 1997 and 1998. As the offensive coordinator, Niumatalolo tutored Chris McCoy, who set the then-NCAA record for most rushing touchdowns by a quarterback in a season with 20 in 1997 and became just the 10th player in NCAA history to rush for more than 1,000 yards and pass for more than 1,000 yards in the same season. In addition, Navy finished among the nation's top five in rushing his last-two years and broke 38 school offensive records during his tenure.

Niumatalolo coached at UNLV for three seasons (1999-01) and called the plays his final year (2001) in Vegas.

A 1989 graduate of Hawai'i, Niumatalolo lettered three years as a quarterback and was a part of Hawaii's first bowl team in 1989. He was hired as a fulltime assistant by his alma mater in 1992 and spent three seasons coaching on the offensive side of the ball.

A native of La'ie, Hawai'i, Niumatalolo and his wife, Barbara, have three children, Alexcia, Va'a and Ali'i and four granddaughters, Aussie Keanani, Rosie Momi, Jada Keala and Barbara Lilia.

NIUMATALOLO COACHING RECORD

Career Record	101-67 / 14th Season
Navy Record	101-67 / 14th Season
American Athletic Conference	
Nonconference	71-50
Home	54-17
Away	33-36
Neutral	14-14
Service Academy Games	
Bowl Games	

YEAR-BY-YEAR COACHING LEDGER

School	Year	W	L	Pct.	Postseason
Navy	2007 *	0	1	.000	Poinsettia
Navy	2008	8	5	.615	EagleBank
Navy	2009	10	4	.714	Texas - Champion
Navy	2010	9	4	.692	Poinsettia
Navy	2011	5	7	.417	
Navy	2012	8	5	.615	Fight Hunger
Navy	2013	9	4	.692	Armed Forces – Champion
Navy	2014	8	5	.615	Poinsettia – Champion
Navy	2015	11	2	.846	Military – Champion
Navy	2016	9	5	.643	Armed Forces Bowl
Navy	2017	7	6	.538	Military – Champion
Navy	2018	3	10	.231	
Navy	2019	11	2	.846	Liberty – Champion
Navy	2020	3	7	.300	
Career		101	67	.601	

^{*} Named head coach on Dec. 8, 2007, prior to the Poinsettia Bowl

NIUMATALOLO'S RESUMÉ

Years at Navy 24th Season Years as Head Coach 14th Season Record 101-67 (.601)

COACHING BACKGROUND

1990-92 Graduate Assistant / Hawai'i 1992-94 Assistant Coach / Hawai'i 1995-96 Assistant Coach / Navy 1997-98 Offensive Coordinator / Navy 1999-2001 Assistant Coach / UNLV 2002-07 Assistant Head Coach / Navy

Head Coach / Navy

2008-Present PERSONAL

Date of Birth May 8, 1965 Education Hawai'i, B.S., 1989

Wife Barbara

Children Alexcia, Va'a, and Ali'i



COACHING STAFF

IVIN JASPER OFFENSIVE COORDINATOR / QUARTERBACKS

Ivin Jasper is entering his 22nd year at the Naval Academy, his 20th as the quarterbacks coach and his 14th as the offensive coordinator, making him the second longest tenured coordinator (offense or defense) in the country. Jasper has been an integral part of a staff that has brought the Midshipmen back into the national spotlight with a 144-86 (.626) record over the last 18 years, that includes 15 bowl games, 11 Commander-In-Chief's Trophies and a 14-4 mark against Army.

Navy has won at least nine games eight times in the last 18 years. Before the current streak, Navy had won nine or more games just five times in the previous 77 seasons.

Jasper's quarterbacks rank first (Keenan Reynolds, 31), second (Ricky Dobbs, 27), fourth (Will Worth, 26), fifth (Reynolds, 24), sixth (Reynolds, 23) and 11th (Malcolm Perry, 21) on the FBS single-season rushing touchdown list by a quarterback. Reynolds is also the FBS record holder for career rushing touchdowns by any player with 88.

In 2019, Navy had one of the greatest seasons in school history, winning a school-record tying 11 games against just two losses, winning the Commander-In-Chief's Trophy, sharing the American Athletic Conference West Division title with Memphis and winning the prestigious Liberty Bowl. The Mids' eight-game improvement from 2018 was the second-biggest turnaround in FBS history.

The Mids finished the 2019 campaign ranked 20th in both the *Associated Press* and *USA Today* Coaches Polls. It marked just the second time in the last 56 years that Navy finished in the AP Top 20 (18th in 2015).

A big part of that success was a Navy offense that set school records for total rushing yards (4,687), rushing yards per attempt (6.1), rushing yards per game (360.5), total offense yards per game (455.8) and tied the record for total offensive yards per attempt (6.8). The Mids also led the nation in rushing.

The Mids were also prolific in the passing game, finishing second in the country in average yards per catch (22.51) and seventh in passing efficiency (176.92).

Quarterback Malcolm Perry was simply sensational under the tutelage of Jasper, rushing for a school-record 2,017 rushing yards, which is the most in FBS history by a quarterback and the 24th most in FBS history by a player at any position in a single season. Perry also set school records for rushing yards per game (155.1), total offense (238.5 yards per game) and passer rating (181.5). Perry led the country in explosive runs (runs of 20 yards or more) with 26. He was named the American Athletic Conference Offensive Player of the Year, the ECAC Offensive Player of the Year and the Liberty Bowl Most Valuable Player.

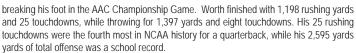
Perry rushed for an Army-Navy Game record 304 yards and two touchdowns in Navy's 31-7 rout of Army as he helped bring the Commander-In-Chief's Trophy back to Annapolis for the 16th time in school history. Perry capped his career in the Liberty Bowl by rushing for 213 yards on 28 carries in Navy's 20-17 win over Kansas State. In the final four games of his illustrious career, Perry rushed for 858 yards and five touchdowns on 113 carries (214.5 yards per game). Perry also set the school record for passer rating (181.6).

Navy finished the 2017 campaign with a 7-6 record, which included a 49-7 rout of Virginia in the Military Bowl. The 42-point margin of victory was the largest by a Navy team over a team from the autonomy 5 since the Mids beat West Virginia 51-7 in the 1963 season opener. The Mids played eight games against teams that went to a bowl game and played five teams that won 10 or more games. The offense set a school record by averaging 351.4 yards per game.

Quarterback Zach Abey rushed for 1,413 yards, the second most in school history for a single season, and 19 touchdowns, tied for the fifth most in school history. Slot back / quarterback Malcom Perry had games of 282 yards (SMU) and 250 yards (Army) rushing in his first two career starts at quarterback. He is just the third player in FBS history to have two runs of 90 or more yards in a single season.

Navy finished the 2016 campaign with a 9-5 mark and a 7-1 record in the American Athletic Conference despite a season that saw the Mids have 102 missed games by starters or key contributors. The nine wins tied for the fifth most wins in school history and the team set school records for points (531), touchdowns (73), touchdowns per game (5.2), rushing touchdowns (61), total offense (6,136 yards) and yards per play (6.8) despite playing four different quarterbacks. Navy also won the West Division of the AAC that year.

Quarterback Tago Smith was poised to have a breakout senior campaign before injuring his knee in the second quarter of the season opener against Fordham and was lost for the year. Senior Will Worth, who had been the holder the previous three seasons, stepped in and was on pace to break most of Keenan Reynolds' single-season records before



In 2015, Navy won a school-record 11 games against just two losses, qualified for a bowl game, won a bowl game for the 10th time in school history (beat Pittsburgh 44-28 in the Military Bowl), won a bowl game for a third straight year for the first time in school history, defeated Army for a series-record 14th consecutive year, won the Commander-In-Chief's Trophy for the third time in the last four years, won the Lambert Trophy as the best team in the East for the first time since 1963, finished 18th in the country in both the Associated Press and Coaches polls and shared the West Division title of the American Athletic Conference with Houston in Navy's first year of being in a conference after being an Independent for 134 years

Quarterback Keenan Reynolds finished his playing career as the all-time leading touchdown scorer (both total and rushing) in FBS history with 88, as well as the all-time leading rusher for a quarterback in FBS history (4,559 yards), the all-time leading rusher in school history and the all-time leader touchdown passer in school history (31). He is just the sixth quarterback in FBS history to rush and pass for 4,000 yards in a career. He finished fifth in the Heisman Trophy voting, was named Third-Team All-American by the Associated Press and was named the American Athletic Conference and ECAC Offensive Player of the Year. He was also named the winner of the James E. Sullivan Award, which is given to the nation's most outstanding amateur athlete and had his number (19) retired. Reynolds was drafted in the sixth round by the Baltimore Ravens.

Navy finished the 2014 season with an 8-5 record, qualified for a bowl game, won a bowl game (beat San Diego State 17-16 in the Poinsettia Bowl) and defeated Army.

Navy finished the 2013 campaign with a 9-4 record, won the Commander-In-Chief's Trophy, qualified for a bowl game, won a bowl game (beat Middle Tennessee, 24-6, in the Bell Helicopter Armed Forces Bowl) and defeated Army.

Reynolds had one of the greatest seasons by a Navy football player in school history in 2013, rushing for 1,346 yards and 31 touchdowns, while throwing for 1,057 yards and eight touchdowns. His 31 rushing touchdowns not only was a school record, but an NCAA record for a quarterback. He is just the fourth player in NCAA history (any position) to rush for 30 or more touchdowns in a single season.

Jasper helped lead Navy to an 8-5 record in 2012 and a berth in the Kraft Fight Hunger Bowl. Navy defeated Air Force 28-21 in overtime and Army 17-13 to win the Commander-In-Chief's Trophy.

The Mids posted an impressive 9-4 record in 2010, defeated Army, defeated Notre Dame in consecutive seasons for only the third time in school history and appeared in a school-record eighth-consecutive bowl game.

Quarterback Ricky Dobbs finished his career with 2,665 career rushing yards (sixth all-time at Navy), 2,770 passing yards (ninth all-time at Navy), 49 career rushing touchdowns (second all-time at Navy) and his 13 passing touchdowns in 2010 was a school record for a single-season.

The 2009 season saw the Mids tie a school record for wins with 10, win the Commander-In-Chief's Trophy, appeared in a school-record seventh-consecutive bowl game and ran its winning streak against the other two Service Academies to an amazing 15- straight games.









COACHING STAFF

The Mids capped the season off with a 35-13 rout of Missouri in the Texas Bowl.

Navy posted an 8-5 record in 2008 and participated in the EagleBank Bowl. The Mids won the Commander-In-Chief's Trophy thanks to a 33-27 victory over Air Force and a 34-0 win over Army.

The 2007 season saw the Mids post an 8-5 record, win the Commander-In-Chief's Trophy, appear in a bowl game, became the first team in NCAA history to lead the nation in rushing three-consecutive years (rushing for a school-record 348.8 yards per contest) and defeated Notre Dame for the first time since 1963.

In 2006, Navy became just the fifth school in NCAA history to go to four or more consecutive bowl games with a different quarterback each year.

In 2005, Navy led the nation in rushing (318.7 yards per game) as the Mids went 8-4, won the Commander-In-Chief's Trophy and won a bowl game (beat Colorado State 51-30).

In 2004, the Mids won 10 games, won the Emerald Bowl and claim the Commander-In-Chief's Trophy.

In 2003 the Mids led the nation in rushing and set school records for rushing yards per game, total rushing yards, rushing yards per attempt, rushing touchdowns, total offense, total offense per game and yards per play as Navy went 8-5, won the Commander-In-Chief's Trophy and earned a berth in the Houston Bowl.

Jasper came to Navy from Georgia Southern where he served as the quarterbacks and fullbacks coach for three years and helped lead the Eagles to a 38-6 record and back-to-back NCAA Division I-AA National Championships in 1999 and 2000.

Prior to his appointment at Georgia Southern in January 1999, Jasper served as offensive coordinator at Indiana State during the 1998 season.

Before assuming the offensive coordinator's position at the Naval Academy Prep School in Newport, R.I., in 1997, Jasper spent two seasons as an assistant coach at Navy in 1995 and `96, handling the quarterbacks, fullbacks and slot backs.

Jasper is a 1994 graduate of the University of Hawai'i where he earned his bachelor's degree in sociology/criminology. He was a three-year letterman for the Rainbow Warriors (1991-93) at quarterback and slot back, where he helped lead Hawai'i to a Western Athletic Conference title. A native of Los Angeles, Jasper and his wife, Donna, are the parents of a daughter, Dallas, and sons, Jaylen and Jarren.

JASPER'S RESUMÉ

Years at Navy 22nd Season

COACHING BACKGROUND

1995 (Spring) Graduate Assistant / Hawai'i 1995-96 Assistant Coach / Navy

1997 Offensive Coordinator / Naval Academy Prep School

1998 Offensive Coordinator / Indiana State 1999-2001 Assistant Coach / Georgia Southern NFL Minority Summer Intern / Detroit Lions 2000

2002-07 Assistant Coach / Navy Offensive Coordinator / Navy 2008-Present

PERSONAL

Date of Birth May 14, 1970 Hawai'i, B.S., 1994 Education

Wife Donna

Children Dallas, Jaylen and Jarren

BRIAN NEWBERRY DEFENSIVE COORDINATOR / SAFETIES

Brian Newberry is entering his third season as the defensive coordinator and safeties coach at the Naval Academy

In 2020, after a slow start, the defense finished the year with a flurry, holding Memphis (205 yards), Tulsa (296) and Army (162) to under 300 yards of total offense. It was the first time a Navy defense had achieved that feat since 1997 when the Mids did it seven-consecutive games.

In 2019, Navy had one of the greatest seasons in school history, winning a school-record tying 11 games against just two losses, winning the Commander-In-Chief's Trophy, sharing the American Athletic Conference West Division title with Memphis and winning the prestigious Liberty Bowl. The Mids' turnaround of eight games from 2018 was the second-biggest turnaround in FBS history



The Mids finished the 2019 campaign ranked 20th in both the Associated Press and USA Today Coaches Poll. It marked just the second time in the last 56 years that Navy finished in the AP Top 20 (18th in 2015).

A big part of that turnaround was the massive improvement Navy showed on the defensive side of the football as the Mids improved in every major category.

Navy finished the 2019 campaign ranked 20th in third down defense (121st in 2018), 10th in rushing defense (90th in 2018), 39th in passing defense (75th in 2018), 16th in total defense (86th in 2018), 34th in scoring defense (103rd in 2018), 68th in pass efficiency defense (117th in 2018), 55th in sacks (129th in 2018) and 53rd in tackles for a loss (129th

Newberry, a semifinalist for the Broyles Award, which is an annual honor given to the best assistant coach in college football, and his defensive staff installed a "Get 6" culture within the Navy defense that really took off. Newberry told the defensive players if they got a combination of six three-and-outs, fourth down stops, turnovers and defensive touchdowns in a game, the Mids would win. In 2019, the Mids were 8-0 when they managed to "Get 6."

The Mids finished 10th in the nation against the run, giving up just 105.8 yards per game, despite facing the #2, #3 and #11 rushing offense's in the country. The Mids got the opposing offense off the field in three plays or less in 36% of its drives, which was the 10thbest average in the country. The Navy defense gave up just 15.2 first downs per game, which was tied for third best in the country.

Safeties Evan Fochtman and Kevin Brennan were named First-Team All-East.

Newberry was the defensive coordinator and secondary coach at Kennesaw State from 2015-18, leading the Owls to the FCS quarterfinals in each of the last two seasons. He runs a multiple defense with 4-2-5 and 3-4 principles.

Kennesaw State ranked first in the FCS in fewest first downs allowed per game (13.5) and second in total defense (263.7 yards per game) in 2018. The Owls finished seventh in scoring defense, giving up an average of 15.4 points per game. The Owls also ranked 11th nationally in third down conversion defense.

In 2017, Kennesaw State ranked seventh nationally in scoring defense (15.5 points per game) and third in turnovers gained (35). The Owls picked off 24 passes, which ranked second nationally, and led the Big South in rushing defense (102.1 yards per game), pass defensive efficiency (117.0) and red zone defense (76.9 percent), while standing second in sacks (31).

The Kennesaw defense forced an incredible 56 turnovers over the last two years, including 37 interceptions.

Individually Newberry helped develop 2017 All-American Bryson Armstrong and 2016 All-Big South honoree Dante Blackmon.

Winner of the prestigious Jerry Rice Award (National Freshman of the Year), Armstrong captained an airtight defense in 2017, finishing first in the nation in fumbles recovered (four), while leading the Big South in sacks (11 solo). He finished second in the conference in tackles (114) and third in tackles for loss (12.5).

Blackmon, who led the Big South and ranked second nationally with six interceptions, became the first Owl to participate with an NFL team when he was invited to mini-camp and signed to an Undrafted Free Agent contract by the Indianapolis Colts

Newberry also coached All-Big South safeties Derrick Farrow, Taylor Henkie and Jace White while at Kennesaw.

Newberry joined the Kennesaw State coaching staff after spending the 2012 season as defensive coordinator at Division II Northern Michigan.

Prior to his one season at Northern Michigan, Newberry served as defensive coordinator/ linebackers coach at the University of the South in Sewanee, Tenn., in 2011 where the





COACHING STAFF



Tigers improved their scoring defense by 16 points per game and total defense by 85 yards a contest.

Newberry's coaching experience also includes four seasons (2007-10) as defensive backs coach at Elon and five years (2004-06, 2001 and 2002) as defensive coordinator/ defensive backs coach at Washington & Lee. He also served as a graduate assistant/ defensive line coach at Rice during the spring of 2004, spent one season as an assistant defensive backs coach at Lehigh in 2003 and began his coaching career at Southern Arkansas where he was a graduate assistant coaching the defensive backs and wide receivers in 1999 and 2000.

While defensive backs coach at Elon, Newberry mentored five players who earned All-Southern Conference honors and in 2009, the Phoenix defense ranked fifth nationally in total defense.

In 2004, Newberry's Washington & Lee defense produced a school-record 43 sacks and ranked among the Division III leaders in rushing defense. The Generals' defense led the Old Dominion Athletic Conference in pass defense, rush defense and scoring defense in 2005 and in 2006, Washington & Lee forced 30 turnovers and ranked among the nation's leaders in pass defense.

Newberry played collegiately at Baylor and graduated in 1998 with a bachelor's of science degree in education. He helped lead the Bears to the Southwest Conference co-championship and an appearance in the 1994 Alamo Bowl and to a No. 5 national ranking in total defense in 1995.

Newberry and his wife, Kate, are the parents of a son, Max, and a daughter, Lyla.

NEWBERRY'S RESUMÉ

Years at Navy Third Season

COACHING BACKGROUND

1999-00 Graduate Assistant / Southern Arkansas2001-02 Assistant Coach / Washington & Lee

2003 Assistant Coach / Lehigh 2004 (spring) Graduate Assistant / Rice

2004-06 Defensive Coordinator / Washington & Lee

2007-10 Assistant Coach / Elon

2011 Defensive Coordinator / University of the South
 2012 Defensive Coordinator / Northern Michigan
 2013-18 Defensive Coordinator / Kennesaw State

2019-Present Defensive Coordinator / Navy

PERSONAL

Date of Birth Feb. 26

Education Baylor, B.S., 1998 Wife Kate

Wife Kate Children Max and Lyla

ASHLEY INGRAM

RUNNING GAME COORDINATOR / OFFENSIVE LINE

Ashley Ingram is in his 14th year at the Naval Academy coaching the centers and guards and his ninth as the running game coordinator.

Navy has compiled an 101-66 (.605) record during Ingram's tenure, beating Army nine times, earning 10 bowl bids, winning six bowl games, winning six Commander-In-Chief's Trophies and beating Notre Dame three times. Ingram is also regarded as Navy's top recruiter.

In 2019, Navy had one of the greatest seasons in school history, winning a school-record tying 11 games against just two losses, winning the Commander-In-Chief's Trophy,



The Mids finished the 2019 campaign ranked 20th in both the *Associated Press* and *USA Today* Coaches Polls. It marked just the second time in the last 56 years that Navy finished in the AP Top 20 (18th in 2015).

A big part of that success was a Navy offense that set school records for total rushing yards (4,687), rushing yards per attempt (6.1), rushing yards per game (360.5), total offense yards per game (455.8) and tied the record for total offensive yards per attempt (6.8). The Mids also led the nation in rushing thanks to an offensive line that will go down as one of the best in school history.

The Mids were also prolific in the passing game, finishing second in the country in average yards per catch (22.51) and seventh in passing efficiency (176.92).

Senior guard David Forney was named First-Team All-American Athletic Conference, while junior offensive tackle Billy Honaker was named Honorable Mention. Forney and senior center Ford Higgins were named First-Team All-East.

Navy finished the 2017 campaign with a 7-6 record, which included a 49-7 rout of Virginia in the Military Bowl. The 42-point margin of victory was the largest by a Navy team over



COACHING STAFF

a team from the autonomy 5 since the Mids beat West Virginia 51-7 in the 1963 season opener. The Mids played eight games against teams that went to a bowl game and played five teams that won 10 or more games. The offense set a school record by averaging 351.4

Navy finished the 2016 campaign with a 9-5 mark and a 7-1 record in the American Athletic Conference despite a season that saw the Mids have 102 missed games by starters or key contributors. The Mids played Temple in the AAC Championship Game and played in a bowl game (Armed Forces) for the 13th time in the last 14 years. The nine wins tied for the fifth most in school history and the team set school records for points (531), touchdowns (73), touchdowns per game (5.2), rushing touchdowns (61), total offense (6,136 yards) and yards per play (6.8) despite playing four different quarterbacks.

Senior offensive guard Adam West was Navy's Ione selection on the All-AAC First Team, while senior center Maurice Morris was named to the second team. West was named to the First-Team All-East squad, while Morris and junior guard Evan Martin were named Second

In 2015, Navy won a school-record 11 wins against just two losses, qualified for a bowl game for the 12th time in the last 13 years, won a bowl game for the 10th time in school history (beat Pittsburgh 44-28 in the Military Bowl), won a bowl game for a third straight year for the first time in school history, defeated Army for a series-record 14th consecutive year, won the Commander-In-Chief's Trophy for the third time in the last four years, won the Lambert Trophy as the best team in the East for the first time since 1963, finished 18th in the country in both the Associated Press and Coaches polls and shared the West Division title of the American Athletic Conference with Houston in Navy's first year of being in a conference after being an Independent for 134 years.

Offensive guard E.K. Binns was named a 2015 CoSIDA Second Team Academic All-American and was a finalist for the National Football Foundation Scholar Athlete of the Year award. Binns was named First-Team All-American Athletic Conference and First-Team All-

Navy finished the 2014 campaign with an 8-5 record, qualified for a bowl game, won a bowl game (beat San Diego State 17-16 in the Poinsettia Bowl), won a bowl game in backto-back years for the second time in school history and defeated Army for a series-record 13th consecutive year.

Navy finished the 2013 campaign with a 9-4 record, won the Commander-In-Chief's Trophy for the ninth time in the last 11 years, qualified for a bowl game, won a bowl game (beat Middle Tennessee 24-6 in the Bell Helicopter Armed Forces Bowl) and defeated Army for a series-record 12th consecutive year.

Guards Jake Zuzek and E.K. Binns were named to the All-Independent and All-East team, while Binns was named Capital One Academic All-District.

Ingram helped lead Navy to an 8-5 record in 2012 and a berth in the Kraft Fight Hunger Bowl. Navy defeated Air Force 28-21 in overtime and Army 17-13 to win the Commander-In-Chief's Trophy.

In 2011, guard John Dowd was named a First-Team Academic All-American for the second-consecutive year making him the first Two-Time First-Team Academic All-American in school history

The Mids posted an impressive 9-4 record in 2010, defeated Army, defeated Notre Dame in consecutive seasons for only the third time in school history and appeared in a bowl game for the eighth-straight year.

The 2009 season was one to remember, as the Mids tied a school record for wins with 10, won a school-record seventh-consecutive Commander-In-Chief's Trophy, appeared in a school-record seventh-consecutive bowl game and ran their winning streak against the other two Service Academies to an amazing 15-straight games. The Mids capped the season off with a 35-13 rout of Missouri in the Texas Bowl.

The Mids posted an 8-5 record in 2008 and participated in the EagleBank Bowl. The Mids won the Commander-In-Chief's Trophy thanks to a 33-27 victory over Air Force and a 34-0 win over Army.

Ingram came to Navy from Bucknell, where he served as the offensive coordinator and offensive line coach for two seasons.

In Ingram's first year as offensive coordinator at Bucknell in 2006, the Bison went from one win the previous year to six and ranked fifth in the nation in rushing offense, averaging 235.2 yards per game, and reduced their turnover total from 33 the previous season to 14.

Prior to Bucknell, Ingram was at Rhode Island where the Rams led the Atlantic 10 in rushing five of his six seasons and finished second in the nation in rushing yards in 2003..

A native of Iron City, Ga., and a 1996 graduate of the University of North Alabama, Ingram was a four-year letterman on the offensive line and helped his team win Division II national titles in 1993, 1994 and 1995. He entered the coaching ranks as a graduate assistant, first at North Alabama in 1997, then at Temple University in the spring. After spending a year at NorthCobb High School in Kennesaw, Ga., in 1998, he became the

offensive line coach at the University of West Alabama in 1999, then at Rhode Island in 2000. Ingram and his wife, Jenifer, are the parents of a daughter, Laura, and two boys, James and William.

INGRAM'S RESUMÉ

Years at Navy 14th Season

COACHING BACKGROUND

Graduate Assistant / North Alabama 1998 Graduate Assistant / Temple 1999 Assistant Coach / West Alabama 2000-05 Assistant Coach / Rhode Island 2006-07 Offensive Coordinator / Bucknell

2008-12 Assistant Coach / Navv

2013-Present Assistant Coach, Running Game Coordinator / Navy

PERSONAL

Date of Birth March 31

Education North Alabama, B.S., 1996

North Alabama, M.Ed., 1997

Wife Jenifer

Children Laura, James and William

DANNY O'ROURKE **SPECIAL TEAMS COORDINATOR / OFFENSIVE LINE**

Danny O'Rourke is entering his 20th season at Navy and his fourth coaching the offensive line with a focus on the tackles. O'Rourke has also coached the secondary (four seasons), wide receivers (three seasons), inside linebackers (two seasons) and slot backs (seven seasons). Additionally, he is in his fifth year as the special teams coordinator.

O'Rourke has been an integral part of a staff that has brought the Midshipmen back into the national spotlight with a 144-86 (.626) record over the last 18 years, that includes 15 bowl games, 11 Commander-In-Chief's Trophies and a 14-4 mark against Army.



Navy has won at least nine games eight times in the last 18 years. Before the current streak, Navy had won nine or more games just five times in the previous 77 seasons.

In 2019, Navy had one of the greatest seasons in school history, winning a schoolrecord tying 11 games against just two losses, winning the Commander-In-Chief's Trophy, sharing the American Athletic Conference West Division title with Memphis and winning the prestigious Liberty Bowl. The Mids' eight-game improvement from 2018 was the secondbiggest turnaround in FBS history.

The Mids finished the 2019 campaign ranked 20th in both the Associated Press and USA Today Coaches Polls. It marked just the second time in the last 56 years that Navy finished in the AP Top 20 (18th in 2015).

A big part of that success was a Navy offense that set school records for total rushing yards (4,687), rushing yards per attempt (6.1), rushing yards per game (360.5), total offense yards per game (455.8) and tied the record for total offensive yards per attempt (6.8). The Mids also led the nation in rushing thanks to an offensive line that will go down as one of the best in school history.

The Mids were also prolific in the passing game, finishing second in the country in average yards per catch (22.51) and seventh in passing efficiency (176.92).

Senior guard David Forney was named First-Team All-American Athletic Conference, while junior offensive tackle Billy Honaker was named Honorable Mention. Forney and senior center Ford Higgins were named First-Team All-East.

Navy finished the 2017 campaign with a 7-6 record, which included a 49-7 rout of Virginia in the Military Bowl. The 42-point margin of victory was the largest by a Navy team over a team from the autonomy 5 since the Mids beat West Virginia 51-7 in the 1963 season opener. The Mids played eight games against teams that went to a bowl game and played five teams that won 10 or more games. The offense set a school record by averaging 351.4 rushing yards per game.

Navy finished the 2016 campaign with a 9-5 mark and a 7-1 record in the American







COACHING STAFF



Athletic Conference despite a season that saw the Mids have 102 missed games by starters or key contributors. The Mids played Temple in the AAC Championship Game and played in a bowl game (Armed Forces) for the 13th time in the last 14 years. The nine wins tied for the fifth most in school history and the team set school records for points (531), touchdowns (73), touchdowns per game (5.2), rushing touchdowns (61), total offense (6,136 yards) and yards per play (6.8) despite playing four different quarterbacks.

The Mids were also much improved on special teams finishing 25th in the country in net punting (39.8 yards per punt), seventh in kickoff return defense (17.1 yards per return) and 25th in kickoff returns (23.2 yards per return). Senior slot back Dishan Romine was named Honorable Mention All-AAC as a return specialist. Romine averaged 26.2 yards per return for his career, the third best average in school history.

Navy finished the 2015 campaign with a school-record 11 wins against two losses, qualified for a bowl game for the 12th time in the last 13 years, won a bowl game for the 10th time in school history (beat Pittsburgh 44-28 in the Military Bowl), won a bowl game for a third straight year for the first time in school history, defeated Army for a series-record 14th consecutive year, won the Commander-In-Chief's Trophy for the third time in the last four years, won the Lambert Trophy as the best team in the East for the first time since 1963, finished 18th in the country in both the Associated Press and Coaches polls and shared the West Division title of the American Athletic Conference with Houston in Navy's first year of being in a conference after being an Independent for 134 years.

The Mids finished No. 2 in the country in rushing offense (326.7), No. 3 in passing yards per completion (20.0), 22nd in scoring offense (36.8), No. 1 in red zone offense (.948), No. 4 in third down conversions (.503), No. 1 in fourth down conversions (.923), No. 1 in fewest turnovers lost (8), No. 3 in turnover margin (+1.46), No. 1 in fewest penalties per game (3.1) and No. 1 in fewest penalty yards per game (26.1).

Kick returner Dishan Romine was named First-Team All-East and finished 11th in the nation in kickoff returns, averaging 27.3 yards per return. Romine's 27.3 yard average is the sixth-best single-season average in school history and his career average of 27.3 yards per return ranks third. Navy finished 25th in the country as a team in kickoff returns, averaging 24.22 yards per return.

Navy finished the 2014 season with an 8-5 record, won a bowl game for just the ninth time in school history (beat San Diego State, 17-16, in the Poinsettia Bowl) and defeated Army.

Navy finished the 2013 campaign with a 9-4 record, won the Commander-In-Chief's Trophy, won a bowl game (beat Middle Tennessee 24-6 in the Bell Helicopter Armed Forces Bowl) and defeated Army.

O'Rourke helped lead Navy to an 8-5 record in 2012 and a berth in the Kraft Fight Hunger Bowl. Navy defeated Air Force 28-21 in overtime and Army 17-13 to win the Commander-In-Chief's Trophy.

The Mids posted an impressive 9-4 record in 2010, defeated Army for a series-record ninth-consecutive time, defeated Notre Dame in consecutive seasons for only the third time in school history and appeared in a bowl game.

The 2009 season was one to remember, as the Mids tied a school record for wins

with 10, won the Commander-In-Chief's Trophy, appeared in a school-record seventh-consecutive bowl game and ran its winning streak against the other two Service Academies to an amazing 15-straight games. The Mids capped the season off with a 35-13 rout of Missouri in the Texas Bowl.

The Mids posted an 8-5 record in 2008 and participated in the EagleBank Bowl. The Mids won the Commander-In-Chief's Trophy thanks to a 33-27 victory over Air Force and a 34-0 win over Army.

The 2007 season was one to remember as well as the Midshipmen posted an 8-5 record, won a school-record fifth-consecutive Commander-In-Chief's Trophy, appeared in a school-record fifth-straight bowl game, and defeated Notre Dame for the first time since 1963.

In 2005, O'Rourke helped tutor a young secondary that continued to improve throughout the year as Navy finished 8-4, won a school-record second-straight bowl game and won the Commander-In-Chief's Trophy.

In 2004, O'Rourke's efforts helped Navy win a school-record tying 10 games (the most wins since 1905), win the Emerald Bowl and capture the Commander-In-Chief's Trophy.

In 2003, O'Rourke was part of a defensive staff that saw great improvement on the defensive side of the football as the Mids posted an 8-5 record, won the Commander-In-Chief's Trophy and played in the Houston Bowl.

O'Rourke came to Navy from Valdosta State where he was the secondary coach for one year. Prior to his coaching stint at Valdosta, he coached the safeties at Georgia Southern in 2000 and helped the Eagles to a I-AA National Championship.

A native of Snellville, Ga., O'Rourke was a three-year letter winner at West Georgia and helped lead the team to back-to-back league titles his junior and senior years.

He was also an academic all-conference performer throughout his collegiate career.

O'Rourke received his master's degree in education administration from Temple in 2002. He and his wife, Michelle, have two daughters, Kaeli and Lainey, and a son, Sean.

O'ROURKE'S RESUMÉ

Years at Navy 20th Season

COACHING BACKGROUND

2000 Assistant Coach / Georgia Southern2001 Assistant Coach / Valdosta State

2002-15 Assistant Coach / Navy

2016-Present Special Teams Coordinator, Assistant Coach / Navy

PERSONAL

Date of Birth January 4

Education West Georgia, B.S., 1999 Temple, M.Ed., 2002

Wife Michelle

Children Kaeli, Sean and Lainey

JOE CONIGLIO ASSISTANT COACH / DEFENSIVE ASSISTANT

Coniglio is in his first year at the Naval Academy serving as a defensive assistant. Coniglio came to Navy from Kent State, where he was the outside linebackers and defensive recruiting coordinator since 2019.

Coniglio helped lead the Golden Flashes to their first bowl win in school history with a 51-41 victory in the 2019 Tropical Smoothie Cafe Frisco Bowl. Last year, Kent State finished 3-1 in a COVID-shortened season.

Coniglio spent three seasons at Kent State from 2009-2011, while earning a master's degree. His roles included special assistant to the head coach, defensive graduate assistant,

video coordinator and defensive volunteer. Working closely with the Flashes' defensive line, Coniglio helped develop future NFL players Roosevelt Nix, Ishmaa'liy Kitchen and Monte Simmons. During that period, Kent State's defense ranked in the top tier of numerous NCAA categories, including 10th in the nation in total defense in 2010. In 2011, the Flashes ranked 21st in total defense, while the 2009 squad was fourth in tackles for loss and 17th in sacks.

Coniglio was the defensive line coach at Northern Michigan in 2012-13 and worked with current Navy defensive coordinator Brian Newberry, who served as the defensive coordinator







COACHING STAFF



there in 2012.

Coniglio spent five seasons at Rhode Island, where he served as defensive line coach, special teams coordinator and recruiting coordinator.

Rhode Island was also among national (FCS) leaders in numerous defensive categories during Coniglio's time with the Rams. In 2017, Rhode Island was the only defensive line in the nation to have five players with five or more sacks and 10 or more tackles for loss. The Rams broke the program's sack record that season and produced their third different all-conference player during Coniglio's time. In 2018, URI ranked 31st in the FCS in total defense.

On special teams, the 2018 Rams ranked in the top 20 in punt return defense, kick return average and punt return average. Coniglio also brought recruiting success to URI in 2016, when the Rams ranked first in the Colonial Athletic Association according to 247 Sports.

A two-time All-Mid-American Conference defensive end at Miami, Coniglio was a threeyear starter and three-year winner of the RedHawks' Vic Waltz Defensive Lineman of the Year award. Coniglio helped Miami win three MAC East titles and ranks fifth among the program's sack leaders. He was also a roommate of RedHawk teammate Sean McVay, who led the Los Angeles Rams to an appearance in Super Bowl LIII in 2018.

Joe and his wife, Jessa, have a daughter, Anna, and two sons, Joseph and Matthew.

CONIGLIO'S RESUMÉ

Year at Navy First Season

COACHING BACKGROUND

2009-11 Graduate Assistant / Kent State
 2012-13 Assistant Coach / Northern Michigan
 2014-18 Assistant Coach / Rhode Island
 2019-20 Assistant Coach / Kent State
 2021-Present Assistant Coach / Navy

PERSONAL

Date of Birth May 28

Education Miami of Ohio, B.S., 2009

Kent State, Masters, 2012

Wife Jessa

Children Anna, Joseph and Matthew

KEVIN DOWNING ASSISTANT COACH / DEFENSIVE ENDS AND RAIDERS

Kevin Downing enters his third season at Navy coaching the defensive ends and raiders.

In 2020, after a slow start, the Navy defense finished the year with a flurry, holding Memphis (205 yards), Tulsa (296) and Army (162) to under 300 yards of total offense. It was the first time a Navy defense had achieved that feat since 1997 when the Mids did it seven-consecutive games.

In 2019, Navy had one of the greatest seasons in school history, winning a school-record tying 11 games against just two losses, winning the Commander-In-Chief's Trophy, sharing the American Athletic Conference West Division title with



Memphis and winning the prestigious Liberty Bowl. The Mids' eight-game improvement from 2018 was the second-biggest turnaround in FBS history.

The Mids finished the 2019 campaign ranked 20th in both the *Associated Press* and *USA Today* Coaches Polls. It marked just the second time in the last 56 years that Navy finished in the AP Top 20 (18th in 2015).

A big part of that turnaround was the massive improvement Navy showed on the defensive side of the football as the Mids improved in every major category.

Navy finished the 2019 campaign ranked 20th in third down defense (121st in 2018), 10th in rushing defense (90th in 2018), 39th in passing defense (75th in 2018), 16th in total defense (86th in 2018), 34th in scoring defense (103rd in 2018), 68th in pass efficiency defense (117th in 2018), 55th in sacks (129th in 2018) and 53rd in tackles for a loss (129th in 2018).

The defensive staff, led by coordinator Brian Newberry, installed a "Get 6" culture within the Navy defense that took off. Newberry told the defensive players if they got a combination of six three-and-outs, fourth down stops, turnovers and defensive touchdowns in a game, the Mids would win. In 2019, the Mids were 8-0 when they managed to "Get 6."

The Mids finished 10th in the nation against the run, giving up just 105.8 yards per game, despite facing the #2, #3 and #11 rushing offense's in the country. The Mids forced the opposing offense off the field in three plays or less in 36 percent of its drives, which was the 10th best average in the country. The Navy defense gave up just 15.2 first downs per game, which was tied for third best in the country.

Prior to his arrival in Annapolis, Downing coached for four seasons as defensive ends coach at Kennesaw State, where he mentored a pair of All-Big South selections in Desmond Johnson and Tonarius Portress. Those two ends combined to record 13 sacks and 33 ½ tackles for a loss during the 2016 and 2017 seasons.

Downing previously worked alongside Newberry at Elon (2010-13) after spending four years (2006-09) as recruiting coordinator and defensive backs coach at Winston-Salem State.

Downing coached the defensive ends (2010) and wide receivers (2011-13) at Elon.







COACHING STAFF

While serving as Elon's wide receivers coach, Downing helped guide one of the top FCS talents in Aaron Mellette. In 2011, Mellette set an Elon and Southern Conference record with 1,639 receiving yards and led all of the FCS in both receptions per game (10.27) and receiving yards per game (149.00) on his way to being named to seven All-America squads and finishing fifth in the voting for the 2010 Walter Payton Award, the top individual honor at the FCS level. Phoenix receivers averaged 281.45 yards per game in 2011.

Downing helped Mellette again lead the Southern Conference in receiving in 2012 as the senior caught 97 passes for 1,398 yards and 18 touchdowns. He was named to numerous All-America squads and placed eighth in the voting for the Walter Payton Award. Mellette became Elon's first representative in the prestigious Senior Bowl and was a seventh-round pick by the Baltimore Ravens in 2013.

Downing is a 2004 graduate of North Carolina Central University where he played football in 2001 and 2002. During the 2001 campaign, Downing played a key role in helping the Eagles' defense become the top-rated unit at the NCAA Division II level. He earned a bachelor's degree in health and physical education in 2004.

Downing and his wife, Nia, have three children, Kevin Jr., Kailey and Kaiden.

DOWNING'S RESUMÉ

Year at Navy Third Season

COACHING BACKGROUND

Assistant Coach / Winston-Salem State 2006-09

2010-13 Assistant Coach / Elon

2015-18 Assistant Coach / Kennesaw State

2019-Present Assistant Coach / Navy

PERSONAL

Date of Birth October 5

Education North Carolina Central, B.S., 2004

Wife

Children Kevin Jr., Kailey and Kaiden

JOE DUPAIX ASSISTANT COACH / SLOT BACKS

Joe DuPaix enters his seventh year at the Naval Academy over two different stints coaching the slot backs.

In 2019, Navy had one of the greatest seasons in school history, winning a school-record tying 11 games against just two losses, winning the Commander-In-Chief's Trophy, sharing the American Athletic Conference West Division title with Memphis and winning the prestigious Liberty Bowl. The Mids' eight-game improvement from 2018 was the second-biggest turnaround in FBS history

The Mids finished the 2019 campaign ranked 20th in both the Associated Press and USA Today Coaches Polls. It marked

just the second time in the last 56 years that Navy finished in the AP Top 20 (18th in 2015).

A big part of that success was a Navy offense that set school records for total rushing yards (4,687), rushing yards per attempt (6.1), rushing yards per game (360.5), total offense yards per game (455.8) and tied the record for total offensive yards per attempt (6.8). The Mids also led the nation in rushing. DuPaix's slot backs did not lose a fumble all season (152 carries, 17 receptions).

The Mids were also prolific in the passing game, finishing second in the country in average yards per catch (22.51) and seventh in passing efficiency (176.92).

DuPaix returned to Navy in the spring of 2018 from Southern Virginia University, where he was the head coach for two seasons. Prior to Southern Virginia, DuPaix was the recruiting coordinator and running backs coach at BYU for two seasons (2011-12). Working under then head coach Bronco Mendenhall. DuPaix was part of the staff that led the Cougars to an 18-8 overall record, including back-to-back bowl wins and a 10-win season in 2011

DuPaix was the slot backs coach at Navy from 2008-10 and helped the Mids compile a 27-13 record, win two Commander-In-Chief's Trophies, win a bowl game and post a 3-0 record against Army. Eight of the 13 losses during those three years came against teams from a Power Five conference. The 2009 team won a then school-record 10 games, won the Commander-In-Chief's Trophy and blew out Missouri in the Texas Bowl, 35-13. The Mids



finished first in the nation in rushing in 2008 (292.4 yards per game), fourth in 2009 (280.5) and sixth in 2010 (284.8).

DuPaix's collegiate coaching career began in 1998 as the guarterback coach at NCAA Division II University of Missouri-Rolla, before moving on to California Polytechnic State University (Cal Poly) in San Luis Obispo, California from 2001-07 where he served stints as the quarterbacks coach and offensive coordinator.

As a player, he was the starting quarterback and team captain for two years at Southern Utah University, where he set an NCAA FCS individual rushing record for yards by a quarterback (1,246 yards) during the 1996 season.

DuPaix transferred to SUU from Snow College in Ephraim, Utah, where he was an Honorable Mention Junior College All-American and the 1995 Real Dairy Bowl MVP, finishing the year with 2,482 passing yards and 832 rushing yards.

The Salt Lake City, Utah native played high school football for his father, Roger, at Skyline High School. As a senior, he was named the 1990 Utah State MVP (Class 4A) and led Skyline to its first state title of the 90's.

DuPaix and his wife, Monica, have eight children: Madeleine, TJ, Jackson, Scott, Bryson, Cooper, Kennedy and Micah.

DUPAIX'S RESUMÉ

Year at Navy Seventh Season

COACHING BACKGROUND

1998-99 Assistant Coach / Missouri-Rolla

1999-00 Assistant Coach / Riverton High School (Utah)

2001-03 Assistant Coach / Cal Poly Offensive Coordinator / Cal Poly 2004-07 2008-10 Assistant Coach / Navy Assistant Coach / BYU 2011-12

2016-17 Head Coach / Southern Virginia 2018-Present Assistant Coach / Navy

PERSONAL

Date of Birth September 6

Education Southern Utah, B.A., 1998

Wife

Children Madeline, T.J., Jackson, Scott, Bryson, Cooper, Kennedy and Micah





COACHING STAFF

ROBERT B. GREEN ASSISTANT COACH / CORNERBACKS DIRECTOR OF RACIAL EQUALITY

Robert B. Green is in his ninth season at the Naval Academy and his seventh as a coach on the field. Green will coach the cornerbacks this year.

Green is also in his second year as the Director of Racial Equality for the Navy football program.

In 2020, after a slow start, the Navy defense finished the year with a flurry, holding Memphis (205 yards), Tulsa (296) and Army (162) to under 300 yards of total offense. It was the first time a Navy defense had achieved that feat since 1997 when the Mids did it seven-consecutive games.

In 2019, Navy had one of the greatest seasons in school

history, winning a school-record tying 11 games against just two losses, winning the Commander-In-Chief's Trophy, sharing the American Athletic Conference West Division title with Memphis and winning the prestigious Liberty Bowl. The Mids' eight-game improvement from 2018 was the second-biggest turnaround in FBS history.

The Mids finished the 2019 campaign ranked 20th in both the Associated Press and USA Today Coaches Polls. It marked just the second time in the last 56 years that Navy finished in the AP Top 20 (18th in 2015).

A big part of that turnaround was the massive improvement Navy showed on the defensive side of the football as the Mids improved in every major category.

Navy finished the 2019 campaign ranked 20th in third down defense (121st in 2018), 10th in rushing defense (90th in 2018), 39th in passing defense (75th in 2018), 16th in total defense (86th in 2018), 34th in scoring defense (103rd in 2018), 68th in pass efficiency defense (117th in 2018), 55th in sacks (129th in 2018) and 53rd in tackles for a loss (129th

The defensive staff, led by coordinator Brian Newberry, installed a "Get 6" culture within the Navy defense that took off. Newberry told the defensive players if they got a combination of six three-and-outs, fourth down stops, turnovers and defensive touchdowns in a game, the Mids would win. In 2019, the Mids were 8-0 when they managed to "Get 6."

The Mids finished 10th in the nation against the run, giving up just 105.8 yards per game, despite facing the #2, #3 and #11 rushing offense's in the country. The Mids forced the opposing offense off the field in three plays or less in 36 percent of its drives, which was the 10th best average in the country. The Navy defense gave up just 15.2 first downs per game, which was tied for third best in the country.

Navy finished the 2017 campaign with a 7-6 record, which included a 49-7 rout of Virginia in the Military Bowl. The 42-point margin of victory was the largest by a Navy team over a team from the autonomy 5 since the Mids beat West Virginia 51-7 in the 1963 season opener. The Mids played eight games against teams that went to a bowl game and played five teams that won 10 or more games.

The defense improved in all four major categories in 2017: against the run (154.5 yards per game in 2017), the pass (215.8 yards per game), total defense (370.3 yards per game)



and scoring defense (26.3 points per game).

Navy finished the 2016 season with a 9-5 mark and a 7-1 record in the American Athletic Conference despite a season that saw the Mids have 102 missed games by starters or key contributors. The Mids played Temple in the AAC Championship game and played in a bowl game (Armed Forces) for the 13th time in the last 14 years. The nine wins tied for the fifth most wins in school history. Outside linebacker DJ Palmore was named First-Team All-East.

Navy finished the 2015 campaign with a school-record 11 wins against just two losses, qualified for a bowl game for the 12th time in the last 13 years, won a bowl game for the 10th time in school history (beat Pittsburgh 44-28 in the Military Bowl), won a bowl game for a third straight year for the first time in school history, defeated Army for a series-record 14th consecutive year, won the Commander-In-Chief's Trophy for the third time in the last four years, won the Lambert Trophy as the best team in the East for the first time since 1963, finished 18th in the country in both the Associated Press and Coaches polls and shared the West Division title of the American Athletic Conference with Houston in Navy's first year of being in a conference after being an Independent for 134 years.

As a team, the defense finished the 2015 season ranked 32nd in rushing defense (143.0), 40th in total defense (364.9), 26th in scoring defense (21.8), 12th in red zone defense (.737), 13th in turnovers gained (27), first in fumbles recovered (15) and third in turnover margin (+1.46).

Green spent his first two years as the Director of Player Development assisting Coach Niumatalolo and the officer representatives with professional development and molding of Navy football players to assume future positions of leadership in the Navy and Marine Corps.

Green is a 1998 graduate of the Naval Academy where he was a four-year letterwinner and three-year starter on the football team as a defensive back. During the 1996 campaign Navy fashioned its best record since 1978 at 9-3 and registered a 42-38 victory over California in the Aloha Bowl. Consequently, Green was named to the Blue-Gray All-Star Football Classic and was an All-Independent selection.

Green was born and raised in Atlanta, Ga., where he attended Booker T. Washington High School. After graduation, Green attended the Naval Academy Preparatory School in Newport, R.I. before moving on to the Naval Academy. He was commissioned a Second Lieutenant in the Marine Corps in May 1998, having completed his undergraduate education at the Naval Academy.

Following The Basic School and the Logistics Officer Course, he was assigned to 9th Communication Battalion, I Marine Expeditionary Force Headquarters Group in July 1999. During this tour, Green served as the S-4 Alpha, Maintenance Management Officer, and Headquarters Company Commander.

Ordered to Okinawa in June 2002, Green was transferred to Marine Aviation Logistics Squadron 36, 1st Marine Aircraft Wing, Camp Futenma, Japan, where he served as the S-4

In July 2003, Green was assigned to Recruiting Station Indianapolis. While stationed there, Green served for two and one-half years as the Operations Officer, and one-half year as the Executive Officer.

In July 2006, Green reported to Inspector-Instructor duty serving as Operations Officer and Assistant Inspector and Instructor for Headquarters and Service Battalion, 4th Marine Logistics Group, Dobbins ARB; Marietta, Ga. During his tour, he was deployed to Iraq as a member of the 1st Marine Logistics Group G-3 staff in July 2008. Stationed at Camp Al Tagaddum, he served as the Embarkation and Unit Movement Coordination Center Officer-

Green returned from Iraq in February 2009 only to depart Marietta in July 2009 to further his career at the Air Command and Staff College at Maxwell AFB in Montgomery, Al. Earning a Master's Degree in Military Operational Art, Green graduated in June 2010 and was assigned to 2d Marine Division.

Upon arriving at 2nd Marine Division Headquarters, Green was immediately deployed to Operation Enduring Freedom and assigned as the Logistics Officer for Regional Support Command - Southwest, NATO Training Mission - Afghanistan at Camp Leatherneck. After the seven month tour, Green returned to Camp Lejeune, and was assigned as the S-4 Officer for the 6th Marine Regiment in February 2011.

As a member of 6th Marine Regiment, Green deployed to Afghanistan for a second time in December 2011. After serving a combined 11 months on Camp Delaram and Camp Leatherneck, the Regiment returned home in November 2012. He continued to serve as the senior Logistics Officer for the command until his transfer to the Naval Academy.

As a Marine, the former Lieutenant Colonel's personal decorations include Navy and Marine Corps Achievement Medal (2nd award), Navy and Marine Corps Commendation Medal (2nd award), Meritorious Service Medal (2nd Award), Defense Meritorious Service Medal, and Legion of Merit.

Green retired from the U.S. Marine Corps in the summer of 2017. He resides in Annapolis with his wife, Robyn, and twin boys, Garrison and Grant.





COACHING STAFF

GREEN'S RESUMÉ

Year at Navy Ninth Season

COACHING BACKGROUND

2015-Present Assistant Coach / Navy

PERSONAL

Date of Birth January 24

Education Naval Academy, B.S., 1998

Air University, Masters of Military Operational Art and Science, 2010

Wife Robyn

Children Garrison and Grant

JERRICK HALL ASSISTANT COACH / NOSE GUARDS & DEFENSIVE TACKLES

Jerrick Hall enters his third year at Navy coaching the nose quards and defensive tackles.

In 2020, after a slow start, the Navy defense finished the year with a flurry, holding Memphis (205 yards), Tulsa (296) and Army (162) to under 300 yards of total offense. It was the first time a Navy defense had achieved that feat since 1997 when the Mids did it seven-consecutive games.

In 2019, Navy had one of the greatest seasons in school history, winning a school-record tying 11 games against just two losses, winning the Commander-In-Chief's Trophy, sharing the American Athletic Conference West Division title with



Memphis and winning the prestigious Liberty Bowl. The Mids' eight-game improvement from 2018 was the second-biggest turnaround in FBS history.

The Mids finished the 2019 campaign ranked 20th in both the *Associated Press* and *USA Today* Coaches Polls. It marked just the second time in the last 56 years that Navy finished in the AP Top 20 (18th in 2015).

A big part of that turnaround was the massive improvement Navy showed on the defensive side of the football, as the Mids improved in every major category.

Navy finished the 2019 campaign ranked 20th in third down defense (121st in 2018), 10th in rushing defense (90th in 2018), 39th in passing defense (75th in 2018), 16th in total defense (86th in 2018), 34th in scoring defense (103rd in 2018), 68th in pass efficiency defense (117th in 2018), 55th in sacks (129th in 2018) and 53rd in tackles for a loss (129th in 2018).

The defensive staff, led by coordinator Brian Newberry, installed a "Get 6" culture within the Navy defense that took off. Newberry told the defensive players if they got a combination of six three-and-outs, fourth down stops, turnovers and defensive touchdowns in a game,



the Mids would win. In 2019, the Mids were 8-0 when they managed to "Get 6."

The Mids finished 10th in the nation against the run, giving up just 105.8 yards per game, despite facing the #2, #3 and #11 rushing offense's in the country. The Mids forced the opposing offense off the field in three plays or less in 36 percent of its drives, which was the 10th best average in the country. The Navy defense gave up just 15.2 first downs per game, which was tied for third best in the country.

Hall is a 16-year coaching veteran and was a standout player at North Carolina State. He came to Navy from Elon, where he was an assistant for five years in two different stints. Hall returned to Elon in 2017 and immediately helped the Phoenix to one of the biggest

turnarounds in the FCS going from 2-9 the year before to 8-4 and a berth in the FCS playoffs. In 2018, Elon finished 6-5 and made the FCS playoffs for a second-straight year.

One of Hall's pupils, Marcus Willoughby, recorded 117 tackles over two seasons and was named All-CAA. The Phoenix ranked 15th in the country in quarterback sacks, averaging almost three per game. In 2017, Elon's defensive line was responsible for 18 of the team's 31 sacks. Willoughby signed a free agent contract with the Baltimore Ravens in the spring.

Hall was the defensive line coach at Fordham in 2015 and 2016 and helped the Rams to a two-year record of 17-6.

The Fordham defense led the Patriot League and ranked 10th nationally in both turnovers gained and fumbles recovered in 2015. In 2016, Fordham ranked sixth nationally in passing efficiency defense and seventh in turnover margin. Justin Vaughn was an All-Patriot League selection in 2016 and went on to play in the CFL with the Hamilton Tiger-Cats.

Hall spent the 2014 season at the University of New Haven where he helped guide the Chargers to a 6-3 mark in the Northeast 10. New Haven finished 18th in Division II in rushing yards allowed per game and fourth in tackles for loss per game. One of Hall's players, Drake Harris, was named all-conference in the NE10.

Prior to his year in New Haven, Hall spent four seasons at Elon. In 2011, Hall mentored a defensive line that amassed 141 total tackles, 26.5 tackles for loss and 6.5 sacks. With a young line in 2012, Hall's unit recorded 6.5 of Elon's 16 sacks. Both Jordan Gibson and Brandon Brant were named All-Southern Conference.

From 2007-09, Hall helped coach Campbell University's defensive unit. During that stretch, the 2009 squad tallied 50 tackles for loss, including 12 sacks. Three of the 2008 squad's defensive linemen ranked among the top-25 linemen in the league in tackles per game.

Prior to joining the Fighting Camels, Hall spent three seasons coaching at his alma mater, N.C. State, where he was responsible for defensive film breakdown, scouting reports, coaching the offensive scout team and working with the defensive line. During his tenure, Hall worked with four first-round NFL draft picks, including Mario Williams - the first overall pick in the 2006 NFL Draft.

A 2004 graduate of N.C. State, Hall was a four-year letter winner for the Wolfpack as a defensive tackle and helped the program to three bowl game appearances, including a win over Notre Dame in 2002 Toyota Gator Bowl. His defensive coordinator at N.C. State was former Navy defensive coordinator Buddy Green. He earned a bachelor's degree in Park Recreation and Tourism Management in 2004 and completed his master's degree in Liberal Studies in 2007

Hall and his wife Ashley have four children, twins Ayden and Avery and twins Joshua and Jordan.

HALL'S RESUMÉ

Year at Navy Third Season

COACHING BACKGROUND

2004-06Assistant Coach / North Carolina State2007-09Assistant Coach / Campbell2010-13Assistant Coach / Elon2014Assistant Coach / New Haven2015-16Assistant Coach / Fordham2017-18Assistant Coach / Elon2019-PresentAssistant Coach / Navy

PERSONAL

Date of Birth July 22

Education North Carolina State, B.S., 2004 North Carolina State, M.S., 2007

Wife Ashley

Children Ayden, Avery, Joshua and Jordan

66

COACHING STAFF

STEVE JOHNS ASSISTANT COACH / STRIKERS

Steve Johns is in his 14th year at the Naval Academy and in his third year coaching the strikers. He spent his first 11 years coaching the linebackers.

Navy has compiled a 101-66 (.605) record during Johns' tenure, beating Army nine times, earning 10 bowl bids, winning six bowl games, winning six Commander-In-Chief's Trophies and beating Notre Dame three times.

In 2020, after a slow start, the Navy defense finished the year with a flurry, holding Memphis (205 yards), Tulsa (296) and Army (162) to under 300 yards of total offense. It was the first time a Navy defense had achieved that feat since 1997 when the Mids did it seven-consecutive games.



In 2019, Navy had one of the greatest seasons in school history, winning a schoolrecord tying 11 games against just two losses, winning the Commander-In-Chief's Trophy, sharing the American Athletic Conference West Division title with Memphis and winning the prestigious Liberty Bowl. The Mids' eight-game improvement from 2018 was the secondbiggest turnaround in FBS history.

The Mids finished the 2019 campaign ranked 20th in both the Associated Press and USA Today Coaches Polls. It marked just the second time in the last 56 years that Navy finished in the AP Top 20 (18th in 2015).

A big part of that turnaround was the massive improvement Navy showed on the defensive side of the football as the Mids improved in every major category.

Navy finished the 2019 campaign ranked 20th in third down defense (121st in 2018), 10th in rushing defense (90th in 2018), 39th in passing defense (75th in 2018), 16th in total defense (86th in 2018), 34th in scoring defense (103rd in 2018), 68th in pass efficiency defense (117th in 2018), 55th in sacks (129th in 2018) and 53rd in tackles for a loss (129th

The defensive staff, led by coordinator Brian Newberry, installed a "Get 6" culture within the Navy defense that took off. Newberry told the defensive players if they got a combination of six three-and-outs, fourth down stops, turnovers and defensive touchdowns in a game, the Mids would win. In 2019, the Mids were 8-0 when they managed to "Get 6."

The Mids finished 10th in the nation against the run, giving up just 105.8 yards per game, despite facing the #2, #3 and #11 rushing offense's in the country. The Mids forced the opposing offense off the field in three plays or less in 36 percent of its drives, which was the 10th best average in the country. The Navy defense gave up just 15.2 first downs per game, which was tied for third best in the country.

Navy finished the 2017 campaign with a 7-6 record, which included a 49-7 rout of Virginia in the Military Bowl. The 42-point margin of victory was the largest by a Navy team over a team from the autonomy 5 since the Mids beat West Virginia 51-7 in the 1963 season



opener. The Mids played eight games against teams that went to a bowl game and played five teams that won 10 or more games.

The defense improved in all four major categories in 2017: against the run (154.5 yards per game), the pass (215.8 yards per game), total defense (370.3 yards per game) and scoring defense (26.3 points per game).

Navy finished the 2016 campaign with a 9-5 mark and a 7-1 record in the American Athletic Conference despite a season that saw the Mids have 102 missed games by starters or key contributors. The Mids played Temple in the AAC Championship Game and played in a bowl game (Armed Forces) for the 13th time in the last 14 years. The nine wins tied for the fifth most in school history. Outside linebacker D.J. Palmore was named First-Team All-East. Linebacker Micah Thomas was named Second-Team All-AAC and Honorable Mention All-East

In 2015, Navy won a school-record 11 wins against two losses, qualified for a bowl game for the 12th time in the last 13 years, won a bowl game for the 10th time in school history (beat Pittsburgh 44-28 in the Military Bowl), won a bowl game for a third straight year for the first time in school history, defeated Army for a series-record 14th consecutive year, won the Commander-In-Chief's Trophy for the third time in the last four years, won the Lambert Trophy as the best team in the East for the first time since 1963, finished 18th in the country in both the Associated Press and Coaches polls and shared the West Division title of the American Athletic Conference with Houston in Navy's first year of being in a conference after being an Independent for 134 years.

As a team, the defense finished the 2015 season ranked 32nd in rushing defense (143.0), 40th in total defense (364.9), 26th in scoring defense (21.8), 12th in red zone defense (.737), 13th in turnovers gained (27), first in fumbles recovered (15), third in turnover margin (+1.46), first in fewest penalties per game (3.1) and first in fewest penalty yards per game (26.1).

Navy finished the 2014 campaign with an 8-5 record, won a bowl game for just the ninth time in school history (beat San Diego State 17-16 in the Poinsettia Bowl), won a bowl game in back-to-back years for the second time in school history and defeated Army for a seriesrecord 13th consecutive year.

Linebacker Jordan Drake was named All-Independent by Phil Steele, while long snapper Joe Cardona was selected to play in the Senior Bowl and was invited to the NFL Combine. Punter Pablo Beltran was named All-East and All-Independent. Beltran finished his career with a 41.6 career average, the second-best average in school history.

Navy finished the 2013 campaign with a 9-4 record, won the Commander-In-Chief's Trophy, won a bowl game (beat Middle Tennessee 24-6 in the Bell Helicopter Armed Forces Bowl) and defeated Army.

Linebackers Cody Peterson and DJ Sargenti had seasons to remember as Peterson finished tied for second in the country in solo tackles per game (7.2) and tied for seventh in total tackles per game (10.9). Peterson's 142 tackles were the most by a Navy player since Javier Zuluaga in 1992. Sargenti, who had never recorded a tackle prior to his senior year, recorded 110 tackles on the year, including 71 solo stops. He finished 25th in the country in solo tackles per game (5.5).

Johns helped lead Navy to an 8-5 record in 2012 and a berth in the Kraft Fight Hunger Bowl. Navy defeated Air Force 28-21 in overtime and Army 17-13 to win the Commander-

The Mids posted an impressive 9-4 record in 2010, defeated Army, defeated Notre Dame in consecutive seasons for only the third time in school history and appeared in a bowl game.

The 2009 season was one to remember, as the Mids tied a school record for wins with 10, won a school-record seventh-consecutive Commander-In-Chief's Trophy, appeared in a school-record seventh-consecutive bowl game and ran its winning streak against the other two Service Academies to an amazing 15-straight games. The Mids capped the season off with a 35-13 rout of Missouri in the Texas Bowl.

The Mids posted an 8-5 record in 2008 and participated in the EagleBank Bowl. The Mids won the Commander-In-Chief's Trophy thanks to a 33-27 victory over Air Force and a 34-0 win over Army.

Before coming to Navy, Johns spent two seasons at Grossmont Junior College in El Cajon, Calif., where he served as the defensive coordinator and was a professor in the exercise science department. In 2006, the Griffins were Foothill Conference Champions and posted a 10-2 record thanks to a defense that gave up a school-record 7.6 points per contest.

In 2005, Johns served as defensive coordinator at the University of La Verne in La Verne, Calif., where he led the Leopards to their first winning season in eight years.

Johns coached at UNLV from 1999-2004, serving as a graduate assistant (defensive ends and punt team) for one year before being hired on full time and coaching the linebackers, coordinating the special teams and handling the recruiting coordinator duties for the final five seasons.

Johns began his coaching career at Occidental College, where he coached the defensive line from 1993-95. He coached at the University of San Diego in 1996, serving as





COACHING STAFF

the defensive line coach and special teams coordinator, before moving on to the University of La Verne, where he coached the defensive line in 1997 and the defensive backs in 1998, while also coordinating the special teams.

Johns is a 1991 graduate of Occidental College, where he was all-conference and team captain and earned his bachelor's in political science in 1991 and his Master's in education in 1995. In 2006, he earned a Masters of Sports Science from the United States Sports Academy.

Steve and his wife, Kristin, have two sons, Sam and Benjamin, and a daughter, Lily.

JOHNS' RESUMÉ

Years at Navy 14th Season

COACHING BACKGROUND

1993-95 Assistant Coach / Occidental College

1996 Assistant Coach, Special Teams Coordinator / U. of San Diego

1997-98 Assistant Coach / La Verne
1999 Graduate Assistant / UNLV
2000-04 Assistant Coach / UNLV

2005 Assistant Coach, Defensive Coordinator / La Verne

2006-07 Assistant Coach, Defensive Coordinator / Grossmont Jr. College

2008-15 Assistant Coach, Special Teams Coordinator / Navy

2016-Present Assistant Coach / Navy

PERSONAL

Date of Birth September 29

Education Occidental College, B.S., 1991

Occidental College, M.Ed., 1995 U.S. Sports Academy, M.S., 2006

Wife Kristin

Children Sam, Lily and Benjamin

JASON MACDONALD ASSISTANT COACH / FULLBACKS

Jason MacDonald is in his third year at Navy coaching the fullbacks.

In 2019, Navy had one of the greatest seasons in school history, winning a school-record tying 11 games against just two losses, winning the Commander-In-Chief's Trophy, sharing the American Athletic Conference West Division title with Memphis and winning the prestigious Liberty Bowl. The Mids' eight-game improvement from 2018 was the second-biggest turnaround in FBS history.

The Mids finished the 2019 campaign ranked 20th in both the *Associated Press* and *USA Today* Coaches Polls. It marked

the Associated Press and USA Today Coaches Polls. It marked just the second time in the last 56 years that Navy finished in the AP Top 20 (18th in 2015).

A big part of that success was a Navy offense that set school records for total rushing yards (4,687), rushing yards per attempt (6.1), rushing yards per game (360.5), total offense yards per game (455.8) and tied the record for total offensive yards per attempt (6.8). The Mids also led the nation in rushing.

Fullback Jamale Carothers was named First-Team All-East. Carothers, who started the year on the junior varsity, rushed for 734 yards and 14 touchdowns on just 111 carries (6.6) in 10 games to finish second on the team in rushing.

MacDonald came to Navy from the Naval Academy Prep School where he served as the offensive coordinator for the past eight years. MacDonald was also a position coach at the prep school where he coached the slot backs for one year, the quarterbacks for four years, the wide receivers for one year, the fullbacks for one year and the offensive line for three years.

The NAPS offense averaged over 300 yards per game in five seasons under MacDonald and in 2016 averaged 33.4 points per game.

MacDonald also handled the budget, was the academic coordinator and the head track & field coach at the prep school.

Prior to NAPS, MacDonald was a graduate assistant at Springfield College for two years where he was responsible for the offensive tackles and tight ends.



Two of his pupils, John Carlson and Sean Meagher, were named to the Empire 8 All-Conference Team.

MacDonald is a 2004 graduate of Springfield College where he earned his Bachelor of Science in Sports Management and a minor in business.

He was a four-year member of the Springfield College football team, including team captain of the 2003 team that won 10 games. He was named ECAC First Team All-Defense as a defensive lineman his senior year.

MacDonald and his wife, Dominique, have two sons, Adrian and Dion.

MACDONALD'S RESUMÉ

Year at Navy Third Season

COACHING BACKGROUND

2009-10 Graduate Assistant / Springfield College

2011-18 Offensive Coordinator / Naval Academy Prep School

2019-Present Assistant Coach / Navy

PERSONAL

Date of Birth June 8

Education Springfield College, B.S., 2004

Wife Dominique Children Adrian and Dion

BILLY RAY STUTZMANN ASSISTANT COACH / OFFENSIVE ASSISTANT

Billy Ray Stutzmann is in his third year as an offensive assistant at the Naval Academy.

The Mids finished the 2019 campaign ranked 20th in both the *Associated Press* and *USA Today* Coaches Polls. It marked just the second time in the last 56 years that Navy finished in the AP Top 20 (18th in 2015).

A big part of that success was a Navy offense that set school records for total rushing yards (4,687), rushing yards per attempt (6.1), rushing yards per game (360.5), total offense yards per game (455.8) and tied the record for total offensive yards per attempt (6.8). The Mids also led the nation in rushing.

ing second in the country in

The Mids were also prolific in the passing game, finishing second in the country in average yards per catch (22.51) and seventh in passing efficiency (176.92). Quarterback







COACHING STAFF / FOOTBALL STAFF



Malcolm Perry set the school record for passer rating (181.6).

Stutzmann came to Navy from the University of Hawai'i where he was an offensive assistant coach and worked with the wide receivers. One of his receivers, John Ursua, led the nation in receiving touchdowns (16) and was fifth in receiving yards (1,343). Hawai'i finished ninth in the country in passing, averaging 310.3 yards per game.

Prior to Hawai'i, Stutzmann coached the running backs at Western New Mexico College in 2014, the secondary at Emory & Henry in 2015, the wide receivers at Emory & Henry in 2016 and was the passing game coordinator and wide receivers coach at Emory & Henry in 2017.

Stutzmann played four years of college football as a wide receiver at Hawai'i, catching 148 passes for 1,845 yards and nine touchdowns.

He was a prep standout at the prestigious Saint Louis School in Honolulu, where he played alongside 2014 Heisman Trophy winner Marcus Mariota. Stutzmann was a three-time all-state selection at wide receiver.

Stutzmann graduated with a degree in psychology from Hawai'i in the fall of 2013. Stutzmann and his wife, Shanelle, reside in Annapolis.

STUTZMANN'S RESUMÉ

Year at Navy Third Season

COACHING BACKGROUND

2014 Assistant Coach / Western New Mexico 2015-16 Assistant Coach / Emory & Henry 2017 Passing Game Coordinator / Emory & Henry

2018 Assistant Caoch / Hawai'i 2019-Present Assistant Coach / Navy

PERSONAL

December 12 Date of Birth Education Hawai'i, B.S., 2013

Wife Shanelle

P.J. VOLKER ASSISTANT COACH / LINEBACKERS

P.J. Volker is in his third season as the inside linebackers coach at Navy.

In 2020, after a slow start, the Navy defense finished the year with a flurry, holding Memphis (205 yards), Tulsa (296) and Army (162) to under 300 yards of total offense. It was the first time a Navy defense had achieved that feat since 1997 when the Mids did it seven-consecutive games. Linebacker Diego Fagot was named Second Team All-American Athletic Conference.

In 2019, Navy had one of the greatest seasons in school history, winning a school-record tying 11 games against just

two losses, winning the Commander-In-Chief's Trophy, sharing the American Athletic Conference West Division title with Memphis and winning the prestigious Liberty Bowl. The Mids' eight-game improvement from 2018 was the second-biggest turnaround in FBS history.

The Mids finished the 2019 campaign ranked 20th in both the Associated Press and USA Today Coaches Polls. It marked just the second time in the last 56 years that Navy finished in the AP Top 20 (18th in 2015).

A big part of that turnaround was the massive improvement Navy showed on the defensive side of the football, as the Mids improved in every major category

Navy finished the 2019 campaign ranked 20th in third down defense (121st in 2018), 10th in rushing defense (90th in 2018), 39th in passing defense (75th in 2018), 16th in total defense (86th in 2018), 34th in scoring defense (103rd in 2018), 68th in pass efficiency defense (117th in 2018), 55th in sacks (129th in 2018) and 53rd in tackles for a loss (129th in 2018).

The defensive staff, led by coordinator Brian Newberry, installed a "Get 6" culture within the Navy defense that really took off. Newberry told the defensive players if they got a combination of six three-and-outs, fourth down stops, turnovers and defensive touchdowns in a game, the Mids would win. In 2019, the Mids were 8-0 when they managed to "Get 6."

The Mids finished 10th in the nation against the run, giving up just 105.8 yards per game, despite facing the #2, #3 and #11 rushing offense's in the country. The Mids forced the opposing offense off the field in three plays or less in 36 percent of its drives, which was the 10th best average in the country. The Navy defense gave up just 15.2 first downs per game, which was tied for third best in the country.

Linebacker Diego Fagot was named First-Team American Athletic Conference.

Prior to his arrival in Annapolis, Volker served two seasons on the Kennesaw State defensive staff and was instrumental in the development of All-American Bryson Armstrong, who led the Big South in sacks (11), while ranked second in tackles (114) and tackles for a







FOOTBALL STAFF

loss (12.5) in 2017.

Volker also tutored Kennesaw State linebacker Anthony Gore, who was named 2018 Big South Defensive Player of the Year. Gore led the team with 80 tackles, 17 tackles for a loss and six sacks. Every linebacker coached by Volker at Kennesaw State made the All-Conference team.

As the linebackers coach and recruiting coordinator for Trent Miles' program at Georgia State, Volker coached six All-Sun Belt Conference selections over four seasons (2013-16). In addition, he coached Joseph Peterson, the program's all-time leader in tackles and a three-time all-conference selection.

In 2015, as the Panthers reached their first bowl game in school history, the team was led by the nation's most improved defense. Georgia State led the nation by allowing 15 points fewer per game than in 2014 and improving by 122.3 yards per game and 1.92 yards per carry against the run. The Panthers finished in the top four in the Sun Belt in scoring defense (28.3 ppg), total defense (405.6 ypg), rushing defense (181.4 ypg) and pass efficiency defense (120.3).

Volker spent three years (2010-12) with Miles as linebackers coach and recruiting coordinator at Indiana State, helping the Sycamores post three straight winning seasons. While there, seven Indiana State linebackers were named to the all-conference team, including three-time selection Aaron Archie, who was the program's all-time leading tackler.

A native of Cincinnati, Ohio, Volker was a three-year letterwinner and two-time all-conference selection at the College of Mount St. Joseph (Ohio). He was honored with the school's Future Five Award, which honors alumni who have graduated within the last 20 years that have excelled in their profession and provided service to their communities.

He began his coaching career as the running backs coach and recruiting coordinator at Thiel College. From there, he joined the staff at Thomas More College, a Division III program in Kentucky, where he coached the linebackers and served as the program's recruiting coordinator.

Volker is a 2005 graduate of Mount St. Joseph. He is married to the former Amanda Naseef, and the couple has two young daughters, Rosie and Ella.

VOLKER'S RESUMÉ

Year at Navy Third Season

COACHING BACKGROUND

2006 Assistant Coach / Thiel College
 2007-09 Assistant Coach / Thomas More College
 2010-12 Assistant Coach / Indiana State
 2013-16 Assistant Coach / Georgia State
 2017-18 Assistant Coach / Kennesaw State
 2019-Present Assistant Coach / Navy

PERSONAL

Date of Birth October 13

Education Mount St. Joseph, B.S., 2005

Wife Amanda Children Rosie and Ella

MICK YOKITIS ASSISTANT COACH / WIDE RECEIVERS

Mick Yokitis is in his 11th year at the Naval Academy as the wide receivers coach. Navy has compiled a record of 74-53 (.583) during Yokitis' tenure, beat Army six times, has gone to seven bowl games, won five bowl games and won the Commander-In-Chief's Trophy four times.

In 2019, Navy had one of the greatest seasons in school history, winning a school-record tying 11 games against just two losses, winning the Commander-In-Chief's Trophy, sharing the American Athletic Conference West Division title with Memphis and winning the prestigious Liberty Bowl. The Mids' eight-game improvement from 2018 was the second-biggest turnaround in FBS history.

The Mids finished the 2019 campaign ranked 20th in both the *Associated Press* and *USA Today* Coaches Polls. It marked just the second time in the last 56 years that Navy finished





in the AP Top 20 (18th in 2015).

A big part of that success was a Navy offense that set school records for total rushing yards (4,687), rushing yards per attempt (6.1), rushing yards per game (360.5), total offense yards per game (455.8) and tied the record for total offensive yards per attempt (6.8). The Mids also led the nation in rushing.

The Mids were also prolific in the passing game, finishing second in the country in average yards per catch (22.51) and seventh in passing efficiency (176.92). Quarterback Malcolm Perry set the school record for passer rating (181.6).

Navy finished the 2017 campaign with a 7-6 record, which included a 49-7 rout of Virginia in the Military Bowl. The 42-point margin of victory was the largest by a Navy team over a team from the autonomy 5 since the Mids beat West Virginia 51-7 in the 1963 season opener. The Mids played eight games against teams that went to a bowl game and played five teams that won 10 or more games. The offense set a school record by averaging 351.4 rushing yards per game.

Navy finished the 2016 campaign with a 9-5 mark and a 7-1 record in the American Athletic Conference despite a season that saw the Mids have 102 missed games by starters or key contributors. The Mids played Temple in the AAC Championship game and played in a bowl game (Armed Forces) for the 13th time in the last 14 years. The nine wins tied for the fifth most wins in school history and the team set school records for points (531), touchdowns (73), touchdowns per game (5.2), rushing touchdowns (61), total offense (6,136 yards) and yards per play (6.8) despite playing four different quarterbacks.

Senior wide receiver Jamir Tillman was named First-Team All-East and finished his career second all-time at Navy in career receiving yards (1,620) and seventh in catches (91)

Navy finished the 2015 campaign with a school-record 11 wins against just two losses, qualified for a bowl game for the 12th time in the last 13 years, won a bowl game for the 10th time in school history (beat Pittsburgh 44-28 in the Military Bowl), won a bowl game for a third straight year for the first time in school history, defeated Army for a series-record 14th consecutive year, won the Commander-In-Chief's Trophy for the third time in the last four years, won the Lambert Trophy as the best team in the East for the first time since 1963, finished 18th in the country in both the Associated Press and Coaches polls and shared the West Division title of the American Athletic Conference with Houston in Navy's first year of being in a conference after being an Independent for 134 years.

Last fall, the Mids finished No. 2 in the country in rushing offense (326.7), No. 3 in passing yards per completion (20.0), 22nd in scoring offense (36.8), No. 1 in red zone offense (.948),No. 4 in third down conversions (.503), No. 1 in fourth down conversions (.923), No. 1 in fewest turnovers lost (8), No. 3 in turnover margin (+1.46), No. 1 in fewest penalties per game (3.1) and No. 1 in fewest penalty yards per game (26.1).

Wide receiver Jamir Tillman became the first player in school history to catch a touchdown pass in four straight games, while his 20.59 yards per catch was the nation's ninth-best average.

Navy finished the 2014 campaign with an 8-5 record, won a bowl game (beat San Diego State 17-16 in the Poinsettia Bowl) and defeated Army for a series-record 13th consecutive year.







FOOTBALL STAFF

Navy finished the 2013 season with a 9-4 record, won the Commander-In-Chief's Trophy, won a bowl game (beat Middle Tennessee 24-6 in the Bell Helicopter Armed Forces Bowl) and defeated Army for a series-record 12th-consecutive year.

Yokitis helped lead Navy to an 8-5 record in 2012 and a berth in the Kraft Fight Hunger Bowl. Navy defeated Air Force 28-21 in overtime and Army 17-13 to win the Commander-In-Chief's Trophy.

Yokitis was the head football coach and offensive coordinator at the Naval Academy Prep School from 2008-10 where he led NAPS to a 16-7 record.

Yokitis is a 2006 graduate of the Naval Academy where he earned three varsity letters at wide receiver and saw the Midshipmen post a 26-11 record, qualify for three bowl games, win two bowl games and win three Commander-In-Chief's Trophies. Yokitis played in 37-consecutive games for the Midshipmen, including earning a start in all 12 contests as a

After graduation, Yokitis served in the United States Marine Corps before being medically discharged. Mick and his wife, Lindsey, have two sons, Bryce and Nolan, and a daughter, Makenna

YOKITIS' RESUMÉ

Years at Navy 11th Season

COACHING BACKGROUND

2008-10 Head Coach / Naval Academy Prep School

2010-Present Assistant Coach / Navy

PERSONAL

Date of Birth October 10

Naval Academy, B.S., 2006 Education

Wife Lindsey

Children Bryce, Makenna and Nolan

JIM BERRY **ASSOCIATE AD FOR SPORTS MEDICINE**

Jim Berry, MA, ATC, is in his 17th year at the Naval Academy and his fifth as the Associate Athletic Director for Sports Medicine.

Prior to Navy, Berry earned his Master of Arts in Sport and Recreation Management from Kent State University (2004). His sport responsibilities included baseball, football, and wrestling. While in Kent, he acted as a mentor to the students in the CAATE accredited Athletic Training Education Program, as well as a coordinator of medical coverage for the Kent State



From June 2001 to May 2002, Berry was an intern with the Cleveland Browns of the National Football League. He implemented rehabilitation programs, travelled with the team, and supervised the summer student interns in protocol and policy.

An Ohio native, Berry chose the Ohio State University for his undergraduate education. He received his Bachelor of Arts in History in 2001, and was the recipient of the 2000 LeaderShape Institute Scholarship and the Ernest R. "Ernie" Biggs Athletic Training Scholarship

Berry and his wife, Casey, reside in Annapolis with their son, Bradyn.

BRIAN BLICK DIRECTOR OF FOOTBALL OPERATIONS

Brian Blick is in his fifth year at the Naval Academy as the Director of Football Operations. A 2012 graduate of the Naval Academy, Blick majored in history and played defensive back for the Midshipmen.

Blick oversees the Navy football support staff and provides direction for all off-field activities. He is responsible for coordinating the daily operations, logistics and administration of the team, as well as the management of the team budget and organization of team travel. Blick also has close ties with The Brotherhood organization of former Navy football players and serves as the staff's liaison.



Blick and his wife, Kristin, hail from Greenville, N.C., where they attended J. H. Rose High School together. After graduation, Blick attended the Naval Academy Preparatory School in Newport, R.I. before entering the Naval Academy in the summer of 2008.

Upon graduating from the Naval Academy in May of 2012, Blick was commissioned as an officer in the United States Marine Corps. Blick served his first year of service as a TAD Graduate Assistant Football Coach for the Midshipmen during the 2012 season. Following the season, Blick continued his journey through The Basic School in Quantico, Va., and received the military occupational specialty of Field Artillery Officer. Following a short stint of occupational schooling at Fort Sill, Oklahoma, Blick was assigned to 2d Battalion, 10th Marines in Camp Lejeune, N.C. While stationed there, he served for three years holding various leadership positions to include Battery Fire Direction Officer, Platoon Commander, Battery Executive Officer, Battalion Assistant Logistics Officer, and Battalion Supply Officer

As a Platoon Commander with Battery E, 2d Battalion, 10th Marines, Blick deployed with the 26th Marine Expeditionary Unit in October of 2015. In March of 2016 his unit was tasked to support OPERATION INHERENT RESOLVE in northern Iraq. Blick served as the Battery Executive Officer for Task Force Spartan, the first general purpose U.S. force to execute combat operations against the Islamic State.

In May of 2017, Blick transitioned out of the Marine Corps. He and his wife, Kristin, reside in Annapolis with their son, Maddox, and daughter, Rosie Lou.





FOOTBALL STAFF

CLIFF DOOMAN ASSISTANT STRENGTH COACH

Cliff Dooman is in his 21st year at Navy as an Assistant Strength Coach with football. He is also an Associate Professor in the Physical Education Department.

Prior to Navy, Dooman spent two years at The Ohio State University as an Assistant Strength and Conditioning Coach.

He is Certified Strength and Conditioning Specialist (NSCA).

Dooman earned a bachelor's of science degree in health fitness from Springfield College in 1995 and a Master's of science degree in Education/Exercise Science from the University of Dayton in 1998.

Dooman and his wife, Shannon, have two sons, Sam and Cameron



BRYAN FITZPATRICK

ASSOCIATE AD FOR FOOTBALL STRENGTH, CONDITIONING AND SPORTS PERFORMANCE

Bryan Fitzpatrick is in his 10th year at Navy, his third season as Associate Athletic Director for Football Strength, Conditioning and Sports Performance and his fourth season as the Head Strength & Conditioning Coach for football.

Prior to Navy, Fitzpatrick spent three years at West Virginia as Assistant Football Strength and Conditioning Coach. He also spent one year with the Minnesota Vikings as Assistant Strength and Conditioning Coach and was a Graduate Assistant Strength and Conditioning Coach at Penn State. He is a Certified Strength and Conditioning Coach (CSCC) and also holds performance coach certifications from U.S. Weightlifting (USAW) and U.S. Track & Field Association (USATF).



Fitzpatrick earned a bachelor's degree in sports studies/sports and humanities from Towson in 2005 and earned a master's degree in education leadership/principal certification from Penn State in 2008.

Fitzpatrick was a member of the football team at Towson and served as team captain in 2004. Fitzpatrick resides in Annapolis with his wife, Bianca, and their daughters, Bailey, Brooke and Brianna.

DAVID MAHONEY RECRUITING COORDINATOR

David Mahoney enters his fourth year as the Recruiting Coordinator for the football program.

A 2007 graduate of Naval Academy, Mahoney earned four varsity letters while helping lead Navy to four Commander-In-Chief's Trophies, four bowl games (Houston, Emerald, Poinsettia and Meineke Car Care) and two bowl victories (Emerald and Poinsettia). The Mids were 35-15 in Mahoney's four years, including a 10-2 mark in 2004. His 42 career tackles for a loss are the third most in school history, while his 21 career sacks stands second all-time. He played in the Hula Bowl All-Star Game as a senior.



Upon graduation, Mahoney was commissioned as a Supply Corps Officer and went to Supply Corps School in Athens, Ga. in January 2008. After graduating Supply School, he served as the Assistant Supply Officer onboard the USS SIMPSON (FFG-56) out of Mayport, Fla. from July 2008-December 2010. After the SIMPSON, Mahoney became the Food Service Officer for SUBASE Kings Bay, Ga. from January 2011-July 2013.

Mahoney got out of the Navy in 2013 and worked for Kimberly Clark Corporation as an Operations Manager from January 2013-December 2017.

Mahoney currently resides in Arnold, Md. with his wife, Stephanie, son, David and daughters, Marley and Skylar.

BRYAN MILLER ASSISTANT STRENGTH & CONDITIONING COACH

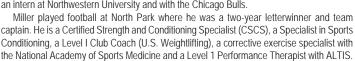
Bryan Miller is in his seventh year at Navy, where he serves as an Assistant Strength & Conditioning Coach for football.

Prior to Navy, Miller served as the Head Strength and Conditioning Coach for football at Oregon State. Miller spent nine years at Oregon State and was the head of the Sports Performance Center for his final seven years.

Miller was an Assistant Strength and Conditioning Coach at Wisconsin from 2004-2006 and served in the same capacity at Northern Illinois University from 2000-2004.

Miller has also worked at North Park University in Chicago, the American Heartland Ice Arena and Sport Complex and as an intern at Northwestern University and with the Chicago Bulls.

Miller and his wife, Jen, have a daughter, Verona, and a son, Trajan.





GREG MORGENTHALER ASSOCIATE AD FOR EQUIPMENT OPERATIONS

Greg Morgenthaler is in his 19th season at the Naval Academy and his sixth as the Associate Athletic Director for Equipment Operations.

Morgenthaler has been instrumental in the Naval Academy Athletic Association's transition to Under Armour over the last eight years.

Morgenthaler came to the Naval Academy from Sacred Heart, where he served as Equipment Coordinator for three years. A 1998 graduate of Kansas with a Bachelor of Science in education, Morgenthaler was a student manager with the Jayhawk football team that won the 1995 Aloha Bowl.



Morgenthaler began his career as an equipment manager intern at Virginia. He then served as a graduate assistant equipment manager at Oklahoma, while working on his Master's degree in athletic administration. Upon leaving Oklahoma, Morgenthaler had a brief stint as head equipment manager in the defunct Spring Professional Football League for the San Antonio Matadors.

Morgenthaler is a certified member of the Athletic Equipment Managers Association (AEMA) and was named the AEMA Equipment Manager of the Year for 2012-13. He was elected the District Director for District 2 in 2009 and was the District 2 Equipment Manager of the Year in 2010. He is also a member of the American Football Coaches Association (AECA)

Morgenthaler and his wife, Kris, who is the Associate Athletic Director for Marketing and Promotions at the Naval Academy, reside in Arnold and they have three daughters, Kelsey, Karlee and Kamryn.



FOOTBALL STAFF / SUPPORT STAFF

OMAR NELSON DIRECTOR OF PLAYER PERSONNEL

Omar Nelson is in his fifth year as the Director of Player Personnel for Navy football.

Nelson is a well-known figure around Navy athletics, having served as the color commentator on the Navy Radio Network for 14 seasons

Nelson is a 1997 graduate of the Naval Academy, where he helped lead the Midshipmen to a 9-3 record and a victory over California in the Aloha Bowl his senior year. Nelson won three varsity letters at fullback for the Mids.

Upon graduation, Nelson reported to Surface Warfare Officer School in Newport, R.I., and then served as the First

Division Officer onboard the USS Denver (LPD-9) from August 1998-July 2000. In January of 2000, Nelson deployed for six months to the Persian Gulf with the Denver for Operation Southern Watch.

Nelson also served as the Auxiliaries Officer onboard the USS Sides (FFG-14) from November 2000-May 2002. In February of 2002, Nelson deployed with the Sides in support of Operation Enduring Freedom.

Nelson reported back to the Academy in June 2002 to work in the Seamanship and Navigation Department and taught Strategy and Tactics and Seamanship and Navigation, as well as serving as the Officer in Charge of a Yard Patrol Craft training midshipmen.

Nelson worked for Pfizer Inc as a Professional Healthcare Representative from 2004-2017. Omar and his wife, Kelli, live in Bel Air, Md., with their son, Donovan, and daughter, Olivia.



NICK ALDI Assistant Strength & Conditioning Coach



CAPT.
DONNIE BOWERS,
USMC
Director of Player
Development



ROBB DUNN
Deputy A.D. for
Administration,
Club Sports &
Development
Sport Administrator



JOSH EVANS Assistant Athletic Trainer



CAPT.
MIKE JEFFERSON,
USN
Officer Representative



HANNA KOTLAREK
Director of Football
Creative Design
Diet



Assistant AD, Dietetics and Sports Performance



KRIS MORGENTHALER Associate AD, Marketing and Promotions



SEAN NELSON Assistant Athletic Trainer



VA'A
NIUMATALOLO
Asst. to the Director of
Football Operations



CAPT.
RICH QUATTRONE,
USN
Team Physician



JENNIFER VACHONAssistant Sports Dietitian



CMDR. ROB WALTZ Team Physician



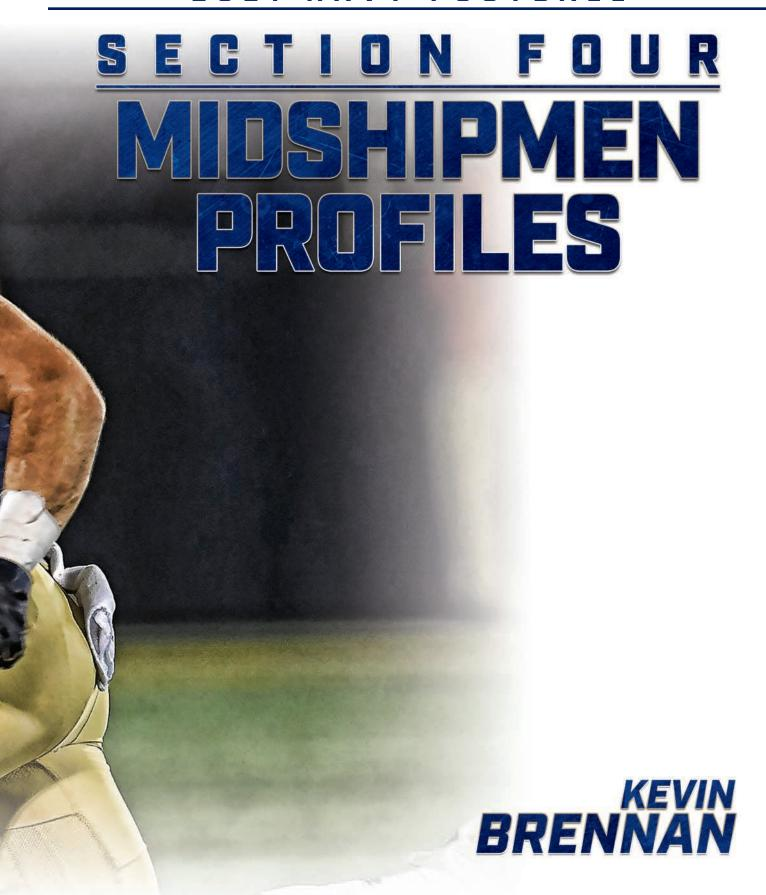
LAURA WEBB Administrative Assistant for Football



JOHN WILCKENS

Consulting
Orthopedic Surgeon





PLAYER PROFILES

25 > CARLINOS ACIE

SLOT BACK | SR. | 5-9 | 190 | MCKEESPORT, PA.

- At Navy: Enters fall listed as a starter at slot back after a solid spring camp ... appeared in all 10 games at slot as a junior ... has earned one varsity letter.
- 2020: Saw action in 10 games ... finished the season with 39 yards rushing on 11 carries and caught 1 pass for 9 yards ... returned his first-career kickoff for 14 yards against Tulsa ... caught his first-career pass for a 9-yard gain, while his lone carry went for 11 yards against Memphis ... carried the ball 4 times for 10 yards against Houston ... earned the first carries of his career in the Mids' win over Temple ... carried the ball 3 times for 21 yards against the Owls, including a career-long 14-yard run during Navy's 17-play scoring drive to open the game.



- 2019: Saw action in 4 games, playing against Holy Cross, East Carolina, SMU and Houston ... most of his action was on special teams ... has recorded 1 career tackle.
- 2018: Did not see any varsity action.
- High School / Personal: A 2018 graduate of McKeesport Area High School, Acie twice lettered in football as a running back and defensive back ... earned first-team all-conference honors as a senior ... selected to play in the Big 33 Football Classic, an all-star game featuring the top high school players in the state of Pennsylvania, his senior year ... served as team captain his senior season ... also received offers from Army, The Citadel, Brown, Columbia and Dartmouth ... member of the National Honor Society ... recipient of the McKeesport's Living the Message Award ... son of Liana Simmons ... majoring in quantitative economics.

ACIE'S CAREER STATS

Rushing	Att	Yds	Avg	TD	Long	100-Yd				
2018		DID NOT SEE ANY ACTION								
2019	0	0	0	0	0	0				
2020	11	39	3.5	0	14	0				
TOTALS	11	39	3.5	0	14	0				

Receiving	Rec	Yds	Avg	TD	Long	100-Yd				
2018	DID NOT SEE ANY ACTION									
2019	0	0	0	0	0	0				
2020	1	9	9.0	0	9	0				
TOTALS	1	9	9.0	0	9	0				

KO Return	Att	Yds	Avg	TD	Long	
2018	D	ID NOT SI	EE ANY AC	TION		
2019	0	0	0.0	0	0	
2020	1	14	14.0	0	14	
TOTALS	1	14	14.0	0	14	

	SEASON HIGHS	CAREER HIGHS
Carries	4 vs. Houston (10-24)	4 vs. Houston (10-24-20)
Rush Yds	21 vs. Temple (10-10)	21 vs. Temple (10-10-20)
Long Rush	14 vs. Temple (10-10)	14 vs. Temple (10-10-20)
Rec	1 vs. Memphis (11-28)	1 vs. Memphis (11-28-20)
Rec Yds	9 vs. Memphis (11-28)	9 vs. Memphis (11-28-20)
Long Rec	9 vs. Memphis (11-28)	9 vs. Memphis (11-28-20)
KO Returns	1 vs. Tulsa (12-5)	1 vs. Tulsa (12-5-20)
KO Ret Yds	14 vs. Tulsa (12-5)	14 vs. Tulsa (12-5-20)
Long KO Ret	14 vs. Tulsa (12-5)	14 vs. Tulsa (12-5-20)

GAME-BY-GAME		Rus	hing			Receiving				
Game (Date)	Att	Yds	TD	Avg	Att	Yds	TD	Avg		
Holy Cross (8-31-19)	0	0	0	0.0	0	0	0	0.0		
East Carolina (9-14-19)	0	0	0	0.0	0	0	0	0.0		
SMU (11-23-19)	0	0	0	0.0	0	0	0	0.0		
at Houston (11-30-19)	0	0	0	0.0	0	0	0	0.0		

BYU (9-7-20)	0	0	0	0.0	0	0	0	0.0
at Tulane (9-19-20)	0	0	0	0.0	0	0	0	0.0
at Air Force (10-3-20)	0	0	0	0.0	0	0	0	0.0
Temple (10-10-20)	3	21	0	7.0	0	0	0	0.0
at East Carolina (10-17-20)	0	0	0	0.0	0	0	0	0.0
Houston (10-24-20)	4	10	0	2.5	0	0	0	0.0
at SMU (10-31-20)	2	(7)	0	(3.5)	0	0	0	0.0
Memphis (11-28-20)	1	11	0	11.0	1	9	0	9.0
Tulsa (12-5-20)	1	4	0	4.0	0	0	0	0.0
at Army (12-12-20)	0	0	0	0.0	0	0	0	0.0

14 > JOSHUA ADAMS

FREE SAFETY | JR. | 6-0 | 198 | BIRMINGHAM, ALA.

- At Navy: Enters the fall third on the depth chart at free safety
 after moving there from striker in the spring ... will also be
 considered for special teams after playing on special teams
 all 10 games last year ... has earned one varsity letter.
- 2020: Saw action in 10 games ... recorded 4 tackles on the year, including half a tackle for a loss ... was in on a tackle at Tulane and East Carolina ... made his collegiate debut in the Mids' opener against BYU where he turned in a pair of tackles, including a half a tackle for a loss.



• High School / Personal: A 2019 graduate of Ramsay High School, Adams was a two-sport athlete who earned letters in



football (4) and track & field (4) ... served as captain of the football team his senior year ... led Ramsey HS to a pair of region titles in football, as well as the 2016 state championship ... also a member of two sectional championships in track & field ... a four-year state qualifier in track ... member of the National Honor Society ... twin brother, Terrell, is also a junior at the Naval Academy and plays linebacker on the football team ... son of Jerome Sr. and Michelle Adams ... majoring in mathematics with economics.

J. ADAMS' CAREER STATISTICS

Defense	Tkls	TFL-Yds	Sack-Yds	Int	PBU	FR	FF		
2019		DID NOT SEE ANY ACTION							
2020	4	0.5-0	0-0	0	0	0	0		
TOTALS	4	0.5-0	0-0	0	0	0	0		

	SEASON HIGHS	CAREER HIGHS	
Tackles	2 vs. BYU (9-7)	2 vs. BYU (9-7-20)	
TFL	0.5 vs. BYU (9-7)	0.5 vs. BYU (9-7-20)	

GAME-BY-GAME

Game (Date)	U-A-TT	TFL-Yds	Sacks	Int	PBU	FF	FR	Blk
BYU (9-7-20)	0-2-2	0.5-0	0-0	0	0	0	0	0
at Tulane (9-19-20)	0-1-1	0-0	0-0	0	0	0	0	0
at Air Force (10-3-20)	0-0-0	0-0	0-0	0	0	0	0	0
Temple (10-10-20)	0-0-0	0-0	0-0	0	0	0	0	0
at East Carolina (10-17-20)	0-1-1	0-0	0-0	0	0	0	0	0
Houston (10-24-20)	0-0-0	0-0	0-0	0	0	0	0	0
at SMU (10-31-20)	0-0-0	0-0	0-0	0	0	0	0	0
Memphis (11-28-20)	0-0-0	0-0	0-0	0	0	0	0	0
Tulsa (12-5-20)	0-0-0	0-0	0-0	0	0	0	0	0
at Army (12-12-20)	0-0-0	0-0	0-0	0	0	0	0	0



PLAYER PROFILES

41 > TERRELL ADAMS

LINEBACKER | JR. | 6-0 | 215 | BIRMINGHAM, ALA.

- At Navy: Enters the fall third on the depth chart at WILL linebacker after starting 3 games at linebacker as a sophomore ... has earned one varsity letter.
- 2020: Played in all 10 games, starting 3 ... closed out the year with 28 tackles, including 1.5 tackles for a loss ... credited with his first-career pass breakup in the Mids' home finale against Tulsa ... turned in 4 tackles at SMU ... recorded 6 tackles against Houston, including a tackle for a loss and had a QB hurry ... made the start at East Carolina where he turned in 4 tackles and notched a QB hurry ... earned AAC Defensive Player of the Week honors following his careerhigh 9-tackle performance against Temple ... making his first-



collegiate start, Adams batted down the potential game-tying two-point conversion by the Owls with 1:02 remaining in the contest ... also chipped in his first tackle for a loss ... was in on a tackle at Tulane ... made his collegiate debut in the Mids' opener against BYU where he turned in 3 solo tackles.

- · 2019: Did not see any varsity action.
- High School / Personal: A 2019 graduate of Ramsay High School, Adams was a two-sport athlete who earned letters in football (4) and track & field (4) ... garnered All-City football honors as a senior ...served as captain of the football team his senior year ... led Ramsey HS to a pair of region titles in football, as well as the 2016 state championship ... also a member of two sectional championships in track & field ... a three-year state qualifier in track, he place second in the 110 and 300-meter high hurdles, took fourth in the triple jump and was a member of the second-place finishing 4x800 team at the 2019 state championship ... member of the National Honor Society ... twin brother, Joshua, is also a junior at the Naval Academy and is a safety on the football team ... son of Jerome Sr. and Michelle Adams ... majoring in mathematics with economics.

T. ADAMS' CAREER STATISTICS

Defense	Tkls	TFL-Yds	Sack-Yds	Int	PBU	FR	FF
2019		[DID NOT SEE AN	Y ACTIO	V		
2020	28	1.5-3	0-0	0	1	0	0
TOTALS	28	1.5-3	0-0	0	1	0	0

	SEASON HIGHS	CAREER HIGHS
Tackles	9 vs. Temple (10-10)	9 vs. Temple (10-10-20)
TFL	1 vs. Houston (10-24)	1 vs. Houston (10-24-20)
PBU	1 vs. Tulsa (12-5)	1 vs. Tulsa (12-5-20)

GAME-BY-GAME

Game (Date)	U-A-TT	TFL-Yds	Sacks	Int	PBU	FF	FR	Blk
BYU (9-7-20)	3-0-3	0-0	0-0	0	0	0	0	0
at Tulane (9-19-20)	0-1-1	0-0	0-0	0	0	0	0	0
at Air Force (10-3-20)	0-0-0	0-0	0-0	0	0	0	0	0
Temple (10-10-20)	5-4-9	0.5-1	0-0	0	0	0	0	0
at East Carolina (10-17-20)	2-2-4	0-0	0-0	0	0	0	0	0
Houston (10-24-20)	2-4-6	1-2	0-0	0	0	0	0	0
at SMU (10-31-20)	3-1-4	0-0	0-0	0	0	0	0	0
Memphis (11-28-20)	0-1-1	0-0	0-0	0	0	0	0	0
Tulsa (12-5-20)	0-0-0	0-0	0-0	0	1	0	0	0
at Army (12-12-20)	0-0-0	0-0	0-0	0	0	0	0	0

7 > XAVIER ARLINE

QUARTERBACK | SO. | 5-9 | 176 | WADING RIVER, N.Y.

- At Navy: Enters the fall battling fellow sophomore Tai Lavatai for the starting quarterback job after starting 3 games there as a freshman ... put on 11 pounds during the offseason ... has earned one varsity letter.
- 2020: A starter in 3 (Tulane, Tulsa, Army) of the 5 games in which he played ... finished as the Mids' third-leading rusher with 210 yards on 59 carries and completed 4 of his 12 passes for 27 yards ... became just the fifth freshman in program history to start at quarterback in the annual Army-Navy game, joining Mike Roban (1974), Alton Grizzard (1987), Jim Kubiak (1991) and Keenan Reynolds (2012) ... paced the Mids in rushing with a career-high 109 yards



(team finished with 108) that was highlighted by the team's longest run from scrimmage this year, a 52-yarder ... earned his second start of the year, leading the Mids with 60 yards rushing on 27 carries against Tulsa ... among his 27 carries was a career-long 19-yard run ... completed 4 of his 8 passes for 27 yards, including a career-long pass of 14 yards to Mark Walker ... had not attempted a pass prior to the Tulsa contest ... made his third appearance of the season, entering the game with just under 4 minutes to play against Memphis ... carried the ball 3 times for 12 yards, including a long run of 8 yards ... carried the ball 5 times for a career-best 16 yards at Air Force ... made his collegiate debut in the Mids' win at Tulane where he became just the fifth freshman quarterback to start for the Mids in career history - Keenan Reynolds (2012, 6th gm), Jim Kubiak (1991, 5th gm), Alton Grizzard (1987, 5th gm), Mike Roban (1974, 10th gm) - and the earliest to start a game ... carried the ball 7 times for 13 yards and a long run of 9 yards against the Green Wave.

• High School / Personal: A 2020 graduate of Shoreham-Wading River High School, Arline was a three-sport athlete who earned letters in basketball (2), football (4) and lacrosse (5) ... a three-time All-State (N.Y.) and all-county football standout who played both quarterback and cornerback ... First-Team All-State football selection his senior year ... four-time all-county attackman for Shoreham-Wading River's lacrosse team ... earned All-America, First-Team All-State and First-Team All-Long Island honors in lacrosse his senior year ... member of two Long Island Championship football teams - 2016 (10-2) and 2019 (11-1) ... also led the lacrosse team to the 2019 New York State Championship with an 18-3 record ... also received offers (football and/or lacrosse) from Air Force, Army, Duke, Johns Hopkins, Maryland, New Hampshire, North Carolina, Ohio State and Stony Brook ... high school teammate of Joe Miller who is a senior at the Naval Academy and a member of the lacrosse team ... sister, Jesse, played lacrosse at Stony Brook ... father, John, played lacrosse at Delaware (1993-95) ... son of John and Jennifer Arline ... majoring in quantitative economics.

ARLINE'S	CAREER	STATS
----------	--------	-------

Passing	Cmp	Att	Pct	Yds	Int	TD	
2020	4	12	33.3	27	0	0	
TOTALS	4	12	33.3	27	0	0	
Rushing	Att	Yds	Avg	TD	Long	100-Yd	
Rushing 2020	Att 59	Yds 210	Avg 3.6	TD 0	Long 52	100-Yd	
				0 0		100-Yd 1	

	SEASON HIGHS	CAREER HIGHS	
Carries	27 vs. Tulsa (12-5)	27 vs. Tulsa (12-5-20)	
Rush Yds	109 at Army (12-12)	109 at Army (12-12-20)	
Long Rush	52 at Army (12-12)	52 at Army (12-12-20)	
Pass Comp	4 vs. Tulsa (12-5)	4 vs. Tulsa (12-5-20)	
Pass Att	8 vs. Tulsa (12-5)	8 vs. Tulsa (12-5-20)	
Pass Yds	27 vs. Tulsa (12-5)	27 vs. Tulsa (12-5-20)	
Long Pass	14 vs. Tulsa (12-5)	14 vs. Tulsa (12-5-20)	





PLAYER PROFILES

GAME-BY-GAME	Passing						Rushing			
Game (Date)	Cmp	Att	Int	Yds	TD	Att	Yds	TD	Avg	
at Tulane (9-19-20) *	0	0	0	0	0	7	13	0	1.9	
at Air Force (10-3-20)	0	0	0	0	0	5	16	0	3.2	
Memphis (11-28-20)	0	0	0	0	0	3	12	0	4.0	
Tulsa (12-5-20)	4	8	0	27	0	27	60	0	2.2	
at Army (12-12-20)	0	4	0	0	0	17	109	0	6.4	

^{*} sacked prior to getting his 1 pass attempt off

BYU (9-7-20)	0-0-0	0-0	0-0	0	0	0	0	0
at Tulane (9-19-20)	0-0-0	0-0	0-0	0	0	0	0	0
at Air Force (10-3-20)	2-1-3	1-12	0-0	0	0	0	0	0
Temple (10-10-20)	3-2-5	0-0	0-0	0	0	0	0	0
at East Carolina (10-17-20)	4-1-5	0-0	0-0	0	0	0	0	0
Houston (10-24-20)	1-0-1	0-0	0-0	0	0	0	0	0
at SMU (10-31-20)	2-0-2	0-0	0-0	0	0	0	0	0
Memphis (11-28-20)	1-0-1	0-0	0-0	0	0	0	1	0
Tulsa (12-5-20)	0-0-0	0-0	0-0	0	0	0	0	0
at Army (12-12-20)	0-0-0	0-0	0-0	0	0	0	0	0

36 > DEREK ATWATERS

FREE SAFETY | JR. | 6-1 | 193 | POMPANO BEACH, FLA.

- · At Navy: Entered the spring second on the depth chart at free safety behind Kevin Brennan before suffering an injury early in spring camp ... expected to return at some point in the fall ... started two games at free safety as a sophomore... has earned two varsity letters.
- · 2020: Saw action in 10 games, starting 2 ... finished the year with 17 tackles, including a tackle for a loss ... recovered a Tahj Washington fumble at the Navy 22 with under a minute to go in the opening half that was forced by teammate Jamal Glenn against Memphis ... it was his first-career fumble recovery ... also chipped in a solo tackle ... turned in a pair of tackles at SMU ... chipped in a solo stop against Houston



- .. earned his second start in as many games, turning in a career-high tying 5 tackles, including 4 solo stops, in the win at East Carolina ... made his first-collegiate start in the win over Temple where he turned in a career-high 5 tackles ... recorded his first-career tackles (3) and tackle for a loss in the Mids' loss at Air Force.
- 2019: Appeared in 11 contests as a member of special teams ... made his collegiate debut in the Mids' AAC opener against East Carolina.
- High School / Personal: A 2019 graduate of Cardinal Gibbons High School, Atwaters was a two-sport athlete who earned letters in football (3) and track & field (3) ... a member of the 2018 state championship winning Cardinal Gibbons football team, he garnered All-County honors as a defensive back ... attended Columbus High School in Georgia prior to Cardinal Gibbons where he played alongside fellow Navy juniot Jordan Geter ... father is in the Army ... son of Derek Atwaters Sr. and Stephanie Bass ... majoring in English.

ATWATERS' CAREER STATISTICS

Defense	Tkls	TFL-Yds	Sack-Yds	Int	PBU	FR	FF
2019	0	0-0	0-0	0	0	0	0
2020	17	1-12	0-0	0	0	1-0	0
TOTALS	17	1-12	0-0	0	0	1-0	0

	SEASON HIGHS	CAREER HIGHS
Tackles	5 (2x; last at E. Carolina, 10-17)	5 (2x; last at E. Carolina, 10-17-20)
TFL	1 at Air Force (10-3)	1 at Air Force (10-3-20)
FR	1 vs. Memphis (11-28)	1 vs. Memphis (11-28-20)

GAME-BY-GAME

Game (Date)	U-A-TT	TFL-Yds	Sacks	Int	PBU	FF	FR	Blk
East Carolina (9-14-19)	0-0-0	0-0	0-0	0	0	0	0	0
at Memphis (9-26-19)	0-0-0	0-0	0-0	0	0	0	0	0
Air Force (10-5-19)	0-0-0	0-0	0-0	0	0	0	0	0
at Tulsa (10-12-19)	0-0-0	0-0	0-0	0	0	0	0	0
USF (10-19-19)	0-0-0	0-0	0-0	0	0	0	0	0
Tulane (10-26-19)	0-0-0	0-0	0-0	0	0	0	0	0
at UConn (11-1-19)	0-0-0	0-0	0-0	0	0	0	0	0
at Notre Dame (11-16-19)	0-0-0	0-0	0-0	0	0	0	0	0
SMU (11-23-19)	0-0-0	0-0	0-0	0	0	0	0	0
vs. Army (12-14-19)	0-0-0	0-0	0-0	0	0	0	0	0
vs. Kansas State (12-31-19)	0-0-0	0-0	0-0	0	0	0	0	0

68 > PIERCE BANBURY CENTER | SR. | 6-2 | 288 | ALDIE, VA.

 At Navy: Enters the fall as the starter at center after starting 9 games there as a junior ... will be the first Navy player to wear the No. 68 in memory of former Navy football player David Forney, who passed away in Feb. of 2020 ... moving forward, a senior offensive lineman will wear No. 68 to honor Forney... dropped 14 pounds in the offseason ... has earned





Navy has thrown for 200-plus yards in back-to-back games since 1994 when Navy threw for 242 yards vs. Rice and followed up with 361 yards against Army ... Navy amassed a season-high 430 yards (191R, 239P) of total offense at SMU, including a season-high 239 yards passing ... both Tyger Goslin (123) and Dalen Morris (116) threw for over 100 yards, becoming the first Navy QB tandem to throw for 100 yards each since Zach Abey (111) and Garret Lewis (110) did it at Temple on Nov. 2, 2017 ... in the loss to Houston, Dalen Morris (10-18, 206 yds) became the first Navy QB to throw for over 200 yards since Will Worth threw for 299 yards at USF on Oct. 28, 2016 ... additionally, the Mids finished with 372 yards (166R, 206P) of total offense against the Cougars ... the line held for the Mids to produce 318 yards of total offense, including a season-high 288 rushing yards at East Carolina ... fullbacks Nelson Smith (157 yds) and Jamale Carothers (82 yds) combined for 239 of the Mids' 288 rushing yards and scored 3 of the 4 touchdowns ... with a career-high 157 yards, Smith became the first Navy fullback since 2015 (Chris Swain) to eclipse 100 yards in backto-back games ... part of an offensive line that paved the way for Navy to post 299 yards of total offense (251R, 48P) in its win over Temple ... made his first-collegiate start in the Tulane game where the line was stout in the second half and helped pave the way for Navy to overcome a 24-point deficit and defeat Tulane, 27-24 ... it was the largest comeback in school history ... after amassing just 59 yards ot total offense (45R, 14P) in the opening half, the offense finished the game with 350 yards of total offense including 146 yards through the air.

- 2019: Saw action in the first 2 games of the year against Holy Cross and East Carolina. · 2018: Did not see any varsity action.
- High School / Personal: A 2017 graduate of Oakton High School, Banbury attended the Naval Academy Prep School during the 2017-18 academic year ... a four-sport athlete who earned letters in football (4), lacrosse (2), track & field (1) and wrestling (3) ... garnered all-district and all-region honors in football as a senior, as well as all-district recognition in wrestling ... served as captain of the football and wrestling teams his senior year ... also received offers from Army, Air Force, Appalachian State and Columbia ... a member of the National Honor Society ... father, John, is a graduate of Arkansas where he was a member of the swim team ... mother, Demby, is a graduate of Mary Washington where she played tennis, lacrosse and field hockey ... son of John and Demby Banbury ... majoring in quantitative economics.





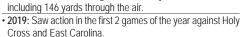
PLAYER PROFILES

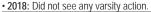
CAREER HIGHS

65 > NICK BERNACCHI


OFFENSIVE GUARD | SR. | 6-2 | 280 | FAIRFAX, VA.

- · At Navy: Enters the fall as the starter at right guard ... dropped 10 pounds in the offseason ... has earned one varsity letter.
- 2020: A member of the Mids' punt team, he played in all 10 contests ... contributed to an offensive line that was stout in the second half and helped pave the way for Navy to overcome a 24-point deficit and defeat Tulane 27-24 ... it was the largest comeback in school history ... after amassing just 59 yards ot total offense (45R, 14P) in the opening half, the offense finished the game with 350 yards of total offense including 146 yards through the air.





· High School / Personal: A 2017 graduate of James W. Robinson Jr. Secondary School, Bernacchi attended the Naval Academy Prep School during the 2017-18 academic year ... a two-sport athlete who earned letters in football (3) and wrestling (1) ... a two-time alldistrict selection in football ... also earned all-region, all-metro and All-State (Va.) honors his junior season ... served as captain of the football team as a senior ... also received offers from Marshall and Yale ... a member of the National Honor Society ... his father, Michael, is a Rear Admiral in the United States Navy and currently serves as the Director of Strategy, Plans and Policy for the U.S. Space Command ... his previous flag assignments include commander, Naval Service Training Command where he served with a staff that was recognized with a Navy Unit Commendation, at the time only five had been previously awarded to shore commands in the last 30 years and commander, Submarine Group TEN. ... son of Rear Admiral Michael and Kristin Bernacchi ... an outstanding student, he carries a 3.25 grade-point average as a robotics and control engineering major.



2 (4x; last at Army, 12-12) Tackles 2 (4x; last at Army, 12-12-20) 1 vs. Houston (10-24-20) TFL 1 vs. Houston (10-24) **GAME-BY-GAME**

U-A-TT	TFL-Yds	Sacks	Int	PBU	FF	FR	Blk
1-0-1	0-0	0-0	0	0	0	0	0
1-1-2	1-4	0-0	0	0	0	0	0
0-0-0	1-4	0-0	0	0	0	0	0
1-1-2	0-0	0-0	0	0	0	0	0
1-1-2	0-0	0-0	0	0	0	0	0
0-2-2	0-0	0-0	0	0	0	0	0
	1-0-1 1-1-2 0-0-0 1-1-2 1-1-2	1-0-1 0-0 1-1-2 1-4 0-0-0 1-4 1-1-2 0-0 1-1-2 0-0	1.0-1 0.0 0-0 1-1-2 1-4 0-0 0-0-0 1-4 0-0 1-1-2 0-0 0-0 1-1-2 0-0 0-0	1.0-1 0-0 0-0 0 1.1-2 1-4 0-0 0 0-0-0 1-4 0-0 0 1.1-2 0-0 0-0 0 1.1-2 0-0 0-0 0 1-1-2 0-0 0-0 0	1-0-1 0-0 0-0 0 0 1-1-2 1-4 0-0 0 0 0-0-0 1-4 0-0 0 0 1-1-2 0-0 0-0 0 0 1-1-2 0-0 0-0 0 0	1-0-1 0-0 0-0 0 0 0 1-1-2 1-4 0-0 0 0 0 0-0-0 1-4 0-0 0 0 0 1-1-2 0-0 0-0 0 0 0 1-1-2 0-0 0-0 0 0 0	1-0-1 0-0 0-0 0 0 0 0 1-1-2 1-4 0-0 0 0 0 0 0-0-0 1-4 0-0 0 0 0 0 1-1-2 0-0 0-0 0 0 0 0 1-1-2 0-0 0-0 0 0 0 0

79 > AHMAD BRADLEY

SEASON HIGHS

OFFENSIVE GUARD | SO. | 6-3 | 300 | HARVEY, LA.

- · At Navy: Enters the fall second on the depth chart at left guard after a solid spring camp.
- 2020: Did not see any varsity action.
- · High School / Personal: A 2019 graduate of John Ehret High School in Marreo, La., Bradley attended the Naval Academy Prep School during the 2019-20 academic year ... a four-year football letter winner who earned All-State (La.), All-Metro and All-District honors his senior year ... member of the National Honor Society ... also received offers from Arkansas-Pine Bluff and Nicholls State ... son of Robert and Shanta Bradley ... majoring in political science.



90 > DONALD BERNIARD JR.

NOSE GUARD | SO. | 6-0 | 267 | BATON ROUGE, LA.

- · At Navy: Enters the fall as the starter at nose guard after starting 6 games there as a freshman ... has earned one varsity letter.
- 2020: A starter in each of the last 6 contests ... closed out the year with 9 tackles, including a tackle for a loss ... was in on a pair of stops against Army ... turned in a pair of tackles against Tulsa ... chipped in a pair of tackles against Memphis and was credited with a QB hurry ... turned in a pair of tackles, including his first-career tackle for a loss against Houston ... earned the start at East Carolina in what also marked his first-collegiate appearance ... made a solo stop in the win over the Pirates.



• High School / Personal: A 2019 graduate of University Laboratory School in Baton Rouge, La., Berniard Jr. attended the Naval Academy Prep School during the 2019-20 academic year ... a three-year football letter winner who was a three-year First-Team All-District 6-3A selection ... also garnered First-Team All-State and First-Team All-Metro recognition as a junior and senior ... led the football team to back-to-back LHSAA DII State Championships with identical 14-0 records in 2017 and '18 ... recipient of the Phi Beta Sigma Fraternity Academic Achievement Award ... also received offers from Idaho and Eastern Illinois ... nickname is biscuit ... son of Donald Berniard Sr. and Glenda Druilhet ... majoring in political

BERNIARD JR'S CAREER STATISTICS

Defense	Tkls	TFL-Yds	Sack-Yds	Int	PBU	FR	FF	
2020	9	1-4	0-0	0	0	0	0	
TOTALS	9	1-4	0-0	0	0	0	0	

91 > JOHN BRAND

DEFENSIVE TACKLE | JR. | 6-3 | 270 | FLOWER MOUND, TEXAS

- · At Navy: Enters the fall third on the depth chart at defensive
- 2020: Did not see any varsity action.
- 2019: Did not see any varsity action.
- · High School / Personal: A 2019 graduate of Edward S. Marcus High School, Brand was a three-year letterwinner as a defensive lineman ... a three-time All-District selection (2016-18), who served as team captain his senior year ... was a National Merit Scholarship finalist ... graduated among the top 20 in his class of 800-plus students ... member of the Math and Spanish Honor Societies ... also received offers from Air Force and Army ... son of John III and Heidi Brand



... majoring in robotics and control engineering ... sports a perfect 4.0 grade-point average.

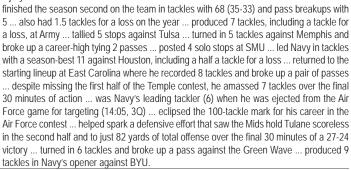
PLAYER PROFILES

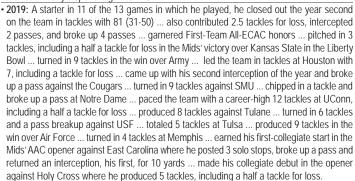
7 > KEVIN BRENNAN

FREE SAFETY | SR. | 5-11 | 199 | WESTFIELD, N.J.

2019 FIRST-TEAM ALL-ECAC

- At Navy: Elected as one of four team captains by his teammates, which is one of the greatest honors a Navy student-athlete can receive ... enters the fall as a starter at free safety ... a starter in 20 contests in his career, including 18 of the last 19 (11 So // 9 Jr) ... has earned two varsity letters.
- 2020: A starter in 9 of the 10 games in which he played ... played the bandit position in each of the first-5 contests, before moving to free safety against Houston due to the injury which forced the retirement of Evan Fochtman ...





• 2018: Did not see any varsity action.

• High School / Personal: A 2018 graduate of Don Bosco Preparatory High School, Brennan was a two-sport athlete who earned letters in football (4) and track & field (2) ... a four-time All-State (N.J.) selection in football - 2014 Honorable Mention, 2015 Third Team, 2016 Second Team, 2017 First Team ... named a Second-Team Freshman All-American in 2014 ... a three-time all-league and all-county football selection ... a three-year captain of the football team ... member of the Don Bosco Prep football team that claimed the 2015 state title with a 9-3 record and the league championship a year later with a 9-3 mark ... also received offers from Army, Air Force, Boston College and Bowling Green ... a member of the National Honor Society ... served as his high school's Spanish Honor Society Treasurer ... brother, Sean, is a 2019 graduate of the Naval Academy and was a standout thrower on the track & field team ... son of Dave and Ann Brennan ... majoring in quantitative economics ... recorded a 3.26 grade-point average in the spring.

BRENNAN'S CAREER STATISTICS

Defense	Tkls	TFL-Yds	Sack-Yds	Int	PBU	FR	FF
2018			DID NOT SEE	ANY AC	TION		
2019	81	2.5-4	0-0	2-10	4	0	0
2020	68	1.5-4	0-0	0	5	0	0
TOTALS	149	4-8	0-0	2-10	9	0	0

	SEASON HIGHS	CAREER HIGHS
Tackles	11 vs. Houston (10-24)	12 at UConn (11-1-19)
TFL	1.0 at Army (12-12)	1.0 (2x; last at Army, 12-12-20)
INT		1 (2x; last at Houston, 11-30-19)
PBU	2 (2x; last vs. Memphis, 11-28)	2 (2x; last vs. Memphis, 11-28-20)

GAME-BY-GAME

GAME-DI-GAME								
Game (Date)	U-A-TT	TFL-Yds	Sacks	Int	PBU	FF	FR	Blk
Holy Cross (8-31-19)	0-5-5	0.5-1	0-0	0	0	0	0	0
East Carolina (9-14-19)	3-0-3	0-0	0-0	1-0	1	0	0	0
at Memphis (9-26-19)	2-2-4	0-0	0-0	0	0	0	0	0
Air Force (10-5-19)	2-7-9	0-0	0-0	0	0	0	0	0
at Tulsa (10-12-19)	1-4-5	0-0	0-0	0	0	0	0	0
USF (10-19-19)	4-2-6	0-0	0-0	0	1	0	0	0
Tulane (10-26-19)	4-4-8	0-0	0-0	0	0	0	0	0
at UConn (11-1-19)	4-8-12	0.5-1	0-0	0	0	0	0	0
at Notre Dame (11-16-19)	0-1-1	0-0	0-0	0	1	0	0	0
SMU (11-23-19)	2-7-9	0-0	0-0	0	0	0	0	0
at Houston (11-30-19)	5-2-7	1-1	0-0	1-0	1	0	0	0
vs. Army (12-14-19)	2-7-9	0-0	0-0	0	0	0	0	0
vs. Kansas State (12-31-19)	2-1-3	0.5-1	0-0	0	0	0	0	0
BYU (9-7-20)	3-6-9	0-0	0-0	0	0	0	0	0
at Tulane (9-19-20)	6-0-6	0-0	0-0	0	1	0	0	0
at Air Force (10-3-20)	2-4-6	0-0	0-0	0	1	0	0	0
Temple (10-10-20)	5-2-7	0-0	0-0	0	0	0	0	0
at East Carolina (10-17-20)	3-5-8	0-0	0-0	0	3	0	0	0
Houston (10-24-20)	6-5-11	0.5-2	0-0	0	3	0	0	0
at SMU (10-31-20)	4-0-4	0-0	0-0	0	0	0	0	0
Memphis (11-28-20)	2-3-5	0-0	0-0	0	2	0	0	0
Tulsa (12-5-20)	3-2-5	0-0	0-0	0	0	0	0	0
at Army (12-12-20)	1-6-7	1-2	0-0	0	0	0	0	0

42 > CHAISEN BUCKNER

LINEBACKER | SO. | 6-1 | 222 | CHATSWORTH, GA.

• At Navy: Enters the fall third on the depth chart at MIKE linebacker ... put on 25 pounds in the offseason.

• 2020: Did not see any varsity action.

High School / Personal: A 2020 graduate of North Murray High School in Chatsworth, Ga., Buckner was a two-sport athlete who earned letters in basketball (4) and football (4) ... two-time (2018, '19) First-Team All-Region 6-AAA selection ... named to the 2019 Georgia Coaches Association All-State Team ... three-time (2017, '18, '19) Dalton Daily Citizen First-Team All-Area selection ... served as football team captain his junior and senior seasons ... led the football team to the 2019 region title and the state's Elite 8 with an 11-2 record



... led the basketball team to the 2019 region crown and the state's Sweet 16 with a 24-5 record ... salutatorian of his graduating class ... recipient of Math & Physical Science Awards, Citizenship Award and Georgia Certificate of Merit Award ... dual-enrollment student at Dalton State where he graduated with an Associates of Science Degree ... son of Mark and Angela Buckner ... majoring in robotics and control engineering ... outstanding student who carries a 3.69 grade-point average.



PLAYER PROFILES

95 > JACOB BUSIC

DEFENSIVE END | SO. | 6-4 | 250 | WESTMINSTER, MD.

- At Navy: Enters the fall as the starter at defensive end after an impressive spring.
- 2020: Did not see any varsity action.
- High School / Personal: A 2019 graduate of Westminster High School in Westminster, Md., Busic attended the Naval Academy Prep School during the 2019-20 academic year ... a four-sport standout who earned letters in basketball (2) and football (3) ... a three-time (2016, '17, '18) all-county football selection, who served as team captain his senior year ... led the football team to the 2017 Carroll County Athletic League Championship and an appearance in the Class 3A West final ... also served as captain of the basketball team his senior



year ... received 17 FBS and FCS offers, including Army, Navy, Connecticut, UMass and Western Michigan ... high school teammate of fellow Navy football sophomore Evan Warren ... son of Kenneth and Patricia Busic ... majoring in quantitative economics.

2 > CALEB CLEAR

CORNERBACK | SR. | 6-1 | 188 | MEMPHIS, TENN.

- At Navy: Enters the fall second on the depth chart at corner after starting there 3 games as a junior ... has earned one varsity letter.
- 2020: A starter in 3 of the 9 games in which he played, including 3 of the final 5 contests ... closed out the year with 9 tackles ... chipped in a tackle against Tulsa ... produced a career-high 3 tackles against Memphis ... recorded a solo tackle at SMU ... made his first-collegiate start in the Mids' loss to Houston where he made 2 solo stops ... turned in 2 tackles in the win at East Carolina.



- 2019: Saw action in 4 games, playing against Holy Cross, USF, UConn and Notre Dame ... record 2 tackles on the year.
- 2018: Did not see any varsity action.
- High School / Personal: A 2017 graduate of Cordova High School, Clear attended the Naval Academy Prep School during the 2017-18 academic year ... a three-year football letterwinner who twice lettered at Central High School before lettering his final year at Cordova ... also received an offer from Western Kentucky ... son of Michael and Angilean Clear ... majoring in quantitative economics.

CLEAR'S CAREER STATISTICS

Defense	Tkls	TFL-Yds	Sack-Yds	Int	PBU	FR	FF
2019	2	0-0	0-0	0	0	0	0
2020	9	0-0	0-0	0	0	0	0
TOTALS	11	0-0	0-0	0	0	0	0

	SEASON HIGHS	CAREER HIGHS
Tackles	3 vs. Memphis (11-28)	3 vs. Memphis (11-28-20)

GAME-BY-GAME

GAME-DI-GAME								
Game (Date)	U-A-TT	TFL-Yds	Sacks	Int	PBU	FF	FR	Blk
Holy Cross (8-31-19)	0-0-0	0-0	0-0	0	0	0	0	0
USF (10-19-19)	0-0-0	0-0	0-0	0	0	0	0	0
at UConn (11-1-19)	0-1-1	0-0	0-0	0	0	0	0	0
at Notre Dame (11-16-19)	1-0-1	0-0	0-0	0	0	0	0	0
BYU (9-7-20)	0-0-0	0-0	0-0	0	0	0	0	0
at Tulane (9-19-20)	0-0-0	0-0	0-0	0	0	0	0	0
Temple (10-10-20)	0-0-0	0-0	0-0	0	0	0	0	0
at East Carolina (10-17-20)	2-0-2	0-0	0-0	0	0	0	0	0
Houston (10-24-20)	2-0-2	0-0	0-0	0	0	0	0	0
at SMU (10-31-20)	1-0-1	0-0	0-0	0	0	0	0	0
Memphis (11-28-20)	0-3-3	0-0	0-0	0	0	0	0	0

Tulsa (12-5-20) 0-1-1 0-0 0-0 0 0 0 0 0 0 0 at Army (12-12-20) 0-0-0 0-0 0-0 0 0 0 0 0 0

77 > LUKE COLEMAN

CENTER | JR. | 6-4 | 294 | MEMPHIS, TENN.

- At Navy: Enters the fall third on the depth chart at center ... has earned one varsity letter.
- 2020: Played in 6 contests, making his first-collegiate appearance in the Mids' come-from-behind victory at Tulane ... member of the Mids' PAT/field goal squad.
- 2019: Did not see any varsity action.
- High School / Personal: A 2018 graduate of Briarcrest Christian School, Coleman attended the Naval Academy Prep School during the 2018-19 academic year ... a fivesport athlete who earned letters in baseball (1), bowling (1), football (3), track & field (1) and wrestling (2) ... named the team MVP in bowling his senior year and the wrestling MVP



in 2016 ... served on Student Council for two years ... brother, Duke Coleman, played football at Lane College ... son of Duke and Leslie Coleman ... majoring in political science.

60 > MATTIE CONLON

OFFENSIVE GUARD | SR. | 6-2 | 290 | BRONX, N.Y.

- · At Navy: Enters the fall third on the depth chart at left guard.
- 2020: Did not see any varsity action
- 2019: Did not see any varsity action.
- 2019: Did not see any varsity action.
- High School / Personal: A 2017 graduate of Fordham Preparatory School, Conlon attended the Naval Academy Prep School during the 2017-18 academic year ... a threesport athlete who earned letters in football (3) and track & field (3), while also playing club rugby (2) ... son of Derek Conlon and Karen Deane ... majoring in quantitative economics.



3 > MYCHAL COOPER

WIDE RECEIVER | SR. | 6-5 | 221 | SAN ANTONIO, TEXAS

- At Navy: Elected as one of four team captains by his teammates, which is one of the greatest honors a Navy student-athlete can receive ... was also selected Captain of the Captains by the other team captains of Navy's 33 varsity sports ... enters the fall as a starter at wide receiver ... has been a starter in 22 contests over his career, including each of the last 10 in which he has seen action (2 Fr // 12 So // 8 Jr) ... has earned three varsity letters ... averaging 19.3 yards per catch over his career, he is tied for the fifth-best average in school history.
- 2020: A starter in each of the 8 games in which he played ...
 Navy's leading receiver, he caught 12 passes for 199 yards

(16.6 yds / catch, 24.9 yds / gm) ... missed the Memphis and Tulsa contests ... caught a career-best 4 passes for 53 yards and a 14-yard touchdown from Tyger Goslin at SMU ... caught a season-long 41-yard pass to set up Navy's 6-yard TD run by Dalen Morris against Houston ... also had an 11-yard reception to finish the game with 52 yards ... caught a 12-yard pass in the win over Temple ... caught a single pass for 9 yards at Air Force ... paced the Mids in the receiving game against Tulane where he pulled in 3 catches for 71 yards, including a 32-yard touchdown that was followed by a 2-point conversion between Dalen Morris and Devin Mathews to tie the game early in the fourth quarter ... it was his first TD



PLAYER PROFILES

catch of the year and the fourth of his career.

- 2019: A starter in the 12 games in which he played ... finished the year as Navy's leading receiver, catching 18 passes for 380 yards and a pair of touchdowns ... caught 3 passes for 25 yards in the Mids' win over Kansas State in the Liberty Bowl ... helped Navy's offense amass 540 yards on a season-best 88 plays in its win over SMU ... caught 3 passes for 41 yards against the Mustangs ... caught 3 passes for 73 yards, including a 43-yard touchdown pass from Perry Olsen at Notre Dame ... part of an offense that amassed a season-high 573 yards of total offense, including 408 yards on the ground en route to scoring a season-best 56 points in the win at UConn ... caught a career-long 58-yard pass for a touchdown, his first of the year, against the Huskies ... caught 1 pass for a 37-yard gain against Tulane ... carried the ball once on a reverse for a gain of 10 yards against USF ... made a career-best 3 catches for a personal-high 90 yards against Air Force ... made 1 catch for an 8-yard gain at Memphis ... carried the ball once for a gain of 11 yards against East Carolina in the AAC opener ... caught a pair of passes for 48 yards, including a 48-yard target against Holy Cross in the season opener.
- 2018: Saw action in every game as a rookie, including making his collegiate debut at Hawai'i ... caught 5 passes on the year for 96 yards and a touchdown ... ran a reverse for a gain of 2 yards at Tulane ... caught a career-long 34-yard pass against Notre Dame ... earned his first-collegiate start against Houston ... caught a 5-yard pass against the Cougars, while carrying the ball for the first time in his career for a 3-yard gain ... earned his first collegiate start in the Mids' loss at Air Force where he caught a then career-long 27-yard pass from Malcolm Perry ... scored a 25-yard touchdown on just his second career reception and only reception in the SMU game ... caught his first-career pass in the win over Lehigh for a gain of 5 yards.
- High School / Personal: A 2017 graduate of Taft High School, Cooper attended the Naval Academy Prep School during the 2017-18 academic year ... a two-sport athlete who earned letters in football (3) and track & field (2) ... a two-time all-county and all-district football selection, who served as team captain his senior year ... also received offers from Army, Air Force, Nevada and New Mexico ... son of Jon Arnold and Anquionett Arnold-Holiday ... majoring in mathematics with economics.

COOPER'S CAREER STATS

Rushing	Att	Yds	Avg	TD	Long	100-Yd	
2018	3	0	0.0	0	3	0	
2019	3	28	9.3	0	11	0	
2020	0	0	0.0	0	0	0	
TOTALS	6	28	4.7	0	11	0	
Receiving	Rec	Yds	Avg	TD	Long	100-Yd	
0040							
2018	5	96	19.2	1	34	0	
2018	5 18	96 380	19.2 21.1	<u>1</u> 2	34 58	0	

58

SEASON HIGHS	CAREER HIGHS
	1 (6x; last vs. USF, 10-19-19)
	11 vs. East Carolina (9-14-19)
	11 vs. East Carolina (9-14-19)
4 at SMU (10-31)	4 at SMU (10-31-20)
71 at Tulane (9-19)	90 vs. Air Force (10-5-19)
1 at SMU (10-31)	1 (4x; last at SMU, 10-31-20)
41 vs. Houston (10-24)	58 at UConn (11-1-19)
	4 at SMU (10-31) 71 at Tulane (9-19) 1 at SMU (10-31)

19.3

675

GAME-BY-GAME		Rus	hing			Receiving			
Game (Date)	Att	Yds	TD	Avg	Att	Yds	TD	Avg	
at Hawai'i (9-1-18)	0	0	0	0.0	0	0	0	0.0	
Memphis (9-8-18)	0	0	0	0.0	0	0	0	0.0	
Lehigh (9-15-18)	0	0	0	0.0	1	5	0	5.0	
at SMU (9-22-18)	0	0	0	0.0	1	25	1	25.0	
at Air Force (10-6-18)	0	0	0	0.0	1	27	0	27.0	
Temple (10-13-18)	0	0	0	0.0	0	0	0	0.0	
Houston (10-20-18)	1	3	0	3.0	1	5	0	5.0	
vs. Notre Dame (10-27-18)	0	0	0	0.0	1	34	0	34.0	
at Cincinnati (11-3-18)	0	0	0	0.0	0	0	0	0.0	
at UCF (11-10-18)	0	0	0	0.0	0	0	0	0.0	
Tulsa (11-17-18)	0	0	0	0.0	0	0	0	0.0	
at Tulane (11-24-18)	1	2	0	2.0	0	0	0	0.0	

vs. Army (12-8-18)	1	(5)	0	(5.0)	0	0	0	0.0
Holy Cross (8-31-19)	0	0	0	0.0	2	48	0	24.0
East Carolina (9-14-19)	1	11	0	11.0	0	0	0	0.0
at Memphis (9-26-19)	0	0	0	0.0	1	8	0	8.0
Air Force (10-5-19)	1	7	0	7.0	3	90	0	30.0
at Tulsa (10-12-19)	0	0	0	0.0	1	0	0	0.0
USF (10-19-19)	1	10	0	10.0	0	0	0	0.0
Tulane (10-26-19)	0	0	0	0.0	1	37	0	37.0
at UConn (11-1-19)	0	0	0	0.0	1	58	1	58.0
at Notre Dame (11-16-19)	0	0	0	0.0	3	73	1	24.3
SMU (11-23-19)	0	0	0	0.0	3	41	0	13.7
vs. Army (12-14-19)	0	0	0	0.0	0	0	0	0.0
vs. Kansas State (12-31-19)	0	0	0	0.0	3	25	0	8.3
BYU (9-7-20)	0	0	0	0.0	0	0	0	0.0
at Tulane (9-19-20)	0	0	0	0.0	3	71	1	23.7
at Air Force (10-3-20)	0	0	0	0.0	1	9	0	9.0
Temple (10-10-20)	0	0	0	0.0	1	12	0	12.0
at East Carolina (10-17-20)	0	0	0	0.0	1	2	0	2.0
Houston (10-24-20)	0	0	0	0.0	2	52	0	26.0
at SMU (10-31-20)	0	0	0	0.0	4	53	1	13.3
at Army (12-12-20)	0	0	0	0.0	0	0	0	0.0

74 > JAKE COSSAVELLA

OFFENSIVE TACKLE | JR. | 6-4 | 258 | ORANGE, CALIF.

- At Navy: Enters the fall listed as the starter at left tackle.
- 2020: Did not see any varsity action.
- 2019: Did not see any varsity action.
- High School / Personal: A 2019 graduate of Orange Lutheran High School, Cossavella was a three-year football letterwinner ... garnered First-Team All-Trinity League and All-County honors ... also received offers from Army and San Diego, as well as a preferred walk-on at Stanford ... son of Peter and Holli Cossavella ... majoring in general engineering.



97 > CLAY CROMWELL NOSE GUARD | SO. | 6-3 | 292 | OXFORD, MISS.

 At Navy: Enters the fall battling Alefosio Saipaia for second on the depth chart at nose guard ... put on 42 pounds in the offseason

- 2020: Did not see any varsity action.
- High School / Personal: A 2020 graduate of Oxford High School in Oxford, Miss., Cromwell was a two-sport athlete who earned letters in football (4) and track & field (2) ... earned 2019 First-Team All-Region honors as a tight end ... led the football team to the 2019 Mississippi Class 6A State Championship ... won the 2017 Region 1 Class 6A 300-meter hurdles and the 2018 Region 1 Class 6A 110-meter hurdles ... served as captain of the track & field team his junior and



senior years ... member of the National Honor Society ... did not miss a day of class in high school ... high school teammate of fellow Navy football sophomore John Meagher ... has been family friends with Patrick Skalniak, a junior at the Naval Academy and member of the Navy lacrosse team, since the two were toddlers living in Oxford ... father, Doug, served 34 years in the Marine Corps before retiring at the rank of Colonel in 2013 ... father attended Wittenberg where he was a member of the football team (1980-81) ... uncle, David Henley, is a graduate of Southern Illinois where he played baseball (1985-89) ... son of Doug and Mylene Cromwell ... majoring in English.

TOTALS

PLAYER PROFILES

33 > AJANI CUEVAS-GILLIS

STRIKER | SO. | 6-0 | 201 | ASHBURN, VA.

- At Navy: Enters the fall second on the depth chart at striker ... put on 31 pounds in the offseason ... has earned one varsity letter.
- 2020: A member of the Mids' kickoff squad, he made appearances in each of the last 7 contests ... turned in 3 tackles on the year ... chipped in a tackle at SMU ... made a solo tackle at East Carolina ... made his first-collegiate appearance in the Mids' win over Temple where he made a special teams stop.
- High School / Personal: A 2019 graduate of Stone Bridge High School in Ashburn, Va., Cuevas-Gillas attended the Naval Academy Prep School during the 2019-20 academic





CUEVAS-GILLIS' CAREER STATISTICS

Defense	Tkls	TFL-Yds	Sack-Yds	Int	PBU	FR	FF
2020	3	0-0	0-0	0	0	0	0
TOTALS	3	0-0	0-0	0	0	0	0

	SEASON HIGHS	CAREER HIGHS
Tackles	1 (3x; last at SMU, 10-31)	1 (3x; last at SMU, 10-31-20)

GAME-BY-GAME

Game (Date)	U-A-TT	TFL-Yds	Sacks	Int	PBU	FF	FR	Blk
Temple (10-10-20)	1-0-1	0-0	0-0	0	0	0	0	0
at East Carolina (10-17-20)	1-0-1	0-0	0-0	0	0	0	0	0
Houston (10-24-20)	0-0-0	0-0	0-0	0	0	0	0	0
at SMU (10-31-20)	1-0-1	0-0	0-0	0	0	0	0	0
Memphis (11-28-20)	0-0-0	0-0	0-0	0	0	0	0	0
Tulsa (12-5-20)	0-0-0	0-0	0-0	0	0	0	0	0
at Army (12-12-20)	0-0-0	0-0	0-0	0	0	0	0	0

47 > DANIEL DAVIES

PUNTER | JR. | 5-10 | 179 | RICHARDSON, TEXAS

- 2020: Enters the fall as the starting holder and will be involved in the competition to be the starting punter ... has earned one varsity letter.
- 2020: Punted a season-high tying 8 times against Army where he averaged 37.2 yards, had a long punt of 50 yards and placed 1 punt inside the 20 ... served solely as Navy's holder against Tulsa, therefore he was not credited with a game played ... punted 3 times against Memphis for a 29.3 average that included the shortest punt of his career (13 yards) ... averaged 41.8 yards on 4 punts at SMU ... punted 4 times against Houston, averaging 34.8 yards per punt with a long of 45 ... averaged just 29.6 yards on his 5 punts at



East Carolina ... his long of the day was 37, however, he placed 2 of his 5 punts inside the 20 ... his lone punt against Temple on Navy's first drive of the second half was a 45-yarder ... punted 5 times at Air Force and averaged 42.8 yards ... placed 2 inside of the 20 and had a long punt of 49 yards ... averaged 41.1 yards among his 7 punts at Tulane, placing 2 inside of the 20 ... his 2 punts in the second half went for 49 and a career-long 63 yards ... both improved upon his previous long of 46 against BYU in what his first-collegiate punt ... made his collegiate debut in the opener against BYU where he averaged 34.9 yards on

- 7 punts \dots his first-career punt (46 yds) was his long of the game, while he placed 1 of his 7 punts inside the 20.
- 2019: Did not see any varsity action.
- High School / Personal: A 2018 graduate of J.J. Pearce High School, Davies attended the Naval Academy Prep School during the 2018-19 academic year ... a three-sport athlete who earned letters in football (3), golf (1) and soccer (1) ... a three-time Academic All-State (Texas) selection in football ... earned First-Team All-District honors as a senior and second-team recognition as a junior ... named the 2017 City Special Teams MVP ... served as captain of the football team his senior year ... led the football team to the 10-6A Bi-District title in 2017 ... member of the J.J. Pearce HS golf team that won the 2017 10-6A District Championship, as well as the City Championship ... also garnered Academic All-State honors in soccer (2016) and golf (2017) ... member of the National Honor Society ... participated in choir and theater ... brother, Ricky, played soccer at the Coast Guard Academy ('16) and brother, Eric, played soccer at Saint Louis University ('19) ... son of Michael and Carol Davies ... majoring in quantitative economics.

DAVIES' CAREER STATISTICS

Punting	No	Yds	Avg	Long	TB	FC	I-20	50+	Blk
2019			DID NOT	SEE AN'	Y ACTION	J			
2020	44	1631	37.1	63	2	17	9	2	0
TOTALS	44	1631	37.1	63	2	17	9	2	0

GAME-BY-GAME

Game (Date)	Punts	Yds	Avg	Long	TB	FC	I-20	50+	Blk
BYU (9-7-20)	7	244	34.9	46	0	3	1	0	0
at Tulane (9-19-20)	7	288	41.1	63	1	2	2	1	0
at Air Force (10-3-20)	5	214	42.8	49	0	3	2	0	0
Temple (10-10-20)	1	45	45.0	45	0	1	0	0	0
at East Carolina (10-17-20)) 5	148	29.6	37	0	3	2	0	0
Houston (10-24-20)	4	139	34.8	45	0	3	0	0	0
at SMU (10-31-20)	4	167	41.8	47	1	0	1	0	0
Memphis (11-28-20)	3	88	29.3	41	0	0	0	0	0
at Army (12-12-20)	8	298	37.2	50	0	2	1	1	0

54 > DIEGO FAGOT

LINEBACKER | SR. | 6-3 | 240 | FORT LAUDERDALE, FLA.

2020 SECOND-TEAM ALL-AAC
2020 SECOND-TEAM ALL-AAC (PHIL STEELE)
2020 PRESEASON THIRD-TEAM ALL-AMERICAN (PHIL STEELE)
2020 CHUCK BEDNARIK WATCH LIST
2020 BRONKO NAGURSKI
2019 FIRST-TEAM ALL-AAC
2019 LIBERTY BOWL DEFENSIVE PLAYER OF THE GAME (NAVY)



- At Navy: Elected as one of four team captains by his teammates, which is one of the greatest honors a Navy
- student-athlete can receive ... enters the fall listed as the starter at MIKE linebacker ... has started 23 of the last 24 games dating back to 2018 (1 Fr # 13 So # 9 Jr) ... has earned three varsity letters.
- 2020: A starter in each of the 9 contests in which he played, Fagot garnered 2020 Second-Team All-AAC honors ... also named to Phil Steele's All-AAC Second Team ... finished the year as Navy's leader in tackles (39-33=72), tackles for a loss (11-43 yds) and sacks (3-24 yds) ... also has 2 pass breakups, a forced fumble and a fumble recovery ... recorded 5 tackles, including a tackle for a loss at Army ... turned in 6 tackles, including a tackle for a loss against Tulsa ... forced his first fumble of the year (fourth of his career) and recovered the fumble, the first of his career ... paced the team with 8 tackles againist Memphis, including a half a tackle for a loss ... recorded 3 solo stops at SMU ... produced 10 tackles, a team-best 2 tackles for a loss and a sack against Houston ... returned to the lineup at East Carolina where he led Navy with 12 tackles, including 2 tackles for a loss (11 yds) and a sack (9 yds) ... sat out the Temple game due to injury ... turned in 6 tackles, including a half a tackle for a loss at Air Force ... garnered American Athletic Conference Defensive Player





PLAYER PROFILES

of the Week recognition after having helped spark a defensive effort that saw the Mids hold Tulane scoreless in the second half and to just 82 yards of total offense over the final 30 minutes of a 27-24 victory ... produced 9 tackles, including a sack and 2 tackles for a loss, and broke up 2 passes ... led Navy with a career-high 13 tackles, including a pair of tackles for a loss of 11 yards in the Mids' opener against BYU.

- 2019: A starter in all 13 contests, he was Navy's leading tackler with 100 (52-48) ... was second on the team in tackles for loss (12) and sacks (5.5) ... also forced 2 fumbles, broke up 2 passes and had an interception \dots garnered 2019 First-Team All-AAC honors ... recorded a tackle for loss in 10 of the Mids' 13 contests ... named Navy's Liberty Bowl Defensive Player of the Game after pacing the team with 7 tackles, 2 tackles for loss and 2 sacks in its win over Kansas State in the Liberty Bowl ... also forced a Kansas State fumble ... pitched in 8 tackles, including 1.5 tackles for loss and a sack in the win over Army ... Navy's defense held Army scoreless for the final 45:27 of the game ... after allowing the Black Knights 73 yards of total offense in the opening quarter, Army mustered just 75 yards over the final three guarters ... the defense held the nation's No. 2-ranked rushing offense (311.7 yd/gm) to a season-low 123 yards on the ground ... tallied 6 tackles at Houston ... paced the Mids with 10 tackles, including a tackle for loss against SMU ... along with Jacob Springer, led the team with 10 tackles at Notre Dame, including a tackle for loss ... contributed 9 tackles and a half a tackle for loss at UConn ... turned in 8 tackles, including a sack for a loss of 12 yards against Tulane ... intercepted his first career pass and returned it 17 yards for a touchdown, Navy's first pic 6 since 2016 when Justin Norton returned an INT for 26 yards and a TD against SMU ... posted a team-high 10 tackles and broke up a pass in the win against USF ... part of a defensive squad that held USF to just 3 points, the fewest points by an FBS opponent since Navy defeated Army, 17-3, in 2009 ... recorded 3 tackles, including a half a sack at Tulsa ... along with senior captain Paul Carothers, led Navy with 12 tackles in the win over Air Force ... also broke up a pass, had 2 quarterback hurries and posted 1.5 tackles for loss ... recorded 3 tackles, including 2 for a loss of 9 yards at Memphis ... also posted a sack, the first of his career, for a loss of 3 yards ... forced a Brady White fumble that was recovered by Memphis ... turned in 5 tackles, including a tackle for loss in the AAC opener against East Carolina ... paced the Mids with 9 tackles, including 7 solo stops, against Holy Cross in the opener.
- 2018: Saw action in every game, including earning his first collegiate start in the Army-Navy Game ... finished his rookie campaign with 16 tackles, including 1.5 tackles for loss and forced a fumble ... turned in a pair of tackles against Army ... recorded a tackle for loss at Tulane ... turned in 4 tackles against Tulsa ... produced 4 tackles at UCF, including a half a tackle for loss ... also forced a fumble, the first of his career ... pitched in a tackle against Notre Dame ... turned in the first multi-tackle game of his career with 2 tackles at Air Force ... posted a solo stop in the Lehigh win, while also returning his first-career kick 4 yards ... recorded a tackle against the Rainbow Warriors.
- High School / Personal: Fagot, who was home-schooled, attended the Naval Academy Prep School during the 2017-18 academic year ... a three-sport athlete at Calvary Christian Academy who earned letters in baseball (2), football (4) and track & field (3) ... three-time All-State (Fla.) and all-county football selection ... named the Broward-Dade County Male Athlete of the Year in both football and track & field his senior year ... also served as captain of the football team ... a two-time All-State and all-county track & field selection ... won back-to-back Class 2A Florida state titles (2016, '17) in the shot put ... also received offers from Army, Central Michigan and Appalachian State ... one of seven children ... brother, David, played basketball at Covenant College (2012-15) ... cousin, John McCarron, played hockey at Cornell (2012-15) ... son of Dean and Annmarie Fagot ... majoring in English.

FAGOT'S CAREER STATISTICS

Defense	Tkls	TFL-Yds	Sack-Yds	Int	PBU	FR	FF
2018	16	1.5-2	0-0	0	0	0	1
2019	100	12-42	5.5-29	1-17	2	0	2
2020	72	11-43	3-24	0	2	1	1
TOTALS	188	24.5-87	8.5-53	1-17	4	1	4

	SEASON HIGHS	CAREER HIGHS
Tackles	13 vs. BYU (9-7)	13 vs. BYU (9-7-20)
TFL	2 (4x; last vs. Houston, 10-24)	2 (6x; last vs. Houston, 10-24-20)
Sacks	1 (3x; last vs. Houston, 10-24)	2 vs. Kansas State (12-31-19)
INT		1 vs. Tulane, 17yd TD (10-26-19)
PBU	2 at Tulane (9-19)	2 at Tulane (9-19-20)
FF	1 vs. Tulsa (12-5)	1 (4x; last vs. Tulsa, 12-5-20)
FR	1 vs. Tulsa (12-5)	1 vs. Tulsa (12-5-20)

GAME-BY-GAME								
Game (Date)	U-A-TT	TFL-Yds	Sacks	Int	PBU	FF	FR	Blk
at Hawai'i (9-1-18)	1-0-1	0-0	0-0	0	0	0	0	0
Memphis (9-8-18)	0-0-0	0-0	0-0	0	0	0	0	0
Lehigh (9-15-18)	1-0-1	0-0	0-0	0	0	0	0	0
at SMU (9-22-18)	0-0-0	0-0	0-0	0	0	0	0	0
at Air Force (10-6-18)	1-1-2	0-0	0-0	0	0	0	0	0
Temple (10-13-18)	0-0-0	0-0	0-0	0	0	0	0	0
Houston (10-20-18)	0-0-0	0-0	0-0	0	0	0	0	0
vs. Notre Dame (10-27-18)	0-1-1	0-0	0-0	0	0	0	0	0
at Cincinnati (11-3-18)	0-1-1	0-0	0-0	0	0	0	0	0
at UCF (11-10-18)	1-3-4	0.5-1	0-0	0	0	1	0	0
Tulsa (11-17-18)	1-3-4	0-0	0-0	0	0	0	0	0
at Tulane (11-24-18)	1-0-1	1-1	0-0	0	0	0	0	0
vs. Army (12-8-18)	2-0-2	0-0	0-0	0	0	0	0	0
Holy Cross (8-31-19)	7-2-9	0-0	0-0	0	0	0	0	0
East Carolina (9-14-19)	2-3-5	1-1	0-0	0	0	0	0	0
at Memphis (9-26-19)	3-0-3	2-9	1-3	0	0	1	0	0
Air Force (10-5-19)	1-11-12	1.5-2	0-0	0	1	0	0	0
at Tulsa (10-12-19)	1-2-3	0.5-4	0.5-4	0	0	0	0	0
USF (10-19-19)	5-5-10	0-0	0-0	0	1	0	0	0
Tulane (10-26-19)	4-4-8	1-12	1-12	1*	0	0	0	0
at UConn (11-1-19)	3-6-9	0.5-0	0-0	0	0	0	0	0
at Notre Dame (11-16-19)	7-3-10	1-3	0-0	0	0	0	0	0
SMU (11-23-19)	6-4-10	1-1	0-0	0	0	0	0	0
at Houston (11-30-19)	4-2-6	0-0	0-0	0	0	0	0	0
vs. Army (12-14-19)	2-6-8	1.5-7	1-7	0	0	0	0	0
vs. Kansas State (12-31-19)	7-0-7	2-3	2-3	0	0	1	0	0
* returned for a 17-yard TD								
BYU (9-7-20)	5-8-13	1-11	0-0	0	0	0	0	0
at Tulane (9-19-20)	6-3-9	2-13	1-12	0	2	0	0	0
at Air Force (10-3-20)	4-2-6	0.5-1	0-0	0	0	0	0	0
at East Carolina (10-17-20)	5-7-12	2-11	1-9	0	0	0	0	0
Houston (10-24-20)	5-5-10	2-4	1-3	0	0	0	0	0
at SMU (10-31-20)	3-0-3	0-0	0-0	0	0	0	0	0
Memphis (11-28-20)	4-4-8	0.5-1	0-0	0	0	0	0	0
Tulsa (12-5-20)	5-1-6	1-1	0-0	0	0	1	1	0
at Army (12-12-20)	2-3-5	1-1	0-0	0	0	0	0	0

39 > BEN FEE

PUNTER | SR. | 5-10 | 231 | COMMERCE TOWNSHIP, MICH.

- At Navy: Enters the fall as the starting punter and kickoff specialis, as well as the backup holder ... has earned two varsity letters.
- 2020: Served as Navy's kickoff specialist, averaging 53.1 yards per kick among his 33 kicks over the course of the season ... his lone kickoff in the Army contest (game-opening kick), was a 40-yarder ... handled the punting duties against Tulsa where he booted 8 punts for an average of 32.4 yards and featured a career-long 44-yarder ... also averaged 47.0 yards on a pair of kickoffs against the Golden Hurricane ... called in to relieve punter Daniel Davies in the Memphis contest where he sent his first-career punt 42 yards ...



- averaged 47.5 yards on a pair of kicks against the Tigers ... owned a 47.8 average on 6 kicks at SMU ... averaged 48.3 yards on 3 kicks against Houston ... owned a 48.0 average on 5 kicks at East Carolina ... saw his most action of the season against Temple where he averaged 62.3 yards on 6 kicks ... posted a 65.0 average on a pair of kicks at Air Force ... averaged 55.0 yards on 4 kicks at Tulane ... averaged 63.0 yards on a pair of kicks in the opener against BYU.
- 2019: Appeared in 5 games, including making his collegiate debut in the Mids' seasonopening win over Holy Cross ... his lone kick against Army went for 39 yards and was







PLAYER PROFILES

nearly recovered by the Mids ... owned a 51.9 average on 9 kicks at UConn ... handled the kickoff duties against Tulane where he averaged 60.1 yards on 7 kicks ... assumed the kickoff duties for the USF game, where he averaged 57.8 yards among his 6 kicks ... his first-career kickoff went for 60 yards against Holy Cross.

- 2018: Did not see any varsity action.
- High School / Personal: A 2018 graduate of St. Mary's Preparatory, Fee was a two-sport athlete who earned letters in football (3) and boardercross / snowboard cross (4) ... a twotime First-Team All-State (Mich.) selection in football ... member of his football team that won back-to-back state titles in 2016 and '17 ... holds two records for field goals in Michigan state finals history ... booted a 49-yard field goal, the longest in state finals history, in St. Mary's Prep's 29-28 win against Muskegon in the 2016 Division 3 thriller ... also tied the record with three field goals in the game (32, 35 & 49) ... a four-time First-Team All-State selection in boardercross ... placed second at the state championship in boardercross... also received offers from Bowling Green, Dayton and Lehigh ... son of Gregory and Michelle Fee ... majoring in quantitative economics, he carries a 3.43 grade-point average.

FEE'S CAREER STATS

Kickoffs	KO	Yds	Avg	TB	OB	
2018	D	ID NOT S	EE ANY AC	TION		
2019	24	1334	55.6	3	2	
2020	33	1751	53.1	10	1	
TOTALS	57	3085	54.1	13	3	

Punting	No	Yds	Avg	Long	TB	FC	I-20	50+	Blk	
2018			DID NOT	SEE AN'	Y ACTION	J				
2019	0	0	0.0	0	0	0	0	0	0	
2020	9	301	33.4	44	0	4	0	0	0	
TOTALS	9	301	33.4	44	0	4	0	0	0	

GAME-BY-GAME (KICKOFFS)

	,								
Game (Date)	XP-A	FG-A	Lg	Pts	KO	Yds	Avg	TB	OB
Holy Cross (8-31-19)	0-0	0-0	0	0	1	60	60.0	0	0
USF (10-19-19)	0-0	0-0	0	0	6	347	57.8	2	1
Tulane (10-26-19)	0-0	0-0	0	0	7	421	60.1	1	0
at UConn (11-1-19)	0-0	0-0	0	0	9	467	51.9	0	1
vs. Army (12-14-19)	0-0	0-0	0	0	1	39	39.0	0	0
BYU (9-7-20)	0-0	0-0	0	0	2	126	63.0	0	0
at Tulane (9-19-20)	0-0	0-0	0	0	4	220	55.0	3	0
at Air Force (10-3-20)	0-0	0-0	0	0	2	130	65.0	2	0
Temple (10-10-20)	0-0	0-0	0	0	6	374	62.3	3	0
at East Carolina (10-17-20)	0-0	0-0	0	0	5	240	48.0	0	0
Houston (10-24-20)	0-0	0-0	0	0	3	145	48.3	0	0
at SMU (10-31-20)	0-0	0-0	0	0	6	287	47.8	1	1
Memphis (11-28-20)	0-0	0-0	0	0	2	95	47.5	0	0
Tulsa (12-5-20)	0-0	0-0	0	0	2	94	47.0	1	0
at Army (12-12-20)	0-0	0-0	0	0	1	40	40.0	0	0

GAME-BY-GAME (PUNTING)

Game (Date)	Punts	Yds	Avg	Long	TB	FC	I-20	50+	Blk
Memphis (11-28-20)	1	42	42.0	42	0	1	0	0	0
Tulsa (12-5-20)	8	859	32.4	44	0	3	0	0	0

71 > TAUSILI FIATOA

DEFENSIVE END | SO. | 6-3 | 241 | LAIE, HAWAI'I

- At Navy: Enters the fall third on the depth chart at defensive end ... put on 11 pounds in the offseason.
- 2020: Did not see any varsity action.
- High School / Personal: A 2019 graduate of Kahuku High and Intermediate School in Kahuku, Hawai'i, Fiatoa attended the Naval Academy Prep School during the 2019-20 academic year ... attended Orem High School in Orem, Utah his first three years where he earned one letter in football before transferring to Kahuku High his senior year where he earned one letter ... named Second-Team All-Region his junior year ... garnered First-Team All-State (Hawai'i) honors his senior year ... led the Orem High team to the 2017 Utah



High School Athletic Association State 4A Championship with a 27-0 win over Mountain Crest ... rated the #14 overall player coming out of Hawai'i ... also received offers from BYU, Fresno State, Oregon State and Utah State ... originally committed to BYU ... offered a scholarship by Oregon State when he was an eighth-grader ... mother, Tehani (Miyashiro), attended the University of Hawai'i where she played volleyball ... hails from the same hometown as head coach Ken Niumatalolo ... son of Kaipo and Tehani Fiatoa ... majoring in quantitative economics.

66 > KIP FRANKLAND

OFFENSIVE TACKLE | JR. | 6-1 | 280 | GERMANTOWN, TENN.

- At Navy: Enters the fall listed as the starter at right tackle ... originally came to Navy as a center ... has the versatility and footwork to play both positions ... has earned one varsity
- 2020: A starter in 3 of the 9 games in which he played, he was also a member of the Mids' punt team ... earned starting nods at tackle in each of the last 3 contests ... for the season, Navy averaged 275.0 yards of total offense, 177.6 yards on the ground and 97.4

yards through the air ... made his collegiate debut in the Mids' opener against BYU ... made his first-collegiate start in the Mids' home contest against Memphis ... also credited with a tackle against the Tigers on special teams ... assisted on a tackle against Houston.



• High School / Personal: A 2019 graduate of Houston High School, Frankland was a three-sport athlete who earned letters in football (4), lacrosse (1) and wrestling (2) ... served as captain of the football team his junior and senior years ... a three-time All-Metro and All-Conference football selection ... earned All-State (Tenn.) honors his senior year ... son of

Kerry and Golda Frankland ... majoring in quantitative economics.

11 > EAVAN GIBBONS

BANDIT | SO. | 5-10 | 191 | SAN DIEGO, CALIF.

- At Navy: Enters the fall third on the depth chart at the bandit position.
- 2020: Did not see any varsity action.
- High School / Personal: A 2020 graduate of St. Augustine High School in San Diego, Calif., Gibbons was a two-sport athlete who earned letters in football (3) and lacrosse (4) ... two-time (2018, '19) First-Team All-Western League football selection ... garnered Second-Team All-CIF recognition in football his senior year ... led the football team to the D-I CIF Championship in 2018 and the Western League title in 2019 ... named to the 2019 named a 2019 High School Academic All-American in lacrosse ... recipient of St. Augustine's







PLAYER PROFILES

Athletic Gold Medal for both football and lacrosse ... father, Andrew, is a 1993 graduate of the Naval Academy and a Captain in the United States Navy ... son of Capt. Andrew and Kim Gibbons ... majoring in ocean engineering ... carries a 3.69 grade-point average.

83 > MARCELL GLEATON

WIDE RECEIVER | SR. | 6-3 | 219 | ELLENWOOD, GA.

- At Navy: Enters the fall second on the depth chart at wide receiver ... has earned three varsity letters.
- 2020: A special teams standout (kickoff team) and among the rotation at the wide receiver position, he played in 9 games.
- 2019: A member of special teams, he appeared in all 13 games ... chipped in a solo stop against SMU, Army and Kansas State ... turned in a pair of tackles at UConn.
- 2018: Made his collegiate debut in the Mids' home opener against Memphis.
- High School / Personal: A 2017 graduate of Community Christian School, Gleaton attended the Naval Academy Prep

School during the 2017-18 academic year ... a three-sport athlete who earned letters in baseball, basketball and football ... member of Community Christian teams that won the 2016 state crown in football and the 2017 baseball state championship ... cousin, Eric Smith, played defensive tackle at Virginia and currently plays offensive tackle for the Dallas Cowboys ... son of Santonio and Micell Gleaton ... majoring in English.



16 > JAMAL GLENN

CORNERBACK | SR. | 5-11 | 181 | LAUREL, MD.

- At Navy: Enters the fall listed as a starter at corner after starting 2 games there as a junior ... has earned one varsity letter.
- 2020: A starter in 2 of the 10 games in which he played, he was also a member of multiple special teams units (punt, punt return, kickoff) ... closed out the season with 14 tackles. a pass breakup and a forced fumble ... made a solo stop against Army ... turned in 4 tackles against Tulsa in what marked his second-career start ... made his first-collegiate start in the Mids' home game against Memphis where he recorded a career-high 5 tackles, forced a fumbel and broke up a pass ... produced a career-best 2 tackles at SMU ...



assisted on a tackle at East Carolina ... contributed a tackle, the first of his career, in the win over Temple ... made his collegiate debut in the Mids' opener against BYU.

- 2019: Did not see any varsity action.
- 2018: Did not see any varsity action.
- High School / Personal: A 2018 graduate of Maret School in Washington, D.C., Glenn was a two-sport athlete who earned letters in football and lacrosse ... a two-time all-conference football selection who was named Second-Team All-DC and Honorable Mention All-MET his senior year ... member of the Maret School football team that posted an 11-0 record and won the 2016 DCSAA Class A State Championship ... also received an offer from Army ... won the Junior Olympics in Tae Kwon Do when he was 10 years old ... son of Lavelle and Debora Glenn ... majoring in cyber operations.

GLENN'S CAREER STATISTICS

Defense	Tkls	TFL-Yds	Sack-Yds	Int	PBU	FR	FF	
2018			DID NOT SEE	ANY AC	TION			
2019			DID NOT SEE	ANY AC	TION			
2020	14	0-0	0-0	0	1	0	1	
TOTALS	14	0-0	0-0	0	1	0	1	

	SEASON HIGHS	CAREER HIGHS
Tackles	5 vs. Memphis (11-28)	5 vs. Memphis (11-28-20)
PBU	1 vs. Memphis (11-28)	1 vs. Memphis (11-28-20)
FF	1 vs. Memphis (11-28)	1 vs. Memphis (11-28-20)

GAME-BY-GAME

Game (Date)	U-A-TT	TFL-Yds	Sacks	Int F	PBU	FF	FR	Blk
BYU (9-7-20)	0-0-0	0-0	0-0	0	0	0	0	0
at Tulane (9-19-20)	0-0-0	0-0	0-0	0	0	0	0	0
at Air Force (10-3-20)	0-0-0	0-0	0-0	0	0	0	0	0
Temple (10-10-20)	1-0-1	0-0	0-0	0	0	0	0	0
at East Carolina (10-17-20)	0-1-1	0-0	0-0	0	0	0	0	0
Houston (10-24-20)	0-0-0	0-0	0-0	0	0	0	0	0
at SMU (10-31-20)	2-0-2	0-0	0-0	0	0	0	0	0
Memphis (11-28-20)	3-2-5	0-0	0-0	0	1	1	0	0
Tulsa (12-5-20)	1-3-4	0-0	0-0	0	0	0	0	0
at Army (12-12-20)	1-0-1	0-0	0-0	0	0	0	0	0

75 > SAM GLOVER

OFFENSIVE TACKLE | SO. | 6-3 | 265 | PICKERINGTON, OHIO

- At Navy: Enters the fall second on the depth chart at right tackle.
- 2020: Did not see any varsity action.
- High School / Personal: A 2019 graduate of Pickerington High School in Pickerington, Ohio, Glover attended the Naval Academy Prep School during the 2019-20 academic year ... a two-sport athlete who lettered in football (3) and also played basketball ... garnered First-Team All-Ohio Capital Conference (OCC) and Second-Team All-District honors as a junior ... served as football team captain his senior year ... earned Academic All-OCC honors in football as a senior ... a top-ranked chess player in the state of Ohio as a child ...



uncle, Kendall Glover, attended Air Force where he was a member of the lacrosse team .. son of Michael Glover and Annette Barlow ... majoring in operations research.

2 > TYGER GOSLIN

SLOT BACK | SR. | 5-11 | 191 | MOORPARK, CALIF.

- At Navy: Enters the fall second on the depth chart at slot back ... moved from quarterback to slot back during spring practice ... started 2 games at quarterback as a junior ... has earned one varsity letter.
- 2020: A starter in 2 of the 4 games in which he played ... on the year, he completed 15 of his 35 passes for 333 yards, 3 touchdowns and an interception ... carried the ball 24 times for 31 yards ... made his second-career start with his appearance against Memphis where he completed 3 of his 9 passes for 73 yards and carried the ball 5 times for 3 yards ... threw his first-career interception in the loss to the Tigers ... spelled Dalen Morris in the fourth quarter at SMU where he



completed 6 of his 10 passes for 123 yards and a pair of touchdowns, while also carrying the ball twice for 8 yards ... threw a 62-yard touchdown pass to Jamale Carothers, the second-longest scoring play this season behind his 73-yard pass to Myles Fells at Air Force ... paired up with Dalen Morris (116) to become the first QB duo to throw for 100 yards each since Zach Abey (111) and Garret Lewis (110) did it at Temple on Nov. 2, 2017 ... played nearly the entire second half of the East Carolina, spelling at injured Dalen Morris at the 10:03 mark in the third quarter ... carried the ball 7 times for 27 yards and helped engineer a pair of touchdown drives in the third quarter to lead the Mids to victory ... made his first-collegiate start in what was just his second-career appearance in Navy's loss to Air Force ... his is the third different QB to start for the Mids in their first three games ... it's the first

86

PLAYER PROFILES

time since 1992 that Navy has started three different QBs in the first three games of the season - Jim Kubiak (Virginia), Brian Ellis (Boston College), Jason Van Matre (Rutgers) ... completed 6 of his 15 passes for 137 yards and a TD ... lost 7 yards on 10 carries ... connected on a 33-yard pass to Ryan Mitchell in what was his first-collegiate pass ... threw his first-career touchdown pass on a 73-yard target to Myles Fells (14:50, 2Q).

- 2019: Made his collegiate debut in the Mids' season-opening victory over Holy Cross ... carried the ball 4 times.
- 2018: Did not see any varsity action.
- High School / Personal: A 2017 graduate of Moorpark High School, Goslin attended the Naval Academy Prep School during the 2017-18 academic year ... attended three different high schools (Westlake 2014, Chatsworth 2015 and 2016, Moorpark 2017), following his father who coached at Westlake and Chatsworth before the family moved to Moorpark prior to his senior year ... also received an offer from Air Force and took official visits to Washington State, UNLV and San Diego State ... high school teammate of Fresno State wide receiver Zane Pope ... his father, John, was an All-American defensive end at Fresno State and is a 25-plus year veteran of the Los Angeles Police Department ... Goslin's father also coached high school football for better than 20 years ... son of John and Stacey Goslin ... majoring in political science.

GOSLIN'S CAREER STATS

15

2020

TOTALS

Rushing	Att	Yds	Avg	TD	Long	100-Yd	200-Yd
2018			DID NOT	SEE ANY	/ ACTION		
2019	4	(2)	(0.5)	0	3	0	0
2020	24	31	1.3	0	10	0	0
TOTALS	28	29	1.0	0	13	0	0
Passing	Cmp	Att	Pct	Yds	Int	TD	
2018		[OID NOT SE	E ANY A	CTION		
2010	Λ	Λ	0.0	Λ	Λ	Λ	

333

429

42.9

35

	SEASON HIGHS	CAREER HIGHS
Carries	10 at Air Force (10-3)	10 at Air Force (10-3-20)
Rush Yds	27 at East Carolina (10-17)	27 at East Carolina (10-17-20)
Rush TDs		
Long Rush	10 at Air Force (10-3)	10 at Air Force (10-3-20)
Pass Comp	6 (2x; last at SMU, 10-31)	6 (2x; last at SMU, 10-31-20)
Pass Att	15 at Air Force (10-3)	15 at Air Force (10-3-20)
Pass Yds	137 at Air Force (10-3)	137 at Air Force (10-3-20)
Pass TDs	2 at SMU (10-31)	2 at SMU (10-31-20)
Long Pass	73 at Air Force (10-3)	73 at Air Force (10-3-20)

GAME-BY-GAME	Rushing						Pass	sing	
Game (Date)	Att	Yds	TD	Avg	Cmp	Att	Int	Yds	TD
Holy Cross (8-3-19)	4	(2)	0	(0.5)	0	0	0	0	0
at Air Force (10-3-20)	10	(7)	0	(0.7)	6	15	0	137	1
at East Carolina (10-17-20)	7	27	0	3.9	0	1	0	0	0
SMU (10-31-20)	2	8	0	4.0	6	10	0	123	2
Memphis (11-28-20)	5	3	0	0.6	3	9	1	73	0

10 > DRE GRACE

CORNERBACK | SO. | 6-0 | 178 | PORT ST. LUCIE, FLA.

- At Navy: Enters the fall second on the depth chart at corner ... put on 13 pounds in the offseason.
- 2020: Saw his first collegiate action in the Tulsa game, playing two plays.
- High School / Personal: A 2019 graduate of St. Lucie West Centennial High School in Port St. Lucie, Fla., Grace attended the Naval Academy Prep School during the 2019-20 academic year ... garnered Second-Team All-State (Fla.) honors as a senior ... also received an offer from Air Force ... both of his parents served in the Marine Corps ... son of Nahum and Stephani Grace ... majoring in mathematics with economics.



59 > WILL HARBOUR

LINEBACKER | SO. | 6-1 | 225 | FRISCO, TEXAS

- At Navy: Enters the fall second on the depth chart at MIKE linebacker ... was named the winner of the Admiral Mack Award at the end of spring practice, which is presented to the player that improved the most during the spring.
- 2020: Did not see any varsity action.
- High School / Personal: A 2020 graduate of Rick Reedy High School in Frisco, Texas, Harbour was a three-sport athlete who earned letters in baseball (1), football (4) and track & field (3) ... garnered Class 5A Second-Team All-State (Texas) recognition as a junior ... named the 2018 Dallas-Fort Worth Utility Player of the Year ... three-time (2017, '18, '19) All-District selection who was twice (2018, '19) named



the District 7-5A-II Defensive MVP ... selected as the 2017 Collin County Utility Player of the Year ... named the 2016 District 13-5A Defensive Newcomer of the Year ... served as football team captain his senior year ... led the football team to the 2018 District, Bi-District and Area titles ... also received offers from Air Force and Rice ... step-sister, Brooke Hartsock, is a 2018 graduate of Mercer where she was a member of the soccer team ... uncle, Paul Gunsallus, is a 1993 graduate of LSU where he was a four-year baseball letter winner (89, '91, '92, '93) ... volunteer for the Miracle League of Frisco which is a sports organization for special needs children ... son of Darren and Lauren Hartsock ... majoring in robotics and control engineering ... carries a 3.23 grade-point average.

37 > JAMES HARRIS II

FULLBACK | SR. | 6-0 | 230 | MOBILE, ALA.

- At Navy: Enters the fall listed second on the depth chart at fullback ... has earned two varsity letters
- 2020: Primarily a member of special teams (kickoff return), he played in all 10 games ... played a pivotal role as a blocker in the fullback position against Memphis.
- 2018: Appeared in 7 games, primarily as a member of special teams ... closed out the year with 9 carries for 25 yards ... carried the ball once at UConn for 3 yards ... gained 5 yards on a pair of carries against East Carolina in the AAC opener ... made his collegiate debut in the Mids' season-opening victory over Holy Cross ... carried the ball 6 times for 17 yards and featured a long run of 7 yards.



- 2018: Did not see any varsity action.
- High School / Personal: A 2018 graduate of Faith Academy, Harris II was a two-sport
 athlete who earned letters in football and track & field ... garnered All-Coastal and all-area
 honors in football his senior season ... served as captain of the football team his senior year
 and the track & field team as a junior and senior ... member of the 4x100 team that was a
 finalist at the 2017 state championship ... a member of the National Honor Society and the





PLAYER PROFILES

Spanish Honor Society ... served as a Ronald McDonald House volunteer in high school ... son of Elbert Powell and Kim White Harris ... majoring in cyber operations.

HARRIS' CAREER STATS

Rushing	Att	Yds	Avg	TD	Long	100-Yd	
2018	D	ID NOT S	EE ANY AC	CTION			
2019	9	25	2.8	0	7	0	
2020	0	0	0.0	0	0	0	
TOTALS	9	25	2.8	0	7	0	

Receiving	Rec	Yds	Avg	TD	Long	100-Yd	
2018	0	0	0.0	0	0	0	
2019	0	0	0.0	0	0	0	
2020	0	0	0.0	0	0	0	
TOTALS	0	0	0.0	0	0	0	

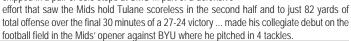
	SEASON HIGHS	CAREER HIGHS
Carries		6 vs. Holy Cross (8-31-19)
Rush Yds		17 vs. Holy Cross (8-31-19)
Long Rush		7 vs. Holy Cross (8-31-19)

GAME-BY-GAME		Rus	hing			Rece	iving	
Game (Date)	Att	Yds	TD	Avg	Att	Yds	TD	Avg
Holy Cross (8-31-19)	6	17	0	2.8	0	0	0	0.0
East Carolina (9-14-19)	2	5	0	2.5	0	0	0	0.0
at Memphis (9-26-19)	0	0	0	0.0	0	0	0	0.0
Air Force (10-5-19)	0	0	0	0.0	0	0	0	0.0
at Tulsa (10-12-19)	0	0	0	0.0	0	0	0	0.0
USF (10-19-19)	0	0	0	0.0	0	0	0	0.0
at UConn (11-1-19)	1	3	0	3.0	0	0	0	0.0
BYU (9-7-20)	0	0	0	0.0	0	0	0	0.0
at Tulane (9-19-20)	0	0	0	0.0	0	0	0	0.0
at Air Force (10-3-20)	0	0	0	0.0	0	0	0	0.0
Temple (10-10-20)	0	0	0	0.0	0	0	0	0.0
at East Carolina (10-17-20)	0	0	0	0.0	0	0	0	0.0
Houston (10-24-20)	0	0	0	0.0	0	0	0	0.0
at SMU (10-31-20)	0	0	0	0.0	0	0	0	0.0
Memphis (11-28-20)	0	0	0	0.0	0	0	0	0.0
Tulsa (12-5-20)	0	0	0	0.0	0	0	0	0.0
at Army (12-12-20)	0	0	0	0.0	0	0	0	0.0

57 > JOHNNY HODGES

LINEBACKER | JR. | 6-2 | 228 | DARNESTOWN, MD.

- At Navy: Enters the fall running even with Tama Tuitele for the starting job at WILL linebacker ... recruited by both the Navy football and lacrosse programs, elected to play lacrosse and not football as a freshman before switching to football as a sophomore ... put on 18 pounds in the offseason .. has earned 1 varsity letter.
- 2020: A starter in 1 of the 7 games in which he played ... finished the year with 13 tackles, including a tackle for a loss ... made his first-collegiate start in the Mids' season finale at Army where he produced 4 tackles, including his firstcareer tackle for a loss ... turned in 3 tackles against Tulsa ... chipped in a pair of solo stops at SMU ... part of a defensive



- 2019 (Lacrosse): Saw action in one game in a season cut short by the COVID-19 pandemic made his collegiate debut in the Mids' 19-3 win over Furman where he caused a turnover.
- High School / Personal: A 2019 graduate of Quince Orchard High School in Gaithersburg,

Md., Hodges was a three-sport athlete who earned letters in basketball (1), football (3) and lacrosse (4) ... a 2018 First-Team All-Met football player (inside linebacker) who helped lead Quince Orchard HS to the 2018 Maryland 4A State Championship at Navy-Marine Corps Memorial Stadium ... garnered Honorable Mention All-Met honors in lacrosse his junior year ... also considered Army (lacrosse / football) and Rice (football) ... cousin, Katie Slay, was an All-American volleyball player at Penn State ('14) ... son of Brian and Michele Hodges ... majoring in operations research.

HODGES' CAREER STATS

Defense	Tkls	TFL-Yds	Sack-Yds	Int	PBU	FR	FF
2018		MEN	IBER OF THE I	ACROS	SE TEAM		
2019	13	1-1	0-0	0	0	0	0
TOTALS	13	1-1	0-0	0	0	0	0

	SEASON HIGHS	CAREER HIGHS
Tackles	4 (2x; last at Army, 12-12)	4 (2x; last at Army, 12-12-20)
TFL	1 at Army (12-12)	1 at Army (12-12-20)

GAME-BY-GAME

Game (Date)	U-A-TT	TFL-Yds	Sacks	Int F	PBU	FF	FR	Blk
BYU (9-7-20)	1-3-4	0-0	0-0	0	0	0	0	0
at Tulane (9-19-20)	1-3-4	0-0	0-0	0	0	0	0	0
Houston (10-24-20)	0-0-0	0-0	0-0	0	0	0	0	0
at SMU (10-31-20)	2-0-2	0-0	0-0	0	0	0	0	0
Memphis (11-28-20)	0-0-0	0-0	0-0	0	0	0	0	0
Tulsa (12-5-20)	0-3-3	0-0	0-0	0	0	0	0	0
at Army (12-12-20)	2-2-4	1-1	0-0	0	0	0	0	0

52 > MITCHELL JOHNS

LINEBACKER | SR. | 6-1 | 224 | LEESBURG, VA.

- 2020: Enters the fall battling for playing time at both linebacker and on special teams ... has earned 1 varsity
- 2020: Appeared in 3 games where he made a combined 5 tackles ... chipped in a pair of tackles at East Carolina ... turned in a career-best 2 tackles in the win over Temple ... made his collegiate debut at Air Force where he made a solo stop.
- · 2018, '19: Did not see any varsity action.
- · High School / Personal: A 2017 graduate of Gonzaga College High School, Johns attended the Naval Academy Prep School during the 2017-18 academic year ... garnered

First-Team All-State (D.C.) recognition his senior year ... served as team captain as a senior ... also received offers from Army, Air Force, Nevada, Toledo and William & Mary ... high school teammate of Navy football players John Marshall (Jr.), Aaron Davis (So.), Colin O'Connor (So.) and Malcolm Terry II (So.) ... brother, Nick, is a 2020 graduate of Akron where he was a member of the football team ... father, Gregory, played linebacker for Penn State (1985-87) ... son of Gregory and Diana Johns ... majoring in quantitative economics.



IKIS	TFL-YdS	Sack-Yds	Int	PRO	FR	FF
DID NOT SEE ANY ACTION						
DID NOT SEE ANY ACTION						
5	0-0	0-0	0	0	0	0
5	0-0	0-0	0	0	0	0
	5 5	DID 1 DID 1 5 0-0	DID NOT SEE ANY DID NOT SEE ANY 5 0-0 0-0	DID NOT SEE ANY ACTION DID NOT SEE ANY ACTION 5 0-0 0-0 0	DID NOT SEE ANY ACTION DID NOT SEE ANY ACTION 5 0-0 0-0 0 0	DID NOT SEE ANY ACTION DID NOT SEE ANY ACTION 5 0-0 0-0 0 0

	SEASON HIGHS	CAREER HIGHS
Tackles	2 (2x; last at E. Carolina, 10-17)	2 (2x; last at E. Carolina, 10-17-20)





PLAYER PROFILES

GAME-BY-GAME

Game (Date)	U-A-TT	TFL-Yds	Sacks	Int	PBU	FF	FR	Blk
at Air Force (10-3-20)	1-0-1	0-0	0-0	0	0	0	0	0
Temple (10-10-20)	1-1-2	0-0	0-0	0	0	0	0	0
at East Carolina (10-17-20)	1-1-2	0-0	0-0	0	0	0	0	0

29 > DANIEL JONES

SLOT BACK | SO. | 5-9 | 187 | LAUDERHILL, FLA.

- At Navy: Enters the fall second on the depth chart at slot back after solid spring camp.
- 2020: Made his collegiate debut in the Mids' home finale against Tulsa where he carried the ball once for a 5-yard gain.
- High School / Personal: A 2019 graduate of Calvary Christian Academy in Fort Lauderdale, Fla., Jones attended the Naval Academy Prep School during the 2019-20 academic year ... three-sport athlete who earned letters in football (4), track & field (3) and wrestling (2) ... garnered First-Team All-Conference and Second-Team All- County football honors as a senior ... one of four recipients of the

Yds



2019 Brian Piccolo Scholar-Athlete Award ... served as a three-year captain of the football team ... named the 2019 Calvary Christian Academy Male Athlete of the Year ... won the 300-meter hurdles in 2018 at the City Championship and placed 14th in the 110-meter hurdles at the state championship ... active in the Future Health Professionals organization ... high school teammate of Navy senior linebacker Diego Fagot ... brother, Dominick Pierre, is a 2014 graduate of Dartmouth where he was a member of the football team ... son of Marie Jones ... majoring in political science.

JONES' CAREER STATS

Rushing

2020	1	5	5.0	0	5	0	
TOTALS	1	5	5.0	0	5	0	
Receiving	Rec	Yds	Avg	TD	Long	100-Yd	
Receiving 2020	Rec 0	Yds 0	Avg 0	TD 0	Long 0	100-Yd 0	

TD

Long 100-Yd

Avg


	SEASON HIGHS	CAREER HIGHS
Carries	1 vs. Tulsa (12-5)	1 vs. Tulsa (12-5-20)
Rush Yds	5 vs. Tulsa (12-5)	5 vs. Tulsa (12-5-20)
Rush TDs		
Long Rush	5 vs. Tulsa (12-5)	5 vs. Tulsa (12-5-20)
Rec		
Rec Yds		
Long Rec		

GAME-BY-GAME	Rushing					Receiving				
Game (Date)	Att	Yds	TD	Avg	Att	Yds	TD	Avg		
Tulsa (12-5-20)	1	5	0	5.0	0	0	0	0.0		

55 > JOHN KELLY III

RAIDER | SR. | 6-2 | 227 | STATEN ISLAND, N.Y.

- At Navy: Enters the fall second on the depth chart at Raider ... has earned 1 varsity letter.
- 2020: Appeared in 8 games where he made a combined 3 stops ... credited with a QB hurry against Tulsa ... part of a defensive effort that saw the Mids hold Tulane scoreless in the second half and to just 82 yards of total offense over the final 30 minutes of a 27-24 victory ... turned in his first-career tackles (3) in the Mids' opener against BYU.





· High School / Personal: A 2018 graduate of Monsignor



Farrell High School, Kelly III was a three-sport athlete who earned letters in baseball (3), football (4) and track & field (2) ... a two-time All-NYC performer in football who was named to the USA Today New York All-State Team his senior year ... named NYSSWA Class AA Third-Team All-State (N.Y.) in football as a junior and second team as a senior ... served as captain of the football team his senior year ... county champion in the shot put his senior year ... led Monsignor Farrell to the city title his junior year ... also received an offer from Army ... son of John and Maureen Kelly ... majoring in quantitative economics.

KELLY III'S CAREER STATS

Defense	Tkls	TFL-Yds	Sack-Yds	Int	PBU	FR	FF			
2018		DID NOT SEE ANY ACTION								
2019	0	0-0	0-0	0	0	0	0			
2020	3	0-0	0-0	0	0	0	0			
TOTALS	3	0-0	0-0	0	0	0	0			

	SEASON HIGHS	CAREER HIGHS
Tackles	3 vs. BYU (9-7)	3 vs. BYU (9-7-20)

GAME-BY-GAME

Game (Date)	U-A-TT	TFL-Yds	Sacks	Int I	PBU	FF	FR	Blk
Holy Cross (8-31-19)	0-0-0	0-0	0-0	0	0	0	0	0
BYU (9-7-20)	1-2-3	0-0	0-0	0	0	0	0	0
at Tulane (9-19-20)	0-0-0	0-0	0-0	0	0	0	0	0
at Air Force (10-3-20)	0-0-0	0-0	0-0	0	0	0	0	0
at East Carolina (10-17-20)	0-0-0	0-0	0-0	0	0	0	0	0
at SMU (10-31-20)	0-0-0	0-0	0-0	0	0	0	0	0
Memphis (11-28-20)	0-0-0	0-0	0-0	0	0	0	0	0
Tulsa (12-5-20)	0-0-0	0-0	0-0	0	0	0	0	0
at Army (12-12-20)	0-0-0	0-0	0-0	0	0	0	0	0

82 > ZACHARY KUHLMAN

WIDE RECEIVER | JR. | 6-1 | 193 | CINCINNATI, OHIO

- At Navy: Enters the fall second on the depth chart at wide receiver ... dropped 10 pounds in the offseason.
- 2020: Did not see any varsity action.
- 2019: Did not see any varsity action.
- High School / Personal: A 2019 graduate of Roger Bacon High School, Kuhlman was a two-sport athlete who earned letters in football (4) and track & field (2) ... earned first-team all-league recognition his junior and senior years ... served as the football team captain his senior year ... son of Paul and Tia Kuhlman ... majoring in quantitative economics ... excellent student, carries a 3.21 grade-point average.









PLAYER PROFILES

1 > TAI LAVATAI

QUARTERBACK | SO. | 6-2 | 210 | ST. JOHNS, FLA.

- · At Navy: Enters the fall listed even with Xavier Arline for the starting quarterback job ... dropped 10 pounds in the offseason.
- 2020: Did not see any varsity action.
- · High School / Personal: A 2019 graduate of Creekside High School in St. Johns, Fla., Lavatai attended the Naval Academy Prep School during the 2019-20 academic year ... two-sport athlete who earned letters in baseball and football ... garnered All-County football honors as a senior ... twoyear (2017, '18) football team captain ... brother, Toa, is a 2020 graduate of Valdosta State where he was a member of the football team ... son of Tafilele and Gina Lavatai ... majoring in mathematics with economics.



88 > CAL LONG

WIDE RECEIVER | SR. | 6-2 | 230 | AUSTIN, TEXAS

- · At Navy: Enters the fall battling for playing time at wide receiver.
- 2020: Did not see any varsity action.
- 2019: Did not see any varsity action.
- 2018: Did not see any varsity action.
- · High School / Personal: A 2018 graduate of Regents School of Austin, Long was a two-sport athlete who earned letters in football (4) and track & field (2) ... earned All-State (Texas) honors as a senior ... served as captain of the football team his senior year ... also received an offer from Army .. son of Buddy and Heather Long ... majoing in English.



1 > JOHN MARSHALL

STRIKER | JR. | 6-2 | 204 | HIGHLAND, MD.

- · At Navy: Enters the fall listed as the starter at striker after starting 9 games there his sophomore year ... has earned 1
- 2020: A starter in 9 of the 10 games in which he played, including each of the last 9 ... closed out the season as the team's third-leading tackler with 62 (32-30) tackles, including 5.5 tackles for a loss ... broke up 3 passes and made his first-career interception ... also recovered a fumble ... turned in a career-high 10 tacles at Army, including a tackle for a loss ... produced 7 tackles and had a QB hurry against Tulsa ... recorded 6 tackles, including a tackle for a loss of 3 yards, against Memphis ... also turned in a career-best 2



pass breakups ... posted 5 tackles, including a tackle for a loss at SMU ... turned in 9 tackles, including a tackle for a loss against Houston ... also recovered a fumble, the first of his career ... produced 3 tackles, including a personal-best 1.5 tackles for a loss in the win at East Carolina ... recorded 7 tackles against Temple and with 38 seconds left in the opening half, picked off QB Anthony Russo at the Navy 5 and returned it 12 yards ... it was his first-career interception ... produced 5 tackles at Air Force, including a half a tackle for a loss ... making his first-career start, he helped spark a defensive effort that saw the Mids hold Tulane scoreless in the second half and to just 82 yards of total offense over the final 30 minutes of a 27-24 victory ... chipped in 5 tackles against the Green Wave ... made his collegiate debut in the Mids' opener against BYU where he produced 5 tackles.

- 2019: Did not see any varsity action.
- · High School / Personal: A 2019 graduate of Gonzaga College High School, Marshall was a two-sport athlete who earned letters in basketball (2) and football (3) ... a threetime First-Team All-WCAC selection, who also garnered First-Team All-D.C. honors ...

earned First-Team All-Met recognition as a senior ... caught the game-winning Hail Mary touchdown pass as time expired to defeat top-seeded DeMatha, 46-43, in the 2018 WCAC Championship Game ... it was the program's first WCAC title since 2002 ... high school teammate of Navy football players Mitchell Johns (Sr.), Aaron Davis (So.), Colin O'Connor (So.) and Malcolm Terry II (So.) ... volunteered at a homeless shelter (The Father McKenna Center) that is located on the campus of Gonzaga HS ... also involved with S.O.M.E. DC (So Others May Eat) ... earned a 3.80 grade-point average over his four years at Gonzaga . has a twin brother ... received offers from 9 programs ... son of Terrence and Cristina Marshall ... majoring in political science, he carries a 3.34 grade-point average.

MARSHALL'S CAREER STATS

Defense	Tkls	TFL-Yds	Sack-Yds	Int	PBU	FR	FF
2019			DID NOT SEE	ANY AC	TION		
2020	62	5.5-11	0-0	1-12	3	1-0	0
TOTALS	62	5.5-11	0-0	1-12	3	1-0	0

	SEASON HIGHS	CAREER HIGHS
Tackles	10 at Army (12-12)	10 at Army (12-12-20)
TFL	1.5 at East Carolina (10-17)	1.5 at East Carolina (10-17-20)
INT	1 vs. Temple (10-10)	1 vs. Temple (10-10-20)
PBU	2 vs. Memphis (11-28)	2 vs. Memphis (11-28-20)
FR	1 vs. Houston (10-24)	1 vs. Houston (10-24-20)

GAME-BY-GAME

Game (Date)	U-A-TT	TFL-Yds	Sacks	Int	PBU	FF	FR	Blk
BYU (9-7-20)	2-3-5	0-0	0-0	0	0	0	0	0
at Tulane (9-19-20)	4-1-5	0-0	0-0	0	0	0	0	0
at Air Force (10-3-20)	2-3-5	0.5-1	0-0	0	0	0	0	0
Temple (10-10-20)	5-2-7	0-0	0-0	1-12	1	0	0	0
at East Carolina (10-17-20)	1-2-3	1.5-4	0-0	0	0	0	0	0
Houston (10-24-20)	3-6-9	0.5-1	0-0	0	0	0	1-0	0
at SMU (10-31-20)	4-1-5	1-2	0-0	0	0	0	0	0
Memphis (11-28-20)	4-2-6	1-3	0-0	0	2	0	0	0
Tulsa (12-5-20)	3-4-7	0-0	0-0	0	0	0	0	0
at Army (12-12-20)	4-6-10	1.0-	0-0	0	0	0	0	0

69 > DARRELLSON MASANIAI CENTER | SO. | 6-2 | 218 | HONOLULU, HAWAI'I

- · At Navy: Enters the fall second on the depth chart at center ... put on 39 pounds in the offseason.
- 2020: Did not see any varsity action.
- · High School / Personal: A 2019 graduate of Admiral Arthur W. Radford High School in Honolulu, Hawai'i, Masaniai attended the Naval Academy Prep School during the 2019-20 academic year ... two-sport athlete who lettered in football (3) and track & field (1) ... garnered Second-Team Blue Division football honors as a senior ... served as football team captain his senior year ... placed fifth in the shot put at the 2019 state track championship ... cousin, Darrell Masaniai, is a redshirt freshman defensive lineman at San Diego State ...



hails from the same high school as head coach Ken Niumatalolo ... son of Shaun Masaniai and Christina Lyles ... majoring in mathematics.





PLAYER PROFILES

9 > MAASAI MAYNOR

QUARTERBACK | JR. | 6-0 | 200 | NORTH BRUNSWICK, N.J.

- · At Navy: Enters the fall third on the depth chart at quarterback ... came from a high school offense where he was in the shotgun ... was named the Collins / Roos 1949 Junior Varsity Most Valuable Player as a freshman.
- 2020: Made his collegiate debut and only appearance of the season in the Mids' game against Air Force where he gained 8 yards on his only carry and completed 2 of his 3 passes for 14 yards ... threw a 5-yard completion to CJ Williams in his first play of the game ... hit Mark Walker with a career-long 9-yard pass ... led the Mids down the field midway through the fourth guarter when he threw an interception in the end zone.



2019: Did not see any varsity action.

• High School / Personal: A 2019 graduate of Saint Peter's Preparatory School, Maynor was a two-sport athlete who earned letters in football (4) and track & field (3) ... participated in the 2018 Nike Opening and was named offensive MVP ... a two-time New Balance Nationals participant (2015, 2019) ... high school teammate of Navy receiver Mark Walker ... also received offers from Army, Rutgers and Temple ... son of Vernon Maynor and Chevella Brown-Maynor ... majoring in English.

MAYNOR'S CAREER STATS

Rushing	Att	Yds	Avg	TD	Long	100-Yd	200-Yd		
2019		DID NOT SEE ANY ACTION							
2020	1	8	8.0	0	8	0	0		
TOTALS	1	8	8.0	0	8	0	0		
Passing	Cmp	Att	Pct	Yds	Int	TD			
2019		[ID NOT SE	EE ANY A	CTION				
2020	2	3	66.7	14	1	0			
TOTALS	2	3	66.7	14	1	0			

	SEASON HIGHS	CAREER HIGHS
Carries	1 at Air Force (10-3)	1 at Air Force (10-3-20)
Rush Yds	8 at Air Force (10-3)	8 at Air Force (10-3-20)
Rush TDs		
Long Rush	8 at Air Force (10-3)	8 at Air Force (10-3-20)
Pass Comp	2 at Air Force (10-3)	2 at Air Force (10-3-20)
Pass Att	3 at Air Force (10-3)	3 at Air Force (10-3-20)
Pass Yds	14 at Air Force (10-3)	14 at Air Force (10-3-20)
Pass TDs		
Long Pass	9 at Air Force (10-3)	9at Air Force (10-3-20)

GAME-BY-GAME	Rushing Pass					sing			
Game (Date)	Att	Yds	TD	Avg	Cmp	Att	Int	Yds	TD
at Air Force (10-3-20)	1	8	0	8.0	2	3	1	14	0

31 > XAVIER MCDONALD

STRIKER | SO. | 5-11 | 206 | ST. PETERSBURG, FLA.

- · At Navy: Enters the fall third on the depth chart at striker ... put on 16 pounds in the offseason.
- 2020: Appeared in 3 games, including making his collegiate debut against Memphis as a member of Navy's punt return team ... also appeared against Tulsa and Army.
- High School / Personal: A 2019 graduate of Northeast High School in St. Petersburg, Fla. McDonald attended the Naval Academy Prep School during the 2019-20 academic year .. two-sport athlete who lettered in football (1) and track & field (1) ... garnered All-City and All-County football honors as a senior ... served as football team captain his senior year ... earned All-County track recognition in 2017 ... also received offers from Iowa State and Marshall ... cousin, Duran Lowe, was a member of the Wake



Forest football team for three years before transferring to Valdosta State where he played his final season ... son of Clarence McDonald Jr. and Bonnie Martinez ... majoring on operations research.

MCDONALD'S CAREER STATS

Defense	Tkls	TFL-Yds	Sack-Yds	Int	PBU	FR	FF
2020	0	0-0	0-0	0	0	0	0
TOTALS	0	0-0	0-0	0	0	0	0

GAME-BY-GAME

Game (Date)	U-A-TT	TFL-Yds	Sacks	Int	PBU	FF	FR	Blk
Memphis (11-28-20)	0-0-0	0-0	0-0	0	0	0	0	0
Tulsa (12-5-20)	0-0-0	0-0	0-0	0	0	0	0	0
at Army (12-12-20)	0-0-0	0-0	0-0	0	0	0	0	0

5 > MICHAEL MCMORRIS

CORNERBACK | SR. | 5-9 | 173 | BUFORD, GA.

2020 FOURTH-TEAM ALL-AAC (PHIL STEELE)

- · At Navy: Enters the fall as a starter at corner ... a starter in 22 contests over his career (4 Fr // 13 So // 6 Jr) ... has earned three varsity letters.
- 2020: A starter in 6 of the 8 games in which he played ... named to Phil Steele's All-AAC Fourth Team ... finished the year with 38 tackles, including 1.5 tackles for a loss, and led the team in passes broken up with 6 ... pitched in 3 tackles at Army ... returned to the playing field against Tulsa where he produced a pair of tackles, including a tackle for a loss ... also recorded his team-leading sixth pass break-up ... sat



out the SMU and Memphis contests ... chipped in 3 tackles and broke up a pass against Houston ... recorded a career-high tying 8 tackles for a second straight game, as well as a pass breakup against East Carolina ... produced a career-high tying 8 tackles, including 6 solo stops in the win over Temple ... also recorded a half a tackle for a loss ... turned in 6 tackles and broke up 2 passes against Air Force ... returned to the starting lineup against Tulane where he turned in 4 tackles and broke up a pass ... helped spark a defensive effort that saw the Mids hold Tulane scoreless in the second half and to just 82 yards of total offense over the final 30 minutes of a 27-24 victory ... contributed 4 tackles in the Mids' opener against BYU.

• 2019: A starter in all 13 games, he led the team in pass breakups with 9 ... finished the year with 47 tackles (31-16), including 2.5 tackles for loss ... also forced a fumble and intercepted a pass ... member of a defensive unit that made huge strides from 2018 to 2019 in numerous statistical categories - rushing defense (90th to 10th), passing defense (75th to 39th), total defense (86th to 16th), scoring defense (103rd to 34th), third down defense (121st to 20th), pass efficiency defense (117th to 68th), sacks 129th to 55th), tackles for a loss (129th to 53rd) ... the defense jumped from 37 tackles for a loss in 2018 to 80 and 10 sacks to 30 ... the 80 tackles for a loss are the fifth most in program history, while the 30 sacks are the third most ... produced 3 tackles and forced a fumble in the Mids' win over Kansas State in the Liberty Bowl ... tallied 3 tackles, including a half a tackle for loss against Army ... Navy's defense held Army scoreless for the final 45:27 of the game ... after allowing the Black Knights 73 yards of total offense in the opening quarter, Army mustered just 75 yards over the final three quarters ... the defense held the nation's No. 2-ranked rushing offense (311.7 yd/gm) to a season-low 123 yards on the ground ... recorded 6 tackles at Houston ... turned in 4 tackles and broke up a pass against SMU ... chipped in 3 tackles at Notre Dame ... tallied 4 tackles at UConn ... posted 4 tackles, broke up a pass and recorded his first career interception in the Homecoming win over Tulane ... chipped in a pair of tackles against USF ... part of a defensive squad that held USF to just 3 points, the fewest points by an FBS opponent since Navy defeated Army, 17-3, in 2009 ... USF was also held without a touchdown, marking the first time the Mids, as a team, did not give up a touchdown since Dec. 30, 2013, when they beat Middle Tennessee in the Armed Forces Bowl, 25-6 ... Navy's defense held Virginia without an offensive TD (scored a TD on the opening kickoff) in the 2017 Military Bowl ... paced the Mids with a career-best 8 tackles and broke up a personal-high 3 passes at Tulsa ... posted 2 tackles, both for a loss of a total of 8 yards against Air Force ... also broke up a career-best 2 passes ... contributed a solo tackle

PLAYER PROFILES

at Memphis ... member of a defensive unit that held each of its first two opponents to 10 or fewer points (7 by Holy Cross, 10 by East Carolina) - the first time Navy has held back-to-back opponents in the same season to 10 or fewer points since 2003 (Army 7, Middle Tennessee 6) ... both Holy Cross (64) and East Carolina (84) were held to under 100 yards rushing - the first time Navy has held back-to-back opponents in the same season to under 100 yards rushing was in 2008 (SMU (13), Temple (69) ... East Carolina's 222 yards (84R, 138P) were the fewest allowed by Navy against an AAC opponent ... recorded 3 tackles and broke up a pass against ECU ... turned in 4 tackles and recorded his first-collegiate pass breakup in the season opener against Holy Cross.

- 2018: Saw action in 11 games, including making 4 starts ... finished the year with 20 tackles, including a tackle for loss, and recovered a pair of fumbles ... his 2 fumble recoveries were tied for the 21st most in the country ... posted 2 tackles against Tulsa ... recorded 6 tackles, including his first tackle for loss against UCF ... turned in a pair of tackles and recovered a fumble against Notre Dame ... made his first-collegiate start in the Mids' Homecoming game against Houston where he pitched in 6 tackles and posted his first-career fumble recovery ... chipped in on a tackle at Air Force ... made a solo stop at SMU ... produced a pair of tackles, the first of his career, in the win over Lehigh ... made his collegiate debut in the Mids' opener at Hawai'i.
- High School / Personal: A 2018 graduate of Buford High School, McMorris was a two-sport athlete who earned letters in basketball and football ... garnered First-Team All-State (Ga.) honors as a senior ... brother, Matt McMorris, played basketball at Auburn of Montgomery ... stepbrother, Myles Campbell, played wide receiver for Georgia Southern (2015-18) ... stepbrother, Tyler Campbell, played football at Elon (2017-18) ... TylerCampbell played his first two years at Army (2015, '16) as a slot back before transferring to Elon ... son of Gary McMorris and Alison Campbell ... majoring in English.

MCMORRIS' CAREER STATS

Defense	Tkls	TFL-Yds	Sack-Yds	Int	PBU	FR	FF
2018	20	1.0-2	0-0	0	0	2-0	0
2019	47	2.5-9	0-0	1-1	9	0	1
2020	38	1.5-3	0-0	0	6	0	0
TOTALS	105	5-14	0-0	1-1	15	2-0	1

	SEASON HIGHS	CAREER HIGHS
Tackles	8 (2x; last at E. Carolina, 10-17)	8 (3x; last at E. Carolina, 10-17-20)
TFL	1 vs. Tulsa (12-5)	2 vs. Air Force (10-5-19)
INT		1 vs. Tulane (10-26-19)
PBU	2 at Air Force (10-3)	3 at Tulsa (10-12-19)
FF		1 vs. Kansas State (12-31-19)
FR		1 (2x; last vs. Notre Dame, 10-27-18)

Int DDII EE

GAME-BY-GAME

Game (Date)	U-A-11	TFL-Yds	Sacks	Int	PBU	FF	FR	BIK
at Hawai'i (9-1-18)	0-0-0	0-0	0-0	0	0	0	0	0
Memphis (9-8-18)	0-0-0	0-0	0-0	0	0	0	0	0
Lehigh (9-15-18)	0-2-2	0-0	0-0	0	0	0	0	0
at SMU (9-22-18)	1-0-1	0-0	0-0	0	0	0	0	0
at Air Force (10-6-18)	0-1-1	0-0	0-0	0	0	0	0	0
Temple (10-3-18)	0-0-0	0-0	0-0	0	0	0	0	0
Houston (10-29-18)	5-1-6	0-0	0-0	0	0	0	1-0	0
vs. Notre Dame (10-27-18)	1-1-2	0-0	0-0	0	0	0	1-0	0
at Cincinnati (11-3-18)	0-0-0	0-0	0-0	0	0	0	0	0
at UCF (11-10-18)	3-3-6	1-2	0-0	0	0	0	0	0
Tulsa (11-17-18)	2-0-2	0-0	0-0	0	0	0	0	0
Holy Cross (8-31-19)	3-1-4	0-0	0-0	0	1	0	0	0
East Carolina (9-14-19)	3-1-4	0-0	0-0	0	1	0	0	0
at Memphis (9-26-19)	1-0-1	0-0	0-0	0	0	0	0	0
Air Force (10-5-19)	2-0-2	2-8	0-0	0	2	0	0	0
at Tulsa (10-12-19)	5-3-8	0-0	0-0	0	3	0	0	0
USF (10-19-19)	1-1-2	0-0	0-0	0	0	0	0	0
Tulane (10-26-19)	3-1-4	0-0	0-0	1-1	1	0	0	0
at UConn (11-1-19)	2-2-4	0-0	0-0	0	0	0	0	0
at Notre Dame (11-16-19)	2-1-3	0-0	0-0	0	0	0	0	0
SMU (11-23-19)	3-1-4	0-0	0-0	0	1	0	0	0
at Houston (11-30-19)	4-2-6	0-0	0-0	0	0	0	0	0
vs. Army (12-14-19)	2-1-3	0.5-1	0-0	0	0	0	0	0

vs. Kansas State (12-31-19)	2-1-3	0-0	0-0	0	0	1	0	0
BYU (9-7-20)	2-2-4	0-0	0-0	0	0	0	0	0
at Tulane (9-19-20)	4-0-4	0-0	0-0	0	1	0	0	0
at Air Force (10-3-20)	3-3-6	0-0	0-0	0	2	0	0	0
Temple (10-10-20)	6-2-8	0.5-2	0-0	0	0	0	0	0
at East Carolina (10-17-20)	3-5-8	0-0	0-0	0	1	0	0	0
Houston (10-24-20)	2-1-3	0-0	0-0	0	1	0	0	0
Tulsa (12-5-20)	2-0-2	1-1	0-0	0	1	0	0	0
at Army (12-12-20)	2-1-3	0-0	0-0	0	0	0	0	0

98 > MAX MEEUWSEN

DEFENSIVE END | SO. | 6-1 | 251 | GREEN BAY, WIS.

- At Navy: Enters the fall second on the depth chart at defensive end ... put on 16 pounds in the offseason.
- 2020: Made his collegiate debut in the Mids' come-frombehind victory over Tulane.
- High School / Personal: A 2020 graduate of Bay Port High School in Green Bay, Wis., Meeuwsen was a three-sport athlete who earned letters in football (3), track & field (1) and wrestling (3) ... two-time (2018, '19) Fox River Classic Conference (FRCC) Defensive Player of the Year ... 2019 First-Team All-State (Wis.) selection ... led the football team to the 2019 FRCC title and the finals of the WIAA Division I State Championship ... two-time (2019, '20) state champion



at heavyweight ... two-time (2019, '20) FRCC Wrestler of the Year ... received 10 FBS and FCS offers, including Air Force ... hails from a military family - father, Ben, is a 1991 graduate of the Naval Academy where he was also a member of the football team; his grandfather, Paul, served in the Marine Corps; his great uncle, John, served in the Air Force; his brother, Quinn, is enlisted in the Navy ... son of Ben and Jacquelin Meeuwsen ... majoring in political science.

MEEUWSEN'S CAREER STATS

Defense	Tkls	TFL-Yds	Sack-Yds	Int	PBU	FR	FF
2020	0	0-0	0-0	0	0	0	0
TOTALS	0	0-0	0-0	0	0	0	0

GAME-BY-GAME

Game (Date)	U-A-TT	TFL-Yds	Sacks	Int P	PBU	FF	FR	Blk
at Tulane (9-19-20)	0-0-0	0-0	0-0	0	0	0	0	0

73 > LIRION MURTEZI

OFFENSIVE GUARD | SO. | 6-3 | 307 | PITTSBURGH, PA.

- At Navy: Enters the fall third on the depth chart at right guard.
- 2020: Did not see any varsity action.
- High School / Personal: A 2019 graduate of North Hills High School in Pittsburgh, Pa., Murtezi attended the Naval Academy Prep School during the 2019-20 academic year ... three-sport athlete who lettered in basketball (2), football (4) and track & field (4) ... 2018 Pennsylvania Football Writers Class 5A First-Team All-State selection, as well as First-Team Big 56 All-Conference ... selected to play in the 2019 PSFCA Big 33 Football Classic between all-star teams from Pennsylvania and Maryland ... served as football team



captain his junior and senior years ... high school classmate, Tyler Brennan, is a sophomore on the Army football team ... born and raised in Kosovo ... son of Ismet and Fatime Murtezi ... majoing in political science.

PLAYER PROFILES

43 > BIJAN NICHOLS

KICKER | JR. | 6-1 | 211 | HEATH, TEXAS

- At Navy: Enters the fall as Navy's starting kicker ... has made 3 game-winning field goals during his career - 48 yards vs. Tulane in 2019, 23 yards vs. Kansas State in the Liberty Bowl in 2019 and 33 yards at Tulane in 2020 ... also scored the deciding points in the Mids' 2020 win over Temple with a career-long 50-yard field goal ... has earned 2 varsity letters ... was the first starting freshman kicker for the Mids since Nick Sloan in 2012.
- 2020: Navy's kicker in each of the 9 games in which he played ... was successful on 6 of hi 10 field goals and 16 of his 18 PATs, finishing as the team's second-leading scorer with 34 points ... did not have the opportunity to kick against



Army ... scored the Mids' lone points against Tulsa with a pair of field goals (34, 32 yards) ... missed what would have been the game-tying field goal on a 45-yard attempts against Memphis with 4:42 left in the contest ... split the uprights on his only field goal attempt at SMU, a 46-yarder ... had his PAT blocked by Houston's Payton Turner following the 60-yard touchdown pass from Dalen Morris to Ryan Mitchell in the second quarter ... it's the first extra point blocked by an opponent since Reggie Robinson II of Tulsa blocked Bennett Moehring's PAT on Nov. 17, 2018 ... missed a pair of field goals against the Cougars - 41 (10:58, 3Q) and 35 (10:32, 4Q) ... had his consecutive extra points made streak snapped at East Carolina after the snap was mishandled (following Dalen Morris' TD at 3:48 in 2nd guarter) ... made 56 straight PATs which stands as the second-longest streak in program history ... connected on a career-long 50-yard field goal ... he is the first Navy kicker to make a 50-yard field goal since Jon Teague set the school record with a 54-yarder against Delaware on Sept. 3, 2011 ... after missing what would have been a school-record 57-yard field goal in the third guarter, he split the uprights on the game-winning 33-yard field goal as time expired at Tulane ... named the American Athletic Conference Co-Special Teams Player of the Week following his efforts against the Green Wave ... connected on a 48-yard field goal against BYU in the opener, the second longest of his career.

- 2019: Appeared in all 13 contests ... finished the year 12-17 (.706) on field goals and 61-62 (.984) on extra-points ... he is just the second kicker in Navy history to make at least 60 PATs in a single season ... the 61 are the second most in school history behind Bennet Moehring's 66 in 2016 ... ended the year making 48 consecutive PATs which is tied (Nick Sloan, 2012-13 // Joe Buckley, 2009-10) as the fourth-longest consecutive PATs made streak in program history ... connected on bookend field goals against Kansas State, giving Navy a 3-0 lead on a 21-yard field goal and clinching the win for the Mids with a 23-yard field goal with 2 seconds left in the game ... also missed a 38-yarder in the fourth quarter ... was in on his second solo tackle of the year ... had his 29-yard field goal blocked by Army's Elijah Riley, but came back to split the uprights on a 37-yard try ... connect on all 4 of his extra points against the Black Knights ... was 8 for 8 on PATs at Houston, tying his career best ... made 2 of his 3 field goals (41, 24 yds) in the win over SMU, while also going 3 for 3 on extra points ... missed a 41-yarder following a fumble recovery by the Mids on the first drive of the SMU contest ... handled the kickoff duties for a second straight game, averaging 58.0 yards on 7 kicks ... also chipped in a tackle, the first of his career, that thwarted a potential kickoff returned for touchdown by the Mustangs ... connected on a pair of field goals (27, 36 yds) at Notre Dame and was 2 for 2 on PATs ... also took over the kicking off duties against the Irish where he averaged 55.7 yards on 3 kicks ... went 8 for 8 on extra points, the most made by a Navy kicker since Bennett Moehring made 9 at SMU on Nov. 26, 2016 ... connected on a pair of field goals against Tulane, including the game-winner for 48 yards as time expired, to earn AAC Special Teams Player of the Week recognition ... it was the first game he made multiple field goals ... was 5 for 5 on PATs against the Green Wave ... was 5 for 5 on extra points against USF ... connected on his lone field goal at Tulsa (37 yds) and was 6 for 6 on extra points ... missed a 41-yard field goal against Air Force, but was 4 for 4 on PATs ... missed his first career extra point and also missed his first career field goal (46 yds) at Memphis ... was 2 for 3 on PATs and 1 for 2 on field goals ... connected on a then career-long 49-yard field goal against the Tigers ... it's the longest field goal made by a Navy player since Jon Teague's school-record 54-yarder against Delaware on Sept. 3, 2011 ... was 6 for 6 on extra points against East Carolina in the AAC opener ... made his collegiate debut in the Mids' opener against Holy Cross ... made a 44-yard field goal, while connecting on all 6 PATs against the Crusaders.
- · High School / Personal: A 2019 graduate of Rockwall-Heath High School, Nichols was a three-sport standout who earned letters in football (4), soccer (3) and track & field (2) ... a two-time First-Team All-District kicker, who also garnered All-District honors as a punter his

junior year ... named the 2016 All-District Newcomer of the Year in soccer and was a 2017 First-Team All-District midfielder ... member of the National Honor Society ... member of Mu Alpha Theta ... member of the Student Council ... cousin, Brady Petersen, graduated from Navy in 2019 and was a four-year member of the Mids' football team ... uncle, Chuck Petersen, is a graduate of Air Force where he played football and later returned to coach at Air Force for 17 years ... son of Mike and Pari Nichols ... majoring in physics, he has a 3.34 grade-point average.

NICHOLS' CAREER STATS

Kicking	PAT	FG	Long	Pts	
2019	61-62	12-17	49	97	
2020	16-18	6-10	50	34	
TOTALS	77-80	18-27	50	131	

NICHOLS' CAREER FIELD GOAL BREAKDOWN

Year	FGM-A	Pct.	1-19	20-29	30-39	40-49	50+	Long	Blk	
2019	12-17	70.6	0-0	4-5	4-5	4-7	0-0	49	1	
2020	6-10	60.0	0-0	0-0	3-4	2-4	1-2	50	0	_
TOTAL	18-27	66.7	0-0	4-5	7-9	6-11	1-2	50	1	_

2019	Navy	Opponents
Holy Cross	(44)	24
East Carolina		(23)
at Memphis	46, (49)	55
Air Force	41	(42), (40), (49), (26)
at Tulsa	(37)	30, (41)
USF		(33), 33
Tulane	(31), (48)*	40, (39)
at UConn		(40)
at Notre Dame	(27), (36)	(32)
SMU	41, (41), (24)	
at Houston		(27), (29), 23
vs. Army	29 Blk, (37)	
vs. Kansas State	(21), 38, (23)*	(39)
BYU	(48)	(22), (34)
at Tulane	57, (33)*	(22)
at Air Force		(48), (35), (32), (40)
Temple	(50)	(25)
at East Carolina		(40), (25), 31 Blk, (39)
Houston	41, 35	(33), (53), (45)
at SMU	(46)	(35)
Memphis	45	52, (26)
Tulsa	(34), (32)	(48), (25), (37), (36)
Army	DNP	(37), 38 , (40)

Numbers in (parentheses) indicate field goal was made * game-winning field goal

GAME-BY-GAME

Game (Date)	XP-A	FG-A	Lg	Pts	KO	Yds	Avg	TB	OB
Holy Cross (8-31-19)	6-6	1-1	44	9	0	0	0.0	0	0
East Carolina (9-14-19)	6-6	0-0	0	6	0	0	0.0	0	0
at Memphis (9-26-19)	2-3	1-2	49	5	0	0	0.0	0	0
Air Force (10-5-19)	4-4	0-1	0	4	0	0	0.0	0	0
at Tulsa (10-12-19)	6-6	1-1	37	9	0	0	0.0	0	0
USF (10-19-19)	5-5	0-0	0	5	0	0	0.0	0	0
Tulane (10-26-19)	5-5	2-2	48	11	0	0	0.0	0	0
at UConn (11-1-19)	8-8	0-0	0	8	0	0	0.0	0	0
at Notre Dame (11-16-19)	2-2	2-2	36	8	3	167	55.7	1	1
SMU (11-23-19)	3-3	2-3	41	9	7	406	58.0	2	0
at Houston (11-30-19)	8-8	0-0	0	8	9	419	46.6	3	0
vs. Army (12-14-19)	4-4	1-2	37	7	5	241	48.2	0	0
vs. Kansas State (12-31-19)	2-2	2-3	23	8	5	229	45.8	0	1





PLAYER PROFILES

BYU (9-7-20)	0-0	1-1	48	3	0	0	0.0	0	0
at Tulane (9-19-20)	2-2	1-2	33	5	0	0	0.0	0	0
at Air Force (10-3-20)	1-1	0-0	0	0	0	0	0.0	0	0
Temple (10-10-20)	4-4	1-1	50	7	0	0	0.0	0	0
at East Carolina (10-17-20)	3-4	0-0	0	3	0	0	0.0	0	0
Houston (10-24-20)	1-2	0-2	0	1	0	0	0.0	0	0
at SMU (10-31-20)	4-4	1-1	46	7	0	0	0.0	0	0
Memphis (11-28-20)	1-1	0-1	0	1	0	0	0.0	0	0
Tulsa (12-5-20)	0-0	2-2	34	6	0	0	0.0	0	0

NAVY - MOST EXTRA POINTS IN A SINGLE SEASON

Rk	XP	Player	Year	
1.	66	Bennett Moehring	2016	
2.	61	Bijan Nichols	2019	
3.	58	Austin Grebe	2015	
4.	52	Joey Bullen	2005	
5.	51	Nick Sloan	2013	

NAVY - MOST CONSECUTIVE EXTRA POINTS

Rk	CXP	Player	Year(s)	
1.	70	Matt Harmon	2006-08	
2.	56*	Bijan Nichols	2019-20	
3.	52	Austin Grebe	2014-15	
4.	51	Tim Shubzda	1996-99	
5.	48	Nick Sloan	2012-13	
	48	Joe Buckley	2009-10	

^{*} streak snapped vs. East Carolina (10-17-20) [current streak stands at 5 in a row]

13 > COLIN O'CONNOR

SAFETY | SO. | 6-1 | 191 | GREAT FALLS, VA.

- At Navy: Enters the fall second on the depth chart at free safety ... put on 21 pounds in the offseason.
- 2020: Did not see any varsity action.
- High School / Personal: A 2020 graduate of Gonzaga College High School in Washington, D.C., O'Connor was a three-sport athlete who earned letters in football (3) and also played basketball and lacrosse ... garnered 2019 All-Washington Catholic Athletic Conference honors ... led the football team to the 2018 WCAC title ... received 9 FBS and FCS offers, including Army and Air Force ... high school teammate of Navy football players Mitchell Johns (Sr.), John Marshall (Jr.), Aaron Davis (So.) and Malcolm Terry II (So.)



... helped start the Entrepreneur Club at Gonzaga ... son of Patrick and Eileen O'Connor ... majoring in quantitative economics ... carries a 3.11 grade -point average.

22 > CHIKE OTALUKA

SLOT BACK | SR. | 6-0 | 195 | JOHNS CREEK, GA.

- At Navy: Enters the fall battling for playing time at both slot back and on special teams ... moved from defensive back to slot back prior to last season.
- 2020: Did not see any varsity action.
- 2019: Did not see any varsity action.
- 2018: Did not see any varsity action.
- High School / Personal: A 2017 graduate of Northview High School, Otaluka attended the Naval Academy Prep School during the 2017-18 academic year ... a two-sport athlete who earned letters in football (3) and track & field (4) ... also received offers from Arkansas State, Central Michigan, Georgia State and Kennesaw State ... son of Uzo and Nena Otaluka ... majoring in electrical engineering.



18 > DUKE PA'ANE

PUNTER | SO. | 6-4 | 221 | CARLSBAD, CALIF.

- At Navy: Enters the fall second on the depth chart at punter.
 2020: Did not see any varsity action.
- High School / Personal: A 2019 graduate of Carlsbad High School in Carlsbad, Calif., Paane attended the Naval Academy Prep School during the 2019-20 academic year ... three-sport athlete who lettered in football (2), soccer (1) and volleyball (3) ... served as football team captain as a junior ... three time First-Team All-County selection in volleyball ... served as volleyball team captain as a junior and senior ... son of Viliami and Hilary Paane ... majoring in oceanography.



71 > JOSHUA PENA

OFFENSIVE GUARD | SO. | 6-2 | 269 | QUEEN CREEK, ARIZ.

- At Navy: Enters the fall listed as the starter at left guard.
 2020: Did not see any varsity action.
- High School / Personal: A 2019 graduate of Chandler High School in Chandler, Ariz., Pena attended the Naval Academy Prep School during the 2019-20 academic year ... three-year football letter winner ... 2017 Arizona Class 6A All-State and First-Team All-Region selection ... two-time (2017, '18) American Family Insurance Honorable Mention ALL-USA Arizona selection ... led Chandler HS to three-consecutive (2016, '17, '18) Class 6A Arizona State Championships ... member of the National Honor Society ... received 7 offers, including Army, Air Force, Memphis, Utah State and New



Mexico State ... high school classmate of Navy junior raider Max Sandlin ... son of Ronald and Pam Pena ... majoring in operations research ... carries a 3.06 grade-point average.

72 > JOSEPH PETTI

OFFENSIVE TACKLE | JR. | 6-6 | 285 | YONKERS, N.Y.

- At Navy: Enters the fall third on the depth chart at left tackle ... dropped 10 pounds in the offseason.
- 2020: Did not see any varsity action.
- 2019: Did not see any varsity action.
- High School / Personal: A 2018 graduate of Fordham Preparatory School, Petti attended the Naval Academy Prep School during the 2018-19 academic year ... a three-year football letterwinner who was named to the New York City Elite Eleven Team his senior year ... a volunteer for Habitat for Humanity ... also received offers from Marshall, Buffalo, Maine and Fordham ... high school teammate of Navy senior offensive lineman Mattie Conlon ... son of Robert and Jeannette Petti ... majoring in quantitative economics.



PLAYER PROFILES

24 > ROMAINE ROBINSON

CORNERBACK | SO. | 5-9 | 175 | SALISBURY MILLS, N.Y.

- · At Navy: Enters the fall third on the depth chart at corner.
- 2020: Did not see any varsity action.
- High School / Personal: A 2020 graduate of Don Bosco Preparatory High School in Ramsey, N.J., Robinson was a three-sport athlete who earned letters in football (3), indoor track & field (1) and outdoor track & field (2) ... served as the football team captain his senior year ... played quarterback until arriving at Don Bosco Prep his freshman year when he switched to cornerback and was in the starting lineup by his sophomore year ... garnered all-conference honors in the 400-meter dash as a junior ... member of the National Honor Society, along with the National English and Business Honor



Societies ... member of the Student Athlete Leadership Team at Don Bosco Prep ... high school teammate of team captain and senior safety Kevin Brennan ... son of Desmond and Karlene Robinson ... majoring in quantitative economics.

9 > TAYLOR ROBINSON

BANDIT | JR. | 6-0 | 195 | WELDON SPRING, MO.

- At Navy: Enters the fall second on the depth chart at bandit _... put on 13 pounds in the offseason.
- · 2020: Did not see any varsity action.
- 2019: Did not see any varsity action.
- High School / Personal: A 2019 graduate of Christian Brothers College High School, Robinson was a three-sport athlete who earned letters in football (4), golf (2) and track & field (1) ... member of Christian Brothers College HS football teams that won back-to-back Class 6 State Championships with identical 11-1 records in 2017 and '18 ... high school teammate of Air Force's Elijah Robinson ... also received an offer from Air Force and drew interest from Army ...



grandfather, Mike Shaughnessy, played football at Tulsa ... father attended Tulsa where he was a member of the soccer team ... mother was a cheerleader at Tulsa ... son of Kelly and Erin Robinson ... majoring in Naval Architecture & Marine Engineering.

21 > KAI PUAILOA ROJAS

SLOT BACK | SO. | 6-0 | 190 | SANTA BARBARA, CALIF.

- At Navy: Enters the fall third on the depth chart at slot back.
- 2020: Did not see any varsity action.
- High School / Personal: A 2019 graduate of St. Bonaventure High School in Ventura, Calif., Rojas attended the Naval Academy Prep School during the 2019-20 academic year ... two-sport athlete who lettered in basketball (3) and football (4) ... 2018 First-Team All-County and Second-Team All-CIF selection ... shared 2018 Marmonte League Offensive Player of the Year honors ... three-time (2016, '17, '18) First-Team All-County, First-Team All-CIF and Tri-Valley League MVP in basketball ... commuted 45 minutes each way to attend high school ... also received an offer from Army ... grandfather,



Scott Puailoa, attended Pacific where he was a member of the golf and football teams ... son of Leo and Malia Rojas ... majoring in political science.

61 > JAMIE ROMO

OFFENSIVE TACKLE | JR. | 6-5 | 275 | ANNAPOLIS, MD.

- At Navy: Enters the fall third on the depth chart at right tackle _... dropped 10 pounds in the offseason.
- 2020: Did not see any varsity action.
- 2019: Did not see any varsity action.
- High School / Personal: A 2018 graduate of St. Mary's High School, Romo attended the Naval Academy Prep School during the 2018-19 academic year ... a two-sport athlete who earned letters in football (2) and track & field (2) ... recipient of the 2017 Don Gardner Award for his outstanding character, dedication and work ethic ... member of the St. Mary's HS team that claimed the MIAA Championship his senior year ... member of the National Honor Society ...



named to the Principals Honor Roll all four years at St. Mary's HS ... grandfather, Leon "Red" Romo, played football at LSU ... Red Romo treated Navy all-time greats such as Roger Staubach, Joe Bellino and Napoleon McCallum during a remarkable 41-year tenure as Navy's head athletic trainer ... he retired in 1997 and died two years later at the age of 78, but his memory lives on through an endowed scholarship created by son, Rusty ... son of James "Rusty" and Sharon Romo ... majoring in operations research.

63 > NICOLAS ROWAN

OFFENSIVE GUARD | JR. | 6-1 | 307 | RIDGELAND, MISS.

- At Navy: Enters the fall second on the depth chart at right guard ... put on 10 pounds in the offseason.
- 2020: Did not see any varsity action.
- 2019: Did not see any varsity action.
- High School / Personal: A 2019 graduate of Madison-Ridgeland Academy, Rowan was a two-sport athlete who earned letters in football (4) and track & field (3) ... a three-time All-Conference football selection, who earned All-State (Miss.) recognition as a junior and senior ... served as football team captain his senior year ... member of the National Honor Society ... was the Salutatorian of his graduating class ... involved in both the choir and theater ... received offers



from 14 programs, including Air Force and Army ... son of Warren and Theodora Rowan ... majoring in information technology.

32 > ISAAC RUOSS

FULLBACK | SR. | 6-1 | 220 | MOHNTON, PA.

- At Navy: Enters the fall listed as the starter at fullback ... has earned one varsity letter.
- 2020: A member of the punt return, kickoff and kickoff return teams, he saw action in all 10 games ... recorded tackles against BYU and Temple.
- 2019: Appeared in 10 contests ... closed out the year rushing for 109 yards and a touchdown on 29 carries ... was Navy's second-leading rusher at Notre Dame, carrying the ball 9 times for a career-high 44 yards and featured a career-long run of 26 yards ... rushed for 12 yards on 4 carries at UConn ... carried the ball 8 times for 18 yards at Memphis ... rushed for 24 yards on 3 carries against East Carolina in the AAC



opener ... made his collegiate debut in the Mids' season opener against Holy Cross where he carried the ball 4 times for 10 yards and scored his first-collegiate touchdown, a 2-yarder.

- 2018: Did not see any varsity action.
- High School / Personal: A 2018 graduate of Governor Mifflin High School, Ruoss was a
 three-sport athlete who earned letters in baseball (2), football (3) and track & field (1) ... twotime All-Section 1 performer who earned All-State (Pa.) honors as a senior ... two-time First-







PLAYER PROFILES

Team All-Berks selection who was named the Berks Back of the Year his senior season ... recorded 205 of the team's 430 rushing yards and scored six touchdowns against William Penn to punch Governor Mifflin High's ticket to the 2017 District 3 Class 5A Championship Game ... the six scores were just one shy of the district playoff record held by LeSean McCoy ... set school records with 1,789 rushing yards, 29 rushing touchdowns in a season and 45 over a career ... also received offers from Air Force. Brown and Yale ... member of the National Honor Society ... son of Joel and Melodee Ruoss ... majoring in quantitative economics ... carries a 3.87 grade-point average overall.

RUOSS' CAREER STATS

Rushing	Att	Yds	Avg	TD	Long	100-Yd	
2018			DID NOT	SEE ANY	ACTION		
2019	29	109	3.8	1	26	0	
2020	0	0	0.0	0	0	0	
TOTALS	29	109	3.8	1	26	0	

Receiving	Rec	Yds	Avg	TD	Long	100-Yd	
2018	DID NOT SEE ANY ACTION						
2019	0	0	0.0	0	0	0	
2020	0	0	0.0	0	0	0	
TOTALS	0	0	0.0	0	0	0	

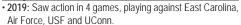
	SEASON HIGHS	CAREER HIGHS
Carries		9 at Notre Dame (11-16-19)
Rush Yds		44 at Notre Dame (11-16-19)
Long Rush		26 at Notre Dame (11-16-19)

GAME-BY-GAME		Rus	hing			Rece	iving	
Game (Date)	Att	Yds	TD	Avg	Att	Yds	TD	Avg
Holy Cross (8-31-19)	4	10	1	2.5	0	0	0	0.0
East Carolina (9-14-19)	3	24	0	8.0	0	0	0	0.0
at Memphis (9-26-19)	8	18	0	2.2	0	0	0	0.0
Air Force (10-5-19)	0	0	0	0.0	0	0	0	0.0
USF (10-19-19)	1	1	0	1.0	0	0	0	0.0
at UConn (11-1-19)	4	12	0	3.0	0	0	0	0.0
at Notre Dame (11-16-19)	9	44	0	4.9	0	0	0	0.0
SMU (11-23-19)	0	0	0	0.0	0	0	0	0.0
vs. Army (12-14-19)	0	0	0	0.0	0	0	0	0.0
vs. Kansas State (12-31-19)	0 (0	0	0.0	0	0	0	0.0
BYU (9-7-20)	0	0	0	0.0	0	0	0	0.0
at Tulane (9-19-20)	0	0	0	0.0	0	0	0	0.0
at Air Force (10-3-20)	0	0	0	0.0	0	0	0	0.0
Temple (10-10-20)	0	0	0	0.0	0	0	0	0.0
at East Carolina (10-17-20)	0	0	0	0.0	0	0	0	0.0
Houston (10-24-20)	0	0	0	0.0	0	0	0	0.0
at SMU (10-31-20)	0	0	0	0.0	0	0	0	0.0
Memphis (11-28-20)	0	0	0	0.0	0	0	0	0.0
Tulsa (12-5-20)	0	0	0	0.0	0	0	0	0.0
at Army (12-12-20)	0	0	0	0.0	0	0	0	0.0

99 > ALEFOSIO SAIPAIA

NOSE GUARD | JR. | 6-0 | 300 | FORT COLLINS, COLO.

- · At Navy: Enters the fall second on the depth chart at nose guard ... has earned one varsity letter.
- 2020: A starter in 1 of the 7 games in which he played ... recovered a Rahjai Harris fumble at East Carolina in what was his first-career fumble recovery and the team's first of the year ... made his first-collegiate start in the Mids' contest at Air Force ... recorded the first two tackles of his career in the Mids' opener against BYU ... also credited with a quarterback hurry.



· High School / Personal: A 2018 graduate of McKinley

Senior High School, Saipaia attended the Naval Academy Prep School during the 2018-19 academic year ... a multi-year football letterwinner who who garnered Second-Team All-State (Colo.) honors as a senior ... also named First-Team All-County and First-Team All-North East Ohio his senior year ... played in the 2017 Ohio North-South All-Star Game ... also received offers from Air Force and Army ... grandfather, lamafana Saipaia, played basketball at San Diego State ... father was an offensive lineman at Colorado State and went on to spend nearly a decade playing in the NFL for six different franchises (New Orleans Saints, Tennessee Titans, Oakland Raiders, Denver Broncos, St. Louis Rams, Detroit Lions) ... uncle, Davis Myashiro-Saipaia, played football at Oregon ... cousin, Tiai Salanoa, played football at Montana State ... cousins, Lahni and Leah Salanoa, both attended Hawai'i where they were members of the women's basketball team ... son of Blaine and Ruby Ann Saipaia ... majoring in English.

SAIPAIA'S CAREER STATS

Defense	Tkls	TFL-Yds	Sack-Yds	Int	PBU	FR	FF
2019	0	0-0	0-0	0	0	0	0
2020	2	0-0	0-0	0	0	1-0	0
TOTALS	2	0-0	0-0	0	0	1-0	0

	SEASON HIGHS	CAREER HIGHS
Tackles	2 vs. BYU (9-7)	2 vs. BYU (9-7-20)
FR	1 at East Carolina (10-17)	1 at East Carolina (10-17-20)

U-A-TT TFL-Yds Sacks Int PBU FF FR Blk

GAME-BY-GAME

Game (Date)

East Carolina (9-14-19)	0-0-0	0-0	0-0	0	0	0	0	0
Air Force (10-5-19)	0-0-0	0-0	0-0	0	0	0	0	0
USF (10-19-19)	0-0-0	0-0	0-0	0	0	0	0	0
at UConn (11-1-19)	0-0-0	0-0	0-0	0	0	0	0	0
BYU (9-7-20)	1-1-2	0-0	0-0	0	0	0	0	0
at Air Force (10-3-20)	1-1-2	0-0	0-0	0	0	0	0	0
at East Carolina (10-17-20)	0-0-0	0-0	0-0	0	0	0	1-0	0
Houston (10-24-20)	0-0-0	0-0	0-0	0	0	0	0	0
at SMU (10-31-20)	0-0-0	0-0	0-0	0	0	0	0	0
Memphis (11-28-20)	0-0-0	0-0	0-0	0	0	0	0	0
Tulsa (12-5-20)	0-0-0	0-0	0-0	0	0	0	0	0





PLAYER PROFILES

85 > MICHAEL SALISBURY

WIDE RECEIVER | SR. | 6-2 | 194 | SHELBYVILLE, TENN.

- At Navy: Moved from linebacker to wide receiver and will look to crack the depth chart this fall ... expected to be a key special teams performer as well ... has earned 1 varsity letter.
- 2020: A member of the punt return and kickoff return squads, he appeared in 9 contests including making his collegiate debut in the Tulane game.
- 2018, '19: Did not see any varsity action.
- High School / Personal: A 2017 graduate of Shelbyville Central High School, Salisbury attended the Naval Academy Prep School during the 2017-18 academic year ... a twosport athlete who earned letters in football (4) and wrestling



(3) ... earned All-State (Tenn.) and all-region recognition in football and wrestling his senior year ... served as team captain of both the football and wrestling teams as a senior ... member of the football and wrestling teams that claimed back-to-back district and region titles (2015, '16) ... moved to Shelbyville in the middle of the football season his senior year, playing the final 6 games of the season with the team ... also received offers from Air Force, Army and Wofford ... father, Keith, a former Navy SEAL, is a 1991 graduate of the Naval Academy and was a member of the Mids' baseball team ... son of Keith and Missy Salisbury ... majoring in quantitative economics ... carries a 3.21 grade-point average.

4 > EBISSA SAMBO

CORNERBACK | JR. | 5-10 | 169 | LAUREL, MD.

- At Navy: Enters the fall third on the depth chart at corner ... has earned one varsity letter.
- 2020: A member of the punt return squad, he appeared in 7 of the Mids' 10 contests ... made his collegiate debut in the Tulane game.
- 2019: Did not see any varsity action.
- High School / Personal: A 2018 graduate of Reservoir High School, Sambo attended the Naval Academy Prep School during the 2018-19 academic year ... a two-sport athlete who earned letters in football (3) and track & field (3) ... a two-time All-Country performer in football, who earned honorable mention honors as a junior and first-team accolades as a



senior ... served as captain of the football team his senior year and was named the team MVP ... as a freshman, helped lead Reservoir HS to the region football title and for the first time in school history, the Maryland Class 3A State Semifinals ... earned First-Team All-County recognition in track & field his senior year ... helped lead his high school to three consecutive region team titles (2016-18) ... was the 2018 Howard County long jump champion ... also received an offer from Army ... member of the National Honor Society ... graduated in the top 15 percent of his class ... recipient of the Reservoir HS Outstanding Senior Award ... served as president of the Alpha Achievers Chapter of Reservoir HS ... was born in Ethiopia ... son of Wagari and Shashitu Sambo ... quantitative economics major.

56 > MAX SANDLIN

RAIDER | JR. | 6-4 | 220 | CHANDLER, ARIZ.

- · At Navy: Enters the fall third on the depth chart at Raider.
- 2020: Appeared in 2 contests, including making his collegiate debut in the Mids' win over Temple ... recorded his first-collegiate tackle in the loss to Houston.
- 2019: Did not see any varsity action.
- High School / Personal: A 2019 graduate of Chandler High School, Sandlin was a two-sport athlete who earned letters in football (3) and lacrosse ... garnered All-State (Ariz.) honors as a senior and was named the Chandler Unified School District (CUSD) Defensive Player of the Year ... earned honorable mention status on the 2018 American Family Insurance ALL-USA Arizona team as a senior ... member of



Chandler football teams that won three consecutive Arizona Class 6A State Championships (2016-18) ... also received offers from Air Force and Army ... graduated with high honors ... his grandfather and father both served in the Marine Corps, his mother was in the Army and his sister is currently serving in the Navy ... son of Mitch and Belle Sandlin ... majoring in general engineering.

SANDLIN'S CAREER STATS

Defense	Tkls	TFL-Yds	Sack-Yds	Int	PBU	FR	FF
2019	DID NOT SEE ANY ACTION						
2020	1	0-0	0-0	0	0	0	0
TOTALS	1	0-0	0-0	0	0	0	0

	SEASON HIGHS	CAREER HIGHS
Tackles	1 vs. Houston (10-24)	1 vs. Houston (10-24-20)
TFL		
Sacks		
INT		
PBU		
FF		
FR		

GAME-BY-GAME

Game (Date)	U-A-TT	TFL-Yds	Sacks	Int F	PBU	FF	FR	Blk
Temple (10-10-20)	0-0-0	0-0	0-0	0	0	0	0	0
Houston (10-24-20)	1-0-1	0-0	0-0	0	0	0	0	0

51 > NICHOLAS STRAW

RAIDER | JR. | 6-2 | 230 | LEBANON, OHIO

- At Navy: Enters the fall as the starter at Raider ... has earned one varsity letter.
- 2020: A starter in 7 of the 9 games in which he played ... started the year at linebacker before moving to raider ... closed out the year with 40 tackles, including 3.5 tackles for a loss and a sack ... posted a career-high 10 tackles against Army ... recorded 5 tackles and had 2 QB hurries against Tulsa ... turned in 4 tackles, including a tackle for a loss, against Memphis ... also credited with a QB hurry ... produced 6 solo stops at SMU, including a tackle for a loss ... pitched in a pair of tackles against Houston ... a starter at East Carolina, he produced 8 tackles, including his first-



career tackles for a loss and his first-career sack ... made his first-career start in the Mids' win over Temple where he posted a pair of tackles ... made his collegiate debut in the Mids' opener against BYU where he recorded 3 tackles.

- 2019: Did not see any varsity action.
- High School / Personal: A 2019 graduate of Lebanon High School, Straw was a two-sport
 athlete who earned letters in football (3) and wrestling (1) ... garnered All-State (Ohio), AllCounty and All-League honors in football his senior year ... served as captain of the football
 team as a senior ... member of Student Council ... son of Christopher and Janella Straw





PLAYER PROFILES

.. named to the Commandant's List the fall of his freshman year ... majoring in physics.

STRAW'S CAREER STATS

Defense	Tkls	TFL-Yds	Sack-Yds	Int	PBU	FR	FF
2019			DID NOT SEE	ANY AC	TION		
2020	40	3.5-7	1-2	0	0	0	0
TOTALS	40	3.5-7	1-2	0	0	0	0

	SEASON HIGHS	CAREER HIGHS
Tackles	10 at Army (12-12)	10 at Army (12-12-20)
TFL	1.5 at East Carolina (10-17)	1.5 at East Carolina (10-17-20)
Sacks	1 at East Carolina (10-17)	1 at East Carolina (10-17-20)

GAME-BY-GAME

Game (Date)	U-A-TT	TFL-Yds	Sacks	Int F	PBU	FF	FR	Blk
BYU (9-7-20)	2-1-3	0-0	0-0	0	0	0	0	0
at Air Force (10-3-20)	0-0-0	0-0	0-0	0	0	0	0	0
Temple (10-10-20)	1-1-2	0-0	0-0	0	0	0	0	0
at East Carolina (10-17-20)	2-6-8	1.5-2	1-2	0	0	0	0	0
Houston (10-24-20)	1-1-2	0-0	0-0	0	0	0	0	0
at SMU (10-31-20)	6-0-6	1-4	0-0	0	0	0	0	0
Memphis (11-28-20)	3-1-4	1-1	0-0	0	0	0	0	0
Tulsa (12-5-20)	2-3-5	0-0	0-0	0	0	0	0	0
at Army (12-12-20)	2-8-10	0-0	0-0	0	0	0	0	0

20 > DANIEL TAYLOR

SLOT BACK | SR. | 5-10 | 180 | FRANKLIN, TENN.

- · At Navy: Enters the fall battling for playing time at slot back ... moved from the secondary to slot back in the spring ... has earned one varsity letter.
- · 2020: Did not see any varsity action.
- 2019: Appeared in 10 contests, including making his collegiate debut in the Mids' win over Holy Cross in the opener ... closed out the year with 5 tackles and broke up a pass ... turned in a tackle at UConn ... made a solo tackle in the Homecoming win over Tulane ... chipped in a solo stop against USF ... contributed a tackle and broke up a pass, the first of his career, at Tulsa ... recorded his first collegiate tackle in Navy's opener against Holy Cross



- 2018: Did not see any varsity action.
- · High School / Personal: A 2018 graduate of Brentwood Academy, Taylor was a threesport athlete who earned letters in football (4), soccer (3) and track & field (2) ... a two-time All-State (Tenn.) selection in football, who also received all-region honors three times ... also received offers from Air Force, Army, Appalachian State and Charlotte ... a member of the National Honor Society ... comes from an incredibly athletic family ... father, Daniel, played baseball at Southeastern ... mother, Marlena, ran track at LSU ... cousins Ryan Clark (LSU, 1998-01 / New York Giants, Washington Redskins, Pittsburgh Steelers), Brandon Taylor (LSU, 2008-11 / San Diego Chargers), Curtis Taylor (LSU, 2005-08 / Oakland Raiders, Arizona Cardinals, San Francisco 49ers) and Jhyryn Taylor (LSU, 2009) played football at LSU ... current LA Rams cornerback Jalen Ramsey was Taylor's "Big Brother" for Brentwood Academy's mentoring program when Taylor was in the seventh grade ... son of Daniel Taylor and Marlena Gross-Taylor ... majoring in oceanography.

40 > MALCOLM TERRY II

FULLBACK | SO. | 5-9 | 205 | ODENTON, MD.

- · At Navy: Enters the fall third on the depth chart at fullback . put on 19 pounds in the offseason ... switched from slot back to fullback in the spring.
- · 2020: Did not see any varsity action.
- · High School / Personal: A 2020 graduate of Gonzaga College High School in Washington, D.C., Terry II was a four-year football letter winner ... two-time (2018, '19) All-Washington Catholic Athletic Conference selection ... led the football team to the 2018 WCAC title ... served as football team captain his senior year ... received 6 FBS and FCS offers ... high school teammate of Navy football players Mitchell Johns (Sr.), John Marshall (Jr.), Aaron Davis



(So.) and Colin O'Connor (So.) ... father is a retired Navy special warfare officer ... his grandfathers on both sides of the family served in the Army ... son of Jae and Kimberly Terry ... majoring in political science.

67 > BRYCE TEXEIRA

OFFENSIVE TACKLE | SR. | 6-2 | 282 | WAUKESHA, WIS.

- · At Navy: Enters the fall second on the depth chart at left tackle ... also has the ability to play either guard position ... dropped 15 pounds in the offseason ... has earned one varsity letter.
- · 2020: A starter in 6 of the 10 games in which he played ...for the season, Navy averaged 275.0 yards of total offense, 177.6 yards on the ground and 97.4 yards through the air ... the line allowed the Mids to throw for 200-plus yards in back-to-back contests (239 at SMU, 206 vs. Houston) ... it's the first time Navy has thrown for 200-plus yards in backto-back games since 1994 when Navy threw for 242 yards vs. Rice and followed up with 361 yards against Army ...



Navy amassed a season-high 430 yards (191R, 239P) of total offense at SMU, including a season-high 239 yards passing ... both Tyger Goslin (123) and Dalen Morris (116) threw for over 100 yards, becoming the first Navy QB tandem to throw for 100 yards each since Zach Abey (111) and Garret Lewis (110) did it at Temple on Nov. 2, 2017 ... in the loss to Houston, Dalen Morris (10-18, 206 yds) became the first Navy QB to throw for over 200 yards since Will Worth threw for 299 yards at USF on Oct. 28, 2016 ... additionally, the Mids finished with 372 yards (166R, 206P) of total offense against the Cougars ... the line held for the Mids to produce 318 yards of total offense, including a season-high 288 rushing yards at East Carolina ... fullbacks Nelson Smith (157 yds) and Jamale Carothers (82 yds) combined for 239 of the Mids' 288 rushing yards and scored 3 of the 4 touchdowns ... with a career-high 157 yards, Smith became the first Navy fullback since 2015 (Chris Swain) to eclipse 100 yards in back-to-back games ... part of an offensive line that paved the way for Navy to post 299 yards of total offense (251R, 48P) in its win over Temple ... made his first-collegiate start in the Tulane game where the line was stout in the second half and helped pave the way for Navy to overcome a 24-point deficit and defeat Tulane, 27-24 ... it was the largest comeback in school history ... after amassing just 59 yards ot total offense (45R, 14P) in the opening half, the offense finished the game with 350 yards of total offense including 146 yards through the air ... made his collegiate debut in the Mids' opener against BYU.

- · 2019: Did not see any varsity action.
- 2018: Did not see any varsity action.
- High School / Personal: A 2018 graduate of Waukesha West High school, Texeira was a two-sport athlete who earned letters in football (3) and track & field (2) ... a three-time all-conference football selection who garnered All-State (Wis.) recognition his senior year ... recipient of the 2017 Joe Thomas Award for the best senior offensive lineman in the state of Wisconsin ... also received an offer from Air Force ... member of the National Honor Society ... brother, Lukas, is a graduate of the Air Force Academy where he was also a member of the gymnastics team ... son of David and Lisa Texeira ... majoring in political science ... carries a 3.06 grade-point average.





PLAYER PROFILES

45 > TAMA TUITELE

LINEBACKER | JR. | 6-1 | 237 | AURORA, COLO.

- At Navy: Enters the fall battling Johnny Hodges for the starting job at WILL linebacker... dropped 12 pounds in the offseason ... has earned two varsity letters.
- 2020: A starter in 6 of the 8 games in which he played ... finished the year fourth on the team in tackles with 52, including 3 tackles for a loss ... tied for second in the nation in forced fumbles with 4 ... produced 7 tackles against Tulsa ... recorded 7 tackles, including 6 solo stops, against Memphis ... also turned in a tackle for a loss ... missed the opening quarter of the SMU game due to a second-half targeting call against Houston ... posted 5 tackles and forced a fumble, his third of the year, that was recovered by teammate Marcus



Wiggins ... turned in 2 tackles against Houston before being called for targeting early in the third quarter ... returned to the field at East Carolina where he contributed 6 tackles, including a tackle for a loss and forced his second fumble of the season (recovered by Alefosio Saipaia) ... sat out the Temple game with an injury ... posted 6 tackles at Air Force and jarred the ball loose for a fumble (AF retained) ... helped spark a defensive effort that saw the Mids hold Tulane scoreless in the second half and to just 82 yards of total offense over the final 30 minutes of a 27-24 victory ... paced Navy with a career-high 11 tackles, including a tackle for a loss against the Green Wave ... returned to the field for the first time since last October, posting 7 tackles against BYU in the opener.

- 2019: A starter in 4 of the 6 games in which he played before suffering a season-ending injury against USF ... on the year he posted 19 tackles, including half a tackle for loss ... produced 6 tackles in the win at Tulsa ... paced the Mids with 5 solo tackles at Memphis ... also credited with a QB hurry ... making just his second-career appearance, he earned the start against East Carolina at WILL linebacker ... turned in 5 tackles, including a half a tackle for loss ... made his collegiate debut in the Mids' win over Holy Cross in the opener.
- High School / Personal: A 2018 graduate of Regis Jesuit High School, Tuitele attended the Naval Academy Prep School during the 2018-19 academic year ... a three-sport athlete who earned letters in basketball (2), football (3) and track & field (4) ... received offers from 8 programs, including Air Force and Army ... performs the fire knife, which stems from the Samoan culture and has become an integral part of any Polynesian Luau or show ... his uncle, Saga Tuitele, is the offensive line coach at Army ... son of Maugaula and Trisha Tuitele ... majoring in general science.

TUITELE'S CAREER STATS

Defense	Tkls	TFL-Yds	Sack-Yds	Int	PBU	FR	FF
2019	19	0.5-0	0-0	0	0	0	0
2020	52	3-3	0-0	0	0	0	4
TOTALS	71	3.5-3	0-0	0	0	0	4

	SEASON HIGHS	CAREER HIGHS
Tackles	11 at Tulane (9-19)	11 at Tulane (9-19-20)
TFL	1 (3x; last vs. Memphis, 11-28)	1 (3x; last vs. Memphis, 11-28-20)
FF	1 (4x; last at SMU, 10-31)	1 (4x; last at SMU, 10-31-20)

GAME-BY-GAME

Game (Date)	U-A-TT	TFL-Yds	Sacks	Int	PBU	FF	FR	Blk
Holy Cross (8-31-19)	0-0-0	0-0	0-0	0	0	0	0	0
East Carolina (9-14-19)	1-4-5	0.5-0	0-0	0	0	0	0	0
at Memphis (9-26-19)	5-0-5	0-0	0-0	0	0	0	0	0
Air Force (10-5-19)	0-0-0	0-0	0-0	0	0	0	0	0
at Tulsa (10-12-19)	2-4-6	0-0	0-0	0	0	0	0	0
USF (10-19-19)	0-3-3	0-0	0-0	0	0	0	0	0
BYU (9-7-20)	3-4-7	0-0	0-0	0	0	0	0	0
at Tulane (9-19-20)	9-2-11	1-1	0-0	0	0	0	0	0
at Air Force (10-3-20)	5-1-6	0-0	0-0	0	0	1	0	0
at East Carolina (10-17-20)	5-1-6	1-1	0-0	0	0	1	0	0
Houston (10-24-20)	1-1-2	0-0	0-0	0	0	0	0	0
at SMU (10-31-20)	5-0-5	0-0	0-0	0	0	1	0	0
Memphis (11-28-20)	6-1-7	1-1	0-0	0	0	1	0	0
Tulsa (12-5-20)	3-4-7	0-0	0-0	0	0	0	0	0
·								

87 > JAYDEN UMBARGER

WIDE RECEIVER | SO. | 6-0 | 190 | BALTIMORE, MD.

- At Navy: Enters the fall listed third on the depth at wide receiver ... moved from quarterback to wide receiver halfway through spring ball and was impressive.
- 2020: Did not see any varsity action.
- High School / Personal: A 2019 graduate of Archbishop Spalding High School in Severn, Md., Umbarger attended the Naval Academy Prep School during the 2019-20 academic year ... garnered All-State (Md.), All-County, All-Metro and All-Conference honors his senior year ... member of the National Honor Society ... also received an offer from Army ... high school teammate of 2021 graduate and Navy football player Evan Fochtman ... son of Glenn and Amaris



Umbarger ... majoring in political science ... carries a 3.80 grade-point average.

80 > MARK WALKER

WIDE RECEIVER | JR. | 6-2 | 203 | PATERSON, N.J.

- At Navy: Enters the fall as a starter at wide receiver ... has earned 2 varsity letters.
- 2020: A starter in 5 of the 10 games in which he played, including each of the last 3 ... finished the year with a teamhigh 13 catches for 175 yards (13.5 yds/catch) ... also carried the ball 5 times for 8 yards ... had Navy's only reception of the Army game for a gain of 9 yards ... was also tackled in the end zone for a 14-yard loss and a safety by the Black Knights ... caught a career-best 3 passes for 29 yards, including a 14-yarder from Xavier Arline against Tulsa ... also made a tackle ... made the start against Memphis where he caught 2 passes for 38 yards and carried the ball once for a gain of 5



... caught 1 pass for 4 yards and carried the ball once for 9 yards at SMU ... caught a single pass for an 8-yard gain against Houston ... ran a reverse that picked up 6 yards at East Carolina ... gained 9 yards on his only reception at Air Force ... also returned 1 punt for 9 yards ... caught 2 passes for 58 yards in the win at Tulane, including a career-long 44-yard reception from Dalen Morris that set up the first of two 1-yard TD runs by Nelson Smith ... also returned a punt 2 yards and on his first-career kick return, he gained 34 yards ... also made a solo tackle on special teams ... made his first-collegiate start in the Mids' opener against BYU where he caught 2 passes for 20 yards, carried the ball once for 2 yards and returned his first-career punt for 12 yards.

- 2019: Appeared in 6 games, including making his collegiate debut in the Mids' win over USF ... on his first-career carry, ran a reverse for a gain of 13 yards at Houston.
- High School / Personal: A 2018 graduate of Saint Peter's Preparatory School, Walker attended the East Coast Prep in Barrington, Mass. during the 2018-19 academic year ... a two-sport athlete who earned letters in basketball (2) and football (3) ... high school teammate of junior quarterback Maasai Maynor ... member of the National Honor Society ... son of Mark and Judy Walker ... majoring in quantitative economics.

TD

Avg

WALKER'S CAREER STATS

Att

Yds

Rushing

2019	1	13	13.0	0	13	0	
2020	5	8	1.6	0	9	0	
TOTALS	6	21	3.5	0	13	0	
Receiving	Rec	Yds	Avg	TD	Long	100-Yd	
2019	0	0	0.0	0	0	0	
2020	13	175	13.5	0	44	0	
TOTALS	13	175	13.5	0	44	0	
Kick Return		Att	Yds	Avg	TD	Long	
2019		0	0	0.0	0	0	
2020		1	34	34.0	0	34	
TOTALS		1	34	34.0	0	34	

Long 100-Yd

PLAYER PROFILES

Punt Return	Att	Yds	Avg	TD	Long
2019	0	0	0.0	0	0
2020	9	25	2.8	0	12
TOTALS	9	25	2.8	0	12

	05400011110110	OADEED INOUG
	SEASON HIGHS	CAREER HIGHS
Carries	1 (5x; last at Army, 12-12)	1 (6x; last at Army, 12-12-20)
Rush Yds	9 at SMU (10-31)	13 at Houston (11-30-19)
Long Rush	9 at SMU (10-31)	13 at Houston (11-30-19)
Rec	3 vs. Tulsa (12-5)	3 vs. Tulsa (12-5-20)
Rec Yds	58 at Tulane (9-19)	58 at Tulane (9-19-20)
Long Rec	44 at Tulane (9-19)	44 at Tulane (9-19-20)
Kick Returns	1 at Tulane (9-19)	1 at Tulane (9-19-20)
Kick Ret Yds	34 at Tulane (9-19)	34 at Tulane (9-19-20)
Long Kick Ret	34 at Tulane (9-19)	34 at Tulane (9-19-20)
Punt Returns	3 at Army (12-12)	3 at Army (12-12-20)
Punt Ret Yds	12 vs. BYU (9-7)	12 vs. BYU (9-7-20)
Long Punt Ret	12 vs. BYU (9-7)	12 vs. BYU (9-7-20)

GAME-BY-GAME		Rus	hing			Rece	iving	I
Game (Date)	Att	Yds	TD	Avg	Att	Yds	TD	Avg
USF (10-19-19)	0	0	0	0.0	0	0	0	0.0
at UConn (11-1-19)	0	0	0	0.0	0	0	0	0.0
at Notre Dame (11-16-19)	0	0	0	0.0	0	0	0	0.0
SMU (11-23-19)	0	0	0	0.0	0	0	0	0.0
at Houston (11-30-19)	1	13	0	13.0	0	0	0	0.0
vs. Kansas State (12-31-19) 0	0	0	0.0	0	0	0	0.0
BYU (9-7-20)	1	2	0	2.0	2	20	0	10.0
at Tulane (9-19-20)	0	0	0	0.0	2	58	0	29.0
at Air Force (10-3-20)	0	0	0	0.0	1	9	0	9.0
Temple (10-10-20)	0	0	0	0.0	0	0	0	0.0
at East Carolina (10-17-20)	1	6	0	6.0	0	0	0	0.0
Houston (10-24-20)	0	0	0	0.0	1	8	0	8.0
at SMU (10-31-20)	1	9	0	9.0	1	4	0	4.0
Memphis (11-28-20)	1	5	0	5.0	2	38	0	19.0
Tulsa (12-5-20)	0	0	0	0.0	3	29	0	9.7
at Army (12-12-20)	1	(14)	0	(14.0)	1	9	0	9.0

O > CHANCE WARREN SLOT BACK | SR. | 5-10 | 190 | ENTERPRISE, ALA.

- At Navy: Elected as one of four team captains by his teammates, which is one of the greatest honors a Navy student-athlete can receive ... enters the fall as a starter at slot back ... has earned 2 varsity letters ... came to Navy as a slot back, moved to wide receiver his sophomore year and back to slot back his junior year.
- 2020: A starter in 3 of the 10 games in which he played ... finished the season with 95 yards rushing on 29 carries and 3 touchdowns, while also catching 6 passes for 94 yards ... carried the ball 5 times for 10 yards against Tulsa ... returned 4 kicks for 101 yards, and featured a career-long 37-yard return ... it was also the longest return by the Mids during



the season ... returned his first-career punt, a gain of just 1 yard ... made the start against Memphis where he carried the ball 5 times for 15 yards, caught a career-long tying 41-yard pass from Tyger Goslin and attempted a pass ... carried the ball a career-high 8 times for a career-high 56 yards and a career-high 2 touchdowns (7, 19 yds) at SMU ... also caught a season-long 21-yard pass and attempted a pass ... returned a kickoff 21 yards ... carried the ball 3 times for 15 yards and featured a 1-yard touchdown run, his first as a slot back, in the Mids' win over Temple ... also returned a kick for 29 yards ... caught a career-best 3 passes for 22 yards at Air Force ... carried the ball 3 times for 16 yards, caught a 10-yard pass and returned a kick in Navy's come-from-behind victory over Tulane ... had a long run of 20 yards against the Green Wave, just 2 yards shy of his career long ... made his

first-collegiate start at slot back in the Mids' opener against BYU ... returned a kickoff for 20 yards.

- 2019: A starter in 1 of the 12 games in which he played ... closed out the year with 70 yards rushing and a pair of touchdowns on just 5 carries ... caught 6 passes for 91 yards and a TD ... completed 2 (Air Force, Army) of his 3 (Air Force, Notre Dame, Army) passing attempts for 19 yards and a touchdown (Army) ... his lone carry against Kansas State in the Liberty Bowl was a 20-yard touchdown ... also caught a career-long 41-yard pass from CJ Williams on fourth-and-three with 23 seconds left in the fourth quarter that set up the game-winning field goal ... threw a 1-yard touchdown pass to fullback Jamale Carothers against Army ... it was Navy's only pass of the game and was the first passing touchdown of his career ... made his first-collegiate start in the Mids' win at Houston ... scored his firstcollegiate rushing touchdown on a 22-yard reverse against SMU ... also caught an 8-yard pass ... chipped in a tackle against Tulane ... returned a pair of kicks at Tulsa for 30 yards, including a 17-yarder ... fumbled the opening kickoff and was recovered by the Golden Hurricane ... played one of his best games in the win over Air Force where he threw an 18-yard completion on a reverse to Tazh Maloy which sparked Navy's game-winning drive ... carried the ball once for a gain of 9 yards ... also returned the first 4 kicks of his career for 89 yards, including a Navy season-best return of 27 yards ... caught 2 passes for 20 yards at Memphis, including a 17-yarder for his first career touchdown ... also carried the ball twice (his first-collegiate carries) for 19 yards ... made his collegiate debut in the Mids' season-opening victory over Holy Cross where he caught 2 passes for 22 yards.
- 2018: Did not see any varsity action.
- High School / Personal: A 2018 graduate of Enterprise High School, Warren was a two-sport athlete who earned letters in baseball (4) and football (4) ... an All-State (Ala.) selection in football and baseball ... served as team captain of both football and baseball ... was a North-South All-Star selection in baseball ... also received offers from Air Force, Army, Davidson and Morehead State ... a member of the National Honor Society ... son of Chris and Shannon Warren ... majoring in operations research.

WARREN'S CAREER STATS

Rushing	Att	Yds	Avg	TD	Long	100-Yd	
2018		D	ID NOT SE	E ANY AC	CTION		
2019	5	70	14.0	2	22	0	
2020	29	95	3.3	3	20	0	
TOTALS	34	165	4.9	5	22	0	

Receiving	Rec	Yds	Avg	TD	Long	100-Yd	
2018	DID NOT SEE ANY ACTION						
2019	6	91	15.2	1	41	0	
2020	6	94	15.7	0	41	0	
TOTALS	12	185	15.4	1	41	0	

Cmp	Att	Pct	Yds	Int	TD	100-yd
2	3	66.7	19	0	1	0
0	2	0.00	0	0	0	0
2	5	40.0	19	0	1	0
	2 0 2		DID NOT SE 2 3 66.7 0 2 00.0	DID NOT SEE ANY AC 2 3 66.7 19 0 2 00.0 0	DID NOT SEE ANY ACTION 2 3 66.7 19 0 0 2 00.0 0 0	DID NOT SEE ANY ACTION 2 3 66.7 19 0 1 0 2 00.0 0 0

^{*} sacked before getting off an attempt (BYU)

Kick Returns	Att	Yds	Avg	TD	Long			
2018	DID NOT SEE ANY ACTION							
2019	0	0	0.0	0	0			
2020	1	1	1.0	0	1			
TOTALS	1	1	1.0	0	1			

ı	Kick Returns	Att	Yds	Avg	TD	Long			
	2018	DID NOT SEE ANY ACTION							
	2019	6	119	19.8	0	27			
	2020	8	173	21.6	0	37			
	TOTALS	14	292	20.9	0	37			

PLAYER PROFILES

	SEASON HIGHS	CAREER HIGHS
Carries	8 at SMU (10-31)	8 at SMU (10-31-20)
Rush Yds	56 at SMU (10-31)	56 at SMU (10-31-20)
Rush TDs	2 at SMU (10-31)	2 at SMU (10-31-20)
Long Rush	20 at Tulane (9-19)	22 vs. SMU (11-23-19)
Rec	3 at Air Force (10-3)	3 at Air Force (10-3-20)
Rec Yds	41 vs. Memphis (11-28)	41 (2x; last vs. Memphis, 11-28-20)
Rec TDs		1 at Memphis (9-26-19)
Long Rec	41 vs. Memphis (11-28)	41 (2x; last vs. Memphis, 11-28-20)
Pass Comp		1 (2x; last vs. Army, 12-14-19)
Pass Att	1 (2x; last vs. Memphis, 11-28)	1 (5x; last vs. Memphis, 11-28-20)
Pass Yds		18 vs. Air Force (10-5-19)
Pass TDs		1 vs. Army (12-14-19)
Long Pass		18 vs. Air Force (10-5-19)
Punt Returns	1 vs. Tulsa (12-5)	1 vs. Tulsa (12-5-20)
Punt Ret Yds	1 vs. Tulsa (12-5)	1 vs. Tulsa (12-5-20)
Long Punt Ret	1 vs. Tulsa (12-5)	1 vs. Tulsa (12-5-20)
Kick Returns	4 vs. Tulsa (12-5)	4 (2x; last vs. Tulsa, 12-5-20)
Kick Ret Yds	101 vs. Tulsa (12-5)	101 vs. Tulsa (12-5-20)
Long Kick Ret	37 vs. Tulsa (12-5)	37 vs. Tulsa (12-5-20)

GAME-BY-GAME		Rus	hing			Receiving			
Game (Date)	Att	Yds	TD	Avg	Att	Yds	TD	Avg	
Holy Cross (8-31-19)	0	0	0	0.0	2	22	0	11.0	
at Memphis (9-26-19)	2	19	0	9.5	2	20	1	10.0	
Air Force (10-5-19)	1	9	0	9.0	0	0	0	0.0	
at Tulsa (10-12-19)	0	0	0	0.0	0	0	0	0.0	
USF (10-19-19)	0	0	0	0.0	0	0	0	0.0	
Tulane (10-26-19)	0	0	0	0.0	0	0	0	0.0	
at UConn (11-1-19)	0	0	0	0.0	0	0	0	0.0	
at Notre Dame (11-16-19)	0	0	0	0.0	0	0	0	0.0	
SMU (11-23-19)	1	22	1	22.0	1	8	0	8.0	
at Houston (11-30-19)	0	0	0	0.0	0	0	0	0.0	
vs. Army (12-14-19)	0	0	0	0.0	0	0	0	0.0	
vs. Kansas State (12-31-19)	1	20	1	20.0	1	41	0	41.0	
BYU (9-7-20)	2	(10)	0	(5.0)	0	0	0	0.0	
at Tulane (9-19-20)	3	16	0	5.3	1	10	0	10.0	
at Air Force (10-3-20)	0	0	0	0.0	3	22	0	7.3	
Temple (10-10-20)	3	15	1	5.0	0	0	0	0.0	
at East Carolina (10-17-20)	2	1	0	0.5	0	0	0	0.0	
Houston (10-24-20)	0	0	0	0.0	0	0	0	0.0	
at SMU (10-31-20)	8	56	2	7.0	1	21	0	21.0	
Memphis (11-28-20)	5	15	0	3.0	1	41	0	41.0	
Tulsa (12-5-20)	5	10	0	2.0	0	0	0	0.0	
at Army (12-12-20)	1	(8)	0	(8.0)	0	0	0	0.0	

14 > EVAN WARREN

KICKER | SO. | 5-10 | 176 | FINKSBURG, MD.

- At Navy: Enters the fall listed as the backup kicker and the backup on kickoffs ... put on 16 pounds in the offseason.
- 2020: Did not see any varsity action.
- High School / Personal: A 2020 graduate of Westminster Senior High School in Westminster, Md., Warren was a three-sport athlete who earned letters in football (3) and tennis (3) and also was a member of the lacrosse team ... three-time (2017, '18, '19) First-Team All-County and All-Conference (2018, '19 first team and 2017 second team) selection ... 2019 Second-Team All-State (Md.) ... 2019 Blue-Grey All-American ... 2019 Maryland Crab Bowl All-Star ... 2019 Baltimore Touchdown Club All-Star ... 2019 National



Football Foundation and College Hall of Fame Baltimore Chapter award winner and named to National Team of Distinction ... 2019 NIAAA and MSADA State Student-Athlete

Award winner ... 2019 MPSSAA & AllState Foundation Minds in Motion Scholar-Athlete Scholarship winner ... 2018 Baltimore Touchdown Club "Super 22" selection ... 2018 Chris Sailer Kicking "Top 12 Camp" selection ... named to Carroll County All-Decade Team ... served as football team captain his senior year ... led the football team to three straight appearances (2017, '18, '19) in the state quarterfinals ... served as Student Government President and was a student member on the Carroll County Board of Education (2018-19) ... member of the National, English and Math Honor Societies ... named AP Scholar with Distinction ... high school teammate of fellow Navy football sophomore Jacob Busic ... also received offers from Army and Virginia Tech ... father, Tom, is a 1990 graduate of Dartmouth where he was a member of the football team ... cousin, Tori McDonald, attended Loyola and was a member of the women's lacrosse team (2016-17) ... son of Tom and Tina Warren ... majoring in political science ... carries a 4.0 grade-point average.

94 > J'ARIUS WARREN

DEFENSIVE TACKLE | SR. | 6-1 | 257 | LONG BEACH, MISS.

- At Navy: Enters the fall the starter at defensive tackle ... started his career at defensive end before moving inside ... has earned 2 varsity letters.
- 2020: A starter in 5 of the 10 games in which he played ... finished the year with 33 tackles, including 3 tackles for a loss and a sack ... also blocked a PAT and forced a fumble ... turned in a career-high 14 tackles at Army, including a personal-best 2 tackles for a loss ... the 14 tackles were the most by a Navy player this season and it marked the second-consecutive year he set his career high against the Black Knights ... was in on a pair of stops against Tulsa ... on 4th-and-1 in the opening quarter against Memphis, took a



fake punt 24 yards on what was his first-collegiate carry ... blocked SMU's Chris Naggar's PAT to open the fourth quarter ... his is the first Navy player to block an extra point since Jarvis Polu did it at Tulsa on Nov. 17, 2018 ... also pitched in a tackle against the Mustangs ... assisted on a pair of tackles against Houston ... recorded 3 solo stops in the win over Temple ... led the Mids at Air Force with a season-best 10 tackles, including a sack for a loss of 12 yards ... also forced a fumble, though it was covered by the Falcons ... helped spark a defensive effort that saw the Mids hold Tulane scoreless in the second half and to just 82 yards of total offense over the final 30 minutes of a 27-24 victory ... chipped in a solo tackle a defensive tackle against the Green Wave ... a starter at defensive end in the Mids' opener against BYU.

- 2019: A starter in 10 of the 13 games in which he played ... closed out the year with 44 tackles, including 3.5 tackles for loss and 2 sacks ... recovered 2 fumbles and forced 2 fumbles ... chipped in 3 tackles in the win over Kansas State in the Liberty Bowl ... also recovered a fumble against the Wildcats ... turned in a career-best 11 tackles against Army, while also forcing a Connor Slomka fumble and recovering it ... Navy's defense held Army scoreless for the final 45:27 of the game ... after allowing the Black Knights 73 yards of total offense in the opening quarter, Army mustered just 75 yards over the final three quarters ... the defense held the nation's No. 2-ranked rushing offense (311.7 yd/gm) to a season-low 123 yards on the ground ...chipped in a pair of tackles at Houston ... recorded 3 tackles and a QB hurry against SMU ... pitched in 3 tackles, including half a tackle for loss at UConn ... posted 4 tackles, including a half a tackle for loss against Tulane ... turned in 4 tackles, including a sack in the win over USF ... made the start at left end at Tulsa where he chipped in a pair of tackles ... making his first-collegiate start, he produced a then career-high 6 tackles, including a half a tackle for loss against Air Force ... jarred the ball loose against the Falcons for his first-career forced fumble ... pitched in a pair of tackles at Memphis, including a half a tackle for loss and a half a sack (his first) ... turned in 2 tackles and a half a tackle for loss against East Carolina ... made his collegiate debut in the Mids' victory over Holy Cross in the opener where he made 1 stop.
- 2018: Did not see any varsity action.
- High School / Personal: A 2017 graduate of Long Beach High School, Warren attended the Naval Academy Prep School during the 2017-18 academic year ... a two-sport athlete who earned letters in football and track & field ... a 2016 First-Team All-Region 8-5A selection ... also received offers from Tulane, South Alabama, Louisiana-Monroe, Nicholls State and Southeastern Louisiana ... son of Vertilla Rogers ... majoring in English.



101

PLAYER PROFILES

WARREN'S CAREER STATS

Defense	Tkls	TFL-Yds	Sack-Yds	Int	PBU	FR	FF
2018 DID NOT SEE ANY ACTION							
2019	44	3.5-9	2-6	0	0	2-0	2
2020	33	3-16	1-12	0	0	0	1
TOTALS	77	6.5-25	3-18	0	0	2-0	3

	SEASON HIGHS	CAREER HIGHS
Tackles	14 at Army (12-12)	14 at Army (12-12-20)
TFL	2 at Army (12-12)	2 at Army (12-12-20)
Sacks	1 at Air Force (10-3)	1 (2x; last at Air Force, 10-3-20)
FF	1 at Air Force (10-3)	1 (3x; last at Air Force, 10-3-20)
FR		1 (2x; last vs. Kansas St., 12-31-19)

GAME-BY-GAME

GAME-BY-GAME								
Game (Date)	U-A-TT	TFL-Yds	Sacks	Int	PBU	FF	FR	Blk
Holy Cross (8-31-19)	1-0-1	0-0	0-0	0	0	0	0	0
East Carolina (9-14-19)	0-2-2	0.5-1	0-0	0	0	0	0	0
at Memphis (9-26-19)	1-1-2	0.5-3	0.5-3	0	0	0	0	0
Air Force (10-5-19)	2-4-6	0.5-1	0-0	0	0	1	0	0
at Tulsa (10-12-19)	0-2-2	0-0	0-0	0	0	0	0	0
USF (10-19-19)	1-3-4	1-2	1-2	0	0	0	0	0
Tulane (10-26-19)	2-2-4	0.5-1	0.5-1	0	0	0	0	0
at UConn (11-1-19)	1-2-3	0.5-1	0-0	0	0	0	0	0
at Notre Dame (11-16-19)	0-1-1	0-0	0-0	0	0	0	0	0
SMU (11-23-19)	0-3-3	0-0	0-0	0	0	0	0	0
at Houston (11-30-19)	2-0-2	0-0	0-0	0	0	0	0	0
vs. Army (12-14-19)	3-8-11	0-0	0-0	0	0	1	1-0	0
vs. Kansas St. (12-31-19)	1-2-3	0-0	0-0	0	0	0	1-0	0
BYU (9-7-20)	0-0-0	0-0	0-0	0	0	0	0	0
at Tulane (9-19-20)	1-0-1	0-0	0-0	0	0	0	0	0
at Air Force (10-3-20)	5-5-10	1-12	1-12	0	0	1	0	0
Temple (10-10-20)	3-0-3	0-0	0-0	0	0	0	0	0
at East Carolina (10-17-20)	0-0-0	0-0	0-0	0	0	0	0	0
Houston (10-24-20)	0-2-2	0-0	0-0	0	0	0	0	0
at SMU (10-31-20)	1-0-1	0-0	0-0	0	0	0	0	1
Memphis (11-28-20)	0-0-0	0-0	0-0	0	0	0	0	0
Tulsa (12-5-20)	1-1-2	0-0	0-0	0	0	0	0	0
at Army (12-12-20)	6-8-14	2-4	0-0	0	0	0	0	0

6 > MITCHELL WEST

BANDIT | SR. | 5-10 | 192 | NAPERVILLE, ILL.

- At Navy: Enters the fall as the starter at bandit ... has earned 3 varsity letters.
- 2020: A starter in 6 of the 10 contests in which he played, including each of the last 5 ... close the year with 50 tackles, a forced fumble and a pass breakup ... recorded 8 tackles at Army in the finale ... led Navy with 8 tackles, including 7 solo stops, against Tulsa ... turned in 5 tackles and broke up a pass, the first of his career, against Memphis ... paced the Mids with a career-high 10 tackles, all solo stops, at SMU ... recorded 8 tackles, including 5 solo stops, against Houston ... also recorded his first-career forved fumble ... made the start against Temple in place of Kevin Brennan who was



sidelined in the opening quarter due to his targeting penalty against Air Force ... turned in 3 tackles against the Owls ... recorded 5 tackles at Air Force, replacing Kevin Brennan who was ejected for targeting less than a minute into the second half ... turned in 3 tackles in the Mids' opener against BYU.

- 2019: Appeared in all 13 contests, mostly on special teams ... tallied a tackle on special teams at Tulsa ... turned in a solo tackle at Memphis ... turned in a solo tackle against East Carolina ... saw action in the Mids' season-opening win over Holy Cross.
- 2018: Appeared in 6 games, including making his collegiate debut in the Mids' win over

Lehigh where he assisted on a tackle ... finished the year with 7 tackles ... chipped in a solo tackle at Tulane ... turned in a pair of tackles against Tulsa ... recorded 3 tackles at UCF where he saw time on defense as well as special teams.

• High School / Personal: A 2017 graduate of Montini Catholic High School, West attended the Naval Academy Prep School during the 2017-18 academic year ... two-sport athlete who earned letters in football (3) and track & field (3) ... an Honorable Mention All-State (III.) selection in football his senior year, while also garnering all-area honors ... three-time All-State sprinter (100m, 200m, 4x100) for Montini Catholic ... also received offers from Purdue, Western Michigan, North Dakota State, Lehigh, Fordham, Western Illinois and Illinois State ... originally committed to Purdue, but changed his mind after the Boilermakers' change in coaching staff ... son of Bennett and Christina West ... majoring in political science.

WEST'S CAREER STATS

Defense	Tkls	TFL-Yds	Sack-Yds	Int	PBU	FR	FF
2018	7	0-0	0-0	0	0	0	0
2019	3	0-0	0-0	0	0	0	0
2020	50	0-0	0-0	0	1	0	1
TOTALS	60	0-0	0-0	0	1	0	1

	SEASON HIGHS	CAREER HIGHS
Tackles	10 at SMU (10-31)	10 at SMU (10-31-20)
PBU	1 vs. Memphis (11-28)	1 vs. Memphis (11-28-20)
FF	1 vs. Houston (10-24)	1 vs. Houston (10-24-20)

GAME-BY-GAME

GAME-BY-GAME								
Game (Date)	U-A-TT	TFL-Yds	Sacks	Int I	PBU	FF	FR	Blk
Lehigh (9-15-18)	0-1-1	0-0	0-0	0	0	0	0	0
at SMU (9-22-18)	0-0-0	0-0	0-0	0	0	0	0	0
at UCF (11-10-18)	2-1-3	0-0	0-0	0	0	0	0	0
Tulsa (11-17-18)	1-1-2	0-0	0-0	0	0	0	0	0
at Tulane (11-24-18)	1-0-1	0-0	0-0	0	0	0	0	0
vs. Army (12-8-18)	0-0-0	0-0	0-0	0	0	0	0	0
Holy Cross (8-31-19)	0-0-0	0-0	0-0	0	0	0	0	0
East Carolina (9-14-19)	1-0-1	0-0	0-0	0	0	0	0	0
at Memphis (9-26-19)	1-0-1	0-0	0-0	0	0	0	0	0
Air Force (10-5-19)	0-0-0	0-0	0-0	0	0	0	0	0
at Tulsa (10-12-19)	0-1-1	0-0	0-0	0	0	0	0	0
USF (10-19-19)	0-0-0	0-0	0-0	0	0	0	0	0
Tulane (10-26-19)	0-0-0	0-0	0-0	0	0	0	0	0
at UConn (11-1-19)	0-0-0	0-0	0-0	0	0	0	0	0
at Notre Dame (11-16-19)	0-0-0	0-0	0-0	0	0	0	0	0
SMU (11-23-19)	0-0-0	0-0	0-0	0	0	0	0	0
at Houston (11-30-19)	0-0-0	0-0	0-0	0	0	0	0	0
vs. Army (12-14-19)	0-0-0	0-0	0-0	0	0	0	0	0
vs. Kansas State (12-31-19)	0-0-0	0-0	0-0	0	0	0	0	0
BYU (9-7-20)	0-3-3	0-0	0-0	0	0	0	0	0
at Tulane (9-19-20)	0-0-0	0-0	0-0	0	0	0	0	0
at Air Force (10-3-20)	1-4-5	0-0	0-0	0	0	0	0	0
Temple (10-10-20)	3-0-3	0-0	0-0	0	0	0	0	0
at East Carolina (10-17-20)	0-0-0	0-0	0-0	0	0	0	0	0
Houston (10-24-20)	5-3-8	0-0	0-0	0	0	1	0	0
at SMU (10-31-20)	10-0-10	0-0	0-0	0	0	0	0	0
Memphis (11-28-20)	3-2-5	0-0	0-0	0	1	0	0	0
T (40 = 00)	7.4.0			_		_		

7-1-8

3-5-8



Tulsa (12-5-20)

at Army (12-12-20)

0-0

0

0

0-0

0

PLAYER PROFILES

89 > CAMARI WILLIAMS

WIDE RECEIVER | SO. | 6-2 | 205 | FAYETTEVILLE, N.C.

- · At Navy: Enters the fall listed third on the depth chart at wide receiver.
- 2020: Did not see any varsity action.
- High School / Personal: A 2019 graduate of Seventy-First High School in Fayetteville, N.C., Williams attended the Naval Academy Prep School during the 2019-20 academic year ... two-sport athlete who earned letters in basketball (2) and football (3) ... two-time (2018, '19) All-Sandhills Athletic Conference selection who garnered All-Region honors as a senior ... led the Sandhills 4-A Athletic Conference in receiving his senior year (64 receptions, 960 yds, 13 TDs) ... directed the football team to an 11-4 record and it advanced



to the East Regional of the NCHSAA 4-A state playoffs ... earned all-conference basketball recognition as a junior ... brother, Warren Bell, is a redshirt sophomore at Lenoir Rhyne where he is a member (RB) of the football team ... son of Craig and Joy Williams ... majoring in political science.

44 > COLE WILLIAMS

LONG SNAPPER | SO. | 6-0 | 207 | WARRIOR, ALA.

- At Navy: Enters the fall as Navy's starting long snapper ... dropped 13 pounds in the offseason.
- 2020: Did not see any varsity action.
- High School / Personal: A 2020 graduate of Hayden High School in Hayden, Ala., Williams was a three-year football letter winner ... served as team captain his senior year ... member of the National Beta Club ... he and his sister established Broken Bread which is an outreach program that seeks out hungry and broken-spirited homeless in downtown Birmingham where they provide a snack and encouragement to those in need ... father, Jon, is a 1996 graduate of Wingate University where he was a member of the football team ...

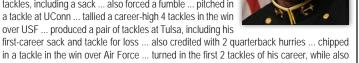


father, who works for Riddell, served as head football coach at Itawamba Community College in Mississippi for four years before joining the coaching staff at Southern Miss in 2014 ... son of Jon and Lisa Williams ... majoing in English.

92 > DEONDRAE WILLIAMS

DEFENSIVE TACKLE | SR. | 6-0 | 274 | PHENIX CITY, ALA.

- · At Navy: Enters the fall second on the depth chart at defensive tackle ... has earned two varsity letters.
- 2020: Appeared in 9 of the 10 contests ... recorded a solo tackle against Memphis ... made a solo stop in the win over Temple ... part of a defensive effort that saw the Mids hold Tulane scoreless in the second half and to just 82 yards of total offense over the final 30 minutes of a 27-24 victory ... chipped in a tackle in the Mids' opener against BYU.
- 2019: Appeared in 8 games ... closed out the year with 10 tackles, including a sack ... also forced a fumble ... pitched in a tackle at UConn ... tallied a career-high 4 tackles in the win over USF ... produced a pair of tackles at Tulsa, including his



- forcing a fumble in the win over East Carolina. · 2018: Did not see any varsity action.
- High School / Personal: A 2018 graduate of Smiths Station High School, Williams was a three-sport athlete who earned letters in football (3), track & field (4) and wrestling (3) ... two-time OA All-Area First-Team selection in football, who also garnered first-team all-city

and all-region honors ... served as captain of the football team as a senior ... also a firstteam all-city performer in track and wrestling his senior year ... also received offers from Troy, Richmond and The Citadel ... member of the National Honor Society ... son of Weiser Johnson and Tawanna Williams ... majoring in oceanography.

WILLIAMS' CAREER STATS

Defense	Tkls	TFL-Yds	Sack-Yds	Int	PBU	FR	FF	
2018	DID NOT SEE ANY ACTION							
2019	10	1.0-8	1.0-8	0	0	0	1	
2020	3	0-0	0-0	0	0	0	0	
TOTALS	13	1.0-8	1.0-8	0	0	0	1	

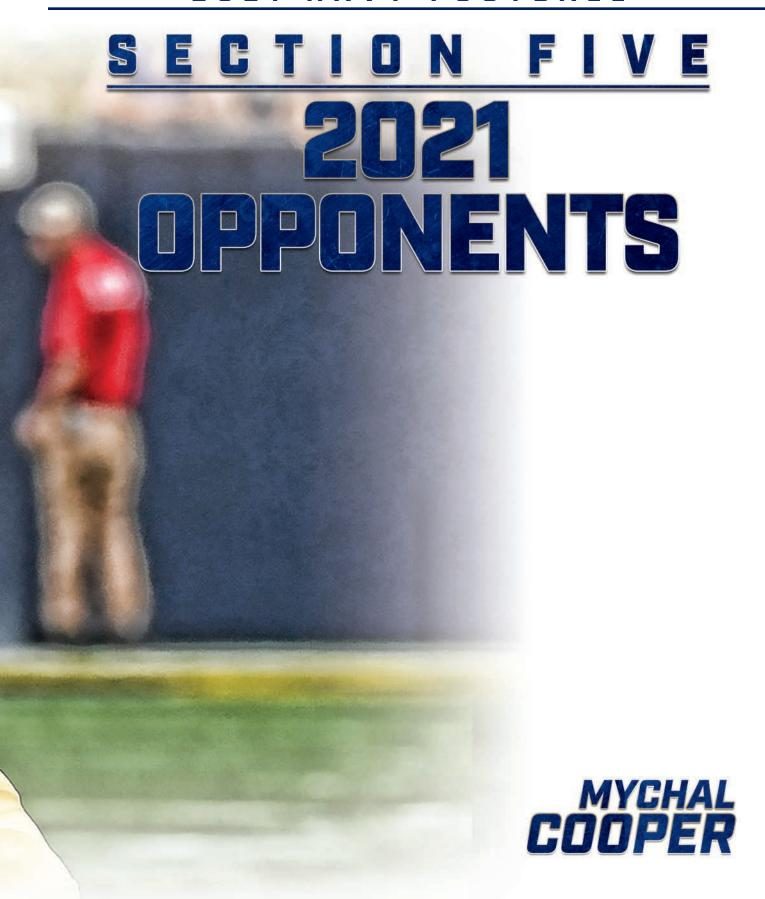
	SEASON HIGHS	CAREER HIGHS				
Tackles	1 (3x; last vs. Memphis, 11-28)	4 vs. USF (10-19-19)				
TFL		1.0 at Tulsa (10-12-19)				
Sacks		1.0 at Tulsa (10-12-19)				
INT						
PBU						
FF		1 vs. East Carolina (9-14-19)				
FR						

GAME-RY-GAME

Game (Date)	U-A-TT	TFL-Yds	Sacks	Int I	PBU	FF	FR	Blk
East Carolina (9-14-19)	1-1-2	0-0	0-0	0	0	1	0	0
Air Force (10-5-19)	0-1-1	0-0	0-0	0	0	0	0	0
at Tulsa (10-12-19)	1-1-2	1-8	1-8	0	0	0	0	0
USF (10-19-19)	1-3-4	0-0	0-0	0	0	1	0	0
Tulane (10-26-19)	0-0-0	0-0	0-0	0	0	0	0	0
at UConn (11-1-19)	0-1-1	0-0	0-0	0	0	0	0	0
SMU (11-23-19)	0-0-0	0-0	0-0	0	0	0	0	0
vs. Army (12-14-19)	0-0-0	0-0	0-0	0	0	0	0	0
BYU (9-7-20)	0-1-1	0-0	0-0	0	0	0	0	0
at Tulane (9-19-20)	0-0-0	0-0	0-0	0	0	0	0	0
at Air Force (10-3-20)	0-0-0	0-0	0-0	0	0	0	0	0
Temple (10-10-20)	0-1-1	0-0	0-0	0	0	0	0	0
at East Carolina (10-17-20)	0-0-0	0-0	0-0	0	0	0	0	0
Houston (10-24-20)	0-0-0	0-0	0-0	0	0	0	0	0
Memphis (11-28-20)	0-0-0	0-0	0-0	0	0	0	0	0
Tulsa (12-5-20)	0-0-0	0-0	0-0	0	0	0	0	0
at Army (12-12-20)	0-0-0	0-0	0-0	0	0	0	0	0







*

2021 OPPONENTS



Sept. 4 • Annapolis, Md. • 3:30 PM

First Meeting

28,000 / AstroTurf

Niumatalolo vs. Marshall	0-0
QUICK FACTS	
Location / Enrollment	Huntington, W.Va. / 13,321
Nickname	Thundering Herd
Colors	Black, Kelly Green and White
Athletic Director	Mike Hamrick
Conference	Conference USA
Home Field	Joan C. Edwards Stadium

FOOTBALL INFORMATION

2020 Overall Record / Conference	7-3 / 4-1
Starters R / L	16 / 6
Letterwinners R / L	55 / 22

COACHING STAFF

Capacity / Surface

Series History

Charles Huff (Hampton '05)
First Year
First Year

MEDIA INFORMATION

SID Contact	Jason Corriher
Office Phone	304-696-4660
E-Mail	corriher@marshall.edu
Web Site	herdzone.com

2021 SCHEDULE

106

9-4	at Navy	3:30 PM
9-11	North Carolina Central	6:30 PM
9-18	East Carolina	6:00 PM
9-23	at Appalachian State	7:30 PM
10-2	at Middle Tennessee State	7:00 PM
10-9	Old Dominion	2:00 PM
10-16	at North Texas	7:00 PM
10-30	FIU	3:30 PM
11-6	at FAU	6:00 PM
11-13	UAB	3:30 PM
11-20	at Charlotte	3:30 PM
11-27	Western Kentucky	3:30 PM



AIR FORCE

Sept. 11 · Annapolis, Md. · 3:30 PM

Series History	Air Force leads 31-22
First Meeting	Navy 35-3
	Oct. 15, 1960 / Annapolis
Last Meeting	Air Force 40-7
	Oct. 3, 2020 / Colorado Springs
Niumatalolo vs. Air Force	7-6

QUICK FACTS

Location / Enrollment	Colorado Springs, Colo. / 4,400
Nickname	Falcons
Colors	Blue and Silver
Athletic Director	Nathan Pine
Conference	Mountain West
Home Field	Falcon Stadium
Capacity / Surface	46,692 / FieldTurf

FOOTBALL INFORMATION

2020 Overall / Conference Record	3-3 / 2-2
Starters R / L	8 / 17
Letterwinners R / L	42 / 26

COACHING STAFF

Head Coach	Troy Calhoun (Air Force '89)
Record at Air Force	101-72 / 15th Year
Overall Record	101-72 / 15th Year

MEDIA INFORMATION

SID Contact	Troy Garnhart
Office Phone	719-333-9263
E-Mail	troy.garnhart@usafa.edu
Web Site	goairforcefalcons.com

2021 SCHEDULE

9-4	Lafayette	2:00 PM
9-11	at Navy	3:30 PM
9-18	Utah State	7:30 PM
9-25	FAU	TBA
10-2	at New Mexico	TBA
10-9	Wyoming	7:00 PM
10-16	at Boise State	TBA
10-23	San Diego State	7:00 PM
11-6	vs. Army (Arlington, Texas)	11:30 AM
11-13	at Colorado State	7:00 PM
11-20	at Nevada	TBA
11-27	UNLV	3:30 PM



Sept. 25 · Houston, Texas · TBA

Series History	Houston leads 5-2
First Meeting	Houston 35-0
	Dec. 15, 1980 / East Rutherford, N.J.
Last Meeting	Houston 37-21
	Oct. 24, 2020 / Annapolis
Niumatalolo vs. Ho	ouston 2-4

QUICK FACTS

Location / Enrollment	Houston, Texas / 46,355
Nickname	Cougars
Colors	Scarlet and White
VP for Athletics	Chris Pezman
Conference	American Athletic
Home Field	TDECU Stadium
Capacity / Surface	40,000 / FieldTurf

FOOTBALL INFORMATION

2020 Overall / Conference Record	3-5 / 3-3
Starters R / L	16 / 6
Letterwinners R / L	41 / 11

COACHING STAFF

Head Coach	Dana Holgorsen (Iowa Wesleyan '93)
Record at Houston	7-13 / Third Year
Overall Record	68-54 / 11th Year

MEDIA INFORMATION

SID Contact	Tyler Pigg
Office Phone	713-743-9404
E-Mail	tepigg@central.uh.edu
Web Site	uhcougars.com

9-4	Texas Tech	7:00 PM
9-11	at Rice	6:30 PM
9-18	Grambling	7:00 PM
9-25	Navy	TBA
10-1	at Tulsa	7:30 PM
10-7	at Tulane	7:30 PM
10-23	ECU	TBA
10-30	SMU	TBA
11-6	at USF	TBA
11-13	at Temple	TBA
11-19	Memphis	9:00 PM
11-27	at UConn	12:00 PM







2021 OPPONENTS



GAME 4 UCF

Oct 2 · Annapolis, Md. · 3:30 PM

Series History	UCF leads 2-0
First Meeting	UCF 31-21
	Oct. 21, 2017 / Annapolis
Last Meeting	UCF 35-24
	Nov. 10, 2018 / Orlando
Niumatalolo vs. UCF	0-2

QUICK FACTS

Location / Enrollment	Orlando, Fla. / 72,000
Nickname	Knights
Colors	Black and Gold
Athletic Director	Terry Mohajir
Conference	American Athletic
Home Field	Bounce House
Capacity / Surface	44,206 / Grass

FOOTBALL INFORMATION

5-3
16
13

COACHING STAFF

Head Coach	Gus Malzahn (Henderson State '90)
Record at UCF	First Year
Overall Record	77-38 / 10th year

MEDIA INFORMATION

SID Contact	Dan Forcella
Office Phone	207-650-6790
E-Mail	dforcella@athletics.ucf.edu
Web Site	ucfkniahts.com

2021 SCHEDULE

9-4	Boise State	7:00 PM
9-11	Bethune Cookman	6:30 PM
9-17	at Louisville	7:30 PM
10-2	at Navy	3:30 PM
10-9	East Carolina	TBA
10-16	at Cincinnati	TBA
10-22	Memphis	7:00 PM
10-30	at Temple	TBA
11-6	Tulane	TBA
11-13	at SMU	TBA
11-20	UConn	TBA
11-26	USF	TBA



GAME 5

Oct. 9 · Annapolis, Md. · 3:30 PM

Series History	Navy leads, 13-9
First Meeting	SMU 20-7
	Nov. 15, 1930 / Baltimore
Last Meeting	SMU 51-37
	Oct. 31, 2020 / Dallas
Niumatalolo vs. SMU	8-2

QUICK FACTS

Location / Enrollment	Dallas, Texas /12,385
Nickname	Mustangs
Colors	Red & Blue
Athletic Director	Rick Hart
Conference	American Athletic
Home Field	Ford Stadium
Capacity / Surface	32,000 / MondoTurf

FOOTBALL INFORMATION

2020 Overall / Conference Record	7-3 / 4-3
Starters R / L	21 / 4
Letterwinners R / L	64 / 25

COACHING STAFF

Head Coach	Sonny Dykes (Texas Tech '93)
Record at SMU	22-14 / Fourth Year
Overall Record	63-59 / 11th Year

MEDIA INFORMATION

SID Contact	Lindsey Olsen
Office Phone	214-768-4970
E-Mail	lmolsen@smu.edu
Press Box Phone	214-768-7730
Web Site	smumustangs.com

2021 SCHEDULE

9-4	Abilene Christian	7:00 PM
9-11	North Texas	7:00 PM
9-18	at Louisiana Tech	3:30 PM
9-25	at TCU	TBA
10-2	USF	TBA
10-9	at Navy	3:30 PM
10-21	Tulane	7:30 PM
10-30	at Houston	TBA
11-6	at Memphis	TBA
11-13	UCF	TBA
11-20	at Cincinnati	TBA
11-26	Tulsa	TBA



Series History	Tied, 3-3
First Meeting	Navy 45-20
_	Nov. 7, 2015 / Memphis
Last Meeting	Memphis 10-7
_	Nov. 28, 2020 / Annapolis
Niumatalolo vs. Memphis	3-3

QUICK FACTS

Location / Enrollment	Memphis, Tenn. / 20,585
Nickname	Tigers
Colors	Blue & Gray
Athletic Director	Laird Veatch
Conference	American Athletic
Home Field	Liberty Bowl Memorial Stadium
Capacity / Surface	56,862 / AstroTurf

FOOTBALL INFORMATION

2020 Overall / Confer	ence Record	8-3 / 5-3
Starters R / L		16/5
Letterwinners R / L	Information was	s not made available

COACHING STAFF

Head Coach	Ryan Sil	Iverfield (Hampden-Sydney	(03)
Record at Memp	his	8-4 / Second \	/ear
Overall Record		8-4 / Second \	/ear

MEDIA INFORMATION

SID Contact	TBA
Office Phone	TBA
E-Mail	TBA
Web Site	gotigersgo.com

9-4	Nicholls State	7:00 PM
9-11	at Arkansas State	7:00 PM
9-18	Mississippi State	4:00 PM
9-25	UTSA	TBA
10-2	at Temple	12:00 PM
10-9	at Tulsa	TBA
10-14	Navy	7:30 PM
10-22	at UCF	7:00 PM
11-6	SMU	TBA
11-13	ECU	TBA
11-19	at Houston	9:00 PM
11-26	Tulane	TBA







2021 OPPONENTS



GAME 7 CINCINNATI

Oct. 23 · Annapolis, Md. · 12:00 PM

Series History	Navy Leads, 3-1
First Meeting	Navy 14-0
	Oct. 5, 1940 / Annapolis
Last Meeting	Cincinnati 42-0
-	Nov, 3, 2018 / Cincinnati
Niumatalolo vs. Cincinnati	1-1

QUICK FACTS

Location / Enrollment	Cincinnati, Ohio / 46,798
Nickname	Bearcats
Colors	Red & Black
Athletic Director	John Cunningham
Conference	American Athletic
Home Field	Nippert Stadium
Capacity / Surface	40,000 / Artificial Turf

FOOTBALL INFORMATION

2020 Overall / Conference Record	9-1 / 6-0
Starters R / L	17 / 8
Letterwinners R / L	52 / 28

COACHING STAFF

Head Coach	Luke Fickell (Onlo State '97)
Record at Cincinnati	35-14 / Fifth Year
Overall Record	41-21 / Sixth Year

MEDIA INFORMATION

SID Contact	Ryan Koslen
Office Phone	513-556-5186
E-Mail	ryan.koslen@uc.edu
Web Site	gobearcats.com

2021 SCHEDULE

9-4	Miami (Ohio)	3:30 PM
9-11	Murray State	3:30 PM
9-18	at Indiana	12:00 PM
10-2	at Notre Dame	2:30 PM
10-8	Temple	7:00 PM
10-16	UCF	TBA
10-23	at Navy	12:00 PM
10-30	at Tulane	TBA
11-6	Tulsa	TBA
11-12	at USF	6:00 PM
11-20	SMU	TBA
11-27	at East Carolina	TBA



GAME 8 TULSA

Oct. 29 · Tulsa, Okla. · 7:30 PM

Series History	Navy leads, 6-2
First Meeting	Navy 29-0
	Sept. 18, 2004 / Tulsa
Last Meeting	Tulsa 19-6
_	Dec. 5, 2020 / Annapolis
Niumatalolo vs. Tulsa	5-1

QUICK FACTS

Location / Enrollment	Tulsa, Okla. / 4,412
Nickname	Golden Hurricane
Colors	Old Gold, Royal Blue, Crimson
VP / Athletic Director	Rick Dickson
Conference	American Athletic
Home Field	H.A. Chapman Stadium
Capacity / Surface	30,000 / FieldTurf

FOOTBALL INFORMATION

2020 Overall / Conference Record	6-3 / 6-0
Starters R / L	19/3
Letterwinners R / L	58 / 4

COACHING STAFF

Head Coach	Philip Montgomery (Tarleton State '95)
Record at Tulsa	31-40 / Seventh Year
Overall Record	31-40 / Seventh Year

MEDIA INFORMATION

SID Contact	Don Tomkalski
Office Phone	918-631-3200
E-Mail	donald-tomkalski@utulsa.edu
Web Site	tulsahurricane.com

2021 SCHEDULE

9-2	UC Davis	7:30 PM
9-11	at Oklahoma State	12:00 PM
9-18	at Ohio State	3:30 PM
9-25	Arkansas State	TBA
10-1	Houston	7:30 PM
10-9	Memphis	TBA
10-16	at USF	TBA
10-29	Navy	7:30 PM
11-6	at Cincinnati	TBA
11-13	at Tulane	TBA
11-20	Temple	TBA
11-27	at SMU	TBA



NOTRE DAME

Nov. 6 • South Bend, Ind. • 3:30 PM

Series History	Notre Dame leads 79-13-1
First Meeting	Notre Dame 19-6
	Oct. 15, 1927 / Baltimore
Last Meeting	Notre Dame 52-20
_	Nov. 16, 2019 / South Bend
Niumatalolo vs. Nore Dame	3-9

QUICK FACTS

Location / Enrollment	South Bend, Ind. / 8,624
Nickname	Fighting Irish
Colors	Blue and Gold
Athletic Director	Jack Swarbrick
Conference	Independent
Home Field	Notre Dame Stadium
Capacity / Surface	77,622 / Field Turf

FOOTBALL INFORMATION

2020 Overall / Conference Record	10-2 / 9-0
Starters R / L	9 / 14
Letterwinners R / L	37 / 25

COACHING STAFF

Head Coach	Brian Kelly (Assumption '83)
Record at Notre Dame	102-39 / 12th Year
Overall Record	273-96-2 / 31st Year

MEDIA INFORMATION

SID Contact	Katy Lonergan
Cell Phone	785-764-9941
E-Mail	klonerg2@nd.edu
Web Site	und.com

9-5	at Florida State	7:30 PM
9-12	Toledo	2:30 PM
9-18	Purdue	2:30 PM
9-25	vs. Wisconsin	12:00 PM
10-2	Cincinnati	2:30 PM
10-9	at Virginia Tech	TBA
10-23	USC	7:30 PM
10-30	North Carolina	7:30 PM
11-6	Navy	3:30 PM
11-13	at Virginia	TBA
11-20	Georgia Tech	2:30 PM
11-27	at Stanford	TBA







2021 OPPONENTS



GAME 10

Nov. 20 · Annapolis, Md. · 3:30 PM

Series History	Navy leads, 7-1
First Meeting	Navy 28-23
	Sept. 2, 2006 / Annapolis
Last Meeting	Navy 27-23
_	Oct. 17, 2020 / Greenville
Niumatalolo vs. East Carolina	6-1

QUICK FACTS

Location / Enrollment	Greenville, N.C. / 29,131
Nickname	Pirates
Colors	Purple & Gold
Athletic Director	Jon Gilbert
Conference	American Athletic
Home Field	Dowdy-Ficklen Stadium
Capacity / Surface	50,000 / Grass

FOOTBALL INFORMATION

2020 Overall / Conference Record	3-6 / 3-5
Starters R / L	22 / 4
Letterwinners R / L	63 / 11

COACHING STAFF

Head Coach	Mike Houston (Mars Hill '94)
Record at East Carolina	7-14 / Third Year
Overall Record	87-39 / 11th Year

MEDIA INFORMATION

SID Contact	Tom McClellan
Office Phone	252-737-1274
E-Mail	mcclellant@ecu.edu
Web Site	ECUPirates.com

2021 SCHEDULE

	OIILDULL	
9-2	vs. Appalachian State	7:30 PM
9-11	South Carolina	12:00 PM
9-18	at Marshall	6:00 PM
9-25	Charleston Southern	6:00 PM
10-2	Tulane	TBA
10-9	at UCF	TBA
10-23	at Houston	TBA
10-28	USF	7:30 PM
11-6	Temple	TBA
11-13	at Memphis	TBA
11-20	at Navy	3:30 PM
11-26	Cincinnati	TBA



GAME 11 TEMPLE

Nov. 27 • Philadelphia, Pa. • TBA

Series History	Temple leads, 8-7
First Meeting	Temple 12-7
	Sept. 17, 1988 / Annapolis
Last Meeting	Navy 31-29
Ü	Oct. 10, 2020 / Annapolis
Niumatalolo vs. Temple	3-4

QUICK FACTS

Location / Enrollment	Philadelphia, Pa. / 41,000
Nickname	Owls
Colors	Cherry and White
Acting Athletic Director	Fran Dunphy
Conference	American Athletic
Home Field	Lincoln Financial Field
Capacity / Surface	69,596 / Bermudagrass

FOOTBALL INFORMATION

2020 Overall / Conference Record	1-6 / 1-6
Starters R / L	12 / 10
Letterwinners R / L	50 / 26

COACHING STAFF

Head Coach	Rod Carey (Indiana '94)
Record at Temple	9-11 / Third Year
Overall Record	61-41 / Ninth Year

MEDIA INFORMATION

SID Contact	Rich Burg
Office Phone	215-204-0876
E-Mail	rich.burg@temple.edu
Web Site:	owlsports.com

2021 SCHEDULE

9-4	at Rutgers	6:30 PM
9-11	at Akron	3:30 PM
9-18	Boston College	12:00 PM
9-25	Wagner	12:00 PM
10-2	Memphis	12:00 PM
10-8	at Cincinnati	7:00 PM
10-23	at USF	TBA
10-30	UCF	TBA
11-6	at ECU	TBA
11-13	Houston	TBA
11-20	at Tulsa	TBA
11-27	Navy	TBA



GAME 12 ARMY

Dec. 11 • East Rutherford, N.J. • 3:00 PM

Series History	Navy leads, 61-53-7
First Meeting	Navy 24-0
-	Nov. 29, 1890 / West Point
Last Meeting	Army 15-0
· ·	Dec. 12, 2020 / West Point
Niumatalolo vs. Army	9-4

QUICK FACTS

Location / Enrollment	West Point, N.Y. / 4,400
Nickname	Black Knights
Colors	Black, Gold, Gray
Athletic Director	Mike Buddie
Conference	Independent
Home Field	Michie Stadium
Capacity / Surface	38,000 / FieldTurf

FOOTBALL INFORMATION

2020 Overall Record	9-3
Starters R / L	Information was not made available
Letterwinners R / L	Information was not made available

COACHING STAFF

Head Coach	Jeff Monken (Millkin '89)
Record at Army	49-39 / Eighth Year
Overall Record	85-55 / 12th Year

MEDIA INFORMATION

SID Contact	TBA
Office Phone	TBA
E-Mail	TBA
Wah Sita	CoArmyMastPoint com

9-4	at Georgia State	12:00 PM
9-11	Western Kentucky	11:30 AM
9-18	UConn	12:00 PM
9-25	Miami (Ohio)	12:00 PM
10-2	at Ball State	TBA
10-16	at Wisconsin	TBA
10-23	Wake Forest	12:00 PM
11-6	vs. Air Force	11:30 AM
11-13	Bucknell	12:00 PM
11-20	UMass	12:00 PM
11-27	at Liberty	TBA
12-11	vs Navv	3:00 PM







ALL-TIME SERIES RECORDS & RESULTS

AIR FORCE

Games: 53 / Air Force Leads 31-22

Streak: Air Force, 1 Game

Home – 12-8 / Road – 7-19 / Neutral – 3-4					
10-15-1960	W	35-3	*	Baltimore, Md.	
10-1-1966	Ť	7-15		Colorado Springs, Colo.	
10-12-1968	Ē	20-26	&	Chicago, III.	
10-17-1970	Ť	3-26	٨	Washington, D.C.	
10-11-1972	W	21-17		Colorado Springs, Colo.	
10-20-1973	W	42-6		Annapolis, Md.	
10-19-1974	L	16-19		Colorado Springs, Colo.	
10-4-1975	W	17-0	Λ	Washington, D.C.	
10-9-1976	- i	3-13		Colorado Springs, Colo.	
10-8-1977	W	10-7		Annapolis, Md.	
10-7-1978	W	37-8		Colorado Springs, Colo.	
10-6-1979	W	13-9		Annapolis, Md.	
10-11-1980	I	20-21		Colorado Springs, Colo.	
10-10-1981	W	30-13		Annapolis, Md.	
10-10-1982	I	21-24		Colorado Springs, Colo.	
10-9-1962	L	17-44			
				Annapolis, Md.	
10-6-1984	L	22-29		Colorado Springs, Colo.	
10-12-1985	L	7-24		Annapolis, Md.	
10-11-1986	L	6-40		Colorado Springs, Colo.	
10-10-1987	L	13-23		Annapolis, Md.	
10-8-1988	L	24-34		Colorado Springs, Colo.	
10-7-1989	L	7-35		Annapolis, Md.	
10-6-1990	L	7-24		Colorado Springs, Colo.	
10-12-1991	L	6-46		Annapolis, Md.	
10-10-1992	L	16-18		Colorado Springs, Colo.	
10-9-1993	W	28-24		Annapolis, Md.	
10-8-1994	L	21-43		Colorado Springs, Colo.	
10-14-1995	L	20-30		Annapolis, Md.	
10-12-1996	W	20-17		Colorado Springs, Colo.	
10-11-1997	L	7-10		Annapolis, Md.	
10-10-1998	L	7-49		Colorado Springs, Colo.	
10-9-1999	L	14-19	+	Landover, Md.	
10-7-2000	L	13-27		Colorado Springs, Colo.	
10-6-2001	L	18-24	+	Landover, Md.	
10-5-2002	L	7-48		Colorado Springs, Colo.	
10-4-2003	W	28-25	+	Landover, Md.	
9-30-2004	W	24-21		Colorado Springs, Colo.	
10-8-2005	W	27-24		Annapolis, Md.	
10-7-2006	W	24-17		Colorado Springs, Colo.	
9-29-2007	W	31-20		Annapolis, Md.	
10-4-2008	W	33-27		Colorado Springs, Colo.	
10-3-2009	W	16-13	OT	Annapolis, Md.	
10-2-2010	L	6-14		Colorado Springs, Colo.	
10-1-2011	L	34-35	OT	Annapolis, Md.	
10-6-2012	W	28-21	OT	Colorado Springs, Colo.	
10-5-2013	W	28-10		Annapolis, Md.	
10-4-2014	L	21-30		Colorado Springs, Colo.	
10-3-2015	W	33-11		Annapolis, Md.	
10-1-2016	L	14-28		Colorado Springs, Colo.	
10-7-2017	W	48-45		Annapolis, Md.	
10-6-2018	I	7-35		Colorado Springs, Colo.	
10-5-2019	W	34-25		Annapolis, Md.	
10-3-2019	L	7-40		Colorado Springs, Colo.	
* nlaved at Memorial Stadium in Raltimore Md					

^{*} played at Memorial Stadium in Baltimore, Md.

AKRON

Games: 2 / Series Tied, 1-1 Streak: Akron, 1 game Home - 1-1 / Road - 0-0

10-13-1990	W	17-13	Annapolis, Md.	
10-23-1999	L	29-35	Annapolis, Md.	

ARIZONA STATE

Games: 1 / ASU Leads, 1-0 Streak: Arizona State, I yanne Home – 0-0 / Road – 0-0 / Neutral – 0-1

ARKANSAS

Games: 2 / Arkansas Leads, 2-0 Streak: Arkansas, 2 games

9-18-1982	L L			Little Rock, Ark.		
9-29-1984	L	10-33	٨	Little Rock, Ark.		
^ played at War Memorial Stadium in Little Rock, Ark.						

ARKANSAS STATE

Games: 1 / Navy Leads, 1-0 Streak: Navy, 1 game Home – 1-0 / Road – 0-0

11-20-2010 W Annapolis, Md

ARMY WEST POINT

Games: 121 / Navy Leads 61-53-7

Streak: Army 1 game

Home - 2-1 / Road - 3-1 / Neutral - 56-51-7

- ~ Baltimore, Md. 3-3 ~ Chicago, III. - 0-0-1
- ~ East Rutherford, N.J. 3-1
- ~ New York, N.Y. 3-7-1 ~ Pasadena, Calif. - 1-0
- ~ Philadelphia, Pa. 45-40-4

~ PHILLEROH, I	v.J. – U-L	<i>)-</i> I
~ Washington	i, D.C. –	1-0
11-29-1890	W	
11-28-1891	L	10
11-26-1892	W	

	• • •			*******
11-28-1891	L	16-32		Annapolis, Md.
11-26-1892	W	12-4		West Point, N.Y.
12-2-1893	W	6-4		Annapolis, Md.
12-2-1899	L	5-17	>	Philadelphia, Pa.
12-1-1900	W	11-7	>	Philadelphia, Pa.
11-30-1901	L	5-11	>	Philadelphia, Pa.
11-29-1902	L	8-22	>	Philadelphia, Pa.
11-28-1903	L	5-40	>	Philadelphia, Pa.
11-26-1904	L	0-11	>	Philadelphia, Pa.
12-2-1905	T	6-6	&	Princeton, N.J.
12-1-1906	W	10-0	>	Philadelphia, Pa.
11-30-1907	W	6-0	>	Philadelphia, Pa.
11-28-1908	L	4-6	>	Philadelphia, Pa.
11-26-1910	W	3-0	>	Philadelphia, Pa.
11-25-1911	W	3-0	>	Philadelphia, Pa.
11-30-1912	W	6-0	>	Philadelphia, Pa.
11-29-1913	L	9-22	#	New York, N.Y.
11-28-1914	L	0-20	>	Philadelphia, Pa.
11-27-1915	L	0-14	#	New York, N.Y.
11-25-1916	L	7-15	#	New York, N.Y.
11-29-1919	W	6-0	#	New York, N.Y.
11-27-1920	W	7-0	#	New York, N.Y.
11-26-1921	W	7-0	#	New York, N.Y.

West Point, N.Y

Philadelphia, Pa

New York, N.Y

Baltimore, Md

New York, N.Y

ı	11-27-1926	T	21-21	+	Chicago, III.
	11-26-1927	L	9-14	#	New York, N.Y.
	12-13-1930	L	0-6	\$	New York, N.Y.
	12-12-1931	L	7-17	\$	New York, N.Y.
	12-3-1932	L	0-20	>	Philadelphia, Pa.

14-17

0-0

3-10

11-25-1922

11-24-1923

11-29-1924

11-28-1925

11-26-1949

11-27-1954

11-20-1933	L	7-12	>	Philadelphia, Pa.
12-1-1934	W	3-0	>	Philadelphia, Pa.
11-30-1935	L	6-28	>	Philadelphia, Pa.
11-28-1936	W	7-0	=	Philadelphia, Pa.
11-27-1937	L	0-6	=	Philadelphia, Pa.
11-26-1938	L	7-14	=	Philadelphia, Pa.
12-2-1939	W	10-0	=	Philadelphia, Pa.
11-30-1940	W	14-0	=	Philadelphia, Pa.

11-30-1940	W	14-0	=	Philadelphia, Pa.
11-29-1941	W	14-6	=	Philadelphia, Pa.
11-28-1942	W	14-0		Annapolis, Md.
11-27-1943	W	13-0		West Point, N.Y.
12-2-1944		7-23	Λ	Baltimore Md

11 27 1710	* * *	10 0		WOOLI OIII, W.I.
12-2-1944	L	7-23	٨	Baltimore, Md.
12-1-1945	L	13-32	=	Philadelphia, Pa.
11-30-1946	L	18-21	=	Philadelphia, Pa.
11-29-1947	L	0-21	=	Philadelphia, Pa.
11-27-1948	Т	21-21	=	Philadelphia, Pa.

⁰⁻³⁸ 12-2-1950 W 14-2 Philadelphia, Pa 12-1-1951 W 42-7 Philadelphia Pa 11-29-195 W 7-0 Philadelphia, Pa 11-28-1953 7-20 Philadelphia Pa

27-20

11-30-1957	W	14-0
11-29-1958	L	6-22
11-28-1959	W	43-12
11-26-1960	W	17-12

Philadelphia, Pa

Philadelphia, Pa.

Philadelphia, Pa. Philadelphia, Pa. Philadelphia, Pa. Philadelphia, Pa Philadelphia, Pa.

Philadelphia, Pa

Philadelphia, Pa.

Philadelphia, Pa.

Philadelphia, Pa

Philadelphia, Pa.

% Philadelphia, Pa

% Philadelphia, Pa.

< Pasadena, Calif

@ Philadelphia, Pa @ Philadelphia, Pa

@ Philadelphia, Pa.

@ Philadelphia, Pa

(a)

! E. Rutherford, N.J

Philadelphia, Pa.

Baltimore, Md

E. Rutherford, N.J. Philadelphia, Pa.

Philadelphia, Pa.

Philadelphia, Pa

Philadelphia, Pa.

Philadelphia, Pa

11-26-1955

12-1-1956

12-2-1961 W 13-7 12-1-1962 34-14 W 12-7-1963 21-15

11-28-1964 8-11 11-27-1965 11-26-1966 7-20 19-14

12-2-1967 11-30-1968 14-21 11-29-1969 0-27 11-28-1970

11-27-197 12-2-1972 15-23 12-1-1973

11-30-1974 W 19-0 % Philadelphia, Pa. 11-29-197! 38-10 % Philadelphia, Pa W

11-27-1976 14-17 % Philadelphia, Pa. 28-0 % Philadelphia, Pa. 31-7 % Philadelphia, Pa. 11-26-1977 12-2-1978

12-1-1979 W 33-6 @ Philadelphia, Pa 3-3 @ Philadelphia, Pa 11-29-1980 W 11-28-1981 12-4-1982 W

24-7 @ Philadelphia, Pa 11-25-1983 12-1-1984 12-7-1985

7-27 @ Philadelphia, Pa. 12-6-1986 12-5-1987 12-3-1988 3-17 @ Philadelphia, Pa 15-20 @ Philadelphia, Pa 12-9-1989 19-17 ! E. Rutherford, N.J 20-30 @ Philadelphia, Pa. 12-8-1990

12-7-1991 24-3 @ Philadelphia, Pa. 12-5-1992 24-25 @ Philadelphia, Pa 12-4-1993 14-16 ! E. Rutherford, N.J 12-3-1994 12-2-1995

13-14 @ Philadelphia, Pa. 12-7-1996 12-6-1997 12-5-1998 30-34 12-4-1999 W 19-9 @ Philadelphia, Pa 30-28 12-2-2000 W

12-1-2007

12-14-2019

12-1-2001 17-26 (a) Philadelphia, Pa W 12-7-2002 58-12 12-6-2003 ١٨ 34-6 12-4-2004 W 42-13 12-3-2005 W 42-23 W 26-14

W

Baltimore, Md 12-6-2008 W 34-0 Philadelphia Pa 17-3 Philadelphia, Pa 12-12-2009 W 12-11-2010 W 31-17 Philadelphia, Pa 12-10-2011 Washington, D.C 12-8-2012 W Philadelphia, Pa. 12-14-2013 Philadelphia, Pa.

12-13-2014 17-10 Baltimore, Md. Philadelphia, Pa. 12-10-2016 17-21 Baltimore, Md. 12-9-2017 13-14 Philadelphia, Pa 12-8-2018 10-17 Philadelphia, Pa.

31-7

38-3

12-20-2020 0-15 West Point, N.Y. > played at Franklin Field in Philadelphia, Pa & played at Palmer Stadium in Princeton, N.J.

played at the Polo Grounds in New York, N.Y played at Municipal Stadium in Baltimore, Md. played at Soldier Field in Chicago, III.

\$ played at Yankees Stadium in New York, N.Y. played at Municipal Stadium in Philadelphia, Pa % played at JFK Stadium in Philadelphia, Pa. @ played at Veterans Stadium in Philadelphia, Pa

< played at The Rose Bowl in Pasadena, Calif. ! played at Giants Stadium in E. Rutherford, N.J. ? played at M&T Bank Stadium in Baltimore, Md. * played at Lincoln Financial Field in Philadelphia, Pa.

₩ played at FedExField in Washington, D.C.





=

Philadelphia, Pa

Philadelphia, Pa



[&]amp; played at Soldier Field in Chicago, III.

[^] played at RFK Stadium in Washington, D.C.

⁺ played at FedExField in Landover, Md.

^{*} played at AT&T Park in the Kraft Fight Hunger Bowl

ALL-TIME SERIES RECORDS & RESULTS

BALL STATE

Games: 3 / Ball State Leads, 3-0 Streak: Ball State, 3 games

Homo 02/Pood 0

1101116 - 0-2 / IX	Jau – 0-1				
9-7-1991	L	10-33		Annapolis, Md.	
9-15-2007	L	31-34	OT	Annapolis, Md.	
9-5-2008		23-35		Muncie, Ind.	

BALTIMORE ATHLETIC CLUB

Games: 1 / Series Tied, 0-0-1

Streak: NA

Home - 0-0-1 / Road - 0-0

12-11-1879 Annapolis, Md.

BALTIMORE CITY COLLEGE

Games: 1 / Navy Leads, 1-0 Streak: Navy, 1 game Home – 1-0 / Road – 0-0

W 30-6 Annapolis, Md.

BALTIMORE MEDICAL COLLEGE

Games: 2 / Navy Leads, 1-0-1

Streak: NA

Home - 1-0-1 / Road - 0-0

	. ,	0 0		
10-6-1900	W	6-0	Annapolis, Md.	
10-21-1903	T	0-0	Annapolis, Md.	

BETHANY (W. VA.)

Games: 1 / Navy Leads, 1-0 Streak: Navy, 1 game Home - 1-0 / Road - 0-0

10-29-1921 W Annapolis, Md.

BOSTON COLLEGE

Games: 29 / Boston College Leads, 18-11 Streak: Boston College, 5 games

Home – 3-10 / Road – 8- / / Neutral – 0-1					
10-6-1928	L	0-6	Annapolis, Md.		
9-21-1957	W	46-6	Chestnut Hill, Mass.		
9-19-1959	W	24-8	Chestnut Hill, Mass.		
9-17-1960	W	22-7	Chestnut Hill, Mass.		
10-20-1962	W	26-6	Chestnut Hill, Mass.		
9-17-1966	W	27-7	Annapolis, Md.		
9-28-1968	L	15-49	Annapolis, Md.		
9-27-1969	L	14-21	Chestnut Hill, Mass.		
9-26-1970	L	14-28	Annapolis, Md.		
9-25-1971	L	6-49	Annapolis, Md.		
9-30-1972	W	27-20	Annapolis, Md.		
10-6-1973	L	7-44	Chestnut Hill, Mass.		
10-5-1974	L	0-37	Annapolis, Md.		
10-18-1975	L	3-17	Chestnut Hill, Mass.		
10-2-1976	L	13-17	Annapolis, Md.		
9-30-1978	W	19-8	Chestnut Hill, Mass.		
10-4-1980	W	21-0	Annapolis, Md.		
10-17-1981	W	25-10	Chestnut Hill, Mass.		
9-25-1982	L	0-31	Annapolis, Md.		
10-21-89	W	27-24	Chestnut Hill, Mass.		
9-29-1990	L	17-28	Annapolis, Md.		
9-19-1992	L	0-28	Chestnut Hill, Mass.		
9-28-1996	L	38-43	Chestnut Hill, Mass.		
10-24-1998	W	32-31	Chestnut Hill, Mass.		
9-18-1999	L	10-14	Annapolis, Md.		
9-23-2000	L	7-48	Chestnut Hill, Mass.		
9-22-2001	L	21-38	Annapolis, Md.		
10-19-2002	L	21-46	Chestnut Hill, Mass.		
12-30-2006	L	24-25	+ Charlotte, N.C.		
111100	D 1	1 1 1 0	1 (1 1 0) 11 1 0) 1 11		

⁺ Meineke Car Care Bowl played at Bank of America Stadium in Charlotte

BOSTON UNIVERSITY

Games: 1 / Navy Leads, 1-0 Streak: Navy, 1 game Home – 0-0 / Road – 1-0

10-4-1958 W 28-14	Boston, Mass.	

BOWLING GREEN

Games: 3 / Bowling Green Leads, 2-1

Streak: Bowling Green, 1 game

nulle - I-I / K	.uau – u-	1		
9-28-1991	L	19-22	Annapolis, Md.	
9-25-1993	W	27-20	Annapolis, Md.	
9-17-1994	L	21-59	Bowling Green, Ohio	

BYII

Games: 3 / BYU leads 2-1 Streak: BYU 2 games

Home = 0-2 / Road = 0-0 / Neutral = 1-0

1101110 0 2 7 1		, , , , , , ,		•	
12-22-1978	W	23-16	+	San Diego, Calif.	
9-16-1989	L	10-31		Annapolis, Md.	
9-7-2020	L	3-55		Annapolis, Md.	

⁺ Holiday Bowl played at Jack Murphy Stadium in San Diego

Games: 14 / Navy Leads, 9-4-1

Streak: Navy, 1 game Home = 9-4-1 / Road = 0-0

1101116 - 7-4-17	Noau - C)-0	
10-8-1898	W	11-0	Annapolis, Md.
11-15-1902	L	0-23	Annapolis, Md.
11-14-1903	L	5-23	Annapolis, Md.
11-11-1905	W	34-0	Annapolis, Md.
10-27-1906	T	0-0	Annapolis, Md.
11-9-1912	L	7-17	Annapolis, Md.
11-8-1913	W	70-7	Annapolis, Md.
11-6-1915	W	13-3	Annapolis, Md.
10-25-1919	W	21-6	Annapolis, Md.
10-16-1920	W	7-2	Annapolis, Md.
11-5-1921	W	6-0	Annapolis, Md.
10-14-1922	W	14-7	Annapolis, Md.
11-15-1924	L	0-6	Annapolis, Md.
11-14-1925	W	13-7	Annapolis, Md.

CALIFORNIA

Games: 5 / Cal Leads, 3-2

Streak: Navy, 1 game

Home - 0-0 / Road - 1-2 / Neutral - 1-1

9-27-1947	L	7-14		Berkeley, Calif.	
9-25-1948	L	7-21	٨	Baltimore, Md.	
10-12-1957	W	21-6		Berkeley, Calif.	
10-17-1964	L	13-27		Berkeley, Calif.	
12-25-1996	W	42-38	+	Honolulu, Hawai'i	

[^] played at Municipal Stadium in Baltimore, Md. + Aloha Bowl played at Aloha Stadium in Honolulu

CARLISLE

Games: 6 / Navy Leads, 5-1

Streak: Navy, 2 games Home – 5-1 / Road – 0-0

1101110 0 171	1000			
1894	W	8-0	Annapolis, Md.	
1895	W	34-0	Annapolis, Md.	
11-9-1901	W	16-5	Annapolis, Md.	
10-31-1908	L	6-16	Annapolis, Md.	
11-12-1910	W	6-0	Annapolis, Md.	
10-20-1917	W	62-0	Annapolis, Md.	

CENTRAL FLORIDA (UCF)

Games: 2 / UCF Leads, 2-0

Streak: UCF, 2 games

Home = 0-1 / Road = 0-1 / Neutral = 0-0

Home - 0-17 K	0au - 0-	1 / INCUITAL	- 0-0
10-21-2017	L	21-31	Annapolis, Md.
11-10-2018		24-35	Orlando Ela

CENTRAL MICHIGAN

Games: 3 / Navy Leads, 3-0 Streak: Navy, 3 games

Home – 2-0 / Ri	Jau – 1-	U		
11-22-2003	W	63-34	Annapolis, Md.	
11-13-2010	W	38-37	Annapolis, Md.	
10-12-2012	W	31-13	Mt. Pleasant, Mich.	

CINCINNATI

Games: 4 / Navy Leads, 3-1

Streak: Cincinnati, 1 game

Home - 3-0 / Road - 0-1

1101110 00710	044 0	•		
10-5-1940	W	14-0	Annapolis, Md.	
10-20-1956	W	13-7	Annapolis, Md.	
9-23-2017	W	42-32	Annapolis, Md.	
11-3-2018	L	0-42	Cincinnati, Ohio	

THE CITADEL

Games: 8 / Navy Leads, 6-2

Streak: The Citadel, 2 games

Home - 6-1 / R	load - 0-	1		
10-2-1937	W	32-0	Annapolis, Md.	
11-9-1974	W	28-21	Annapolis, Md.	
9-10-1977	W	21-2	Annapolis, Md.	
9-15-1979	W	26-7	Annapolis, Md.	
9-12-1981	W	17-7	Annapolis, Md.	
10-23-1982	W	28-3	Annapolis, Md.	
9-24-1988	L	35-42	Charleston, S.C.	
9-23-1989	L	10-14	Annapolis, Md.	

CLEMSON

Games: 1 / Clemson Leads, 1-0 Streak: Clemson, 1 game

Home – 0-1 / Road – 0-0

10-28-1939 Annapolis, Md.

COLBY

Games: 3 / Navy Leads, 3-0

Streak: Navy, 3 games

Home – 3-0 / Road – 0-0 W 11-14-1914 Annapolis, Md. 11-13-1915 28-14 Annapolis, Md. 121-0

11-15-1919 COLGATE

Games: 7 / Navy Leads, 7-0

Streak: Navy, 7 games

Home - 7-0 / Road - 0-0

11-3-1923	W	9-0	Annapolis, Md.	
10-23-1926	W	13-7	Annapolis, Md.	
9-12-1970	W	48-22	Annapolis, Md.	
10-16-1993	W	31-3	Annapolis, Md.	
11-15-1997	W	52-24	Annapolis, Md.	
10-17-1998	W	42-35	Annapolis, Md.	
9-5-2015	W	48-10	Annapolis, Md.	

Annapolis, Md.

COLORADO STATE

Games: 1 / Navy Leads, 1-0

Streak: Navy, 1 game

Home – 0-0 / Road – 0-0 / Neutral – 1-0 12-22-2005 W 51-30 + San Diego, Calif. + Poinsettia Bowl played at Qualcomm Stadium in San Diego





FOOTBALL 2021 NAVY

ALL-TIME SERIES RECORDS & RESULTS

COLUMBIA

Games: 23 / Navy Leads, 13-9-1

Streak: Navy, 7 games

Home – 5-6 / Road – 7-3-1; / Neutral – 1-0 11-17-1900 0-11 Annapolis, Md. 11-20-1901 Annapolis, Md. Annapolis, Md. 11-22-1902 0-5 11-5-1932 6-7 Annapolis, Md. 11-11-1933 7-14 New York, N.Y 10-20-1934 18-7 New York, N.Y 11-16-1935 11-6-1937 W 28-7 Annapolis, Md. W Annapolis, Md. W 14-9 New York, N.Y 11-11-1939 13-19 Annapolis, Md. 11-16-1940 0-0 New York, N.Y 11-14-1942 W 13-9 Baltimore Md

New York, N.Y

New York, N.Y

Annapolis, Md

New York, N.Y

11-13-1948 0-13 New York, N.Y 11-12-1949 34-0 Annapolis, Md. 11-18-1950 29-7 New York, N.Y 11-17-1951 New York, N.Y 11-15-1952 W 28-0 Annapolis, Md. 11-14-1953 W 14-6 New York, N.Y 11-13-1954 51-6 Annapolis, Md.

47-0

61-0

14-23

6-13

COLUMBIA ATHLETIC CLUB

Games: 1 / Series Tied, 0-0-1

Streak: NA

11-12-1955

11-13-1943

10-5-1946

10-4-1947

Home - 0-0-1 / Road - 0-0

1890 Annapolis, Md. 6-6

CONNECTICUT

Games: 10 / Navy Leads, 9-1 Streak: Navy, 4 games

Home - 4-1 / I	Road – 5-0)	
9-20-1975	W	55-7	Annapolis, Md.
9-18-1976	W	21-3	Storrs, Conn.
9-17-1977	W	38-7	Annapolis, Md.
9-23-1978	W	30-0	Storrs, Conn.
9-22-1979	W	21-10	Annapolis, Md.
11-16-2002	L	0-38	Annapolis, Md.
9-30-2006	W	41-17	East Hartford, Conn.
9-26-2015	W	28-18	East Hartford, Conn.
9-10-2017	W	28-24	Annapolis, Md.
11-1-2019	W	56-10	East Hartford, Conn.

CORNELL

Games: 10 / Navy Leads, 9-1

Streak: Navy, 5 games

Home	e – 1-0 / Roa	a – 4-0	/ iveutrai	- 4-	I
10-18	3-1941	W	14-0	٨	Baltimore, Md.
10-2-	1943	W	46-7	٨	Baltimore, Md.
11-11	I-1944	W	48-0	٨	Baltimore, Md.
10-18	3-1947	W	38-19		Ithaca, N.Y.
10-2-	1948	L	7-13	٨	Baltimore, Md.
10-4-	1952	W	31-7		Ithaca, N.Y.
10-10)-1953	W	26-6	+	Baltimore, Md.
10-6-	1956	W	14-0		Ithaca, N.Y.
10-14	1-1961	W	31-7		Ithaca, N.Y.
10-13	3-1962	W	41-0		Annapolis, Md.

[^] played at Municipal Stadium in Baltimore, Md. + played at Memorial Stadium in Baltimore, Md.

DARTMOUTH

Games: 5 / Navy Leads, 4-0-1

Streak: Navy, 3 games Home = 2-0 / Road = 1-0 / Neutral = 1-0-1

1101110 207	11000	recutiui		0 1	
11-30-1929	W	13-6	٨	Philadelphia, Pa.	
10-14-1939	T	0-0	+	Baltimore, Md.	
10-3-1953	W	55-7		Annapolis, Md.	
10-2-1954	W	42-7		Hanover, N.H.	
10-4-1986	W	45-0		Annapolis, Md.	

 \star

DAVIDSON

Games: 3 / Navy Leads, 3-0

Streak: Navy, 3 games

Home – 3-0 / Ro	oad – 0-0			
11-20-1909	W	45-6	Annapolis, Md.	
9-29-1917	W	27-6	Annapolis, Md.	
10-3-1936	W	19-6	Annapolis, Md.	

DAVIS & ELKINS

Games: 2 / Series Tied, 1-1 Streak: Davis & Elkins, 1 game

Home – 1-1 / Road – 0-0

10-1-1927 W Annapolis, Md 9-29-1928 0-2 Annapolis, Md.

DELAWARE

Games: 17 / Navy Leads, 10-7

Streak: Navy, 3 games

Home - 9-4 / Ro	ad – 1-	3		
10-17-1931	W	12-7	Annapolis, Md.	
9-14-1985	L	13-16	Newark, Del.	_
11-15-1986	L	14-27	Annapolis, Md.	-
11-14-1987	W	31-22	Newark, Del.	
9-10-1988	W	30-3	Annapolis, Md.	_
11-18-1989	L	9-10	Newark, Del.	-
11-17-1990	W	31-27	Annapolis, Md.	-
10-26-1991	L	25-29	Newark, Del.	-
10-24-1992	L	21-37	Annapolis, Md.	_
11-11-1995	W	31-7	Annapolis, Md.	_
11-9-1996	W	30-14	Annapolis, Md.	-
10-25-2003	L	17-21	Annapolis, Md.	-
10-30-2004	W	34-20	Annapolis, Md.	-
10-27-2007	L	52-59	Annapolis, Md.	
11-14-2009	W	35-18	Annapolis, Md.	_
9-3-2011	W	40-17	Annapolis, Md.	-
9-14-2013	W	51-7	Annapolis, Md.	-

DENISON

Games: 1 / Navy Leads, 1-0 Streak: Navy, 1 game Home - 1-0 / Road - 0-0

9-28-1929 Annapolis, Md.

DETROIT

Games: 1 / Navy Leads, 1-0 Streak: Navy, 1 game Home - 0-0 / Road - 1-0

Detroit, Mich. 10-20-1961 W

DICKINSON

Games: 15 / Navy Leads, 10-1-4 Streak: Navy, 1 game

Home - 10-1-4 / Road - 0-0

HOHIC TO I	7 / I\Uuu	0 0		
11-9-1889	T	0-0	Annapolis, Md.	
11-8-1890	W	32-6	Annapolis, Md.	
11-14-1891	W	34-4	Annapolis, Md.	
10-14-1893	W	26-0	Annapolis, Md.	
11-2-1901	W	12-6	Annapolis, Md.	
10-25-1902	L	0-6	Annapolis, Md.	
10-17-1903	W	5-0	Annapolis, Md.	
10-22-1904	T	0-0	Annapolis, Md.	
10-14-1905	W	6-0	Annapolis, Md.	
10-6-1906	T	0-0	Annapolis, Md.	
10-5-1907	W	15-0	Annapolis, Md.	
10-10-1908	W	22-0	Annapolis, Md.	
10-18-1913	W	29-0	Annapolis, Md.	
9-30-1916	T	0-0	Annapolis, Md.	
10-6-1923	W	13-7	Annapolis, Md.	

DRAKE

Games: 3 / Navy Leads, 3-0

Streak: Navy, 3 games Home – 3-0 / Road – 0-0

1101110 0071	toda o c			
10-9-1926	W	24-7	Annapolis, Md.	
10-8-1927	W	35-6	Annapolis, Md.	
10-19-1940	W	19-0	Annapolis, Md.	

DUKE

Games: 40 / Navy Leads, 20-15-5

Games: 40 / 1.62., Streak: Duke, 3 games

Home – 10-5 / F			ıtral		
10-22-1927	W	32-6		Annapolis, Md.	
10-20-1928	W	6-0		Annapolis, Md.	
10-19-1929	W	45-13		Annapolis, Md.	
10-18-1930	L	0-18		Annapolis, Md.	Π
10-9-1943	W	14-13	٨	Baltimore, Md.	_
10-14-1944	W	7-0	٨	Baltimore, Md.	Π
10-6-1945	W	21-0		Durham, N.C.	
10-12-1946	L	6-21	٨	Baltimore, Md.	Π
10-11-1947	T	14-14	٨	Baltimore, Md.	Π
10-9-1948	L	7-28		Durham, N.C.	
10-8-1949	W	28-14		Annapolis, Md.	Π
11-8-1952	W	16-6		Durham, N.C.	
11-7-1953	T	0-0	+	Baltimore, Md.	Π
11-6-1954	W	40-7	\$	Norfolk, Va.	Π
11-5-1955	T	7-7	+	Baltimore, Md.	_
11-10-1956	Т	7-7		Durham, N.C.	Π
11-9-1957	T	6-6	+	Baltimore, Md.	
11-5-1960	L	10-19		Durham, N.C.	Π
11-11-1961	L	9-30	\$	Norfolk, Va.	Π
11-16-1963	W	38-25		Durham, N.C.	
11-14-1964	W	27-14		Annapolis, Md.	Π
11-5-1966	L	7-9		Annapolis, Md.	
11-11-1967	L	16-35	\$	Norfolk, Va.	
10-23-1971	W	15-14		Annapolis, Md.	
10-28-1972	L	16-17	\$	Norfolk, Va.	
10-1-1977	L	16-28		Durham, N.C.	Π
10-14-1978	W	31-8		Annapolis, Md.	
10-2-1982	W	27-21		Durham, N.C.	
10-1-1994	L	14-47		Annapolis, Md.	
9-30-1995	W	30-9		Durham, N.C.	
10-5-1996	W	64-27		Annapolis, Md.	
9-27-1997	L	17-26		Durham, N.C.	
9-28-2002	L	17-43		Annapolis, Md.	
9-4-2004	W	27-12		Annapolis, Md.	
10-1-2005	W	28-21		Durham, N.C.	
11-4-2006	W	38-13		Durham, N.C.	
9-22-2007	W	46-43		Annapolis, Md.	
9-13-2008	L	31-41		Durham, N.C.	
10-30-2010	L	31-34		Annapolis, Md.	
10-12-2013	L	7-35		Durham, N.C.	
^ nlaved at Munici	nal Stadii	ım in Raltim	nre	Md	Τ

[^] played at Municipal Stadium in Baltimore, Md. + played at Memorial Stadium in Baltimore, Md. \$ played at the Oyster Bowl in Norfolk, Va.

EAST CAROLINA (ECU)

Games: 8 / Navy Leads 7-1 Streak: Navy 5 games

Home - 3-1 / Road - 4-0

1101110 0 1711	ouu i	0		
9-2-2006	W	28-23	Annapolis, Md.	
11-6-2010	W	76-35	Greenville, N.C.	
10-22-2011	L	35-38	Annapolis, Md.	
10-27-2012	W	56-28	Greenville, N.C.	
9-19-2015	W	45-21	Annapolis, Md.	
11-19-2016	W	66-31	Greenville, N.C.	
9-14-2019	W	42-10	Annapolis, Md.	
10-17-20	W	27-23	Greenville, N.C.	

EASTERN ILLINOIS

Games: 1 / Navy Leads, 1-0 Streak: Navy, 1 game

Home - 1-0 / Road - 0-0

9-18-1993 W Annapolis, Md.

EASTERN KENTUCKY

Games: 1 / Navy Leads, 1-0 Streak: Navy, 1 game

Home – 1-0 / Road – 0-0

9-19-1981 W Annapolis, Md.

EASTERN MICHIGAN

Games: 2 / Navy Leads, 2-0

Streak: Navy, 2 games Home – 1-0 / Road – 0-0 / Neutral – 1-0

9-20-2003	W	39-7	An	nnapolis, Md.	
11-11-2006	W	49-21	- De	etroit, Mich.	

⁺ played at Ford Field in Detroit, Mich.





W ^ played at Municipal Stadium in Baltimore, Md.

[^] played at Franklin Field in Philadelphia, Pa.

⁺ played at Municipal Stadium in Baltimore, Md.

ALL-TIME SERIES RECORDS & RESULTS

ELIZABETH ATHLETIC CLUB

Games: 2 / Navy Leads, 1-0-1 Streak: Navy, 1 game

Home – 1-0-17 Road – 0-0					
	1894	T	6-6	Annapolis, Md.	
	1895	W	6-0	Annapolis, Md.	

FLORIDA ATLANTIC

Games: 2 / Navy Leads, 2-0 Streak: Navy, 2 games Home - 1-0 / Road - 1-0

1101110 1 0 7 1		,	
11-3-2012	W	24-17	Annapolis, Md.
9-1-2017	W	42-19	Boca Raton Fla

FLORIDA STATE

Games: 1 / Florida State Leads, 1-0 Streak: Florida State, 1 game Home - 0-0; Road - 0-1

11-18-1978 Tallahassee, Fla.

FORDHAM

Games: 2 / Navy Leads, 2-0 Streak: Navy, 2 games Home – 2-0 / Road – 0-0 W 21 14/ 52-16 11-7-1914 Annapolis, Md. 9-3-2016 Annapolis, Md.

FRANKLIN & MARSHALL

Games: 4 / Navy Leads, 4-0 Streak: Team, 4 games

1101116 - 4-07	Nuau - 0-0			
1892	W	24-0	Annapolis, Md.	
1893	W	34-6	Annapolis, Md.	
1895	W	68-0	Annapolis, Md.	
1896	W	49-0	Annapolis, Md.	

GALLAUDET (KENDALL)

Games: 5 / Navy Leads, 4-1 Streak: Navy, 4 games

HOITIE - 4-1 / K	.uau – u-u)		
1886	L	0-16	Annapolis, Md.	
1888	W	4-0	Annapolis, Md.	
1890	W	24-0	Annapolis, Md.	
1891	W	6-0	Annapolis, Md.	
10-10-1903	W	18-0	Annapolis, Md.	

GEORGETOWN

Games: 19 / Navy Leads, 13-4-2

Streak: NA

Home - 13-4-2 / Road - 0-0

1890	W	70-4	Annapolis, Md.	
11-11-1891	W	16-4	Annapolis, Md.	
1892	W	40-0	Annapolis, Md.	
1893	W	22-10	Annapolis, Md.	
1894	W	12-0	Annapolis, Md.	
10-14-1899	W	12-0	Annapolis, Md.	
10-20-1900	W	6-0	Annapolis, Md.	
10-5-1901	T	0-0	Annapolis, Md.	
9-27-1902	L	0-4	Annapolis, Md.	
10-28-1903	L	5-12	Annapolis, Md.	
10-11-1913	W	23-0	Annapolis, Md.	
10-3-1914	W	13-0	Annapolis, Md.	
10-2-1915	L	0-9	Annapolis, Md.	
10-7-1916	W	13-7	Annapolis, Md.	
11-10-1917	W	28-7	Annapolis, Md.	
11-8-1919	L	0-6	Annapolis, Md.	
11-6-1920	W	21-6	Annapolis, Md.	
11-13-1926	W	10-7	Annapolis, Md.	
11-9-1929	T	0-0	Annapolis, Md.	

GEORGE WASHINGTON

Games: 6 / Navy Leads, 6-0

Streak: Navy, 6 games

Home - 4-07	K0au - 1-07	iveuira	1 – 1-	U	
11-5-1898	W	52-5		Annapolis, Md.	
10-28-1908	W	17-0		Annapolis, Md.	
11-29-1930	W	20-0		Annapolis, Md.	
11-16-1957	W	52-0	+	Baltimore, Md.	
11-15-1958	W	28-8		Washington, D.C.	
11-14-1959	W	16-8		Annanolis Md	

⁺ played at Memorial Stadium in Baltimore, Md.

GEORGIA

Games: 2 / Navy Leads, 2-0

Streak: Navy, 2 games

	Home – 1-0 / R	oad - 0-0) / Neutra	I – 1	-()		
	10-28-1916	W	27-3		Annapolis, Md.		
	1-19-1957	W	27-14	\$	Norfolk, Va.		
\$ played at the Oyster Bowl in Norfolk, Va.							

GEORGIA SOUTHERN

Games: 2 / Navy Leads, 2-0 Streak: Navy, 2 games

Home - 2-0 / Road - 0-0

		-		
9-11-2010	W	13-7	Annapolis, Md.	
11-15-2014	W	52-19	Annapolis, Md.	

GEORGIA TECH

Games: 25 / Georgia Tech Leads, 16-9 Streak: Georgia Tech, 3 games <u>Home – 3-3 / Road – 4-10 / Neutral</u> – 2-3

10-21-1922	W	13-0		Annapolis, Md.	
10-24-1942	L	0-21		Annapolis, Md.	
10-23-1943	W	28-14	٨	Baltimore, Md.	
10-21-1944	L	15-17		Atlanta, Ga.	
10-20-1945	W	20-6	٨	Baltimore, Md.	
11-9-1946	L	20-28		Atlanta, Ga.	
11-8-1947	L	14-16	٨	Baltimore, Md.	
10-9-1964	L	0-17	&	Jacksonville, Fla.	
10-23-1965	L	16-37		Atlanta, Ga.	
11-9-1968	W	35-15		Atlanta, Ga.	
11-7-1970	L	8-30		Atlanta, Ga.	
11-6-1971	L	21-34		Atlanta, Ga.	
11-18-1972	L	7-30		Atlanta, Ga.	
11-17-1973	L	22-26	&	Jacksonville, Fla.	
11-16-1974	L	0-22		Atlanta, Ga.	
11-15-1975	L	13-14		Atlanta, Ga.	
11-13-1976	W	34-28		Annapolis, Md.	
11-12-1977	W	20-16		Annapolis, Md.	
11-17-1979		14-24		Atlanta Ga	

W

GREAT LAKES NTS

Games: 1 / Great Lakes Navy, 1-0 Streak: Great Lakes Navy, 1 game

Home - 0-1 / Road - 0-0

11-23-1918 Annapolis, Md.

19-8

20-14

36-26

14-49

13-40

7-70

Atlanta, Ga.

Atlanta, Ga.

Atlanta Ga Annapolis, Md

Atlanta Ga

HARVARD

11-15-1980

11-14-1981

11-23-1996

9-4-1999

9-16-2000

9-8-2001

Games: 5 / Series Tied, 1-1-3

Streak: NA Home – 0-1-1 / Road – 1-0-1 / Neutral – 0-0-1

1101116 - 0-1-17	Nuau – I	-0-17 INC	uuai	- 0-0-1	
10-19-1907	L	0-6		Annapolis, Md.	
10-24-1908	T	6-6		Annapolis, Md.	
11-14-1936	W	20-13		Cambridge, Mass.	
10-16-1937	T	0-0	٨	Baltimore, Md.	
10-25-1941	T	0-0		Cambridge, Mass.	

[^] played at Municipal Stadium in Baltimore, Md.

HAVERFORD

Games: 1 / Navy Leads, 1-0 Streak: Navy, 1 game

Home – 1-0 / Road – 0-0

W 89-0 Annapolis, Md.

HAWAI'I

Games: 4 / Hawai'i Leads, 3-1 Streak: Hawai'i, 1 game

Home – 1-0 / F	Koad – U-3	3		
11-20-1999	L	41-48	Honolulu, Hawai'i	
11-28-2009	L	17-24	Honolulu, Hawai'i	
11-9-2013	W	42-28	Annapolis, Md.	
9-1-2018	L	41-59	Honolulu, Hawai'i	

HOLY CROSS

Games: 1 / Navy leads, 1-0

Streak: Navy, 1 game

Home – 1-0 / Road – 0-0 / Neutral – 0-0

W 45-7 Annapolis, Md.

HOUSTON

Games: 7 / Houston Leads 5-2

Streak: Houston, 1 game

Home _ 1-2 / Road _ 1-2 / Neutral _ 0-1

1101116 - 1-2 / N	.uau – 1	z i iveulia	I – U	-1	
12-15-1980	L	0-35	\$	E. Rutherford, N.J.	
11-27-2015	L	31-52		Houston, Texas	
10-8-2016	W	46-40		Annapolis, Md.	
11-24-2017	L	14-24		Houston, Texas	
10-20-2018	L	36-49		Annapolis, Md.	
11-30-2019	W	56-41		Houston, Texas	
10-24-20	L	21-37		Annapolis, Md.	
\$ Garden State B	owl played	l at Giants :	Stadio	um in E. Rutherford, N.J.	

ILLINOIS

Games: 1 / Navy Leads, 1-0 Streak: Navy, 1 game Home - 0-0 / Road - 1-0

13-12 Champaign, III.

INDIANA

Games: 4 / Series tied, 2-2 Streak: Navy, 2 games

Home – 1-0 / Ro	oad – 0-	2		
9-21-1985	L	35-38	Bloomington, Ind.	
9-20-1986	L	29-52	Bloomington, Ind.	
10-20-2012	W	31-30	Annapolis, Md.	
9-7-2013	W	41-35	Bloomington, Ind.	

JAMES MADISON

Games: 3 / James Madison Leads, 2-1

Streak: James Madison, 2 games

Home - 1-2 / Road - 0-0

9-3-1988	W	27-14	Annapolis, Md.	
10-28-1989	L	20-24	Annapolis, Md.	
10-27-1990	L	7-16	Annapolis, Md.	

JOHNS HOPKINS

Games: 12 / Navy Leads, 9-3

Streak: Navy, 4 games

Home - 9-3 / Road - 0-0

11-30-1882	W	8-0	Annapolis, Md.	
11-29-1883	L	0-2	Annapolis, Md.	
11-27-1884	W	9-6	Annapolis, Md.	
11-26-1885	L	8-12	Annapolis, Md.	
1886	W	6-0	Annapolis, Md.	
11-25-1886	W	15-14	Annapolis, Md.	
1887	W	8-0	Annapolis, Md.	
1888	L	12-25	Annapolis, Md.	
1889	W	36-0	Annapolis, Md.	
10-7-1911	W	27-5	Annapolis, Md.	
10-5-1912	W	7-3	Annapolis, Md.	
10-11-1919	W	66-0	Annapolis, Md.	





Annapolis, Md. ^ played at Municipal Stadium in Baltimore, Md. & played at the Gator Bowl in Jacksonville, Fla.

ALL-TIME SERIES RECORDS & RESULTS

KANSAS STATE

Games: 1 / Navy Leads, 1-0 Streak: Navy, 1 game

Home – 0-0 / Road – 0-0 / Neutral – 1-0 12-31-2019 W 20-17 ^ Memphis, Tenn.

^ Liberty Bowl played at the Liberty Bowl Memorial Stadium in Memphis, Tenn.

KENT STATE

Games: 5 / Navy Leads, 5-0 Streak: Navy, 5 games

Home – 4-0 / K	load - 1-0)		
9-20-1980	W	31-3	Annapolis, Md.	
11-22-1997	W	62-29	Annapolis, Md.	
9-19-1998	W	38-24	Annapolis, Md.	
9-11-1999	W	48-28	Kent, Ohio	
10-15-2005	W	34-31	Annapolis Md	

LAFAYETTE

Games: 12 / Navy Leads, 8-4 Streak: Navy, 5 games Home - 8-4 / Road - 0-0

HOHIC O I / IV	ouu o		
1891	L	0-4	Annapolis, Md.
1892	W	22-4	Annapolis, Md.
1896	L	6-18	Annapolis, Md.
10-29-1898	W	18-0	Annapolis, Md.
10-28-1899	L	0-5	Annapolis, Md.
11-8-1902	W	12-11	Annapolis, Md.
10-24-1903	L	5-6	Annapolis, Md.
10-26-1907	W	17-0	Annapolis, Md.
10-9-1920	W	12-7	Annapolis, Md.
10-11-1941	W	41-2	Annapolis, Md.
10-19-1985	W	56-14	Annapolis, Md.
10-15-1994	W	7-0	Annapolis, Md.

LEHIGH

Games: 22 / Navy Leads, 15-6-1

Streak: Navy, 1 game Home – 15-6-1 / Road – 0-0

1101116 - 13-0-1			
1889	L	6-26	Annapolis, Md.
1890	L	4-24	Annapolis, Md.
1893	L	6-12	Annapolis, Md.
11-11-1894	W	10-0	Annapolis, Md.
1895	L	4-6	Annapolis, Md.
1896	W	24-10	Annapolis, Md.
1897	W	28-6	Annapolis, Md.
11-12-1898	W	6-5	Annapolis, Md.
11-18-1899	W	24-0	Annapolis, Md.
10-24-1900	W	15-0	Annapolis, Md.
10-19-1901	W	18-0	Annapolis, Md.
10-15-1902	T	5-5	Annapolis, Md.
10-20-1906	W	12-0	Annapolis, Md.
10-17-1908	W	16-0	Annapolis, Md.
11-5-1910	W	30-0	Annapolis, Md.
10-12-1912	L	0-14	Annapolis, Md.
11-1-1913	W	39-0	Annapolis, Md.
9-24-1983	W	30-0	Annapolis, Md.
10-13-1984	W	31-14	Annapolis, Md.
9-27-1986	W	41-0	Annapolis, Md.
9-19-1987	L	9-24	Annapolis, Md.
9-15-2018	W	51-21	Annapolis, Md.

LOUISIANA TECH

Games: 3 / Navy Leads, 2-1 Streak: Louisiana Tech, 1 game Home _ 1.0 / Road _ 1.0 / Neutral _ 0.1

HOHIC TOTIC	ouu i) / I v C u ti u i	- 0	1	
9-12-2009	W	32-14		Annapolis, Md.	
9-18-2010	W	37-23		Ruston, La.	
12-23-2016	L	45-48	%	Fort Worth, Texas	

% Armed Forces Bowl played at Amon G. Carter Stadium

LOUISVILLE

114

Games: 2 / Louisville Leads, 2-0

Streak: Louisville, 2 games Home – 0-1 / Road – 0-1

HOHIC O I /	11000			
10-23-1993	L	0-28	Louisville, Ky.	
10-22-1994		14-35	Annapolis Md	

LOYOLA (ILL.)

Games: 3 / Navy Leads, 3-0

Streak: Navy, 3 games

Home – 3-0 / Ri	oad – U-	U		
11-20-1926	W	35-13	Annapolis, Md.	
11-19-1927	W	33-6	Annapolis, Md.	
11-17-1928	W	57-0	Annapolis, Md.	

MARINE OFFICERS

Games: 1 / Navy Leads, 1-0 Streak: Navy, 1 game Home – 1-0 / Road – 0-0

68-0 10-12-1904 W Annapolis, Md

MARQUETTE

Games: 2 / Series Tied, 1-1 Streak: Navy, 1 game Home = 1-1 / Road = 0-0

1101110 1 1 7 1	1000			
10-11-1924	L	3-21	Annapolis, Md.	
10-10-1925	W	19-0	Annapolis Md	

MARYLAND

Games: 21 / Navy Leads, 14-7

Streak: Maryland, 2 games
Home = 11-0 / Road = 0-3 / Neutral = 3-4

Home - 11-0 / F	koaa – u	-3 / Neutr	aı – ,	3-4	
10-25-1905	W	17-0		Annapolis, Md.	
10-10-1906	W	12-0		Annapolis, Md.	
10-9-1907	W	12-0		Annapolis, Md.	
10-14-1908	W	57-0		Annapolis, Md.	
10-25-1913	W	76-0		Annapolis, Md.	
10-11-1916	W	14-7		Annapolis, Md.	
10-13-1917	W	62-0		Annapolis, Md.	
11-22-1930	W	6-0		Annapolis, Md.	
10-10-1931	L	0-6	٨	Washington, D.C.	
11-12-1932	W	28-7	+	Baltimore Md.	
10-13-1934	W	16-13		Annapolis, Md.	
9-30-1950	L	21-35		College Park, Md.	
11-10-1951	L	21-40	*	Baltimore, Md.	
10-18-1952	L	7-38		College Park, Md.	
11-8-1958	W	40-14	*	Baltimore, Md.	
11-7-1959	W	22-14	*	Baltimore, Md.	
11-9-1963	W	42-7		Annapolis, Md.	
11-7-1964	L	22-27		College Park, Md.	
11-6-1965	W	19-7		Annapolis, Md.	
9-3-2005	Ĺ	20-23	#	Baltimore, Md.	
9-6-2010	Ĺ	14-17	#	Baltimore, Md.	

[^] played at Griffith Stadium in Washington, D.C.

MARYLAND STATE

Games: 1 / Navy Leads, 1-0 Streak: Navy, 1 game Home – 1-0 / Road – 0-0

W 38-0 Annapolis, Md.

MASSACHUSETTS

Games: 1 / Navy Leads, 1-0 Streak: Navy, 1 game Home – 1-0 / Road – 0-0

9-9-2006 W Annapolis, Md.

MEMPHIS

Games: 6 / Series tied 3-3 Streak: Memphis, 2 games

Home - 2-1 / R	load - 1-	2		
11-7-2015	W	45-20	Memphis, Tenn.	
10-22-2016	W	42-28	Annapolis, Md.	
10-14-2017	L	27-30	Memphis, Tenn.	
9-8-2018	W	22-21	Annapolis, Md.	
9-26-2019	L	23-35	Memphis, Tenn.	
11-28-20		7-10	Annapolis, Md.	

MERCER

Games: 2 / Navy Leads, 2-0 Streak: Navy, 2 games Home – 2-0 / Road – 0-0

0 / 1.				
10-7-1933	W	25-6	Annapolis, Md.	
10-5-1935	W	27-0	Annapolis, Md.	

MIAMI [FLA.] Games: 5 / Miami (Fla.) Leads, 3-2

Games: 5 / Wildow (Streak: Navy, 1 game

Home – 2-3 / Road – 0-0			J		
	10-17-1959	L	8-23	Miami, Fla.	
	10-6-1961	W	17-6	Miami, Fla.	
	11-7-1969	L	10-30	Miami, Fla.	
	10-15-1971	L	16-31	Miami, Fla.	
	11-7-1975	W	17-16	Miami, Fla.	

MICHIGAN

Games: 18 / Michigan Leads, 5-12-1

Streak: Michigan, 8 games Home – 0-0 / Road – 3-12-0 / Neutral – 2-0-1

HOHIC 007	Ittouu J I	2 0 / 1400	atitui	201		
10-31-1925	L	0-54		Ann Arbor, Mich.		
10-30-1926	W	10-0	٨	Baltimore, Md.		
11-12-1927	L	12-27		Ann Arbor, Mich.		
11-10-1928	T	6-6	٨	Baltimore, Md.		
11-10-1945	W	33-7	٨	Baltimore, Md.		
11-6-1948	L	0-35		Ann Arbor, Mich.		
10-11-1958	W	20-14		Ann Arbor, Mich.		
10-5-1963	W	26-13		Ann Arbor, Mich.		
10-3-1964	L	0-21		Ann Arbor, Mich.		
10-7-1967	W	26-21		Ann Arbor, Mich.		
10-5-1968	L	9-32		Ann Arbor, Mich.		
10-2-1971	L	0-46		Ann Arbor, Mich.		
10-7-1972	L	7-35		Ann Arbor, Mich.		
9-29-1973	L	0-14		Ann Arbor, Mich.		
9-28-1974	L	0-52		Ann Arbor, Mich.		
9-25-1976	L	14-70		Ann Arbor, Mich.		
9-24-1977	L	7-14		Ann Arbor, Mich.		
9-26-1981	L	16-21		Ann Arbor, Mich.		
^ played at Municipal Stadium in Baltimore, Md.						

MIDDLE TENNESSEE STATE

Games: 1 / Navy Leads, 1-0 Streak: Navy, 1 game

Home - 0-0 / Road - 0-0 / Neutral - 1-0 12-30-2013 W 24-6 % Fort Worth, Texas % Armed Forces Bowl played at Amon G. Carter Stadium

MINNESOTA

Games: 1 / Minnesota Leads, 1-0

Streak: Minnesota, 1 game

Home - 0-0 / Road - 0-1

10-6-1962 Minneapolis, Minn.

MISSISSIPPI

Games: 1 / Navy Leads, 1-0

Streak: Navy, 1 game

Home – 0-0 / Road – 0-0 / Neutral – 1-0

1-1-1955 W 21-0 % New Orleans, La.

% Sugar Bowl played at Tulane Stadium in New Orleans

MISSISSIPPI STATE

Games: 1 / Mississippi State Leads, 1-0 Streak: Mississippi State, 1 game Home - 0-0 / Road - 0-0 / Neutral - 0-1

10-38 ^ Jackson, Miss.

^ played at Mississippi Memorial Stadium in Jackson, Miss.

MISSOURI

Games: 3 / Missouri Leads, 2-1

Streak: Navy, 1 game

Home – 0-0 / R0)au - u-	u / iveuira	I – I	-2	
10-16-1948	L	14-35	٨	Baltimore, Md.	
1-2-1961	L	14-21	?	Miami, Fla.	
12-31-2009	W	35-13	+	Houston, Texas	

^ played at Municipal Stadium in Baltimore, Md.

? Orange Bowl played at the Orange Bowl in Miami + Texas Bowl played at Reliant Stadium in Houston

NEWPORT NTS

Games: 1 / Navy Leads, 1-0 Streak: Navy, 1 game Home - 1-0 / Road - 0-0

10-26-1918 W Annapolis, Md.





⁺ played at Municipal Stadium in Baltimore, Md. * played at Memorial Stadium in Baltimore, Md.

[#] played at M&T Bank Stadium in Baltimore, Md.

ALL-TIME SERIES RECORDS & RESULTS

NEW JERSEY ATHLETIC CLUB

Games: 1 / Navy Leads, 1-0 Streak: Navy, 1 game Home - 1-0 / Road - 0-0

Annapolis, Md.

NEW MEXICO

Games: 1 / Navy Leads, 1-0 Streak: Navy, 1 game

Home - 0-0 / Road - 0-0 / Neutral - 1-0 12-30-2004 W 34-19 % San Francisco, Calif.

% Emerald Bowl played at TSBC Park in San Francisco

NEW YORK NAVAL MILITIA

Games: 1 / Navy Leads, 1-0 Streak: Navy, 1 game Home - 1-0 / Road - 0-0

11-4-1903 W Annapolis, Md.

NEW YORK UNIVERSITY

Games: 3 / Navy Leads, 3-0 Streak: Navy, 3 games Home = 3-0: Road = 0-0

HOHIC 50, IX	oau o o			
11-19-1910	W	9-0	Annapolis, Md.	
11-23-1912	W	39-0	Annapolis, Md.	
11-22-1913	W	48-0	Annapolis Md	

NORFOLK NAVAL BASE

Games: 1 / Navy Leads, 1-0 Streak: Navy, 1 game Home - 1-0 / Road - 0-0

11-9-1918 W Annapolis, Md.

NORTH CAROLINA

Games: 10 / Series Tied, 5-5 Streak: North Carolina, 1 game Home - 3-2 / Road - 2-2 / Neutral - 0-1

HOHIC .	3 2 / IXOUU	2 2 / IVCUI	uui o	· ·
11-4-189	9 V	V 12-0)	Annapolis, Md.
10-21-19	05 V	V 38-0)	Annapolis, Md.
11-17-19	06 V	V 40-0)	Annapolis, Md.
10-19-19	46 l	14-21	1 ^	Baltimore, Md.
10-5-195	7 I	7-13	3	Chapel Hill, N.C.
9-15-198	4 V	V 33-30)	Chapel Hill, N.C.
9-7-1985	I	19-21	1	Annapolis, Md.
9-26-198	7 I	14-45	5	Annapolis, Md.
9-30-198	9 V	V 12-7	7	Chapel Hill, N.C.
10-3-199	2 l	14-28	3	Chapel Hill, N.C.

[^] played at Municipal Stadium in Baltimore, Md.

NORTH CAROLINA PRE-FLIGHT

Games: 2 / Series Tied, 1-1 Streak: North Carolina Pre-Flight, 1 game

Home = 1-1 / Road = 0-0

HOHIC I I / I	todu o t	J		
9-25-1943	W	31-0	Annapolis, Md.	
9-30-1944	L	14-21	Annapolis, Md.	

NORTH CAROLINA STATE

Games: 9 / Navy Leads, 6-3 Streak: NC State, 1 game

Home - 6-3 / R	oad - 0-	0		
11-4-1911	W	17-6	Annapolis, Md.	
11-16-1912	W	40-0	Annapolis, Md.	
10-31-1914	W	16-14	Annapolis, Md.	
10-30-1915	L	12-14	Annapolis, Md.	
11-11-1916	W	50-0	Annapolis, Md.	
10-4-1919	W	49-0	Annapolis, Md.	
10-2-1920	L	7-14	Annapolis, Md.	
10-1-1921	W	40-0	Annapolis, Md.	
9-7-2002		19-65	Annanolis Md	

NORTH TEXAS

Games: 1 / Navy Leads, 1-0 Streak: Navy, 1 game Home - 0-0 / Road - 1-0

Denton, Texas

NORTHEASTERN

Games: 1 / Navy Leads, 1-0 Streak: Navy, 1 game Home - 1-0 / Road - 0-0

Annapolis, Md.

NORTHERN ILLINOIS

Games: 2 / Navy Leads, 2-0 Streak: Navy, 2 games

Home – 1-0 / Road – 1-0 11-17-2007 W 35-24 Annapolis, Md. 11-25-2008 W 16-0 DeKalb, III

NORTHWESTERN

Games: 3 / Northwestern Leads, 3-0 Streak: Northwestern, 3 games Home - 0-1 / Road - 0-1 / Neutral - 0-1

Baltimore, Md. 10-20-1951 Evanston, III 40-49

Annapolis, Md.

9-21-2002 played at Memorial Stadium in Baltimore, Md

NOTRE DAME

Games: 93 / Notre Dame Leads, 79-13-1 Streak: Notre Dame, 3 games

Ou out itou o	Jui	9400			
Home - 0-0 / R	oad – 5-3	31 / Neutr	al –	8-48-1	
10-15-1927	L	6-19	٨	Baltimore, Md.	
10-13-1928	L	0-7	+	Chicago, III.	
10-12-1929	L	7-14	٨	Baltimore, Md.	
10-11-1930	L	2-26		South Bend, Ind.	
11-14-1931	L	0-20	٨	Baltimore, Md.	
11-19-1932	L	0-12	#	Cleveland, Ohio	
11-4-1933	W	7-0	٨	Baltimore, Md.	
11-10-1934	W	10-6	#	Cleveland, Ohio	
10-26-1935	L	0-14	٨	Baltimore, Md.	
11 7 1024	14/	2 0	^	Paltimore Md	

11-7-1936	VV	3-0	^	Baitimore, Ivid.
10-23-1937	L	7-9		South Bend, Ind.
11-5-1938	L	0-15	٨	Baltimore, Md.
10-21-1939	L	7-14	#	Cleveland, Ohio
11-9-1940	L	7-13	٨	Baltimore, Md.
11-8-1941	L	13-20	٨	Baltimore, Md.
10-31-1942	L	0-9	#	Cleveland, Ohio
10-30-1943	L	6-33	#	Cleveland, Ohio
11-4-1944	W	32-13	٨	Baltimore, Md.
11-3-1945	T	6-6	#	Cleveland, Ohio
11-2-1946	L	0-28	٨	Baltimore, Md.
11-1-1947	L	0-27	#	Cleveland, Ohio
10-30-1948	L	7-41	٨	Baltimore, Md.
10-29-1949	L	0-40	٨	Baltimore, Md.
11-4-1950	L	10-19	#	Cleveland, Ohio
11-3-1951	L	0-19	*	Baltimore, Md.
11-1-1952	L	6-17	#	Cleveland, Ohio
10-31-1953	L	7-38		South Bend, Ind.
10-30-1954	L	0-6	*	Baltimore, Md.
10-29-1955	L	7-21		South Bend, Ind.
11-3-1956	W	33-7	*	Baltimore, Md.
11-2-1957	W	20-6		South Bend, Ind.
11-1-1958	L	20-40	*	Baltimore, Md.
10-31-1959	L	22-25		South Bend, Ind.
10-29-1960	W	14-7	=	Philadelphia, Pa.

10-30-1954	L	0-6	^	Baltimore, Md.
10-29-1955	L	7-21		South Bend, Ind.
11-3-1956	W	33-7	*	Baltimore, Md.
11-2-1957	W	20-6		South Bend, Ind.
11-1-1958	L	20-40	*	Baltimore, Md.
10-31-1959	L	22-25		South Bend, Ind.
10-29-1960	W	14-7	=	Philadelphia, Pa.
11-4-1961	W	13-10		South Bend, Ind.
11-3-1962	L	12-20	=	Philadelphia, Pa.
11-2-1963	W	35-14		South Bend, Ind.
10-31-1964	L	0-40	%	Philadelphia, Pa.
10-30-1965	L	3-29		South Bend, Ind.
10-29-1966	L	7-31	%	Philadelphia, Pa.
11-4-1967	L	14-43		South Bend, Ind.
11-2-1968	L	14-45	%	Philadelphia, Pa.
11-1-1969	L	0-47		South Bend, Ind.
10-31-1970	L	7-56	%	Philadelphia, Pa.
10-30-1971	L	0-21		South Bend, Ind.
11-4-1972	L	23-42	@	Philadelphia, Pa.
11-3-1973	L	7-44		South Bend, Ind.
11-2-1974	L	6-14	@	Philadelphia, Pa.
11-1-1975	Ĺ	10-31		South Bend, Ind.
10-30-1976	Ĺ	21-27	#	Cleveland, Ohio

10-43

7-27

10-29-1977

11-4-1978

11-3-1979

11-1-1980

10-31-1981

10-30-1982	L	10-27	\$	E. Rutherford, N.J.
10-29-1983	L	12-28		South Bend, Ind.
11-3-1984	L	17-18	\$	E. Rutherford, N.J.
11-2-1985	L	17-41		South Bend, Ind.
11-1-1986	L	14-33	*	Baltimore, Md.
10-31-1987	L	13-56		South Bend, Ind.
10-29-1988	L	7-22	*	Baltimore, Md.
11-4-1989	L	0-41		South Bend, Ind.
11-3-1990	L	31-52	\$	E. Rutherford, N.J.
11-2-1991	L	0-38		South Bend, Ind.
10-31-1992	L	7-38	\$	E. Rutherford, N.J.
10-30-1993	L	27-58	@	Philadelphia, Pa.
10-29-1994	L	21-58		South Bend, Ind.
11-4-1995	L	17-35		South Bend, Ind.
11-2-1996	L	27-54	>	Dublin, Ireland
11-1-1997	L	17-21		South Bend, Ind.
11-14-1998	L	0-30	<	Landover, Md.
10-30-1999	L	24-28		South Bend, Ind.
10-14-2000	L	14-45	&	Orlando, Fla.
11-17-2001	L	16-34		South Bend, Ind.
11-9-2002	L	23-30	?	Baltimore, Md.
11-8-2003	L	24-27		South Bend, Ind.
10-16-2004	L	9-27	\$	E. Rutherford, N.J.
11-12-2005	L	21-42		South Bend, Ind.
10-28-2006	L	14-38	?	Baltimore, Md.
11-3-2007	W	46-44 (South Bend, Ind.
11-15-2008	L	21-27	?	Baltimore, Md.
11-7-2009	W	23-21		South Bend, Ind.
10-23-2010	W	35-17	ļ	E. Rutherford, N.J.
10-29-2011	L	14-56		South Bend, Ind.
9-1-2012	L	10-50	İİ	Dublin, Ireland
11-2-2013	L	34-38		South Bend, Ind.
11-1-2014	L	39-49	<	Landover, Md.
10-10-2015	L	24-41		South Bend, Ind.
11-5-2016	W	28-27	@@	Jacksonville, Fla.
11-18-2017	L	17-24		South Bend, Ind.
10-27-2018	L	22-44	ij	San Diego, Calif.
11-16-2019	L	20-52		South Bend, Ind.
^ played at Munic	ipal Stadiur	n in Baltir	nore, N	ld.

+ played at Soldier Field in Chicago, III.

played at Municipal Stadium in Cleveland, Ohio

* played at Memorial Stadium in Baltimore, Md. = played at Municipal Stadium in Philadelphia, Pa.

% played at JFK Stadium in Philadelphia, Pa.

@ played at Veterans Stadium in Philadelphia, Pa \$ played at Giants Stadium in East Rutherford, N.J.

> played at Croke Park in Dublin, Ireland

< played at FedExField in Landover, Md.

& played at the Citrus Bowl in Orlando, Fla. ? played at M&T Bank Stadium in Baltimore, Md.

! played at The New Meadowlands Stadium in E. Rutherford, N.J.

!! played at Aviva Stadium in Dublin, Ireland

@@ played at EverBank Field in Jacksonville, Fla.

!! played at San Diego County Credit Union Stadium in San Diego, Calif.

OHIO

Games: 1 / Ohio Leads, 1-0 Streak: Ohio, 1 game

Home - 0-1 / Road - 0-0

10-15-1932 Annapolis, Md.

OHIO STATE

Games: 5 / Ohio State Leads, 5-0 Streak: Ohio State, 5 games

Home - 0-0 / Road - 0-2 / Neutral - 0-3

	, , , , , , , , , , , , , , , , , , , ,	0 2 / 1100000		•	
11-8-193	0 L	0-27	٨	Baltimore, Md.	
11-7-193	1 L	0-20		Columbus, Ohio	
12-30-19	81 L	28-31	+	Memphis, Tenn.	
9-5-2009	L	27-31		Columbus, Ohio	
8-30-201	4 L	17-34	Ţ	Baltimore, Md.	

^ played at Municipal Stadium in Baltimore, Md. + Liberty Bowl played at the Liberty Bowl in Memphis ! played at M&T Bank Stadium in Baltimore, Md.

OKLAHOMA

Games: 1 / Navy Leads, 1-0 Streak: Navy, 1 game

Home - 0-0 / Road - 1-0 Norman, Okla.





South Bend, Ind.

Cleveland, Ohio

South Bend, Ind.

E. Rutherford, N.J

South Bend, Ind.

ALL-TIME SERIES RECORDS & RESULTS

ORANGE ATHLETIC CLUB

Games: 1 / Orange Athletic Club Leads, 1-0 Streak: Orange Athletic Club, 1 game

Home - 0-1 / Road - 0-0

1895 L 6-10 Annapolis, Md.

PENN

Games: 47 / Penn Leads, 22-21-4

Games: 47 / Penn Leads, 22-21-4					
Streak: Navy					
Home – 2-6-1					
1888	L	9-20	Annapolis, Md.		
1892	L	0-16	Annapolis, Md.		
1893	<u>L</u>	0-34	Annapolis, Md.		
1894	L	0-12	Annapolis, Md.		
1896	L	0-8	Annapolis, Md.		
11-21-1900	L	6-28	Annapolis, Md.		
10-21-1901	W	6-5	Annapolis, Md.		
10-22-1902	W	10-6	Annapolis, Md.		
10-17-1914	L	6-13	Philadelphia, Pa.		
10-16-1915	T	7-7	Philadelphia, Pa.		
10-28-1922	L	7-13	Philadelphia, Pa.		
10-29-1927	W	12-6	Philadelphia, Pa.		
10-27-1928	W	6-0	Philadelphia, Pa.		
11-2-1929	L	2-7	Philadelphia, Pa.		
12-6-1930	W	26-0	Philadelphia, Pa.		
12-5-1931	W	6-0	Philadelphia, Pa.		
10-29-1932	L	0-14	Philadelphia, Pa.		
10-28-1933	W	13-0	Philadelphia, Pa.		
10-27-1934	W	17-0	Philadelphia, Pa.		
11-9-1935	W	13-0	Philadelphia, Pa.		
10-31-1936	L	6-16	Philadelphia, Pa.		
10-30-1937	L	7-14	Philadelphia, Pa.		
10-29-1938	T	0-0	Philadelphia, Pa.		
11-4-1939	L	6-13	Philadelphia, Pa.		
11-2-1940	L	0-20	Philadelphia, Pa.		
11-1-1941	W	13-6	Philadelphia, Pa.		
11-7-1942	W	7-0	Philadelphia, Pa.		
11-6-1943	W	24-7	Philadelphia, Pa.		
10-28-1944	W	26-0	Philadelphia, Pa.		
10-27-1945	W	14-7	Philadelphia, Pa.		
10-26-1946	L	19-32	Philadelphia, Pa.		
10-25-1947	L	0-21	Philadelphia, Pa.		
10-23-1948	Ī	14-20	Philadelphia, Pa.		
10-22-1949	Ē	7-28	Philadelphia, Pa.		
10-28-1950	Ī	7-30	Philadelphia, Pa.		
10-27-1951	Ĺ	0-14	Philadelphia, Pa.		
10-25-1952	Ī	7-7	Philadelphia, Pa.		
10-24-1953	i	6-9	Philadelphia, Pa.		
10-23-1954	W	52-6	Philadelphia, Pa.		
10-22-1955	W	33-0	Philadelphia, Pa.		
10-27-1956	W	54-6	Philadelphia, Pa.		
10-26-1957	W	35-7	Philadelphia, Pa.		
10-25-1958	W	50-8	Philadelphia, Pa. Philadelphia, Pa.		
10-25-1958	T VV	22-22	Philadelphia, Pa. Philadelphia, Pa.		
10-24-1939	W	27-0	Philadelphia, Pa. Philadelphia, Pa.		
10-22-1960	VV	26-30			
10-18-1986	W W	38-28	Philadelphia, Pa.		
10-17-1987	VV	JÖ-ZÖ	Philadelphia, Pa.		

PENN RESERVES

Games: 2 / Series Tied, 1-1 Streak: Navy, 1 game

Home – 1-17	R0au – 0-0		
1896	L	0-6	Annapolis, Md.
1897	W	22-0	Annapolis Md

PENN STATE

Games: 38 / Penn State Leads, 19-17-2

Streak: Penn State, 1 game

Home – 13-9-2	/ Road -	3-8 / Neut	ral – 1-2	
1894	T	6-6	Annapolis, Md.	
10-20-1897	W	40-0	Annapolis, Md.	
10-22-1898	W	16-11	Annapolis, Md.	
10-21-1899	W	6-0	Annapolis, Md.	
11-10-1900	W	44-0	Annapolis, Md.	
10-26-1901	L	6-11	Annapolis, Md.	
11-1-1902	L	0-6	Annapolis, Md.	
10-31-1903	L	0-17	Annapolis, Md.	
11-5-1904	W	20-9	Annapolis, Md.	
11-4-1905	W	11-5	Annapolis, Md.	
11-3-1906	L	0-5	Annapolis, Md.	
11-16-1907	W	6-4	Annapolis, Md.	

11-14-1908	W	5-0		Annapolis, Md.
11-18-1911	T	0-0		Annapolis, Md.
11-15-1913	W	10-0		Annapolis, Md.
11-12-1921	L	7-13	٨	Philadelphia, Pa.
11-3-1922	W	14-0	+	Washington, D.C.
10-20-1923	L	3-21		University Park, Pa.
11-1-1924	L	0-6		Annapolis, Md.
10-16-1943	W	14-6		Annapolis, Md.
10-7-1944	W	55-14		Annapolis, Md.
10-13-1945	W	28-0		Annapolis, Md.
11-16-1946	L	7-12		Annapolis, Md.
11-15-1947	L	7-20	#	Baltimore, Md.
10-15-1955	W	34-14		University Park, Pa.
9-23-1961	L	10-20		University Park, Pa.
9-22-1962	L	7-41		University Park, Pa.
9-19-1964	W	21-8		University Park, Pa.
11-13-1965	L	6-14		University Park, Pa.
9-23-1967	W	23-22		Annapolis, Md.
9-21-1968	L	6-31		University Park, Pa.
9-20-1969	L	22-45		Annapolis, Md.
9-19-1970	L	7-55		University Park, Pa.
9-18-1971	L	3-56		Annapolis, Md.
9-23-1972	L	10-21		University Park, Pa.
9-22-1973	L	0-39		Annapolis, Md.
9-21-1974	W	7-6		University Park, Pa.
9-15-2012	Ĺ	7-34		University Park, Pa.

[^] played at Franklin Field in Philadelphia, Pa.

Games: 40 / Pitt Leads, 22-15-3

Streak	: Navy	, 2 games	- 1		
		/ Road - 4	-13-2/1	Veutra	I – 3-0
10-26-1	1912	W	13-6		Annapolis, Md.
10-4-19	913	T	0-0		Annapolis, Md.
10-10-1	1914	L	6-13		Annapolis, Md.
10-9-19	915	L	12-47		Annapolis, Md.
10-14-1	1916	L	19-20		Annapolis, Md.
10-14-1	1933	L	6-34		Pittsburgh, Pa.
11-17-	1934	L	7-31		Annapolis, Md.
10-16-1	1954	L	19-21		Pittsburgh, Pa.
10-8-19	955	W	21-0	*	Baltimore, Md.
10-28-	1961	L	14-28		Pittsburgh, Pa.
10-27-	1962	W	32-9	\$	Norfolk, Va.
10-26-1	1963	W	24-12		Annapolis, Md.
10-24-1	1964	T	14-14		Pittsburgh, Pa.
10-16-1	1965	W	12-0	#	Washington, D.C.
10-15-1	1966	W	24-7		Pittsburgh, Pa.
10-28-1	1967	W	22-21		Pittsburgh, Pa.
10-19-1	1968	W	17-16		Annapolis, Md.
10-11-1	1969	L	19-46		Pittsburgh, Pa.
10-10-1		L	8-10		Annapolis, Md.
10-9-19	971	L	35-36		Pittsburgh, Pa.
11-11-1		W	28-13		Annapolis, Md.
10-27-1	1973	L	17-22		Pittsburgh, Pa.
10-26-1	1974	L	11-13		Pittsburgh, Pa.
10-25-1		W	17-0		Pittsburgh, Pa.
10-23-1		L	0-45		Annapolis, Md.
10-15-1		L	17-34		Pittsburgh, Pa.
10-28-		W	21-11		Annapolis, Md.
10-27-1		L	7-24		Pittsburgh, Pa.
10-22-		L	14-21		Annapolis, Md.
10-27-1		T	28-28		Pittsburgh, Pa.
10-26-1		W	21-7		Annapolis, Md.
10-25-		L	14-56		Pittsburgh, Pa.
10-24-1		L	6-10		Annapolis, Md.
10-22-1		L	6-52		Pittsburgh, Pa.
10-14-1		L	14-31		Pittsburgh, Pa.
10-10-2		W	48-45	OT2	Pittsburgh, Pa.
10-18-2		L	21-42		Annapolis, Md.
9-19-20		L	14-27		Pittsburgh, Pa.
10-25-2		W	24-21		Annapolis, Md.
12-28-2		W	44-28	ļ	Annapolis, Md.
* 100,000	at Adam	norial Ctadium	in Daltin	aara Al	lal

^{*} played at Memorial Stadium in Baltimore, Md.

PRINCETON

Games: 36 / Princeton Leads, 18-12-6

Streak: Navy, 3 games
Home = 3.10.2 / Road = 7.7.2 / Neutral = 2.1.2

Home – 3-10-	-2 / Road –		eutra	al – 2-1-2
1892	L	0-28		Annapolis, Md.
1897	L	0-28		Annapolis, Md.
10-15-1898	L	0-30		Annapolis, Md.
10-7-1899	L	0-5		Annapolis, Md.
10-13-1900	L	0-5		Annapolis, Md.
10-4-1902	L	0-11		Annapolis, Md.
10-15-1904	W	10-9		Annapolis, Md.
10-13-1906	L	0-5		Annapolis, Md.
10-30-1909	L	3-5		Annapolis, Md.
10-21-1911	T	0-0		Annapolis, Md.
10-23-1920	L	0-14		Annapolis, Md.
10-15-1921	W	13-0		Annapolis, Md.
10-27-1923	T	3-3		Annapolis, Md.
10-18-1924	L	14-17		Princeton, N.J.
10-17-1925	T	10-10	^	Baltimore, Md.
10-16-1926	W	27-13		Princeton, N.J.
11-24-1928	W	9-0	+	Philadelphia, Pa.
10-26-1929	T	13-13		Princeton, N.J.
10-25-1930	W	31-0		Princeton, N.J.
10-24-1931	W	15-0		Princeton, N.J.
10-22-1932	T	0-0		Princeton, N.J.
11-18-1933	L	0-13		Princeton, N.J.
11-2-1935	L	0-26		Princeton, N.J.
10-24-1936	L	0-7		Princeton, N.J.
11-20-1937	L	6-26		Princeton, N.J.
10-22-1938	T	13-13	٨	Baltimore, Md.
11-25-1939	L	0-28		Princeton, N.J.
10-12-1940	W	12-6		Princeton, N.J.
11-22-1941	W	23-0		Princeton, N.J.
10-10-1942	L	0-10	#	New York, N.Y.
10-1-1949	W	28-7	٨	Baltimore, Md.
10-14-1950	L	14-20		Princeton, N.J.
10-6-1951	L	20-24		Annapolis, Md.
10-17-1953	W	65-7		Princeton, N.J.
10-15-1983	W	37-29		Princeton, N.J.
10-20-1984	W	41-3		Annapolis, Md.
^ played at Mur				
alassad at East	aldia Field in I	DI- !!! - ! !-		

⁺ played at Franklin Field in Philadelphia, Pa. # played at Yankee Stadium in New York, N.Y.

PRINCETON FRESHMEN

Games: 1 / Princeton Freshmen Leads, 1-0

Streak: Princeton Freshmen, 1 game

Home - 0-1 / Road - 0-0 1885 Annapolis, Md.

PRINCETON JV

Games: 3 / Princeton JV Leads, 2-1

Streak: Navy, 1 game

Home – 1-2 / Road – 0-0 0-30

Annapolis, Md. Annapolis, Md. 1886 1887 5-22 1897 6-0 Annapolis, Md.

PURDUE

Games: 2 / Navy Leads, 2-0

Streak: Navy, 2 games Home – 1-0 / Road – 0-0 / Neutral – 1-0

1101116 - 1-07	110au - 0-0	/ INCUITAL	_	1-0	
10-2-1926	W	17-13		Annapolis, Md.	
11-18-1944	W	32-0	٨	Baltimore, Md.	

[^] played at Municipal Stadium in Baltimore, Md.





⁺ played at American League Park in Washington, D.C.

[#] played at Municipal Stadium in Baltimore, Md.

^{\$} played at the Oyster Bowl in Norfolk, Va. # played at DC Stadium in Washington, D.C.

[!] Military Bowl played at Navy-Marine Corps Memorial Stadium in Annapolis, Md.

ALL-TIME SERIES RECORDS & RESULTS

RICE

Games: 12 / Series Tied, 6-6

Streak: Navy, 4 games

Home – 2-2 / Road – 3-4 / Neutral – 1-0 Houston, Texas 10-13-1951 14-21 Dallas, Texas 9-30-1967 7-21 Houston, Texas 11-21-1992 Houston, Texas Annapolis, Md. 11-19-1994 29-17 9-25-1999 17-20 Houston, Texas 10-13-2001 13-21 Annapolis, Md. 10-12-2002 10-17 Annapolis, Md. 10-18-2003 \// 38-6 Houston, Texas 14-13 10-23-2004 W Annapolis, Md.

Houston, Texas

Houston, Texas

41-9

63-14

W W # Cotton Bowl played at the Cotton Bowl in Dallas

RICHMOND

10-22-2005

10-10-2009

Games: 2 / Navy Leads, 2-0 Streak: Navy, 2 games Home - 2-0; Road - 0-0 10-9-1926 26-0 Annapolis, Md. 9-8-1990 W 28-17 Annapolis, Md.

RUTGERS

Games: 25 / Rutgers Leads, 13-11-1

Streak: Rutgers, 2 game

Home – 9-6-1	Home – 9-6-1 / Road – 2-7						
1891	W	21-12	Annapolis, Md.				
1892	W	48-12	Annapolis, Md.				
1896	W	40-6	Annapolis, Md.				
1897	W	1-0	 Annapolis, Md. 				
10-3-1908	W	18-0	Annapolis, Md.				
10-9-1909	W	12-3	Annapolis, Md.				
10-8-1910	T	0-0	Annapolis, Md.				
10-18-1969	L	6-20	Piscataway, N.J.				
9-11-1976	L	3-13	Annapolis, Md.				
9-26-1992	L	0-40	Annapolis, Md.				
9-16-1995	L	17-27	Piscataway, N.J.				
9-7-1996	W	10-6	Piscataway, N.J.				
9-13-1997	W	36-7	Annapolis, Md.				
11-7-1998	L	33-36	Annapolis, Md.				
11-6-1999	W	34-7	Piscataway, N.J.				
10-21-2000	L	21-28	Annapolis, Md.				
10-20-2001	L	17-23	Piscataway, N.J.				
9-27-2003	L	27-48	Piscataway, N.J.				
11-20-2004	W	54-21	Annapolis, Md.				
10-29-2005	L	21-31	Piscataway, N.J.				
10-14-2006	L	0-34	Annapolis, Md.				
9-7-2007	L	24-41	Piscataway, N.J.				
9-20-2008	W	23-21	Annapolis, Md.				
10-15-2011	L	20-21	Piscataway, N.J.				
9-20-2014	L	24-31	Annapolis, Md.				
^ - forfeit							

ST. HELENA NTS

Games: 1 / Navy Leads, 1-0 Streak: Navy, 1 game Home – 1-0 / Road – 0-0

W 11-2-1918 66-0 Annapolis, Md.

ST. JOHN'S COLLEGE (MD.)

Games: 21 / Navy Leads, 18-3 Streak: Navy, 14 games Home = 18-3 / Road = 0-0

Home - 18-37	Roau - u	-0		
1885	W	46-10	Annapolis, Md.	
1886	W	12-0	Annapolis, Md.	
1886	L	0-4	Annapolis, Md.	
1887	W	4-0	Annapolis, Md.	
1887	W	24-0	Annapolis, Md.	
1888	L	4-6	Annapolis, Md.	
1888	L	6-22	Annapolis, Md.	
1889	W	20-10	Annapolis, Md.	
1890	W	45-0	Annapolis, Md.	
1891	W	28-6	Annapolis, Md.	
1896	W	50-0	Annapolis, Md.	
10-9-1901	W	28-2	Annapolis, Md.	
10-19-1904	W	23-0	Annapolis, Md.	
10-11-1905	W	29-0	Annapolis, Md.	
10-17-1906	W	34-0	Annapolis, Md.	

10-2-1907	W	26-0	Annapolis, Md.
10-16-1907	W	12-0	Annapolis, Md.
10-4-1908	W	22-0	Annapolis, Md.
10-6-1909	W	16-6	Annapolis, Md.
10-1-1910	W	16-0	Annapolis, Md.
10-11-1911	W	21-0	Annapolis, Md.

ST. XAVIER (OHIO)

Games: 2 / Navy Leads, 2-0 Streak: Navy, 2 games Home – 2-0 / Road – 0-0

11-11-1922 W Annapolis, Md 11-10-1923 61-0 Annapolis, Md.

SAN DIEGO STATE

Games: 4 / San Diego State Leads, 3-1

Streak: Navy, 1 Game Home - 0-0 / Road - 1-3

9-3-1994 San Diego, Calif 9-5-1997 31-45 San Diego, Calif. 12-23-2010 14-35 San Diego, Calif. San Diego, Calif. 12-23-2014 W 17-16

+ Poinsettia Bowl played at Qualcomm Stadium in San Diego

SAN JOSE STATE

Games: 4 / Series tied, 2-2 Streak: Navy, 2 game

Home – 1-1 /	Road - 1-1				
11-19-2011	L	24-27		San Jose, Calif.	
9-29-2012	L	0-12		Annapolis, Md.	
11-22-2013	W	58-52	3OT	San Jose, Callif.	
10-25-2014	W	41-31		Annapolis, Md.	

SOUTH ALABAMA

Games: 2 / Navy leads, 2-0 Streak: Navy, 2 games

Home - 1-0 / Road - 1-0 11-16-2013 W 42-14 Annapolis, Md. 11-28-2014 W 42-40

SOUTH CAROLINA

Games: 8 / South Carolina Leads, 5-3 Streak: South Carolina, 3 games

	Home – 2-0 /	Road – 1-5		
-	11-13-1920	W	63-0	Annapolis, Md.
-	10-1-1955	W	26-0	Columbia, S.C.
-	11-13-1982	L	14-17	Columbia, S.C.
-	11-12-1983	L	7-31	Columbia, S.C.
	11-17-1984	W	38-21	Annapolis, Md.
-	11-16-1985	L	31-34	Columbia, S.C.
-	11-12-1988	L	8-19	Columbia, S.C.
(9-17-2011		21-24	Columbia, S.C.

SOUTH FLORIDA (USF)

Games: 3 / Navy leads, 2-1

Streak:Navy, 1 game

Home – 2-0 / R	0au – 0-	I		
10-31-2015	W	29-17	Annapolis, Md.	
10-28-2016	L	45-52	Tampa, Fla.	
10-19-2019	W	35-3	Annapolis, Md.	

SOUTHERN CAL (USC)

Games: 3 / Southern Cal Leads, 2-1

Streak: Southern Cal, 1 game

Home - 0-0 / Road - 0-2 / Neutral - 1-0

9-24-1949	L	20-42		Los Angeles, Calif.	
10-21-1950	W	27-14	*	Baltimore, Md.	
11-17-1962	L	6-13		Los Angeles, Calif.	
* played at Mam	orial Stadium	Md			

played at Memorial Stadium in Baltimore, Md

SOUTHERN METHODIST (SMU)

Games: 22 / Navy Leads 13-9

Streak: SMU, 1 game

Home - 6-3 / Road - 6-5 / Neutral - 1-1 11-15-1930 7-20 Baltimore, Md. 11-21-1931 Annapolis, Md. 10-3-1959 7-20 Dallas, Texas 10-8-1960 26-7 Norfolk, Va. 10-11-1963 28-32 Dallas, Texas

9-24-1966	L	3-21		Dallas, Texas	
11-20-1993	L	13-42		Annapolis, Md.	
9-9-1995	W	33-2		Dallas, Texas	
9-21-1996	W	19-17		Annapolis, Md.	
9-20-1997	W	46-16		Dallas, Texas	
11-21-1998	L	11-24		Annapolis, Md.	
8-31-2002	W	38-7		Dallas, Texas	
10-25-2008	W	34-7		Annapolis, Md.	
10-17-2009	W	38-35	OT	Dallas, Texas	
10-16-2010	W	28-21		Annapolis, Md.	
11-12-2011	W	24-17		Dallas, Texas	
11-14-2015	W	55-14		Annapolis, Md.	
11-26-2016	W	75-31		Dallas, Texas	
11-11-2017	W	43-40		Annapolis, Md.	
9-22-2018	L	30-31	OT	Dallas, Texas	
11-23-2019	W	35-28		Annapolis, Md.	
10-31-2020	L	37-51		Dallas, Texas	
^ nlavod at Munici	nal Stadiu	m in Raltin	nore I	Ad	

\$ played at the Oyster Bowl in Norfolk, Va.

SOUTHERN MISS

Games: 1 / Southern Miss Leads, 1-0

Streak: Southern Miss, 1 game

Home - 0-1 / Road - 0-0 10-8-2011 Annapolis, Md.

STANFORD

Games: 4 / Navy Leads, 2-1-1

Streak: Navy, 1 game Home – 0-1 / Road – 2-0-1

10-9-1954	W	25-0	Stanford, Calif.	
9-25-1965	T	7-7	Stanford, Calif.	
9-10-2005	L	38-40	Annapolis, Md.	
9-16-2006	W	37-9	Stanford, Calif.	

SWARTHMORE

Games: 5 / Swarthmore Leads, 4-1

Streak: Swarthmore, 2 games

Home – 1-4 / Road – 0-0					
	10-29-1904	L	0-9	Annapolis, Md.	
	10-28-1905	L	5-6	Annapolis, Md.	
	11-10-1906	W	5-4	Annapolis, Md.	
	11-9-1907	L	0-18	Annapolis, Md.	
	10-19-1912	ı	6-21	Annapolis, Md.	

SYRACUSE

Games: 27 / Syracuse Leads, 19-8

Streak: Syracuse, 7 games

Home - 5-6 /	Road - 3-1	2 / Neutr	ral – C)-1	
10-10-1959	L	6-32	\$	Norfolk, Va.	
11-10-1962	L	6-34		Syracuse, N.Y.	
9-18-1965	L	6-14		Syracuse, N.Y.	
10-8-1966	L	14-28		Syracuse, N.Y.	
10-14-1967	W	27-14		Annapolis, Md.	
11-16-1968	L	6-44		Syracuse, N.Y.	
11-15-1969	L	0-15		Annapolis, Md.	
10-24-1970	L	8-23		Syracuse, N.Y.	
11-13-1971	W	17-14		Annapolis, Md.	
10-14-1972	L	14-30		Syracuse, N.Y.	
10-13-1973	W	23-14		Annapolis, Md.	
10-12-1974	L	9-17		Syracuse, N.Y.	
10-11-1975	W	10-6		Annapolis, Md.	
11-6-1976	W	27-10		Syracuse, N.Y.	
11-5-1977	L	34-45		Annapolis, Md.	
11-11-1978	L	17-20		Syracuse, N.Y.	
11-10-1979	L	14-30		Annapolis, Md.	
11-8-1980	W	6-3		Syracuse, N.Y.	
11-7-1981	W	35-23		Annapolis, Md.	
11-6-1982	W	20-18		Syracuse, N.Y.	
11-5-1983	L	7-14		Annapolis, Md.	
11-10-1984	L	0-29		Syracuse, N.Y.	
11-9-1985	L	20-24		Annapolis, Md.	
11-8-1986	L	22-31		Syracuse, N.Y.	
11-7-1987	L	10-34		Syracuse, N.Y.	
11-5-1988	L	21-49		Syracuse, N.Y.	
11-11-1989	L	17-38		Annapolis, Md.	

\$ played at the Oyster Bowl in Norfolk, Va.

ALL-TIME SERIES RECORDS & RESULTS

TEMPLE

Games: 15 / Temple leads, 8-7

Streak: Navy, 1 game

ou cak: Nav j, i game								
Home - 5-5 / Ro								
9-17-1988	L	7-12		Annapolis, Md.				
10-19-1991	L	14-21		Philadelphia, Pa.				
11-8-1997	W	49-17		Annapolis, Md.				
9-2-2000	L	6-17		Annapolis, Md.				
8-30-2001	L	26-45		Philadelphia, Pa.				
11-19-2005	W	38-17		Annapolis, Md.				
11-18-2006	W	42-6		Annapolis, Md.				
8-31-2007	W	30-19		Philadelphia, Pa.				
11-1-2008	W	33-27	OT	Annapolis, Md.				
10-31-2009	L	24-27		Annapolis, Md.				
9-6-2014	W	31-24		Philadelphia, Pa.				
12-3-2016	L	10-34	ļ	Annapolis, Md.				
11-2-2017	L	26-34		Philadelphia, Pa.				
10-13-2018	L	17-24		Annapolis, Md.				
10-10-2020	W	31-29		Annapolis, Md.				

! AAC Championship Game

TEXAS

Games: 2 / Texas Leads, 2-0

Streak: Texas, 2 games

Home - 0.0 / Poad - 0.1 / Neutral - 0.1

1-1-1964	L	6-28	@	Dallas, Texas	
10-4-1969	L	17-56		Austin, Texas	
@ Cotton Bowl p					

TEXAS CHRISTIAN (TCU)

Games: 2 / TCU Leads, 2-0 Streak: TCU, 2 games

HOITIE - 0-1 / P	tuau – u-	Į.		
9-30-2000	L	0-24	Annapolis, Md.	
9-6-2003		3-17	Fort Worth, Texas	

TEXAS STATE

Games: 2 / Navy leads, 2-0 Streak: Navy, 2 games

Home – 1-0 / R	oad – 1-	0 / Neutral -	- 0-0	
11-17-2012	W	21-10	Annapolis, Md.	
9-13-2014	W	35-21	San Marcos Texas	

TEXAS TECH

Games: 1 / Texas Tech Leads, 1-0 Streak: Texas Tech, 1 game

Home - 0-0 / Road — 0-0 / Neutral - 0-1 12-30-2003 L 14-38 ^ Houston, Texas

^ EV1.net Houston Bowl played at Reliant Stadium in Houston

TOLEDO

Games: 4 / Toledo Leads, 3-1

Streak: Toledo, 3 games

Home – 0-17	R0au - 1-2				
11-10-1990	W	14-10		Toledo, Ohio	
10-28-2000	L	14-35		Annapolis, Md.	
10-27-2001	L	20-21		Toledo, Ohio	
10-10-2013	L	44-45	20T	Toledo, Ohio	

TOWSON

Games: 1 / Navy Leads, 1-0 Streak: Navy, 1 game Home - 1-0 / Road - 0-0 41-13

W 8-30-2008 Annapolis, Md.

TRINITY (CONN.)

Games: 1 / Navy Leads, 1-0 Streak: Navy, 1 game Home - 1-0 / Road - 0-0

W 11-11-1899 Annapolis, Md.

TROY

Games: 2 / Series Tied, 1-1 Streak: Troy, 1 game Home - 1-0 / Road - 0-1

11-5-2011	VV	42-14	Annapolis, Md.
11-10-2012	L	31-41	Troy, Ala.

TULANE

Games: 25 / Series tied, 12-12-1

Streak: Navy, 2 games

Home = 9-1 / Road = 3-9-1 / Neutral = 0-2

Home - 9-1 / Roau - 3-9-1 / Neutral - 0-2									
11-5-1949	T	21-21		New Orleans, La.					
11-11-1950	L	0-27	*	Baltimore, Md.					
10-13-1956	L	6-21		New Orleans, La.					
10-18-1958	L	6-14	\$	Norfolk, Va.					
11-10-1973	L	15-17		New Orleans, La.					
11-9-1991	L	7-34		New Orleans, La.					
11-7-1992	W	20-17		Annapolis, Md.					
10-2-1993	L	25-27		New Orleans, La.					
11-5-1994	W	17-15		New Orleans, La.					
11-18-1995	W	35-7		Annapolis, Md.					
11-16-1996	W	35-21		Annapolis, Md.					
9-26-1998	L	42-24		New Orleans, La.					
11-13-1999	W	45-21		Annapolis, Md.					
11-11-2000	L	38-50		New Orleans, La.					
11-10-2001	L	28-42		Annapolis, Md.					
10-26-2002	L	30-51		New Orleans, La.					
11-1-2003	W	35-17		Annapolis, Md.					
11-6-2004	L	10-42		New Orleans, La.					
11-5-2005	W	49-21		Annapolis, Md.					
10-24-2015	W	31-14		Annapolis, Md.					
9-17-2016	W	21-14		New Orleans, La.					
9-9-2017	W	23-21		Annapolis, Md.					
11-24-2018	L	28-29		New Orleans, La.					
10-26-2019	W	41-38		Annapolis, Md.					
9-19-2020	W	27-24		New Orleans, La.					
* nlaved at Memor	* played at Memorial Stadium in Baltimore, Md								

played at Memorial Stadium in Baltimore, Md. \$ played at the Oyster Bowl in Norfolk, Va.

TULSA

Games: 8 / Navy leads 6-2

Streak: Tulsa 1 game

Home – 2-2 / R	oad – 4-U				
9-18-2004	W	29-0		Tulsa, Okla.	
9-23-2006	L	23-24	OT	Annapolis, Md.	
11-21-2015	W	44-21		Tulsa, Okla.	
11-12-2016	W	42-40		Annapolis, Md.	
9-30-2017	W	31-21		Tulsa, Okla.	
11-17-2018	W	37-29		Annapolis, Md.	
10-12-2019	W	45-17		Tulsa, Okla,	

Annapolis, Md.

URSINUS

Games: 3 / Navy Leads, 2-1

Streak: Navy, 1 game

Home - 2-1 / Road - 0-0

11-21-1914	W	33-2	Annapolis, Md.
11-20-1915	L	7-10	Annapolis, Md.
11-16-1918	W	127-0	Annapolis, Md.

UTAH

Games: 1 / Utah Leads, 1-0

Streak: Utah, 1 game

San Diego, Calif

VANDERBILT

Games: 7 / Navy Leads, 3-2-2

Streak: Navy, 2 games Home - 1-1-2 / Road - 2-1

10-12-1907 Annapolis, Md. 11-12-1966 30-14 Nashville, Tenn. 11-18-1967 Annapolis, Md. 11-14-1992 7-27 Annapolis, Md. 11-13-1993 7-41 Nashville, Tenn W 37-27 10-11-2003 Nashville, Tenn

Annapolis, Md

9-25-2004 VERMONT

Games: 1 / Navy Leads, 1-0 Streak: Navy, 1 game

W

Home – 1-0 / Road – 0-0 11-8-1924 Annapolis, Md.

29-26

VILLANOVA

Games: 11 / Navy Leads, 9-2

Streak: Navy, 3 games

Home - 9-2 / Road - 0-0

1101110 / 2/1	toda o c	•	
11-7-1908	W	30-6	Annapolis, Md.
10-16-1909	L	6-11	Annapolis, Md.
11-18-1916	W	57-7	Annapolis, Md.
11-17-1917	W	80-3	Annapolis, Md.
9-29-1945	W	49-0	Annapolis, Md.
9-28-1946	W	7-0	Annapolis, Md.
9-24-1960	W	41-7	Annapolis, Md.
11-14-1970	L	10-14	Annapolis, Md.
10-18-1980	W	24-15	Annapolis, Md.
9-22-1990	W	23-21	Annapolis, Md.
10-21-1995	W	20-14	Annapolis, Md.

VIRGINIA

Games: 40 / Navy Leads, 29-11

Streak: Navy, 1 game

Home - 21-6 / F	Road – 6	-5 / Neutr	al –	2-0
12-7-1889	W	26-6		Annapolis, Md.
1893	W	28-0		Annapolis, Md.
1893	L	0-12		Annapolis, Md.
1895	W	1-0	ļ	Annapolis, Md.
1897	W	4-0		Annapolis, Md.
11-19-1898	W	6-0		Charlottesville, Va.
10-14-1903	W	6-5		Annapolis, Md.
11-12-1904	W	5-0		Charlottesville, Va.
11-18-1905	W	22-0		Annapolis, Md.
10-23-1909	L	0-5		Annapolis, Md.
10-21-1933	W	13-7		Annapolis, Md.
10-6-1934	W	21-6	٨	Washington, D.C.
10-10-1935	W	26-7		Annapolis, Md.
10-10-1936	W	35-14		Annapolis, Md.
10-9-1937	W	40-13		Annapolis, Md.
10-8-1938	W	33-0		Annapolis, Md.
10-7-1939	W	14-12		Annapolis, Md.
10-3-1942	W	35-0		Annapolis, Md.
11-17-1956	W	34-7	*	Baltimore, Md.
11-12-1960	W	41-6		Annapolis, Md.
11-18-1961	W	13-3		Annapolis, Md.
10-26-1968	L	0-24		Annapolis, Md.
10-25-1969	W	10-0		Annapolis, Md.
9-11-1971	W	10-6		Charlottesville, Va.
9-14-1974	W	35-28		Annapolis, Md.
9-13-1975	W	42-14		Charlottesville, Va.
9-16-1978	W	32-0		Charlottesville, Va.
10-20-1979	W	17-10		Annapolis, Md.
9-13-1980	L	3-6		Charlottesville, Va.
9-11-1982	W	20-16		Annapolis, Md.
9-10-1983	L	16-27		Charlottesville, Va.
9-22-1984	L	9-21		Annapolis, Md.
9-28-1985	W	17-13		Charlottesville, Va.
9-13-1986	W	20-10		Annapolis, Md.
9-15-1990	L	14-56		Charlottesville, Va.
9-14-1991	L	10-17		Charlottesville, Va.
9-12-1992	L	0-53		Annapolis, Md.
9-11-1993	L	0-38		Charlottesville, Va.
9-10-1994	L	10-47		Annapolis, Md.
12-28-2017	W	49-7	ļ	Annapolis, Md.
!- forfeit				

^ played at Griffith Stadium in Washington. D.C.

* played at Memorial Stadium in Baltimore, Md.

! Military Bowl played at Navy-Marine Corps Memorial Stadium in Annapolis, Md.

Games: 10 / Navy Leads, 10-0

Streak: Navy, 10 games

Home - 8-0 / Road - 1-0 / Neutral - 1-0

11-24-1898	W	21-5	Annapolis, Md.	
10-8-1904	W	12-0	Annapolis, Md.	
10-7-1905	W	34-0	Ananpolis, Md.	
10-1-1938	W	26-0	Annapolis, Md.	
10-19-1963	W	21-12	\$ Norfolk, Va.	
9-15-1973	W	37-6	Lexington, Va.	
10-18-1997	W	42-7	Annapolis, Md.	
8-30-2003	W	37-10	Annapolis, Md.	
9-22-2012	W	41-3	Annapolis, Md.	
10-11-2014	W	51-14	Annapolis, Md.	

\$ played at the Oyster Bowl in Norfolk, Va.





ALL-TIME SERIES RECORDS & RESULTS

VIRGINIA TECH

Games: 10 / Navy Leads, 7-3 Streak: Virginia Tech, 2 games

Home – 7-2; Ro	0au – U-1			
11-21-1903	L	0-11	Annapolis, Md.	
11-19-1904	W	11-0	Annapolis, Md.	
11-25-1905	W	12-6	Annapolis, Md.	
11-24-1906	W	5-0	Annapolis, Md.	
11-23-1907	W	12-0	Annapolis, Md.	
11-21-1908	W	15-4	Annapolis, Md.	
10-22-1910	W	3-0	Annapolis, Md.	
10-23-1915	W	20-0	Annapolis, Md.	
10-3-1987	L	11-31	Blacksburg, Va.	
10-7-1995	L	0-14	Annapolis, Md.	

WAKE FOREST

Games: 12 / Wake Forest Leads, 7-5

Streak: Navy, 2 games

Home – 2-4 / Ro	oad – 3-2	2 / Neutra	- 0-	1
11-16-1929	W	61-0		Annapolis, Md.
11-2-31991	L	24-52		Annapolis, Md.
9-23-1995	L	7-30		Annapolis, Md.
10-26-1996	W	47-18		Winston-Salem, N.C.
9-10-1998	L	14-26		Winston-Salem, N.C.
11-18-2000	L	26-49		Annapolis, Md.
11-23-2002	L	27-30		Winston-Salem, N.C.
10-20-2007	L	24-44		Annapolis, Md.
9-27-2008	W	24-17		Winston-Salem, N.C.
12-20-2008	L	19-29	+	Washington, D.C.
10-24-2009	W	13-10		Annapolis, Md.
10-9-2010	W	28-27		Winston-Salem, N.C.

⁺ EagleBank Bowl played at RFK Stadium in Washington, D.C.

WASHINGTON

Games: 6 / Washington Leads, 3-2-1 Streak: Washington, 1 game

Home - 0-0 / Road - 2-3 / Neutral - 0-0-1

1-1-1923	T	14-14	٨	Pasadena, Calif.	
10-1-1960	W	15-14		Seattle, Wash.	
10-3-1970	L	7-56		Seattle, Wash.	
9-27-1975	L	13-14		Seattle, Wash.	
10-25-1980	W	24-10		Seattle, Wash.	
10-1-1983	L	10-27		Seattle, Wash.	

[^] Rose Bowl played at the Rose Bowl in Pasadena

WASHINGTON ALL-STARS

Games: 1 / Navy Leads, 1-0 Streak: Navy, 1 game

Home - 10-0 / Road - 0-0 24-0 W Annapolis, Md.

WASHINGTON & JEFFERSON

Games: 6 / Navy Leads, 4-1-1

Streak: Navy, 2 games Home – 4-1-1 / Road – 0-0

11-3-1900	W	18-0	Annapolis, Md.
11-16-1901	W	17-11	Annapolis, Md.
11-7-1903	L	0-16	Annapolis, Md.
11-6-1909	T	0-0	Annapolis, Md.
10-15-1910	W	15-0	Annapolis, Md.
10-14-1911	W	16-0	Annapolis, Md.

WASHINGTON & LEE

Games: 3 / Navy Leads, 2-1 Streak: Navy, 2 games

Home - 2-1 / R	oad – 0-0)		
11-4-1916	L	0-10	Annapolis, Md.	
10-8-1932	W	33-0	Annapolis, Md.	
11-3-1934	W	26-0	Annapolis, Md.	

WASHINGTON COLLEGE

Games: 1 / Navy Leads, 1-0 Streak: Navy, 1 game Home – 1-0 / Road – 0-0

10-24-1925	W	37-0	Annapolis, Md.

WEST VIRGINIA

Games: 8 / Navy Leads, 6-2

Streak: Navy, 1 game Home – 4-2 / Road – 2-0

1101116 - 4-2 / 10	0au - 2-0	J		
11-2-1907	W	6-0	Annapolis, Md.	
11-11-1911	W	32-0	Annapolis, Md.	
10-21-1916	W	12-7	Annapolis, Md.	_
10-6-1917	L	0-7	Annapolis, Md.	_
10-4-1941	W	40-0	Annapolis, Md.	
9-21-1963	W	51-7	Morgantown, W.Va.	
10-3-1998	L	24-45	Annapolis, Md.	
10-2-1999	W	31-28	Morgantown, W.Va.	_

WEST VIRGINIA WESLEYAN

Games: 9 / Navy Leads, 7-1-1

Streak: NA

Home - 7-1-1 / Road - 0-0

Home = 7-1-17 Rodu = 0-0						
11-1-1919	W	20-6	Annapolis, Md.			
10-13-1923	W	26-7	Annapolis, Md.			
10-25-1924	L	7-10	Annapolis, Md.			
11-6-1926	W	53-7	Annapolis, Md.			
11-5-1927	W	26-0	Annapolis, Md.			
11-3-1928	W	37-0	Annapolis, Md.			
11-23-1929	W	30-6	Annapolis, Md.			
11-1-1930	W	37-14	Annapolis, Md.			
10-31-1931	Т	0-0	Annapolis, Md.			

WESTERN KENTUCKY

Games: 4 / Series tied, 2-2 Streak: Western Kentucky, 2 games

Home - 1-1 / Road - 1-1

9-26-2009	W	38-22	Annapolis, Md.	
9-17-2011	W	40-14	Bowling Green, Ky.	
9-28-2013	L	7-19	Bowling Green, Ky.	
9-27-14	L	27-36	Annapolis, Md.	_

WESTERN MARYLAND

Games: 3 / Navy Leads, 3-0 Streak: Navy, 3 games

Home - 3-0 / R	load - 0-0)		
10-18-1905	W	29-0	Annapolis, Md.	
10-24-1906	W	31-0	Annapolis, Md.	
11-7-1925	W	27-0	Annapolis Md	

WESTERN RESERVE

Games: 9 / Navy Leads, 8-0-1

Streak: Navy, 6 games Home - 8-0-1 / Road - 0-0

11-13-1909	W	17-6	Annapolis, Md.	
10-29-1910	W	17-0	Annapolis, Md.	
10-28-1911	T	0-0	Annapolis, Md.	
11-1-1912	W	7-0	Annapolis, Md.	
10-24-1914	W	48-0	Annapolis, Md.	
11-3-1917	W	95-0	Annapolis, Md.	
10-30-1920	W	47-0	Annapolis, Md.	
10-8-1921	W	53-0	Annapolis, Md.	
10-7-1922	W	71-0	Annapolis, Md.	

WHITE SQUADRON

Games: 2 / Navy Leads, 2-0 Streak: Navy, 2 games

Home - 2-0 / Road - 0-0

11-23-1896	W	11-5	Annapolis, Md.	
1897	W	8-0	Annapolis, Md.	

WILLIAM & MARY

Games: 42 / Navy Leads, 35-6-1 Streak: William & Mary, 2 games Home – 34-6-1 / Road – 0-0 / Neutral – 1-0

9-29-1923	W	39-10	Annapolis, Md.
10-4-1924	W	14-7	Annapolis, Md.
10-3-1925	W	25-0	Annapolis, Md.
10-5-1929	W	15-0	Annapolis, Md.
10-4-1930	W	19-6	Annapolis, Md.
10-3-1931	W	13-6	Annapolis, Md.
10-1-1932	L	0-6	Annapolis, Md.
9-30-1933	W	12-0	Annapolis, Md.
9-29-1934	W	20-7	Annapolis, Md.
9-28-1935	W	30-0	Annapolis, Md.
9-26-1936	W	18-6	Annapolis, Md.

9-25-1937	W	45-0	Annapolis, Md.						
9-24-1938	W	26-0	Annapolis, Md.						
9-30-1939	W	31-6	Annapolis, Md.						
9-28-1940	W	19-7	Annapolis, Md.						
9-27-1941	W	34-0	Annapolis, Md.						
9-26-1942	L	0-3	Annapolis, Md.						
10-11-1952	W	14-0	Annapolis, Md.						
9-26-1953	T	6-6	Annapolis, Md.						
9-25-1954	W	27-0	Annapolis, Md.						
9-24-1955	W	7-0	Annapolis, Md.						
9-29-1956	W	39-14	Annapolis, Md.						
9-28-1957	W	33-6	Annapolis, Md.						
9-27-1958	W	14-0	Annapolis, Md.						
9-26-1959	W	29-2	 Annapolis, Md. 						
9-30-1961	W	44-6	Annapolis, Md.						
9-29-1962	W	20-16	Annapolis, Md.						
9-28-1963	W	28-0	Annapolis, Md.						
9-26-1964	W	35-6	Annapolis, Md.						
10-9-1965	W	42-14	Annapolis, Md.						
10-22-1966	W	21-0	Annapolis, Md.						
10-21-1967	L	16-27	Annapolis, Md.						
9-16-1972	W	13-9	Annapolis, Md.						
10-16-1976	L	13-21	Annapolis, Md.						
10-22-1977	W	42-17	Annapolis, Md.						
10-21-1978	W	9-0	Annapolis, Md.						
10-13-1979	W	24-7	\$ Norfolk, Va.						
9-27-1980	W	45-6	Annapolis, Md.						
10-24-1981	W	27-0	Annapolis, Md.						
10-16-1982	W	39-3	Annapolis, Md.						
9-12-1987	L	12-27	Annapolis, Md.						
9-21-1991	L	21-26	Annapolis, Md.						
^ first game played	^ first game played at Navy-Marine Corps Memorial Stadium								

^{\$} played at the Oyster Bowl in Norfolk, Va.

WISCONSIN

Games: 2 / Series Tied, 1-1 Streak: Wisconsin, 1 game

ı	Home – 0-0 / R	oad – 0-1	i / Neutrai	- 1	-0	
ı	11-17-1945	W	36-7	٨	Baltimore, Md.	
ı	10-15-1949	L	13-48		Madison, Wis.	

[^] played at Municipal Stadium in Balitmore, Md.

WOOSTER COLLEGE

Games: 1 / Navy Leads, 1-0 Streak: Navy, 1 game

Home – 1-0 / Road – 0-0

11-28-1931 W Annapolis, Md.

Games: 10 / Yale Leads, 5-4-1

Streak: Navy, 1 game

Home – 1-1 / Road – 1-3-1 / Neutral – 2-1

10-12-1902	L	0-24		Annapolis, Md.	
10-19-1935	L	6-7		New Haven, Conn.	_
10-17-1936	L	7-12	٨	Baltimore, Md.	_
10-15-1938	L	7-9		New Haven, Conn.	_
10-26-1940	W	21-0		New Haven, Conn.	Ξ
10-17-1942	W	13-6	٨	Baltimore, Md.	_
9-29-1951	T	7-7		New Haven, Conn.	_
9-27-1952	W	31-7	*	Baltimore, Md.	_
10-3-1981	L	19-23		New Haven, Conn.	_
10-1-1988	W	41-7		Annapolis, Md.	

[^] played at Municipal Stadium in Balitmore, Md. played at Memorial Stadium in Balitmore, Md.









2020 RESULTS / STATISTICS

SCHEDULE RESULTS									
Date		Opponent	Result	Score	Attendance	TV			
9-7		BYU	L	3-55		ESPN			
9-19	+	at Tulane	W	27-24		ABC			
10-3		at Air Force	L	7-40	5,000	CBS SN			
10-10	+	Temple	W	31-29	4,400	CBS SN			
10-17	+	at East Carolina	W	27-23	3,500	ESPN2			
10-24	+	Houston	L	21-37	3,600	CBS SN			
10-31	+	at SMU	L	37-51	7,898	ESPN2			
11-28	+	Memphis	L	7-10		CBS SN			
12-5	+	Tulsa	L	6-19		ESPN2			
12-12		at Army	Ĺ	0-15	12,722	CBS			

+American Athletic Conference Opponent

TEAM STATISTICS	Navy	Opponents
SCORING	166	303
Points Per Game	16.6	30.3
Points Off Turnovers	7	36
FIRST DOWNS	143	198
Rushing	100	105
Passing	36	80
Penalty	7	13
RUSHING YARDAGE	1776	2047
Yards gained rushing	2048	2238
Yards lost rushing	272	191
Rushing Attempts	483	414
Average Per Rush	3.7	4.9
Average Per Game	177.6	204.7
TDs Rushing	15	23
PASSING YARDAGE	974	1808
Comp-Att-Int	57-124-4	140-230-3
Average Per Pass	7.9	7.9
Average Per Catch	17.1	12.9
	97.4	
Average Per Game		180.8
TDs Passing	6	11
TOTAL OFFENSE	2750	3855
Total Plays	607	644
Average Per Play	4.5	6.0
Average Per Game	275.0	385.5
KICK RETURNS: #-Yards	13-284	14-234
PUNT RETURNS: #-Yards	10-26	9-70
INT RETURNS: #-Yards	3-25	4-61
KICK RETURN AVERAGE	21.8	16.7
PUNT RETURN AVERAGE	2.6	7.8
INT RETURN AVERAGE	8.3	15.2
FUMBLES-LOST	11-7	13-6
PENALTIES-Yards	44-402	46-366
Average Per Game	40.2	36.6
PUNTS-Yards	53-1932	34-1367
Average Per Punt	36.5	40.2
Net punt average	34.4	38.3
KICKOFFS-Yards	33-1751	64-3633
Average Per Kick	53.1	56.8
Net kick average	38.4	39.8
TIME OF POSSESSION/Game	30:25	29:35
3RD-DOWN Conversions	47/139	48/126
3rd-Down Pct	34%	38%
4TH-DOWN Conversions	20/30	12/18
4th-Down Pct	67%	67%
SACKS BY-Yards	6-40	23-123
MISC YARDS	0-40	-86
TOUCHDOWNS SCORED	21	34
FIELD GOALS-ATTEMPTS RED-ZONE SCORES	(17.21) 010/	22-25
	(17-21) 81%	(40-44) 91%
RED-ZONE TOUCHDOWNS	(13-21) 62%	(23-44) 52%
PAT-ATTEMPTS	(16-18) 89%	(31-32) 97%

SCORE BY QUARTERS	1st	2nd	3rd	4th	Total
Navy	35	46	43	42	166
Opponents	43	114	55	91	303

R	ш	c	ш	П	м	•
.			п	ш	w	17

Player	GP	Att.	Gain	Loss	Net	Avg.	TD	Long	YPG
SMITH, Nelson	10	128	657	12	645	5.0	8	32	64.5
CAROTHERS, Jamale	10	97	363	5	358	3.7	2	48	35.8
ARLINE, Xavier	5	59	253	43	210	3.6	0	52	42.0
FELLS, Myles	10	25	166	5	161	6.4	0	33	16.1
WILLIAMS, CJ	7	17	109	4	105	6.2	0	26	15.0
WARREN, Chance	10	29	128	33	95	3.3	3	20	9.5
MORRIS, Dalen	9	68	139	93	46	0.7	2	19	5.1
ACIE, Carlinos	10	11	46	7	39	3.5	0	14	3.9
GOSLIN, Tyger	4	24	63	32	31	1.3	0	10	7.8
OLSEN, Perry	1	10	46	21	25	2.5	0	31	25.0
WARREN, J'arius	10	1	24	0	24	24.0	0	24	2.4
HIGH, Devon	9	2	19	0	19	9.5	0	10	2.1
MAYNOR, Maasai	1	1	8	0	8	8.0	0	8	8.0
WALKER, Mark	10	5	22	14	8	1.6	0	9	0.8
JONES, Daniel	1	1	5	0	5	5.0	0	5	5.0
SMITH, Justin	7	1	0	0	0	0.0	0	0	0.0
TEAM	4	4	0	3	-3	-0.8	0	0	-0.8
TOTAL	10	483	2048	272	1776	3.7	15	52	177.6
OPPONENTS	10	414	2238	191	2047	4.9	23	80	204.7

PASSING

Player	GP	Effic.	C-A-I	Pct.	Yards	TD	Lg	Avg/G
MORRIS, Dalen	9	134.67	33-65-2	50.8	579	3	60	64.3
GOSLIN, Tyger	4	145.35	15-35-1	42.9	333	3	73	83.2
ARLINE, Xavier	5	52.23	4-12-0	33.3	27	0	14	5.4
OLSEN, Perry	1	79.40	2-4-0	50.0	14	0	10	14.0
MAYNOR, Maasai	1	39.20	2-3-1	66.7	14	0	9	14.0
TEAM	4	0.00	0-2-0	0.0	0	0	0	0.0
WARREN, Chance	10	0.00	0-2-0	0.0	0	0	0	0.0
FELLS, Myles	10	158.80	1-1-0	100.0	7	0	7	0.7
TOTAL	10	121.46	57-124-4	46.0	974	6	73	97.4
OPPONENTS	10	140.07	140-230-3	60.9	1808	11	66	180.8

RECEIVING

Player	GP	No.	Yds.	Avg.	וט	Lg	Avg/G
WALKER, Mark	10	13	175	13.5	0	44	17.5
COOPER, Mychal	8	12	199	16.6	2	41	24.9
WILLIAMS, CJ	7	8	80	10.0	1	36	11.4
WARREN, Chance	10	6	94	15.7	0	41	9.4
MITCHELL, Ryan	7	5	156	31.2	1	60	22.3
CAROTHERS, Jamale	10	4	103	25.8	1	62	10.3
FELLS, Myles	10	3	108	36.0	1	73	10.8
MATHEWS, Devin	10	3	39	13.0	0	22	3.9
ACIE, Carlinos	10	1	9	9.0	0	9	0.9
MORRIS, Dalen	9	1	7	7.0	0	7	0.8
HIGH, Devon	9	1	4	4.0	0	4	0.4
TOTAL	10	57	974	17.1	6	73	97.4
OPPONENTS	10	140	1808	12.9	11	66	180.8



122





2020 STATISTICS

SCORING					PATs				
	TD	FGs	Kick	Rush	Rcv	Pass	DXP	Saf	Pts
SMITH, Nelson	8	0-0	0-0	0-0	0	0-0	0	0	48
NICHOLS, Bijan	0	6-10	16-18	0-0	0	0-0	0	0	34
CAROTHERS, Jamale	3	0-0	0-0	0-0	0	0-0	0	0	18
WARREN, Chance	3	0-0	0-0	0-0	0	0-0	0	0	18
MORRIS, Dalen	2	0-0	0-0	1-1	0	1-1	0	0	14
COOPER, Mychal	2	0-0	0-0	0-0	0	0-0	0	0	12
WILLIAMS, CJ	1	0-0	0-0	0-0	0	0-0	0	0	6
MITCHELL, Ryan	1	0-0	0-0	0-0	0	0-0	0	0	6
FELLS, Myles	1	0-0	0-0	0-0	0	0-0	0	0	6
FOCHTMAN, Evan	0	0-0	0-0	0-0	0	0-0	0	1	2
MATHEWS, Devin	0	0-0	0-0	0-0	1	0-0	0	0	2
GOSLIN, Tyger	0	0-0	0-0	0-1	0	0-0	0	0	0
TOTAL	21	6-10	16-18	1-2	1	1-1	0	1	166
OPPONENTS	34	22-25	31-32	0-0	0	0-2	0	1	303

A	L	L-I	PL	IR	P	0	SE	Υ	Ά	R	D	S
---	---	-----	----	----	---	---	----	---	---	---	---	---

Player	GP	Rush	Rec.	PR	KOR	IR	Tot.	Avg/G
SMITH, Nelson	10	645	0	0	0	0	645	64.5
CAROTHERS, Jamale	10	358	103	0	0	0	461	46.1
WARREN, Chance	10	95	94	1	173	0	363	36.3
FELLS, Myles	10	161	108	0	56	0	325	32.5
WALKER, Mark	10	8	175	25	34	0	242	24.2
ARLINE, Xavier	5	210	0	0	0	0	210	42.0
COOPER, Mychal	8	0	199	0	0	0	199	24.9
WILLIAMS, CJ	7	105	80	0	0	0	185	26.4
MITCHELL, Ryan	7	0	156	0	7	0	163	23.3
ACIE, Carlinos	10	39	9	0	14	0	62	6.2
MORRIS, Dalen	9	46	7	0	0	0	53	5.9
MATHEWS, Devin	10	0	39	0	0	0	39	3.9
GOSLIN, Tyger	4	31	0	0	0	0	31	7.8
OLSEN, Perry	1	25	0	0	0	0	25	25.0
WARREN, J'arius	10	24	0	0	0	0	24	2.4
HIGH, Devon	9	19	4	0	0	0	23	2.6
MARSHALL, John	10	0	0	0	0	12	12	1.2
FOCHTMAN, Evan	3	0	0	0	0	9	9	3.0
MAYNOR, Maasai	1	8	0	0	0	0	8	8.0
JONES, Daniel	1	5	0	0	0	0	5	5.0
KINLEY, Cameron	10	0	0	0	0	4	4	0.4
TEAM	4	-3	0	0	0	0	-3	-0.8
TOTAL	10	1776	974	26	284	25	3085	308.5
OPPONENTS	10	2047	1808	70	234	61	4220	422.0

*

PUNT RETURNS					
Player	No.	Yds.	Avg.	TD	Long
WALKER, Mark	9	25	2.8	0	12
WARREN, Chance	1	1	1.0	0	1
TOTAL	10	26	2.6	0	12
OPPONENTS	9	70	7.8	0	23

INTERCEPTION RETURNS

Player	No.	Yds.	Avg.	TD	Long
FOCHTMAN, Evan	1	9	9.0	0	9
MARSHALL, John	1	12	12.0	0	12
KINLEY, Cameron	1	4	4.0	0	4
TOTAL	3	25	8.3	0	12
OPPONENTS	4	61	15.2	0	62

KICK RETURNS

Player	No.	Yds.	Avg.	TD	Long
WARREN, Chance	8	173	21.6	0	37
FELLS, Myles	2	56	28.0	0	34
ACIE, Carlinos	1	14	14.0	0	14
MITCHELL, Ryan	1	7	7.0	0	7
WALKER, Mark	1	34	34.0	0	34
TOTAL	13	284	21.8	0	37
OPPONENTS	14	234	16.7	0	28



2020 STATISTICS

DEFENSIVE STATISTICS

DL	PENSIVE STATISTICS			Tackles		Sac	:ksl	Pass	Defense		I Fumble	sl	Blkd	
No.	Player	GP	Solo	Ast	Total	TFL-Yds	No-Yds	IntYds.		QBH	Rcv-Yds	FF	Kick	Saf
54	FAGOT, Diego	9	39	33	72	11.0-43	3.0-24		2	2	1-0	1		
7	BRENNAN, Kevin	10	35	33	68	1.5-4			5					
1	MARSHALL, John	10	32	30	62	5.5-11		1-12	3	2	1-0		· .	
45	TUITELE, Tama	8	38	14	52	3.0-3						4		
6	WEST, Mitchell	10	32	18	50				1	1		1		
51	STRAW, Nicholas	9	19	21	40	3.5-7	1.0-2			4				
5	MCMORRIS, Michael	8	24	14	38	1.5-3			6					
94	WARREN, J'arius	10	17	16	33	3.0-16	1.0-12					1	1	
41	ADAMS, Terrell	10	15	13	28	1.5-3			1	2				
96	PERKINS, Jackson	10	15	12	27	3.5-14				2	1-0			
3	KINLEY, Cameron	10	19	7	26	1.0-3		1-4	5					
95	OKAFOR, Tobe	10	10	7	17	2.0-7	1.0-2		1				1	
36	ATWATERS, Derek	10	13	4	17	1.0-12					1-0		· .	
11	FOCHTMAN, Evan	3	8	7	15	2.0-3		1-9	1					1
16	GLENN, Jamal	10	8	6	14				1			1		
46	LAWLEY, Tommy	4	8	6	14									
57	HODGES, Johnny	7	5	8	13	1.0-1								
29	CLEAR, Caleb	9	5	4	9								· .	
6H	BERNIARD Jr, Donald	6	4	5	9	1.0-4				1				
31	TALBERT-LOVING, Austin	10	4	4	8									
90	PEARSON, Chris	10	4	1	5	1.0-1								
52	JOHNS, Mitchell	3	3	2	5									
2	WIGGINS, Marcus	4	4		4						1-1			
48	ADAMS, Joshua	10		4	4	0.5-0								
55	KELLY III, John	8	1	2	3					1				
42	BLAKE, lan	10	1	2	3	1.5-3								
92	WILLIAMS, Deondrae	9	2	1	3									
33	CUEVAS-GILLIS, Ajani	7	3		3									
32	RUOSS, Isaac	10	1	1	2									
66	FRANKLAND, Kip	9		2	2									
80	WALKER, Mark	10	1	1	2									
99	SAIPAIA, Alefosio	6	1	1	2					1	1-0			
49	GIBBS, Kyle	10	1		1									
87	MITCHELL, Ryan	7	1		1									
88	MATHEWS, Devin	10		1	1									
56	SANDLIN, Max	2	1		1									
14	FARRAR, Micah	1							1					
	TOTAL	10	374	280	654	45-138	6-40	3-25	27	16	6-1	8	2	1
	OPPONENTS	10	379	272	651	65.0-245	23-123	4-61	14	14	7-3	7	1	1



 \star

2020 GAME RECAPS

GAME 1

BYU 55, Navy 3

Sept. 7, 2020 • Annapolis, Md. • Navy-Marine Corps Memorial Stadium

- (AP) Tyler Allgeier ran for 132 yards and two touchdowns, and BYU put the clamps on Navy's usually potent triple option in a season-opening 55-3 win inside an eerily empty stadium at Navy-Marine Corps Memorial Stadium.
- The Cougars scored touchdowns on each of their first two possessions, led 31-0 at halftime and coasted to their most lopsided victory since a 70-6 blowout of Wagner in October 2015.
- Because of the COVID-19 pandemic, the event had none of the pageantry and atmosphere
 usually associated with a football game at Navy. There were no tailgates in the parking lot,
 no flyover before the opening kickoff, the Brigade of Midshipmen was not allowed in the
 stadium and the 34,000 seats remained vacant due to restrictions ordered by the state of
 Maryland.
- The Midshipmen were originally scheduled to open against Notre Dame and the Cougars were to play Utah, but both those games got scrapped. So the ADs at the two schools arranged the matchup, which marked the first time since 1989 these schools played each other.
- Allgeier averaged 9.4 yards per carry, Katoa ran for 80 yards and scored twice, and Zach Wilson went 13 for 18 for 232 yards with two touchdowns before leaving in the third quarter.
- Navy went 11-2 last year and led the nation in rushing, averaging 360.5 yards per game
 with Malcolm Perry running the offense. Perry is now with the Dolphins, and his successor
 at quarterback, senior Dalen Morris, rushed for two yards on seven carries before being
 pulled with the score 38-0.
- BYU finished with 580 yards and Navy could muster only 149 the second-lowest total in coach Ken Niumatalolo's 13 years at the school. It was also the team's most lopsided defeat under his direction.
- The contrast in the teams was demonstrated during the first two series. Navy ran three times before punting, and on the Cougars' first play, Wilson launched long pass to Gunner Romney that fell incomplete.
- That loosened up the Navy defense, which offered little resistance during a seven-play, 74-yard drive that ended on a 34-yard run by Allgeier.
- After another three and out by the Midshipmen, Katoa ran for a 39-yard TD for a 14-0 lead.
- The 31-0 deficit at halftime was Navy's largest at home since trailing by the same score against Connecticut in 2002.

Score By Quarters	1	2	3	4	F
BYU (1-0)	14	17	17	7	 55
Navy (0-1)	0	0	3	0	 3

Scoring Summa	rv,

1	10:07	BYU	34-yd run Tyler Allgeier (Oldroyd)	7-74, 2:49
1	7:16	BYU	39-yd run Lopini Katoa (Oldroyd)	3-52, 1:27
2	13:31	BYU	15-yd pass Lopini Katoa from Zach Wilson (Oldroyd)	8-89, 4:14
2	5:00	BYU	22-yd field goal Jake Oldroyd	11-43, 6:36
2	0:08	BYU	1-yd run Lopini Katoa (Oldroyd)	10-56, 2:35
3	13:05	BYU	45-yd pass Gunner Romney from Zach Wilson (Oldroyd)	4-83, 1:55
3	7:10	BYU	17-yd run Tyler Allgeier (Oldroyd)	4-80, 2:05
3	3:09	BYU	34-yd field goal Jake Oldroyd	7-33, 3:06
3	0:54	N	48-yd field goal Bijan Nichols	6-44, 2:15
4	7:26	BYU	9-yd run Jackson McChesney (Oldroyd)	6-43, 3:49

Team Stats	BYU	Navy
FIRST DOWNS	28	7
RUSHES-YARDS (NET)	49-301	39-119
PASSING YARDS (NET)	279	30
Passes Comp-Att-Int	16-22-1	4-8-0
TOTAL OFFENSE PLAYS-YARDS	71-580	47-149
Fumbles-Lost	0-0	2-1
Penalties-Yards	1-5	6-54
Punts (Number-Avg.)	1-56.0	7 - 34.9
Punt Returns-Yards	1-(2)	1-12
Kickoff Returns-Yards	2-38	1-20
Interception Returns-Yards	0-0	1-9
Fumble Returns-Yards	0-0	0-0

Time of Possession	37:20	22:40
Third-Down Conversions	6-11	2-11
Fourth-Down Conversions	1-2	0-2
Red Zone Scores-Chances	6-7	0-0
Points off Turnovers	0	0

Individual Leaders

RUSHING: BYU - Allgeier 14-132 (2TD), Katoa 10-80 (2TD), McChesney 11-56 (TD), Milne 3-27, Wilson 2-7, Wester 1-4, Gunther 1-4, Fall 1-2, Jackson 1-0, B. Romney 1-(2), Pau'u 2-(3), Team 2-(6). Navy - Fells 3-55, Carothers 9-28, Olsen 10-25, N. Smith 5-18, Walker 1-2, Morris 7-2, J. Smith 1-0, Team 1-(1), C. Warren 2-(10).

PASSING (Comp-Att-Int, Yds): BYU - Wilson 13-18-1, 232 (2TD), B. Romney 3-4-0, 47. **Navy** - Olsen 2-4-0, 14, Morris 2-4-0, 16.

RECEIVING: BYU - G. Romney 4-134 (TD), Pau'u 3-38, Milne 3-35, Katoa 3-32, Hill 1-22, Jackson 1-13, Wake 1-5. **Navy** - Walker 2-20, Fells 1-6, High 1-4.

INTERCEPTIONS: BYU - None. Navy - Fochtman 1-9.

SACKS (#YDS): BYU - I. Kaufusi 2-10, El-Bakri 1-3, Fevaleaki 1-5, Udo 1-11. Navy - None. TACKLES: BYU - Tanuvasa 8, I. Kaufusi 5, Tonga 4, Pili 4, El-Bakri 4. Navy - Fagot 13, Brennan 9, Tuitele 7, Kinley 6, Fochtman 6.

GAME 2

Navy 27, Tulane 24

Sept. 19, 2020 • New Orleans, La. • Yulman Stadium

- (AP) Jamale Carothers rushed for 125 yards, Bijan Nichols kicked a 33-yard field goal
 as time expired and Navy staged a school-record 24-point comeback in the second half to
 beat Tulane 27-24 at Yulman Stadium.
- Navy, which lost its opener 55-3 to BYU, ran just two plays in Tulane territory in the first half and looked in danger of being blown out again late in the second quarter.
- Tulane was threatening to build on a 24-0 lead before Cameron Kinley intercepted Tulane quarterback Keon Howard at the Navy 3. The turnover looked far more consequential as the game wore on and Navy stunningly seized control of the game in the second half, when the Midshipmen outgained the Green Wave 291 yards to 82.
- In the last seven minutes of the third quarter, the Midshipmen scored 16 points on two short Nelson Smith touchdowns and a safety. They tied it on Dalen Morris' 32-yard touchdown pass to Mychal Cooper, followed by a 2-point conversion early in the fourth quarter.
- Tulane looked primed to regain the lead with about five minutes left, but elected to throw a deep pass, which fell incomplete, on fourth-and-3 from the Navy 32.
- Navy kept the ball from there, driving in rainy conditions to the Tulane 16 before kicking for the win
- Morris passed just 11 times, completing six for 139 yards and a touchdown. His 44-yard pass to Mark Walker set up Navy's first TD with 6:43 left in the third quarter. Carothers' 48-yard run up the middle set up the second.
- Navy's safety came when Evan Fochtman met Tulane's Cameron Carroll in the end zone and drove him backward on a first-down run from the Tulane 1.
- Tyjae Spears rushed for 119 yards and Carroll rushed for touchdowns of 3 and 24 yards for Tulane.
- Seeking a spark on offense after its lopsided loss a week earlier, Navy started freshman Xavier Arline at quarterback, but he struggled to move the Midshipmen offense. He did not attempt a pass and rushed seven times for 13 yards before being replaced by Morris in the first half.

Score By Quarters	1	2	3	4	F
Navy (1-1, 1-0 AAC)	0	0	16	11	 27
Tulane (1-1, 0-1 AAC)	10	14	0	0	 24



2020 GAME RECAPS

Sc	oring Si	umm	nary	
1	9:59	Τ	3-yd run Cam Carroll (Glover)	5-66, 1:49
1	2:04	Τ	22-yd field goal Merek Glover	14-54, 5:55
2	11:43	Т	3-yd run Phatt Watts (Glover)	11-63, 3:31
2	3:03	Τ	24-yd run Cam Carroll (Glover)	7-93, 3:01
3	6:43	Ν	1-yd run Nelson Smith (Nichols)	3-69, 0:53
3	2:46	Ν	1-yd run Nelson Smith (Nichols)	6-61, 2:23
3	0:32	Ν	Evan Fochtman safety	
4	13:22	Ν	32-yd pass Mychal Cooper from Dalen Morris	
			2-pt conversion Devin Mathews from Dalen Morris	6-57, 2:01
4	0:00	N	33-yd field goal Bijan Nichols	10-52, 4:41

Team Stats	Navy	Tulane
FIRST DOWNS	17	18
RUSHES-YARDS (NET)	56-204	44-265
PASSING YARDS (NET)	146	108
Passes Comp-Att-Int	7-12-0	10-25-1
TOTAL OFFENSE PLAYS-YARDS	68-350	69-373
Fumbles-Lost	0-0	0-0
Penalties-Yards	3-45	5-50
Punts (Number-Avg.)	7-41.1	5-36.4
Punt Returns-Yards	1-2	1-0
Kickoff Returns-Yards	2-36	0-0
Interception Returns-Yards	1-4	0-0
Fumble Returns-Yards	0-0	0-0
Time of Possession	32:35	27:25
Third-Down Conversions	5-16	2-12
Fourth-Down Conversions	1-2	2-4
Red Zone Scores-Chances	3-3	3-4
Points off Turnovers	0	0

Individual Leaders

RUSHING: Navy - Carothers 25-127, Morris 13-23, N. Smith 6-22 (2TD), C. Warren 3-16, Arline 7-13, Fells 1-3, CJ Williams 0-1. **Tulane** - Spears 18-119, Carroll 11-62, Am. Jones 6-41, Howard 5-26, Huderson 3-14, P. Watts 1-3.

PASSING (Comp-Att-Int, Yds): Navy - Morris 6-11-0 (TD), Fells 1-1-0, 7. Tulane - Howard 10-25-1, 108.

RECEIVING: Navy - Cooper 3-71 (TD), Walker 2-58, C. Warren 1-10, Morris 1-7. **Tulane** - James 2-38, P. Watts 2-22, Brown 1-17, Am. Jones 1-16, Robertson 1-10, J. Jackson 1-6, Daniels 1-2, Booker 1-(3).

INTERCEPTIONS: Navy - Kinley 1-4. Tulane - None.

SACKS (#YDS): Navy - Fagot 1-12. Tulane - None.

TACKLES: Navy - Tuitele 11, Fagot 9, Brennan 6, Lawley 6, Marshall 5. Tulane - Moody 11, Sample 8, Brooks 7, De. Williams 7, Kuerschen 7, Henry 7.

GAME 3

Air Force 40, Navy 7

Oct. 3, 2020 • Colorado Springs, Colo. • Falcon Stadium

- (AP) Tevye Schuettpelz-Rohl tied a school record with four field goals, Air Force's hastily reconstructed defense stymied Navy's offense and the Falcons opened their season with a 40-7 win over the Midshipmen at Falcon Stadium.
- Sophomore QB Haaziq Daniels rushed for a score in his first-career start as the Falcons took a big first step toward capturing the coveted Commander-in-Chief's Trophy between the service academies.
- Schuettpelz-Rohl connected from 48, 35, 32 and 40 yards in front of a crowd that consisted
 only of Air Force cadets given the COVID-19 restrictions. It's the 11th time a Falcons kicker
 has made that many in a game.
- There was no telling what the Falcons would resemble on the field with quite a few players taking military turnbacks (an option a cadet has to leave the academy for up to two semesters). A big portion of the missing personnel was on defense, but the Falcons didn't miss a beat in shutting down Navy. They held the Midshipmen to 90 yards rushing. The last time Navy was held under 100 yards rushing was at Air Force in 2016 when the team had 57.

- In addition, Air Force forced two turnovers and had three sacks.
- The Falcons improved to 14-0 in season openers under coach Troy Calhoun. It's the latest
 Air Force has kicked off a season -- and the first time opening with rival Navy.
- Daniels earned the starting quarterback spot in an extended fall camp. The team is missing QB Donald Hammond III, who remains a cadet not in good standing, meaning he can practice but can't represent the school.
- Before the game, Navy announced starting quarterback Dalen Morris was out for health reasons not related to COVID-19. Tyger Goslin stepped in and had a 73-yard TD toss to Myles Fells in the second quarter. But Navy never found its groove on offense.

Score By Quarters	1	2	3	4	F
Navy (1-2, 1-0 AAC)	0	7	0	0	 7
Air Force (1-0, 0-0 Mountain West)	3	13	3	21	 40

Sc	oring S	umma	ary	
1	7:44	AF	48-yd field goal Tevye Schuettpelz-Rohl	7-35, 3:49
2	14:50	N	73-yd pass Myles Fells from Tyger Goslin (Nichols)	2-75, 0:13
2	10:58	AF	1-yd run Haaziq Daniels (Schuettpelz-Rohl)	8-75, 3:52
2	6:36	AF	35-yd field goal Tevye Schuettpelz-Rohl	5-12, 2:01
2	0:00	AF	32-yd field goal Tevye Schuettpelz-Rohl	12-66, 4:28
3	11:45	AF	40-yd field goal Tevye Schuettpelz-Rohl	6-52, 3:15
4	12:08	AF	2-yd run Matthew Murla (Schuettpelz-Rohl)	7-74, 3:28
4	9:14	AF	2-yd run Brad Roberts (Schuettpelz-Rohl)	4-29, 2:12
4	3:50	AF	1-yd run Warren Bryan (Schuettpelz-Rohl)	5-38, 2:40

Team Stats	Navy	Air Force
FIRST DOWNS	10	25
RUSHES-YARDS (NET)	36-90	53-369
PASSING YARDS (NET)	151	41
Passes Comp-Att-Int	8-18-1	4-9-0
TOTAL OFFENSE PLAYS-YARDS	54-241	62-410
Fumbles-Lost	1-1	2-0
Penalties-Yards	4-30	3-23
Punts (Number-Avg.)	5-42.8	3-39.0
Punt Returns-Yards	1-9	0-0
Kickoff Returns-Yards	0-0	0-0
Interception Returns-Yards	0-0	1-62
Fumble Returns-Yards	0-0	0-0
Time of Possession	25:52	34:08
Third-Down Conversions	5-13	2-9
Fourth-Down Conversions	1-3	0-0
Red Zone Scores-Chances	0-1	6-6
Points off Turnovers	0	10

Individual Leaders

RUSHING: Navy - N. Smith 7-25, Carothers 8-21, CJ Williams 4-18, Arline 5-16, High 1-9, Maynor 1-8, Goslin 10-(7). Air Force - Jackson 19-118, Roberts 10-103 (TD), Daniels 10-96 (TD), Bryan 2-28 (TD), Remsberg 7-24, Gross 3-10, Murla 1-2 (TD), Gidrey 1-(12).

PASSING (Comp-Att-Int, Yds): Navy - Goslin 6-15-0, 137 (TD), Maynor 2-3-1, 14. Air Force - Daniels 4-9-0, 41, Gidrey 0-0-0, 0.

RECEIVING: Navy - C. Warren 3-22, Fells 1-73 (TD), R. Mitchell 1-33, Walker 1-9, Cooper 1-9, CJ Williams 1-5. Air Force - Morris 3-29, Patterson 1-12.

INTERCEPTIONS: Navy - None. Air Force - Taylor 1-62.

SACKS (#YDS): Navy - J. Warren 1-12. Air Force - Silvanic 1.5-11, Mock 1-7, Trawick 0.5-3.

TACKLES: Navy - J. Warren 10, Tuitele 6, Fochtman 6, Fagot 6, McMorris 6, Lawley 6, Brennan 6. Air Force - Silvanic 7, Mock 7, Donaldson 6, Trawick 4, Taylor 3, Woodring 3, Goff 3.





2020 GAME RECAPS

GAME 4

Navy 31, Temple 29

Oct. 10, 2020 · Annapolis, Md. · Navy-Marine Corps Memorial Stadium

- · Sophomore linebacker Terrell Adams broke up a two-point conversion attempt from Temple quarterback Anthony Russo with 1:03 left in the game to give Navy a 31-29 victory over the Owls at Navy-Marine Corps Memorial Stadium. The win was Navy head coach Ken Niumatalolo's 100th of his career.
- Navy won the game despite being down 5 starters on defense (4 due to injury and 1 in the first half because of a targeting call against Air Force).
- · Senior fullback Nelson Smith rushed for a career-high 120 yards and 2 touchdowns, while junior fullback Jamale Carothers added 53 yards and a touchdown on 15 carries as Navy grounded out 251 rushing yards while playing keep away from the Temple offense. Navy had the ball for 35:21 compared to 24:39 for Temple.
- Navy set the tone for the game on the opening drive, moving 75 yards on 17 plays (all on the ground) and taking 9:38 off the clock. The drive was capped by a 1-yard touchdown run by Carothers.
- After the Navy defense held Temple to a field goal on its first drive, the Mids went right back down the field to take a 14-3 lead on a 2-yard touchdown run by Chance Warren.
- Smith would give Navy a 21-10 lead with 3:46 left in the first half on a 26-yard touchdown run and then sophomore striker John Marshall picked off Russo at the Navy 5 with 38 seconds left in the half to preserve the Mids' 11-point lead.
- After both teams started the second half by trading punts, the Owls cut the Navy lead to four at 21-17 on a 7-yard touchdown pass from Russo to Branden Mack.
- The Mids, however, would answer once again, as Smith ran untouched from 22 yards out to make the score 28-17.
- Temple cut the lead to 28-23 early in the fourth quarter on a 9-yard run by Russo, but the Owls' two-point conversion was no good due to an illegal touching and that failed conversion would loom large.
- Navy drained 9:06 off the clock on the ensuing possession, running 15 plays and picking up just 26 yards (lost 14 yards on its final 2 plays of the drive). It set up sophomore kicker Bijan Nichols, who nailed a career-long 50-yard field goal to give Navy a 31-23 lead.
- Temple took over at the Navy 25 and drove down the field. Temple running back Re'Mahn Davis scored on third-and-goal from the one to cut the Navy lead to 2, but Adams broke up the pass on the two-point conversion to give Navy the win.

Score By Quarters	1	2	3	4	F
Temple (0-1, 0-1 AAC)	0	10	7	12	 29
Navy (2-2, 2-0 AAC)	7	14	7	3	 31

1 vd rup Jamala Carathere (Nichale)

Scoring	Summary

-	5:22	IV	1-ya run Jamaie Carotners (Nichols)	17-75, 9:38
2	14:23	Τ	25-yd field goal Will Mobley	15-75, 5:59
2	10:18	Ν	2-yd run Chance Warren (Nichols)	8-57, 4:05
2	7:54	Τ	1-yd run Anthony Russo (Mobley)	8-78, 2:24
2	3:46	Ν	26-yd run Nelson Smith (Nichols)	8-65, 4:08
3	5:43	Τ	7-yd pass Branden Mack from Anthony Russo (Mobley)	10-70, 4:44
3	1:09	Ν	22-yd run Nelson Smith (Nichols)	9-75, 4:34
4	14:02	Τ	9-yd run Anthony Russo (2pt conv. failed)	6-75, 2:07
4	4:56	Ν	50-yd field goal Bijan Nichols	15-26, 9:06
4	1:02	T	1-yd run Re'Mahn Davis (2pt conv. failed)	10-75, 3:54

Team Stats	Temple	Navy
FIRST DOWNS	25	18
RUSHES-YARDS (NET)	33-166	60-251
PASSING YARDS (NET)	241	48
Passes Comp-Att-Int	22-31-1	2-2-0
TOTAL OFFENSE PLAYS-YARDS	64-407	62-299
Fumbles-Lost	0-0	1-0
Penalties-Yards	4-30	4-50
Punts (Number-Avg.)	1-44.0	1-45.0
Punt Returns-Yards	0-0	0-0
Kickoff Returns-Yards	3-56	4-92
Interception Returns-Yards	0-0	1-12
Fumble Returns-Yards	0-0	0-0

Time of Possession	24:39	35:21
Third-Down Conversions	8-12	8-14
Fourth-Down Conversions	2-2	4-4
Red Zone Scores-Chances	5-6	3-3
Points off Turnovers	0	0

Individual Leaders

RUSHING: Temple - Davis 23-97 (TD), Ruley 5-46, Russo 4-20 (2TD), Blue 1-3. Navy - N. Smith 20-120 (2TD), Carothers 15-53 (TD), Fells 6-35, Acie 3-21, C. Warren 3-15 (TD), CJ Williams 1-9, Morris 10-21, Team 2-(2).

PASSING (Comp-Att-Int, Yds): Temple - Russo 21-30-1, 206 (TD), Mack 1-1-0, 35. Navy-Morris 2-2-0, 48.

RECEIVING: Temple - Mack 7-80 (TD), Martin-Robinson 5-72, Blue 5-40, Jones 4-48, Davis 1-1. Navy - CJ Williams 1-36, Cooper 1-12.

INTERCEPTIONS: Temple - None. Navy - Marshall 1-12.

SACKS (#YDS): Temple - Graham-Mobley 1-9. Navy - None.

TACKLES: Temple - Graham-Mobley 14, Kwenkeu 11, Ebiketie 10, Banks 9, Archibong 6, Tyler 6. Navy - T. Adams 9, McMorris 8, Marshall 7, Brennan 7, Kinley 5, Atwaters 5.

GAME 5

Navy 27, East Carolina 23

Oct. 17, 2020 • Greenville, N.C. • Dowdy-Ficklen Stadium

- (AP) Senior fullback Nelson Smith ran for a career-high 157 yards and two touchdowns and led Navy to a 27-23 victory over East Carolina at Dowdy-Ficklen Stadium. With the win, the Mids improved to 3-0 in the American Athletic Conference.
- Smith bested his career high for the second-consecutive game after gaining 120 yards in a win over Temple last week. Junior fullback Jamale Carothers added 82 yards and another score for the Midshipmen. The two fullbacks accounted for 239 of Navy's 288 rushing yards and three of the four touchdowns.
- Rahjai Harris, who rushed for 115 yards the week before, had 172 yards and an 80-yard TD for the Pirates (1-3, 1-2). ECU freshman Mason Garcia made his first start in place of Holton Ahlers, who, along with a handful of other Pirates, had to sit following COVID-19 contract tracing.
- Navy quarterback Dalen Morris, who scored his first-career rushing touchdown in the first half, was knocked out of the game on a late hit with 10 minutes left in the third quarter.
- Tyger Goslin took over for Morris and shortly afterward Smith's 29-yard score gave Navy a 20-13 lead. The Midshipmen added their second fourth-down touchdown on Carothers' 3-yard TD on the final play of the third quarter, a drive that began at the 50 after Tobe Okafor dropped Garcia for a 5-yard loss on fourth down. Okafor, who made his first-career start, also blocked a first-half field-goal attempt by Jake Verity.
- On ECU's ensuing possession, Harris raced 80 yards for a score and Verity added his third field goal to close the gap to 27-23. But Navy ate up over six minutes on the clock and ECU could do nothing with its final 23 seconds.
- ECU limited attendance to 7 percent capacity at 50,000-seat Dowdy-Ficklen Stadium and had 3,500 fans in attendance.

Score By Quarters	1	2	3	4	F
Navy (3-2, 3-0 AAC)	7	6	14	0	 27
East Carolina (1-3, 1-2 AAC)	6	7	0	10	 23

Scoring Summary

1	8:21	Ν	20-yd run Nelson Smith (Nichols)	6-50, 3:06
1	4:44	EC	40-yd field goal Jake Verity	10-52, 3:37
1	2:23	EC	25-yd field goal Jake Verity	5-17, 1:47
2	7:03	EC	3-yd run Mason Garcia (Verity)	8-44, 3:07
2	3:48	Ν	9-yd run Dalen Morris (Nichols PAT failed)	7-75, 3:15
3	8:51	Ν	29-yd run Nelson Smith (Nichols)	3-59, 1:21
3	0:00	Ν	3-yd run Jamale Carothers (Nichols)	12-50, 5:37
4	14:15	EC	80-yd run Rahjai Harris (Verity)	2-84, 0:45
4	6:33	FC	39-yd field goal. Jake Verity	12-45, 5:54





17 75 0.20

2020 GAME RECAPS

Team Stats	Navy	East Carolina
FIRST DOWNS	17	19
RUSHES-YARDS (NET)	57-288	45-268
PASSING YARDS (NET)	30	104
Passes Comp-Att-Int	3-5-1	10-20-0
TOTAL OFFENSE PLAYS-YARDS	62-318	65-372
Fumbles-Lost	1-1	4-2
Penalties-Yards	3-24	3-20
Punts (Number-Avg.)	5-29.6	3-40.3
Punt Returns-Yards	1-1	1-9
Kickoff Returns-Yards	0-0	2-26
Interception Returns-Yards	0-0	1-(1)
Fumble Returns-Yards	0-0	0-0
Time of Possession	31:29	28:31
Third-Down Conversions	4-12	3-13
Fourth-Down Conversions	3-3	2-3
Red Zone Scores-Chances	3-3	4-5
Points off Turnovers	0	3

Individual Leaders

RUSHING: Navy - N. Smith 17-157 (2TD), Carothers 17-82 (TD), Goslin 7-27, CJ Williams (2-9), Walker 1-6, Morris 10-5, Fells 1-1, C. Warren 2-1. East Carolina - Harris 22-172 (TD), Garcia 15-63 (TD), Snead 1-20, K. Mitchell 5-19, Team 2-(6).

PASSING (Comp-Att-Int, Yds): Navy - Morris 3-4-1, 30, Goslin 0-1-0, 0. East Carolina - Garcia 10-20-0, 104.

RECEIVING: Navy - Carothers 1-14, R. Mitchell 1-14, Cooper 1-2. East Carolina - Snead 4-39, Omotosho 2-26, Proehl 2-6, C. Johnson 1-15, K. Mitchell 1-13, Harris 0-5.

INTERCEPTIONS: Navy - None. East Carolina - Fleming 1-(1).

SACKS (#YDS): Navy - Fagot 1-9, Straw 1-2. East Carolina - Willis 1-9.

TACKLES: Navy - Fagot 12, Brennan 8, McMorris 8, Straw 8, Tuitele 6. East Carolina - X. Smith 15, D'Abreu 10, Willis 9, Dourseau 8, Wilson 7.

GAME 6

Houston 37, Navy 21

Oct. 24, 2020 • Annapolis, Md. • Navy-Marine Corps Memorial Stadium

- Houston quarterback Clayton Tune completed 24 of his 34 pass attempts for 316 yards and 3 touchdowns to lead the Cougars to a 37-21 victory over Navy in front of 3,600 members of the Brigade of Midshipmen.
- The game was a back-and-forth affair in the first half with the Navy defense holding Houston to 3 field goals over the first 28 minutes despite being faced with a short field each time (33, 39 and 22 yard drives).
- Navy took a 7-3 lead with 8 seconds left in the first quarter on a 6-yard touchdown run by Dalen Morris and went up 13-9 with 4:02 left in the second quarter on a 60-yard touchdown pass from Morris to Ryan Mitchell.
- Navy had a chance to go up two scores after the Mitchell touchdown as Houston wide receiver Tre'Von Bradley fumbled at his own 44 after a 19-yard reception and the Mids' John Marshall recovered at the Houston 46.
- The Navy offense could not take advantage of the opportunity and had to punt it back to Houston and the Cougars made the Mids pay as Tune hit Marquez Stevenson with a 51-yard touchdown pass to put the Cougars up 16-13.
- The second half was all Houston as Kyle Porter scored on a 1-yard touchdown run and a 33-yard pass from Tune and Stevenson caught his second TD pass of the day from Tune to make it 37-13.
- CJ Williams would tack on a late touchdown for the Mlds, catching a 5-yard pass from Morris with 1:07 left to make the final 37-21.
- The Houston defense held Navy to 166 yards rushing on 50 carries (3.3 yds/carry), with 78 yards of that coming in the fourth quarter.

Score By Quarters	1	2	3	4	F
Houston (2-1, 2-0 AAC)	3	13	7	14	 37
Navy (3-3, 3-1 AAC)	7	6	0	8	 21

Sc	oring Si	umm	ary	
1	6:04	Н	33-yd field goal Dalton Witherspoon	13-33, 4:31
1	0:08	Ν	6-yd run Dalen Morris (Nichols)	11-75, 5:56
2	10:47	Н	53-yd field goal Dalton Witherspoon	11-39, 4:21
2	6:37	Н	45-yd field goal Dalton Witherspoon	5-22, 2:39
2	4:02	Ν	60-yd pass Ryan Mitchell from Dalen Morris (Nichols PAT Blkd)	6-75, 2:35
2	1:53	Н	51-yd pass Marquez Stevenson from C. Tune (Witherspoon)	3-79, 0:44
3	6:32	Н	1-yd run Kyle Porter (Witherspoon)	5-20, 2:27
4	14:06	Н	33-yd pass Kyle Porter from Clayton Tune (Witherspoon)	10-77, 3:46
4	5:24	Н	24-yd pass Marquez Stevenson from C. (Witherspoon)	12-80, 5;08
4	1:07	Ν	5-yd pass CJ Williams from Dalen Morris (2pt conv Morris)	14-75, 4:17

Team Stats	Houston	Navy
FIRST DOWNS	23	16
RUSHES-YARDS (NET)	31-86	50-166
PASSING YARDS (NET)	334	206
Passes Comp-Att-Int	26-37-0	10-18-1
TOTAL OFFENSE PLAYS-YARDS	68-420	68-372
Fumbles-Lost	1-1	0-0
Penalties-Yards	9-77	6-55
Punts (Number-Avg.)	2-51.5	4-34.8
Punt Returns-Yards	1-20	0-0
Kickoff Returns-Yards	1-14	0-0
Interception Returns-Yards	1-0	0-0
Fumble Returns-Yards	0-0	0-0
Time of Possession	29:11	30:49
Third-Down Conversions	6-13	8-17
Fourth-Down Conversions	2-2	3-3
Red Zone Scores-Chances	2-2	2-3
Points off Turnovers	7	0

Individual Leaders

RUSHING: Houston - Porter 21-52 (1TD), Tune 6-35, Walker 1-5, Team 2-(2), Smith 1-(4). **Navy** - N. Smith 11-51, Morris 20-56 (1TD), Fells 3-28, Carothers 8-13, Acie 4-10, High 1-10, CJ Williams 3-8.

PASSING (Comp-Att-Int, Yds): Houston - Tune 24-34-0, 316 (3TD), Holgorsen 2-3-0, 18. Navy - Morris 10-18-1, 206 (2TD).

RECEIVING: Houston - Stevenson 9-129 (2TD), Porter 5-79 (1TD), Corbin 5-58, Bradley 5-49, Dell 1-13, Trahan 1-6. **Navy** - CJ Williams 3-20 (1TD), R. Mitchell 2-94 (1TD), Cooper 2-52, Fells 1-29, Walker 1-8, Mathews 1-3.

INTERCEPTIONS: Houston - Mwaniki 1-0. Navy - None.

SACKS (#YDS): Houston - Mutin 1-1, Hall 1-2. Navy - Fagot 1-3.

TACKLES: Houston - Mutin 8, Turner 8, Stuard 7, Jones 7, Owens 6. Navy - Brennan 11, Fagot 10, Marshall 9, West 8, T. Adams 6.

GAME 7

#22 SMU 51, Tulane 37

Oct. 31, 2020 · Dallas, Texas · Ford Stadium

- (AP) Shane Buechele threw three touchdown passes, Ulysses Bentley IV ran for two scores and No. 22 SMU rebounded from its first loss with a 51-37 victory over Navy at Ford Stadium.
- The Mustangs scored 30-consecutive points from late in the second quarter to early in the fourth, a run that started with 10 points in the final 7 seconds of the first half.
- After the first of Buechele's two scoring tosses to Rashee Rice, Nelson Smith fumbled and SMU's Gary Wiley won the scramble for the loose ball at the Navy 18 with a second remaining. Chris Naggar's 34-yard field goal made it 31-17.
- The Mustangs should have been pinned inside their 5 for their first possession of the second half, but Navy's Devin Mathews stepped on the goal line while batting a bouncing punt back toward the field. SMU took over at the 20, and Buechele later connected with Austin Upshaw for a 42-yard TD.
- A week after finishing with a passer efficiency rating below 100 for the first time in two seasons at SMU, Buechele was at 207.5 after completing 23 of 28 passes for 300 yards



2020 GAME RECAPS

with no interceptions.

- Smith had 55 yards rushing and a touchdown by early in the second quarter but finished with 54 for the Midshipmen as SMU controlled the triple-option attack in the second half a week after giving up 313 yards rushing in a 42-13 loss to No. 7 Cincinnati.
- Bentley finished with 149 yards on 25 carries and set up Rice's second TD with a 61-yard catch when he came out of the backfield as Buechele was faking a run up the middle and the quarterback hit his lead back in stride over the middle.
- Tyler Lavine put SMU in front for the first time at 21-14 on a 10-yard run midway through the second quarter. He had another TD on a 48-yard run when his knee never touched the ground as he rolled over a pile. Lavine popped up and ran the final 40 yards untouched and finished with 74 yards. Rice had 46 yards receiving.
- SMU finished with 255 yards rushing to 191 for Navy, the first time the Mustangs have had more yards on the ground than the Midshipmen since 1998.

Score By Quarters	1	2	3	4	F
Navy (3-4, 3-2 AAC)	7	10	0	20	 37
#22 SMU (6-1, 3-1 AAC)	0	31	14	6	 51

Scoring Summary

1	5:19	N	3-yd run Nelson Smith (Nichols)	13-76, 6:38
2	14:52	SMU	4-yd run Ulysses Bentley IV (Naggar)	12-82, 5:19
2	12:25	N	7-yd run Chance Warren (Nichols)	6-75, 2:27
2	9:48	SMU	18-yd run Ulysses Bentley IV (Naggar)	6-71, 2:32
2	7:35	SMU	10-yd run Tyler Lavine (Naggar)	5-57, 1:10
2	1:18	N	46-yd field goal Bijan Nichols	10-46, 6:17
2	0:07	SMU	5-yd pass Rashee Rice from Shane Buechele (Naggar)	10-71, 1:07
2	0:00	SMU	35-yd field goal Chris Naggar	1-0, 0:01
3	10:32	SMU	42-yd pass Austin Upshaw from Shane Buechele (Naggar) 5-80, 1:54
3	5:17	SMU	20-yd pass Rashee Rice from Shane Buechele (Naggar)	5-86, 2:03
4	14:44	SMU	48-yd run Tyler Lavine (Naggar PAT Blocked)	5-78, 2:10
4	12:37	N	62-yd pass J. Carothers from T. Goslin (2pt conv. failed)	4-77, 1:29
4	8:17	N	19-yd run Chance Warren (Nichols)	7-47, 2:34
4	2:39	N	14-yd pass Mychal Cooper from Tyger Goslin (Nichols)	11-90, 4:06

Team Stats	Navy	SMU
FIRST DOWNS	27	25
RUSHES-YARDS (NET)	45-191	37-255
PASSING YARDS (NET)	239	300
Passes Comp-Att-Int	14-30-0	23-28-0
TOTAL OFFENSE PLAYS-YARDS	75-430	65-555
Fumbles-Lost	1-1	1-1
Penalties-Yards	4-30	6-56
Punts (Number-Avg.)	4-41.8	2-37.0
Punt Returns-Yards	0-0	1-2
Kickoff Returns-Yards	1-21	4-73
Interception Returns-Yards	0-0	0-0
Fumble Returns-Yards	1-1	0-0
Time of Possession	34:27	25:33
Third-Down Conversions	6-15	7-11
Fourth-Down Conversions	4-4	1-1
Red Zone Scores-Chances	4-4	6-6
Points off Turnovers	7	3

Individual Leaders

RUSHING: Navy - CJ Williams 5-63, C. Warren 8-56 (2TD), N. Smith 10-54 (1TD), Fells 5-17, Carothers 6-11, Walker 1-9, Goslin 2-8, Acie 2-(7), Morris 6-(20). SMU- Bentley 25-149 (2TD), Lavine 5-74 (2TD), Buechele 3-16, Gipson 1-8, T. Williams 3-8.

PASSING (Comp-Att-Int, Yds): Navy - Morris 8-19-0, 116, Goslin 6-10-0, 123 (2TD), C. Warren 0-1-0, 0. SMU- Buechele 23-28-0, 300 (3TD).

RECEIVING: Navy - Cooper 4-53 (1TD), CJ Williams 3-19, Carothers 2-91 (1TD), Mathews 2-36, C. Warren 1-21, R. Mitchell 1-15, Walker 1-4. SMU - Page 6-61, Rice 5-46 (2TD), Bentley 4-68, Granson 3-39, Upshaw 2-45 (1TD), Lavine 2-22, Bell 1-19.

INTERCEPTIONS: Navy - None. SMU - None.

SACKS (#YDS): Navy - Okafor 1-2. SMU - McBryde 2-7, Robinson 1-8, Denbow 1-2. TACKLES: Navy - West 10, Straw 6, Tuitele 5, Marshall 5, Wiggins 4, Brennan 4, T. Adams 4. SMU - Robinson 9, McBryde 6, Cromartie 6, Calloway 4, Denbow 4.

GAME 8

Memphis 10, Navy 7

Nov. 28, 2020 · Annapolis, Md. · Navy-Marine Corps Memorial Stadium

- Riley Patterson's 26-yard field goal with 10:53 remaining gave Memphis a hard-fought 10-7 AAC victory over Navy at Navy-Marine Corps Memorial Stadium.
- Memphis won the game despite its 10th-ranked offense being held to a season-low 280 yards, including just 205 yards through the air by a gritty Navy defense. Memphis entered the game averaging 517.9 yards of total offense, including 342.4 yards per game through the air. Memphis starting quarterback Brady White was held to 18 of 32 passing.
- Navy jumped out to a 7-0 lead in the first quarter thanks to a fake punt called by Navy head coach Ken Niumatalolo.
- The Mids were facing a fourth-and-one from their own 26 and snapped the ball to upback
 J'arius Warren who rumbled for 24 yards to the 50-yard line. Four plays later, Nelson
 Smith ran right up the middle for a 22-yard touchdown run to give the Mids the early lead.
- Memphis immediately answered with a six-play, 79-yard drive on its next possession to tie
 the game at seven on a 14-yard touchdown pass from White to Calvin Austin III.
- Navy had a chance to take the lead late in the first half, driving to the Memphis 17-yard line
 with 1:30 left in the half, but starting quarterback Tyger Goslin threw late to his receiver on
 third down and the pass was intercepted by Memphis defensive back Quindell Johnson.
- Memphis gained 0 yards on its three possessions after its lone touchdown and on the drive
 it did gain yards, Navy defensive back Jamal Glenn stripped wide receiver Tahj Washington after a 28-yard reception and the fumble was recovered by Derek Atwaters to end the
 drive and send the two teams into the locker room tied at seven.
- Freshman quarterback Xavier Arline came on in relief of Goslin with 3:56 left in the third
 quarter and was putting together a potential scoring drive thanks to four-consecutive carries by Smith that picked up 31 yards. But on first-and-10 from the Memphis 43, Arline
 fumbled the snap and Cole Mashburn recovered.
- The Tigers promptly took advantage of the miscue, driving 46 yards on nine plays. The big play on the drive was a holding call on a third down pass that fell incomplete.
- Instead of forcing Memphis to go for it on fourth-and-five, the penalty gave the Tigers an automatic first down. On the next play, White hit Sean Dykes for 19 yards down to the Navy 10 and set up Patterson's game-winning field goal.
- Navy had one more chance to tie or take the lead. Smith, who rushed for a game-high 142
 yards and a touchdown, carried the ball four-consecutive times for 27 yards to move the
 ball to the Memphis 48.
- On fourth-and-two from the Memphis 28 with 4:42 remaining and no timeouts left, Niumatalolo elected to send on sophomore Bijan Nichols for a 45-yard field goal. Nichols, who has been a clutch kicker for the Mids over his first two years including making three game-winning field goals, missed wide right and the Mids would not get the ball back until there were 12 seconds left in the game.

Score By Quarters	1	2	3	4	F
Memphis (6-2, 4-2 AAC)	7	0	0	3	 10
Navy (3-5, 3-3 AAC)	7	0	0	0	 7

Scoring Summary

1	6:07	Ν	22-yd run Nelson Smith (Nichols)	8-83, 4:00
1	3:52	M	14-yd pass Calvin Austin III from Brady White (Patterson)	6-79, 2:15
4	10:53	М	26-yd field goal Riley Patterson	9-46, 4:01

Team Stats	Memphis	Navy
FIRST DOWNS	12	14
RUSHES-YARDS (NET)	26-75	52-233
PASSING YARDS (NET)	205	88
Passes Comp-Att-Int	18-32-0	4-13-1
TOTAL OFFENSE PLAYS-YARDS	58-280	65-321
Fumbles-Lost	2-1	2-1
Penalties-Yards	5-25	2-15
Punts (Number-Avg.)	6-40.2	4-32.5
Punt Returns-Yards	1-23	1-2
Kickoff Returns-Yards	1-11	0-0
Interception Returns-Yards	1-0	0-0
Fumble Returns-Yards	1-3	0-0
Time of Possession	26:02	33:58





2020 GAME RECAPS

Third-Down Conversions	4-14	2-13
Fourth-Down Conversions	1-2	3-5
Red Zone Scores-Chances	2-2	0-1
Points off Turnovers	3	0

Individual Leaders

RUSHING: Memphis - Weaver 15-49, White 3-12, Martin 6-9, Watkins 2-5. Navy - N. Smith 29-142 (1TD), J. Warren 1-24, C. Warren 5-15, Arline 3-12, Acie 1-11, Fells 4-11, Carothers 2-10, Walker 1-5, Goslin 5-3, Team 1-0.

PASSING (Comp-Att-Int, Yds): Memphis - White 18-32-0, 205 (1TD). Navy- Goslin 3-9-1, 73, Morris 1-2-0, 15, Team 0-1-0, 0, C. Warren 0-1-0, 0.

RECEIVING: Memphis - Dykes 6-47, Washington 4-68, Ivory 2-25, Austin III 2-21 (1TD), Martin 1-43, Wilson 1-7, Taylor 1-2, Watkins 1-(8). Navy - Walker 2-38, C. Warren 1-41, Acie 1-9.

INTERCEPTIONS: Memphis - Johnson 1-0. Navy - None.

SACKS (#YDS): Memphis - Joseph 1-2. Navy - None.

TACKLES: Memphis - Johnson 12, Blake 12, Mashburn 9, Russell 8, Joseph 7. Navy - Fagot 8, Tuitele 7, Marshall 6, West 5, Glenn 5, Brennan 5.

GAME 9

#22 Tulsa 19, Navy 6

Dec. 5, 2020 • Annapolis, Md. • Navy-Marine Corps Memorial Stadium

- (AP) No. 22 Tulsa clinched a spot in the American Athletic Conference title game, using a strong defensive effort and a tie-breaking 66-yard touchdown pass from Zach Smith to Josh Johnson to beat Navy 19-6 in Annapolis for its sixth straight victory.
- The Golden Hurricane needed to win one of their final two games to play for the AAC Championship.
- The Midshipmen produced only 153 yards in offense and lost their home finale for the first time since 2002.
- The score was tied at 6 late in the third quarter before Smith lofted a long pass between four Navy defenders into the waiting arms of Johnson, who outdistanced his pursuers in a 40-yard sprint to the end zone.
- It was one of few bright spots for Smith, who went 10 for 25 for 168 yards in Tulsa's lowest-scoring effort since a season-opening 16-7 loss to Oklahoma State.
- Zack Long kicked his third field goal for Tulsa with 10:58 remaining for a 10-point cushion.
- Facing a third-and-8 from his own 40 with less than four minutes to go, Smith connected with Keylon Stokes down the right sideline for a 37-yard gain that set up another field goal.
- Navy managed only 71 yards in the first half and didn't score until Bijan Nichols kicked a field goal just before halftime to make it 6-3.
- The Midshipmen opened the third quarter with a 14-play drive that lasted nearly eight minutes and ended with a field goal to tie the score.
- That fueled their hope of pulling off an upset, but Navy went three and out on its next two
 possessions while Tulsa finally found the end zone to take control.
- Freshman quarterback Xavier Arline ran for 60 yards on 27 carries for the Midshipmen but managed only 27 yards passing on eight attempts.

Score By Quarters	1	2	3	4	F
Tulsa (6-1, 6-0 AAC)	0	6	7	6	 19
Navy (3-6, 3-4 AAC)	0	3	3	0	 6

Scoring Summary

2	11:58	Τ	48-yd field goal Zack Long	7-14, 2:14
2	3:22	Τ	25-yd field goal Zack Long	6-17, 2:05
2	0:00	N	34-yd field goal Bijan Nichols	13-57, 3:22
3	7:08	Ν	32-yd field goal Bijan Nichols	14-60, 7:52
3	1:33	Τ	66-yd pass Josh Johnson from Zach Smith (Long)	3-63, 1:36
4	10:58	Τ	37-yd field goal Zack Long	11-52, 4:02
4	2:54	T	36-yd field goal Zack Long	10-55, 2:48

Team Stats	Tulsa	Navy
FIRST DOWNS	15	13
RUSHES-YARDS (NET)	43-128	53-126
PASSING YARDS (NET)	168	27
Passes Comp-Att-Int	10-25-0	4-11-0
TOTAL OFFENSE PLAYS-YARDS	68-296	64-153
Fumbles-Lost	2-1	1-1
Penalties-Yards	6-60	6-46
Punts (Number-Avg.)	4-41.8	8-32.4
Punt Returns-Yards	1-7	2-(2)
Kickoff Returns-Yards	1-16	5-115
Interception Returns-Yards	0-0	0-0
Fumble Returns-Yards	0-0	0-0
Time of Possession	27:40	32:20
Third-Down Conversions	6-17	6-17
Fourth-Down Conversions	1-2	1-2
Red Zone Scores-Chances	3-3	2-2
Points off Turnovers	3	0

Individual Leaders

RUSHING: Tulsa - Taylor II 19-13, Lovick 6-31, Wilson 1-22, Wilkerson 7-17, Stokes 2-4, Watkins 3-3, Smith 1-1, Team 4-(19). **Navy** - Arline 27-60, N. Smith 12-33, Fells 2-11, Carothers 3-11, C. Warren 5-10, Jones 1-5, Acie 1-4, Morris 2-(8).

PASSING (Comp-Att-Int, Yds): Tulsa - Smith 10-25-0, 168 (1TD). Navy- Arline 4-8-0, 27, Morris 0-2-0, 0, Team 0-1-0, 0.

RECEIVING: Tulsa - Stokes 4-62, Johnson 3-76 (1TD), Santana 2-25, Crawford Jr. 1-5. Navy - Walker 3-29, Carothers 2-(2).

INTERCEPTIONS: Tulsa - None. Navy - None.

SACKS (#YDS): Tulsa - Player 2-3, Wright 1-6, Sawyer 1-17, Reeves 1-6. Navy - None. TACKLES: Tulsa - Player 12, Wright 9, Sawyer 7, Kulkin 6, Ray 6. Navy - West 8, Marshall 7, Tuitele 7, Fagot 6, Brennan 5, Straw 5.

GAME 10

Army 15, Navy 0

Dec. 12, 2020 • West Point, N.Y. • Michie Stadium

- (AP) Tyhier Tyler scored on a 4-yard run early in the fourth quarter, the Army defense stoned Navy with a goal-line stand in the third and the Black Knights beat their archrival 15-0 on at fog-shrouded Michie Stadium.
- It was the first meeting between the teams at West Point since 1943. The game was moved
 to Michie Stadium from its customary site in Philadelphia because COVID-19 regulations
 in Pennsylvania would not have allowed the Corps of Cadets and Brigade of Midshipmen
 to attend.
- The Black Knights posted their first shutout in the series since a 27-0 victory in 1969 against Navy. Army had lost all three games played previously at West Point to the Midshipmen, including 13-0 in 1943 during World War II.
- No fans were allowed, the Mids and Cadets were seated in groups on different sides and behind both goalposts, and the stadium literally shook after President Donald Trump conducted the coin toss and the Mids won.
- Xavier Arline started for Navy, just the fifth freshman to start at quarterback for the Mids against Army. Tyler, meanwhile, made his second straight start for Army.
- Army went up 3-0 on Quinn Maretzki's 37-yard field goal early in the second quarter, set up by Tyler's 28-yard completion to Tyrell Robinson, just the second completion of his career.
- Tyler scored after a Navy turnover, the only one of the game, and Daryan McDonald tacked
 on a safety late in the fourth when he tackled Navy wide receiver Mark Walker in the end
 zone on a reverse.
- Maretzki added a 40-yard field goal.
- Arline sparked the Mids right after the second-half kickoff, and that's when the game turned. He gained 11 yards on first down and then ripped off a 52-yarder, crossing the field from right to left. Only a saving tackle by Cedric Cunningham at the 2 prevented a touchdown and it proved crucial.
- When two runs netted nothing, Navy coach Ken Niumatalolo called timeout. The Army defense then rose to the occasion, with senior linebacker Jon Rhattigan stopping Arline





2020 GAME RECAPS

inches of the goal and linebacker Amadeo West stopping Nelson Smith on fourth down.
 Neither triple option offense got untracked as fog descended low over the field. The teams headed to the locker room at halftime having combined for 5 first downs and 132 yards on 44 plays.

Score By Quarters	1	2	3	4	F
Navy (3-7, 3-4 AAC)	0	0	0	0	 0
Army (8-2)	0	3	0	12	 15

Scoring Summary

2	12:41	Α	37-yd field goal Quinn Maretzki	6-28, 3:28
4	11:02	Α	4-yd run Tyhier Tyler (Maretzki)	5-13, 3:02
4	5:21	Α	Daryan McDonald safety	
4	2:20	Α	40-yd field goal Quinn Maretzki	6-(1), 3:01

Team Stats	Navy	Army
FIRST DOWNS	4	8
RUSHES-YARDS (NET)	35-108	53-134
PASSING YARDS (NET)	9	28
Passes Comp-Att-Int	1-7-0	1-1-0
TOTAL OFFENSE PLAYS-YARDS	42-117	54-162
Fumbles-Lost	2-1	1-0
Penalties-Yards	6-53	4-20
Punts (Number-Avg.)	8-37.2	7-37.4
Punt Returns-Yards	3-2	2-11
Kickoff Returns-Yards	0-0	0-0
Interception Returns-Yards	0-0	0-0
Fumble Returns-Yards	0-0	0-0
Time of Possession	24:44	35:16
Third-Down Conversions	1-11	4-14
Fourth-Down Conversions	0-2	0-0
Red Zone Scores-Chances	0-1	3-3
Points off Turnovers	0	7

Individual Leaders

RUSHING: Navy - Arline 17-109, N. Smith 11-23, Carothers 4-0, CJ Williams 1-(2), C. Warren 1-(8), Walker 1-(14). Army - Tyler 26-96 (1TD), Robinson 5-13, Howard 2-12, Adkins 4-10, McCoy 6-9, Walters 1-6, Buchanan 3-5, Jones 1-1, Marshall 1 (1), Team 4-(17).

PASSING (Comp-Att-Int, Yds): Navy - Arline 0-4-0, 0, Morris 1-3-0, 9. Army- Tyler 1-1-0,

RECEIVING: Navy - Walker 1-9. Army - Robinson 1-28.

INTERCEPTIONS: Navy - None. Army - None.

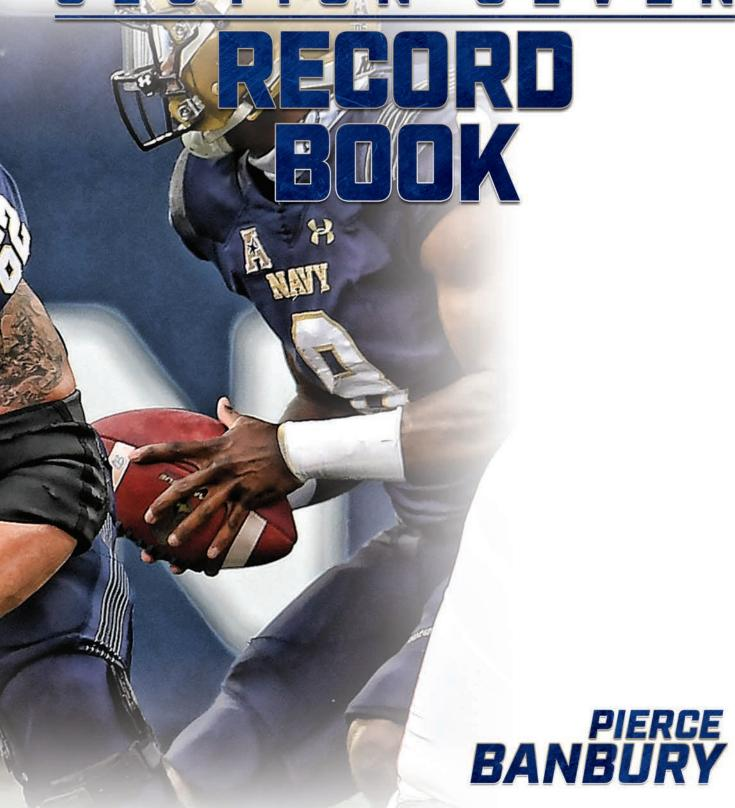
SACKS (#YDS): Navy - None. Army - None.

TACKLES: Navy - J. Warren 14, Marshall 10, Straw 10, West 8, Brennan 7. Army - A. Smith 9, West 9, McDonald 5, Rhattigan 4, Cockrill 4.





SECTION SEVEN





*

INDIVIDUAL RECORDS

★ RUSHING ★

						rs .

Game	01.1.11.0	100/
44	Chris McCoy vs. Delaware	1996
43	Eddie Meyers vs. Boston College	1981
42	Ricky Dobbs vs. SMU	2008
42	Eddie Meyers vs. Syracuse	1981
42	Eddie Meyers vs. Army	1979
Season		
331	Napoleon McCallum	1983
315	Ricky Dobbs	2009
300	Keenan Reynolds	2013
295	Malcolm Perry	2019
293	Zach Abey	2017
Career		
978	Keenan Reynolds	2012-15
908	Napoleon McCallum	1981-85
699	Chris McCoy	1995-97
687	Ricky Dobbs	2008-10
615	Kyle Eckel	2002-04

RUSHING YARDS

4,359

4,179

3,401

2,935

19

15

1,00111	INO IANDO	
Game		
348	Shun White vs. Towson	2008
304	Malcolm Perry vs. Army	2019
298	Eddie Meyers vs. Syracuse	1981
282	Malcolm Perry vs. SMU	2017
278	Eddie Meyers vs. Army	1979
Season		
2,017	Malcolm Perry	2019
1,587	Napoleon McCallum	1983
1,413	Zach Abey	2017
1,373	Keenan Reynolds	2015
1,370	Chris McCoy	1997
Career		
4.559	Keenan Revnolds	2012-15

100-YARD RUSHING GAMES

Keenan Reynolds

Napoleon McCallum

Malcolm Perry

Chris McCoy

Eddie Meyers

Napoleon McCallum

Malcolm Perry

Chris McCoy

Eddie Meyers

11	Malcolm Perry	2019
8	Will Worth	2016
8	Keenan Reynolds	2015
8	Napoleon McCallum	1985
8	Napoleon McCallum	1983
8	Eddie Meyers	1981
Career		

CONSECUTIVE 100-YARD RUSHING GAMES

10	Malcolm Perry	2019
8	Zach Abey	2017-18
7	Brian Madden	1999-2001
	(Last five games of the 1999 season and the first two of the 2001 season.	
	Missed the 2000 season with a knee injury.)	
7	Will Worth	2016
6	Cleveland Cooper	1972
6	Napoleon McCallum	1983
6	Cleveland Cooper	1972-1973

*

200-YARD RUSHING GAMES

Season		
3	Malcolm Perry vs. Tulsa, Army and Kansas State	2019
2	Malcolm Perry vs. SMU and Army	2017
2	Zach Abey vs. Florida Atlantic and Air Force	2017
2	Keenan Reynolds vs. Hawai'i, San Jose State	2013
2	Keenan Reynolds vs. San Jose State, Georgia Southern	2014
2	Chris McCoy vs. Kent State, Army (consecutive)	1997
2	Chris McCoy vs. Delaware, Tulane (consecutive)	1996
2	Napoleon McCallum vs. Air Force, Princeton (consecutive)	1983
Career		
6	Malcolm Perry	2016-19
5	Chris McCoy	1995-97
4	Keenan Reynolds	2012-15
4	Napoleon McCallum	1981-85
2	Zach Abey	2015-18
2	Eddie Meyers	1978-81

RUSHING TOUCHDOWNS

Ga	me		
_	7*	Keenan Reynolds vs. San Jose State	2013
	6	Keenan Reynolds vs. Georgia Southern	2014
	6	Craig Candeto vs. Army	2002
	5	Zach Abey vs. Virginia	2017
	5	Ricky Dobbs vs. Delaware	2009
	5	Keenan Reynolds vs. East Carolina	2015
	5	Jamale Carothers vs. Houston	2019
*Ti	ed for mo	ost in FBS history against another FBS opponent	

Season	
31* Keenan Reynolds	2013
27 Ricky Dobbs	2009
25 Will Worth	2016
24 Keenan Reynolds	2015
23 Keenan Reynolds	2014
* FBS record for a quarterback	

Career

2016-19

1981-85

1995-97

1978-81

2012-15

2016-19

1995-97 1978-81

2010

88*	Keenan Reynolds	2012-15
49	Ricky Dobbs	2008-10
43	Chris McCoy	1995-97
40	Malcolm Perry	2016-19
39	Zach Abey	2016-18
* FBS Record		

Consecutive Games

14	Keenan Reynolds	2013-14
11	Will Worth	2016
9	Chris McCoy	1996-97
8	Ricky Dobbs	2009-10
8	Kaipo-Noa Kaheaku-Enhada	2007
8	Brian Madden	1999, 2001

RUSHING YARDS PER ATTEMPT Game (minimum 10 attempts)

ı	25.2	Sneed Schmidt (11 for 277 yds.) vs. Columbia	1935
	Season (mi	inimum 90 attempts)	
ı	8.6	Malcolm Perry (138 for 1,182)	2017
ı	8.3	Shun White (132 for 1,092 yds.)	2008
ı	7.4	Noah Copeland (129 for 952 yds.)	2014
ı	7.3	Gee Gee Greene (120 for 877 yds.)	2012
ı	7.1	Reggie Campbell (99 for 706 yds.)	2006
1			

Career	(minimum	100 attempts)
--------	----------	---------------

-1	ource (minimum roo attempts)		
ı	8.9	Shun White (261 for 2,311 yds.)	2005-08
ı	8.9	Tony Lane (144 for 1,288 yds.)	2001-03
ı	8.6	Eric Roberts (176 for 1,510 yds.)	2002-04
ı	7.8	DeBrandon Sanders (113 for 884 yds.)	2012-15
ı	7.7	Reggie Campbell (231 fir 1,790 yds.)	2004-07



INDIVIDUAL RECORDS

Game	NG YARDS BY A QUARTERBACK			LETION PERCENTAGE imum 10 completions)
304	Malcolm Perry (29 carries) vs. Army	2019	.882	Marco Pagnanelli (15 of 17) vs. Duke
282	Malcolm Perry (33 carries) vs. SMU	2017		<u> </u>
277	Keenan Reynolds (30 attempts) vs. Georgia Southern	2013	Season (m.	inimum 90 attempts)
273*	Chris McCoy (26 attempts) vs. SMU	1995	.673	Roger Staubach (66 of 98)
* FBS recor	d for yds. rushing in first collegiate start		.665	Roger Staubach (107 of 161)
Season			.627	George Welsh (94 of 150)
2,017	Malcolm Perry (295 attempts)	2019	Career (mir	nimum 300 attempts)
	, , , , , , , , , , , , , , , , , , ,		.631	Roger Staubach (292 of 463)
Career			.576	Marco Pagnanelli (178 of 309)
4,559	Keenan Reynolds (978 attempts)	2012-15	.576	Jim Kubiak (558 of 969)
			PASSE Game	S HAD INTERCEPTED
	★ PASSING ★		6	Tom Tarquinio vs. Notre Dame
PASS /	ATTEMPTS		Season 19	Mike McNallen
Game			19	Bob Zastrow
55	Jim Kubiak (completed 25) vs. Virginia	1994	l —	
54	Jim Kubiak (completed 36) vs. Wake Forest	1991	Career	
•			47	Jim Kubiak
Season	" " " 1 1 1 1 1 1 1 1 1 1 1 1 1 1 1 1 1	100-	47	Bob Zastrow
401	Jim Kubiak (completed 248)	1993	42	Mike McNallen
Career			36	John Cartwright
969	Jim Kubiak (completed 558)	1991-94		
818	Mike McNallen (completed 349)	1968-70		ST INTERCEPTION PERO
711	Bill Byrne (completed 381)	1984-86		inimum 90 attempts)
711	Dili Diffic (completed cor)	170100	0.8	Keenan Reynods (1 of 115)
DACC	ATTEMPTS PER GAME		1.4	Alton Grizzard (2 of 147)
	ATTEMPTS PER GAME		1.6	Keenan Reynolds (2 of 128)
Season	line Muhini (401 in 11 manna)	1002	1.7	Joe Tranchini (2 of 117)
36.5	Jim Kubiak (401 in 11 games)	1993	1.8	Keenan Reynolds (2 of 108)
Career			Career (mir	nimum 100 attempts)
33.4	Jim Kubiak (969 in 29 games)	1991-94	1.7	Keenan Reynolds (8 of 462)
26.4	Mike McNallen (818 in 31 games)	1968-70	3.3	Will Worth (4 of 118)
25.4	Bill Byrne (711 in 28 games)	1984-86	3.5	Bob Powers (7 of 199)
			3.6	Ricky Dobbs (10 of 271)
	COMPLETIONS		3.8	Kaipo-Noa Kaheaku-Enhada (7 of 182)
Game			3.8	Brian Broadwater (8 of 209)
37	Bill Byrne (attempted 52) vs. Syracuse	1985		
36	Jim Kubiak (attempted 54) vs. Wake Forest	1991	PASSI	NG YARDS
Season			Game	
248	Jim Kubiak (attempted 401)	1993	406	Jim Kubiak (36 of 54) vs. Wake Forest
240	Jili Kubiak (allempled 401)	1773	399	Bill Byrne (37 of 52) vs. Syracuse
Career			Season	
558	Jim Kubiak (attempted 969)	1991-94	2,628	Jim Kubiak
381	Bill Byrne (attempted 711)	1984-86	2,388	Jim Kubiak
			1,694	Bill Byrne
PASS	COMPLETIONS PER GAME		1,537	John Cartwright
			1,527	Ricky Dobbs
Season			ı — —	•
Season 22.5	Jim Kubiak (248 in 11 games)	1993		
22.5	Jim Kubiak (248 in 11 games)	1993	Career	line Marking.
22.5 Career			6,008	Jim Kubiak
22.5 Career 19.2	Jim Kubiak (558 in 29 games)	1991-94	6,008 4,582	Bill Byrne
22.5 Career			6,008 4,582 4,001	Bill Byrne Keenan Reynolds
22.5 Career 19.2 13.6	Jim Kubiak (558 in 29 games) Bill Byrne (381 in 28 games)	1991-94	6,008 4,582 4,001 3,996	Bill Byrne Keenan Reynolds Mike McNallen
22.5 Career 19.2 13.6 PASSE	Jim Kubiak (558 in 29 games)	1991-94	6,008 4,582 4,001	Bill Byrne Keenan Reynolds
22.5 Career 19.2 13.6 PASSE Season	Jim Kubiak (558 in 29 games) Bill Byrne (381 in 28 games) ER RATING	1991-94 1984-86	6,008 4,582 4,001 3,996 3,626	Bill Byrne Keenan Reynolds Mike McNallen John Cartwright
22.5 Career 19.2 13.6 PASSE Season 181.6	Jim Kubiak (558 in 29 games) Bill Byrne (381 in 28 games) ER RATING Malcolm Perry	1991-94 1984-86	6,008 4,582 4,001 3,996 3,626	Bill Byrne Keenan Reynolds Mike McNallen
22.5 Career 19.2 13.6 PASSE Season 181.6 179.2	Jim Kubiak (558 in 29 games) Bill Byrne (381 in 28 games) ER RATING Malcolm Perry Will Worth	1991-94 1984-86 2019 2016	6,008 4,582 4,001 3,996 3,626 PASSI Season	Bill Byrne Keenan Reynolds Mike McNallen John Cartwright NG YARDS PER GAME
22.5 Career 19.2 13.6 PASSE Season 181.6 179.2 168.6	Jim Kubiak (558 in 29 games) Bill Byrne (381 in 28 games) ER RATING Malcolm Perry Will Worth Roger Staubach	1991-94 1984-86 2019 2016 1962	6,008 4,582 4,001 3,996 3,626	Bill Byrne Keenan Reynolds Mike McNallen John Cartwright
22.5 Career 19.2 13.6 PASSE Season 181.6 179.2 168.6 162.1	Jim Kubiak (558 in 29 games) Bill Byrne (381 in 28 games) ER RATING Malcolm Perry Will Worth Roger Staubach Keenan Reynolds	1991-94 1984-86 2019 2016 1962 2015	6,008 4,582 4,001 3,996 3,626 PASSI Season 238.9	Bill Byrne Keenan Reynolds Mike McNallen John Cartwright NG YARDS PER GAME
22.5 Career 19.2 13.6 PASSE Season 181.6 179.2 168.6	Jim Kubiak (558 in 29 games) Bill Byrne (381 in 28 games) ER RATING Malcolm Perry Will Worth Roger Staubach	1991-94 1984-86 2019 2016 1962	6,008 4,582 4,001 3,996 3,626 PASSI Season 238.9 Career	Bill Byrne Keenan Reynolds Mike McNallen John Cartwright NG YARDS PER GAME Jim Kubiak (2,628 yds. in 11 games)
22.5 Career 19.2 13.6 PASSE Season 181.6 179.2 168.6 162.1	Jim Kubiak (558 in 29 games) Bill Byrne (381 in 28 games) ER RATING Malcolm Perry Will Worth Roger Staubach Keenan Reynolds	1991-94 1984-86 2019 2016 1962 2015	6,008 4,582 4,001 3,996 3,626 PASSI Season 238.9	Bill Byrne Keenan Reynolds Mike McNallen John Cartwright NG YARDS PER GAME

	LETION PERCENTAGE	
.882	imum 10 completions) Marco Pagnanelli (15 of 17) vs. Duke	1982
.002	Walco Fagilation (15 of 17) vs. Duke	1702
	inimum 90 attempts)	
.673	Roger Staubach (66 of 98)	1962
.665	Roger Staubach (107 of 161) George Welsh (94 of 150)	1963 1955
.027	George Weish (94 or 130)	1900
Career (min	nimum 300 attempts)	
.631	Roger Staubach (292 of 463)	1962-64
.576	Marco Pagnanelli (178 of 309)	1981-82
.576 DASSE	Jim Kubiak (558 of 969) ES HAD INTERCEPTED	1991-94
Game 6	Tom Tarquinio vs. Notre Dame	1982
0	Tom Tarquinio vs. Notice Dame	1702
Season		
19	Mike McNallen	1968
19	Bob Zastrow	1949
Career		
47	Jim Kubiak	1991-94
47	Bob Zastrow	1949-51
42	Mike McNallen	1968-70
36	John Cartwright	1965-67
	ST INTERCEPTION PERCENTAGE inimum 90 attempts)	
0.8	Keenan Reynods (1 of 115)	2015
1.4	Alton Grizzard (2 of 147)	1989
1.6	Keenan Reynolds (2 of 128)	2013
1.7	Joe Tranchini (2 of 117)	1958
1.8	Keenan Reynolds (2 of 108)	2012
Career (mir	nimum 100 attempts)	
1.7	Keenan Reynolds (8 of 462)	2012-15
3.3	Will Worth (4 of 118)	2013-16
3.5	Bob Powers (7 of 199)	1977-79
3.6	Ricky Dobbs (10 of 271)	2008-10
3.8	Kaipo-Noa Kaheaku-Enhada (7 of 182)	2005-08
3.8	Brian Broadwater (8 of 209)	1998-00
	NG YARDS	
Game 406	Jim Kubiak (36 of 54) vs. Wake Forest	1991
399	Bill Byrne (37 of 52) vs. Syracuse	1985
	, , , , , , , , , , , , , , , , , , ,	
Season	lim Kubiak	1000
2,628	Jim Kubiak Jim Kubiak	1993 1994
2,388		
1,694 1,537	Bill Byrne John Cartwright	1985 1967
1,527	Ricky Dobbs	2010
Career	P. W.L.	1001.04
6,008	Jim Kubiak	1991-94
4,582 4,001	Bill Byrne Koopan Poynolds	1984-86
3,996	Keenan Reynolds Mike McNallen	2012-15 1968-70
3,626	John Cartwright	1965-67
	NG YARDS PER GAME	.,,,,,
Season		
238.9	Jim Kubiak (2,628 yds. in 11 games)	1993
Career		
207.2	Jim Kubiak (6,008 yds. in 29 games)	1991-94





1984-86

1968-70

 \star

INDIVIDUAL RECORDS

11.9	inimum 90 attempts) Will Worth (1,397 yds. on 117 attempts)	201
10.6	Lamar Owens (1,299 yds. on 122 attempts)	200
10.5	Keenan Reynolds (1,203 yds. on 115 attempts)	201
10.3	Ricky Dobbs (1,527 yds. on 150 attempts)	201
9.9	Aaron Polanco (1,131 yds. on 114 attempts)	200
9.9	Roger Staubach (966 yds. on 98 attempts)	196
areer (mii	nimum 100 attempts)	
11.8	Will Worth (1,397 yds. on 118 attempts)	2013-1
11.6	Malcolm Perry (1,311 yds. on 113 attempts)	2016-1
10.5	Lamar Owens (1,337 yds. on 127 attempts)	2002-0
10.4	Zach Abey (1,403 yds. on 135 attempts)	2016-1
10.2	Ricky Dobbs (2,770 yds. on 271 attempts)	2008-1
	NG YARDS PER COMPLETION	
20.6	inimum 50 completions) Lamar Owens (1,299 yds. on 63 completions)	200
19.7	Keenan Reynolds (1,299 yds. on 63 completions)	200
19.7	Will Worth (1,397 yds. on 72 completions)	201
18.6	Ricky Dobbs (2,770 yds. on 147 completions)	201
18.5	Aaron Polanco (1,131 yds. on 61 completions)	200
areer (mir 18.8	nimum 75 completions) Ricky Dobbs (2,770 yards on 147 completions)	2008-1
17.1	Kaipo-Noa Kaheaku-Enhada (1,641 yards on 96 completions)	2005-0
17		
17.()	Rrian Broadwater (1 644 vds. on 97 completions)	1998-200
17.0 16.5	Brian Broadwater (1,644 yds. on 97 completions) Keenan Reynolds (4,001 yds. on 242 completions)	
16.5 16.5	Keenan Reynolds (4,001 yds. on 242 completions) Aaron Polanco (1,482 yds. on 90 completions)	1998-2000 2012-19 2002-0
16.5 16.5 TOUCH ame	Keenan Reynolds (4,001 yds. on 242 completions) Aaron Polanco (1,482 yds. on 90 completions) HDDWN PASSES	2012-1 2002-0
16.5 16.5	Keenan Reynolds (4,001 yds. on 242 completions) Aaron Polanco (1,482 yds. on 90 completions)	2012-1 2002-0
16.5 16.5 TOUCH tame 4	Keenan Reynolds (4,001 yds. on 242 completions) Aaron Polanco (1,482 yds. on 90 completions) HDDWN PASSES Tom Forrestal vs. Pennsylvania	2012-1 2002-0 195
16.5 16.5 16.5 16.5 10UCH 13me 4	Keenan Reynolds (4,001 yds. on 242 completions) Aaron Polanco (1,482 yds. on 90 completions) HDDWN PASSES Tom Forrestal vs. Pennsylvania Ricky Dobbs	2012-1 2002-0 195
16.5 16.5 16.5 16.5 10 UCH same 4 eason 13 12	Keenan Reynolds (4,001 yds. on 242 completions) Aaron Polanco (1,482 yds. on 90 completions) HDDWN PASSES Tom Forrestal vs. Pennsylvania Ricky Dobbs Alton Grizzard	2012-1 2002-0 195 201 199
16.5 16.5 TOUCH fame 4 eason 13 12 11	Keenan Reynolds (4,001 yds. on 242 completions) Aaron Polanco (1,482 yds. on 90 completions) HDDWN PASSES Tom Forrestal vs. Pennsylvania Ricky Dobbs Alton Grizzard Chris McCoy	2012-1 2002-0 195 201 199 199
16.5 16.5 16.5 16.5 10 UCH tame 4 eason 13 12 11	Keenan Reynolds (4,001 yds. on 242 completions) Aaron Polanco (1,482 yds. on 90 completions) HDDWN PASSES Tom Forrestal vs. Pennsylvania Ricky Dobbs Alton Grizzard Chris McCoy Bill Byrne	2012-1 2002-0 195 201 199 199 198
16.5 16.5 TOUCH fame 4 eason 13 12 11	Keenan Reynolds (4,001 yds. on 242 completions) Aaron Polanco (1,482 yds. on 90 completions) HDDWN PASSES Tom Forrestal vs. Pennsylvania Ricky Dobbs Alton Grizzard Chris McCoy	2012-1 2002-0 195 201 199 199 198
16.5 16.5 16.5 TOUCH ame 4 eason 13 12 11 11 11	Keenan Reynolds (4,001 yds. on 242 completions) Aaron Polanco (1,482 yds. on 90 completions) HDDWN PASSES Tom Forrestal vs. Pennsylvania Ricky Dobbs Alton Grizzard Chris McCoy Bill Byrne Jim Kubiak	2012-1 2002-0 195 201 199 199 198 199
16.5 16.5 16.5 10UCH ame 4 eason 13 12 11 11 11 11	Keenan Reynolds (4,001 yds. on 242 completions) Aaron Polanco (1,482 yds. on 90 completions) HDDWN PASSES Tom Forrestal vs. Pennsylvania Ricky Dobbs Alton Grizzard Chris McCoy Bill Byrne Jim Kubiak Keenan Reynolds	2012-1 2002-0 195 201 199 199 198 199
16.5 16.5 16.5 16.5 10 UCH ame 4 eason 13 12 11 11 11 11 areer 31 29	Keenan Reynolds (4,001 yds. on 242 completions) Aaron Polanco (1,482 yds. on 90 completions) HDDWN PASSES Tom Forrestal vs. Pennsylvania Ricky Dobbs Alton Grizzard Chris McCoy Bill Byrne Jim Kubiak Keenan Reynolds Bill Byrne	2012-1 2002-0 195 201 199 198 199 2012-1 1984-8
16.5 16.5 16.5 TOUCH fame 4 eason 13 12 11 11 11 29 26	Keenan Reynolds (4,001 yds. on 242 completions) Aaron Polanco (1,482 yds. on 90 completions) HDDWN PASSES Tom Forrestal vs. Pennsylvania Ricky Dobbs Alton Grizzard Chris McCoy Bill Byrne Jim Kubiak Keenan Reynolds Bill Byrne Bob Leszczynski	2012-1 2002-0 195 201 199 199 198 199 2012-1 1984-8 1976-7
16.5 16.5 16.5 16.5 16.5 16.5 17.5 18.5 18.5 19.5 19.5 19.5 19.5 19.5 19.5 19.5 19	Keenan Reynolds (4,001 yds. on 242 completions) Aaron Polanco (1,482 yds. on 90 completions) HDDWN PASSES Tom Forrestal vs. Pennsylvania Ricky Dobbs Alton Grizzard Chris McCoy Bill Byrne Jim Kubiak Keenan Reynolds Bill Byrne Bob Leszczynski John Cartwright	2012-1 2002-0 195 201 199 199 198 199 2012-1 1984-8 1976-7 1965-6
16.5 16.5 16.5 TOUCH fame 4 eason 13 12 11 11 11 29 26	Keenan Reynolds (4,001 yds. on 242 completions) Aaron Polanco (1,482 yds. on 90 completions) HDDWN PASSES Tom Forrestal vs. Pennsylvania Ricky Dobbs Alton Grizzard Chris McCoy Bill Byrne Jim Kubiak Keenan Reynolds Bill Byrne Bob Leszczynski	2012-1 2002-0 195 201 199 198 199 2012-1 1984-8 1976-7 1965-6
16.5 16.5 16.5 16.5 16.5 16.5 16.5 17.5 18.5 18.5 19.5 19.5 19.5 19.5 19.5 19.5 19.5 19	Keenan Reynolds (4,001 yds. on 242 completions) Aaron Polanco (1,482 yds. on 90 completions) HDDWN PASSES Tom Forrestal vs. Pennsylvania Ricky Dobbs Alton Grizzard Chris McCoy Bill Byrne Jim Kubiak Keenan Reynolds Bill Byrne Bob Leszczynski John Cartwright	2012-1 2002-0 195 201 199 198 199 2012-1 1984-8 1976-7 1965-6
16.5 16.5 16.5 16.5 16.5 16.5 16.5 16.5	Keenan Reynolds (4,001 yds. on 242 completions) Aaron Polanco (1,482 yds. on 90 completions) HDDWN PASSES Tom Forrestal vs. Pennsylvania Ricky Dobbs Alton Grizzard Chris McCoy Bill Byrne Jim Kubiak Keenan Reynolds Bill Byrne Bob Leszczynski John Cartwright Jim Kubiak	2012-1 2002-0 195 201 199 199 198 199 2012-1 1984-8 1976-7
16.5 16.5 16.5 16.5 16.5 16.5 16.5 16.5	Keenan Reynolds (4,001 yds. on 242 completions) Aaron Polanco (1,482 yds. on 90 completions) HDDWN PASSES Tom Forrestal vs. Pennsylvania Ricky Dobbs Alton Grizzard Chris McCoy Bill Byrne Jim Kubiak Keenan Reynolds Bill Byrne Bob Leszczynski John Cartwright Jim Kubiak HDDWN PASSES PER GAME	2012-1 2002-0 195 201 199 198 199 2012-1 1984-8 1976-7 1965-6
16.5 16.5 16.5 16.5 10 UCH ame 4 eason 13 12 11 11 11 29 26 25 23 23	Keenan Reynolds (4,001 yds. on 242 completions) Aaron Polanco (1,482 yds. on 90 completions) HDDWN PASSES Tom Forrestal vs. Pennsylvania Ricky Dobbs Alton Grizzard Chris McCoy Bill Byrne Jim Kubiak Keenan Reynolds Bill Byrne Bob Leszczynski John Cartwright Jim Kubiak HDDWN PASSES PER GAME	2012-1 2002-0 195 201 199 198 199 2012-1 1984-8 1976-7 1965-6

★ RECEIVING ★

PASS RECEPTIONS

Game	RECEPTIONS	
10	Damon Dixon (63 yds.) vs. Virginia	1993
10	Mike Clark (113 yds.) vs. Army	1967
10	Dave King (179 yds.) vs. Notre Dame	1976
10	Rob Taylor (140 yds.) vs. Penn State	1967
10	Rob Taylor (70 yds.) vs. William & Mary	1967
10	Rob Taylor (179 yds.) vs. Vanderbilt	1967
Season		
61	Bert Calland (650 yds.)	1972
61	Rob Taylor (818 yds.)	1967
59	Jason Van Matre (393 yds.)	1993
Career		
129	Rob Taylor (1,736 yds.)	1965-67
108	Bert Calland (1,237 yds.)	1971-73
107	Kevin Hickman (1,178 yds.)	1991-94

PASS RECEPTION YARDS

	Game		
1	179	Dave King vs. Notre Dame	1976
1	179	Rob Taylor vs. Vanderbilt	1967
1			
1	Season		
1	818	Rob Taylor	1967
1	727	Rob Taylor	1966
1	711	Chris Weiler	1984
	662	Croa Janes	2010

727	Rob Taylor	1966
711	Chris Weiler	1984
662	Greg Jones	2010
650	Bert Calland	1972
Career		
1 736	Roh Taylor	1965-67

Career		
1,736	Rob Taylor	1965-67
1,626	Jamir Tillman	2003-06
1,278	Phil McConkey	1975-78
1,259	Larry Van Loan	1971-73
1,237	Bert Calland	1971-73

2000

2018-Present

1960-62

YARDS PER CATCH Game (minimum three catches)

39.7 Dominic Bailey (3 catches for 119 yds.) vs. Tulane

MYCHAL COOPER (35 catches for 675 yds.)

Jim Stewart (47 catches for 907 yds.)

39.0 CJ Williams (3 catches for 117 yds.) vs. East Carolina		2019
Season (m	inimum 15 catches)	
25.5	Ryan Read (17 catches for 433 yds.)	1998
25.2	Eric Roberts (17 catches for 429 yds.)	2002
24.6	Eric Roberts (20 catches for 493 yds.)	2003
24.2	Phil McConkey (22 catches for 532 yds.)	1978
22.6	Pat McGrew (18 catches for 407 yds.)	1997
	·	
Career (min	nimum 25 catches)	
23.3	Eric Roberts (52 catches for 1,213 yds.)	2002-04
21.3	Reggie Campbell (39 catches for 830 yds.)	2004-07
20.8	Greg Jones (39 catches for 811 yds.)	2008-10
19.7	Tyree Barnes (42 catches for 827 yds.)	2005-08



INDIVIDUAL RECORDS

TOUCHDOWN RECEPTIONS 1997 Pat McGrew vs. Colgate Jerry Dawson vs. Richmond 1990 1985 Tony Hollinger vs. Indiana Ken Heine vs. Lehigh 1984 Harry Hurst vs. Pennsylvania 1957 Season Ryan Read 1998 Chris Weiler 1984 Phil McConkey 1978 Rob Taylor 1967 Jamir Tillman 2015 Greg Jones 2010 Eric Roberts 2003 Career Phil McConkey 1975-78 Rob Taylor 1965-67 10 Jamir Tillman 2013-16 Eric Roberts 2002-04 10 2004-07 Reggie Campbell Chris Weiler 1981-84 Ron Beagle 1953-55

★ TOTAL OFFENSE ★

TOTAL OFFENSIVE PLAYS

Jim Kubiak (354 yds.) vs. Wake Forest

Season		
462	Jim Kubiak (2,175 yds.)	1994
450	Jim Kubiak (2,496 yds.)	1993
428	Keenan Reynolds (2,403 yds.)	2014
420	Ricky Dobbs (2,234 yds.)	2009
416	Ricky Dobbs (2,494 yds.)	2010
Career		
1,440	Keenan Reynolds	1987-90
	~ 978 rushes, 462 passes for 8,560 yds.	
ΤΠΤΔΙ	OFFENSIVE YARDS	
Game	OITENSIVE TARBS	
428	Will Worth (53 plays) vs. USF	2016
•		
Season 3,101	Malaalm Darry (201 plays)	2019
2,595	Malcolm Perry (381 plays)	2019
2,576	Will Worth (391 plays) Keenan Reynolds (380 plays)	2010
2,576		1997
2,573	Chris McCoy (381 plays) Jim Kubiak (450 plays)	1997
2,490	Jiii Kubiak (450 piays)	1993
Career		
8,560	Keenan Reynolds	2012-15
	~ 4,559 rushing, 4,001 passing on 1,440 plays	
5,887	Chris McCoy	1995-97
	~ 3,401 rushing, 2,486 passing on 1,022 plays	
5,670	Malcolm Perry	2016-19
	~ 4,359 rushingm 1,311 passing on 727 plays	
5,666	Alton Grizzard	1987-90
	~ 2,174 rushing, 3,492 passing on 1,128 plays	
5,498	Jim Kubiak	1991-94

~ (-510) rushing, 6,008 passing on 1,114 plays

*

TOTAL OFFENSIVE YARDS PER PLAY

Game (min	imum 15 plays)	
18.3	Shun White (19 plays for 348 yds.) vs. Towson	2008
Season (m	inimum 125 plays)	
8.5	Malcolm Perry (140 plays for 1,187 yards)	2017
8.3	Shun White (132 plays for 1,092 yds.)	2008
8.1	Malcolm Perry (381 plays for 2,017 yds.)	2019
7.7	Noah Copeland (132 plays for 1,017 yds.)	2014
7.3	Gee Gee Greene (120 plays for 877 yds.)	2012
Career (mi	nimum 175 plays)	
8.9	Shun White (261 plays for 2,311 yds.)	2005-08
7.8	Malcolm Perry (727 plays for 5,670 yds.)	2016-19
7.1	Gee Gee Greene (297 plays for 2,123 yds.)	2009-12
6.8	Will Worth (382 plays for 2,605 yds.)	2013-16
6.0	Lamar Owens (378 plays for 2,274 yds.)	2002-05

★ SCORING ★

Dointe Doenoneihle For (nainte seered and nainte nassed for)

Season	Responsible For (points score	a ana points passea tor)
236	Keenan Reynolds	2013
198	Will Worth	2016
198	Ricky Dobbs	2009
192	Keenan Reynolds	2015
186	Chris McCoy	1997
Career		
716	Keenan Reynolds	2012-15
	61.1 6.11	2222.12

L	716	Keenan Reynolds	2012-15
L	414	Ricky Dobbs	2008-10
L	390	Chris McCoy	1995-97
L	318	Malcolm Perry	2016-19
L	294	Craig Candeto	2001-03

MOST POINTS

263

258

Bill Ingram

Malcolm Perry

MUSI	PUINTO	
Game		
42	Keenan Reynolds vs. San Jose State	2013
38	Bill Ingram vs. Villanova	1917
36	Keenan Reynolds vs. Georgia Southern	2014
36	Craig Candeto vs. Army	2002
30	Jamale Carothers vs. Houston	2019
30	Zach Abey vs. Virginia	2017
30	Keenan Reynolds vs. East Carolina	2015
30	Ricky Dobbs vs. Delaware	2009
30	Reggie Campbell vs. Colorado State	2005
Season 188	Keenan Reynolds	2013
174	Bill Ingram	1917
162	Ricky Dobbs	2009
150	Will Worth	2016
144	Keenan Reynolds	2015
Career	·	
528	Keenan Reynolds	2012-15
294	Ricky Dobbs	2008-10
268	Chris McCov	1995-97





1916-18

2016-19

INDIVIDUAL RECORDS

MOST TOUCHDOWNS

Game		
7	Keenan Reynolds vs. San Jose State	2013
6	Keenan Reynolds vs. Georgia Southern	2014
6	Craig Candeto vs. Army	2002
6	Lou Benoist vs. Colby	1919
6	Harold Martin vs. Western Reserve	1917
Season		
31	Keenan Reynolds	2013
27	Ricky Dobbs	2009
25	Will Worth	2016
24	Keenan Reynolds	2015
23	Keenan Reynolds	2014
Career		
88	Keenan Reynolds	2012-15
49	Ricky Dobbs	2008-10
44	Chris McCoy	1995-97
43	Malcolm Perry	2016-19
39	7ach Δhev	2016-18

★ KICKING / PUNTING ★

4	Matt Harmon vs. Air Force	2008
4	Tim Shubzda vs. Army	1999
4	Steve Fehr vs. Boston College	1981
4	Steve Fehr vs. Georgia Tech	1980
4	Steve Fehr vs. Army	1980
4	Bob Tata vs. Boston College	1978
Season		
19	Matt Harmon (22 attempts)	2008
18	Steve Fehr (25 attempts)	1981
17	Tim Shubzda (25 attempts)	1999
17	Steve Fehr (23 attempts)	1980
15	David Hills (16 attempts)	2001
15	Todd Solomon (18 attempts)	1984
Career		
42	Steve Fehr (59 attempts)	1979-81
33	Matt Harmon (43 attempts)	2005-08
30	Todd Solomon (46 attempts)	1982-85
30	Bob Tata (46 attempts)	1976-78
28	Tom Vanderhorst (46 attempts)	1995-98

FIELD GOAL ATTEMPTS

5	Steve Fehr (4 of 5) vs. Army	1980
Season		
25	Tim Shubzda (17 of 25)	1999
25	Steve Fehr (18 of 25)	1981
23	Steve Fehr (17 of 23)	1980
22	Matt Harmon (19 of 22)	2008
18	Todd Solomon (15 of 18)	1984
Career		
59	Steve Fehr (42 of 59)	1979-81
46	Todd Solomon (30 of 46)	1982-85
46	Bob Tata (30 of 46)	1976-78
46	Tom Vanderhorst (28 of 46)	1995-98
12	Matt Harmon (22 of 42)	200E 00

EXTRA POINTS MADE

Game		
12	Clyde King (17 attempts) vs. Colby	1919
10	Jon Teague (10 attempts) vs. East Carolina	2010
9	Bennett Moehring (11 attempts) vs. SMU	2016
9	Bennett Moehring (9 attempts) vs. East Carolina	2016
9	Joe Buckley (9 attempts) vs. Rice	2009
9	Joey Bullen (10 attempts) vs. North Texas	2007
9	Eric Rolfs (9 attempts) vs. Centeral Michigan	2003
Season		
65	Bennett Moehring (68 attempts)	2016
61	BIJAN NICHOLŠ (62 ATTEMPTS)	2019
58	Austin Grebe (61 attempts)	2015
52	Joey Bullen (53 attempts)	2005
51	Nick Sloan (55 attempts)	2013
Career		
141	Bennett Moehring (146 attempts)	2016-18
112	Nick Sloan (116 attempts)	2012-15
105	Joey Bullen (108 attempts)	2005-08
93	Tom Vanderhorst (99 attempts)	1995-98
91	Austin Grebe (94 attempts)	2014-15
91	Matt Harmon (94 attempts)	2005-08

CONSECUTIVE EXTRA POINTS

	70	Matt Harmon	2006-08
Ī	56	BIJAN NICHOLS	2019-20
	52	Austin Grebe	2014-15
Ī	51	Tim Shubzda	1996-99
Ī	48	Nick Sloan	2012-13
	48	Joe Buckley	2009-10

EXTRA POINT PERCENTAGE

	Season (mi	inimum 25 made)	
	1.000	Austin Grebe (33 of 33)	2014
	1.000	Nick Sloan (41 of 41)	2012
	1.000	Joe Buckley (44 of 44)	2009
	1.000	Todd Solomon (29 of 29)	1985
	1.000	Tom Vanderhorst (27 of 27)	1998
	1.000	Bob Tata (26 of 26)	1977
ı			

Career (mir	nimum 40 att.)	
.987	Joe Buckley (75 of 76)	2009-10
.982	Tim Shubzda (54 of 55)	1996-99
.975	Frank Schenk (39 of 40)	1987-90
.972	Joey Bullen (105 of 108)	2005-08
.972	Bob Tata (71 of 73)	1976-78
	.987 .982 .975 .972	.982 Tim Shubzda (54 of 55) .975 Frank Schenk (39 of 40) .972 Joey Bullen (105 of 108)

POINTS BY KICKING (PATs and FGs)

Season		
97	BIJAN NICHOLS (12 FGS, 61 PATS)	2019
95	Matt Harmon (19 FGs, 38 PATs)	2008
94	Austin Grebe (12 FGs, 58 PATs)	2015
89	Bennett Moehring (8 FGs, 65 PATs)	2016
88	Tim Shubzda (17 FGs, 37 PATs)	1999

ı	Career		
ı	222	Bennett Moehring (27 FGs. 141 PATs)	2016-18
ı	192	Steve Fehr (42 FGs, 66 PATs)	1979-81
ı	190	Matt Harmon (33 FGs, 91 PATs)	2005-08
ı	184	Nick Sloan (24 FGs, 112 PATs)	2012-15
ı	177	Tom Vanderhorst (28 FGs, 93 PATs)	1995-98



INDIVIDUAL RECORDS

PUNT	S	
Game	_	
14	Bob Cameron (501 yds.) vs. Notre Dame	1951
Season		
84	Tom Moore (3,191 yds.)	1970
75	Bob Cameron (2,721 yds.)	1951
74	John Stufflebeem (3,002 yds.)	1974
Career		
230	Brian Schrum (9,034 yds.)	1992-95
221	Tom Moore (8,627 yds.)	1969-71
DUNT	ING AVERAGE	
	ING AVERAGE nimum 5 punts)	
51.0	Owen White (5 punts for 255 yds.) vs. Tulane	2018
50.3	Tray Calisch (6 punts for 302 yds.) vs. Army	1999
50.2	Joe Ince (5 punts for 251 yds.) vs. Pittsburgh	1963
Concon /m	ninimum 30 punts)	
44.8	John Skaggs (48 punts for 2,151 yds.)	2001
44.2	Pablo Beltran (38 punts for 1,678 yds.)	2014
43.8	Bill Busik (41 punts for 1,797 yds.)	1941
43.6	Pablo Beltran (44 punts for 1,919 yds.)	2012
43.1	Kyle Delahooke (54 punts for 2,327 yds.)	2009
Career (mi	inimum 50 punts)	
42.5	John Skaggs (130 punts for 5,538 yds.)	2000-03
42.0	Alex Barta (63 punts for 2,646 yards)	2015-16
41.6	Owen White (134 punts for 5,577 yds.)	2017-19
41.6	Pablo Beltran (119 punts for 4,857 yds.)	2011-14
41.2	Kyle Delahooke (137 punts for 5,649 yds.)	2008-10
40.7	Tray Calisch (108 punts for 4.397 vds.)	1997-99

★ INTERCEPTIONS ★

INTERCEPTIONS

4	Mark Schickner vs. Army	1970
4	John Weaver vs. Columbia	1952
Season		
8	Sean Andrews	1995
8	John Sturges	1977
Career		
13	John Sturges	1974-77
12	Rick Bayer	1965-67
12	John Weaver	1952-54
11	Charlie Robinson	1971-73
10	Sean Andrews	1995-97
10	Gene Ford	1995-9. 1973-75
10	Gene Ford CEPTION YARDS	1973-7
10 INTER Game 115	Gene Ford	1973-75
10 INTER Game 115 Season	Gene Ford CEPTION YARDS John Weaver (4 returns) vs. Columbia	1973-75 1952
10 INTER Game 115 Season 165	Gene Ford CEPTION YARDS John Weaver (4 returns) vs. Columbia John Weaver (7 returns)	1973-75 1952 1952
10 INTER Game 115 Season 165 145	Gene Ford CEPTION YARDS John Weaver (4 returns) vs. Columbia John Weaver (7 returns) Steve Brady (5 returns)	1973-75 1952 1952 1983
10 INTER Game 115 Season 165	Gene Ford CEPTION YARDS John Weaver (4 returns) vs. Columbia John Weaver (7 returns)	1973-75 1952 1952
10 INTER Game 115 Season 165 145 134	Gene Ford CEPTION YARDS John Weaver (4 returns) vs. Columbia John Weaver (7 returns) Steve Brady (5 returns) Daniel Gonzales (3 returns)	1973-75 1952 1952 1983 2014
10 INTER Game 115 Season 165 145 134 109	Gene Ford CEPTION YARDS John Weaver (4 returns) vs. Columbia John Weaver (7 returns) Steve Brady (5 returns) Daniel Gonzales (3 returns)	1973-75 1952 1952 1983 2014

INTERCEPTION YARDS PER RETURN

Season (m	inimum 3 returns)	
44.7	Daniel Gonzales (134 yds. on 3 returns)	2014
36.3	Nick Markoff (109 yds. on 3 returns)	1961
32.0	Gerald Wilson (96 yds. on 3 returns)	1997
30.3	Rashawn King (91 yds. on 3 returns)	2008
30.3	John Hopkins (91 yds. on 3 returns)	1953
Career (min	nimum 5 returns)	
22.2	Clyde Scott (111 yds. on 5 returns)	1944-45
20.9	Steve Brady (167 yds. on 8 returns)	1982-85

INTERCEPTION RETURNS FOR TOUCHDOWNS Season			
Rashad Smith	1996		
Ted Kukowski	1950		
Rashad Smith	1994-97		
Rick Bayer	1965-67		
Ted Kukowski	1949-50		
	Rashad Smith Ted Kukowski Rashad Smith Rick Bayer		

★ PUNT RETURNS ★

PUNT RETURNS

Game		
7	Phil McConkey (58 yds.) vs. Connecticut	1976
Season		
35	Billy Hubbard (259 yds.)	1999
32	Napoleon McCallum (379 yds.)	1982
30	Billy Hubbard (156 yds.)	2000
Career		
80	Phil McConkey (736 yds.)	1975-78
73	Napoleon McCallum (858 yds.)	1981-85
70	Jason Tomlinson (513 vds.)	2003-06

PUNT RETURN YARDS

Game		
117	Terry Murray (6 returns) vs. Syracuse	1967
Season		
379	Napoleon McCallum (32 returns)	1982
280	Bill Busik (26 returns)	1940
Career		
858	Napoleon McCallum (32 returns)	1981-85
736	Phil McConkey (80 returns)	1975-78

PUNT RETURN YARDS PER ATTEMPT

Game (min	imum 3 returns)	
27.0	Bob Craig (3 returns for 81 yds.) vs. Dartmouth	1954
27.0	Frank Brady (4 returns for 108 yds.) vs. Maryland	1951
Season (m	inimum 10 returns)	
16.8	Bob Craig (10 returns for 168 yds.)	1953
15.2	Terry Murray (11 returns for 167 yds.)	1967
Career (min	nimum 20 returns)	
13.23	Hal Hamberg (31 returns for 410 yds.)	1942-44
13.17	Pete Williams (35 returns for 461 yds.)	1945-48
	•	

PUNT RETURNS FOR TOUCHDOWN

Season		
No player w	ith more than one	
Last:	David Wright	2009





INDIVIDUAL RECORDS

★ KICKOFF RETURNS ★

KICKOFF RETURNS

Game		
7	John Vereen (118 yds.) vs. West Virginia	1998
7	Michael Jefferson (147 yds.) vs. Virginia	1994
7	Bob Elflein (155 yds.) vs. Penn State	1970
7	Dan Pike (118 yds.) vs. Pittsburgh	1969
Season		
40	Reggie Campbell (1,098 yds.)	2007
38	Michael Jefferson (820 yds.)	1994
34	Tony Lane (898 yds.)	2001
34	Billy James (715 yds.)	1993
33	Gee Gee Greene (607 yds.)	2009
33	Michael Jefferson (723 yds.)	1992
Career		
104	Marcus Thomas (2,338 yds.)	2010-13
80	Reggie Campbell (1,905 yds.)	2004-07
73	Michael Jefferson (1,569 yds.)	1991-94
60	Napoleon McCallum (1,339 yds.)	1981-85
56	Tony Lane (1,382 yds.)	2000-03

KICKOFF RETURN YARDS

Game		
205	Tony Lane (5 returns) vs. Temple	2001
Season		
1,098	Reggie Campbell (40 returns)	2007
898	Tony Lane (34 returns)	2001
820	Michael Jefferson (38 returns)	1994
760	Bob Elflein (32 returns)	1970
728	Marcus Thomas (33 returns)	2011
Career		
2,338	Marcus Thomas (104 returns)	2010-13
1,905	Reggie Campbell (80 returns)	2004-07
1,569	Michael Jefferson (73 returns)	1991-94
1,382	Tony Lane (56 returns)	2000-02
1,353	Dishan Romine (52 returns)	2015-16

KICKOFF RETURN YARDS PER ATTEMPT Game (minimum 2 returns)

41.3	Dishan Romine vs. Tulsa	2015
Season mi	inimum 5 returns)	
32.8	Bob Jenkins	1944
31.2	Gee Gee Greene	2012
*29.4	Pat McGrew	1997
27.6	Alexander Teich	2009
27.5	Reggie Campbell	2007
*Third in th	e country	

	29.0	Eric Wallace	1982-84
	27.5	Pat McGrew	1994-97
_	27.3	Dishan Romine	2014-16
	25.6	Karlos Whittaker	2005
	25.1	Joe Bellino	1958-60

MICKORE DETUDNIC FOR TOUCHDOWN

KICKUFF RETURNS FUR TUUCHUUWN					
Season	Season				
2	Reggie Campbell	2007			
Career					
2	Reggie Campbell	2004-07			
2	Eric Wallace	1982-84			

*

★ ALL-PURPOSE ★

ALL-PURPOSE YARDS (yardage from rushing, receiving and all returns)

348	Shun White vs. Towson	2008
	~ 348 rush	
332	Napoleon McCallum vs. Princeton	1983
	~ 229 rush, 37 rec., 45 PR, 21 KR	
331	Eddie Meyers vs. Syracuse	1981
	~ 298 rush, 33 rec.	
323	Napoleon McCallum vs. South Carolina	1985
	~ 138 rush, 97 rec., 3 PR, 85 KR	
305	Gee Gee Greene vs. Arizona State	2012
	~ 112 rush, 6 rec., 187 KR	
Season		
2,385	Napoleon McCallum	1983
	~ 1,587 rush, 166 rec., 272 PR, 360 KR	
2,330	Napoleon McCallum	1985
	~ 1,327 rush, 358 rec., 157 PR, 488 KR	
2,019	Reggie Campbell	2007
	~ 542 rush, 242 rec., 1,098 KR, 157 PR	
2,017	Malcolm Perry	2019
	~ 2,017 rush	
1,803	Malcolm Perry	2017
	~ 1182 rush, 303 rec., 318 KR	
Career		
7,172	Napoleon McCallum	1981-85
	~ 4,179 rush, 796 rec., 858 PR, 1,339 KR	
5,320	Malcolm Perry	2016-19
	~ 4,359 rush, 470 rec., 491 KR	
4,737	Reggie Campbell	2004-07
	~ 1,790 rush, 830 rec., 1905 KR, 212 PR	
4,606	Keenan Reynolds	2012-15
	~ 4,559 rush, 47 rec.	
3.757	Gee Gee Greene	2009-12
3,737		

	URPOSE PLAYS	
Game 47	Napoleon McCallum	1983
	~ 39 carries, 4 rec., 1 PR, 3 KR vs. Syracuse	
45	Eddie Meyers	1981
	~ 42 carries, 3 rec. vs. Syracuse	
44	Chris McCoy	1996
	~ 44 carries vs. Tulane	
44	Eddie Meyers	1981
	~ 43 carries, 1 rec. vs. Boston College	
42	Ricky Dobbs	2008
	~ 42 carries vs. SMU	
Season		
393	Napoleon McCallum	1983
	~ 331 carries, 24 rec., 21 PR, 17 KR	
369	Napoleon McCallum	1985
	~ 287 carries, 44 rec., 18 PR, 20 KR	
315	Ricky Dobbs	2009
	~ 315 carries	
301	Joe Gattuso Jr.	1977
	~ 266 carries, 22 rec., 13 KR	
300	Keenan Reynolds	2013
000	~ 300 carries	2010



Career (min. 10)

INDIVIDUAL RECORDS / TEAM RECORDS

Career		
1,137	Napoleon McCallum	1981-85
	~ 908 carries, 96 rec., 73 PR, 60 KR	
978	Keenan Reynolds	2012-15
	~ 978 carries	
700	Chris McCoy	1995-97
	~ 699 carries, 1 rec.	
687	Ricky Dobbs	2008-10
	~ 687 carries	
656	Malcolm Perry	2016-19
	~ 614 carries, 22 rec., 20 KR	

★ DEFENSE ★

TACKLES

169	Andy Ponseigo	1982
154	Vince McBeth	1986
152	Andy Ponseigo	1981
148	Mike Kronzer	1980
146	Javier Zuluaga	1992
Career		
500	Andy Ponseigo	1980-83
384	Gervy Alota	1994-97
384 354	Gervy Alota Josh Smith	1994-97 2002-04
354	Josh Smith	2002-04

SAUKS		
Season		
10	Tyler Tidwell	2005
9	Eric Rutherford	1984
8	Jacob Springer	2019
8	David Mahoney	2005
8	Shaka Martin	1999
8	Andy Person	1995
Career		
22	Andy Person	1992-95
21	David Mahoney	2003-06
16	Jabaree Tuani	2008-11
16	Tyler Tidwell	2004-06
14	John Chan	2004-06

TACKLES FOR A LOSS Chet Moeller

20 Eric Rutherford

20	Life Rutheriola	1704
19	Tyler Tidwell	2005
18	Charlie Thornton	1979
16	Jacob Springer	2019
16	David Mahoney	2005
16	Paul Soares	1982
16	Tim Jordan	1981
16	Tim Jordan	1980
Career		
44	Andy Person	1992-95
43	Jabaree Tuani	2008-11
42	David Mahoney	2003-06
38	Eric Rutherford	1982-84
37	Charlie Thornton	1977-79

★ SINGLE-GAME OFFENSE ★

RUSHING

Attempts	93 vs. Toledo (419 yds.)	2013
Yards Per Rush	10.3 vs. SMU (48 att. for 496 yds.)	2016
Touchdowns	19 vs. Ursinus	1918
~ Modern Record	10 vs. Princeton	1953

PASSING

Attempts	55 vs. Virginia (completed 25)	1994
Completions	37 vs. Syracuse (attempted 54)	1985
Comp. Pct. (min. 15 att.)	.882 vs. Duke (15-of-17)	1982
Yards	406 vs. Wake Forest (36-of-54)	1991
Had Intercepted	6 vs. Notre Dame	1982
	6 vs. Pennsylvania	1940
Touchdowns	5 vs. Columbia	1955

TOTAL OFFENSE

Attempts	106 vs. Toledo (514 yds.)	2013
Total Yards	724 vs. Tulane (99 att.)	2000
Average Per Attempt	11.1 vs. Central Michigan (58 plays, 644 vds.)	2003

SCORING

Points	127 vs. Ursinus	1918
~ Modern Record	76 vs. East Carolina	2010
Touchdowns	19 vs. Ursinus	1918
~ Modern Record	10 vs. SMU	2016
	10 vs. East Carolina	2010
	10 vs. North Texas	2007
	10 vs. Princeton	1953
Extra Points	13 vs. Ursinus	1918
~ Modern Record:	10 vs. East Carolina	2010
2-point Conversions	4 vs. Pennsylvania	1958
2-point Attempts	7 vs. Pennsylvania	1958
Field Goals	4 vs. Air Force (of 4)	2008
	4 vs. Army (of 4)	1999
	4 vs. Boston College (of 4)	1981
	4 vs. Army (of 5)	1980
	4 vs. Georgia Tech (of 4)	1980
	4 vs. Boston College (of 4)	1978
Field Goal Attempts	6 vs. Delaware (made 3)	1996

PUNT RETURNS

Punt Returns	9 vs. Connecticut (68 yards)	1976
	9 vs. Syracuse (122 yards)	1967
	9 vs. Columbia (203 yards)	1943
Yardage	203 vs. Columbia (9 returns)	1943
Yards Per Return (min. 3)	30.0 vs. SMU (4-for-120)	1960

KICKOFF RETURNS

Returns	9 vs. Arizona State (251 yards)	2012
	9 vs. Southern Miss (193 yards)	2011
	9 vs. Notre Dame (174 yards)	2011
	9 vs. Tulane (155 yards)	2000
	9 vs. Pittsburgh (153 yards)	1988
	9 vs. Penn State (198 yards)	1971
	9 vs. Penn State (183 yards)	1970
	9 vs. Notre Dame (144 yards)	1970
	9 vs. Washington (161 yards)	1970
Return Yardage	251 vs. Arizona State (9 returns)	2012
Yards Per Attempt (min. 3)	40.0 vs. Army (3 for 120)	1983

Punting

Punts	16 vs. Army	1937
Average (min. 5)	51.0 vs. Tulane (5 for 255)	2018
	50.2 vs. Pittsburgh (5 for 251)	1963
	50.2 vs. Notre Dame (5 for 251)	1957





1974

1984

TEAM RECORDS

FIRST	W	NS
First Downs		

First Downs	36 vs. Tulane	2000
By Rushing	30 vs. Toledo	2013
By Passing	18 vs. Wake Forest	1991
	18 vs. Syracuse	1985
	18 vs. Pittsburgh	1984
By Penalty	5 vs. Syracuse	1972

LONGEST DRIVE

Plays	*26 vs. New Mexico	2004
Yards	*99	several times
Time	*14:26 vs. New Mexico	2004
*NCAA Record		

Penalties

Penalties	14 vs. Kent State	1997
	14 vs. Stanford	1954
Yards	171 vs. Stanford	1954

Fumbles

i ullibica		
Fumbles	9 vs. Lehigh	1987
	9 vs. Villanova	1946
Lost	7 vs. Pennsylvania	1945

★ SEASON OFFENSE ★

Rushing

Attempts	822 (4,568 yards)	2017
Attempts Per Game	63.2 (822 in 13 games)	2017
Yards	4,687 yards (773 attempts)	2019
Yards Per Attempt	6.1 (773 for 4,687)	2019
Yards Per Game	360.5 (4,687 yards in 13 games)	2019
Touchdowns	61	2016

Passing

Attempts	429 (completed 265)	1993
Attempts Per Game	39.0 (429 attempts in 11 games)	1993
Completions	265 (265-of-429)	1993
Completions Per Game	24.1 (265 completions in 11 games)	1993
Completion Percentage	.651 (121-of-186)	1963
Passes Had Intercepted	26	1948
Fewest Passes Had Int.	2	2015
Lowest Int. Percentage	.016 (2-of-122)	2000
Yards	2,753 (248-of-429)	1993
Yards Per Game	250.3 (2,753 in 11 games)	1993
Average Yds. Per Attempt	11.4 (158 att. for 1,794) (minimum 125 attempts)	2016
Touchdowns Passing	16	1984

TOTAL OFFENSE

Total Attempts	940 (5,773 yards)	2007
Total Attempts Per Game	78.0 (702 attempts in 9 games)	1949
Total Offense Yards	6,136 yards (900 attempts)	2016
Total Yards Per Game	455.8 (5,925 yards in 13 games)	2019
Yards Per Attempts	6.8 (6,136 yds. on 900 attempts)	2016
	6.8 (5,925 yds. on 877 attempts)	2019

*

SCORING

B 1 1	F04	004/
Points	531	2016
Points Per Game	55.3 (442 points in 8 games)	1917
Touchdowns	73	2016
Touchdowns Per Game	5.2 (73 touchdowns in 14 game	es) 2016
Extra Points	65	2016
Extra Point Percentage	100.0 (53-of-53)	2014
-	100.0 (49-of-49)	2009
	100.0 (41-of-41)	2012
	100.0 (29-of-29)	1985
	100.0 (27-of-27)	1998
	100.0 (26-of-26)	1975
	100.0 (26-of-26)	1977
	100.0 (26-of-26)	1990
Two-Pt. Conversion Att.	28	1958
Two-Pt. Conversions	13	1958
Field Goals	19 (of 22)	2008
Field Goals Attempted	27 (17 made)	2007
Safeties	2	2002. 1967. 1964. 1945. 1944

Punt Returns

Returns	55 (576 yards)	1940
Yardage	671 (43 returns)	1943
Yards Per Game	74.6 (671 yards in 9 games)	1943
Yards Per Attempt	15.8 (23 attempts for 364 yards)	1959
Returns for Touchdowns	2	1999, 1959, 1957, 1951

Kickoff Returns

ı	Returns	71 (1,795 yards)	2007
ı	Yardage	1,795 (71 returns)	2007
ı	Yards Per Game	138.1 (1,795 yards in 13 games)	2007
ı	Yards Per Attempt	28.7 (14 attempts for 402 yards)	1943
ı	Returns For Touchdowns	2	2007

Punting

Punts	96	1969
Fewest Punts	24	2007
Punting Average	43.6 (44 punts for 1,919 yards)	2012
Most Punts Had Blocked	4	1950, 1939

First Downs

First Downs	309	2013
Per Game	23.8 (309 first downs in 13 games)	2013
By Rushing	243	2007
By Passing	124	1993
By Penalty	21	1984

Penalties

Penaities	81 (595 yards)	2000
Fewest Penalties	28 (240 yards)	2011
Penalty Yards	676 (54 penalties)	1963
Fewest Penalty Yards	240 (28 penalties in 12 games)	2011
	240 (33 penalties in nine games)	1942
Fewest Penalty Yards per Game	20.0 (28 for 240 yards in 12 games)	2011

Fumbles

Fumbles	44 (15 lost)	1946
Fewest Fumbles	14 (9 lost)	1961
Fumbles Lost	25 (of 38)	2002
Fewest Fumbles Lost	5	1938



★ SINGLE-GAME DEFENSE ★

Rushing De	fense
------------	-------

Fewest Rushing Attempts	11 by SMU, 2008
Fewest Rushing Yards Allowed	-80 by Columbia, 1943
Fewest Rushing Yards Per Attempt	-3.1 (26-for(-80), Columbia,1943

Pass Defense

Fewest Pass Attempts Allowed	0 vs.North Carolina, 1957
Fewest Pass Completions	0 last vs. North Carolina, 1957
Fewest Passing Yards	0 last vs. North Carolina, 1957
Lowest Percentage Comp. (min. 10 att.)	.000 (0-for-11), William & Mary, 1957
	.000 (0-for-11), William & Mary, 1938
Most Sacks	7 vs. Temple, 2006

Pass Interceptions

Interceptions	7 vs. Duke (107 yards), 1954
Interception Yards	123 vs. Lehigh (5 returns), 1986

Total Defense

i otal Delelise	
Fewest Total Offense Attempts	33 hv Penn State 10///

33 by Cornell, 1944

Fewest Total Offense Yards	16 by Pennsylvania, 1954
Fewest Total Offense Yards Per Attempt	0.04 (39 for 16) by Pennsylvania, 1954

First Downs

Fewest Total 0 by William & Mary, 1940

Punting

Most Times Opponent Forced to Punt	16 vs. Army, 1937
Lowest Punting Average (min. 5)	24.5 (6 for 147) by Penn State, 1968

★ SEASON DEFENSE ★

Rushing Defense

Fewest Rushing Attempts Allowed	249 (443 yards), 1940
Fewest Rushing Attempts Per Game	27.7 (249 in 9 games), 1940
Fewest Rushing Yards Allowed	443 (249 attempts), 1940
Fewest Rushing Yards Per Game	49.2 (443 in 9 games), 1940
Fewest Rushing Yards Allowed Per Attempt	1.7 (484 yards in 282 attempts), 1944
Fewest Rushing Touchdowns Allowed	0, 1910
Modern Record	2, 1940

Pass Defense

Fewest Pass Attempts Allowed	94, 1940
Fewest Pass Attempts Allowed Per Game	10.4 (94 in 9 games), 1940
Fewest Pass Completions Allowed	35, 1940
Fewest Pass Completions Allowed Per Game	3.89 (35 in 9 games), 1940
	3.90 (39 in 10 games), 1957
Lowest Completion Percentage	.292 (42 of 144), 1945
Fewest Passing Yards Allowed	387, 1955
Fewest Passing Yards Allowed Per Game	43.0 (387 in 9 games), 1955
Fewest Touchdowns Allowed by Passing	1; 1957, 1955, 1941
Most Interceptions	26, 1945
Highest Percentage Had Intercepted	.181 (26 of 144), 1945

Total Defense

Fewest Total Offense Attempts Allowed	343 (864 yards), 1940
Fewest Total Offense Att. Allowed Per Game	38.1 (343 in 9 games),1940
Fewest Total Offense Yards Allowed	864 (343 attempts), 1940
Fewest Total Offense Yards Allowed Per Game	96.0 (864 in 9 games), 1940
Fewest Total Offense Yards Allowed Per Attempt	2.5 (343 in 864), 1940

*

Scoring

Fewest Touchdowns Allowed	0 (9 games), 1910
~ Modern Record	5 (9 games), 1941
Fewest Extra Points Allowed	0 (9 games), 1910
~ Modern Record	2 (9 games), 1941
Fewest Points Allowed	0 (9 games), 1910
~ Modern Record	34 (9 games), 1941

Punt Returns

Fewest Allowed	11, 2013
	11, 2015
Fewest Yards Allowed	34, 1981
Fewest Yards Allowed Per Attempt	1.9 (18 for 34), 1981

Punting

Most Opponent Punts	105, 1940
Lowest Opponent Punting Average	32.7 (55 for 1,798), 1956
Most Opponent Punts Blocked	6, 1945

First Downs

Fewest Allowed	36, 1940
Fewest Allowed by Rushing	18, 1940
Fewest Allowed by Passing	15, 1945

Penalties

Most Against Opponents	87, 1992
Most Yards Opponents Penalized	779, 1982
Most Yards Opponents Penalized Per Game	70.8 (779 in 11) 1982

Fumbles

Tallialoo	
Most by Opponents	42, 1956
Most Lost by Opponents	25, 1962





14 8 6

4.6

4.8

49

ALL-TIME LEADERS

RU	SHING				
Care	er (based on net yards)	Carries	Yds.	Avg.	TD
1.	Keenan Reynolds, 2012-15	*978	*4,559	4.7	*88
2.	Malcolm Perry, 2016-19	614	4,359	7.1	40
3.	Napoleon McCallum, 1981-85	908	4,179	4.6	31
4. 5.	Chris McCoy, 1995-97	699	3,401	4.9	43
5.	Eddie Meyers, 1978-81	589	2,935	5.0	16
6.	Kyle Eckel, 2002-04	615	2,906	4.7	25
7.	Ricky Dobbs, 2008-10	687	2,665	3.9	49
8.	Cleveland Cooper, 1972-74	579	2,582	4.5	17
9.	Shun White, 2005-08	261	2,311	*8.9	20
10.	Chris Swain, 2012-15	437	2,290	5.2	17
Seas	on Carries	Yds.	Avg.	TD	
1.	Malcolm Perry, 2019	295	*2,017	6.8	21
2. 3.	Napoleon McCallum, 1983	*331	1,587	4.8	10
3.	Zach Abey, 2017	293	1,413	4.8	19
4.	Keenan Reynolds, 2015	265	1,373	5.2	24
5.	Chris McCoy, 1997	246	1,370	5.6	20

Gam	e (opponent, year)	Carries	Yds.
1.	Shun White (Towson, 2008)	19	*308
2.	Malcolm Perry (Army, 2019)	29	304
3.	Eddie Meyers (Syracuse, 1981)	*42	298
4.	Malcolm Perry (SMU, 2017)	33	282
5.	Eddie Meyers (Army, 1979)	*42	278
6.	Keenan Reynolds (Georgia Southern, 2014)	30	277
7.	Sneed Schmidt (Columbia, 1935)	11	277
8.	Chris McCoy (SMU, 1995)	26	273
9.	Chris McCoy (Kent State, 1997)	27	268
10.	Keenan Reynolds (San Jose State, 2014)	39	251

287

277

266

1,327

1,318

PASSING

Keenan Reynolds, 2013

Eddie Meyers, 1981
Joe Gattuso Jr., 1977

10. Kyle Eckel, 2003

Napoleon McCallum, 1985

Care	er (based on yards)	Α	C	Int.	Pct.	Yds.	TD
1.	Jim Kubiak, 1991-94	*969	*558	*47	.576	*6,008	23
2.	Bill Byrne, 1984-86	711	381	32	.536	4,582	29
3.	Keenan Reynolds, 2012-15	462	242	8	.524	4,001	*31
4.	Mike McNallen, 1968-70	818	349	42	.427	3,996	13
5.	Bob Leszczynski, 1976-78	542	271	32	.500	3,945	26
6.	John Cartwright, 1965-67	601	307	36	.511	3,626	25
7.	Roger Staubach, 1962-64	463	292	19	*.631	3,571	18
8.	Alton Grizzard, 1987-90	529	247	23	.467	3,492	20
9.	Ricky Dobbs, 2008-10	271	147	10	.542	2,770	20
10.	Allen Glenny, 1971-73	428	213	29	.498	2,644	16

Seas	on (baded on yards)	Α	С	Int.	Pct.	Yds	TD	Rtg.
1.	Jim Kubiak, 1993	*401	*248	*30	*.618	*2,628	11	117.46
2.	Jim Kubiak, 1994	399	211	17	.529	2,388	10	102.90
3.	Bill Byrne, 1985	269	151	11	.561	1,694	8	110.66
4.	John Cartwright, 1967	241	129	9	.535	1,537	9	111.95
5.	Ricky Dobbs, 2010	150	82	6	.547	1,527	*13	*60.78
6.	Bill Byrne, 1986	229	121	12	.528	1,463	10	110.43
7.	Alton Grizzard, 1990	240	121	14	.504	1,438	12	105.60
8.	Will Worth, 2016	117	72	3	.615	1,397	8	*179.27
9.	Ricky Williamson, 1983	249	123	11	.494	1,394	8	98.18
10.	Mike McNallen, 1968	280	124	19	.443	1,342	6	78.05

Gam	e (based on completions)	Α	С	Int.	Yds.	TD
1.	Bill Byrne (Syracuse, 1985)	52	*37	2	399	2
2.	Jim Kubiak (Wake Forest, 1991)	54	36	3	*406	2
3.	Jim Kubiak (Louisville, 1993)	51	31	2	300	0
4.	Jim Kubiak (Bowling Green, 1993)	34	28	1	317	2
	Jim Kubiak (Air Force, 1994)	42	28	0	251	1
6.	Jim Kubiak (SMU, 1993)	48	26	1	224	1
	Bob Misch (South Carolina, 1985)	44	26	1	307	1
8.	Jim Kubiak (Tulane, 1993)	38	25	3	274	2
	Jim Kubiak (Virginia, 1994)	*55	25	2	298	0
	Roger Staubach (Maryland, 1964)	39	25	2	231	3

*

Game (based on yardage)	Α	С	Int.	Yds.	TD
Jim Kubiak (Wake Forest, 1991)	54	36	3	*406	2
Bill Byrne (Syracuse, 1985)	52	*37	2	399	2
3. Jim Kubiak (Army, 1994)	34	24	3	361	2
4. Bill Byrne (Pittsburgh, 1984)	48	22	4	340	2
5. Jim Kubiak (Bowling Green, 1993)	34	28	1	317	2
6. Keenan Reynolds (Houston, 2015)	16	13	1	312	1
7. Bob Misch (South Carolina, 1985)	44	26	1	307	1
8. Jim Kubiak (Air Force, 1993)	31	22	0	304	1
9. Brian Broadwater (Tulane, 2000)	34	20	2	302	2
10. Jim Kubiak (Louisville, 1993)	51	31	2	300	0

PASS RECEIVING

Care	er (based on receptions)	No.	Yds.	TD
1.	Rob Taylor, 1965-67	*129	*1,736	*13
2.	Bert Calland, 1971-73	108	1,237	6
3.	Kevin Hickman, 1991-94	107	1,178	6
4.	Damon Dixon, 1991-94	102	1,176	5
5.	Napoleon McCallum, 1981-85	96	796	2
6.	Jason Van Matre, 1990-93	93	630	1
7.	Jamir Tillman, 2013-16	91	1,626	10
8.	Mark Stevens, 1982-84	88	1,156	4
9.	Larry Van Loan, 1971-73	83	1,259	7
10.	Chris Weiler, 1981-84	79	1,029	8
	-			

Seas	son	No.	Yds.	TD
1.	Rob Taylor, 1967	*61	*818	*6
	Bert Calland, 1972	*61	650	2
3.	Jason Van Matre, 1993	59	393	1
4.	Rob Taylor, 1966	55	727	4
5.	Damon Dixon, 1993	51	620	3
	Damon Dixon, 1994	51	556	2

INTERCEPTIONS

Career (No.)	No.	Yds.
1. John Sturges, 1974-77	*13	114
2. John Weaver, 1952-54	12	*225
Rick Bayer, 1965-67	12	191
4. Charlie Robinson, 1971-73	11	35
5. Sean Andrews, 1995-97	10	59
Gene Ford, 1973-75	10	129

Seas	son (No.)	No.	Yds.
1.	Sean Andrews, 1995	*8	30
	John Sturges, 1977	*8	88
3.	John Weaver, 1952	7	*165
	Mike Galpin, 1976	7	87
5.	Gene Ford, 1975	6	85
	13 with five interceptions in one season		

PUNT RETURNS

Care	er (based on average)	No.	Yds.	Avg.
1.	Hal Hamberg, 1942-44	31	410	*13.23
2.	Pete Williams, 1945-48	35	461	13.17
3.	Napoleon McCallum, 1981-85	73	*858	11.80
4.	Jerry Dawson, 1987-90	18	197	10.90
5.	Bill Busik, 1940-41	42	411	9.80
6.	Phil McConkey, 1975-78	*80	736	9.20

Seas	on (based on average)	No.	Yds.	Avg.
1.	Bob Craig, 1953	10	168	*16.8
2.	Terry Murray, 1967	11	167	15.2
3.	Phil McConkey, 1977	19	257	13.5
4.	Duncan Ingraham, 1965	10	131	13.1
5.	Napoleon McCallum, 1983	21	272	13.0



ALL-TIME LEADERS

KICKOFF RETURNS

Care	er (based on average)	No.	Yds.	Avg.
1.	Eric Wallace, 1982-84	22	638	*29.0
2.	Pat McGrew, 1994-97	19	523	27.5
3.	Dishan Romine, 2015-16	24	655	27.3
4.	Tony Lane, 2001-2003	34	898	26.4
5.	Karlos Whittaker, 2005	21	537	25.6

Seas	on (based on average)	No.	Yds.	Avg.
1.	Bob Jenkins, 1944	5	164	*32.8
2.	Gee Gee Greene, 2012	6	187	31.2
3.	Eric Wallace, 1984	9	268	29.7
4.	Pat McGrew, 1997	15	541	29.4
5.	Eric Wallace, 1983	13	370	28.5

PUNTING

Care	eer (based on average per punt / minimum 50 punts)	No.	Yds.	Avg.
1.	John Skaggs, 2000-03	130	4,538	*42.5
2.	Alex Barta, 2014-16	63	2646	42.0
3.	Pablo Beltran, 2011-14	*157	*6,535	41.6
	Oweb White, 2017-19	134	5,577	41.6
5.	Kyle Delahooke, 2008-10	137	5,649	41.2
Seas	son (based on average)	No.	Yds.	Avg.
1	John Skagge 2001	40	2 151	* / / / 0

Seas	son (based on average)	No.	Yds.	Avg.
1.	John Skaggs, 2001	48	2,151	*44.8
2.	Pablo Beltran, 2014	38	1,678	44.2
3.	Bill Busik, 1941	41	1,797	43.8
4.	Pablo Beltran, 2012	44	1,919	43.6
5.	Kyle Delahooke, 2009	*54	*2,327	43.1

TOTAL OFFENSE

Care	er (based on average)	Plays	Yds.	Avg.
1.	Shun White, 2005-08	261	2,311	*8.9
2.	Malcolm Perry	727	5,670	8.1
3.	Gee Gee Greene, 2009-12	297	2,123	7.1
4.	Will Worth, 2014-16	385	2.605	6.8
5.	Lamar Owens, 2002-05	378	2,274	6.0

Seas	son (based on average)	Plays	Yds.	Avg.
1.	Malcolm Perry, 2017	140	1,187	*8.5
2.	Shun White, 2008	132	1,092	8.3
3.	Malcolm Perry, 2019	*381	*3,101	8.1
4.	Noah Copeland, 2014	130	952	7.3
5.	Gee Gee Greene, 2012	120	877	7.3

FIELD GOALS

Care	eer	FG	Long	-40	40+
1.	Steve Fehr, 1979-81	*42-*59	50	36-43	6-16
2.	Matt Harmon, 2005-08	33-43	49	26-32	7-11
3.	Todd Solomon, 1982-85	30-46	*52	21-28	9-18
	Bob Tata, 1976-78	30-46	48	23-32	7-14
5.	Tom Vanderhorst, 1995-98	28-46	42	26-35	2-11

Seas	60n	FG	Long	-40	40+
1.	Matt Harmon, 2009	*19-*22	49	14-15	5-7
2.	Steve Fehr, 1981	*18-*25	46	14-15	4-10
3.	Tim Shubzda, 1999	17-*25	49	13-15	4-10
	Steve Fehr, 1980	17-23	50	15-17	2-6
5.	Todd Solomon, 1984	15-18	*52	10-11	5-7
	David Hills, 2001	15-16	47	10-11	5-5

SCORING

Care	er	TD	Xpt.	FG	Points
1.	Keenan Reynolds, 2012-15	*88	1	0	*530
2.	Ricky Dobbs, 2008-10	49	1	0	296
3.	Chris McCoy, 1995-97	44	0	0	264
4.	Bill Ingram, 1916-18	34	59	0	263
5.	Malcolm Perry, 2015-19	43	0	0	258

Seas	son	TD	Xpt.	FG	Points
1.	Keenan Reynolds, 2013	31	1	0	*188
2.	Bill Ingram, 1917	21	48	0	174
3.	Ricky Dobbs, 2009	27	0	0	162
4.	Will Worth, 2016	25	0	0	150
5.	Keenan Reynolds, 2015	24	0	0	144

"Navy record. The 88 touchdowns are also an NCAA record for career total touchdowns and career rushing touchdowns. # Consecutive streak extended over two seasons

[%] Indicates points came on two-point conversion

LONGEST PLAYS

RUSHING Player (Opponent, Year)	Yards
1. John Sai (Duke, 1963)	93
Malcolm Perry (SMU, 2017)	9:
Malcolm Perry (Air Force, 2017) Malcolm Perry (Air Force, 2017)	9.
3. Pat McGrew (Kent State, 1997)	9
5. Joe Bellino (Virginia, 1960)	91
PASSING	
Player (Opponent, Year)	Yard
Chris McCoy-Matt Scornavacchi (Tulane, 1995)	8
Craig Candeto-Eric Roberts (Central Michigan, 2003)	8
Ricky Dobbs-Marcus Curry (Ohio State, 2009)	8
Ricky Dobbs-Greg Jones (Arkansas State, 2010)	8!
5. Rob Klemick-Jim Stewart (Miami, Fla., 1961)	8:
INTERCEPTIONS	
Player (Opponent, Year)	Yard
1. John Raster (Army, 1951)	10
2. Gerald Wilson (VMI, 1997)	9
3. Rashawn King (Pitt, 2008)	9
4. Nick Markoff (William & Mary, 1961)	8
Frank Dattilo (Air Force, 1960)	8
Sammy Boothe (William & Mary, 1941)	8
KICKOFF RETURNS	
Player (Opponent, Year)	Yard
1. Reggie Campbell (Army, 2007)	9.
2. Eric Wallace (Air Force, 1984)	9
3. Gee Gee Greene (Arizona State, 2012)	9
Eric Wallace (Army, 1983) 5. Marcus Thomas (East Carolina, 2011)	9!
Dishan Romine (Tulsa, 2015)	91
PUNT RETURNS	
Player (Opponent, Year)	Yard
1. Frank Brady (Maryland, 1951)	100
Dick Pariseau (Boston College, 1959)	81
Mike Lettieri (Georgia Tech, 1968)	7'
4. John Weaver (William & Mary, 1953)	7
FIELD GOALS	
Player (Opponent, Year)	Yard
Jon Teague (Delaware, 2011)	5
1. Jon Teague (Delaware, 2011)	5.
 Jon Teague (Delaware, 2011) Todd Solomon (Princeton, 1984) 	5
 Jon Teague (Delaware, 2011) Todd Solomon (Princeton, 1984) Joey Bullen (Army, 2007) 	5 5 5
 Jon Teague (Delaware, 2011) Todd Solomon (Princeton, 1984) Joey Bullen (Army, 2007) Joe Buckley (Wake Forest, 2009) 	5 5 5 5 5
 Jon Teague (Delaware, 2011) Todd Solomon (Princeton, 1984) Joey Bullen (Army, 2007) Joe Buckley (Wake Forest, 2009) Steve Fehr (Army, 1980) BIJAN NICHOLS (Temple, 2020) 	5 5 5 5 5
Jon Teague (Delaware, 2011) Todd Solomon (Princeton, 1984) Joey Bullen (Army, 2007) Joe Buckley (Wake Forest, 2009) Steve Fehr (Army, 1980) BIJAN NICHOLS (Temple, 2020) PUNTS Player (Opponent, Year)	5: 5: 5: 5: 5: 5:
Jon Teague (Delaware, 2011) Todd Solomon (Princeton, 1984) Joey Bullen (Army, 2007) Joe Buckley (Wake Forest, 2009) Steve Fehr (Army, 1980) BIJAN NICHOLS (Temple, 2020) PUNTS Player (Opponent, Year) Emmett Wood (William & Mary, 1939)	5. 5 5 5 5 5 5 7 Yard:
Jon Teague (Delaware, 2011) Todd Solomon (Princeton, 1984) Joey Bullen (Army, 2007) Joe Buckley (Wake Forest, 2009) Steve Fehr (Army, 1980) BIJAN NICHOLS (Temple, 2020) PUNTS Player (Opponent, Year) Emmett Wood (William & Mary, 1939) Bill Busik (Army, 1941)	5. 5 5 5 5 5 5 Yard: 7
Jon Teague (Delaware, 2011) Todd Solomon (Princeton, 1984) Joey Bullen (Army, 2007) Joe Buckley (Wake Forest, 2009) Steve Fehr (Army, 1980) BIJAN NICHOLS (Temple, 2020) PUNTS Player (Opponent, Year) Emmett Wood (William & Mary, 1939) Bill Busik (Army, 1941) Tom Moore (Boston College, 1970)	5. 5 5 5 5 5 5 Yard: 7
Jon Teague (Delaware, 2011) Todd Solomon (Princeton, 1984) Joey Bullen (Army, 2007) Joe Buckley (Wake Forest, 2009) Steve Fehr (Army, 1980) BIJAN NICHOLS (Temple, 2020) PUNTS Player (Opponent, Year) Emmett Wood (William & Mary, 1939) Bill Busik (Army, 1941) Tom Moore (Boston College, 1970) Dave Church (Penn State, 1966)	5 5 5 5 5 Yard 7 7
Jon Teague (Delaware, 2011) Todd Solomon (Princeton, 1984) Joey Bullen (Army, 2007) Joe Buckley (Wake Forest, 2009) Steve Fehr (Army, 1980) BIJAN NICHOLS (Temple, 2020) PUNTS Player (Opponent, Year) Emmett Wood (William & Mary, 1939) Bill Busik (Army, 1941) Tom Moore (Boston College, 1970)	5. 5 5 5 5 5 Yard : 7, 7,
1. Jon Teague (Delaware, 2011) 2. Todd Solomon (Princeton, 1984) 3. Joey Bullen (Army, 2007) 4. Joe Buckley (Wake Forest, 2009) Steve Fehr (Army, 1980) BIJAN NICHOLS (Temple, 2020) PUNTS Player (Opponent, Year) 1. Emmett Wood (William & Mary, 1939) 2. Bill Busik (Army, 1941) 3. Tom Moore (Boston College, 1970) Dave Church (Penn State, 1966)	5. 5. 5. 5. 5. 5. Yard: 7. 7. 7.
Jon Teague (Delaware, 2011) Todd Solomon (Princeton, 1984) Joey Bullen (Army, 2007) Joe Buckley (Wake Forest, 2009) Steve Fehr (Army, 1980) BIJAN NICHOLS (Temple, 2020) PUNTS Player (Opponent, Year) Emmett Wood (William & Mary, 1939) Bill Busik (Army, 1941) Tom Moore (Boston College, 1970) Dave Church (Penn State, 1966) Dick Guest (Stanford, 1954)	5. 5 5 5 5 5 Yard : 7, 7,

146

YEAR-BY-YEAR STATISTICAL LEADERS

RUS	HING		
Year	Name	Rushes	Yds.
2020	Nelson Smith	128	645
2019 2018	Malcolm Perry Malcolm Perry	295 172	2,017 1,087
2017	Zach Abev	293	1,413
2016	Will Worth	264	1,118
2015	Keenan Reynolds	265	1,373
2014	Keenan Reynolds	250	1,191
2013	Keenan Reynolds	300	1,346
2012	Gee Gee Greene	120	877
2011 2010	Kriss Proctor	211 266	914 967
2009	Ricky Dobbs Ricky Dobbs	315	1,203
2008	Shun White	132	1,092
2007	Eric Kettani	152	880
2006	Adam Ballard	154	792
2005	Lamar Owens	213	880
2004	Kyle Eckel	235	1,147
2003 2002	Kyle Eckel	236	1,249 775
2002	Craig Candeto Brian Madden	<u>177</u> 217	905
2000	Brian Broadwater	151	597
1999	Brian Madden	180	897
1998	Brian Broadwater	162	679
1997	Chris McCoy	246	1,370
1996	Chris McCoy	268	1,228
1995	Chris McCoy	168	803
1994	Monty Williams	74	215
1993 1992	Jason Van Matre Jason Van Matre		428 632
1991	Jason Van Matre	141	544
1990	Jason Pace	136	565
1989	Alton Grizzard	190	626
1988	Alton Grizzard	190	633
1987	Alton Grizzard	152	519
1986	Chuck Smith	190	933
1985 1984	Napoleon McCallum Rich Clouse	287 134	1,327
1983	Napoleon McCallum	331	557 1,587
1982	Napoleon McCallum	165	739
1981	Eddie Meyers	277	1,318
1980	Eddie Meyers	204	957
1979	Eddie Meyers	106	651
1978	Steve Callahan	175	766
1977 1976	Joe Gattuso Jr. Joe Gattuso Jr.	266 142	1,292 591
1975	Bob Jackson	184	849
1974	Cleveland Cooper	166	638
1973	Cleveland Cooper	221	898
1972	Cleveland Cooper	192	1,046
1971	Dan Howard	118	411
1970	Andy Pease	92	399
1969 1968	Dan Pike Dan Pike	117 123	329
1967	Jeri Balsly	159	500 559
1966	Terry Murray	171	663
1965	Terry Murray	117	391
1964	Kip Paskewich	65	363
1963	Pat Donnelly	99	603
1962	Pat Donnelly	102	338
1961	John Sai	95	472
1960 1959	Joe Bellino Joe Bellino	168 99	834 564
1958	Joe Matalavage	40	271
1957	Harry Hurst	112	634
1956	Ned Oldham	90	393
1955	Ned Oldham	86	404
1954	Joe Gattuso Sr.	88	636
1953	Joe Gattuso Sr.	98	412
1952	Fred Franco	163	691
1951 1950	Fred Franco Frank Hauff	103 113	369 443
1949	Dave Bannerman	110	416
1948	Pete Williams	57	269
1947	Bill Hawkins	111	507
1946	Pete Williams	85	353
1945	Clyde Scott	62	334

1944	Bobby Jenkins	111	527
1943	Hillis Hume	87	463
1942	Gordon Studer	57	225
1941	Bill Busik	124	609
1940	Bill Busik	114	466
1939	Louis Mayo	51	221
1938	Emmett Wood	126	550

PASSING

	SING				
Year	Name	Att.	Comp.	Yds.	TD
2020	Dalen Morris	33	65	579	3
2019	Malcolm Perry	86	48	1084	
2018	Garret Lewis	74	33	479	2
2017	Zach Abey	72	31	805	7
2016	Will Worth	117	72	1,397	8
2015 2014	Keenan Reynolds	115	61	1,203	8
	Keenan Reynolds	111 128	52	843	<u>6</u> 8
2013 2012	Keenan Reynolds Keenan Reynolds	108	68	1,057 898	9
2012	Kriss Proctor	52	61 103	787	7
2010	Ricky Dobbs	150	82	1,527	13
2009	Ricky Dobbs	105	56	1,031	6
2009	Kaheaku-Enhada	35	18	305	3
2007	Kaheaku-Enhada Kaheaku-Enhada	98	55	952	8
2006	Kaheaku-Enhada	48	23	384	5
2005	Lamar Owens	122	63	1,299	6
2004	Aaron Polanco	114	61	1,131	8
2003	Craig Candeto	131	64	1,140	7
2002	Craig Candeto	103	51	843	5
2001	Brian Madden	145	62	902	4
2000	Brian Broadwater	137	73	858	3
1999	Brian Broadwater	107	50	806	4
1998	Brian Broadwater	98	47	838	7
1997	Chris McCoy	135	69	1,203	11
1996	Chris McCoy	109	49	759	6
1995	Ben Fay	144	73	869	3
1994	Jim Kubiak	399	211	2,388	10
1993	Jim Kubiak	401	248	2,628	11
1992	Jason Van Matre	151	72	955	6
1991	Jim Kubiak	154	93	957	2
1990	Alton Grizzard	240	121	1,438	12
1989	Alton Grizzard	147	67	1,109	4
1988	Gary McIntosh	81	35	504	2
1987	Alton Grizzard	73	30	490	2
1986	Bill Byrne	229	121	1,463	10
1985	Bill Byrne	269	151	1,694	8
1984	Bill Byrne	213	109	1,425	11
1983	Rick Williamson	249	123	1,394	8
1982	Marco Pagnanelli	169	98	1,133	
1981 1980	Marco Pagnanelli Fred Reitzel	140 163	80 76	1,010 908	
1979	Bob Powers	154	65	983	
1979	Bob Leszczynski	161	77	1,282	9
1977	Bob Leszczynski	223	110	1,509	8
1976	Bob Leszczynski	158	84	1,154	9
1975	Phil Poirier	104	49	729	3
1974	Phil Poirier	143	58	656	2
1973	Al Glenny	207	101	1,295	9
1972	Fred Stuvek	109	54	583	1
1971	Fred Stuvek	186	92	1,125	6
1970	Mike McNallen	234	105	1,342	3
1969	Mike McNallen	304	120	1,312	4
1968	Mike McNallen	280	124	1,342	6
1967	John Cartwright	241	129	1,537	9
1966	John Cartwright	188	96	1,146	10
1965	John Cartwright	172	82	943	6
1964	Roger Staubach	204	119	1,131	4
1963	Roger Staubach	161	107	1,474	7
1962	Roger Staubach	98	67	966	7
1961	Ron Klemick	183	84	1,035	6
1960	Hal Spooner	111	65	805	8
1959	Jim Maxfield	123	55	711	3
1958	Joe Tranchini	118	67	837	10
1957	Tom Forrestal	183	93	1,270	8
1956	Tom Forrestal	106	57	808	5
1955	George Welsh	150	94	1,319	8

1954	George Welsh	95	47	603	8
1953	George Welsh	82	39	489	4
1952	Bob Cameron	76	34	456	3
1951	Bob Zastrow	108	37	486	1
1950	Bob Zastrow	190	80	1,137	3
1949	Bob Zastrow	178	74	1,126	9
1948	Reaves Baysinger	110	45	553	0
1947	Bob Horne	83	45	620	2
1946	Reaves Baysinger	47	15	269	1
1945	Bob Hoernschmeyer	58	27	368	4
1944	C.B. Smith	45	19	NA	NA
1943	Hal Hamberg	90	35	509	8
1942	Hal Hamberg	60	16	238	2
1941	Bill Busik	46	15	244	0
1940	Bill Busik	82	29	394	0
1939	Bob Leonard	52	20	302	0
1938	Lemuel Cooke	122	63	815	0

RECEIVING

Year	Name	Rec.	Yds.	TD
2020	MARK WALKER	13	175	0
2019	MYCHAL COOPER	18	380	2
2018	Taylor Jackson	13	222	1
2017	Tyler Carmona	14	381	4
2016	Jamir Tillman	40	631	2
2015	Jamir Tillman	29	597	5
2014	Jamir Tillman	20	386	3
2013	DeBrandon Sanders	13	223	1
	Casey Bolena	13	164	0
2012	Brandon Turner	22	321	4
2011	Brandon Turner	14	300	3
2010	Greg Jones	33	662	5
2009	Marcus Curry	10	287	3
	Bobby Doyle	10	198	1
2008	Tyree Barnes	20	400	2
2007	Reggie Campbell	13	242	4
2006	Jason Tomlinson	16	195	2
2005	Jason Tomlinson	25	445	1
2004	Jason Tomlinson	16	273	1
2003	Eric Roberts	20	493	5
2002	Eric Roberts	17	429	2
2001	Jeff Gaddy	24	365	2
2000	Brandon Rampani	22	324	1
1999	Matt O'Donnell	22	347	0
1998	Ryan Read	17	433	6
1997	Pat McGrew	18	407	3
1996	Astor Heaven	19	396	2
1995	Cory Schemm	25	327	1
1994	Damon Dixon	51	556	2
1993	Jason Van Matre	59	393	1
1992	Tom Pritchard	30	404	4
1991	Tom Pritchard	35	569	2
1990	Jerry Dawson	46	649	5
1989	Shane Smith	23	356	1
1988	Carl Jordan	29	511	4
1987	Don Hughes	13	261	1
1986	Mike Ray	30	403	2
1985	Napoleon McCallum	44	358	1
1984	Chris Weiler	44	711	6
1983	Mark Stevens	41	483	3
1982	Bill Cebak	26	415	3
1981	Greg Papajohn	35	517	1
1980	Curt Gainer	24	340	3
1979	Dave Dent	17	269	3
1979	Phil McConkey	22	532	6
1977	Phil McConkey	34	596	4
1977				2
1975	Dave King	27 19	443	<u>2</u> 1
	Kevin Sullivan		336	
1974	Robin Ameen	26	403	2
1973	Larry Van Loan	33	542	4
1972	Bert Calland	61	650	2
1971	Larry Van Loan	41	589	3
1970	Mick Barr	34	403	1
1969	Mick Barr	19	189	0
1968	Bill Newton	29	358	0
1967	Rob Taylor	61	818	6



 \star

YEAR-BY-YEAR STATISTICAL LEADERS

1966	Rob Taylor	55	727	4
1965	Phil Norton	35	429	0
1964	Ed "Skip" Orr	31	299	0
1963	Ed "Skip" Orr	25	321	1
1962	Jim Stewart	24	399	1
1961	Jim Stewart	23	498	3
1960	Jim Luper	22	307	3
1959	Dick Pariseau	20	228	1
1958	Joe Bellino	19	240	0
1957	Pete Jokanovich	32	386	0
1956	Earle Smith	14	151	1
1955	Ron Beagle	30	451	4
1954	Ron Beagle	23	262	3
1953	Ron Beagle	14	146	
1952	Dean Smith	11	115	0
1951	Dean Smith	9	141	2
1950	Bill Wilson	15	266	1
1949	Bill Wilson	15	250	1
1948	Phil Ryan	12	163	0
1947	Arthur Markel	21	235	1
1946	Pete Williams	12	171	2
1945	Dick Duden	14	200	NA
1944	Leon Bramlett	10	145	NA
1943	Hillis Hume	13	194	2
1942	Ben Martin	11	126	2 2 0
1941	Sammy Boothe	6	103	
1940	Bob Zoeller	9	92	0
1939	Ulmont Whitehead	8	123	0
1938	Lucien Powell	NA	312	0

PUNT RETURNS

PUN				
Year	Name	No.	Yds.	Avg.
2020	MARK WALKER	9	25	2.8
2019	Garrett Winn	14	104	7.4
2018	Jacob Springer	12	98	8.2
2017	Craig Scott	8	58	7.2
2016	Calvin Cass Jr.	9	83	9.2
2015	DeBrandon Snaders	6	44	7.3
2014	DeBrandon Sanders	7	30	4.3
2013	Shawn Lynch	10	74	7.4
2012	Shawn Lynch	11	103	9.4
2011	Matt Aiken	10	50	5.0
2010	Gary Myers	13	70	5.4
2009	Mario Washington	14	89	6.4
2008	Mario Washington	10	62	6.2
2007	Reggie Campbell	11	157	14.3
2006	Jason Tomlinson	18	116	6.4
2005	Jason Tomlinson	11	89	8.1
2004	Jason Tomlinson	22	162	7.4
2003	Jason Tomlinson	19	146	7.7
2002	Mike McIlravy	12	44	3.7
2001	Gene Reese	9	97	10.8
2000	Billy Hubbard	30	156	5.2
1999	Billy Hubbard	35	259	7.4
1998	Ryan Read	20	97	4.8
1997	Mark Mill	24	170	7.1
1996	Ross Scott	10	110	11.0
1995	Matt Scornavacchi	16	64	4.0
1994	Damon Dixon	29	188	6.5
1993	Damon Dixon	28	251	9.0
1992	Michael Jefferson	14	64	4.6
1991	B.J. Mason	6	42	7.0
	Chad Chatlos	6	42	7.0
1990	Jerry Dawson	18	197	10.9
1989	Dave Lerch	18	130	7.2
1988	Dave Lerch	17	117	6.9
1987	Dave Lerch	17	99	5.8
1986	Marc Firlie	29	197	6.8
1985	Napoleon McCallum	18	157	8.7
1984	Steve Brady	8	60	7.5
1983	Napoleon McCallum	21	272	13.0
1982	Napoleon McCallum	32	379	11.8
1981	Jeff Shoemake	11	62	5.6
1980	Steve Callahan	18	118	6.6
1979	Jon Ross	21	75	3.6
1978	Phil McConkey	19	175	9.2

1977	Phil McConkey	19	257	13.5
1976	Phil McConkey	27	190	7.0
1975	Mike Galpin	17	76	4.5
1974	Robin Ameen	16	71	4.4
1973	Mike Phillips	22	135	6.1
1972	Bert Calland	14	98	7.0
1971	Tom Moore	10	39	3.9
1970	Bob Elflein	7	50	7.1
1969	Steve Dmetruk	22	133	6.0
1968	Mike Lettieri	10	123	12.3
1967	Terry Murray	11	167	15.1
1966	Terry Murray	17	102	6.0
1965	Jim Angel	13	138	10.6
1964	Ed "Skip" Orr	17	135	7.9
1963	Bob Sutton	10	59	5.9
1962	Bob Sutton	17	124	7.2
1961	Bob Sutton	14	159	11.3
1960	John Prichard	6	32	5.3
1959	Joe Bellino	6	123	20.5
	Bob Correll	6	74	12.3
1958	5 players with 3			
1957	Ned Oldham	13	131	10.0
1956	Paul Gober	8	79	9.9
1955	Chet Burchett	12	38	3.1
1954	Bob Craig	11	96	8.7
1953	Bob Craig	10	168	16.8
1952	Frank Brady	20	127	6.4
1951	Frank Brady	13	183	14.1
1950	Bill Powers	18	197	10.9
1949	Duff Arnold	5	37	7.4
	Tony Bartuska	5	55	11.0
1948	Pete Williams	9	157	17.4
1947	Bob Schwoeffermann	15	147	9.8
1946	Pete Williams	14	158	11.3
1945	Clyde Scott	14	133	9.5
1944	Hal Hamberg	11	114	10.4
1943	Hal Hamberg	11	156	14.2
1942	Hal Hamberg	9	140	15.6
1941	Bill Busik	16	131	8.2
1940	Bill Busik	26	280	10.8
1939	Bob Leonard	10	101	10.1

SCORING

360	KING				
Year	Name	TD	XP	FG	Pts.
2020	Nelson Smith	8	0	0	48
2019	Malcolm Perry	21	0	0	126
2018	Zach Abey	15	0	0	90
2017	Zach Abey	20	0	0	120
2016	Will Worth	25	0	0	150
2015	Keenan Reynolds	24	0	0	144
2014	Keenan Reynolds	23	0	0	138
2013	Keenan Reynolds	31	1	0	188
2012	Nick Sloan	0	41-41	10-15	71
2011	Kriss Proctor	14	0	0	84
2010	Ricky Dobbs	14	1	0	86
2009	Ricky Dobbs	27	0	0	162
2008	Matt Harmon	0	38	19	95
2007	Kaheaku-Enhada	12	2	0	76
	Joey Bullen	0	43	11	76
2006	Matt Harmon	0	37	8	61
2005	Joey Bullen	0	52	9	79
2004	Aaron Polanco	16	0	0	96
2003	Craig Candeto	16	0	0	96
2002	Craig Candeto	16	0	0	96
2001	David Hills	0	16	15	61
2000	David Hills	0	17	9	44
1999	Tim Shubzda	0	37	17	88
1998	Tom Vanderhorst	0	27	6	45
1997	Chris McCoy	20	0	0	120
1996	Chris McCoy	17	0	0	102
1995	Chris McCoy	7	0	0	42
1994	Monty Williams	8	0	0	48
1993	Brad Stramanak	10	0	0	60
1992	Tim Rogers	0	15	6	33
1991	Brad Stramanak	5	0	0	30
1990	Frank Schenk	0	24	7	45

1000	Faral: Cabaral	0	10	10	40
1989	Frank Schenk	0	13	12	49
1988	Ted Fundoukos	0	21	10	51
1987	Ted Fundoukos	0	12	10	42
1986	Chuck Smith	12	0	0	72
1985	Napoleon McCallum	15	0	0	90
1984	Todd Solomon	0	20	15	65
1983	Napoleon McCallum	11	0	0	66
1982	Steve Young	0	18	6	36
1981	Steve Fehr	0	22	18	76
1980	Steve Fehr	0	24	17	75
1979	Steve Fehr	0	17	7	38
1978	Bob Tata	0	25	14	67
1977	Bob Tata	0	26	9	53
1976	Joe Gattuso Jr.	8	0	0	48
1975	Larry Muczynski	0	24	13	63
1974	Steve Dykes	0	11	6	29
1973	Cleveland Cooper	12	2	0	74
1972	Dan Howard	7	2	0	44
1971	Andy Pease	4	4	0	28
1970	Roger Lanning	0	12	5	27
1969	Ron Marchetti	4	0	0	24
1968	Mike McNallen	4	2	0	26
1967	John Church	0	17	8	41
1966	Terry Murray	6	0	0	36
1965	Terry Murray	5	0	0	30
1964	Kip Paskewich	5	2	0	32
1963	John Sai	10	0	0	60
1962	Roger Staubach	7	0	0	42
1961	Greg Mather	1	22	11	61
1960	Joe Bellino	18	2	0	110
1959	Joe Bellino	8	0	0	48
1958	Joe Bellino	5	5	0	40
1957	Ned Oldham	8	21	0	69
1956	Ned Oldham	7	11	0	53
1955	Dick Guest	6	2	0	38
1954	Joe Gattuso Sr.	9	1	0	55
1953	Phil Monahan	5	0	0	30
1952	Fred Franco	5	0	0	30
1951	Dean Smith	4	0	0	24
1950	Bob Zastrow	5	0	0	30
1949	Roger Drew	0	19	0	19
1948	Bill Hawkins	4	0	0	24
1947	Bill Hawkins	5	1	0	31
1946	Bill Hawkins	6	14	0	50
1945	Clyde Scott	7	0	0	42
1944	Clyde Scott	6	0	0	36
1943	Joe Finos	3	15	0	33
1942	Ben Martin	3	0	0	18
	Hillis Hume	3	0	0	18
1941	Howie Clark	6	0	0	36
1940	Wesley Gebert	2	0	0	12
	Howie Clark	2	0	0	12
	Alan Cameron	2	0	0	12
	Bill Busik	2	0	0	12
1939	Bob Leonard	2	3	1	18
1938	Emmett Wood	6	9	0	45
1937	Emmett Wodd	6	6	0	42
1936	Bill Ingram	4	7	1	34
1935	John Schmidt	8	0	0	48
1934	Buzz Borries	10	0	0	60
	Buzz Borries		0		
1933 1932	Gordon Chung-Hoon	5 4		0	30
			0		24
1931	Harry Tschirgi	4	0	0	24
1930	Lou Kirn	6	0	0	36
1929	Joe Clifton	5	1	0	31
1928	Charles Maure	5	0	0	30
1927	Whitey Lloyd	9	0	0	54
1926	Howard Caldwell	7	0	0	42
	Tom Hamilton	1	18	6	42
1925	Allen Shapley	6	8	0	42
		-			

KICKOFF RETURNS

Year	Name	No.	Yds.	Avg.
2020	CHANCE WARREN	8	173	21.6
2019	CHANCE WARREN	6	119	19.8
2018	Malcolm Perry	7	173	24.7



*





Not available

YEAR-BY-YEAR STATISTICAL LEADERS

2017	Malcolm Perry	13	318	24.5
2016	Dishan Romine	28	698	24.9
2015	Dishan Romine	24	655	27.3
2014	Demond Brown	17	336	19.8
2013	Marcus Thomas	24	564	23.5
2012	Marcus Thomas	21	483	23.0
2011	Marcus Thomas	33	728	22.1
2010	Marcus Thomas	26	563	21.7
2009 2008	Gee Gee Greene Greg Jones	33 11	607 189	18.4 17.2
2007	Reggie Campbell	40	1,098	27.5
2007	Reggie Campbell	17	357	21.0
2005	Karlos Whittaker	21	537	25.6
2003	Jeremy McGown	15	309	20.6
2003	Jeremy McGown	14	316	22.6
2002	Tony Lane	22	484	22.0
2001	Tony Lane	34	898	26.4
2000	Rashad Jamal	28	535	19.1
1999	John Vereen	26	550	21.2
1998	John Vereen	20	372	18.6
1997	Pat McGrew	15	441	29.4
1996	Enrico Hunter	22	474	21.5
1995	Neal Plaskonos	13	275	21.2
1994	Michael Jefferson	38	820	21.6
1993	Billy James	34	715	21.0
1992	Michael Jefferson	33	723	21.9
1991	Cleavon Smith	12	257	21.4
	David Owens	12	202	16.8
1990	Jerry Dawson	30	531	17.7
1989	B.J. Mason	25	481	19.2
1988	Luther Archer	22	452	20.5
1987	Jason Pace	16	305	19.1
1986	Vernon Wallace	17	344	20.2
1985	Naploeon McCallum	20	488	24.4
1984	Eric Wallace	9	268	29.7
	Rich Clouse	9	160	17.7
1983	Napoleon McCallum	17	360	21.2
1982	Napoleon McCallum	16	332	20.8
1981	Tim Jackson	12	228	19.0
1980	Jon Ross	7	143	20.4
1979	Jon Ross	10	215	21.5
1978	Sandy Jones	8	211	26.3
1977	Phil McConkey	14	231	16.5
1976	Gregg Milo	12	199	16.6
1975 1974	Mike Galpin Ike Owens	15 8	288	19.2
1974	Ike Owens	<u>o</u> 18	120 452	<u>15.0</u> 25.1
1972	Ike Owens	12	210	17.5
1971	Jack Forde	22	511	23.2
1970	Bob Elflein	32	760	23.8
1969	Dan Pike	15	301	20.0
1968	Mike Lettieri	11	255	23.1
1967	Terry Murray	12	261	21.7
1966	Terry Murray	17	295	17.3
1965	Duncan Ingraham	11	243	22.0
1964	Tom Leiser	15	293	19.5
1963	John Sai	10	216	21.6
1962	John Sai	14	308	22.0
1961	Jim Stewart	8	171	21.3
1960	Joe Bellino	13	286	22.0
1959	Joe Bellino	6	88	14.6
1958	Dick Dagampat	7	95	13.5
1957	Ned Oldham	7	138	19.7
1956	Paul Gober	5	104	20.8
1955	Dick Guest	4	86	21.5
1954	Jack Garrow	4	99	24.8
1953	Phil Monahan	5	125	25.0
1952	Six players tied with	3		
1951	Fred Franco	6	108	18.0
1950	Frank Brady	5	105	21.0
1949	Henry Arnold	9	186	20.7
1948	Pete Williams	11	176	16.0
1947	Ben Moore	9	196	21.8
1946	Pete Williams	7	113	16.1
1945	Pete Williams	NA	83	NA
1944	Bobby Jenkins	5	164	32.8
1943	Hal Hamberg	NA	119	NA
1942	Alan Cameron	5	135	27.0

Not available Tom Blount RCEPTIONS Name JOHN MARSHALL Evan Fochtman	NA 4	NA 117 No.	
RCEPTIONS Name JOHN MARSHALL	4		29.3
Name JOHN MARSHALL		No	
JOHN MARSHALL			Yds.
		1	12
		1	9
		1	
Cameron Kinley			4
Chelen Garnes		2	0
Evan Fochtman		2	5
KEVIN BRENNAN		2	10
Jarid Ryan		3	4
			55
		2	34
		2	0
Brendon Clements		4	17
Daniel Gonzales		3	134
George Jamison		3	47
Parrish Gaines		3	39
			33
			39
			0
			12
			NA
			NA
			69
			0
			91
			53
			21
			0
			16
Greg Sudderth			16
Hunter Reddick		3	8
DuJuan Price		3	58
Josh Smith		4	53
Eddie Carthan		4	61
Josh Smith		2	69
		2	16
			23
			22
			18
			0
			4
			96
			93
			30
			49
			17_
			0
			13
			68
			40
			0
Bob Weissenfels		2	0
Larry Dickinson		4	46
Marc Firlie		2	0
Tom Doman		2	61
		3	43
			79
			28
			145
			26
			18
			17
			25
			21
			23
			88
			87
Gene Ford		6	85
Gene Ford		3	29
John Sturges		3	15
Charlie Robinson		3	14
Pat Virtue		4	31
	George Jamison Parrish Gaines Parrish Gaines Chris Johnson Brendon Clements Matt Warrick 4 players tied 7 players tied Wyatt Middleton Ketric Buffin Rashawn King Ketric Buffin Jeremy McGown Keenan Little Greg Thrasher Greg Sudderth Hunter Reddick DuJuan Price Josh Smith Eddie Carthan Josh Smith Matt Brooks Paul Clarkson Chris Lepore Davede Alexander Mike Wiedl Adam Crecion Gerald Wilson Rashad Smith Sean Andrews Chris Hart Andy Thompson Chris Hart Chad Chatlos Bill Yancey Bob Weissenfels Bob Weissenfels Larry Dickinson Marc Firlie Tom Doman Vince McBeth Marc Firlie	Josiah Powell Tyris Wooten Brendon Clements Daniel Gonzales George Jamison Parrish Gaines Parrish Gaines Chris Johnson Brendon Clements Matt Warrick 4 players tied 7 players tied Wyatt Middleton Ketric Buffin Rashawn King Ketric Buffin Jeremy McGown Keenan Little Greg Thrasher Greg Sudderth Hunter Reddick DuJuan Price Josh Smith Eddie Carthan Josh Smith Matt Brooks Paul Clarkson Chris Lepore Davede Alexander Mike Wiedl Adam Crecion Gerald Wilson Rashad Smith Sean Andrews Chris Hart Andy Thompson Chris Hart Chad Chatlos Bill Yancey Bob Weissenfels Bob Weissenfels Bob Weissenfels Bob Weissenfels Bob Weissenfels Bob Weissenfels Bob Weissenfels Bob Weissenfels Bric Wallace Brian Clanella Jeff Shoemaker Fired Reitzel John Sturges Mike Konzer Fred Reitzel	Josiah Powell 2 Tyris Wooten 2 Brendon Clements 4 Daniel Gonzales 3 George Jamison 3 Parrish Gaines 3 Chris Johnson 3 Brendon Clements 3 Matt Warrick 3 4 players tied 2 7 players tied 1 Wyatt Middleton 4 Ketric Buffin 3 Rashawn King 3 Ketric Buffin 4 Jeremy McGown 3 Keenan Little 2 Greg Sudderth 2 Hunter Reddick 3 Dulan Price 3 Josh Smith 4 Eddic Carthan 4 Josh Smith 2 Matt Brooks 2 Paul Clarkson 2 Chris Lepore 5 Davede Alexander 3 Mike Wiedl 2 Adam Crecion 2 Gerald Wilson

1971	Charlie Robinson	5	23
1970	Mark Schickner	5	46
1969	Oz Fretz	2	11
1707	Steve Dmetruk	2	3
1968	Jeff Lammers	3	6
1967	Rick Bayer	5	80
1966	Rick Bayer	5	98
1965	Jim Angel	3	0
1703	Bernie George	3	27
1964	Ed "Skip" Orr	4	11
1704	Duncan Ingraham	4	92
1963	Steve Moore	3	25
1962	Bob Sutton	3	18
1961	Bob Sutton	4	26
1960	Joe Bellino	2	47
1700	John Prichard	2	18
1959	Dick Pariseau	3	61
1939	Joe Bellino	3	37
1958	Jim Maxfield	3	27
1957	Ned Oldham	3	49
1937	Tom Forrestal	3	21
1956	Harry Hurst	4	20
1955	George Welsh	3	8
1955	John Weaver	4	
1953	John Hopkins	3	91
1952	John Weaver	<u>3</u> 7	165
1952	Frank Hauff	2	38
1901		2	38 25
1950	Frank Brady Bill Powers	4	
1950			20
	John Gurski	4	89
10.40	Ted Kukowski	4	36
1949 1948	3 players with	<u>1</u> 1	NA
1948	Pete Williams		5
10.47	Bill Hawkins	11	1
1947	Reaves Baysinger	4	NA
1946	Pete Williams	4	24
1945	Clyde Scott	4	108
1944	Not available	NA	NA
1943	Hillis Hume	3	22
1942	Hillis Hume	3	33
1941	Not available	NA	NA
1940	Not available	NA	NA
1939	Not available	NA	NA
1938	Emmett Wood	4	40

TACKLES

170	1120	
Year	Name	No.
2020	DIEGO FAGOT	72
2019	DIEGO FAGOT	100
2018	Taylor Heflin	107
2017	Micah Thomas	81
2016	Micah Thomas	107
2015	Lorentez Barbour	74
2014	Jordan Drake	109
2013	Cody Peterson	142
2012	Matt Warrick	93
2011	Matt Warrick	103
2010	Tyler Simmons	131
2009	Ross Pospisil	107
2008	Ross Pospisil	106
2007	Irv Spencer	95
2006	Rob Caldwell	109
2005	Rob Caldwell	140
2004	Josh Smith	119
2003	Josh Smith	108
2002	Josh Smith	127
2001	Lenter Thomas	98
2000	Chris Lepore	109
1999	Chris Lepore	127
1998	Jamie Doffermyre	127
1997	Gervy Alota	105
1996	Clint Bruce	125
1995	Clint Bruce	117
1994	Andy Thompson	112
1993	Javier Zuluaga	144
1992	Javier Zuluaga	146

YEAR-BY-YEAR STATISTICAL LEADERS

1991	Chad Chatlos	106
1990	Bill Bowling	109
1989	Bob Weissenfels	109
1988	Bob Weissenfels	94
1987	Mark Pimpo	139
1986	Vince McBeth	154
1985	Jim Dwyer	121
1984	Jim Dwyer	127
1983	Andy Ponseigo	135
1982	Andy Ponseigo	169
1981	Andy Ponseigo	152
1980	Mike Kronzer	148
1979	Mike Kronzer	139
1978	Tom Paulk	117
1977	Pfunandre Redvict	91
	Bob DeStafney	91
1976	Jeff Sapp	143
1975	Andy Bushak	100
1974	Chet Moeller	118
1973	Andy Bushak	80
1970	Chuck Voith	147
Tackles	s not kept prior to 1970	

Bold indicates returning players

ADDITIONAL STATISTICS

TOP-50 RUSHING GAMES (SINCE 1948)

	Yds.	Opponent	Date
1.	572	North Texas	11-10-07
2.	569	Cincinnati	9-23-17
3.	563	Kent State	11-22-97
4.	559	SMU	11-11-17
5.	558	Towson	8-30-08
6.	530	Central Michigan	11-22-03
7.	521	East Carolina	11-6-10
	521	Ball State	9-15-07
9.	515	Colgate	10-17-98
10.	513	Columbia	11-13-54
11.	512	East Carolina	10-27-12
12.	496	SMU	11-26-16
13.	490	Army	12-3-05
14.	487	Temple	9-6-14
15.	484	Lehigh	9-15-18
16.	480	East Carolina	11-19-16
17.	476	Rutgers	11-20-04

18.	471	Air Force	10-7-17
	471	Rice	10-10-09
20.	469	Tulsa	11-21-15
21.	467	Kent State	9-19-98
	467	Colorado State	12-22-05
23.	464	Connecticut	9-30-06
24.	463	Wake Forest	10-26-96
25.	452	Virginia	10-28-17
26.	451	Hawai'i	11-20-99
27.	447	Memphis	10-22-16
	447	Houston	11-30-19
29.	444	Indiana	9-7-13
30.	438	Delaware	11-9-96
31.	437	Central Michigan	11-13-10
32.	435	Duke	11-4-06
33.	434	USF	10-19-20
34.	432	San Jose State	11-22-13

428	Pennsylvania	10-17-87
428	USF	10-31-15
428	Holy Cross	8-31-19
427	Fordham	9-3-16
424	SMU	9-9-95
424	Air Force	10-7-78
423	San Jose State	10-25-14
422	Dartmouth	10-4-86
421	Tulsa	9-30-17
421	Army	12-07-02
421	Southern Miss	10-8-11
420	Temple	11-19-06
419	Toledo	10-19-13
418	Tulane	11-5-05
417	Tulane	11-13-99
417	Pitt	12-28-15
	428 428 427 424 424 423 422 421 421 421 420 419 418	428 USF 428 Holy Cross 427 Fordham 424 SMU 424 Air Force 423 San Jose State 422 Dartmouth 421 Tulsa 421 Army 421 Southern Miss 420 Temple 419 Toledo 418 Tulane 417 Tulane

TWO PLAYERS WITH 100+YARDS RUSHING IN A GAME (SINCE 1948)

Date Players (AttYds.)		Opponent
11-18-50	David Bannerman (26-155)	Columbia
	Frank Hauff (24-123)	
11-17-51	Dean Smith (17-124)	Columbia
	Victor Vine (16-105)	
1-1-55	Joe Gattuso Sr. (16-111)	Rice
	John Weaver (16-106)	
9-28-57	Harry Hurst (9-137)	William & Mary
	Ned Oldham (11-103)	
10-11-63	Pat Donnelly (15-109)	SMU
	Roger Staubach (18-107)	
10-27-73	Cleveland Cooper (26-123)	Pittsburgh
	Robert Jackson (18-101)	
12-1-73	Ed Gilmore (12-123)	Army
	Cleveland Cooper (18-102)	
11-29-75	Robert Jackson (25-133)	Army
	Gerry Goodwin (18-114)	
10-10-81	Eddie Meyers (38-179)	Air Force
	Marco Pagnanelli (16-106)	
10-15-83	Napoleon McCallum (37-229)	Princeton
	Bryan Caraveo (25-122)	
10-31-92	Jason Van Matre (26-128)	Delaware
	Duke Ingraham (23-105)	
9-7-96	Tim Cannada (17-107)	Rutgers
	Chris McCoy (22-101)	
9-21-96	Chris McCoy (27-140)	
	Omar Nelson (16-108	
9-28-96	Chris McCoy (33-183)	Boston College
	Omar Nelson (14-118)	
12-6-97	Chris McCoy (31-205)	Army
	Tim Cannada (30-133)	
9-19-98	Steve Holley (29-188)	Kent State
	Irv Dingle (19-151)	
10-17-98	Brian Broadwater (26-216)	Colgate
	Jon Limbert (12-111)	· ·
11-7-98	Irv Dingle (19-134)	Rutgers
	Brian Broadwater (29-132)	· ·
10-2-99	Dre Brittingham (12-124)	West Virginia
	Brian Broadwater (23-110)	J
11-13-99	Brian Madden (25-144)	Tulane
	Raheem Lambert (19-101)	
11-20-99	Brian Madden (29-150)	Hawaiʻi
	Raheem Lambert (18-120)	

Date	Players (AttYds.)	Opponent
9-27-03	Kyle Eckel (18-104)	Rutgers
	Eric Roberts (9-125)	
11-01-03	Kyle Eckel (26-120)	Tulane
	Craig Candeto (18-140)	
11-22-03	Kyle Eckel (18-167)	Central Michigan
	Craig Candeto (13-150)	
12-22-05	Adam Ballard (15-129)	Colorado State
	Reggie Campbell (16-116)	
9-16-06	Adam Ballard (26-120)	Stanford
	Reggie Campbell (13-110)	
9-30-06	Brian Hampton (27-182)	Connecticut
	Reggie Campbell (5-101)	
10-7-06	Adam Ballard (27-134)	Air Force
	Brian Hampton (22-105)	
11-4-06	Kaipo-Noa Kaheaku-Enhada (19	9-114) Duke
	Adam Ballard (27-103)	
11-18-06	K. Kaheaku-Enhada (19-140)	Temple
	Shun White (7-114)	
8-31-07	Shun White (8-122)	Temple
	Kaipo-Noa Kaheaku-Enhada (15	5-102)
9-15-07	Eric Kettani (9-126)	Ball State
	Kaipo-Noa Kaheaku-Enhada (11	I-117)
11-10-07	Shun White (7-131)	North Texas
	Zerbin Singleton (8-103)	
11-17-07	Jarod Bryant (27-139)	Northern Illinois
	Zerbin Singleton (11-101)	
12-6-08	Shun White (13-148)	Army
	Eric Kettani (24-125)	
11-7-09	Vince Murray (14-158)	Notre Dame
	Ricky Dobbs (31-102)	
12-31-09	Ricky Dobbs (30-166)	Missouri
	Marcus Curry (12-109)	
11-6-10	Ricky Dobbs (17-100)	East Carolina
	Alexander Teich (14-157)	
9-10-11	Alexander Teich (15-102)	W. Kentucky
	John Howell (3-113)	
10-1-11	Kriss Proctor (37-134)	Air Force
	Alexander Teich (35-148)	
9-22-12	Noah Copeland (20-126)	VMI
	Trey Miller (17-116)	
11-10-12	Gee Gee Greene (16-150)	Troy
	Keenan Reynolds (21-130)	

Date	Players (AttYds.)	Opponent
9-7-13	Keenan Reynolds (32-127)	Indiana
	Darius State (9-106)	
9-27-14	Keenan Reynolds (24-121)	Western Kentucky
	Noah Copeland (5-104)	
11-28-14	Keenan Reynolds (10-119)	South Alabama
	Noah Copeland (17-112)	
9-19-15	Keenan Reynolds (24-142)	East Carolina
	Chris Swain (29-123)	
10-31-15	Keenan Reynolds (26-117)	USF
	Chris Swain (23-131)	
	Dishan Romine (6-115)	
12-28-15	Keenan Reynolds (24-144)	Pittsburgh
	Chris Swain (27-114)	
11-19-16	Will Worth (28-159)	East Carolina
	Shawn White (11-150)	
11-26-16	Zach Abey (7-111)	SMU
	Will Worth (15-107)	
9-23-17	Zach Abey (20-128)	Cincinnati
	Malcolm Perry (10-100)	
9-30-17	Zach Abey (36-185)	Tulsa
	Malcolm Perry (10-104)	
10-7-17	Zach Abey (29-214)	Air Force
	Malcolm Perry (4-127)	
11-11-17	Malcolm Perry (33-282)	SMU
	Anthony Gargiulo (15-145)	
12-28-17	Malcolm Perry (16-114)	Virginia
	Chris High (19-101)	
10-26-19	Jamale Carothers (14-154)	Tulane
	Malcolm Perry (22-142)	
11-30-19	Jamale Carothers (18-188)	Houston
	Malcolm Perry (18-146)	



ADDITIONAL STATISTICS

NAVY QUARTERBACKS WHO HAVE RUSHED FOR 100 YARDS IN A GAME

Date	Player	Att-Yds.	Opponent
10-11/63	Roger Staubach	18-107	SMU
11-18-67	John Cartwright	17-123	Vanderbilt
10-10-81	Marco Pagnanelli	16-106	Air Force
10-17-87	Alton Grizzard	23-225	Pennsylvania
10-1-88	Gary McIntosh	7-102	Yale
11-5-88	Alton Grizzard	22-103	Syracuse
10-7-89	Alton Grizzard	21-168	Air Force
11-11-89	Alton Grizzard	20-115	Syracuse
10-31-92	Jason Van Matre	26-128	Delaware
9-9-95	Chris McCoy	26-273	SMU
9-30-95	Chris McCoy	22-144	Duke
11-11-95	Ben Fay	22-119	Delaware
11-18-95	Chris McCoy	17-104	Tulane
9-7-96	Chris McCoy	22-101	Rutgers
9-14-96	Chris McCoy	27-140	SMU
9-28-96	Chris McCoy	33-183	Boston College
10-12-96	Chris McCoy	20-181	Wake Forest
10-26-96	Chris McCoy	34-201	Delaware
11-16-96	Chris McCoy	44-214	Tulane
9-13-97	Chris McCoy	27-121	San Diego State
10-11-97	Chris McCoy	16-104	Air Force
10-18-97	Chris McCoy	18-115	VMI
11-1-97	Chris McCoy	23-147	Notre Dame
11-22-97	Chris McCoy	27-268	Kent State
12-6-97	Chris McCoy	31-205	Army
9-19-98	Steve Holley	29-188	Kent State
10-17-98	Brian Broadwater	26-216	Colgate
11-7-98	Brian Broadwater	29-132	Rutgers
9-11-99	Brian Broadwater	24-137	Kent State
9-18-99	Brian Broadwater	26-116	Boston College
10-2-99	Brian Broadwater	23-110	West Virginia
10-30-99	Brian Madden	34-168	Notre Dame
11-6-99	Brian Madden	30-167	Rutgers
11-13-99	Brian Madden	25-144	Tulane
11-20-99	Brian Madden	29-150	Hawai'i
12-4-99	Brian Madden	41-177	Army
11-11-00	Brian Broadwater	15-115	Tulane
12-2-00	Brian Broadwater	24-121	Army
9-22-01	Brian Madden	32-106	Boston College
10-6-01	Brian Madden	27-110	Air Force
10-20-01	Brian Madden	24-128	Rutgers
10-27-01	Brian Madden	24-121	Toledo
11-10-01	Brian Madden	33-201	Tulane
8-31-02	Craig Candeto	15-153	SMU
9-21-02	Craig Candeto	30-138	Northwestern
12-7-02	Craig Candeto	18-103	Army
10-18-03	Craig Candeto	36-151	Rice
11-01-03	Craig Candeto	18-140	Tulane
11-22-03	Craig Candeto	13-150	Central Michigan
9-4-04	Aaron Polanco	23-130	Duke
9-11-04	Aaron Polanco	29-143	Northeastern

Date	Player	Att-Yds.	Opponent
10-23-04	Aaron Polanco	33-179	Rice
12-30-04	Aaron Polanco	26-138	New Mexico
9-3-05	Lamar Owens	19-122	Maryland
10-1-05	Lamar Owens	13-106	Duke
10-15-05	Lamar Owens	22-110	Kent State
9-2-06	Brian Hampton	34-149	East Carolina
9-23-06	Brian Hampton	30-118	Tulsa
9-30-06	Brian Hampton	27-182	Connecticut
10-7-06	Brian Hampton	22-105	Air Force
11-4-06	Kaipo-Noa Kaheaku-		Duke
11-18-06	Kaipo-Noa Kaheaku-	Enhada19-140	Temple
8-31-07	Kaipo-Noa Kaheaku-	Enhada15-102	Temple
9-15-07	Kaipo-Noa Kaheaku-		Ball State
9-29-07	Kaipo-Noa Kaheaku-		Air Force
10-10-07	Kaipo-Noa Kaheaku-	Enhada25-122	Pitt
11-17-07	Jarod Bryant	27-139	Northern Illinois
10-4-08	Jarod Bryant	24-101	Air Force
10-25-08	Ricky Dobbs	42-224	SMU
11-25-08	Ricky Dobbs	25-124	Northern Illinois
9-26-09	Ricky Dobbs	29-143	Western Kentucky
10-10-09	Ricky Dobbs	20-104	Rice
11-7-09	Rický Dobbs	31-102	Notre Dame
11-14-09	Ricky Dobbs	26-100	Delaware
11-28-09	Ricky Dobbs	25-127	Hawai'i
12-12-09	Ricky Dobbs	33-113	Army
12-31-09	Ricky Dobbs	30-166	Missouri
10-9-10	Ricky Dobbs	22-100	Wake Forest
11-6-10	Ricky Dobbs	17-100	East Carolina
11-13-10	Kriss Proctor	20-201	Central Michigan
11-20-10	Ricky Dobbs	31-154	Arkansas State
12-23-10	Ricky Dobbs	24-107	San Diego State
9-3-11	Kriss Proctor	22-176	Delaware
10-1-11	Kriss Proctor	37-134	Air Force
10-8-11	Kriss Proctor	17-123	Southern Miss
11-12-11	Kriss Proctor	17-107	SMU
9-22-12	Trey Miller	17-116	VMI Air Force
10-6-12	Trey Miller	18-110	Air Force
11-3-12 11-10-12	Keenan Reynolds	26-159 21-130	Florida Atlantic
9-7-13	Keenan Reynolds	32-127	Troy_ Indiana
9-14-13	Keenan Reynolds	15-109	Delaware
10-5-13	Keenan Reynolds Keenan Reynolds	28-126	Air Force
11-9-13	Keenan Reynolds	28-226	Hawai'i
11-22-13	Keenan Reynolds	36-240	San Jose State
12-14-13	Keenan Reynolds	30-240	Army
9-6-14	Keenan Reynolds	21-173	Temple
9-27-14		24-121	Western Kentucky
10-25-14	Keenan Reynolds Keenan Reynolds	39-251	San Jose State
11-15-14	Keenan Reynolds	39-231	Georgia Southern
11-13-14	Keenan Reynolds	10-119	South Alabama
12-13-14	Keenan Reynolds	26-100	Army
12-13-14	Rectian Reynolus	20-100	AIIIIy

Date	Player	Att-Yds.	Opponent
9-19-15	Keenan Reynolds	24-142	East Carolina
9-26-15	Keenan Reynolds	28-142	UConn
10-3-15	Keenan Reynolds	24-183	Air Force
10-10-15	Keenan Reynolds	15-110	Notre Dame
10-31-15	Keenan Reynolds	26-117	USF
11-14-15	Keenan Reynolds	14-137	SMU
12-12-15	Keenan Reynolds	21-136	Army
12-28-15	Keenan Reynolds	24-144	Pittsburgh
9-17-16	Will Worth	25-113	Tulane
10-8-16	Will Worth	32-115	Houston
10-22-16	Will Worth	31-201	Memphis
10-28-16	Will Worth	28-129	ÚSF
11-5-16	Will Worth	28-175	Notre Dame
11-12-16	Will Worth	26-122	Tulsa
11-19-16	Will Worth	28-159	East Carolina
11-26-16	Will Worth	15-107	SMU
	Zach Abey	7-111	
12-23-16	Zach Abey	25-114	La. Tech
9-1-17	Zach Abey	32-235	Florida Atlantic
9-9-17	Zach Abey	29-108	Tulane
9-23-17	Zach Abey	20-128	Cincinnati
9-30-17	Zach Abey	36-185	Tulsa
10-7-17	Zach Abey	29-214	Air Force
10-14-17	Zach Abey	37-146	Memphis
10-21-17	Zach Abey	25-126	ÚCF
11-11-17	Malcolm Perry	33-282	SMU
12-9-17	Malcolm Perry	30-250	Army
12-28-17	Malcolm Perry	16-114	Virginia
9-1-18	Malcolm Perry	17-108	Hawai'i
9-8-18	Malcolm Perry	36-166	Memphis
9-15-18	Malcolm Perry	19-223	Lehigh
11-17-18	Zach Abey	26-128	Tulša
9-14-19	Malcolm Perry	24-156	East Carolina
10-5-19	Malclolm Perry	23-111	Air Force
10-12-19	Malcolm Perry	20-218	Tulsa
10-19-19	Malcolm Perry	22-188	USF
10-26-19	Malcolm Perry	22-142	Tulane
11-1-19	Malcolm Perry	11-108	UConn
11-16-19	Malcolm Perry	25-117	Notre Dame
11-23-19	Malcolm Perry	38-195	SMU
11-30-19	Malcolm Perry	18-146	Houston
12-14-19	Malcolm Perry	29-304	Army
12-31-19	Malcolm Perry	28-213	Kansas State
12-12-20	Xavier Arline	17-109	Army
		,	

TOP-50 TOTAL OFFENSE GAMES

	Yds.	(Rush/Pass)	Opponent	Date
1.	724	(362/362)	Tulane	11-11-00
2.	680	(572/108)	North Texas	11-10-07
	680	(515/165)	Colgate	10-17-98
4.	678	(378/300)	Northwestern	9-21-02
5.	653	(358/295)	Colgate	9-12-70
6.	646	(251/395)	California	12-25-96
7.	644	(530/114)	Central Michigan	11-22-03
8.	635	(563/72)	Kent State	11-22-97
9.	630	(513/117)	Columbia	11-13-54
10.	629	(484/145)	Lehigh	9-15-18
11.	623	(422/201)	Dartmouth	10-4-86
12.	622	(569/53)	Cincinnati	9-23-17
13.	616	(317/299)	USF	10-28-16
14.	613	(476/137)	Rutgers	11-20-04
15.	611	(467/144)	Colorado State	12-22-05
16.	605	(484/141)	Connecticut	9-30-06
17.	602	(558/44)	Towson	8-30-08
18.	600	(496/104)	SMU	11-26-16
19.	598	(370/228)	VMI	10-30-03
20.	596	(521/75)	East Carolina	11-6-10
21.	596	(396/200)	Columbia	11-12-55
22.	593	(480/113)	East Carolina	11-19-16
23.	590	(417/173)	Pittsburgh	12-28-15
24.	589	(352/237)	Delaware	9-14-13
25.	585	(521/64)	Ball State	9-15-07

	Yds.	(Rush/Pass)	Opponent	Date
26.	573	(408/165)	UConn	11-1-19
27.	570	(463/107)	Wake Forest	10-26-96
28.	569	(421/148)	Southern Miss	10-8-11
29.	563	(438/125)	Delaware	11-9-96
	563	(512/51)	East Carolina	10-27-12
31.	562	(424/138)	SMU	9-9-95
32.	560	(394/166)	William & Mary	9-28-57
33.	559	(559/0)	SMU	11-11-17
	559	(292/267)	William & Mary	10-16-83
35.	557	(471/86)	Air Force	10-7-17
36.	555	(330/225)	William & Mary	9-27-80
37.	554	(447/107)	Houston	11-30-19
38.	550	(427/123)	Fordham	11-27-16
	550	(399/151)	Kent State	9-11-99
40.	546	(391/155)	William & Mary	10-22-77
41.	545	(320/225)	Pennsylvania	10-25-58
42.	540	(304/236)	Duke	9-22-07
	540	(378/162)	SMU	11-23-19
44.	537	(471/66)	Rice	10-10-09
45.	537	(313/224)	Colgate	11-15-97
46.	532	(447/85)	Memphis	10-22-16
	532	(336/196)	Kent State	10-15-05
	532	(383/149)	William & Mary	9-29-56
49.	531	(490/41)	Army	12-3-05
	531	(428/103)	Holy Cross	8-31-19

THE LAST TIME

THE LAST TIME NAVY...

Returned a Kickoff for TD

Gee Gee Greene, 95 yards vs. Arizona State on Dec. 29, 2012

Arizona State 62, Navy 28

Returned Punt for a TD

David Wright, three yards vs. Temple on Oct. 31, 2009 (punt was kicked into a stiff wind) Temple 27, Navy 24

Returned a Blocked Punt for a TD

Bobby Doyle, 0 yards vs. Air Force on Oct. 4, 2008 (blocked by Blake Carter) Navy 33, Air Force 27

Returned Own Blocked Field Goal for a TD

Tony Solliday, 26 yards vs. Louisville on Oct. 22, 1994

Louisville 35, Navy 14

Returned an Interception for a TD

Diego Fagot, 17 yards vs. Tulane on Oct. 26, 2019 Navy 41, Tulane 38

Returned a Fumble for a TD

Tony Brown, 8 yards vs. Air Force on Oct. 5, 2019

Navy 34, Air Force 25

Returned a Blocked Extra Point for Two Points

Jarid Ryan vs. SMU on Sept. 22, 2018 SMU 31, Navy 30 (OT)

Recorded a Safety

Evan Fochtman vs. Tulane on Sept. 19, 2020

Navy 27, Tulane 24

Recorded a Shutout

Army on Dec. 6, 2008

Navy 34, Army 0

THE LAST TIME AN OPPONENT...

Returned Kickoff for TD

CJ Sanders of SMU, 100 yards on Nov. 23, 2019

Navy 35, SMU 28

Returned Punt for a TD

Phillip Brooks of Kansas State, 66 yards on Dec. 31, 2019

Navy 20, Kansas State 17

Returned a Blocked Punt for a TD

Maxwell Hendrie of Hawai'i, 19 yards on Sept.1, 2018

Hawai'i 59, Navy 41

Returned an Interception for a TD

Nick Watkins of Houston, 50 yards on Oct. 20, 2018

Houston 49, Navy 36

Returned a Fumble for a TD

Paul Moala of Notre Dame, 27 yards on Nov. 16, 2019

Notre Dame 52, Navy 20

Returned a Blocked Field Goal for a TD

Marquese Wheaton of Southern Miss, 79 yards on Oct. 8, 2011

Southern Miss 63, Navy 35

Returned a Blocked Extra Point for Two Points

Reggie Robinson II of Tulsa, on Nov. 17, 2018

Navy 37, Tulsa 29

Returned an Interception for Two Points

Brian Rolle of Ohio State on Sept. 5, 2009

Ohio State 31, Navy 27

Recorded a Safety

Daryan McDonald of Army on Dec. 12, 2020

Army 15, Navy 0

Recorded a Shutout

Army on Dec. 12, 2020

Army 15, Navy 0

NAVY-MARINE CORPS MEMORIAL STADIUM RECORDS

RUSHING ATTEMPTS

Individual	44	Chris McCoy vs. Tulane, 1997
Team	80	vs. Air Force, 2011

RUSHING YARDS

Individual	348	Shun White vs. Towson, 2008
Team	569	vs. Cincinnati, 2017

RUSHING TOUCHDOWNS

Individual	6	Keenan Reynolds vs. Georgia Southern, 2014
Team	9	vs. Kent State, 1997

PASS ATTEMPTS

Individual	58	Ryan Radcliff (Central Michigan) vs. Navy, 2010
Team	59	Central Michigan vs. Navy, 2010

PASS COMPLETIONS

Individual	40	Dominique Davis (ECU) vs. Navy, 2011
Team	40	Fast Carolina vs. Navv. 2011

PASSING YARDS

Individual	442	Patrick Ramsey, Tulane, 2001
Team	112	by Tulano, 2001

PASSING TOUCHDOWNS

Individual	5	Bobby Goodman, Virginia, 1992
Team	5	hy Virginia 1992

RECEPTIONS

David Boler, Delaware, 2004 16

RECEIVING YARDS

Corey Hill, Colgate, 1998

TOUCHDOWN RECEPTIONS

4	Eron Riley, Duke, 2007

POINTS

Georgia Tech 70, Navy 7, 2001

FIELD GOALS

4	Zack Long of Tulsa, 2020
4	Jake Koehnke of Air Force, 2019
4	Austin Lopez of San Jose State, 2012
4	Joe Striefsky of Delaware, 2009
4	Steve Fehr vs. Boston College, 1981

EXTRA POINTS

10 Luke Manget, Georgia Tech, 2001

MOST PUNT RETURNS

6	Tony Bethel, Louisville, 1994
6	Jerrod Washington, Virginia, 1992
6	Terry Murray vs. Syracuse, 1967

MOST PUNT RETURN YARDAGE

Terry Murray vs. Syracuse, 1967 117

MOST KICKOFF RETURNS

7	John Vereen vs. West Virginia, 1998
7	Mike Jefferson vs. Virginia, 1995

MOST KICKOFF RETURN YARDAGE

170 Mike Jefferson vs. Virginia, 1995

MOST PUNTS

Jack Detwiler vs. Virginia, 1968

BEST PUNT AVERAGE (minimum 5 punts)

Ed Mish, Lehigh, 2018 51.0

LONGEST RUSH

Malcolm Perry vs. SMU, 2017 (TD)

LONGEST PASS

92 S Fisher to J Kehoe Virginia 1960 (TD)

LONGEST PUNT

Tom Moore vs. Boston College, 1970

LONGEST FIELD GOAL

54	Steve Leo, Delaware, 1992
5/	Ion Teague vs. Delaware, 2011

LONGEST PUNT RETURN

86	George Cogill, Wake Forest, 1991
86	Bill Fastman, Georgia Tech. 1965

LONGEST KICKOFF RETURN

100	James Nixon, Temple, 2009
100	Quadree Henderson, Pitt, 2015
100	Tony Pollard, Memphis, 2016
100	C I Sanders SMIT 2019

LONGEST INTERCEPTION RETURN

Gerald Wilson vs. VMI, 1997 (TD)





COACHING RECORDS / ASSISTANT COACHES

ALL-TIME COACHING DECORDS

ALL-TIM	IE COACHING RECORDS	
Year	Coach (Alma Mater)	W-L-T
1879,83-91	Student Coaches	23-15-3
1882	Vauix Carter	1-0
1892	Ben Crosby (Yale)	5-2
1893	Josh Hartwell (Yale)	5-3
1894	Bill Wurtenburg (Yale)	4-1-2
1895	Matt McClung (Lehigh)	5-2
1896	Johnny Poe (Princeton)	5-3
1897-99	Bill Armstrong (Yale)	20-5
1900	Garrett Cochran (Princeton)	6-3
1901-02	Doc Hillebrand (Princeton)	8-11-2
1903	Burr Chamberlain (Yale)	4-7-1
1904-06	Paul Dashiell (Lehigh)	25-5-4
1907	Joe Reeves (Navy)	9-2-1
1908-10	Frank Berrien (Navy)	21-5-3
1911-14	Doug Howard (Navy)	25-7-4
1915-16	Jonas Ingram (Navy)	9-8-2
1917-19	Gil Dobie (Minnesota)	17-3
1920-24	Bob Folwell (Penn)	24-12-3
1925	Jack Owsley (Yale)	5-2-1
1926-30	Bill Ingram (Navy)	32-13-4
1931-33	Rip Miller (Notre Dame)	12-15-2
1946-47	Tom Hamilton (Navy)	21-23-1
1937-38	Hank Hardwick (Navy)	8-7-3
1939-41	Swede Larson (Navy)	16-8-3
1942-43	Billick Whelchel (Navy)	13-5
1944-45	Oscar Hagberg (Navy)	13-4-1
1948-49	George Sauer (Nebraska)	3-13-2
1950-58	Eddie Erdelatz (St. Mary's)	50-26-8
1959-64	Wayne Hardin (College of Pacific)	38-22-2
1965-68	Bill Elias (Maryland)	15-22-3
1969-72	Rick Forzano (Kent State)	10-33
1973-81	George Welsh (Navy)	55-46-1
1982-86	Gary Tranquill (Wittenberg)	20-34-1
1987-89	Elliot Uzelac (Western Michigan)	8-25
1990-94	George Chaump (Bloomsburg)	14-41
1995-2001	Charlie Weatherbie (Oklahoma State)	30-45
2001	*Rick Lantz (Central Conn. St.)	0-3
2002-07	Paul Johnson (Western Carolina)	45-29
'07-Present	Ken Niumatalolo (Hawai'i)	101-67

*Interim Coach

ALL-TIME	ASSISTANT	COACHES
----------	------------------	---------

ALL-TIME ASSIST	
Assistant	Years 2020
Adams, James Amstutz, Thomas	1988-89
Belichick, Steve	1956-89
Bell, Richard	1994
Bennett, Leeman	1969
Biddle, Dick	1990-91
Bohannon, Brian	2002-07
Boudreau, Paul	1982
Bradford, Vic	1947
Bresnahan, Chuck	1986
Bresnahan, Tom	1973-80
Briner, Greg	1994
Brown, Sterling	1966
Bugel, Joe	1969-72
Bumpas, Dick	1995-98
Campbell, A.C.	1967-68
Clark, Don	1950-51
Collins, Tim	1971-72
Coniglio, Joe	2021-Present
Conley, Scotty	2000-2001
Corso, Lee	1966-68
Culton, Chris	2003-16
Daniel, Clarence	1970
Davis, Justin	2007-18
DeRuyter, Tim	1999-2001
Donnelly, Pat	1975
Donnor, Charlie	1990-94
Downing, Kevin	2019-Present
Drake, Mike	1989-94
Duden, Dick	1954-59
Dunlap, Steve	1982-83
DuPaix, Joe	2008-10, 2018-Present
Erdelatz, Eddie	1945-47
Eshmont, Len	1950-55
Ferkany, Ed	1970-71
Fontes, Len	1973-76
Forzano, Rick	1959-64
Franks, Jerry	1982-88 1976
Gillogly, Jay Gonos, Jake	1990-94
Grantham, Tony	2003-06, 2008-13, 2018
Green, Buddy	2002-14
Green, Robert B.	2015-Present
Gregory, Jack	1966
Hall, Jerrick	2019-Present
Hardin, Wayne	1955-58
Harp, Tom	1972
Harris, Ron	1992-94
Hart, Dave Sr.	1964-65
Hartman, Jerry	1983-85, 90-91
Haushalter, Bill	1973-86
Hickson, Frank	1990-93
Higgins, Jim	1986
Hobbs, Homer	1952
Hudspeth, Mark	2001
Hyder, John	1967
Ingalls, Robert	1948-49
Ingram, Ashley	2008-Present
Jackson, Fred	1987-88
Jasper, Ivin	1995-96, 2002-Present
Johns, Steve	2008-Present
Johnson, Paul	1995-96
Jones, Keith	2002-15
Jorge, Ernie	1955-66
Judge, Mike	2008-18
Kelly, Kevin	2002-05
Kiesel, Kevin	1991-92
Krivak, Joe	1977-81
Lantz, Rick	1971-76, 2001
Lewis, Terry	1972-74, 82-83
MacDonald, Jason	2019-Present
Mack, Ken	1981
Magazu, Dave	1987-89
Mark, Joe	1967-68

Markos, Art	1977-81
Martin. Ben	1949-54
Matsko, John	1985
Mattison, Greg	1987-88
McCulley, Pete	1970-71
McDonald, Bryce	2017
McGuire. Tim	1991-92
McKeehan, Gene	1995-2000
McMackin, Greq	1991-92
McMillian, Charles	2000
McNeish, Robert	1947
McWilliams, Hugh	1960-66
Miller, Rip	1934-47
Monahan, Phil	1958-60
Monken, Jeff	2002-07
Morrison, Bobby	1982-86
Murphy, Dennis	1992-93
Murray, Mark	1993-94
Neal, Bill	1965
Newberry, Brian	2019-Present
Niumatalolo, Ken	1995-98, 2002-07
Norwood, Brian	1995-1999, 2019
Nua, Shaun	2012-17
O'Brien, Dan	2014-18
O'Brien, Tom	1976-81
Oliver, Jerome	1984-86
O'Rourke, Danny	2002-Present
Pasquale, Larry	1969-70
Patterson, Gary	1995
	1969
Peccatiello, Larry Pees, Dean	1987-89
Pees, Deali Pehrson, Dale	1996-2018
	1990-2018
Petchel, Bob	
Pou'ha, Sione	2018
Raye, Tommy	1995-1999
Reese, Carl	1990
Rison, Mose	1987-89
Roberts , J.D.	1960
Robinson, Danilo	2000-01
Rogers, Kevin	1983-90
Ross, Don	1960
Royer, Lee	1971-72
Runyan, Scott	1995-97
Saban, Nick	1982
Schuette, Carl	1961-68
Scovil, Doug	1963-65
Seamon, Greg	1987-88
Sekanovich, Dan	1970
Shaffer, Sam	1990-94
Smear, Steve	1976
Smith, Earle Jr.	1975
Spann, Tom	1982-86
Spaziani, Frank	1975-81
Speed, Joe	2006-09
Spencer, Todd	1996-2007
Strahm, Dale	1977-80
Stanley, Jim	1969-70
Steckel, Les	1977-78
Steinmark, Sammy	1999-2001
Stewart, Bill	1984-85
Stock, Mike	1968
Stutzmann, Billy Ray	2019-Present
Swartz, Ray	1938-49
Sykes, Napoleon	2010-11, 2016-18
Todd, Turnley	1968
Tranquill, Gary	1973-76
Trgovac, Mike	1989
Uzelac, Elliott	1971-74
Vaught, Mike	1995-2000
Volker, P.J.	2019-Present
Vooletich, Milan	1987-89
Ware Mitch	
Ware, Mitch Welsh, George	1997-2001
Welsh, George	1997-2001 1960
Welsh, George Williams, Doug	1997-2001 1960 1994
Welsh, George	1997-2001 1960

ALL-STAR GAME APPEARANCES

AMERICAN BOWL		James Hower, G	1956	Phil McConkey, WR	1978
Michael Clark, TE	1969	Roger Staubach, QB	1964	John Taylor, OT	1979
Lee Corso, Coach	1969	Rob Taylor, WR	1967	Eddie Meyers, RB	1981
		Emerson Carr, DT	1968	Andy Ponseigo, LB	1983
BLUE/GRAY GAME		Larry Van Loan, WR	1973	Mark Stevens, TE	1984
Duncan Ingraham, DB	1965	George Welsh, Asst. Coach	1975	Chris Castelli, OG	1985
Napoleon McCallum, RB	* 1985	Chet Moeller, DB	1976	Gary Tranquill, Asst. Coach	1985
Omar Nelson, RB	# 1996	George Welsh, Head Coach, East	1977		
Clint Bruce, LB #	1996	Joe Gattuso Jr., RB	1977	LIONS ALL-AMERICA BOWL	
Charlie Weatherbie, Asst. Coach	# 1996	Charlie Thornton, DE	1980	Kevin Sullivan, TE	1976
Dick Bumpas, Asst. Coach	# 1996	Kevin Hickman, TE	1994		
Chris McCoy, RB	% 1997	Jeff Gaddy, WR	2001	MEDAL DE HONOD ALL STAD C	ANE
David Viger, DT	1997	Josh Brindel, DT	2002	MEDAL OF HONOR ALL-STAR G	
Rashad Smith, DB	1997	John Skaggs, P	2003	Paul Quessenberry, DE	2014
Charlie Weatherbie, Asst. Coach	1997	Kyle Eckel, FB	2004		
Dick Bumpas, Coach	1997	Tyler Tidwell, OLB	2006	NFL PLAYERS ASSOCIATION GA	AME
Terrence Anderson, C	1997	Adam Ballard, FB	2007	Jamir Tillman, WR	2016
Travis Williams, WR	1999	Ross Pospisil, LB	2009	Michael Pifer, LS	2019
Hoot Stahl, OT	2000	Ricky Dobbs, QB	2010		
David Hills, K		Jabaree Tuani, DE	2011	NORTH-SOUTH SHRINE GAME ((Miami)
# Did not attend due to Aloha Bowl	2001	Brandon Turner, WR	2012		
# Did not attend due to Afona Bowl * Most Valuable Player for the Gray Squad		Cody Peterson, LB	* 2013	Pete Williams, HB	1948
% Most Valuable Player for the Blue Squad		Parrish Gaines, S	2014	R. Towns (Tex) Lawrence, T	1948
		Keenan Reynolds, RB	* 2015	Tom Bakke, E	1950
CASINO DEL SOL ALL-STAR GAM	E	Will Worth, QB	*2016	Robert McDonald, E	1950
		D.J. Palmore, OLB	2017	Vic Vine, HB	1951
Brandon Turner, WR	2012	Malcolm Perry, QB	2019	Fritz Davis, T	1951
Keegan Wetzel, OLB	2012	* was injured and did not play		Dave Fischer, G	1951
				Fred Franco, FB	1952
COACHES ALL-AMERICA GAME		GRIDIRON CLASSIC		Frank Brady, HB	1952
Joe Bellino, RB	1961	Terrence Anderson, C	1999	Joe Pertel, G	1952
Frank Visted, C	1961	Chris Lepore, FS	2000	Steve Eisenhauer, G	1953
Greg Mather, E	1962	John Skaggs, P	2003	Jack Perkins, T	1953
Jim Campbell, E	1964	Josh Smith, S	2004	Richard Olson, C	1953
Al Krekich, G	1964	Kyle Eckel, FB	* 2004	Ron Beagle, E	1955
Tom Lynch, C	1964	* Invited, but did not participate	2004	George Welsh, QB	* 1955
Roger Staubach, QB	1965			George Fritzinger, G	1958
Rob Taylor, WR	1968	LILL A DOWL		Joe Tranchini, QB	1959
Chet Moeller, DB	* 1976	HULA BOWL		Roland Brandquist, HB	1959
Andy Bushak, LB	1976	Tom Lynch, C	1964	Richard Pariseau, HB	1959
George Welsh, Head Coach, East	1976	Johnny Sai, B	1964	Roger Staubach, QB	1964
* Ernie Davis Award Winner for East Squad		Pat Donnelly, RB	1965	Edward Orr, WR	1964
,		Chuck Voith, LB	1973	Bruce Kenton, C	1964
COLLEGE ALL-STARS		Charlie Miletich, LB	1974	Wayne Hardin, Asst. Coach	1964
		Chet Moeller, DB	1976	Don Downing, LB	1966
VS. NFL CHAMPIONS		Rick Bott, C	1979	Harry (Skip) Dittmann, C	1966
Fred (Buzz) Borries, HB	1935	Eddie Meyers, RB	1981	John Cartwright, QB	1967
Jim Carrington, C	1947	Tim Jordan, MG	1981	Bill Dow, E	1967
Joe Burtos, FB	1948	Paul Soares, DT	* 1982	* Most Valuable Player	
Richard Scott, C	1948	Andy Ponseigo, LB	1983		
Joseph Pertel, G	1953	Eric Rutherford, DT	1984	RAYCOM ALL-STAR CLASSIC	
John Weaver, HB	1955	Mark Stevens, TE	1984	Gee Gee Greene. SB	2012
George Welsh, QB	1956	Gary Tranquill, Asst. Coach	1984		2012
Ron Beagle, E	1956	Napoleon McCallum, RB	1985	CENTOD DOM!	
Wilson Whitmire, C	1957	Todd Solomon, KS	1985	SENIOR BOWL	
Tom Forrestal, QB	1958	Marc Firlie, DB	1986	Napoleon McCallum, RB	* 1986
Tony Stremic, G	1958	Clint Bruce, LB	1996	Eric Kettani, FB 2008	
Bob Reifsnyder, T	1959	David Viger, DT	1997	Joe Cardona, LS	2014
Frank Visted, C	1961	Blaine Kindler, OT	1998	Chris Swain, FB	2015
Joe Bellino, HB	1961	Travis Williams, WR	1999	* Most Valuable Player	
Greg Mather, E	1962	Terrence Anderson, C	1999		
Pat Donnelly, HB	1965	Chris Lepore, FS	2000	SOUTH CAROLINA COLLEGE	
Roger Staubach, QB	1965	Derek Jaskowiak, OT	2002	ALL-STAR GAME	
		Kyle Eckel, FB	2004	Gee Gee Greene, SB	2012
EASTERN COLLEGE ALL-STAR GA	۸ME	David Mahoney, OLB	2006	Tra'ves Bush	2012
		Reggie Campbell, SB	2007	Ha ves pusii	2012
Scott Emerson, T	1949	Eric Kettani, FB#	2008		
D. Tourne (Tou) Lourence T	1949	Peter Nestrowitz, OG	2020	TROPICAL BOWL	
R. Towns (Tex) Lawrence, T	1040			Quincy Adams, CB	2015
R. Towns (Tex) Lawrence, T Pete Williams, HB	1949	Cameron Kinley, CB	2020		
Pete Williams, HB	1949	Cameron Kinley, CB # Did not attend due to Senior Bowl	2020	Peter Nestrowitz, OG	2020
Pete Williams, HB	1949		2020		2020
Pete Williams, HB EAST-WEST SHRINE GAME		# Did not attend due to Senior Bowl	2020	Peter Nestrowitz, OG	2020
Pete Williams, HB EAST-WEST SHRINE GAME Bill Ingram, B	1925	# Did not attend due to Senior Bowl * Outstanding Defensive Player	2020_	Peter Nestrowitz, OG U.S. Bowl (Washington, D.C.)	
Pete Williams, HB EAST-WEST SHRINE GAME Bill Ingram, B Phil Ryan, E	1925 1949	# Did not attend due to Senior Bowl * Outstanding Defensive Player JAPAN BOWL		Peter Nestrowitz, OG	2020
Pete Williams, HB EAST-WEST SHRINE GAME Bill Ingram, B Phil Ryan, E Bill Powers, B	1925 1949 1950	# Did not attend due to Senior Bowl * Outstanding Defensive Player JAPAN BOWL Chet Moeller, DB	1975	Peter Nestrowitz, OG U.S. Bowl (Washington, D.C.)	
Pete Williams, HB EAST-WEST SHRINE GAME Bill Ingram, B Phil Ryan, E Bill Powers, B Walter Gragg, T	1925 1949 1950 1951	# Did not attend due to Senior Bowl * Outstanding Defensive Player JAPAN BOWL Chet Moeller, DB Jeff Sapp, MG	1975 1976	Peter Nestrowitz, OG U.S. Bowl (Washington, D.C.)	
Pete Williams, HB EAST-WEST SHRINE GAME Bill Ingram, B Phil Ryan, E Bill Powers, B	1925 1949 1950	# Did not attend due to Senior Bowl * Outstanding Defensive Player JAPAN BOWL Chet Moeller, DB	1975	Peter Nestrowitz, OG U.S. Bowl (Washington, D.C.)	





FOOTBALL HONORS

FIRST-TEAM ALL-AMERICANS

FIRST-TEAM ALL-A	
Year	Player
1907	Bill Dague, E
1908	Ed Lange, QB
1908	Percy Northcroft, T
1911	Jack Dalton, FB
1913	John (Babe) Brown, G
1917	Ernest Von Heimberg, E
1918	Lyman (Pop) Perry, G
1918	Wolcott Roberts, HB
1922	Wendell Taylor, E
1926	Tom Hamilton, HB
1926	Frank Wickhorst, T
1928	Eddie Burke, G
1934	Buzz Borries, HB
1934	Slade Cutter, T
1943	George Brown, G
1943	Don Whitmire, T
1944	Ben Chase, G
1944	Bobby Jenkins, HB
1944	Don Whitmire, T
1945	Dick Duden, E
1945	Dick Scott, C
1947	Dick Scott, C
1952	Steve Eisenhauer, G
1953	Steve Eisenhauer, G
1954	Ronnie Beagle, E
1955	Ronnie Beagle, E
1957	Bob Reifsnyder, T
1957	Tom Forrestal, QB
1960	Joe Bellino, HB
1961	Greg Mather, E
1963	Roger Staubach, QB
1975	Chet Moeller, DB
1983	Napoleon McCallum, HB
1985	Napoleon McCallum, HB

FIRST-TEAM ACADEMIC ALL-AMERICANS

Year	Player
1953	Steve Eisenhauer, G
1957	Tom Forrestal, QB
1958	Joe Tranchini, QB
1969	Daniel Lee Pike, RB
1980	Theodore Dumbauld, LB
2010	John Dowd, OG
2011	John Dowd, OG
2012	Keegan Wetzel, OLB
2015	Thomas Wilson, WR
2019	Eric Cal, C
2019	Travis Brannan, SB

NCAA POSTGRADUATE SCHOLARSHIP WINNERS

Year	Player
1965	William Patrick Donnelly, FB
1969	William Henry Newton, HB
1970	Daniel Lee Pike, RB
1975	Timothy Scott Harden, DE
1976	Chester Charles Moeller II, DB
1981	Theodore E. Dumbauld, LB
1999	Terrence Anderson, C
2011	John Dowd, OG

*

MAXWELL TROPHY

Awarded annually to "the outstanding college football player in the nation," is presented by the Maxwell Club of Philadelphia.

Year	Player
1954	Ronald G. Beagle, E
1957	Robert H. Reifsnyder, T
1960	Joseph M. Bellino, HB
1963	Roger T. Staubach, QB

NATIONAL FOOTBALL FOUNDATION SCHOLAR-ATHLETES

Year	Player
1963	Joe Ince, HB
1965	Allen Roodhouse, HB
1969	Daniel Lee Pike, RB
1974	Timothy Scott Harden, DE
1980	Theodore E. Dumbauld, LB
1991	Carl Voss, OG
1999	Terrence Anderson, C
2011	John Dowd, OG
2015	E.K. Binns, OG

THEODORE ROOSEVELT AWARD

Year	Player
1976	Thomas J. Hamilton, HB
1984	William Porter Lawrence, HB
2000	Roger Staubach, QB

RHODES SCHOLARS

Year	Player
1929	Francis Rahr Duborg, G
1947	Stansfield Turner, G

FOOTBALL HALL OF FAME

Each year the National Football Foundation honors former college football players and coaches who rank among the greats of the game and inducts them into its Hall of Fame. Since inductions began in 1951, 22 former Naval Academy players and two coaches have been honored in the Hall of Fame.

Year	Player (Years Played)
1951	Gil Dobie, Head Coach (1917-19)
1951	John H. Brown, G (1910-13)
1956	Don Whitmire, T (1943-44)
1960	Fred Borries, HB (1932-34)
1965	Thomas J. Hamilton, HB (1924-26)
1967	Slade D. Cutter, T (1932-34)
1968	Jonas H. Ingram, FB (1906)
1970	Frank H. Wickhorst, T (1924-26)
1970	John Patrick Dalton, FB (1908-11)
1971	Clyde Scott, HB (1944-45)
1973	William Ingram, HB (1916-18)
1977	Joseph M. Bellino, HB (1958-60)
1981	Roger T. Staubach, QB (1962-64)
1985	George Brown, G (1942-43)
1985	Anthony (Skip) Minisi, HB (1945)
1986	Ron Beagle, E (1953-55)
1987	Dick Scott, C (1945-47)
1994	Steve Eisenhauer, G (1952-53)
1997	Bob Reifsnyder, T (1956-57)
2000	Dick Duden, E (1943-45)
2003	Napoleon McCallum, RB (1981-85)
2004	George Welsh, QB and Head Coach
	(1953-55 and 1973-81)
2010	Chet Moeller, DB (1973-75)
2013	Wayne Hardin, Head Coach (1959-64)

JAMES E. SULLIVAN AWARD

Year		Player
2016	Keenan Re	ynolds, QB

GOLD MEDAL HONORS

Year	Player
1970	Thomas J. Hamilton, HB
1979	William Porter Lawrence, B
1990	Thomas Hinman Moorer, T
2007	Roger Staubach, QB

GTE ACADEMIC ALL-AMERICA HALL OF FAME

١.	Year	Player (Years Played)
ľ	1992	Steve Eisenhauer, G (1952-53)





MAJOR AWARDS

★ TEAM AWARDS ★

THE VICE ADMIRAL WILLIAM P. MACK AWARD

The Vice Admiral William P. Mack Award is given annually to the Navy football player who has shown the most improvement during spring practice. The award was initiated in 1976 and is named in honor of Vice Admiral Mack, the Naval Academy Superintendent from 1972-75, and a strong supporter of the school's intercollegiate athletic program.

	ack, the Naval Academy Superintendent from 1972-75,
	pporter of the school's intercollegiate athletic program.
Year	Recipient
1976	Kelvin Graham, DL
1977	Ed Reid, DE
1978	John Taylor, OT
1979	Ted Dumbauld, LB
1980	Curt Gainer, TE
1981	Ken Fancher, LB
1982	Jeff Johnson, OG
1983	Rick Pagel, DE
1984	John Carroll, DB
1985	Chris Castelli, OG
1986	Enoch Blazis, NG John Nobers, QB
1987	
1988	Bert Pangrazio, FB
1989 1990	Steve Tazza, DB Dave Christel, DT
1990	
1991	Robert Goodson, DT Greg Hubbard, OG
1992	James Spaman, TE
1993	Ross Scott, WR
1994	Shaun Stephenson, WR
1996	Charles Fisher, DB
1990	Gary Lane, DB
1998	Keith Mier, LB
1999	Ron Winchester, OT
2000	Josh Bock, SB
2000	Jeff Gaddy, WR
2001	Lane Jackson, LB
2003	Bobby McClarin, LB
2004	Lord Cole, CB
2005	Tye Adams, DE
2006	Andrew McGinn, OT
2007	Paul Bridgers, OT
2008	Craig Schaefer, OLB
2009	Tyler Simmons, LB
2010	Dylon Porlas, DB
2011	Trey Miller, QB
2012	George Jamison, DB
2013	Bernie Sarra, NG
2014	Jamir Tillman, WR
2015	Will Worth, QB
2016	Anthony Villalobos, DE
2017	Bryan Hammond, FB
2018	Griffin Baumoel, LB
2019	Jackson Perkins, DE
2020	No spring football due to the coronavirus
2021	Will Harbour, LB

THE E.E. RIP MILLER AWARD

The E.E. Rip Miller Award is presented to the season's most valuable player as voted on by his teammates..

Year	Recipient
1986	Vince McBeth, LB
1987	Matt Felt, C
1988	Mark Pimpo, LB
1989	David Lowe. OLB
1990	Alton Grizzard, QB

1001	Dimon Ondon I D
1991	Byron Ogden, LB
1992	Chad Chatlos, DB
1993	Jason Van Matre, QB
1994	Damon Dixon, WR
1995	Andy Thompson, DB
1996	Ben Fay, QB
1997	Michael Ogden, DL
1998	Jason Snider, DL
1999	Chris Lepore, DB
2000	Chris Lepore, DB
2001	Ed Malinowski, QB
2002	Bryce McDonald, FB
2003	Craig Candeton, QB
2004	Aaron Polanco, QB
2005	Lamar Owens, QB
2006	David Mahoney, OLB
2007	Reggie Campbell, SB
2008	Shun White, SB
2009	Ross Pospisil, LB
2010	Greg Jones, WR
2011	Jabaree Tuani, DE
2012	Keenan Reynolds, QB
2013	Keenan Reynolds, QB
2014	Keenan Reynolds, QB
2015	Keenan Reynolds, QB
2016	Will Worth, QB
2017	Malcolm Perry, SB / QB
2018	Malcolm Perry, SB / QB
2019	Malcolm Perry, QB
2020	Diego Fagot, LB

THE ROGER STAUBACH AWARD

The Roger Staubach Award is presented to the varsity football player who demonstrated consistent, outstanding leadership and an "Expect to Win" attitude in contributing to the team's success during the season and embodied honor, courage and commitment on and off the playing field.

noid.	
Year	Recipient
2003	Eddie Carthan, OLB
2004	Bobby McClarin, LB
2005	Eric Shuey, P
2006	Jeremy McGown, DB
2007	Zerbin Singleton, SB
2008	Tyree Barnes, WR
2009	Ross Pospisil, LB
2010	Wyatt Middleton, DB
2011	Jabaree Tuani, DE
2012	Keegan Wetzel, OLB
2013	Keenan Reynolds, QB
2014	Paul Quessenberry, DE
2015	Keenan Reynolds, QB
2016	Will Worth, QB
2017	D.J. Palmore, OLB
2018	Ford Higgins, C
2019	Nizaire Cromartie, Raider
2020	Jackson Perkins, DE

OUTSTANDING LINEMAN AWARD (FORMERLY THE FRITZINGER AWARD)

The Outstanding Lineman Award is presented annually to a member of the graduating class who, as a football interior lineman, has excelled as a student-athlete and has contributed to the overall team leadership and spirit.

Year	Recipient
1991	Michael Davis, OG
1992	Bob Kuberski, DE
1993	Blair Sokol, OT

1994	Dean Wakeham, OT
1995	Andy Person, DE
1996	Thomas Poulter, DE
1997	Michael Ogden,DE
1998	Blaine Kindler, OG
1999	Kostas Hatzidakis, OT
2000	Brad Wimsatt, DT
2001	Brian Schulz, C
2002	Derek Jaskowiak, OT
2003	Josh Goodin, OG
2004	August Roitsch, OG
2005	Jeremy Chase, DE
2006	John Chan, DE
2007	Antron Harper, C
2008	Anthony Gaskins, OG
2009	Michael Walsh, DE
2010	Jeff Battipaglia, OT
2011	John Dowd, OG
2012	Josh Cabral, OG
2013	Travis Bridges, NG
2014	Jake Zuzek, OG
2015	Joey Gaston, OT
2016	Blake Copeland, OT
2017	Tyler Sayles, DE
2018	Jarvis Polu, DE
2019	Ford Higgins, C
	David Forney, OG
2020	Peter Nestrowitz, OG
·	

THE JOE BELLINO AWARD

The Joe Bellino Award is presented to the varsity football player varsity football player whose inspiring on-the-field performance made a significant impact on the team and contributed to its overall success during the season.

Year	Recipient
2003	Craig Candeto, QB
2004	Kyle Eckel, FB
2005	Lamar Owens, QB
2006	Brian Hampton, QB
2007	Adam Ballard, FB
2008	Shun White, SB
2009	Bobby Doyle, SB
2010	Ricky Dobbs, QB
2011	Alexander Teich, FB
2012	Gee Gee Greene, SB
2013	DJ Sargenti, LB
2014	Parrish Gaines, S
2015	Bernard Sarra, NG
2016	Toneo Gulley, SB
2017	Zach Abey, QB
2018	Taylor Heflin, LB
2019	Jackson Pittman, NG
2020	Diego Fagot, LB

THE JEFFREY KORN MEMORIAL SCHOLAR-ATHLETE AWARD

The Jeffrey Korn Memorial Scholar-Athlete Award is presented to the first classman on the team who has demonstrated excellence both in the classroom and on the football field.

Year	Recipient
1984	Chris Weiler, SE
1985	Greg Schildmeyer, TE
1986	Mike Ray, FL
1987	Mike Musser, DT
1988	Kevin Voss, TE
1989	Steve Tazza, DB
1990	Frank Schenk, K

MAJOR AWARDS

1991	B.J. Mason, WR
1992	Mike Kozub, FB
1993	Steve Lipsey, DB
1994	Chris Hart, DB
1995	Brian Schrum, P
1996	Scott Zimmerman, OT
1997	Jason Covarrubias, P
1998	Tom Vanderhorst, K
1999	Terrence Anderson, C
2000	Brad Wimsatt, DT
2001	Matt Berger, DT
2002	Grant Moody, OG
2003	Eli Sanders, S
2004	Jeff Vanak, DE
2005	Marshall Green, OT
2006	Tyler Tidwell, OLB
2007	Irv Spencer, LB
2008	Rashawn King, CB
2009	Craig Schaefer, OLB
2010	Kyle Delahooke, P
2011	Aaron Santiago, SB
2012	Keegan Wetzel, OLB
2013	Cody Peterson, LB
2014	Shakir Robinson, S
2015	E.K. Binns, OL
2016	Jamir Tillman, WR
2017	Michah Thomas, LB
2018	Andrew Wood, OT
2019	Travis Brannan, SB
2020	Cameron Kinley, CB

THE NAPOLEON MCCALLUM AWARD

The Napoleon McCallum Award is presented to the Navy varsity football player of the graduating class who has gained the most allnumose yards in his career

purpose yards in his career.	
Year	Recipient
2003	Tony Lane, SB
2004	Kyle Eckel, FB
2005	Marco Nelson, SB
2006	Jason Tomlinson, WR
2007	Reggie Campbell, SB
2008	Shun White, SB
2009	Bobby Doyle, SB
2010	Ricky Dobbs, QB
2011	Alexander Teich, FB
2012	Gee Gee Greene, SB
2013	Marcus Thomas, SB
2014	Noah Copeland, FB
2015	Keenan Reynolds, QB
2016	Dishan Romine, SB
2017	Chris High, FB
2018	Zach Abey, QB / WR
2019	Malcolm Perry, QB
2020	Nelson Smith, FB

THE RON WINCHESTER UNSUNG HERO AWARD

The Ron Winchester Unsung Hero Award is presented to an unheralded senior recognized as an over achiever and role model, as selected by a vote of his teammates.

Year	Recipient
2005	Ed Kotulski, DE
2006	Anthony Piccioni, LB
2007	Jonathan Alvarado, LB
2008	Jarod Bryant, QB
2009	Cameron Marshall, DE
2010	Trey Grissom, LB

*

2011	Brian Bllick, S
2012	John Howell, SB
2013	Cody Peterson, LB
2014	Brendan Dudeck, WR
	James Britton, S
2015	Will Anthony, DE
2016	Ryan Harris, LB
2017	Conrey Meagher, WR
2018	Buck Elliiott, DE
2019	Paul Carothers, LB
2020	Chase Parrish, WR

TONY RUBINO SILVER HELMET AWARD Presented to Navy's Most Valuable Player by the Annapolis Touchdown

Club.	
Year	Recipient
1957	Ned Oldham
1958	George Fritzinger
1959	Joe Bellino
1960	Joe Bellino
1961	Greg Mather
1962	Roger Staubach
1963	Roger Staubach
1964	Roger Staubach
1965	Fred Mousally
1966	Don Downing
1967	John Cartwright
1968	Michael Letteri
1969	Daniel Pike
1970	Jim McNallen
1971	Glen Nardi
1972	Cleveland Cooper
1973	Bert Calland
1974	Chet Moeller
1975	Chet Moeller
1976	Jeff Sapp
1977	Joe Gattuso
1978	Phil McConkey
1979	Charlie Thornton
1980	Frank McCallister
1981	Eddie Meyers
1982	Andy Ponseigo
1983	Napoleon McCallum
1984	Chris Weller
1985	Napoleon McCallum
1986	Vince McBeth
1987	Matthew Felt
1988	Troy Holland
1989	David Lowe
1990	Alton Grizzard
1991	Jason Van Mare
1992.	Bob Kuberski
1993	Javier Zuluaga
1994	Shane Halloran
1995	Sean Andrews
1996	Clint Bruce
1997	Chris McCoy
1998	Jason Snider
1999	Terrance Anderson
2000	Chris Lepore
2001	Brian Madden
2002	Craig Candeto
2003	Craig Candeto
2004	Josh Smith
2005	Lamar Owens
2006	David Mahoney
2007	Reggie Campbell
2001	reggie dampbei

2008	Shun White
2009	Ross Pospisil
2010	Ricky Dobbs
2011	Jabari Tuani
2012	Keegan Wetzel
2013	Keenan Reynolds
2014	Keenan Reynolds
2015	Keenan Reynolds
2016	Will Worth
2017	D.J. Palmore
2018	Sean Williams
2019	Malcolm Perry
2020	Was not awarded due to COVID-19

FOOTBALL NAVY 2021

MAJOR AWARDS

★ NAAA AWARDS ★

FOOTBALL PLAYERS WHO WON THE THOMPSON TROPHY

Presented to the midshipman, male or female, declared by the Association's Athletic Committee to have done the most during the year for the promotion of athletics at the Naval Academy.

1893	Name-Class C.S. Bookwalter '94	Other Varsity Sport Crew
1894	A.G. Kavanagh '94	CIEW
1895	F.D. Karns '95	Crew/Track
1896	L.C. Palmer '96	Crew/Track
1897	J.W. Powell '97	Crew
1898	John Halligan Jr. '98	Crew
1899	J.K. Taussig '99	Track
1900	F.D. Berrien '00	Track/Baseball
1901	R. Williams '01	Crew
1902	N.E. Nichols '02	Crew
1903	F.H. Potett '03	Baseball
1904	W.F. Halsey Jr. '04	
1905	J.C. Farley '05	Crew
1906	D.L. Howard '06	
1907	H.L. Spencer '07	Baseball
1908	A.H. Douglas '08	Baseball
1909	P.W. Northcroft '09	Track
1910	E.D. Wilson '11	
1911	Frank Loftin '11	Wrestling/Crew
1912	D.W. Hamilton '12	Lacrosse
1914	K.P. Gilcrest '14	Lacrosse
1917	E.W. Miles '18	Football
1918	E.W. Miles '18	Football
1919	W.A. Ingram '20	Crew
1920	E.D. Graves Jr. '21	Crew
1921	E.P. Moore '21	Crew
1922	E.E. Larson '22	Lacrosse
1923	H.A. Bolles '23	Crew
1924	S.G. Barchet '24	Baseball
1927	T.J. Hamilton '27	Basketball/Baseball
1928	E.A. Hannigan '28	Baseball
1929	E.W. Parish Jr. '29	Lacrosse
1930	C.W. Hughes '30	Wrestling
1931	R.M. Bowstrom '31	Basketball
1932	M.H. Tuttle '32	Daskethall
1934		Track
1935	J.J. Waybright '34 W.C. Clark '35	
		Lacrosse
1935	R.E. Dornin '35	Basketball/Lacrosse
1936	C.M. Fellows '36	Basketball/Lacrosse
1937	A.H. Soucek '37	Lacrosse
1938	W.T. Ingram '38	Basketball/Baseball
1939	L.D. Cooke '39	Baseball
1940	E.S. Gillette Jr. '40	Lacrosse
1941	H.A. Harwood '42	Baseball
Dec. '41	W.M. Chewning '42	
1942	R.J. Zoeller '43	Basketball
1943	A.S. Cameron '44	Track
1944	B.S. Martin '46	Track
1945	D.A. Barksdale '46	Boxing/Lacrosse
1946	D.B. Whitmire '47	
1948	R.U. Scott '48	Track
1950	P.J. Ryan '50	Lacrosse
1951	W.C. Earl '51	Lacrosse
1952	R.P. McDonald' 52	Lacrosse
1954	F.J. Franco Jr. '54	E0010330
1955	J.A. Gattuso '55	Wrestling
1956	G.T. Welsh' 56	Baseball
1959	Raymond Wellborn '59	Dasendii
1707	raymonu wendom 59	
1961	Joseph Bellino '61	Baseball

1962	John Hewitt '62	Lacrosse
1963	Roger Staubach '65	Basketball/Baseball
1964	Roger Staubach '65	Baseball
1965	Roger Staubach '65	Baseball
1966	Roger Bickel '66	
1968	William Dow '68	Basketball
1970	Daniel Pike '70	Lacrosse
1972	Charles Voith '73	Lacrosse
1974	Cleveland Cooper '75	
1976	Chester Moeller '76	
1977	Jeffrey Sapp '77	
1978	Joseph Guttuso Jr. '78	
1979	Phil McConkey '79	Outdoor Track
1981	Theodore Dumbauld '81	
1984	Andrew Ponseigo '84	Baseball
1997	Benjamin Fay' 97	
2000	Terrence Anderson' 00	
2003	Craig Candeto '04	Baseball
2005	Aaron Polanco '05	
2008	Zerbin Singleton '08	
2010	Ricky Dobbs '11	
2014	Keenan Reynolds '16	
2016	Keenan Reynolds '16	
2017	Will Worth '17	
2020	Malcolm Perry '20	
	·	

FOOTBALL PLAYERS WHO WON THE NAAA SWORD

Presented to the midshipman of the graduating class declared by the Association's Athletic Committee to have personally excelled in athletics during his years of varsity competition.

unencs during his years or varsity compeniion.			
Year	Name-Class	Other Varsity Sport	
1893	C.S. Bookwalter '94	Crew	
1894	A.G. Kavanagh '94		
1895	F.D. Karns '95	Crew/Track	
1896	L.C. Palmer '96	Crew/Track	
1897	A.H. McCarthy '97	Crew	
1898	W.B. Tardy '98		
1899	S. Gannon '00	Crew	
1900	C.T. Wade '00	Track	
1901	O.W. Fowler '01		
1902	E.S. Land '02	Crew	
1903	F.V. McNair '03	Baseball/Track	
1904	K. Whiting '05	Track	
1907	J.H. Ingram '07	Crew/Track	
1908	W.H. Dague Jr .'08	Baseball	
1909	R.E. Jones '09	Baseball	
1911	P.V. Weems '12	Wrestling/Crew	
1912	J.P. Dalton '12	Track	
1913	J.L. Hall '13	Basketball/Baseball	
1914	J.H. Brown Jr. '14	Crew/Track	
1915	H.E. Overesch '15	Basketball/Crew	
1916	M.A. Kercher '16	Crew	
1917	C.O. Ward '17	Wrestling/Crew	
1918	H.M. Martin '19	Basketball/Lacrosse	
1919	W.A. Ingram '20	Crew	
1920	H. Clark '21	Lacrosse	
1922	C.W. King '22	Crew	
1923	I.C. McKee '24	Basketball/Baseball	
1924	I.C. McKee '24	Basketball/Baseball	
1925	C.F. Chillingsworth '25	Crew	
1926	R.N. Flippin '26	Basketball/Lacrosse	
1927	D.T. Eddy '28	Crew	
1928	H.F. Ransford '28	Lacrosse	
1929	T.R. Wilson '29	Baseball	
1930	B.F. Swan '30	Boxing/Lacrosse	
1931	A.D. Gray '31	Crew	

1932	G.W. Underwood '32	Track
1933	W.R. Kane '33	Wrestling/Track
1934	H.Q. Murray '34	Lacrosse
1935	F. Borries Jr. '35	Basketball/Baseball
1936	L.B. Robertshaw '36	Basketball
1937	W.T. Ingram '38	Basketball/Baseball
1938	F.C. Lynch '38	Basketball/Track
1939	L.C. Powell '39	Baseball
1940	A.A. Bergner '40	Boxing/Wrestling/Lax
Dec. '41	S.H. Werner '42	Baseball
1942	W.S. Busik '43	Basketball
1944	G.C. Brown Jr. '45	Track
1946	H.R. Duden Jr. '47	Basketball/Baseball
1947	J.H. Carrington '48	Swimming/Lax
1948	E.N. Smith' 48	Wrestling/Track
1950	W.F. Hawkins '50	Baseball
1951	J.C. Hunt Jr. '51	Wrestling/Lax
1952	F.C. Davis '52	Basketball/Track
1956	Ronald Beagle '56	Lacrosse
1958	A.A. Stremic '58	Wrestling
1961	Joseph Bellino '61	Baseball
1962	Greg Mather '62	Track
1964	Thomas Lynch '64	Brigade Boxing
1965	Roger Staubach '65	Baseball
1968	Terrence Murray '68	Track/Baseball
1971	John McNallen '71	Lacrosse
1976	Chester Moeller '76	
1982	Edward Meyers '82	
1984	Andrew Ponseigo '84	Baseball
1986	Napoleon McCallum '85	
1991	Alton Grizzard '91	
1998	Christopher McCoy '98	
2004	Craig Candeto '04	Baseball
2007	David Mahoney '07	
2016	Keenan Reynolds '16	
2020	Malcolm Perry '20	
NOTE: "gra	aduating class" requirement	added in 1952

NOTE: "graduating class" requirement added in 1952

FOOTBALL PLAYERS WHO WON THE **COACHES' CALVERT AWARD**

Presented by the Naval Academy Athletic Association in honor of Vice Admiral James Calvert, Superintendent of the Naval Academy (1968-72), to the varsity letterman of the graduating class selected by the varsity coaches as having persevered the most in his or her career.

Year	Name, Cla	
1994	Jason Van Matre '94	
1999	Thomas Vanderhorst '99	







 \bigstar



*

*

RES

1879	(0-	-0-1)
Captain: Bill Maxwell		
D11 Baltimore Athletic Club	T	0-0
1882		[1-0]
Coach: Vauix Carter Captain: Alex Jackson		
N30 Johns Hopkins	W	8-0
1883 Captain: Frank Hill		(0-1)
N29 Johns Hopkins	L	0-2
1884 Captain: Jim Kittrel		(1-0)
N27 Johns Hopkins	W	9-6
1885		(1-2)
Captain: Cornelius Billings		
St. John's College (Md.)	W	46-10
N26 Johns Hopkins		8-12

188	6		[3-3]		
Capta	Captain: Clarence Stone				
	St. John's College (Md.)	W	12-0		
	Johns Hopkins	W	6-0		
	St. John's College (Md.)	L	0-4		
N25	Johns Hopkins	W	15-14		
	Princeton (2nd Team)	L	0-30		
	Gallaudet (Kendall)	L	0-16		

1887		(3-1)
Captain: George Hayward		
St. John's College (Md.)	W	4-0
St. John's College (Md.)	W	24-0
Johns Hopkins	W	8-0
Princeton (2nd Team)	L	5-22

	[1-4]
L	4-6
W	4-0
L	12-25
L	9-20
L	6-22
	L W L L

1889		L4	- - <u> </u>
Captain: Albertus Catlin			
	St. John's College (Md.)	W	20-10
	Johns Hopkins	W	36-0
N9	Dickinson	T	0-0
	Lehigh	L	6-26
D7	Virginia	W	26-6
	Washington All-Stars	W	24-0

1890		(5	-1-1]
Capta	ain: Charles Emrich		
	St. John's College (Md.)	W	45-0
	Georgetown	W	70-4
N8	Dickinson	W	32-6
	Columbia Athletic Club	T	6-6
	Kendall	W	24-0
	Lehigh	L	4-24
N29	at Army *##	W	24-0
	Army-Navy Game		
	Army-Navy Game e Plain - West Point, N.Y.		

189	1		(5-2)	
Capta	Captain: Charles Macklin			
	St. John's College (Md.)	W	28-6	
	Rutgers	W	21-12	
	Gallaudet (Kendall)	W	6-0	
N11	Georgetown	W	16-4	
N14	Dickinson	W	34-4	
	Lafayette	L	0-4	
N28	Army ##	L	16-32	
## Tho	ompson Stadium - Annapolis, Md.			

Coach: Ben Crosby		
Captain: Martin Trench		
Pennsylvania	L	0-16
Princeton	L	0-28
Lafayette	W	22-4
Franklin & Marshall	W	24-0
Rutgers	W	48-12
Georgetown	W	40-0
N26 Army ##	W	12-4
## The Plain - West Point, N.Y.		

	h: Josh Hartwell ain: Art Kavanagh		(5-3)
	Pennsylvania	L	0-34
014	Dickinson	W	26-0
	Virginia	W	28-0
	Lehigh	L	6-12
	Georgetown	W	22-10
	Franklin & Marshall	W	34-6
	Virginia	L	0-12
D2	Army ##	W	6-4
## Th	omnson Stadium - Annanolis Md		

185 Coac	h: Bill Wurtenburg	[4-1-2]	
Capt	ain: Mike McCormick		
	Elizabeth Athletic Club	T	6-6
	Georgetown	W	12-0
	Pennsylvania	L	0-12
	Carlisle Indians	W	8-0
N11	Lehigh	W	10-0
	Penn State	T	6-6
	Baltimore City College	W	30-6
	, ,		

(5-2)
W	6-0
W	34-0
W	68-0
W	34-0
W	1-0
L	6-10
L	4-6
	W W W

(5-3)		
L	0-8	
W	49-0	
W	50-0	
L	0-6	
W	40-6	
W	24-10	
W	11-5	
L	6-18	
	W L W	

1902

1903

	h: Bill Armstrong ain: Johnny Halligan		<u>(8-1)</u>
	Princeton	L	0-28
	Penn Reserves	W	22-0
	Princeton Reserves	W	6-0
O20	Penn State	W	40-0
	Rutgers (Forfeit)	W	1-0
	Virginia	W	4-0
	Maryland State	W	38-0
	Lehigh	W	28-6
	White Squadron	W	8-0

	h: Bill Armstrong ain: Charles Fischer		<u>[7-1]</u>
08	Bucknell	W	11-0
015	Princeton	L	0-30
022	Penn State	W	16-11
029	Lafayette	W	18-0
N5	Columbian Col. (G.W.)	W	52-5
N12	Lehigh	W	6-5
N19	at Virginia	W	6-0
N24	VMI	W	21-5

	Coach: Bill Armstrong ain: Ward Wortman	(<u>5-3)</u>
07	Princeton	L	0-5
014	Georgetown	W	12-0
021	Penn State	W	6-0
028	Lafayette	L	0-5
N4	North Carolina	W	12-0
N11	Trinity (Conn.)	W	35-0
N18	Lehigh	W	24-0
D2	vs. Army ##	L	5-17
## Fra	nklin Field - Philadelphia. Pa.		

	h: Garrett Cochran ain: Orie Fowler		<u>6-3)</u>
06	Baltimore Med. College	W	6-0
013	Princeton	L	0-5
020	Georgetown	W	6-0
024	Lehigh	W	15-0
N3	Washington & Jefferson	W	18-0
N10	Penn State	W	44-0
N17	Columbia	L	0-11
N21	Pennsylvania	L	6-28
D1	Avs. rmy ##	W	11-7
## Fra	nklin Field - Philadelphia, Pa.		

	11 h: Doc Hillebrand ain: Neil Nichols	(6	<u>-4-1]</u>
O5	Georgetown	Т	0-0
09	St. John's College (Md.)	W	28-2
012	Yale	L	0-24
019	Lehigh	W	18-0
021	Pennsylvania	W	6-5
026	Penn State	L	6-11
N2	Dickinson	W	12-6
N9	Carlisle Indians	W	16-5
N16	Washington & Jefferson	W	17-11
N20	Columbia	L	5-6
N30	vs. Army ##	L	5-11
## Fra	nklin Field - Philadelphia, Pa.		

Coach: Doc Hillebrand Captain: Charles Belknap					
S27	Georgetown	L	0-4		
04	Princeton	L	0-11		
015	Lehigh	T	5-5		
022	Pennsylvania	W	10-6		
025	Dickinson	L	0-6		
N1	Penn State	L	0-6		
N8	Lafayette	W	12-11		
N15	Bucknell	L	0-23		
N22	Columbia	L	0-5		
N29	vs. Army ##	L	8-22		
## Franklin Field - Philadelphia, Pa.					

[2-7-1]

[4-7-1]

010	Gallaudet	W	18-0
014	Virginia	W	6-5
017	Dickinson	W	5-0
021	Baltimore Med. College	T	0-0
024	Lafayette	L	5-6
028	Georgetown	L	5-12
031	Penn State	L	0-17
N4	N.Y. Naval Militia	W	28-0
N7	Washington & Jefferson	L	0-16
N14	Bucknell	L	5-23
N21	Virginia Tech	L	0-11
N28	vs. Army ##	L	5-40

	4 h: Paul Dashiell ain: Lou Farley	[7	<u>-2-1)</u>
08	VMI	W	12-0
012	Marine Officers	W	68-0
015	Princeton	W	10-9
019	St. John's College (Md.)	W	23-0
022	Dickinson	T	0-0
029	Swarthmore	L	0-9
N5	Penn State	W	20-9
N12	at Virginia	W	5-0
N19	Virginia Tech	W	11-0
N26	vs. Army ##	L	0-11
## Fra	nklin Field - Philadelphia, Pa.		





45-6

1016

W

ALL-TIME SCORES

	h: Paul Dashiell ain: Douglas Howard	(10	<u>-1-1)</u>
07	VMI	W	34-0
011	St. John's College (Md.)	W	29-0
014	Dickinson	W	6-0
018	Western Maryland	W	29-0
021	North Carolina	W	38-0
025	Maryland Aggies	W	17-0
028	Swarthmore	L	5-6
N4	Penn State	W	11-5
N11	Bucknell	W	34-0
N18	Virginia	W	22-0
N25	Virginia Tech	W	12-6
D2	vs. Army ##	T	6-6
## Do	Imor Stadium - Drincoton N I		

Palmer Stadium - Princeton, N.J.

1906		[8-	2-2]		
Coac	Coach: Paul Dashiell				
Capta	ain: Herbert Spencer				
06	Dickinson	Т	0-0		
010	Maryland Aggies	W	12-0		
013	Princeton	L	0-5		
017	St. John's College (Md.)	W	34-0		
020	Lehigh	W	12-0		
024	Western Maryland	W	31-0		
027	Bucknell	T	0-0		
N3	Penn State	L	0-5		
N10	Swarthmore	W	5-4		
N17	North Carolina	W	40-0		
N24	Virginia Tech	W	5-0		
D1	vs. Army ##	W	10-0		
## Franklin Field - Philadelphia, Pa.					

1907 Coach: Joe Reeves Captain: Arch Douglas		(9-	·2-1 <u>]</u>		
02	St. John's College (Md.)	W	26-0		
O5	Dickinson	W	15-0		
09	Maryland Aggies	W	12-0		
012	Vanderbilt	T	6-6		
016	St. John's College (Md.)	W	12-0		
019	Harvard	L	0-6		
026	Lafayette	W	17-0		
N2	West Virginia	W	6-0		
N9	Swarthmore	L	0-18		
N16	Penn State	W	6-4		
N23	Virginia Tech	W	12-0		
N30	vs. Army ##	W	6-0		
## Fra	## Franklin Field - Philadelphia, Pa.				

<u>1908</u> (9-2-1)Coach: Frank Berrien Captain: Percy Northcroft

O3	Rutgers	W	18-0
04	St. John's College (Md.)	W	22-0
010	Dickinson	W	22-0
014	Maryland Aggies	W	57-0
017	Lehigh	W	16-0
024	Harvard	T	6-6
028	George Washington	W	17-0
031	Carlisle Indians	L	6-16
N7	Villanova	W	30-6
N14	Penn State	W	5-0
N21	Virginia Tech	W	15-4
N28	vs. Army ##	L	4-6
## Fra	nklin Field - Philadelphia, Pa.		

190	19	[4-	-3-1)	
Coach: Frank Berrien				
Capta	ain: George Meyer			
06	St. John's College (Md.)	W	16-6	
09	Rutgers	W	12-3	
016	Villanova	L	6-11	
023	Virginia	L	0-5	
O30	Princeton	L	3-5	
N6	Washington & Jefferson	T	0-0	
N13	Western Reserve	W	17-6	

Davidson

Army (cancelled)

N20

191	(8-	-0-1)				
	Coach: Frank Berrien					
Capta	nin: T. Starr King					
01	St. John's College (Md.)	W	16-0			
08	Rutgers	T	0-0			
015	Washington & Jefferson	W	15-0			
022	Virginia Tech	W	3-0			
029	Western Reserve	W	17-0			
N5	Lehigh	W	30-0			
N12	Carlisle Indians	W	6-0			
N19	New York University	W	9-0			
N26	vs. Army ##	W	3-0			
## Fra	nklin Field - Philadelphia, Pa.					

191	1	[6-	<u>0-3,</u>	
Coach: Doug Howard				
Capta	ain: Jack Dalton			
07	Johns Hopkins	W	27-	
011	St. John's College (Md.)	W	21-	
014	Washington & Jefferson	W	16-	
021	Princeton	T	0-0	
028	Western Reserve	T	0-0	
N4	N.C. State	W	17-	
N11	West Virginia	W	32-	
N18	Penn State	T	0-0	
N25	vs. Army ##	W	3-0	
## Fra	anklin Field - Philadelphia, Pa.			

191	2	[6-3)
	h: Doug Howard		
Capta	ain: Pete Rodes		
05	Johns Hopkins	W	7-3
012	Lehigh	L	0-14
019	Swarthmore	L	6-21
026	Pittsburgh	W	13-6
N1	Western Reserve	W	7-0
N9	Bucknell	L	7-17
N16	N.C. State	W	40-0
N23	New York University	W	39-0
N30	vs. Army ##	W	6-0
## Fra	nklin Field - Philadelphia, Pa.		

	3 h: Doug Howard ain: K.P. Gilchrist	[7	-1-1)
04	Pittsburgh	T	0-0
011	Georgetown	W	23-0
018	Dickinson	W	29-0
025	Maryland Aggies	W	76-0
N1	Lehigh	W	39-0
N8	Bucknell	W	70-7
N15	Penn State	W	10-0
N22	New York University	W	48-0
N29	vs. Army ##	L	9-22
## Pol	lo Grounds - New York, N.Y.		

	h: Doug Howard ain: Harvey Overesch		<u>(6-3)</u>
O3	Georgetown	W	13-0
010	Pittsburgh	L	6-13
017	at Pennsylvania	L	6-13
024	Western Reserve	W	48-0
031	N.C. State	W	16-14
N7	Fordham	W	21-0
N14	Colby	W	31-21
N21	Ursinus	W	33-2
N28	vs. Army ##	L	0-20
## Fra	nklin Field - Philadelphia, Pa.		

Coac	1915 [3-5-1] Coach: Jonas Ingram Captain: Arthur Miles				
02	Georgetown	1	0-9		
09	Pittsburgh	L	12-47		
016	Pennsylvania	T	7-7		
023	Virginia Tech	W	20-0		
O30	N.C. State	L	12-14		
N6	Bucknell	W	13-3		
N13	Colby	W	28-14		
N20	Ursinus	L	7-10		
N27	vs. Army ##	L	0-14		
## Po	o Grounds - New York, N.Y.				

191	ь	נו-ט-טן		
Coach: Jonas Ingram				
Capta	ain: Clarence Ward			
S30	Dickinson	T	0-0	
07	Georgetown	W	13-7	
011	Maryland State	W	14-7	
014	Pittsburgh	L	19-20	
021	West Virginia	W	12-7	
O28	Georgia	W	27-3	
N4	Washington & Lee	L	0-10	
N11	N.C. State	W	50-0	
N18	Villanova	W	57-7	
N25	vs. Army ##	L	7-15	
## Po	lo Grounds - New York, N.Y.			

[6-9-1]

191	<u> </u>		[7-1]
	h: Gil Dobie		
Capta	ain: Earnest Von Heimburg		
S29	Davidson	W	27-6
06	West Virginia	L	0-7
013	Maryland State	W	62-0
O20	Carlisle Indians	W	62-0
027	Haverford	W	89-0
N3	Western Reserve	W	95-0
N10	Georgetown	W	28-7
N17	Villanova	W	80-3

191 Coac	B h: Gil Dobie		[4- 1
Capta	ain: Bill Ingram		
026	Newport Tr. St.	W	47
N2	St. Helena Tr. St.	W	66
N9	Norfolk Naval Base	W	37
N16	Ursinus*	W	127
N23	Great Lakes	1	6

	9 h: Gil Dobie ain: Eddie Ewen		<u>(6-1)</u>
04	N.C. State	W	49-0
011	Johns Hopkins	W	66-0
025	Bucknell	W	21-6
N1	West Virginia Wesleyan	W	20-6
N8	Georgetown	L	0-6
N15	Colby	W	121-0
N29	vs. Army ##	W	6-0

Polo Grounds - New York, N.Y.

	h: Bob Folwell ain: Eddie Ewen	(<u>6-2)</u>
02	N.C. State	L	7-14
09	Lafayette	W	12-7
016	Bucknell	W	7-2
023	at Princeton	L	0-14
O30	Western Reserve	W	47-0
N6	Georgetown	W	21-6
N13	South Carolina	W	63-0
N27	vs. Army ##	W	7-0

Polo Grounds - New York, N.Y.

192	21		[6-1]
	h: Bob Folwell		
Capta	ain: Emery Larson		
01	N.C. State	W	40-0
08	Western Reserve	W	53-0
015	Princeton	W	13-0
029	Bethany	W	21-0

6-0

7-13

7-0

[5-1-3]

N26 vs. Army ## Franklin Field - Philadelphia, Pa. ## Polo Grounds - New York, N.Y.

N12 vs. Penn State •

N5 Bucknell

1922 Coach: Bob Folwell Captain: Vincent Conroy		(<u>5-2)</u>
07	Western Reserve	W	71-0
014	Bucknell	W	14-7
021	Georgia Tech	W	13-0
028	at Pennsylvania	L	7-13
N3	vs. Penn State ++	W	14-0
N11	St. Xavier (Ohio)	W	52-0
N25	vs. Army ##	L	14-17

++ American League Park - Washington, D.C. ## Franklin Field - Philadelphia, Pa.

1923

		Į.	,
	h: Bob Folwell ain: Arthur Carney		
S29	William & Mary	W	39-10
06	Dickinson	W	13-7
013	West Virginia Wesleyan	W	26-7
020	at Penn State	L	3-21
027	vs. Princeton ••	T	3-3
N3	Colgate	W	9-0
N10	St. Xavier (Ohio)	W	61-0
N24	vs. Army ##	T	0-0
J1	vs. Washington <>	T	14-14

•• Municipal Stadium - Baltimore, Md. ## Polo Grounds - New York, N.Y. <> Rose Bowl - Pasadena Calif. (The Rose Bowl)



ALL-TIME SCORES

1924 (2-6) Coach: Bob Folwell Captain: Edmund Taylor				
04	William & Mary	W	14-7	
011	Marquette	L	3-21	
018	at Princeton	L	14-17	
025	West Virginia Wesleyan	L	7-10	
N1	Penn State	L	0-6	
N8	Vermont	W	53-0	
N15	Bucknell	L	0-6	
N29	vs. Army ••	L	0-12	
Mur	nicipal Stadium - Baltimore, Md.			

	h: Jack Owsley ain: August Lentz	(5	<u>-2-1)</u>
03	William & Mary	W	25-0
010	Marquette	W	19-0
017	vs. Princeton ••	T	10-10
024	Washington College	W	37-0
031	at Michigan	L	0-54
N7	Western Maryland	W	27-0
N14	Bucknell	W	13-7

3-10

[6-3]

•• Municipal Stadium - Baltimore, Md. ## Polo Grounds - New York, N.Y.

N28 vs. Army ##

1926 [9-0-1] Coach: Bill Ingram Captain: Frank Wickhorst				
Purdue	W	17-13		
Drake	W	24-7		
Richmond	W	26-0		
at Princeton	W	27-13		
Colgate	W	13-7		
vs. Michigan ••	W	10-0		
West Virginia Wesleyan	W	53-7		
Georgetown	W	10-7		
Loyola of Chicago	W	35-13		
	h: Bill Ingram sin: Frank Wickhorst Purdue Drake Richmond at Princeton Colgate vs. Michigan •• West Virginia Wesleyan Georgetown	h: Bill Ingram sin: Frank Wickhorst Purdue W Drake W Richmond W at Princeton W Colgate W vs. Michigan •• W West Virginia Wesleyan W Georgetown W		

N27 vs. Army +

• Municipal Stadium - Baltimore, Md.
+ Soldier Field - Chicago, III.

1927

Coach: Bill Ingram Captain: Ned Hannegan				
Capti	ani. Nea riannegan			
01	Davis & Elkins	W	27-0	
08	Drake	W	35-6	
015	vs. Notre Dame ••	L	6-19	
022	Duke	W	32-6	
029	at Pennsylvania	W	12-6	
N5	West Virginia Wesleyan	W	26-0	
N12	at Michigan	L	12-27	
N19	Loyola of Chicago	W	33-6	
N26	vs. Armv ##	L	9-14	

•• Municipal Stadium - Baltimore, Md. ## Polo Grounds - New York, N.Y.

192	8	լ Ե	-3-11		
Coac	Coach: Bill Ingram				
Capta	ain: Ed Burke				
S29	Davis & Elkins	L	0-2		
06	Boston College	L	0-6		
013	vs. Notre Dame +	L	0-7		
020	Duke	W	6-0		
027	at Pennsylvania	W	6-0		
N3	West Virginia Wesleyan	W	37-0		
N10	vs. Michigan ••	T	6-6		
N17	Loyola of Chicago	W	57-0		
N24	vs. Princeton •	W	9-0		
	lier Field - Chicago, III. nicipal Stadium - Baltimore, Md.				

	9 h: Bill Ingram ain: Lyle Koepke	(6-	2-2)
S28	Denison	W	47-0
05	William & Mary	W	15-0
012	vs. Notre Dame ••	L	7-14
019	Duke	W	45-13
026	at Princeton	T	13-13
N2	at Pennsylvania	L	2-7
N9	Georgetown	T	0-0
N16	Wake Forest	W	61-0
N23	West Virginia Wesleyan	W	30-6
N30	vs. Dartmouth •	W	13-6

•• Municipal Stadium - Baltimore, Md. • Franklin Field - Philadelphia, Pa.

193	0		[6-5]
	h: Bill Ingram		
Capta	ain: Bob Bowstrom		
04	William & Mary	W	19-6
011	at Notre Dame	L	2-26
018	Duke	L	0-18
025	at Princeton	W	31-0
N1	West Virginia Wesleyan	W	37-14
N8	vs. Ohio State ••	L	0-27
N15	vs. Southern Methodist ••	L	7-20
N22	Maryland	W	6-0
N29	George Washington	W	20-0
D6	at Pennsylvania	W	26-0
D13	vs. Army ##	L	0-6
Municipal Stadium - Baltimore, Md. ## Yankee Stadium - New York, N.Y.			

1931 [5-5-1] Coach: Rip Miller Captain: Magruder Tuttle

	3		
03	William & Mary	W	13-6
010	vs. Maryland •	L	0-6
017	Delaware	W	12-7
024	at Princeton	W	15-0
031	West Virginia Wesleyan	T	0-0
N7	at Ohio State	L	0-20
N14	vs. Notre Dame ••	L	0-20
N21	Southern Methodist	L	6-13
N28	Wooster College	W	19-6
D5	at Pennsylvania	W	6-0
D12	vs. Army ##	L	7-17

Griffith Stadium - Washington, D.C.
 Municipal Stadium - Baltimore, Md.
 ## Yankee Stadium - New York, N.Y.

193	2	[2:	-6-1J
Coac	h: Rip Miller		
Capta	ain: Jim Reedy		
01	William & Mary	L	0-6
08	Washington & Lee	W	33-0
O15	Ohio University	L	0-14
022	at Princeton	T	0-0
029	at Pennsylvania	L	0-14
N5	Columbia	L	6-7
N12	vs. Maryland ••	W	28-7
N19	vs. Notre Dame #	L	0-12
D3	vs. Army ##	L	0-20

•• Municipal Stadium - Baltimore, Md. # Municipal Stadium - Cleveland, Ohio ## Franklin Field - Philadelphia, Pa.

1933 [5-4] Coach: Rip Miller Captain: Hugh Murray				
S30	William & Mary	W	12-0	
07	Mercer	W	25-6	
014	at Pittsburgh	L	6-34	
021	Virginia	W	13-7	
028	at Pennsylvania	W	13-0	
N4	vs. Notre Dame ••	W	7-0	
N11	at Columbia	L	7-14	
N18	at Princeton	L	0-13	
N25	vs. Army ##	L	7-12	
•• Municipal Stadium - Baltimore, Md. ## Franklin Field - Philadelphia, Pa.				

193	4		[8-1J		
Coac	Coach: Tom Hamilton				
Capta	Captain: Dick Burns				
S29	William & Mary	W	20-7		
06	vs. Virginia •	W	21-6		
013	Maryland	W	16-13		
020	at Columbia	W	18-7		
027	at Pennsylvania	W	17-0		
N3	Washington & Lee	W	26-0		
N10	vs. Notre Dame #	W	10-6		
N17	Pittsburgh	L	7-31		
D1	vs. Army ##	W	3-0		
Griffith Stadium - Washington, D.C. # Municipal Stadium - Claycland, Ohio					

Franklin Field - Philadelphia, Pa.

[5-4]Coach: Tom Hamilton Captain: Lou Robertshaw S28 William & Mary 30-0 Mercer 27-0 010 Virginia 26-7 O19 at Yale 6-7 vs. Notre Dame •• 0-14 026 at Princeton 0-26 at Pennsylvania 13-0 28-7 N16 Columbia W N30 vs. Army ## 6-28 ·· Municipal Stadium - Baltimore, Md. ## Franklin Field - Philadelphia, Pa.

	h: Tom Hamilton nin: Rivers Morrell		<u>(6-3)</u>
S26	William & Mary	W	18-6
O3	Davidson	W	19-6
010	Virginia	W	35-14
017	vs. Yale ••	L	7-12
O24	at Princeton	L	0-7
O31	at Pennsylvania	L	6-16
N7	vs. Notre Dame ••	W	3-0
N14	at Harvard	W	20-13
N28	vs. Army ##	W	7-0
	icipal Stadium - Baltimore, Md. nicipal Stadium - Philadelphia, Pa.		

	h: Hank Hardwick ain: Ray Dubois	[4	<u>-4-1)</u>
S25	William & Mary	W	45-0
02	The Citadel	W	32-0
09	Virginia	W	40-13
016	vs. Harvard ••	T	0-0
023	at Notre Dame	L	7-9
O30	at Pennsylvania	L	7-14
N6	Columbia	W	13-6
N20	at Princeton	L	6-26
N27	vs. Army ##	L	0-6
Mur	nicipal Stadium - Baltimore, Md.		

1938		լ4-	·3-2j
Coac	h: Hank Hardwick		
Capta	ain: Lucien Powell		
S24	William & Mary	W	26-0
01	VMI	W	26-0
08	Virginia	W	33-0
015	at Yale	L	7-9
022	vs. Princeton ••	T	13-13
029	at Pennsylvania	T	0-0
N5	vs. Notre Dame ••	L	0-15
N12	at Columbia	W	14-9
N26	vs. Army ##	L	7-14
an Mur	nicinal Stadium Paltimoro Md		

Municipal Stadium - Baltimore, Md.
 ## Municipal Stadium - Philadelphia, Pa.

Municipal Stadium - Philadelphia, Pa.

1939 (3-5-1) Coach: Swede Larson			-5-1 <u>)</u>
Capta	ain: Allen Bergner		
S30	William & Mary	W	31-6
07	Virginia	W	14-12
014	vs. Dartmouth ••	T	0-0
021	vs. Notre Dame #	L	7-14
028	Clemson College	L	7-15
N4	at Pennsylvania	L	6-13
N11	Columbia	L	13-19
N25	at Princeton	L	0-28
D2	vs. Army ##	W	10-0
Mur	nicipal Stadium - Baltimore, Md.		

Municipal Stadium - Baltimore, Md.
 # Municipal Stadium - Cleveland, Ohio
 ## Municipal Stadium - Philadelphia, Pa.

194	·O	[G·	-2-1]
	h: Swede Larson ain: Dick Foster		
S28	William & Mary	W	19-7
O5	Cincinnati	W	14-0
012	at Princeton	W	12-6
019	Drake	W	19-0
026	at Yale	W	21-0
N2	at Pennsylvania	L	0-20
N9	vs. Notre Dame ••	L	7-13
N16	at Columbia	T	0-0
N30	vs. Army ##	W	14-0
0.4	Internal Charles Baltiman Add		

•• Municipal Stadium - Baltimore, Md. ## Municipal Stadium - Philadelphia, Pa.



• Frankllin Field - Philadelphia, Pa.

ALL-TIME SCORES

1941 [7- Coach: Swede Larson Captain: Bob Froude				
S27	William & Mary	W	34-0	
04	West Virginia	W	40-0	
011	Lafayette	W	41-2	
018	vs. Cornell ••	W	14-0	
025	at Harvard	T	0-0	
N1	at Pennsylvania	W	13-6	
N8	vs. Notre Dame ••	L	13-20	
N22	at Princeton	W	23-0	
N29	vs. Army ##	W	14-6	
•• Mur	nicipal Stadium - Baltimore, Md.			

•• Municipal Stadium - Baltimore, Md. ## Municipal Stadium - Philadelphia, Pa.

	h: Billick Whelchel ain: Alan Cameron	(<u>5-4)</u>
S26	William & Mary	L	0-3
03	Virginia	W	35-0
010	vs. Princeton +	L	0-10
017	vs. Yale ••	W	13-6
024	Georgia Tech	L	0-21
031	vs. Notre Dame #	L	0-9
N7	at Pennsylvania	W	7-0
N14	vs. Columbia ••	W	13-9
N28	vs. Army •	W	14-0
	kee Stadium - New York, N.Y.		

- -- Municipal Stadium Baltimore, Md. # Municipal Stadium - Cleveland, Ohio
- Thompson Stadium Annapolis, Md.

1943 (E Coach: Billick Whelchel Captain: Albert Channell				
S25	N.C. Pre-Flight	W	31-0	
02	vs. Cornell +	W	46-7	
09	vs. Duke +	W	14-13	
016	Penn State	W	14-6	
023	vs. Georgia Tech +	W	28-14	
030	vs. Notre Dame #	L	6-33	
N6	at Pennsylvania	W	24-7	
N13	at Columbia	W	61-0	
N27	vs. Army •	W	13-0	
+ Mun	icipal Stadium - Baltimore, Md.			

Municipal Stadium - Cleveland, Ohio • Michie Stadium - West Point, N.Y.

	h: Oscar Hagberg ain: Ben Chase		<u>[6-3]</u>
S30	N.C. Pre-Flight	L	14-21
07	Penn State	W	55-14
014	vs. Duke ••	W	7-0
021	at Georgia Tech	L	15-17
028	at Pennsylvania	W	26-0
N4	vs. Notre Dame ••	W	32-13
N11	vs. Cornell ••	W	48-0
N18	vs. Purdue ••	W	32-0
D2	vs. Army ••	L	7-23
Mur	nicipal Stadium - Baltimore, Md.		

	h: Oscar Hagberg ain: Dick Duden	[7	<u>'-1-1]</u>
S29	Villanova	W	49-0
06	at Duke	W	21-0
013	Penn State	W	28-0
020	vs. Georgia Tech ••	W	20-6
027	at Pennsylvania	W	14-7
N3	vs. Notre Dame #	T	6-6
N10	vs. Michigan ••	W	33-7
N17	vs. Wisconsin ••	W	36-7
D1	vs. Army ##	L	13-32
Municipal Stadium - Baltimore, Md.			

•• Municipal Stadium - Baltimore, Md. # Municipal Stadium - Cleveland, Ohio ## Municipal Stadium - Philadelphia, Pa.

Coac	1946 Coach: Tom Hamilton Captain: Leon Bramlett				
S28	Villanova	W	7-0		
O5	at Columbia	L	14-23		
012	vs. Duke ••	L	6-21		
019	vs. North Carolina ••	L	14-21		
026	at Pennsylvania	L	19-32		
N2	vs. Notre Dame ••	L	0-28		
N9	at Georgia Tech	L	20-28		
N16	Penn State	L	7-12		
N30	vs. Army ##	L	18-21		
	icipal Stadium - Baltimore, Md.				

1947 [1-7-1] Coach: Tom Hamilton Captain: Dick Scott				
	AIN: DICK SCOU			
S27	at California	L	7-14	
04	Columbia	L	6-13	
011	vs. Duke ••	T	14-14	
018	at Cornell	W	38-19	
025	at Pennsylvania	L	0-21	
N1	vs. Notre Dame #	L	0-27	
N8	vs. Georgia Tech ••	L	14-16	
N15	vs. Penn State ••	L	7-20	
N29	vs. Army ##	L	0-21	
•• Mur	nicinal Stadium - Raltimore Md			

Municipal Stadium - Philadelphia, Pa.

1948 [O-8-1]

Coach: George Sauer
Co-Captains: Pete Williams & Scott Emerson

525 vs. California •• L 7-21

Municipal Stadium - Cleveland, Ohio

S25	vs. California ••	L	7-21
02	vs. Cornell ••	L	7-13
09	at Duke	L	7-28
016	vs. Missouri ••	L	14-35
023	at Pennsylvania	L	14-20
O30	vs. Notre Dame ••	L	7-41
N6	at Michigan	L	0-35
N13	at Columbia	L	0-13
N27	vs. Army ##	T	21-21
	1 1 1 0 1 1 D 11 14 1		

•• Municipal Stadium - Baltimore, Md. ## Municipal Stadium - Philadelphia, Pa.

	.9 h: George Sauer ain: Phil Ryan	[3	3-5-1 <u>)</u>
S24	at Southern California	L	20-42
01	vs. Princeton ••	W	28-7
08	Duke	W	28-14
015	at Wisconsin	L	13-48
022	at Pennsylvania	L	7-28
029	vs. Notre Dame ••	L	0-40
N5	at Tulane	Т	21-21
N12	Columbia	W	34-0
N26	vs. Army ##	L	0-38
	nicipal Stadium - Baltimore, Md. nicipal Stadium - Philadelphia, Pa.		

195	iO		[3-6]			
Coac	Coach: Eddie Erdelatz					
Capta	ain: Tom Bakke					
S30	at Maryland	L	21-35			
07	vs. Northwestern ••	L	0-22			
014	at Princeton	L	14-20			
021	vs. Southern California ••	W	27-14			
028	at Pennsylvania	L	7-30			
N4	vs. Notre Dame •	L	10-19			
N11	vs. Tulane ••	L	0-27			
N18	at Columbia	W	29-7			
D2	vs. Army ##	W	14-2			
Municipal Stadium - Cleveland, Ohio Memorial Stadium - Baltimore, Md.						

	h: Eddie Erdelatz ain: Frank Hauff	[2	<u>-6-1)</u>
S29	at Yale	T	7-7
06	Princeton	L	20-24
013	at Rice	L	14-21
020	at Northwestern	L	7-16
027	at Pennsylvania	L	0-14
N3	vs. Notre Dame ••	L	0-19
N10	vs. Maryland ••	L	21-40
N17	at Columbia	W	21-7
D1	vs. Army ##	W	42-7
** Mor	morial Stadium Paltimoro Md		

Municipal Stadium - Philadelphia, Pa.

Municipal Stadium - Philadelphia, Pa.

195	2	(6	-2-1)
Coac	h: Eddie Erdelatz		
Capta	ain: John Gurski		
S27	vs. Yale ••	W	31-7
O4	at Cornell	W	31-7
011	William & Mary	W	14-0
018	at Maryland	L	7-38
O25	at Pennsylvania	T	7-7
N1	vs. Notre Dame •	L	6-17
N8	at Duke	W	16-6
N15	Columbia	W	28-0
N29	vs. Army ##	W	7-0
•• Men	norial Stadium - Baltimore, Md.		
	cipal Stadium - Cleveland, Ohio		
## Mu	nicipal Stadium - Philadelphia, Pa.		

	3 h: Eddie Erdelatz ain: Dick Olson	[4-	3-2)
S26	William & Mary	T	6-6
O3	Dartmouth	W	55-7
010	vs. Cornell ••	W	26-6
017	at Princeton	W	65-7
024	at Pennsylvania	L	6-9
O31	at Notre Dame	L	7-38
N7	vs. Duke ••	T	0-0
N14	at Columbia	W	14-6
N28	vs. Army ##	L	7-20
	norial Stadium - Baltimore, Md. nicipal Stadium - Philadelphia, Pa		

195	i 4		8-2]	
Coac	h: Eddie Erdelatz			
Capta	ain: Phil Monahan			
S25	William & Mary	W	27-0	
02	at Dartmouth	W	42-7	
09	at Stanford	W	25-0	
016	at Pittsburgh	L	19-21	
023	at Pennsylvania	W	52-6	
O30	vs. Notre Dame ••	L	0-6	
N6	vs. Duke •	W	40-7	
N13	Columbia	W	51-6	
N27	Avs. rmy ##	W	27-20	
J1	vs. Mississippi +	W	21-0	
·· Memorial Stadium - Baltimore, Md.				

Memorial Stadium - Baltimore, Md.
Oyster Bowl - Norfolk, Va.
Municipal Stadium - Philadelphia, Pa.

+ Tulane Stadium - New Orleans, La. (Sugar Bowl)

195	i5	[6·	-2-1]
	h: Eddie Erdelatz ain: John Hopkins		
S24	William & Mary	W	7-0
01	at South Carolina	W	26-0
08	vs. Pittsburgh ••	W	21-0
015	at Penn State	W	34-14
022	at Pennsylvania	W	33-0
029	at Notre Dame	L	7-21
N5	vs. Duke ••	T	7-7
N12	at Columbia	W	47-0
N26	vs. Army ##	L	6-14

•• Memorial Stadium - Baltimore, Md. ## Municipal Stadium - Philadelphia, Pa.

1956

	Coach: Eddie Erdelatz Captain: Earle Smith					
S29	William & Mary	W	39-14			
06	at Cornell	W	14-0			
013	at Tulane	L	6-21			
020	Cincinnati	W	13-7			
027	at Pennsylvania	W	54-6			
N3	vs. Notre Dame ••	W	33-7			
N10	at Duke	T	7-7			
N17	vs. Virginia ••	W	34-7			
D1	vs. Army ##	T	7-7			

•• Memorial Stadium - Baltimore, Md. ## Municipal Stadium - Philadelphia, Pa.



[6-1-2]

FOOTBALL 2021 NAVY

ALL-TIME SCORES

	1957 (9-1-1) Coach: Eddie Erdelatz				
	ain: Ned Oldham				
S21	at Boston College	W	46-6		
S28	William & Mary	W	33-6		
05	at North Carolina	L	7-13		
012	at California	W	21-6		
019	vs. Georgia •	W	27-14		
026	at Pennsylvania	W	35-7		
N2	at Notre Dame	W	20-6		
N9	vs. Duke ••	T	6-6		
N16	vs. George Washington ••	W	52-0		
N30	vs. Army ##	W	14-0		
J1	vs. Rice +	W	20-7		
• Ovst	er Rowl - Norfolk Va				

- ·· Memorial Stadium Baltimore, Md. ## Municipal Stadium - Philadelphia, Pa.
- + Cotton Bowl Dallas, Texas (Cotton Bowl)

1958 [6-3] Coach: Eddie Erdelatz Captain: Dick Dagampat				
S27	William & Mary	W	14-0	
04	at Boston University	W	28-14	
011	at Michigan	W	20-14	
018	vs. Tulane •	L	6-14	
025	at Pennsylvania	W	50-8	
N1	vs. Notre Dame ••	L	20-40	
N8	vs. Maryland ••	W	40-14	
N15	at George Washington	W	28-8	
N29	vs. Army ##	L	6-22	
0	D N 1/- 1/-			

- · Ovster Bowl Norfolk, Va.
- •• Memorial Stadium Baltimore, Md. ## Municipal Stadium - Philadelphia, Pa.

195	i9	(5	-4-1]
Coac			
Capta	ain: Jim Dunn		
S19	at Boston College	W	24-8
S26	vs. William & Mary %	W	29-2
O3	at Southern Methodist	L	7-20
010	vs. Syracuse •	L	6-32
017	at Miami (Fla.)	L	8-23
024	at Pennsylvania	T	22-22
031	at Notre Dame	L	22-25
N7	vs. Maryland ••	W	22-14
N14	George Washington	W	16-8
N28	vs. Armv ##	W	43-12

- % First game at Navy-Marine Corps Memorial Stadium
 Oyster Bowl Norfolk, Va.
- · Memorial Stadium Baltimore, Md. ## Municipal Stadium - Philadelphia, Pa.

	h: Wayne Hardin ain: Joe Matalavage		[9-2]
S17	at Boston College	W	22-7
S24	Villanova	W	41-7
01	at Washington	W	15-14
08	vs. Southern Methodist •	W	26-7
015	vs. Air Force ••	W	35-3
022	at Pennsylvania	W	27-0
029	Notre Dame##	W	14-7
N5	at Duke	L	10-19
N12	Virginia	W	41-6
N26	vs. Army ##	W	17-12
J2	vs. Missouri +	L	14-21

- · Oyster Bowl Norfolk, Va.
- •• Memorial Stadium Baltimore, Md.
- ## Municipal Stadium Philadelphia, Pa.
- + Orange Bowl Miami, Fla. (Orange Bowl)

	1 h: Wayne Hardin ain: John Hewitt		[7-3]
S23	at Penn State	L	10-20
S30	William & Mary	W	44-6
06	at Miami (Fla.)	W	17-6
014	at Cornell	W	31-7
020	at Detroit	W	37-19
028	at Pittsburgh	L	14-28
N4	at Notre Dame	W	13-10
N11	vs. Duke •	L	9-30
N18	Virginia	W	13-3
D2	vs. Army ##	W	13-7
	er Bowl - Norfolk, Va. nicipal Stadium - Philadelphia, Pa.		

1962 (5-5) Coach: Wayne Hardin Captain: Steve Hoy				
S22	at Penn State	L	7-41	
S29	William & Mary	W	20-16	
06	at Minnesota	L	0-21	
013	Cornell	W	41-0	
020	at Boston College	W	26-6	
027	vs. Pittsburgh •	W	32-9	
N3	vs. Notre Dame ##	L	12-20	
N10	at Syracuse	L	6-34	
N17	at Southern California	L	6-13	
D1	vs. Army ##	W	34-14	
	er Bowl - Norfolk, Va. nicipal Stadium - Philadelphia, Pa.			

196 Coacl	<u>(9-2)</u>			
S21	at West Virginia	W	51-7	
S28	William & Mary	W	28-0	
O5	at Michigan	W	26-13	
011	at Southern Methodist	L	28-32	
019	vs. VMI •	W	21-12	
026	Pittsburgh	W	24-12	
N2	at Notre Dame	W	35-14	
N9	Maryland	W	42-7	
N16	at Duke	W	38-25	
D7	vs. Army ##	W	21-15	
J1	vs. Texas +	L	6-28	
Oyster Bowl - Norfolk, Va. ## Municipal Stadium - Philadelphia, Pa.				

1964 (3-1 Coach: Wayne Hardin				
Capta	ain: Fred Marlin			
S19	at Penn State	W	21-8	
S26	William & Mary	W	35-6	
03	at Michigan	L	0-21	
09	vs. Georgia Tech +	L	0-17	
017	at California	L	13-27	
024	at Pittsburgh	T	14-14	
031	vs. Notre Dame ##	L	0-40	
N7	at Maryland	L	22-27	

+ Cotton Bowl - Dallas, Texas (Cotton Bowl)

N28 vs. Army ## + Gator Bowl - Jacksonville, Fla. ## JFK Stadium - Philadelphia, Pa.

N14 Duke

196 Coac	5 h: Bill Elias	[4-	<u>4-2]</u>
	nin: Bob Wittenberg		
S18	Syracuse	L	6-14
S25	at Stanford	T	7-7
02	at Oklahoma	W	10-0
09	William & Mary	W	42-14
016	vs. Pittsburgh •	W	12-0
023	at Georgia Tech	L	16-37
O30	at Notre Dame	L	3-29
N6	Maryland	W	19-7
N13	at Penn State	L	6-14
N27	vs. Army ##	T	7-7
• DC Stadium - Washington, D.C. ## JFK Stadium - Philadelphia, Pa.			

196		(4-6)	
Coach: Bill Elias Captain: Don Downing				
S17	Boston College	W	27-7	
S24	at Southern Methodist	L	3-21	
01	at Air Force	L	7-15	
08	at Syracuse	L	14-28	
015	at Pittsburgh	W	24-7	
022	William & Mary	W	21-0	
029	vs. Notre Dame ##	L	7-31	
N5	Duke	L	7-9	
N12	at Vanderbilt	W	30-14	
N26	vs. Army ##	L	7-20	
## JFK Stadium - Philadelphia, Pa.				

	h: Bill Elias ain: Bill Dow	(5	<u>-4-1)</u>
S23	Penn State	W	23-22
S30	at Rice	L	7-21
07	at Michigan	W	26-21
014	Syracuse	W	27-14
021	William & Mary	L	16-27
O28	at Pittsburgh	W	22-21
N4	at Notre Dame	L	14-43
N11	vs. Duke •	L	16-35
N18	Vanderbilt	T	35-35
D2	vs. Army ##	W	19-14
Oyster Bowl - Norfolk, Va.			
## JF1	K Stadium - Philadelphia, Pa.		

	h: Bill Elias ain: Mike Clark		
S21	at Penn State	L	6-31
S28	Boston College	L	15-49
O5	at Michigan	L	9-32
012	vs. Air Force •	L	20-26
019	Pittsburgh	W	17-16
026	Virginia	L	0-24
N2	vs. Notre Dame ##	L	14-45
N9	at Georgia Tech	W	35-15
N16	at Syracuse	L	6-44
N30	vs. Army ##	L	14-21
• Sold	ier Field - Chicago, III.		
## JFI	K Stadium - Philadelphia, Pa.		

[2-8]

1968

196			(1-9)
Coac	h: Rick Forzano		
Co-C	aptains: Dan Pike & Jeff k	rstich	
S20	Penn State	L	22-45
S27	at Boston College	L	14-21
04	at Texas	L	17-56
011	at Pittsburgh	L	19-46
018	at Rutgers	L	6-20
025	Virginia	W	10-0
N1	at Notre Dame	L	0-47
N7	at Miami (Fla.)	L	10-30
N15	Syracuse	L	0-15
N29	vs. Army ##	L	0-27
## JFI	K Stadium - Philadelphia, Pa.		

<u>197</u>	h: Rick Forzano	(<u>2-9)</u>
	ain: Bill McKinney		
S12	Colgate	W	48-22
S19	at Penn State	L	7-55
S26	Boston College	L	14-28
03	at Washington	L	7-56
010	Pittsburgh	L	8-10
017	vs. Air Force •	L	3-26
024	at Syracuse	L	8-23
031	vs. Notre Dame ##	L	7-56
N7	at Georgia Tech	L	8-30
N14	Villanova	L	10-14
NIO	uc Army ##	۱۸/	11 7

N28 vs. Army ## · RFK Stadium - Washington, D.C. ## JFK Stadium - Philadelphia, Pa.

<u> 1971 </u>		- ([3-8]
Coac	Coach: Rick Forzano		
Capta	ain: Rick Porterfield		
S11	at Virginia	W	10-6
S18	Penn State	L	3-56
S25	Boston College	L	6-49
02	at Michigan	L	0-46
09	at Pittsburgh	L	35-36
015	at Miami (Fla.)	L	16-31
023	Duke	W	15-14
O30	at Notre Dame	L	0-21
N6	at Georgia Tech	L	21-34
N13	Syracuse	W	17-14
N27	vs. Army ##	L	23-24
## JFI	K Stadium - Philadelphia, Pa.		

19/	1/2 (4-/		4-/]
Coac	Coach: Rick Forzano		
Capta	ain: Jim Garban		
S16	William & Mary	W	13-9
S23	at Penn State	L	10-21
S30	Boston College	W	27-20
07	at Michigan	L	7-35
014	at Syracuse	L	14-30
021	at Air Force	W	21-17
028	vs. Duke •••	L	16-17
N4	vs. Notre Dame #	L	23-42
N11	Pittsburgh	W	28-13
N18	at Georgia Tech	L	7-30
D2	vs. Army ##	L	15-23
0	ator Doud Marfalls Va		

· · · Oyster Bowl - Norfolk, Va. # Veterans Stadium - Philadelphia, Pa. ## JFK Stadium - Philadelphia, Pa.



27-14

ALL-TIME SCORES

	h: George Welsh ain: Charlie Miletich	[4-7]
S15	at VMI	W	37-6
S22	Penn State	L	0-39
S29	at Michigan	L	0-14
06	at Boston College	L	7-44
013	Syracuse	W	23-14
020	Air Force	W	42-6
027	at Pittsburgh	L	17-22
N3	at Notre Dame	L	7-44
N10	at Tulane	L	15-17
N17	vs. Georgia Tech •	L	22-26
D1	vs. Army ##	W	51-0
• Gato	or Bowl - Jacksonville, Fla.		

197	' 4	[-	4-7]
	h: George Welsh aptains: Cliff Collier	& Tim Harden	
S14	Virginia	W	35-28

JFK Stadium - Philadelphia, Pa.

S14	Virginia	W	35-28
S21	at Penn State	W	7-6
S28	at Michigan	L	0-52
O5	Boston College	L	0-37
012	at Syracuse	L	9-17
019	at Air Force	L	16-19
026	Pittsburgh	L	11-13
N2	vs. Notre Dame #	L	6-14
N9	The Citadel	W	28-21
N16	at Georgia Tech	L	0-22
N30	vs. Army ##	W	19-0
# Vete	erans Stadium - Philadelphia, Pa.		

1975	[7-4]
Coach: George Welsh	
Co-Captains: Chet Moeller & Steve Ba	rilich

JFK Stadium - Philadelphia, Pa.

S13	at Virginia	W	42-14
S20	Connecticut	W	55-7
S27	at Washington	L	13-14
04	vs. Air Force •	W	17-0
011	Syracuse	W	10-6
018	at Boston College	L	3-17
025	at Pittsburgh	W	17-0
N1	at Notre Dame	L	10-31
N7	at Miami (Fla.)	W	17-16
N15	at Georgia Tech	L	13-14
N29	vs. Army ##	W	30-6
- DEV	Stadium Washington D.C.		

[·] RFK Stadium - Washington, D.C. ## JFK Stadium - Philadelphia, Pa.

1976 [4-7] Coach: George Welsh Co-Captains: Jeff Sapp & Kevin Sullivan

S11	Rutgers	L	3-13
S18	at Connecticut	W	21-3
S25	at Michigan	L	14-70
02	Boston College	L	13-17
09	at Air Force	L	3-13
016	William & Mary	L	13-21
023	Pittsburgh	L	0-45
030	vs. Notre Dame •	L	21-27
N6	at Syracuse	W	27-10
N13	Georgia Tech	W	34-28
N27	vs Army ##	۱۸/	30.10

vs. Army ## Municipal Stadium - Cleveland, Ohio
 ## JFK Stadium - Philadelphia, Pa.

1977 [5-6] Coach: George Welsh Co-Captains: Joe Gattuso & Mike Galpin			
	apianis. Jue Gallusu & Iviik	e Gaipi	
S10	The Citadel	W	21-2
S17	Connecticut	W	38-7
S24	at Michigan	L	7-14
01	at Duke	L	16-28
08	Air Force	W	10-7
015	at Pittsburgh	L	17-34
022	William & Mary	W	42-17
029	at Notre Dame	L	10-43
N5	Syracuse	L	34-45
N12	Georgia Tech	W	20-16
N26	vs. Army ##	L	14-17

1978	(9-3)
Coach: George Welsh	
Co-Captains: Nick Mygas & Phil McC	onkey

JFK Stadium - Philadelphia, Pa.

S16	at Virginia	W	32-0
S23	at Connecticut	W	30-0
S30	at Boston College	W	19-8
07	at Air Force	W	37-8
014	Duke	W	31-8
021	William & Mary	W	9-0
028	Pittsburgh	W	21-11
N4	vs. Notre Dame •	L	7-27
N11	at Syracuse	L	17-20
N18	at Florida State	L	6-38
D2	vs. Army ##	W	28-0
D22	vs. BYU +	W	23-16

Municipal Stadium - Cleveland, Ohio
JFK Stadium - Philadelphia, Pa.

+ Jack Murphy Stadium - San Diego, Calif. (Holiday Bowl)

1979 (7-4) Coach: George Welsh Co-Captains: Larry Klawinski & Tom Paulk			
S15	The Citadel	W	26-7
S22	Connecticut	W	21-10
S29	at Illinois	W	13-12
06	Air Force	W	13-9
013	vs. William & Mary •••	W	24-7
020	Virginia	W	17-10
027	at Pittsburgh	L	7-24
N3	at Notre Dame	L	0-14
N10	Syracuse	L	14-30
N17	at Georgia Tech	L	14-24

vs. Army ## · · · Oyster Bowl - Norfolk, Va. ## JFK Stadium - Philadelphia, Pa.

1980	[8-4]
Coach: George Welsh	
Co-Captains: Terry Huxel & Frank Mo	Callister

W

31-7

S13	at Virginia	L	3-6
S20	Kent State	W	31-3
S27	William & Mary	W	45-6
04	Boston College	W	21-0
011	at Air Force	L	20-21
018	Villanova	W	24-15
025	at Washington	W	24-10
N1	vs. Notre Dame •	L	0-33
N8	at Syracuse	W	6-3
N15	at Georgia Tech	W	19-8
N29	vs. Army #	W	33-6
D15	vs. Houston ••	L	0-35

· Giants Stadium - East Rutherford, N.J. # Veterans Stadium - Philadelphia, Pa.

·· Giants Stadium - East Rutherford, N.J. (Garden State Bowl)

[7-4-1] 1981 Coach: George Welsh Co-Captains: Tim Jordan & Eddie Meyers

S12	The Citadel	VV	1/-/
S19	Eastern Kentucky	W	24-0
S26	at Michigan	L	16-21
03	at Yale	L	19-23
010	Air Force	W	30-13
017	at Boston College	W	25-10
024	William & Mary	W	27-0
031	at Notre Dame	L	0-38
N7	Syracuse	W	35-23
N14	at Georgia Tech	W	20-14
N28	vs. Army #	Т	3-3
D30	vs. Ohio State +++	Ĺ	28-31
# Vete	rans Stadium - Philadelphia, Pa.		

+++ Liberty Bowl - Memphis, Tenn. (Liberty Bowl)

(6-5)Coach: Gary Tranquill Co-Captains: Dennis McCall &Travis Wallington

			9
S11	Virginia	W	20-16
S18	vs. Arkansas ••	L	17-29
S25	Boston College	L	0-31
02	at Duke	W	27-21
09	at Air Force	L	21-24
016	William & Mary	W	39-3
023	The Citadel	W	28-3
O30	vs. Notre Dame •	L	10-27
N6	at Syracuse	W	20-18
N13	at South Carolina	L	14-17
D4	vs. Army #	W	24-7

•• War Memorial Stadium - Little Rock, Ark. · Giants Stadium - East Rutherford, N.J. # Veterans Stadium - Philadelphia, Pa.

1983 [3-8]Coach: Gary Tranquill Co-Captains: Jeff Johnson & Andy Ponseigo

S10	at Virginia	L	16-27
S17	vs. Mississippi State ++	L	10-38
S24	Lehigh	W	30-0
01	at Washington	L	10-27
08	Air Force	L	17-44
015	at Princeton	W	37-29
022	Pittsburgh	L	14-21
029	at Notre Dame	L	12-28
N5	Syracuse	L	7-14
N12	at South Carolina	L	7-31
N25	vs. Army ###	W	42-13

++ Miss. Memorial Stadium - Jackson, Miss. ### Rose Bowl - Pasadena, Calif.

1984 [4-6-1]Coach: Gary Tranquill Co-Captains: Eric Rutherford & Mark Stevens

S15	at North Carolina	W	33-30	
S22	Virginia	L	9-21	
S29	vs. Arkansas ••	L	10-33	
06	at Air Force	L	22-29	
013	Lehigh	W	31-14	
020	Princeton	W	41-3	
027	at Pittsburgh	T	28-28	
N3	vs. Notre Dame •	L	17-18	
N10	at Syracuse	L	0-29	
N17	South Carolina	W	38-21	
D1	vs. Army #	L	11-28	
Man Managalal Chadlessa Little Deals Adv				

·· War Memorial Stadium - Little Rock, Ark. · Giants Stadium - East Rutherford, N.J. # Veterans Stadium - Philadelphia, Pa.

	h: Gary Tranquill aptains: Napoleon McC		4-7] Fudge
S7	North Carolina	L	19-21
S14	at Delaware	L	13-16
S21	at Indiana	L	35-38
S28	at Virginia	W	17-13
012	Air Force	L	7-24
019	Lafayette	W	56-14
026	Pittsburgh	W	21-7
N2	at Notre Dame	L	17-41
N9	Syracuse	L	20-24

D7 vs. Army # # Veterans Stadium - Philadelphia. Pa

N16 at South Carolina

1986 [3-8]Coach: Gary Tranquill Co-Captains: Bill Byrne & Vince McBeth

31-34

17-7

W

S13	Virginia	W	20-10
S20	at Indiana	L	29-52
S27	Lehigh	W	41-0
04	Dartmouth	W	45-0
011	at Air Force	L	6-40
018	Pennsylvania	L	26-30
025	at Pittsburgh	L	14-56
N1	vs. Notre Dame +	L	14-33
N8	at Syracuse	L	22-31
N15	Delaware	L	14-27
D6	vs. Army #	L	7-27
+ Mer	norial Stadium - Baltimore, Md.		

Veterans Stadium - Philadelphia, Pa.

(2-9)Coach: Elliot Uzelac Co-Captains: Mike Musser & Chuck Smith

Co-Capitains. Wilke Wussel & Chuck Smith			
S12	William & Mary	L	12-27
S19	Lehigh	L	9-24
S26	North Carolina	L	14-45
O3	at Virginia Tech	L	11-31
010	Air Force	L	13-23
017	at Pennsylvania	W	38-28
024	Pittsburgh	L	6-10
031	at Notre Dame	L	13-56
N7	Syracuse	L	10-34
N14	at Delaware	W	31-22
D5	vs. Army #	L	3-17

Veterans Stadium - Philadelphia, Pa.

(3-8)Coach: Elliot Uzelac Co-Captains: Bert Pangrazio & Mark Pimpo

oo oaptamor Borer angrazio a marte impo			
S3	James Madison	W	27-14
S10	Delaware	W	30-3
S17	Temple	L	7-12
S24	at The Citadel	L	35-42
01	Yale	W	41-7
08	at Air Force	L	24-34
022	at Pittsburgh	L	6-52
029	vs. Notre Dame +	L	7-22
N5	at Syracuse	L	21-49
N12	at South Carolina	L	8-19
D3	vs. Army #	L	15-20

+ Memorial Stadium - Baltimore, Md. # Veterans Stadium - Philadelphia, Pa.





FOOTBALL 2021 NAVY

ALL-TIME SCORES

198	9	(3-8)
Coach: Elliot Uzelac Co-Captains: James Bradley & Bob Weissenfels			
S16	Brigham Young	L	10-31
S23	The Citadel	L	10-14
S30	at North Carolina	W	12-7
07	Air Force	L	7-35
014	at Pittsburgh	L	14-31
021	at Boston College	W	27-24
028	James Madison	L	20-24
N4	at Notre Dame	L	0-41
N11	Syracuse	L	17-38
N18	at Delaware	L	9-10
D9	vs. Army •	W	19-17

[·] Giants Stadium - East Rutherford, N.J.

1990	(5-6)
Coach: George Chaump	
Co-Captains: Alton Grizzard & Bill Bo	wling

S8	Richmond	W	28-17
S15	at Virginia	L	14-56
S22	Villanova	W	23-21
S29	Boston College	L	17-28
06	at Air Force	L	7-24
013	Akron	W	17-13
027	James Madison	L	7-16
N3	vs. Notre Dame •	L	31-52
N10	at Toledo	W	14-10
N17	Delaware	W	31-27
D8	vs. Army #	L	20-30
• Gian	ts Stadium - East Rutherford, N.J.		

[#] Veterans Stadium - Philadelphia, Pa.

1991 [1-10]

Coach: George Chaump Co-Captains: B.J. Mason & Byron Ogden

S7	Ball State	L	10-33
S14	at Virginia	L	10-17
S21	William & Mary	L	21-26
S28	Bowling Green	L	19-22
012	Air Force	L	6-46
019	at Temple	L	14-21
026	Delaware	L	25-29
N2	at Notre Dame	L	0-38
N9	at Tulane	L	7-34
N23	Wake Forest	L	24-52
D7	vs. Army #	W	24-3
# Vete	rans Stadium - Philadelphia, Pa.		

^[1-10]

Coach: George Chaump Tri-Captains: Chad Chatlos, Eric McGowan & Steve Palmer

S12	Virginia	L	0-53
S19	at Boston College	L	0-28
S26	Rutgers	L	0-40
O3	at North Carolina	L	14-28
010	at Air Force	L	16-18
024	Delaware	L	21-37
031	vs. Notre Dame •	L	7-38
N7	Tulane	W	20-17
N14	Vanderbilt	L	7-27
N21	at Rice	L	22-27
D5	vs. Army #	L	24-25

[·] Giants Stadium - East Rutherford, N.J. # Veterans Stadium - Philadelphia, Pa.

1993	[4-7]
Coach: George Chaump	

(Co-Ca	ptains: Jason Van Matre &	Javier	Zuluaga
	S11	at Virginia	L	0-38
	S18	Eastern Illinois	W	31-10
	S25	Bowling Green	W	27-20
(J2	at Tulane	L	25-27
() 9	Air Force	W	28-24
(D16	Colgate	W	31-3
(D23	at Louisville	L	0-28
(O30	vs. Notre Dame #	L	27-58
Ī	V13	at Vanderbilt	L	7-41
Ī	V20	Southern Methodist	L	13-42
Ī	D4	vs. Army •	L	14-16

[#] Veterans Stadium - Philadelphia, Pa. · Giants Stadium - East Rutherford, N.J.

1994	(3-8)
Coach: George Chaump	

Coach: George Chaump	
Co-Captains: Chris Hart & Jim	Kubiak

S3	at San Diego State	L	14-56
S10	Virginia	L	10-47
S17	at Bowling Green	L	21-59
01	Duke	L	14-47
08	at Air Force	L	21-43
015	Lafayette	W	7-0
022	Louisville	L	14-35
029	at Notre Dame	L	21-58
N5	at Tulane	W	17-15
N19	Rice	W	29-17
D3	vs. Army #	L	20-22
# Vete	rans Stadium - Philadelphia, Pa.		

(5-6)

Coach: Charlie Weatherbie Co-Captains: Garrett Smith & Andy Thompson

S9	at Southern Methodist	W	33-2
S16	at Rutgers	L	17-27
S23	Wake Forest	L	7-30
S30	at Duke	W	30-9
07	Virginia Tech	L	0-14
014	Air Force	L	20-30
021	Villanova	W	20-14
N4	at Notre Dame	L	17-35
N11	Delaware	W	31-7
N18	Tulane	W	35-7
D2	vs. Army #	L	13-14
# Vete	erans Stadium - Philadelphia, Pa.		

[9-3]

Coach: Charlie Weatherbie Co-Captains: Clint Bruce & Ben Fay

S7	at Rutgers	W	10-6
S21	Southern Methodist	W	19-17
S28	at Boston College	L	38-43
O5	Duke	W	64-27
012	at Air Force	W	20-17
026	at Wake Forest	W	47-18
N2	vs. Notre Dame *	L	27-54
N9	Delaware	W	30-14
N16	Tulane	W	35-21
N23	at Georgia Tech	W	36-26
D7	vs. Army #	L	24-28
D25	vs. California @	W	42-38

Croke Park - Dublin, Ireland # Veterans Stadium - Philadelphia, Pa. @ Aloha Stadium - Honolulu, Hawai'i (Aloha Bowl)

1997

Coach: Charlie Weatherbie Co-Captains: Chris McCoy & Gervy Alota

S5	at San Diego State	L	31-45
S13	Rutgers	W	36-7
S20	at Southern Methodist	W	46-16
S27	at Duke	L	17-26
011	Air Force	L	7-10
018	VMI	W	42-7
N1	at Notre Dame	L	17-21
N8	Temple	W	49-17
N15	Colgate	W	52-24
N22	Kent	W	62-29
D6	vs. Army #	W	39-7

[#] Giants Stadium - East Rutherford, N.J.

1998

Coach: Charlie Weatherbie Co-Captains: Jason Wolf & Jason Snider

S10	at Wake Forest	L	14-26
S19	Kent	W	38-24
S26	at Tulane	L	42-24
03	West Virginia	L	24-45
010	at Air Force	L	7-49
017	Colgate	W	42-35
024	at Boston College	W	32-31
N7	Rutgers	L	33-36
N14	vs. Notre Dame @	L	0-30
N21	Southern Methodist	L	11-24
D5	vs. Army *	L	30-34
@ lac	k Kent Cooke Stadium - Ralion	Md	

Veterans Stadium - Philadelphia, Pa.

1999 [5-7]

Coach: Charlie Weatherbie Co-Captains: Jamie Doffermyre & Terrence Anderson

S4	Georgia Tech	L	14-49
S11	at Kent	W	48-28
S18	Boston Colllege	L	10-14
S25	at Rice	L	17-20
02	at West Virginia	W	31-28
09	vs. Air Force @	L	14-19
023	Akron	L	29-35
O30	at Notre Dame	L	24-28
N6	at Rutgers	W	34-7
N13	Tulane	W	45-21
N20	at Hawai'i	L	41-48
D4	vs. Army #	W	19-9

[@] FedFxField - Landover, Md. # Veterans Stadium - Philadelphia, Pa.

2000 [1-10]Coach: Charlie Weatherbie

Co-Captains: Brian Broadwater & Brad Wimsatt

00 01	aptains. Briair Broadwater	a Diaa	wiiiisutt	
S2	Temple	L	6-17	
S16	at Georgia Tech	L	13-40	
S23	at Boston College	L	7-48	
S30	TCU	L	0-24	
07	at Air Force	L	13-27	
014	vs. Notre Dame *	L	14-45	
021	Rutgers	L	21-28	
O28	Toledo	L	14-35	
N11	at Tulane	L	38-50	
N18	Wake Forest	L	26-49	
D2	vs. Army #	W	30-28	
* 04	* 0"			

Citrus Bowl - Orlando, Fla. # PSINet Stadium - Baltimore, Md.

2001

[7-4]

(3-8)

[0-10]

Coach: Charlie Weatherbie (first 7 games) Rick Lantz (last 3 games) Co-Captains: Ed Malinowski & Jake Bowen

A30	at Temple	L	26-45
S8	Georgia Tech	L	7-70
S22	Boston College	L	21-38
06	vs. Air Force #	L	18-24
013	Rice	L	13-21
020	at Rutgers	L	17-23
027	at Toledo	L	20-21
N10	Tulane	L	28-42
N17	at Notre Dame	L	16-34
D1	vs. Army •	L	17-26

[#] FedExField - Landover, Md.
• Veterans Stadium - Philadelphia, Pa.

Note: Navy played just 10 games due to the Sept. 15 game at Northwestern being canceled after the Sept. 11 terrorist attacks on America.

2002 [2-10]

Coach: Paul Johnson Co-Captains: Donnie Fricks & Josh Brindel

A31	at Southern Methodist	W	38-7
S7	N.C. State	L	19-65
S21	Northwestern	L	40-49
S28	Duke	L	17-43
O5	at Air Force	L	7-48
012	Rice	L	10-17
019	at Boston College	L	21-46
026	at Tulane	L	30-51
N9	vs. Notre Dame #	L	23-30
N16	Connecticut	L	0-38
N23	at Wake Forest	L	27-30
D7	vs. Army •	W	58-12

[#] Ravens Stadium - Baltimore, Md. · Giants Stadium - East Rutherford, N.J.

(8-5)Coach: Paul Johnson

Co-Captains: Craig Candeto & Eddie Carthan

A30	VIVII	VV	37-10
S6	at TCU	L	3-17
S20	Eastern Michigan	W	39-7
S27	at Rutgers	L	27-48
04	vs. Air Force #	W	28-25
011	at Vanderbilt	W	37-27
018	at Rice	W	38-6
025	Delaware	L	17-21
N1	Tulane	W	35-17
N8	at Notre Dame	L	24-27
N22	Central Michigan	W	63-34
D6	vs. Army •	W	34-6
D30	vs. Texas Tech!	L	14-38

[#] FedExField - Landover, Md.

• Lincoln Financial Field - Philadelphia, Pa. ! Reliant Stadium - Houston, Texas (EV1.net Houston Bowl)

2004 [10-2]

Coach: Paul Johnson

Co-Captains: Aaron Polanco & Josh Smith

S4	Duke	W	27-12
S11	Northeastern	W	28-24
S18	at Tulsa	W	29-0
S25	Vanderbilt	W	29-26
S30	at Air Force	W	24-21
016	vs. Notre Dame #	L	9-27
023	Rice	W	14-13
O30	Delaware	W	34-20
N6	at Tulane	L	10-42
N20	Rutgers	W	54-21
D4	vs. Army •	W	42-13
D3U	vs New Mexico I	\/\/	3/1-10

[#] Giants Stadium - East Rutherford, N.J.





[·] Lincoln Financial Field - Philadelphia, Pa.

[!] SBC Park - San Francisco, Calif. (Emerald Bowl)

ALL-TIME SCORES

2005	[8-4]
Coach: Paul Johnson	
Co-Captains: Lamar Owens & Jeremy	/ Chase

00 0	aptanioi zaniai ottorio a oo		
S3	vs. Maryland #	L	20-23
S10	Stanford	L	38-40
01	at Duke	W	28-21
08	Air Force	W	27-24
015	Kent State	W	34-31
022	at Rice	W	41-9
029	at Rutgers	L	21-31
N5	Tulane	W	49-21
N12	at Notre Dame	L	21-42
N19	Temple	W	38-17
D3	vs. Army •	W	42-23
D22	vs. Colorado State \$	W	51-30

- # M&T Bank Stadium Baltimore, Md.
- · Lincoln Financial Field Philadelphia, Pa.
- \$ Qualcomm Stadium San Diego, Calif. (Poinsettia Bowl)

2006	[9-4]
Coach: Paul Johnson	-
Co-Captains: James Rossi & Rob Ca	aldwell

S2	East Carolina	W	28-23	
S9	Massachusetts	W	21-20	
S16	at Stanford	W	37-9	
S23	Tulsa (OT)!	L	23-24	
S30	at Connecticut	W	41-17	
07	at Air Force	W	24-17	
014	Rutgers	L	0-34	
028	vs. Notre Dame @	L	14-38	
N4	at Duke	W	38-13	
N11	vs. Eastern Michigan #	W	49-21	
N18	Temple	W	42-6	
D2	vs. Army \$	W	26-14	
D30	vs. Boston College %	Ĺ	24-25	
! First	! First overtime game in school history			

@ M&T Bank Sladium - Baltimore, Md. # Ford Field - Detroit, Mich. \$ Lincoln Financial Field - Philadelphia, Pa. % Bank of America Stadium - Charlotte, N.C. (Meineke Car Care Bowl)

2007 (8-5)

Coach: Paul Johnson (first 12 games) Ken Niumatalolo (bowl game) Tri-Captains: Reggie Campbell, Jeff Deliz & Irv Spencer

A31	at Temple	W	30-19
S7	at Rutgers	L	24-41
S15	Ball State (OT)	L	31-34
S22	Duke	W	46-43
S29	Air Force	W	31-20
010	at Pitt (2OT)!	W	48-45
020	Wake Forest	L	24-44
027	Delaware	L	52-59
N3	at Notre Dame (3OT) @	W	46-44
N10	at North Texas #	W	74-62
N17	Northern Illinois	W	35-24
D1	vs. Army \$	W	38-3
D20	vs. Utah %	L	32-35

! First overtime win in school history
@ First win over Notre Dame since 1963
Highest scoring regulation game in NCAA history
\$ M&T Bank Stadium - Baltimore, MD.
% Qualcomm Stadium - San Diego, Callf. (Poinsettia Bowl)

2008	(8-5)
Coach: Ken Niumatalolo	
Co-Cantains: Clint Sovie & Jarod Brya	nt

00-0	co-captains. Office a salou bryant			
A30	Towson	W	41-13	
S5	at Ball State	L	23-35	
S13	at Duke	L	31-41	
S20	Rutgers	W	23-21	
S27	at Wake Forest	W	24-17	
04	at Air Force	W	33-27	
018	Pitt	L	21-42	
025	SMU	W	34-7	
N1	Temple (OT)	W	33-27	
N15	vs. Notre Dame \$	L	21-27	
N25	at Northern Illinois	W	16-0	
D6	vs. Army #	W	34-0	
D20	vs. Wake Forest %	L	19-29	
A 4 40 7	F.D. J. CI. J. B. W			

\$ M&T Bank Stadium - Baltimore, Md. # Lincoln Financial Field - Philadelphia, Pa. % RFK Stadium - Washington, D.C. (EagleBank Bowl)

2009 (10-4)

Coach: Ken Niumatalolo	
Co-Captains: Osei Asante & Ross Posp	ois

S5	at Ohio State	L	27-31
S12	Louisiana Tech	W	32-14
S19	at Pitt	L	14-27
S26	Western Kentucky	W	38-22
O3	Air Force (OT)	W	16-13
010	at Rice	W	63-14
017	at SMU (OT)	W	38-35
024	Wake Forest	W	13-10
031	Temple	L	24-27
N7	at Notre Dame	W	23-21
N14	Delaware	W	35-18
N28	at Hawai'i	L	17-24
D12	vs. Army #	W	17-3
D31	vs. Missouri %	W	35-13

Lincoln Financial Field - Philadelphia, Pa. % Reliant Stadium - Houston, Texas (Texas Bowl)

2010 [9-4] Coach: Ken Niumatalolo Co-Captains: Ricky Dobbs & Wyatt Middleton

S6	vs. Maryland #	L	14-17
S11	Georgia Southern	W	13-7
S18	at Louisiana Tech	W	37-23
02	at Air Force	L	6-14
09	at Wake Forest	W	28-27
016	SMU	W	28-21
023	vs. Notre Dame %	W	35-17
030	Duke	L	31-34
N6	at East Carolina	W	76-35
N13	Central Michigan	W	38-37
N20	Arkansas State	W	35-19
D11	vs. Army @	W	31-17
D23	vs. San Diego State!	L	14-35

#M&T Bank Stadium - Baltimore, Md.

% New Meadowlands Stadium - E. Rutherford, NJ

@ Lincoln Financial Field - Philadelphia, Pa.

! Qualcomm Stadium - San Diego, Calif. (Poinsettia Bowl)

2011 (5-7) Coach: Ken Niumatalolo Co-Captains: Alexander Teich & Jabaree Tuani

S3	Delaware	W	40-7
S10	at Western Kentucky	W	40-14
S17	at South Carolina	L	21-24
01	Air Force (OT)	L	34-35
08	Southern Miss	L	35-63
015	at Rutgers	L	20-21
022	East Carolina	L	35-38
029	at Notre Dame	L	14-56
N5	Troy	W	42-14
N12	at SMU	W	24-17
N19	at San Jose State	L	24-27
D10	vs. Armv #	W	27-21

FedExField - Landover, Md.

2012

Coach: Ken Niumatalolo Co-Captains: Bo Snelson & Brye French

S1	vs. Notre Dame #	L	10-50
S15	at Penn State	L	7-34
S22	VMI	W	41-3
S29	San Jose State	L	0-12
06	at Air Force (OT)	W	28-21
012	at Central Michigan	W	31-13
020	Indiana	W	31-30
027	at East Carolina	W	56-28
N3	Florida Atlantic	W	24-17
N10	at Troy	L	31-41
N17	Texas State	W	21-10
D8	vs. Army!	W	17-13
D29	vs. Arizona State @	L	28-62
# A. d.	a Ctadium Dublin Iroland		

Aviva Stadium - Dublin, Ireland ! Lincoln Financial Field - Philadelphia, Pa. @ AT&T Park - San Francisco, Calif.(Kraft Fight Hunger Bowl)

2013

Coach: Ken Niumatalolo Co-Captains: Matt Aiken & Cody Peterson

S7	at Indiana	W	41-35
S14	Delaware	W	51-7
S28	at Western Kentucky	L	7-19
O5	Air Force	W	28-10
012	at Duke	L	7-35
019	at Toledo (2OT)	L	44-45
026	Pittsburgh	W	24-21
N2	at Notre Dame	L	34-38
N9	Hawai'i	W	42-28
N16	South Alabama	W	42-14
N22	at San Jose State (3OT)	W	58-52
D14	vs. Army!	W	34-7
D30	vs. Middle Tennessee @	W	25-6

! Lincoln Financial Field - Philadelphia, Pa. @ Amon G. Carter Stadium - Fort Worth, Texas (Bell Helicopter Armed Forces Bowl)

2014 (8-5) Coach: Ken Niumatalolo

C0-C	aptains: Noan Copeiand	& Parrisn	Gaines
A30	vs. Ohio State!	L	17-34
S6	at Temple	W	31-24
S13	at Texas State	W	35-21
S20	Rutgers	L	24-31
S27	Western Kentucky	L	27-36
04	at Air Force	L	21-30
011	VMI	W	51-14
025	San Jose State	W	41-31
N1	vs. Notre Dame @	L	39-49
N15	Georgia Southern	W	52-19
N28	at South Alabama	W	42-40
D13	vs. Army!	W	17-10
D23	at San Diego State #	W	17-16

! M&T Bank Stadium - Baltimore, Md. @FedExField - Landover, Md.

#Qualcomm Stadium - San Diego, Calif. (Poinsettia Bowl)

2015 [11-2, 7-1 AAC]

Coach: Ken Niumatalolo

(8-5)

[9-4]

Co-Captains: Keenan Reynolds & Bernard Sarra

S5	Colgate	W	48-10
S19	East Carolina*	W	45-21
S26	at Connecticut*	W	28-18
03	Air Force	W	33-11
010	at Notre Dame	L	24-41
024	Tulane*	W	31-14
031	USF*	W	29-17
N7	at Memphis*	W	45-20
N14	SMU*	W	55-14
N21	at Tulsa*	W	44-21
N27	at Houston*	L	31-52
D12	vs. Army West Point!	W	21-17
D28	Pitt @	W	44-28

*AAC Game

! Lincoln Financial Field - Philadelphia, Pa. @ Navy-Marine Corps Memorial Stadium – Annapolis, Md.

Navy-Marine Corps Memorial Stadium – Annapolis, Md (Military Bowl)

2016 (9-5, 7-1 AAC)

Coach: Ken Niumatalolo

Co-Captains: Toneo Gulley & Daniel Gonzales

S3	Fordham	W	52-16
S10	Connecticut*	W	28-24
S17	at Tulane*	W	21-14
01	at Air Force	L	14-28
08	Houston*	W	46-40
022	Memphis*	W	42-28
028	at USF*	L	45-52
N5	vs. Notre Dame!	W	28-27
N12	Tulsa*	W	42-40
N19	at East Carolina*	W	66-31
N26	at SMU*	W	75-31
D3	Temple #	L	10-34
D10	vs. Army West Point @	L	17-21
D23	vs. Louisiana Tech \$	1	15-18

*AAC Game

AAC Game I EverBank Field - Jacksonville, Fla. # AAC Championship Game - Annapolis, Md. @ M&T Bank Stadium - Baltimore, Md. \$ Amon G. Carter Stadium - Fort Worth, Texas (Bell Helicopter Armed Forces Bowl)







ALL-TIME SCORES

2017 [7-6, 4-4 AAC] Coach: Ken Niumatalolo Co-Captains: Darryl Bonner & D.J. Palmore

S1	at Florida Atlantic	W	42-19
S9	Tulane*	W	23-21
S23	Cincinnati*	W	42-32
S30	at Tulsa*	W	31-21
07	Air Force	W	48-45
014	at Memphis*	L	27-30
021	UCF*	L	21-31
N2	at Temple*	L	26-34
N11	SMU*	W	43-40
N18	at Notre Dame	L	17-24
N24	at Houston*	L	14-24
D9	vs. Army West Point @	L	13-14
D28	Virginia \$	W	49-7

2018	(3-10, 2-6 AAC)
Coach: Ken Niumatalol	0
Co-Cantains: Anthony (Gardiulo &

004	·······a····o		
S1	at Hawai'i	L	41-59
S8	Memphis*	W	22-21
S15	Lehigh	W	51-21
S22	at SMU*	L 30-	31 (OT)
06	at Air Force	L	7-35
013	Temple*	L	17-24
O20	Houston*	L	36-49
027	vs. Notre Dame!	L	22-44
N3	at Cincinnati*	L	0-42
N10	at UCF*	L	24-35
N17	Tulsa*	W	37-29
N24	at Tulane*	L	28-29
D8	vs. Army @	L	10-17

^{*}AAC Game

Sean Williams

<u>2</u>019 [11-2, 7-1 AAC]

Coach: Ken Niumatalolo Quad-Captains: Paul Carothers, Nizaire Cromartie, Ford Higgins and Malcolm

A31	Holy Cross	W	45-7
S14	East Carolina*	W	42-10
S26	at Memphis*	L	23-35
O5	Air Force	W	34-25
012	at Tulsa*	W	45-17
019	USF*	W	35-3
026	Tulane*	W	41-38
N1	at Connecticut*	W	56-10
N16	at Notre Dame	L	20-52
N23	SMU*	W	35-28
N30	at Houston*	W	56-41
D14	vs. Army @	W	31-7
D31	vs. Kansas State!	W	20-17

^{*}AAC Game

2020 [3-7, 3-4 AAC]

Coach: Ken Niumatalolo Tri-Captains: Billy Honaker, Cameron Kinley and Jackson Perkins

S7	BYU	L	3-55
S19	at Tulane*	W	27-24
03	at Air Force	L	7-40
010	Temple*	W	31-29
017	at ECU*	W	27-23
024	Houston*	L	21-37
031	at SMUt*	L	37-51
N28	Memphis*	L	7-10
D5	Tulsa*	L	6-19
D12	at Army	L	0-15

^{*}AAC Game

ALL-TIME HOMECOMING RESULTS

Year	Opponent	Win/Loss	Score
1950	Northwestern	Loss	22-0
1951	Princeton	Loss	24-20
1952	William & Mary	Win	14-0
1953	Dartmouth	Win	55-7
1954	William & Mary	Win	27-0
1955	William & Mary	Win	7-0
1956	William & Mary	Win	39-14
1957	William & Mary	Win	33-6
1958	William & Mary	Win	14-0
1959	William & Mary	Win	29-2
1960	Villanova	Win	41-7
1961	William & Mary	Win	44-6
1962	William & Mary	Win	20-16
1963	William & Mary	Win	28-0
1964	William & Mary	Win	36-6
1965	William & Mary	Win	42-14
1966	William & Mary	Win	21-0
1967	William & Mary	Loss	27-16
1968	Boston College	Loss	49-15
1969	Virginia	Win	10-0
1970	Pitt	Loss	10-8
1971	Duke	Win	15-14
1972	Boston College	Win	27-20
1973	Syracuse	Win	23-14
1974	Pitt	Loss	13-11
1975	Syracuse	Win	10-6
1976	William & Mary	Loss	21-13
1977	William & Mary	Win	42-17
1978	Pitt	Win	21-11
1979	Connecticut	Win	21-10
1980	Boston College	Win	21-0
1981	William & Mary	Win	27-0
1982	The Citadel	Win	28-3
1983	Pittsburgh	Loss	21-14
1984	Princeton	Win	41-3
1985	Lafayette	Win	56-14
1986	Dartmouth	Win	45-0
1987	Lehigh	Loss	24-9
1988	Yale	Win	41-7
1989	James Madison	Loss	24-20
1990	James Madison	Loss	16-7

Year	Opponent	Win/Loss	Score
1991	Delaware	Loss	29-25
1992	Delaware	Loss	37-21
1993	Bowling Green	Win	27-20
1994	Louisville	Loss	25-14
1995	Villanova	Win	20-14
1996	Duke	Win	64-27
1997	VMI	Win	42-7
1998	Colgate	Win	42-35
1999	Akron	Loss	35-29
2000	Rutgers	Loss	28-21
2001	Rice	Loss	21-13
2002	Duke	Loss	43-17
2003	Delaware	Loss	21-17
2004	Delaware	Win	34-20
2005	Tulane	Win	49-21
2006	Rutgers	Loss	34-0
2007	Wake Forest	Loss	44-24
2008	Pitt	Loss	42-21
2009	Wake Forest	Win	13-10
2010	Duke	Loss	34-31
2011	East Carolina	Loss	38-35
2012	Indiana	Win	31-30
2013	Pittsburgh	Win	24-21
2014	San Jose State	Win	41-31
2015	Tulane	Win	31-14
2016	Memphis	Win	42-28
2017	UCF	Loss	31-21
2018	Houston	Loss	49-36
2019	Tulane	Won	41-38
2020	Houston	Loss	37-21

^{*}AAC Game @ Lincoln Financial Field - Philadelphia, Pa. \$ Navy-Marine Corps Memorial Stadium - Annapolis, Md. (Northrop Grumman Military Bowl)

ISDCCU Stadium - San Diego, Calif. @ Lincoln Financial Field - Philadelphia, Pa.

[@] Lincoln Financial Field - Philadelphia, Pa. !Liberty Bowl Memorial Stadium - Memphis, Tenn. (AutoZone Liberty Bowl)

SERIES RECORDS

Opponent AIR FORCE	Began 1960	W 22	1 31	
Akron	1990	1	1	0
Arizona State		0	1	0
Arkansas	2012 1982	0	2	0
Arkansas State	2010	1	0	0
ARMY				
	1890	61	53	
Ball State Balt. Athletic Club	1991	0	<u>3</u> 0	<u>0</u> 1
	1879	0		
Balt. City College	1894	1	0	0
Balt. Medical College	1900	1	0	
Bethany	1921	1	0	0
Boston College	1928	11_	18	0
Boston University	1958	1	0	0_
Bowling Green	1991	1	2	0
Brigham Young (BYU)	1978	1	2	0
Bucknell	1898	9	4	1_
California	1947	2	3	0
Carlisle Indians	1894	5	1	0
CENTRAL FLORIDA (UCF)	2017	0	2	0
Central Michigan	2003	3	0	0
CINCINNATI	1940	3	1	0
Citadel, The	1937	6	2	0
Clemson	1939	0	1	0
Colby	1914	3	0	0
Colgate	1923	7	0	0
Colorado State	2005	1	0	0
Columbia	1900	13	9	1
Columbia Athletic Club	1890	0	0	1
Connecticut (UCONN)	1975	9	1	0
Cornell	1941	9	1	0
Dartmouth	1929	4	0	1
Davidson	1909	3	0	0
Davis & Elkins	1927	1	1	0
Delaware	1931	10	<u>.</u> 7	0
Denison	1929	1	0	0
Detroit	1961	1	0	0
Dickinson	1889	10	1	4
Drake	1926	3	0	0
Duke	1927	20	15	_ 5
EAST CAROLINA	2006	7		
Eastern Illinois	1993	1	0	0 0
Eastern Kentucky	1981	1	0	
				0
Eastern Michigan	2003	2	0	0_
Elizabeth AC	1894	1	0	1
Florida Atlantic	2012	2	0	0
Florida State	1978	0	1_	0_
Fordham	1914	2	0	0_
Franklin & Marshall	1892	4	0	0
Gallaudet (Kendall)	1886	4	1	0
Georgetown	1890	13	4	2
George Washington	1898	6	0	0
Georgia	1916	2	0	0
Georgia Southern	2010	2	0	0
Georgia Tech	1922	9	16	0
Great Lakes NTS	1918	0	1	0
Harvard	1907	1	1	3
Haverford	1917	1	0	0

Opponent	Began	W	L	T
Hawai'i	1999	1	3	0
Holy Cross	2019	1	0	0
HOUSTON	1980	2	5	0
Illinois	1979	1	0	0
Indiana	1985	2	2	0
James Madison	1988	1	2	0_
Johns Hopkins	1882	9	3	0_
Kansas State	2019	1	0	0
Kent State	1980	5	0	0_
Lafayette	1891	8	4	0
Lehigh	1889	15	6	_1
Louisiana Tech	2009	2	1	0
Louisville	1993	0	2	0_
Loyola of Chicago	1926	3	0	0
Marine Officers	1904	1	0	0
Marquette	1924	1	1	0_
Maryland	1905	14	7	0
Maryland State	1897	1	0	0
Massachusetts	2006	1	0	0
MEMPHIS	2015	3	3	0
Mercer	1933	2	0	0
Miami (Fla.)	1959	2	3	0
Michigan	1925	5	12	_1_
Middle Tennessee State	2013	1	0	0
Minnesota	1962	0	1	0
Mississippi	1955	1	0	0
Mississippi State	1983	0	1	0
Missouri	1948	1	2	0
New Mexico	2004	1	0	0
N.Y. Naval Militia	1903	1	0	0
N.Y. University	1910	3	0	0
N.J. Athletic Club	1895	1	0	0
Newport TS	1918	1	0	0
Norfolk Naval Base	1918	1	0	0
North Carolina	1899	5	5	0
N.C. Pre-flight	1943	1	1	0
N.C. State	1911	6	3	0
Northeastern	2004	1	0	0
Northern Illinois	2007	2	0	0
Northwestern	1950	0	3	0
North Texas	2007	1	0	0
NOTRE DAME	1927	13	79	1
Ohio	1932	0	1	0
Ohio State	1930	0	5	0
Oklahoma	1965	1	0	0
Orange Athletic Club	1895	0	1	0
Pennsylvania	1888	21	22	4
Penn. Reserves	1896	1		0
Penn State	1894	17	19	2
Pittsburgh	1912	15	22	3
Princeton	1892	12	18	6
Princeton Freshmen	1885	0	1	0
Princeton JV	1886	1	2	0
Purdue	1926	2	0	0
Rice	1951	6	6	0
Richmond	1926	2	0	0
Rutgers	1891	11	13	
Nuigeis	1071	1.1	ı٦	- 1

Opponent Began W L T St. Helena 1918 1 0 0 St. John's College (Md.) 1885 18 3 0 Saint Xavier College 1922 2 0 0 San Diego State 1994 1 3 0 South Alabama 2013 2 0 0 South Carolina 1920 3 5 0 South Florida (USF) 2015 2 1 0 Southern Cal (USC) 1949 1 2 0 Southern Mississispi 2011 0 1 0 Stanford 1954 2 1 1 Swarthmore College 1904 1 4 0 Syracuse 1959 8 19 0 TEMPLE 1988 7 8 0 Texas 1964 0 2 0 Texas State 2012 2 0
St. John's College (Md.) 1885 18 3 0 Saint Xavier College 1922 2 0 0 San Diego State 1994 1 3 0 San Jose State 2011 2 2 0 South Alabama 2013 2 0 0 South Carolina 1920 3 5 0 South Florida (USF) 2015 2 1 0 South Florida (USC) 1949 1 2 0 Southern Cal (USC) 1949 1 2 0 Southern METHODIST (SMU) 1930 13 9 0 Southern Mississippi 2011 0 1 0 Stanford 1954 2 1 1 0 Stanford 1954 2 1 1 0 Syracuse 1959 8 19 0 TEMPLE 1988 7 8 0 Texas
Saint Xavier College 1922 2 0 0 San Diego State 1994 1 3 0 San Jose State 2011 2 2 0 South Alabama 2013 2 0 0 South Carolina 1920 3 5 0 South Florida (USF) 2015 2 1 0 Southern Cal (USC) 1949 1 2 0 Southern METHODIST (SMU) 1930 13 9 0 Southern Mississippi 2011 0 1 0 Suranthmore College 1904 1 4 0 Syracuse 1959 8 19 0 TEMPLE 1988 7 8 0 Texas 1964 0 2 0 Texas State 2012 2 0 Texas Tech 2003 0 1 0 Towson 2008 1 0
San Diego State 1994 1 3 0 San Jose State 2011 2 2 0 South Alabama 2013 2 0 0 South Carolina 1920 3 5 0 South Florida (USF) 2015 2 1 0 Southern Cal (USC) 1949 1 2 0 SOUTHERN METHODIST (SMU) 1930 13 9 0 Southern Mississispi 2011 0 1 0 Stanford 1954 2 1 1 Swarthmore College 1904 1 4 0 Syracuse 1959 8 19 0 TEMPLE 1988 7 8 0 Texas 1964 0 2 0 Texas State 2012 2 0 Texas State 2012 2 0 Towson 2008 1 0 0
San Jose State 2011 2 2 0 South Alabama 2013 2 0 0 South Carolina 1920 3 5 0 South Florida (USF) 2015 2 1 0 Southern Cal (USC) 1949 1 2 0 SOUTHERN METHODIST (SMU) 1930 13 9 0 Southern Mississispi 2011 0 1 0 Surford 1954 2 1 1 Swarthmore College 1904 1 4 0 Syracuse 1959 8 19 0 TEMPLE 1988 7 8 0 Texas 1964 0 2 0 Texas State 2012 2 0 0 Texas State 2012 2 0 0 Towson 2008 1 0 0 Trinity (Conn.) 1899 1 0
South Alabama 2013 2 0 0 South Carolina 1920 3 5 0 South Florida (USF) 2015 2 1 0 Southern Cal (USC) 1949 1 2 0 SOUTHERN METHODIST (SMU) 1930 13 9 0 Southern Mississispi 2011 0 1 0 Stanford 1954 2 1 1 Swarthmore College 1904 1 4 0 Syracuse 1959 8 19 0 TEMPLE 1988 7 8 0 Texas 1964 0 2 0 Texas Christian (TCU) 2000 0 2 0 Texas State 2012 2 0 0 Texas Tech 2003 0 1 0 Towson 2008 1 0 0 Trinity (Conn.) 1899 1 0
South Carolina 1920 3 5 0 South Florida (USF) 2015 2 1 0 Southern Cal (USC) 1949 1 2 0 SOUTHERN METHODIST (SMU) 1930 13 9 0 Southern Mississippi 2011 0 1 0 Stanford 1954 2 1 1 Swarthmore College 1904 1 4 0 Syracuse 1959 8 19 0 TEMPLE 1988 7 8 0 Texas 1964 0 2 0 Texas Christian (TCU) 2000 0 2 0 Texas State 2012 2 0 0 Texas Tech 2003 0 1 0 Towson 2008 1 0 0 Trinity (Conn.) 1899 1 0 0 Troy 2011 1 1
South Florida (USF) 2015 2 1 0 Southern Cal (USC) 1949 1 2 0 SOUTHERN METHODIST (SMU) 1930 13 9 0 Southern Mississippi 2011 0 1 0 Stanford 1954 2 1 1 Swarthmore College 1904 1 4 0 Syracuse 1959 8 19 0 TEMPLE 1988 7 8 0 Texas 1964 0 2 0 Texas Christian (TCU) 2000 0 2 0 Texas State 2012 2 0 0 Texas Tech 2003 0 1 0 Towson 2008 1 0 0 Trinity (Conn.) 1899 1 0 0 Troy 2011 1 1 0 TULANE 1949 12 12 1<
Southern Cal (USC) 1949 1 2 0 SOUTHERN METHODIST (SMU) 1930 13 9 0 Southern Mississippi 2011 0 1 0 Stanford 1954 2 1 1 Swarthmore College 1904 1 4 0 Syracuse 1959 8 19 0 TEMPLE 1988 7 8 0 Texas 1964 0 2 0 Texas Christian (TCU) 2000 0 2 0 Texas State 2012 2 0 0 Texas Tech 2003 0 1 0 Towson 2008 1 0 0 Trinity (Conn.) 1899 1 0 0 Troy 2011 1 1 0 TULANE 1949 12 12 1 TULSA 2004 6 2 0
SOUTHERN METHODIST (SMU) 1930 13 9 0 Southern Mississippi 2011 0 1 0 Stanford 1954 2 1 1 Swarthmore College 1904 1 4 0 Syracuse 1959 8 19 0 TEMPLE 1988 7 8 0 Texas 1964 0 2 0 Texas Christian (TCU) 2000 0 2 0 Texas State 2012 2 0 0 Texas Tech 2003 0 1 0 Towson 2008 1 0 0 Troy 2011 1 1 0 Troy 2011 1 1 0 TULANE 1949 12 12 1 TULSA 2004 6 2 0 Ursinus College 1914 2 1 0
Southern Mississippi 2011 0 1 0 Stanford 1954 2 1 1 Swarthmore College 1904 1 4 0 Syracuse 1959 8 19 0 TEMPLE 1988 7 8 0 Texas 1964 0 2 0 Texas Christian (TCU) 2000 0 2 0 Texas State 2012 2 0 0 Texas Tech 2003 0 1 0 Towson 2008 1 0 0 Troy 2011 1 1 0 Troy 2011 1 1 0 TULANE 1949 12 12 1 TULSA 2004 6 2 0 Ursinus College 1914 2 1 0 Utah 2007 0 1 0 Vanderbilt
Stanford 1954 2 1 1 Swarthmore College 1904 1 4 0 Syracuse 1959 8 19 0 TEMPLE 1988 7 8 0 Texas 1964 0 2 0 Texas Christian (TCU) 2000 0 2 0 Texas State 2012 2 0 0 Texas Tech 2003 0 1 0 Towson 2008 1 0 0 Troy 2011 1 1 0 Troy 2011 1 1 0 TULANE 1949 12 12 1 TULSA 2004 6 2 0 Ursinus College 1914 2 1 0 Utah 2007 0 1 0 Vanderbilt 1907 3 2 2 Vermont <t< td=""></t<>
Swarthmore College 1904 1 4 0 Syracuse 1959 8 19 0 TEMPLE 1988 7 8 0 Texas 1964 0 2 0 Texas Christian (TCU) 2000 0 2 0 Texas State 2012 2 0 0 Texas Tech 2003 0 1 0 Toledo 1990 1 3 0 Towson 2008 1 0 0 Trinity (Conn.) 1899 1 0 0 Troy 2011 1 1 0 TULANE 1949 12 12 1 TULSA 2004 6 2 0 Ursinus College 1914 2 1 0 Utah 2007 0 1 0 Vanderbilt 1907 3 2 2 Vermont
Syracuse 1959 8 19 0 TEMPLE 1988 7 8 0 Texas 1964 0 2 0 Texas Christian (TCU) 2000 0 2 0 Texas State 2012 2 0 0 Texas Tech 2003 0 1 0 Toledo 1990 1 3 0 Towson 2008 1 0 0 Trinity (Conn.) 1899 1 0 0 Troy 2011 1 1 0 TULANE 1949 12 12 1 TULSA 2004 6 2 0 Ursinus College 1914 2 1 0 Utah 2007 0 1 0 Vanderbilt 1907 3 2 2 Vermont 1924 1 0 0 Villanova <t< td=""></t<>
TEMPLE 1988 7 8 0 Texas 1964 0 2 0 Texas Christian (TCU) 2000 0 2 0 Texas State 2012 2 0 0 Texas Tech 2003 0 1 0 Toledo 1990 1 3 0 Towson 2008 1 0 0 Trinity (Conn.) 1899 1 0 0 Troy 2011 1 1 0 TULANE 1949 12 12 1 TULSA 2004 6 2 0 Ursinus College 1914 2 1 0 Utah 2007 0 1 0 Vanderbilt 1907 3 2 2 Vermont 1924 1 0 0 Villanova 1908 9 2 0 VMI 1898
Texas 1964 0 2 0 Texas Christian (TCU) 2000 0 2 0 Texas State 2012 2 0 0 Texas Tech 2003 0 1 0 Toledo 1990 1 3 0 Towson 2008 1 0 0 Trinity (Conn.) 1899 1 0 0 Troy 2011 1 1 0 TULANE 1949 12 12 1 TULSA 2004 6 2 0 Ursinus College 1914 2 1 0 Utah 2007 0 1 0 Vanderbilt 1907 3 2 2 Vermont 1924 1 0 0 Villanova 1908 9 2 0 VMI 1898 10 0 0 Virginia Tech
Texas Christian (TCU) 2000 0 2 0 Texas State 2012 2 0 0 Texas Tech 2003 0 1 0 Toledo 1990 1 3 0 Towson 2008 1 0 0 Trinity (Conn.) 1899 1 0 0 Troy 2011 1 1 0 TULANE 1949 12 12 1 TULSA 2004 6 2 0 Ursinus College 1914 2 1 0 Utah 2007 0 1 0 Vanderbilt 1907 3 2 2 Vermont 1924 1 0 0 Villanova 1908 9 2 0 Virginia 1889 29 11 0 VMI 1898 10 0 0 Virginia Tech
Texas State 2012 2 0 0 Texas Tech 2003 0 1 0 Toledo 1990 1 3 0 Towson 2008 1 0 0 Trinity (Conn.) 1899 1 0 0 Troy 2011 1 1 0 TULANE 1949 12 12 1 TULSA 2004 6 2 0 Ursinus College 1914 2 1 0 Utah 2007 0 1 0 Vanderbilt 1907 3 2 2 Vermont 1924 1 0 0 Villanova 1908 9 2 0 Virginia 1889 29 11 0 Virginia Tech 1903 7 3 0 Wake Forest 1929 5 7 0
Texas Tech 2003 0 1 0 Toledo 1990 1 3 0 Towson 2008 1 0 0 Trinity (Conn.) 1899 1 0 0 Troy 2011 1 1 0 TULANE 1949 12 12 1 TULSA 2004 6 2 0 Ursinus College 1914 2 1 0 Utah 2007 0 1 0 Vanderbilt 1907 3 2 2 Vermont 1924 1 0 0 Villanova 1908 9 2 0 Virginia 1889 29 11 0 VMI 1898 10 0 0 Virginia Tech 1903 7 3 0 Wake Forest 1929 5 7 0
Toledo 1990 1 3 0 Towson 2008 1 0 0 Trinity (Conn.) 1899 1 0 0 Troy 2011 1 1 0 TULANE 1949 12 12 1 TULSA 2004 6 2 0 Ursinus College 1914 2 1 0 Utah 2007 0 1 0 Vanderbilt 1907 3 2 2 Vermont 1924 1 0 0 Villanova 1908 9 2 0 Virginia 1889 29 11 0 VMI 1898 10 0 0 Virginia Tech 1903 7 3 0 Wake Forest 1929 5 7 0
Towson 2008 1 0 0 Trinity (Conn.) 1899 1 0 0 Troy 2011 1 1 0 TULANE 1949 12 12 1 TULSA 2004 6 2 0 Ursinus College 1914 2 1 0 Utah 2007 0 1 0 Vanderbilt 1907 3 2 2 Vermont 1924 1 0 0 Villanova 1908 9 2 0 Virginia 1889 29 11 0 VMI 1898 10 0 0 Virginia Tech 1903 7 3 0 Wake Forest 1929 5 7 0
Trinity (Conn.) 1899 1 0 0 Troy 2011 1 1 0 TULANE 1949 12 12 1 TULSA 2004 6 2 0 Ursinus College 1914 2 1 0 Utah 2007 0 1 0 Vanderbilt 1907 3 2 2 Vermont 1924 1 0 0 Villanova 1908 9 2 0 Virginia 1889 29 11 0 VMI 1898 10 0 0 Virginia Tech 1903 7 3 0 Wake Forest 1929 5 7 0
Troy 2011 1 1 0 TULANE 1949 12 12 12 1 TULSA 2004 6 2 0 Ursinus College 1914 2 1 0 Utah 2007 0 1 0 Vanderbilt 1907 3 2 2 Vermont 1924 1 0 0 Villanova 1908 9 2 0 Virginia 1889 29 11 0 VMI 1898 10 0 0 Virginia Tech 1903 7 3 0 Wake Forest 1929 5 7 0
TULANE 1949 12 12 1 TULSA 2004 6 2 0 Ursinus College 1914 2 1 0 Utah 2007 0 1 0 Vanderbilt 1907 3 2 2 Vermont 1924 1 0 0 Villanova 1908 9 2 0 Virginia 1889 29 11 0 VMI 1898 10 0 0 Virginia Tech 1903 7 3 0 Wake Forest 1929 5 7 0
TULANE 1949 12 12 1 TULSA 2004 6 2 0 Ursinus College 1914 2 1 0 Utah 2007 0 1 0 Vanderbilt 1907 3 2 2 Vermont 1924 1 0 0 Villanova 1908 9 2 0 Virginia 1889 29 11 0 VMI 1898 10 0 0 Virginia Tech 1903 7 3 0 Wake Forest 1929 5 7 0
TULSA 2004 6 2 0 Ursinus College 1914 2 1 0 Utah 2007 0 1 0 Vanderbilt 1907 3 2 2 Vermont 1924 1 0 0 Villanova 1908 9 2 0 Virginia 1889 29 11 0 VMI 1898 10 0 0 Virginia Tech 1903 7 3 0 Wake Forest 1929 5 7 0
Utah 2007 0 1 0 Vanderbilt 1907 3 2 2 Vermont 1924 1 0 0 Villanova 1908 9 2 0 Virginia 1889 29 11 0 VMI 1898 10 0 0 Virginia Tech 1903 7 3 0 Wake Forest 1929 5 7 0
Vanderbilt 1907 3 2 2 Vermont 1924 1 0 0 Villanova 1908 9 2 0 Virginia 1889 29 11 0 VMI 1898 10 0 0 Virginia Tech 1903 7 3 0 Wake Forest 1929 5 7 0
Vermont 1924 1 0 0 Villanova 1908 9 2 0 Virginia 1889 29 11 0 VMI 1898 10 0 0 Virginia Tech 1903 7 3 0 Wake Forest 1929 5 7 0
Vermont 1924 1 0 0 Villanova 1908 9 2 0 Virginia 1889 29 11 0 VMI 1898 10 0 0 Virginia Tech 1903 7 3 0 Wake Forest 1929 5 7 0
Virginia 1889 29 11 0 VMI 1898 10 0 0 Virginia Tech 1903 7 3 0 Wake Forest 1929 5 7 0
Virginia 1889 29 11 0 VMI 1898 10 0 0 Virginia Tech 1903 7 3 0 Wake Forest 1929 5 7 0
VMI 1898 10 0 0 Virginia Tech 1903 7 3 0 Wake Forest 1929 5 7 0
Wake Forest 1929 5 7 0
Wake Forest 1929 5 7 0
Washington 1924 2 3 1
Washington All-Stars 1889 1 0 0
Washington College 1925 1 0 0
Washington & Jefferson 1900 4 1 1
Washington & Lee 1916 2 1 0
West Virginia 1907 6 2 0
West Virginia Wesleyan 1919 7 1 1
Western Kentucky 2009 2 2 0
Western Maryland 1905 3 0 0
Western Reserve 1909 8 0 1
White Squadron 1896 2 0 0
William & Mary 1923 35 6 1
Wisconsin 1945 1 1 0
Wooster College 1931 1 0 0
Yale 1901 4 5 1

2021 Opponents in BOLD



 \bigstar

ALL-TIME LETTER WINNERS



Abey, Zachary J. 2019 2016-17-18 Abromitis, William Jr. 1948 1947 Acie, Carlinos 2022 2020 Ackerman, Brian P. 2012 2009-10-11 Adair, Steven A. Jr. 2004 2001-03 Adams, Chadburn G. 2001 2000 Adams, Gregory R 1999 1998 Adams, Jerome T. 2023 2020 Adams, Joshua T. 2023 2020 Adams, Quincy J. 2016 2012-13-14-15 Adams, Roe R. 1902 1898-99-00-01 Adams, Jordan T. 2007 2004-05-06 Addison, William F. II (mgr) 2001 1999 Adorney, Frank 1953 1950-51-52 Adusei, Jefferey W. 2005 2004 Adzima, Michael R. 2020 2019 Aiken, Hugh K. 1906 1903-04-05 Aiken, Matthew G. (CC) 2014 2010-11-12-13 Akers, Kody L (mgr) 2015 2014 Akinghemi, Babatunde W. 2005 2002-03-04 Akpunku, Jude S. 2016 2012-14-15 Albershart, Thomas B. 1960 1958-59 Albertson, Donald G. 1926 1924-25 Alexander, Christopher 1992 1990-91 Alexander, Marc R. 1985 1982-83-84 Alexander, William D. 1915 1913-14 Allison, Robert C. 1952 1949 Alota, Gervy J. (CC) 1998 1994-95-96-97 Alukonis, Jeremy R. 1997 1972-73-74 Amerau, Colin C. 2015 2019 Ambrogi, Richard T. 1948 1946 Ameen, Robert R. 1977 1972-73-74 Amerau, Colin C. 2015 2019 Anderson, David R. 1992 1990 Anderson, David R. 1997 1994 Anderson, David R. 1997 1994 Anderson, David R. 1997 1994 Anderson, David R. 1997 1994 Anderson, David R. 1997 1994 Anderson, David R. 1997 1994 Anderson, Raiph O. Jr 1940 1938-39 Anderson, Raiph O. Jr 1940 1938-39 Anderson, Raiph O. Jr 1940 1938-39 Anderson, Raiph O. Jr 1940 1938-39 Anderson, Raiph O. Jr 1940 1938-39 Anderson, Raiph O. Jr 1940 1938-39 Anderson, Raiph O. Jr 1940 1938-39 Anderson, Raiph O. Jr 1940 1938-39 Anderson, Raiph O. Jr 1940 1938-39 Anderson, Raiph O. Jr 1940 1938-39 Anderson, Raiph O. Jr 1940 1938-39 Anderson, Raiph O. Jr 1940 1938-39 Anderson, Raiph O. Jr 1940 1938-39 Anderson, Raiph O. Jr 1940 1938-39 Anderson, Raiph O. Jr 1940 1938-39 Anderson, Jack R. 1955 1952-53-54 Anthony, William J. 2016 2012-13-14-15 Antol, Joshua W. 2017 2015-16 Anthin, Richard N. 1931 1930 Antrim, Robert J. 1938 1935-36-37 Archer, Luther Jr 1989 1998 Arnol, Jenny 1998 1995-96-97 Anthony, Alithony A.	Name	Class Yr.	Lettered
Abromitis, William Jr. 1948 1947 Acie, Carlinos 2022 2020 Ackerman, Brian P. 2012 2009-10-11 Adair, Steven A. Jr. 2004 2001-03 Adams, Chadburn G. 2001 2000 Adams, Gregory R 1999 1998 Adams, Jorshua T. 2023 2020 Adams, Joshua T. 2003 1898-99-00-01 Adams, Quincy J. 2016 2012-13-14-15 Adams, Quincy J. 2016 2012-13-14-15 Adams, Jordan T. 2007 2004-05-06 Addison, William F.Il (Ingr) 2001 1999 Adorsey, Frank 1953 1950-51-52 Addusei, Jefferey W. 2005 2004 Adzima, Michael R. 2020 2019 Aiken, Hugh K. 1906 1903-04-05 Aiken, Matthew G. (CC) 2014 2010-11-12-13 Akers, Kody L (mgr) 2015 2014 Akingbemi, Babatunde W. 2005 2002-03-04 Akpunku, Jude S. 2016 2012-14-15 </td <td></td> <td></td> <td></td>			
Acie, Carlinos 2022 2020 Ackerman, Brian P. 2012 2009-10-11 Adair, Steven A. Jr. 2004 2001-03 Adams, Gregory R 1999 1998 Adams, Jerome T. 2023 2020 Adams, Joshua T. 2023 2020 Adams, Quincy J. 2016 2012-13-14-15 Adams, Jordan T. 2007 2004-05-06 Addisson, William F. II (mgr) 2001 1999 Adorse, Jefferey W. 2005 2004-05-06 Adusei, Jefferey W. 2005 2004 Adusei, Jefferey W. 2005 2004 Adusei, Jefferey W. 2005 2004 Aiken, Hugh K. 1906 1903-04-05 Aiken, Hugh K. 1906 1903-04-05 Aiker, Kody L (mgr) 2015 2014 Akers, Kody L (mgr) 2015 2014 Akingbemi, Babatunde W. 2005 2002-03-04 Akpunku, Jude S. 2016 2012-14-15 Albershart, Thomas B. 1960 1958-59		1948	
Adair, Steven A. Jr. 2004 2001-03 Adams, Chadburn G. 2001 2000 Adams, Gregory R 1999 1998 Adams, Jerome T. 2023 2020 Adams, Joshua T. 2023 2020 Adams, Quincy J. 2016 2012-13-14-15 Adams, Roe R. 1902 1898-99-00-01 Addison, William F. II (mgr) 2001 1999 Adorney, Frank 1953 1950-51-52 Adusel, Jefferey W. 2005 2004 Adzina, Michael R. 2020 2019 Aiken, Hugh K. 1906 1903-04-05 Aiken, Matthew G. (CC) 2014 2010-11-21-3 Akers, Kody L (mgr) 2015 2014 Akingbemi, Babatunde W. 2005 2002-03-04 Akpunku, Jude S. 2016 2012-13-15 Albershart, Thomas B. 1960 1958-59 Albershart, Thomas B. 1960 1958-59 Albershart, Thomas B. 1960 1958-59 Alexander, Christopher 1992 1990-91 </td <td></td> <td>2022</td> <td>2020</td>		2022	2020
Adair, Steven A. Jr. 2004 2001-03 Adams, Chadburn G. 2001 2000 Adams, Gregory R 1999 1998 Adams, Jerome T. 2023 2020 Adams, Joshua T. 2023 2020 Adams, Quincy J. 2016 2012-13-14-15 Adams, Roe R. 1902 1898-99-00-01 Addison, William F. II (mgr) 2001 1999 Adorney, Frank 1953 1950-51-52 Adusel, Jefferey W. 2005 2004 Adzina, Michael R. 2020 2019 Aiken, Hugh K. 1906 1903-04-05 Aiken, Matthew G. (CC) 2014 2010-11-21-3 Akers, Kody L (mgr) 2015 2014 Akingbemi, Babatunde W. 2005 2002-03-04 Akpunku, Jude S. 2016 2012-13-15 Albershart, Thomas B. 1960 1958-59 Albershart, Thomas B. 1960 1958-59 Albershart, Thomas B. 1960 1958-59 Alexander, Christopher 1992 1990-91 </td <td>Ackerman, Brian P.</td> <td>2012</td> <td>2009-10-11</td>	Ackerman, Brian P.	2012	2009-10-11
Adams, Gregory R 1999 1998 Adams, Jerome T. 2023 2020 Adams, Ouincy J. 2016 2012-13-14-15 Adams, Roe R. 1902 1898-99-00-01 Addrison, William F. II (mgr) 2001 1999 Adorney, Frank 1953 1950-51-52 Adusel, Jefferey W. 2005 2004 Adzima, Michael R. 2020 2019 Aiken, Hugh K. 1906 1903-04-05 Aiken, Matthew G. (CC) 2014 2010-11-12-13 Akers, Kody L (mgr) 2015 2014 Akingbemi, Babatunde W. 2005 2002-03-04 Aklpunku, Jude S. 2016 2012-14-15 Albershart, Thomas B. 1960 1958-59 Albershart, Thomas B. 1960	Adair, Steven A. Jr.	2004	2001-03
Adams, Jerome T. 2023 2020 Adams, Joshua T. 2023 2020 Adams, Quincy J. 2016 2012-13-14-15 Adams, Roe R. 1902 1898-99-00-01 Addrams, Jordan T. 2007 2004-05-06 Addison, William F. II (mgr) 2001 1999 Adorney, Frank 1953 1950-51-52 Adusei, Jefferey W. 2005 2004 Adzima, Michael R. 2020 2014 Alken, Hugh K. 1906 1903-04-05 Alken, Matthew G. (CC) 2014 2010-11-12-13 Akers, Kody L (mgr) 2015 2014 Akingbemi, Babatunde W. 2005 2002-03-04 Akpunku, Jude S. 2016 2012-14-15 Albershart, Thomas B. 1960 1958-59 Albershart, Thomas B. 1960 1958-59 Albershart, Thomas B. 1960 1998-90-01 Alexander, Christopher 1992 1990-91 Alexander, Marc R. 1985 1982-83-84 Alexander, William D. 1915	Adams, Chadburn G.	2001	2000
Adams, Joshua T. 2023 2020 Adams, Quincy J. 2016 2012-13-14-15 Adams, Roe R. 1902 1898-99-00-01 Addisson, William F. II (Imgr) 2007 2004-05-06 Addroney, Frank 1953 1950-51-52 Adusei, Jefferey W. 2005 2004 Aiken, Hugh K. 1906 1903-04-05 Aiken, Hugh K. 1906 1903-04-05 Aiken, Matthew G. (CC) 2014 2010-11-12-13 Akers, Kody L (mgr) 2015 2014 Akingbemi, Babatunde W. 2005 2002-03-04 Akpunku, Jude S. 2016 2012-14-15 Albershart, Thomas B. 1960 1958-59 Albershart, Thomas B. 1960 1958-59 Alberson, Donald G. 1926 1924-25 Alexander, Christopher 1992 1990-91 Alexander, Davede U. 2001 1998-9-00 Alexander, William D. 1915 1913-14 Allison, Robert C. 1952 1949 Alota, Gervy J. (CC) 1998		1999	1998
Adams, Quincy J. 2016 2012-13-14-15 Adams, Roe R. 1902 1898-99-00-01 Addras, Jordan T. 2007 2004-05-06 Addison, William F. II (mgr) 2001 1999 Addrey, Frank 1953 1950-51-52 Adusei, Jefferey W. 2005 2004 Aiken, Hugh K. 1906 1903-04-05 Aiken, Hugh K. 1906 1903-04-05 Aiken, Matthew G. (CC) 2014 2010-11-12-13 Akers, Kody L (mgr) 2015 2014 Akers, Kody L (mgr) 2015 2014-02-14-15 Albershart, Thomas B. 1960 1958-59 Albertson, Donald G. 1926 1924-25 Alexander, Christopher 1992 1990-91 Alexander, Davede U. 2001 1998-99-00 Alexander, Milliam D. 1915 1913-14 Allison, Robert C. 1952 1949 Alota, Gervy J. (CC) 1998 1994-95-96-97 Aluvarado, Jon 2008 2007 Ambrogi, Richard T. 1948	Adams, Jerome T.	2023	2020
Adams, Roe R. 1902 1898-99-00-01 Adams, Jordan T. 2007 2004-05-06 Addison, William F. II (mgr) 2001 1999 Adorney, Frank 1953 1950-51-52 Adusei, Jefferey W. 2005 2004 Adzima, Michael R. 2020 2019 Aiken, Hugh K. 1906 1903-04-05 Aiken, Matthew G. (CC) 2014 2010-11-12-13 Akers, Kody L (mgr) 2015 2014 Akingbemi, Babatunde W. 2005 2002-03-04 Aklenshart, Thomas B. 1960 1958-59 Albershart, Thomas B. 1960 1958-59 Alberson, Donald G. 1926 1924-25 Alexander, Christopher 1992 1990-91 Alexander, Marc R. 1985 1982-83-84 Alexander, Marc R. 1985 1982-83-84 Alexander, William D. 1915 1913-14 Alison, Robert C. 1952 1949 Alota, Gervy J. (CC) 1998 1994-95-96-97 Alukonis, Jeremy R. 1997 </td <td></td> <td>2023</td> <td></td>		2023	
Adams, Jordan T. 2007 2004-05-06 Addison, William F. II (mgr) 2001 1999 Adorney, Frank 1953 1950-51-52 Adusei, Jefferey W. 2005 2004 Aiken, Hugh K. 1906 1903-04-05 Aiken, Hugh K. 1906 1903-04-05 Aiken, Matthew G. (CC) 2014 2010-11-12-13 Akers, Kody L (mgr) 2015 2014 Akingbemi, Babatunde W. 2005 2002-03-04 Akpunku, Jude S. 2016 2012-14-15 Albertson, Donald G. 1926 1924-25 Albershart, Thomas B. 1960 1958-59 Alberston, Donald G. 1922 1990-91 Alexander, Christopher 1992 1990-91 Alexander, Marc R. 1985 1982-83-84 Alexander, William D. 1915 1913-14 Allison, Robert C. 1952 1949 Alota, Gervy J. (CC) 1998 1994-95-96-97 Alukonis, Jeremy R. 1997 1994 Alvarado, Jon 2008	Adams, Quincy J.		
Addison, William F. II (mgr) 2001 1999 Adorney, Frank 1953 1950-51-52 Adusei, Jefferey W. 2005 2004 Aiken, Michael R. 2020 2019 Aiken, Hugh K. 1906 1903-04-05 Aiken, Matthew G. (CC) 2014 2010-11-12-13 Akers, Kody L (mgr) 2015 2014 Akingbemi, Babatunde W. 2005 2002-03-04 Akpunku, Jude S. 2016 2012-14-15 Albershart, Thomas B. 1960 1958-59 Alberson, Donald G. 1926 1924-25 Alexander, Christopher 1992 1990-91 Alexander, Davede U. 2001 1998-9-00 Alexander, Marc R. 1985 1982-83-84 Alexander, William D. 1915 1913-14 Allison, Robert C. 1952 1949 Alota, Gervy J. (CC) 1998 1994-95-96-97 Alukonis, Jeremy R. 1997 1994 Alvarado, Jon 2008 2007 Ambrogi, Richard T. 1948 <			
Adorney, Frank Adusei, Jefferey W. Adzima, Michael R. Alisen, Hugh K. Aliken, Hugh K. Aliken, Matthew G. (CC) Aliken, Matthew G. (CC) Aliken, Matthew G. (CC) Aliken, Matthew G. (CC) Akers, Kody L (mgr) Akers, Kody L (mgr) Alibershart, Thomas B. Albershart, Thomas B. Alberston, Donald G. Alexander, Christopher Alexander, Christopher Alexander, Davede U. Allison, Robert C. Allota, Gervy J. (CC) Alukonis, Jeremy R. Alvarado, Jon Ambrogi, Richard T. Ameen, Robert R. Ameen, Robert R. Amore, Richard H. Jr. Ameson, David R. Anania, Vincent J. Anderson, David R. Anania, Vincent J. Anderson, David R. Anderson, David R. Anderson, David R. Anderson, Terrence D. (CC) Andrews, Bruce A. Anthony, William J. Anthony, Anthony A. Anthony, Anthony A. Anthony, Anthony A. Anterson, Edmund S. Ariber, Lander B. Ariber, James B. Ariber, James B. Anthony, William J. Anthony, Anthony A. Anterson, James G. Anthony, William J. Anthony, Anthony A. Anterson, Jerme B. Anthony, Milliam J. Anthony, Anthony A. Anterson, Edmund S. Anthony, William J. Anthony, William J. Anthony, Milliam J. Anthony, Anthony A. Anterson, Edmund S. Ariber, Luther Jr. Anger B. Anthony, William J. Anthony, Anthony A. Anterson, Edmund S. Anthony, William J. Antrim, Robert J. Anthony, Holmon J. Anthony, Holmon J. Anthony, Holmon J. Anthony, Holmon J. Anthony, Holmon J. Anthony, Anthony A. Anterson, Edmund S. Anthony, Holmon J. Anthony,			
Adusei, Jefferey W. 2005 2004 Adzima, Michael R. 2020 2019 Aiken, Hugh K. 1906 1903-04-05 Aiken, Matthew G. (CC) 2014 2010-11-12-13 Akers, Kody L (mgr) 2015 2014 Akingbemi, Babatunde W. 2005 2002-03-04 Akpunku, Jude S. 2016 2012-14-15 Albershart, Thomas B. 1960 1958-59 Albertson, Donald G. 1926 1924-25 Alexander, Christopher 1992 1990-91 Alexander, Davede U. 2001 1998-99-00 Alexander, William D. 1915 1913-14 Allison, Robert C. 1952 1949 Alota, Gervy J. (CC) 1998 1994-95-96-97 Alukonis, Jeremy R. 1997 1994 Alvarado, Jon 2008 2007 Ambrogi, Richard T. 1948 1946 Ameen, Robert R. 1977 1972-73-74 Amerau, Colin C. 2015 2012 Amosa-Tagovailoa, Adam S. 2019 201			
Adzima, Michael R. 2020 2019 Aiken, Hugh K. 1906 1903-04-05 Aiken, Matthew G. (CC) 2014 2010-11-12-13 Akers, Kody L (mgr) 2015 2004 Akingbemi, Babatunde W. 2005 2002-03-04 Akpunku, Jude S. 2016 2012-14-15 Albershart, Thomas B. 1960 1958-59 Albershart, Thomas B. 1960 1958-59 Alberson, Donald G. 1926 1924-25 Alexander, Christopher 1992 1990-91 Alexander, Davede U. 2001 1998-99-00 Alexander, Marc R. 1985 1982-83-84 Alexander, William D. 1915 1913-14 Allison, Robert C. 1952 1949 Alota, Gervy J. (CC) 1998 1994-95-96-97 Alukanis, Jeremy R. 1997 1994 Alvarado, Jon 2008 2007 Ambrogi, Richard T. 1948 1946 Amerau, Colin C. 2015 2012 Amerau, Colin C. 2015 2012 </td <td>Adorney, Frank</td> <td></td> <td></td>	Adorney, Frank		
Aiken, Hugh K. 1906 1903-04-05 Aiken, Matthew G. (CC) 2014 2010-11-12-13 Akers, Kody L (mgr) 2015 2014 Akingbemi, Babatunde W. 2005 2002-03-04 Akpunku, Jude S. 2016 2012-14-15 Albershart, Thomas B. 1960 1958-59 Alberson, Donald G. 1926 1924-25 Alexander, Christopher 1992 1990-91 Alexander, Davede U. 2001 1998-99-00 Alexander, Marc R. 1985 1982-83-84 Alexander, William D. 1915 1913-14 Allison, Robert C. 1952 1949 Alota, Gervy J. (CC) 1998 1994-95-96-97 Alukonis, Jeremy R. 1997 1994 Alvarado, Jon 2008 2007 Alvarado, Jon 2008 2007 Alvarado, Jon 2008 2007 Alvarado, Jon 2008 2007 Ambrogi, Richard T. 1948 1946 Amera, Colin C. 2015 2012 <t< td=""><td></td><td></td><td></td></t<>			
Aiken, Matthew G. (CC) 2014 2010-11-12-13 Akers, Kody L (mgr) 2015 2014 Akingbemi, Babatunde W. 2005 2002-03-04 Akpunku, Jude S. 2016 2012-14-15 Albershart, Thomas B. 1960 1958-59 Alberston, Donald G. 1926 1924-25 Alexander, Christopher 1992 1990-91 Alexander, Davede U. 2001 1998-99-00 Alexander, Marc R. 1985 1982-83-84 Alexander, William D. 1915 1913-14 Allison, Robert C. 1952 1949 Alota, Gervy J. (CC) 1998 1994-95-96-97 Alukonis, Jeremy R. 1997 1994 Alvarado, Jon 2008 2007 Ambrogi, Richard T. 1948 1946 Amera, Robert R. 1977 1972-73-74 Amera, Colin C. 2015 2012 Amora, Richard H. Jr. 2007 2006 Amosa-Tagovailoa, Adam S. 2019 2016-18 Analia, Vincent J. 1945			
Akers, Kody L (mgr) 2015 2014 Akingbemi, Babatunde W. 2005 2002-03-04 Akpunku, Jude S. 2016 2012-14-15 Albershart, Thomas B. 1960 1958-59 Albertson, Donald G. 1926 1924-25 Alexander, Christopher 1992 1990-91 Alexander, Christopher 1992 1990-91 Alexander, Marc R. 1985 1982-83-84 Alexander, William D. 1915 1913-14 Allison, Robert C. 1952 1949 Alota, Gervy J. (CC) 1998 1994-95-96-97 Alukonis, Jeremy R. 1997 1994 Alvarado, Jon 2008 2007 Ambrogi, Richard T. 1948 1946 Amen, Robert R. 1977 1972-73-74 Amerau, Colin C. 2015 2012 Amosa-Tagovailoa, Adam S. 2019 2016-18 Anderson, Raido H. Jr. 2007 2006 Anderson, David R. 1992 1991 Anderson, Jack R. 1954 1952-53 </td <td>Aiken, Hugh K.</td> <td></td> <td></td>	Aiken, Hugh K.		
Akingbemi, Babatunde W. 2005 2002-03-04 Akpunku, Jude S. 2016 2012-14-15 Albershart, Thomas B. 1960 1958-59 Albertson, Donald G. 1926 1924-25 Alexander, Christopher 1992 1990-91 Alexander, Davede U. 2001 1998-99-00 Alexander, Marc R. 1985 1982-83-84 Alexander, William D. 1915 1913-14 Allison, Robert C. 1952 1949 Alota, Gervy J. (CC) 1998 1994-95-96-97 Alukonis, Jeremy R. 1997 1994 Alvarado, Jon 2008 2007 Ambrogi, Richard T. 1948 1946 Ameen, Robert R. 1977 1972-73-74 Amerau, Colin C. 2015 2012 Amos, Richard H. Jr. 2007 2006 Amosa-Tagovailoa, Adam S. 2019 2016-18 Anania, Vincent J. 1945 1942 Anderson, David R. 1992 1991 Anderson, Ralph O. Jr 1940 1938-3			
Akpunku, Jude S. 2016 2012-14-15 Albershart, Thomas B. 1960 1958-59 Albertson, Donald G. 1926 1924-25 Alexander, Christopher 1992 1990-91 Alexander, Davede U. 2001 1998-99-00 Alexander, William D. 1915 1913-14 Allison, Robert C. 1952 1949 Alota, Gervy J. (CC) 1998 1994-95-96-97 Alukonis, Jeremy R. 1997 1994 Alvarado, Jon 2008 2007 Ambrogi, Richard T. 1948 1946 Ameen, Robert R. 1977 1972-73-74 Amerau, Colin C. 2015 2012 Amos, Richard H. Jr. 2007 2006 Amosa-Tagovailoa, Adam S. 2019 2016-18 Anania, Vincent J. 1945 1942 Anderson, David R. 1992 1991 Anderson, Ralph O. Jr 1940 1938-39 Anderson, Ralph O. Jr 1940 1938-39 Andrews, Bruce A. 2012 2011 <			
Albershart, Thomas B. 1960 1958-59 Albertson, Donald G. 1926 1924-25 Alexander, Christopher 1992 1990-91 Alexander, Davede U. 2001 1998-99-00 Alexander, Milliam D. 1915 1913-14 Allison, Robert C. 1952 1949 Alota, Gervy J. (CC) 1998 1994-95-96-97 Alukonis, Jeremy R. 1997 1994 Alvarado, Jon 2008 2007 Ambrogi, Richard T. 1948 1946 Amerau, Colin C. 2015 2012 Amerau, Colin C. 2015 2012 Amosa-Tagovailoa, Adam S. 2019 2016-18 Anderson, Back R. 1992 1991 Anderson, David R. 1992 1991 Anderson, Jack R. 1954 1952-53 Anderson, Palph O. Jr 1940 1938-39 Anderson, Ralph O. Jr 1940 1938-39 Andreson, Ronald N. 1950 1949 Andrews, Bruce A. 2012 2011 <			
Albertson, Donald G. 1926 1924-25 Alexander, Christopher 1992 1990-91 Alexander, Davede U. 2001 1998-99-00 Alexander, Marc R. 1985 1982-83-84 Alexander, William D. 1915 1913-14 Allison, Robert C. 1952 1949 Alota, Gervy J. (CC) 1998 1994-95-96-97 Alukonis, Jeremy R. 1997 1994 Alvarado, Jon 2008 2007 Ambrogi, Richard T. 1948 1946 Amerau, Colin C. 2015 2012 Amerau, Colin C. 2015 2012 Amos, Richard H. Jr. 2007 2006 Amosa-Tagovailoa, Adam S. 2019 2016-18 Anania, Vincent J. 1945 1942 Anderson, David R. 1992 1991 Anderson, David R. 1992 1991 Anderson, Jack R. 1954 1952-53 Anderson, Ralph O. Jr 1940 1938-39 Andreson, Ronald N. 1950 1949 <tr< td=""><td></td><td></td><td></td></tr<>			
Alexander, Christopher 1992 1990-91 Alexander, Davede U. 2001 1998-99-00 Alexander, Marc R. 1985 1982-83-84 Alexander, William D. 1915 1913-14 Allison, Robert C. 1952 1949 Alota, Gervy J. (CC) 1998 1994-95-96-97 Alukonis, Jeremy R. 1997 1994 Alvarado, Jon 2008 2007 Ambrogi, Richard T. 1948 1946 Ameen, Robert R. 1977 1972-73-74 Amerau, Colin C. 2015 2012 Amos, Richard H. Jr. 2007 2006 Amosa-Tagovailoa, Adam S. 2019 2016-18 Anania, Vincent J. 1945 1942 Anderson, David R. 1992 1991 Anderson, Jack R. 1954 1952-53 Anderson, Jack R. 1954 1952-53 Anderson, Ralph O. Jr 1940 1938-39 Andreson, Ronald N. 1950 1949 Andrews, Bruce A. 2012 2011 <			
Alexander, Davede U. 2001 1998-99-00 Alexander, Marc R. 1985 1982-83-84 Alexander, William D. 1915 1913-14 Allison, Robert C. 1952 1949 Alota, Gervy J. (CC) 1998 1994-95-96-97 Alukonis, Jeremy R. 1997 1994 Alvarado, Jon 2008 2007 Ambrogi, Richard T. 1948 1946 Ameen, Robert R. 1977 1972-73-74 Amerau, Colin C. 2015 2012 Amosa, Richard H. Jr. 2007 2006 Amosa-Tagovailoa, Adam S. 2019 2016-18 Anania, Vincent J. 1945 1942 Anderson, David R. 1992 1991 Anderson, Jack R. 1954 1952-53 Anderson, Ralph O. Jr 1940 1938-39 Andreson, Ronald N. 1950 1949 Andrews, Bruce A. 2012 2011 Andrews, Charles T. 1956 1955 Andrews, Sean 1998 1995-96-97			
Alexander, Marc R. 1985 1982-83-84 Alexander, William D. 1915 1913-14 Allison, Robert C. 1952 1949 Alota, Gervy J. (CC) 1998 1994-95-96-97 Alukonis, Jeremy R. 1997 1994 Alvarado, Jon 2008 2007 Ambrogi, Richard T. 1948 1946 Ameen, Robert R. 1977 1972-73-74 Amerau, Colin C. 2015 2012 Amos, Richard H. Jr. 2007 2006 Amosa-Tagovailoa, Adam S. 2019 2016-18 Anania, Vincent J. 1945 1942 Anderson, David R. 1992 1991 Anderson, Jack R. 1954 1952-53 Anderson, Ralph O. Jr 1940 1938-39 Andresen, Ronald N. 1950 1949 Andrews, Bruce A. 2012 2011 Andrews, Charles T. 1956 1955 Andrews, James G. 1938 1937 Andrews, Sann 1998 1995-96-97 Angle, James B. 1966 1965 Angulo, Lance A. 2019 2018 Anthony, Anthony A. 1958 1956-57 Anthony, Milliam J Jr 2016 2012-13-14-15 Antol, Joshua W. 2017 2015-16 Antrim, Richard N. 1950 1948 Arrine, Xavier J. 2024 2020 Armstrong, Edmund S. 1948 1946-47 Armstrong, Lenny 1988 1986 Arnold, Henry D. 1950 1949 Arnone, Jaimeson J. 1993 1992 Aronis, Alexander B. 1955 1952-53-54 Arthur, Samuel H. 1920 1918 Artim, Shane R (recruiting). 2018			
Alexander, William D. 1915 1913-14 Allison, Robert C. 1952 1949 Alota, Gervy J. (CC) 1998 1994-95-96-97 Alukonis, Jeremy R. 1997 1994 Alvarado, Jon 2008 2007 Ambrogi, Richard T. 1948 1946 Ameen, Robert R. 1977 1972-73-74 Amerau, Colin C. 2015 2012 Amos, Richard H. Jr. 2007 2006 Amosa-Tagovailoa, Adam S. 2019 2016-18 Anaderson, Jack R. 1992 1991 Anderson, David R. 1992 1991 Anderson, David R. 1992 1991 Anderson, David R. 1992 1991 Anderson, David R. 1992 1991 Anderson, David R. 1992 1991 Anderson, David R. 1992 1991 Anderson, David R. 1992 1991 Anderson, Bruce A. 2012 2000 Andrews, Bruce A. 2012 2011 Andrews, Bruce A			
Allison, Robert C. 1952 1949 Alota, Gervy J. (CC) 1998 1994-95-96-97 Alukonis, Jeremy R. 1997 1994 Alvarado, Jon 2008 2007 Ambrogi, Richard T. 1948 1946 Ameen, Robert R. 1977 1972-73-74 Amerau, Colin C. 2015 2012 Amos, Richard H. Jr. 2007 2006 Amosa-Tagovailoa, Adam S. 2019 2016-18 Anania, Vincent J. 1945 1942 Anderson, David R. 1992 1991 Anderson, David R. 1992 1991 Anderson, Ralph O. Jr 1940 1938-39 Andreson, Ralph O. Jr 1940 1938-39 Andreson, Terrence D. (CC) 2000 1998-99 Andrews, Bruce A. 2012 2011 Andrews, Bruce A. 2012 2011 Andrews, Charles T. 1956 1955 Andrews, Sean 1998 1995-96-97 Angel, James B. 1966 1965 A			
Alota, Gervy J. (CC) 1998 1994-95-96-97 Alukonis, Jeremy R. 1997 1994 Alvarado, Jon 2008 2007 Ambrogi, Richard T. 1948 1946 Ameen, Robert R. 1977 1972-73-74 Amerau, Colin C. 2015 2012 Amos, Richard H. Jr. 2007 2006 Amosa-Tagovailoa, Adam S. 2019 2016-18 Anania, Vincent J. 1945 1942 Anderson, David R. 1992 1991 Anderson, David R. 1992 1991 Anderson, Jack R. 1954 1952-53 Anderson, Ralph O. Jr 1940 1938-39 Anderson, Terrence D. (CC) 2000 1998-99 Andrews, Bruce A. 2012 2011 Andrews, Bruce A. 2012 2011 Andrews, Charles T. 1956 1955 Andrews, Sean 1998 1995-96-97 Angel, James B. 1966 1965 Angulo, Lance A. 2019 2018 Anthony			
Alukonis, Jeremy R. 1997 1994 Alvarado, Jon 2008 2007 Ambrogi, Richard T. 1948 1946 Ameen, Robert R. 1977 1972-73-74 Amerau, Colin C. 2015 2012 Amos, Richard H. Jr. 2007 2006 Amosa-Tagovailoa, Adam S. 2019 2016-18 Anania, Vincent J. 1945 1942 Anderson, David R. 1992 1991 Anderson, David R. 1992 1991 Anderson, Ralph O. Jr 1940 1938-39 Anderson, Ralph O. Jr 1940 1938-39 Andreson, Terrence D. (CC) 2000 1998-99 Andrews, Bruce A. 2012 2011 Andrews, Bruce A. 2012 2011 Andrews, Bruce A. 2012 2011 Andrews, James G. 1938 1937 Andrews, Sean 1998 1995-96-97 Angel, James B. 1966 1965 Angulo, Lance A. 2019 2018 Anthony, Anthony			
Alvarado, Jon 2008 2007 Ambrogi, Richard T. 1948 1946 Ameen, Robert R. 1977 1972-73-74 Amerau, Colin C. 2015 2012 Amos, Richard H. Jr. 2007 2006 Amosa-Tagovailoa, Adam S. 2019 2016-18 Anania, Vincent J. 1945 1942 Anderson, David R. 1992 1991 Anderson, David R. 1954 1952-53 Anderson, Ralph O. Jr 1940 1938-39 Anderson, Ralph O. Jr 1940 1938-39 Anderson, Terrence D. (CC) 2000 1998-99 Andresen, Ronald N. 1950 1949 Andrews, Bruce A. 2012 2011 Andrews, Bruce A. 2012 2011 Andrews, Charles T. 1956 1955 Andrews, James G. 1938 1937 Andrews, Sean 1998 1995-96-97 Angel, James B. 1966 1965 Angulo, Lance A. 2019 2018 Anthony, Wil			
Ambrogi, Richard T. 1948 1946 Ameen, Robert R. 1977 1972-73-74 Amerau, Colin C. 2015 2012 Amos, Richard H. Jr. 2007 2006 Amosa-Tagovailoa, Adam S. 2019 2016-18 Anania, Vincent J. 1945 1942 Anderson, David R. 1992 1991 Anderson, David R. 1954 1952-53 Anderson, Ralph O. Jr 1940 1938-39 Anderson, Ralph O. Jr 1940 1938-39 Andreson, Terrence D. (CC) 2000 1998-99 Andresen, Ronald N. 1950 1949 Andrews, Bruce A. 2012 2011 Andrews, Charles T. 1956 1955 Andrews, James G. 1938 1937 Andrews, Sean 1998 1995-96-97 Angel, James B. 1966 1965 Angulo, Lance A. 2019 2018 Anthony, William J Jr 2016 2012-13-14-15 Antol, Joshua W. 2017 2015-16			
Ameen, Robert R. 1977 1972-73-74 Amerau, Colin C. 2015 2012 Amos, Richard H. Jr. 2007 2006 Amosa-Tagovailoa, Adam S. 2019 2016-18 Anania, Vincent J. 1945 1942 Anderson, David R. 1992 1991 Anderson, David R. 1954 1952-53 Anderson, Jack R. 1954 1952-53 Anderson, Ralph O. Jr 1940 1938-39 Anderson, Terrence D. (CC) 2000 1998-99 Andreson, Ronald N. 1950 1949 Andrews, Bruce A. 2012 2011 Andrews, Bruce A. 2012 2011 Andrews, Charles T. 1956 1955 Andrews, James G. 1938 1937 Andrews, James G. 1938 1937 Angel, James B. 1966 1965 Angel, James B. 1966 1965 Angulo, Lance A. 2019 2018 Anthony, William J Jr 2016 2012-13-14-15 Antol			
Amerau, Colin C. 2015 2012 Amos, Richard H. Jr. 2007 2006 Amosa-Tagovailoa, Adam S. 2019 2016-18 Anania, Vincent J. 1945 1942 Anderson, David R. 1992 1991 Anderson, Jack R. 1954 1952-53 Anderson, Ralph O. Jr 1940 1938-39 Anderson, Terrence D. (CC) 2000 1998-99 Andresen, Ronald N. 1950 1949 Andrews, Bruce A. 2012 2011 Andrews, Charles T. 1956 1955 Andrews, James G. 1938 1937 Andrews, Sean 1998 1995-96-97 Angel, James B. 1966 1965 Angel, James B. 1966 1965 Angulo, Lance A. 2019 2018 Anthony, Anthony A. 1958 1956-57 Anthony, William J Jr 2016 2012-13-14-15 Antol, Joshua W. 2017 2015-16 Antrim, Richard N. 1931 1930 Arri			
Amos, Richard H. Jr. 2007 2006 Amosa-Tagovailoa, Adam S. 2019 2016-18 Anania, Vincent J. 1945 1942 Anderson, David R. 1992 1991 Anderson, Jack R. 1954 1952-53 Anderson, Ralph O. Jr 1940 1938-39 Anderson, Terrence D. (CC) 2000 1998-99 Andresen, Ronald N. 1950 1949 Andrews, Bruce A. 2012 2011 Andrews, Charles T. 1956 1955 Andrews, James G. 1938 1937 Andrews, Sean 1998 1995-96-97 Angel, James B. 1966 1965 Angel, James B. 1966 1965 Angel, James B. 1966 1965 Angulo, Lance A. 2019 2018 Anthony, William J Jr 2016 2012-13-14-15 Antol, Joshua W. 2017 2015-16 Antrim, Richard N. 1931 1930 Artrim, Robert J. 1938 1935-36-37 Arms			
Amosa-Tagovailoa, Adam S. 2019 2016-18 Anania, Vincent J. 1945 1942 Anderson, David R. 1992 1991 Anderson, Jack R. 1954 1952-53 Anderson, Ralph O. Jr 1940 1938-39 Anderson, Terrence D. (CC) 2000 1998-99 Andresen, Ronald N. 1950 1949 Andrews, Bruce A. 2012 2011 Andrews, Bruce A. 2012 2011 Andrews, Charles T. 1956 1955 Andrews, James G. 1938 1937 Andrews, Sean 1998 1995-96-97 Angel, James B. 1966 1965 Angulo, Lance A. 2019 2018 Anthony, Anthony A. 1958 1956-57 Anthony, William J Jr 2016 2012-13-14-15 Antol, Joshua W. 2017 2015-16 Antrim, Richard N. 1931 1930 Arlim, Robert J. 1938 1935-36-37 Archer, Luther Jr 1989 1988 <td< td=""><td></td><td></td><td></td></td<>			
Anania, Vincent J. 1945 1942 Anderson, David R. 1992 1991 Anderson, Jack R. 1954 1952-53 Anderson, Ralph O. Jr 1940 1938-39 Anderson, Terrence D. (CC) 2000 1998-99 Andresen, Ronald N. 1950 1949 Andrews, Bruce A. 2012 2011 Andrews, Bruce A. 2012 2011 Andrews, Charles T. 1956 1955 Andrews, James G. 1938 1937 Andrews, Sean 1998 1995-96-97 Angel, James B. 1966 1965 Angulo, Lance A. 2019 2018 Anthony, Anthony A. 1958 1956-57 Anthony, William J Jr 2016 2012-13-14-15 Antol, Joshua W. 2017 2015-16 Antrim, Richard N. 1931 1930 Antrim, Richard N. 1931 1930 Arline, Xavier J. 2024 2020 Armstrong, Edmund S. 1948 1946-47 Armstron			
Anderson, David R. 1992 1991 Anderson, Jack R. 1954 1952-53 Anderson, Ralph O. Jr 1940 1938-39 Anderson, Terrence D. (CC) 2000 1998-99 Andresen, Ronald N. 1950 1949 Andrews, Bruce A. 2012 2011 Andrews, Bruce A. 2012 2011 Andrews, Charles T. 1956 1955 Andrews, James G. 1938 1937 Andrews, James B. 1996 1995-96-97 Angel, James B. 1966 1965 Angulo, Lance A. 2019 2018 Anthony, Anthony A. 1958 1956-57 Anthony, William J Jr 2016 2012-13-14-15 Antol, Joshua W. 2017 2015-16 Antrim, Richard N. 1931 1930 Antrim, Robert J. 1938 1935-36-37 Archer, Luther Jr 1989 1988 Arimstrong, Edmund S. 1948 1946-47 Armstrong, Lenny 1988 1946-47 <			
Anderson, Jack R. 1954 1952-53 Anderson, Ralph O. Jr 1940 1938-39 Anderson, Terrence D. (CC) 2000 1998-99 Andresen, Ronald N. 1950 1949 Andrews, Bruce A. 2012 2011 Andrews, Bruce A. 2012 2011 Andrews, Charles T. 1956 1955 Andrews, James G. 1938 1937 Andrews, Sean 1998 1995-96-97 Angel, James B. 1966 1965 Angulo, Lance A. 2019 2018 Anthony, Anthony A. 1958 1956-57 Anthony, William J Jr 2016 2012-13-14-15 Antol, Joshua W. 2017 2015-16 Antrim, Richard N. 1931 1930 Antrim, Robert J. 1938 1935-36-37 Archer, Luther Jr 1989 1988 Arline, Xavier J. 2024 2020 Armstrong, Lenny 1988 1946-47 Armstrong, Lenny 1988 1946-47 Armone,			
Anderson, Ralph O. Jr 1940 1938-39 Anderson, Terrence D. (CC) 2000 1998-99 Andresen, Ronald N. 1950 1949 Andrews, Bruce A. 2012 2011 Andrews, Charles T. 1956 1955 Andrews, James G. 1938 1937 Andrews, Sean 1998 1995-96-97 Angel, James B. 1966 1965 Angulo, Lance A. 2019 2018 Anthony, Anthony A. 1958 1956-57 Anthony, William J. 2016 2012-13-14-15 Antorim, Richard N. 1931 1930 Antrim, Richard N. 1931 1930 Archer, Luther J. 1938 1935-36-37 Archer, Luther Jr 1989 1988 Arline, Xavier J. 2024 2020 Armstrong, Edmund S. 1948 1946-47 Armstrong, Lenny 1988 1986 Armold, Henry D. 1950 1949 Aronis, Alexander B. 1955 1952-53-54 Art		1954	1952-53
Anderson, Terrence D. (CC) 2000 1998-99 Andresen, Ronald N. 1950 1949 Andrews, Bruce A. 2012 2011 Andrews, Charles T. 1956 1955 Andrews, James G. 1938 1937 Andrews, Sean 1998 1995-96-97 Angel, James B. 1966 1965 Angulo, Lance A. 2019 2018 Anthony, Anthony A. 1958 1956-57 Anthony, William J Jr 2016 2012-13-14-15 Antorim, Richard N. 1931 1930 Antrim, Richard N. 1931 1933 Archer, Luther Jr 1989 1988 Arline, Xavier J. 2024 2020 Armstrong, Edmund S. 1948 1946-47 Armstrong, Lenny 1988 1986 Arnold, Henry D. 1950 1949 Aronis, Alexander B. 1955 1952-53-54 Arthur, Samuel H. 1920 1918 Artim, Shane R (recruiting). 2018		1940	
Andresen, Ronald N. 1950 1949 Andrews, Bruce A. 2012 2011 Andrews, Charles T. 1956 1955 Andrews, James G. 1938 1937 Andrews, Sean 1998 1995-96-97 Angel, James B. 1966 1965 Angulo, Lance A. 2019 2018 Anthony, Anthony A. 1958 1956-57 Anthony, William J Jr 2016 2012-13-14-15 Anton, Joshua W. 2017 2015-16 Antrim, Richard N. 1931 1930 Antrim, Robert J. 1938 1935-36-37 Archer, Luther Jr 1989 1988 Arline, Xavier J. 2024 2020 Armstrong, Edmund S. 1948 1946-47 Armstrong, Lenny 1988 1986 Arnold, Henry D. 1950 1949 Aronis, Alexander B. 1955 1952-53-54 Arthur, Samuel H. 1920 1918 Artim, Shane R (recruiting). 2018 2017		2000	1998-99
Andrews, Charles T. 1956 1955 Andrews, James G. 1938 1937 Andrews, Sean 1998 1995-96-97 Angel, James B. 1966 1965 Angulo, Lance A. 2019 2018 Anthony, Anthony A. 1958 1956-57 Anthony, William J Jr 2016 2012-13-14-15 Antol, Joshua W. 2017 2015-16 Antrim, Richard N. 1931 1930 Antrim, Robert J. 1938 1935-36-37 Archer, Luther Jr 1989 1988 Arline, Xavier J. 2024 2020 Armstrong, Edmund S. 1948 1946-47 Armstrong, Lenny 1988 1986 Arnold, Henry D. 1950 1949 Arnone, Jaimeson J. 1993 1992 Aronis, Alexander B. 1955 1952-53-54 Arthur, Samuel H. 1920 1918 Artim, Shane R (recruiting). 2018 2017		1950	1949
Andrews, James G. 1938 1937 Andrews, Sean 1998 1995-96-97 Angel, James B. 1966 1965 Angulo, Lance A. 2019 2018 Anthony, Anthony A. 1958 1956-57 Anthony, William J Jr 2016 2012-13-14-15 Antol, Joshua W. 2017 2015-16 Antrim, Richard N. 1931 1930 Antrim, Robert J. 1938 1935-36-37 Archer, Luther Jr 1989 1988 Arline, Xavier J. 2024 2020 Armstrong, Edmund S. 1948 1946-47 Armstrong, Lenny 1988 1986 Arnold, Henry D. 1950 1949 Arnone, Jaimeson J. 1993 1992 Aronis, Alexander B. 1955 1952-53-54 Arthur, Samuel H. 1920 1918 Artim, Shane R (recruiting). 2018 2017	Andrews, Bruce A.	2012	2011
Andrews, Sean 1998 1995-96-97 Angel, James B. 1966 1965 Angulo, Lance A. 2019 2018 Anthony, Anthony A. 1958 1956-57 Anthony, William J Jr 2016 2012-13-14-15 Antol, Joshua W. 2017 2015-16 Antrim, Richard N. 1931 1930 Antrim, Robert J. 1938 1935-36-37 Archer, Luther Jr 1989 1988 Arline, Xavier J. 2024 2020 Armstrong, Edmund S. 1948 1946-47 Armstrong, Lenny 1988 1986 Arnold, Henry D. 1950 1949 Arnone, Jaimeson J. 1993 1992 Aronis, Alexander B. 1955 1952-53-54 Arthur, Samuel H. 1920 1918 Artim, Shane R (recruiting). 2018 2017	Andrews, Charles T.	1956	1955
Angel, James B. 1966 1965 Angulo, Lance A. 2019 2018 Anthony, Anthony A. 1958 1956-57 Anthony, William J Jr 2016 2012-13-14-15 Antol, Joshua W. 2017 2015-16 Antrim, Richard N. 1931 1930 Antrim, Robert J. 1938 1935-36-37 Archer, Luther Jr 1989 1988 Arline, Xavier J. 2024 2020 Armstrong, Edmund S. 1948 1946-47 Armstrong, Lenny 1988 1986 Arnold, Henry D. 1950 1949 Arnone, Jaimeson J. 1993 1992 Aronis, Alexander B. 1955 1952-53-54 Arthur, Samuel H. 1920 1918 Artim, Shane R (recruiting). 2018 2017	Andrews, James G.	1938	1937
Angulo, Lance A. 2019 2018 Anthony, Anthony A. 1958 1956-57 Anthony, William J Jr 2016 2012-13-14-15 Antol, Joshua W. 2017 2015-16 Antrim, Richard N. 1931 1930 Antrim, Robert J. 1938 1935-36-37 Archer, Luther Jr 1989 1988 Arline, Xavier J. 2024 2020 Armstrong, Edmund S. 1948 1946-47 Armstrong, Lenny 1988 1986 Arnold, Henry D. 1950 1949 Arnone, Jaimeson J. 1993 1992 Aronis, Alexander B. 1955 1952-53-54 Arthur, Samuel H. 1920 1918 Artim, Shane R (recruiting). 2018 2017	Andrews, Sean	1998	1995-96-97
Anthony, Anthony A. 1958 1956-57 Anthony, William J Jr 2016 2012-13-14-15 Antol, Joshua W. 2017 2015-16 Antrim, Richard N. 1931 1930 Antrim, Robert J. 1938 1935-36-37 Archer, Luther Jr 1989 1988 Arline, Xavier J. 2024 2020 Armstrong, Edmund S. 1948 1946-47 Armstrong, Lenny 1988 1986 Arnold, Henry D. 1950 1949 Arnone, Jaimeson J. 1993 1992 Aronis, Alexander B. 1955 1952-53-54 Arthur, Samuel H. 1920 1918 Artim, Shane R (recruiting). 2018 2017	Angel, James B.	1966	1965
Anthony, William J Jr 2016 2012-13-14-15 Antol, Joshua W. 2017 2015-16 Antrim, Richard N. 1931 1930 Antrim, Robert J. 1938 1935-36-37 Archer, Luther Jr 1989 1988 Arline, Xavier J. 2024 2020 Armstrong, Edmund S. 1948 1946-47 Armstrong, Lenny 1988 1986 Arnold, Henry D. 1950 1949 Arnone, Jaimeson J. 1993 1992 Aronis, Alexander B. 1955 1952-53-54 Arthur, Samuel H. 1920 1918 Artim, Shane R (recruiting). 2018 2017	Angulo, Lance A.	2019	2018
Antol, Joshua W. 2017 2015-16 Antrim, Richard N. 1931 1930 Antrim, Robert J. 1938 1935-36-37 Archer, Luther Jr 1989 1988 Arline, Xavier J. 2024 2020 Armstrong, Edmund S. 1948 1946-47 Armstrong, Lenny 1988 1986 Arnold, Henry D. 1950 1949 Arnone, Jaimeson J. 1993 1992 Aronis, Alexander B. 1955 1952-53-54 Arthur, Samuel H. 1920 1918 Artim, Shane R (recruiting). 2018 2017		1958	
Antrim, Richard N. 1931 1930 Antrim, Robert J. 1938 1935-36-37 Archer, Luther Jr 1989 1988 Arline, Xavier J. 2024 2020 Armstrong, Edmund S. 1948 1946-47 Armstrong, Lenny 1988 1986 Arnold, Henry D. 1950 1949 Arnone, Jaimeson J. 1993 1992 Aronis, Alexander B. 1955 1952-53-54 Arthur, Samuel H. 1920 1918 Artim, Shane R (recruiting). 2018 2017	Anthony, William J Jr		2012-13-14-15
Antrim, Robert J. 1938 1935-36-37 Archer, Luther Jr 1989 1988 Arline, Xavier J. 2024 2020 Armstrong, Edmund S. 1948 1946-47 Armstrong, Lenny 1988 1986 Arnold, Henry D. 1950 1949 Arnone, Jaimeson J. 1993 1992 Aronis, Alexander B. 1955 1952-53-54 Arthur, Samuel H. 1920 1918 Artim, Shane R (recruiting). 2018 2017		2017	2015-16
Archer, Luther Jr 1989 1988 Arline, Xavier J. 2024 2020 Armstrong, Edmund S. 1948 1946-47 Armstrong, Lenny 1988 1986 Arnold, Henry D. 1950 1949 Arnone, Jaimeson J. 1993 1992 Aronis, Alexander B. 1955 1952-53-54 Arthur, Samuel H. 1920 1918 Artim, Shane R (recruiting). 2018 2017			
Arline, Xavier J. 2024 2020 Armstrong, Edmund S. 1948 1946-47 Armstrong, Lenny 1988 1986 Arnold, Henry D. 1950 1949 Arnone, Jaimeson J. 1993 1992 Aronis, Alexander B. 1955 1952-53-54 Arthur, Samuel H. 1920 1918 Artim, Shane R (recruiting). 2018 2017			
Armstrong, Edmund S. 1948 1946-47 Armstrong, Lenny 1988 1986 Arnold, Henry D. 1950 1949 Arnone, Jaimeson J. 1993 1992 Aronis, Alexander B. 1955 1952-53-54 Arthur, Samuel H. 1920 1918 Artim, Shane R (recruiting). 2018 2017			1988
Armstrong, Lenny 1988 1986 Arnold, Henry D. 1950 1949 Arnone, Jaimeson J. 1993 1992 Aronis, Alexander B. 1955 1952-53-54 Arthur, Samuel H. 1920 1918 Artim, Shane R (recruiting). 2018 2017			
Arnold, Henry D. 1950 1949 Arnone, Jaimeson J. 1993 1992 Aronis, Alexander B. 1955 1952-53-54 Arthur, Samuel H. 1920 1918 Artim, Shane R (recruiting). 2018 2017			
Arnone, Jaimeson J. 1993 1992 Aronis, Alexander B. 1955 1952-53-54 Arthur, Samuel H. 1920 1918 Artim, Shane R (recruiting). 2018 2017	Armstrong, Lenny		
Aronis, Alexander B. 1955 1952-53-54 Arthur, Samuel H. 1920 1918 Artim, Shane R (recruiting). 2018 2017			
Arthur, Samuel H. 1920 1918 Artim, Shane R (recruiting). 2018 2017			
Artim, Shane R (recruiting). 2018 2017			
Artim, Shane R (recruiting). 2018 2017 Asante, Osei (CC) 2010 2008-09			
<u>Asante, Osei (CC)</u> 2010 2008-09			
	Asante, Osei (CC)	2010	2008-09

Ashmore, John R.	1973	1970-71-72
Asserson, William C.	1897	1896
Atkins, Arthur K.	1905	1902
Atturio, John M.	1969	1968
Atwaters, Derek D.	2023	2019-20

\star B \star

Name	Class Yr.	Lettered
Bader, David M	2001	2000
Bagdanovich, Michael P.	1928	1926-27
Bagley, Worth	1895	1891-92-93-94
Bailey, Dominic R.	2003	2000-01-02
Baileys, Nicholas T. (mgr.)	2012	2011
Baird, Leonard J.	1935	1932-34
Baker, John H.	1946	1943-44
Bakke, Thomas N. (C)	1952	1949-50
Baldinger, James D.	1953	1950-51
Ballard, Adam	2008	2004-05-06-07
Balsly, Jeri D.	1969	1967
Bank, Neill K.	1926	1925
Banbury, John P.	2022	2020
Bankston, Patrick C.	2020	2017-18-19
Bannan, Edward K.	1959	1958
Bannerman, David V.	1951	1949-50
	2016	2014-15
Barbour, Lorentez C. Barchet, Steven G.		1921-22-23
	1924	
Barilich, Steven F. (CC)	1976	1973-74-75
Barker, Andrew C.	2013	2011-12
Barker, James N.	1956	1955
Barker, Jerome A.	1980	1977-78-79
Barksdale, David A.	1946	1942-44
Barnaby, Adrian J.	2015	2014
Barnes, Lance S.	1994	1993
Barnes, Tyree D.	2009	2005-06-07-08
Barondes, Earl D.	1948	1946
Barr, Michael J.	1972	1969-70-71
Barrett, Bryan	2019	2017-18
Barrett, Russell S.	1919	1917
Barron, William W.	1947	1943-44-45
Barrowman, G.J.	1971	1970
Barry, Ryan M.	2005	2002-03-04
Barta, Alexander J.	2017	2015-16
Bartlett, William H.	1949	1946
Bartos, Joseph S. Jr	1948	1945-46
Bartuska, Anthony J.	1951	1949
Barwis, Robert C.	1985	1982
Basford, Michael R.	2012	2010-11
Basl, Lauren E. (trainer)	2012	2010-11
Bass, Curtis	2012	2008-09
	1968	
Bassi, Felix J.		1965 2011
Batchelder, Thomas	2012	
Bates, Basil B. Jr (mgr)	1980	1979
Bates, Richard W.	1915	1914
Battipaglia, Jeff	2011	2008-09-10
Battle, Kyle	2017	2015-16
Bauer, Dale A.	1931	1930
Bauer, Harold W.	1930	1927-28-29
Bauer, Rudolph C.	1930	1927-28-29
Baughman, Daniel S. Jr	1939	1937-38
Baumberger, Walter H.	1934	1933
Baumoel, Griffin R.	2021	2018
Bayer, Frederick B. III	1968	1965-66-67
Bayless, Walter B.	1936	1935
Baysinger, Reaves H. Jr	1949	1946-47-48
	.,,,,	

Bazzle, David A.	2005	2003-04
Beagle, Ronald G.	1956	1953-54-55
Beans, Fred D.	1930	1927-28-29
Beard, Evan C.	2006	2003-04
Becht, Lawrence R.	1934	1931-32-33
Beck, Christopher T.	1993	1989-90-91-92
Beeler, James D.	1949	1948
Been, Richard G.	1972	1969-70-71
Beggs, Randolph G.	2018	2015-17
Behrent, Michael R.	1973	1971-72
Belknap, Charles Jr (C)	1903	1899-00-01-02
Bell, Ronald I.	1962	1961
Bellack, Steven J.	1995	1992-93
Bellino, Joseph M.	1961	1958-59-60
Beltran, Pablo A.	2015	2011-12-13-14
Bendrick, Frank E.	1955	1954
Bennett, Bruce S.	1988	1986-87
Bennett, Michael T.	2004	2003
Benoist, Louis A.	1920	1919
Bensch, William D.	1992	1990-91
Benzi, Leonard F.	1956	1954
Bergazzi, Wesley A.	1973	1970-71-72
Berger, Matthew L.	2002	2001
	1991	1989-90
Berghult, David C.		
Bergner, Allen A. (C)	1940	1937-38-39
Bergner, Jon C.	1968	1967
Bernacchi, Nicholas R.	2022	2020
Bernard, Richard F.	1907	1905-06
Berner, John A.	1987	1984-85-86
Bernet, Albert E.	1926	1924-25
Berniard, Donald C.	2024	2020
Berrien, Frank D.	1900	1897-98-99
Berry, George Z.	1972	1970-71
Berry, Joseph L.	1944	1942
Bertrand, Kwazel A.	2016	2012-13-14-15
Beuret, John D.	1892	1891
Beuttenmuller, Pater T.	2003	2001-02
Beverlin, Donald C.	1978	1977
Bezek, George M.	1960	1958-59
Bickel, Roger B.	1966	1965
Bijak, Francis A.	1986	1984-85
Bikakis, Charles N.	1960	1959
Biles, Jacob H.	2006	2004-05
Bingham, William P.	1982	1981
Binns, Ikechukwi E.	2016	2013-14-15
Binns, Jack A.	1932	1929-31
Bishop, Daniel J.	1990	1989
		1897-98
Bisset, Guy A.	1899	
Bixler, Henry B. (mgr,)	2022	2020
Black, Orrin F.	1931	1930
Blackwell, Richard B.	1949	1948
Blake, Ian E.	2021	2019-20
Blanchard, Gregory S.	1986	1983-84
Blazis, Enoch J.	1987	1985-86
Blecksmith, James P.	2003	2002
Blick, Brian P.	2012	2011
Blockinger, Alvin F.	1960	1959
Blodgett, Harry C.	1917	1913-14-15
Blount, Thomas E.	1941	1939-40
Blue, William M.	2012	2009-10-11
Blumenfeld, Geoffrey T.	2005	2002-03-04
Boblitt, Christopher J.	1981	1979-80
Bock, Joshua M.	2001	2000
Boddiford, Alexander J.	2012	2011
Bolden, Anthony	1993	1992
Bolena, Casey D.	2014	2011-12-13
D	4075	

1977

1975

Bolesta, Robert F.

ALL-TIME LETTER WINNERS

Bolles, Harry A.	1923	1920-21-22
Bollinger, H.R.	1924	1923
Bonner, Darryl A. (CC)	2018	2016-17
Bonnett, Michael (mgr)	1995	1994
Bookhout, Kyle	2010	2008
Bookwalter, Charles S.	1894	1892-93
Boothe, Sammy P.	1942	1940-41
Borgschulte, Michael J.	1991	1990
Boring, Keith E.	1982	1980-81
Born, Arthur S.	1927	1926
Borrebach, Douglas S.	1984	1981-82
Borries, Fred Jr	1935	1932-33-34
Bothel, Shane A.	2011	2009-10
Bott, Richard P.	1980	1976-77-78-79
Botula, Bernard C.	1953	1950-51
Bourgeois, Brian M.	2001	1998-99-00
Bowen, Brandon J. (CC)	2002	1997-00
Bowen, John D. III	1971	1969
Bowers, Donald B.	2011	2010
Bowling, William A. (CC)	1991	1988-89-90
Bowron, Harold A.	2012	2011
Bowstrom, Robert M. (C)	1931	1928-29-30
Boyd, Paul C.	1946	1920-29-30
	1940	1969-70
Boyer, Charles E. III	1971	1909-70
Boyer, James C.		
Boyer, Larry A.	1960	1957-58-59
Boyer, Ralph W. Jr	1941	1939-40
Boyer, Scott A.	1987	1985-86
Boyle, Charles P. III	1958	1957
Boynton, Harold W.	1908	1907
Bradley, James O. (CC)	1990	1987-88-89
Brady, Frank T.	1953	1951-52
Brady, Steven M.	1986	1983-84-85
Bramlett, Leon C. Jr (C)	1948	1943-44-45-46
Brammer, Michael D.	2006	2005
Brand, Charles C.	1910	1908-09
Brand, Gregory R.	1984	1982-83
Brandquist, Roland	1960	1957-58-59
Brannan, Travis W.	2020	2018-19
Brazier, Shalimar L.	2004	2001-02-03
Breland, James E.	1966	1963
Brence, Ronald E.	1958	1957
Brennan, Joseph P.	1988	1985-86-87
Brennan, Kevin A.	2022	2019-20
Bresnahan, Charles E.	1983	1981-82
Brewer, Matthew H.	2013	2010-11
Bridgers, Paul	2008	2007
Bridges, Travis S.	2014	2011-12-13
Brightman, Robert W.	1945	1943
Briley, Carl (mgr)	1995	1994
Brimage, Michael D.	2005	2002-03
Brindel, Joshua A. (CC)	2003	2000-01-02
Bringle, William F.	1937	1935-36
Britt, J. David	1992	1991
Brittingham, Cordrea	2002	1998-99
Britton, James P.	2015	2011-12-13-14
Broadfoot, Henry B.	1916	1914
Broadwater, Brian C.(CC)	2001	1998-99-00
Broderick, Thomas E.	1973	1971-72
Brodowicz, Mark E.	1984	1983
Brooks, Matthew W.	2002	1999-00-01
Brooks, William B.	1934	1932-33
Brown, Bobby E.	1934	1932-33
Brown, Brad I.	1990	1990
Brown, Brian C.	2000	1990
Brown, Bryan B. Jr	1947	1997
Brown, Curtis L.		
DIOWII, CUITIS L.	1988	1986-87

Brown, Demond D. Jr	2016	2012-13-14-15
Brown, George C. Jr	1945	1942-43
Brown, James M.	1968	1967
Brown, John A. III	2018	2016-17
Brown, John H. Jr (Babe)	1914	1910-11-12-13
Brown, Julian H. III (video)	2019	2018
Brown, Joshua J.	2018	2016-17
Brown, Peter (mgr.)	2022	2020
Brown, Rodney T.	1990	1988-89
Brown, Samuel E.	2005	2004
Brown, Tony T.	2022	2019
Brown, William D.	1924	1923
Bruce, R. Clint (CC)	1997	1993-94-95-96
Bruff, Charles W.	1901	1900
Brunn, Timothy J.	1988	1986-87
Bryan, Louis A.	1932	1929-30-31
Bryant, Cameron D.	2017	2014-16
Bryant, Howard M.	1997	1994-95-96
Bryant, Jarod S. (CC)	2009	2006-07-08
Bryson, James W.	1952	1949-50-51
Buaas, Marion H. (mgr)	1938	1937
Bucchianeri, Ryan J.	1997	1994
Buchanan, Allen	1899	1898
Buckley, Joseph E. III	2011	2009-10
Budd, Sydney N. (video)	2019	2018
Buffin, Ketric	2009	2005-06-07-08
Bulich, Otto P.	1978	1976-77
Bull, Richard S. Jr	1936	1933-34-35
Bullard, Ivan C.	1993	1990
Bullen, William J.	2008	2005-07
Bumphus, Calvin E. (mgr)	1997	1996
Burbage, Charles T.	1969	1967-68
Burchett, Chester W.	1957	1955-56
Burge, Chase A.	2011	2009-10
Burger, Andrew	2010	2009
Burke, David J.	1986	1985
Burke, Edward J. (C)	1929	1926-27-28
Burke, Louis E. Jr	1940	1937-38-39
Burke, Thomas L.	1980	1979
Burnette, Edwin A.	1972	1971
Burns, Michael L.	1990	1988-89
Burns, Richard H. (C)	1935	1932-33-34
Burton, Scott L.	2000	1999
Buschbom, Ronald L.	1966	1964-65
Bush, Blake T.	1982	1981
Bush, David A.	2004	2001
Bush, Fred M. Jr (mgr)	1939	1938
Bush, Tra'ves L.	2013	2010-11-12
Bushak, Andrij S.	1976	1973-74-75
Busik, William S.	1943	1940-41
Butler, Alexandra (video)	2020	2019
Butler, John S. (mgr.)	2005	2002-04
Butler, William	1920	1916-17-18
Buttle, Toby J.	1978	1976-77
Buttrill, William S.	1969	1967
Butts, LeBron II	1998	1995-96-97
Byng, John W.	1931	1928-29-30
Byrd, Andre A. II	2011	2010
Byrd, Gregory L.	1977	1976
Byrne, William D. Jr (CC)	1987	1984-85-86
Byrom, James T.	1956	1952

$\star C \star$

Name Cabaniss, Robert W.	Class Yr. 1906	Lettered 1905
Cabral, Joshua K.	2013	2010-11-12
Cabrera, Michael A.	2021	2020
Cal, Eric M.	2020	2019
Caldwell, Henry H.	1927	1925-26
Caldwell, Robert K.	1958	1956-57
Caldwell, Robert S. (CC)	2007	2004-05-06
Caldwell, Rex S.	1925	1924
Calisch, Louis H., III	2000	1998-99
Callahan, Stephen L.	1981	1977-78-79-80
Calland, Albert M. III	1974	1971-72-73
Cameron, Alan R. (C)	1944	1940-41-42
Cameron, Robert J.	1953	1951-52
Campbell, Evan M.	2013	2012
Campbell, Kevin	2010	2008
Campbell, George W.	1926	1924
Campbell, James H.	1933	1930-31-32
Campbell, James J.	1964	1961-62-63
Campbell, Kevin Z.	2010	2009
Campbell, Reginald (CC)	2008	2004-05-06-07
Candeto, Craig L. (CC)	2004	2002-03
Cannada, Timothy D.	1998	1995-96-97
Canterna, Don L.	1973	1970-71
Caraveo, Bryan T.	1984	1982-83
Cardona, Joseph D.	2015	2011-12-13-14
Carello, Larry D.	1973	1971-72
Carey, Lee C.	1911	1908-09-10
Carlson, Christopher W.	1989	1987-88
Carmona, Tyler M.	2018	2015-2016-17
Carnahan, Ralph H.	1947	1945
Carney, Arthur G. (C)	1924	1921-22-23
Carothers, Jamale T.	2022	2019-20
Carothers, James P. (QC)	2020	2018-19
Carpenter, Reginiald T.	1904	1901-02
Carr, Emerson F.	1969	1966-67-68
Carreon, Matthew J.	2001	2000
Carrington, James H.	1948	1944-45-46
Carroll, Bronston B.	2004	2003
Carroll, John W. III	1986	1984-85
Carrothers, Peter C. (mgr)	1963	1962
Carson, Scott D.	1991	1988-89-90
Carson, Theo K.	1951	1948-50
Carter, Blake	2010	2007-08-09
Carter, Clay P.	2007	2006
Carter, Vauix	1884	1882
Carthan, Eddie C. (CC)	2004	2000-01-02-03
Cartwright, John B.	1968	1965-66-67
Case, Frank D. Jr	1938	1935-36-37
Cass, Calvin L. Jr.	2017	2014-15-16
Cassidy, Charles J.	1987	1986
Castalli, Christopher W.	2022	2020
Castelli, Christopher W.	1986	1984-85
Castleman, Kenneth G.	1896	1894-95
Castree, John F.	1931	1928 1973-75-76
Caulk, Peter M. Caulk, Robert F. II	1977 1976	1973-75-76
Causey, Lewis D.	1976	1974-75
	1900	1982-83
Cebak, William T. Cellon, Richard E.	1984	1982-83
Chafin, Steven D.	1978	1976-77
Chamberlain, James B.	1980	1976
Chambers, Henry L.	1908	1976
Chambers, Steven P.	1981	1978-79-80
zamzoroj otovom i	. , , , ,	.,,,,,,,,,



ALL-TIME LETTER WINNERS

Chambers, Thomas E.	1932	1930-31
Chambliss, Kevin V.	1972	1969
Champion, Aron K.	1976	1974
Chan, John K.	2007	2004-05-06
Channell, Albert B. (C)	1945	1942-43
Chapon, Michael	1981	1978-80
Chapple, Wreford G.	1930	1928
Chase, Benjamin S. III (C)	1946	1942-43-44
Chase, Jeremiah M. (CC)	2006	2002-03-04-05
Chatfield, James A. II	1989	1987-88
Chatlos, Bradley J.	1999	1997-98
Chatlos, George C. (CC)	1993	1989-90-91-92
Chavous, John G.	2000	1997-98-99
Chegin, George M. (mgr)	1975	1974
Chewning, William M.	1942	1939-40-41
Chiesl, Michael J.	2002	2000-01
Chillingworth, Charles F.	1925	1924
Chip, William C.	1943	1940
Chomicz, Donald J.	1959	1957-58
Christ, Michael L.	1990	1989
Christian, Prentice A.	2013	2012
Chung-Hoon, Gordon P.	1934	1931-32-33
	1934	
Church, David E.		1965-66
Church, John H. Jr	1968	1966-67
Cianella, Brian	1983	1980-81-82
Cioni, Gene R.	1977	1976
Clark, Charles H.	1934	1933
Clark, Clyde D.	2003	2000-01
Clark, H.D.	1920	1919
Clark, Howard E.	1943	1940-41
Clark, Michael B. (C)	1969	1966-67-68
Clark, Scott B. (mgr.)	2009	2007
Clark, Virginius E.	1907	1906
Clark, William C.	1935	1932-33-34
Clarke, William P.O.	1917	1916
Clarkson, Joseph E.	1955	1954
Clarkson, Paul A.	2004	2001-03
Clay, Henry M.	1911	1908-09-10
Clear, Caleb A.	2022	2020
Clements, Brendon I.	2017	2013-14-15
Cleverdon, Thomas F.	1969	1967-68
Clifton, Joseph C.	1930	1927-28-29
Clouse, Richard L.	1985	1981-82-83-84
Clyde, Paul M.	1925	1922-23
Coats, William	2013	2012
Cobb, Calvin H.	1911	1908-09-10
Cochrane, Brett A.	2003	2000-01-02
Cocozza, Timothy R.	1970	1966-68
Coffey, Jason W.	1998	1995-96-97
Coffman, Clovis C.	1928	1927
Cofield, Anthony K.	1993	1990
Colburn, Ted W.	2017	2014-15-16
Colby, Mark D.	1985	1982-83-84
Coldwell, Harold	1920	1917-18
Cole, Lord K.	2005	2003-04
Cole, Otis R. Jr	1936	1934-35
Coleman, Luke C.	2023	2020
Coleman, Terrence A.	2002	2001
Colistra, Cory J.	2006	2005
Collier, Clifford L. (CC)	1975	1973-74
Collins, Cecil L.	1998	1997
Collins, David H.	1944	1942
Collmus, John P. (video)	2011	2012
Colon, Brandon T.	2018	2014-15-16-17
Combs, Thomas S.	1920	1918
Conlin, Richard J, III	1999	1998
Connolly, John M.	1966	1963-64-65
Connony, John W.	1 700	1703-04-03

0 11 11 11 11 11	4000	4000
Connor, Nathaniel W. (mgr)	1999	1998
Conroy, Vincent P. (C)	1923	1920-21-22
Cook, James D.	1987	1984-85-86
Cook, Murray A.	1987	1985
Cooke, Lemuel D.	1939	1936-37-38
Cooley, Travis W.	1998	1995-96-97
Coombs, Richard J.	1985	1983-84
Cooper, Charles G.	1950	1947-48
Cooper, Cleveland E.	1975	1972-73-74
Cooper, Mychal D.	2022	2018-19-20
Copeland, Blake A.	2017	2014-16
Copeland, Noah K. (CC)	2015	2011-12-13-14
Coppedge, John O.	1947	1945
Corbett, Clarence E. Jr	1940	1937-38
Cordero, Christopher	1992	1989-90-91
Correll, Robert D.	1960	1959
Correnti, Anthony R.	1954	1951-52
Cosh, James J.	2011	2010
Costello, Thomas J.	2005	2003-04
Cotney, Tyler W (video)	2011	2010
Cotton, Deric R.	1996	1992
Couch, Matthew R.	2013	2012
Coulter, Shawn M.	1984	1982
Covarrubias, A. Jason	1998	1995-96-97
Craig, Carlyle	1916	1914-15
Craig, Robert J.	1956	1953-54
Crane, Leo O.	1931	1928
Craven, Thomas T.	1896	1894
Crawley, William B.	1945	1943
Crecion, Adam S.	1999	1995-96-97-98
Cregge, Kyle P.	2015	2014
Crepeau, Oreal J.	1944	1942
Criner, Tremayne (mgr)	1994	1993
Cromartie, Nizaire F. (QC)	2020	2016-17-18-19
Cromer, DeJuan, II.	2002	1999-00-01
Crosby, Raymond B.	2001	2000
Cross, John H.	1927	1925-26
Cruise, Edgar A.	1922	1919-20-21
Crum, Michael E.	1982	1980
Cruz, Alexander (mgr.)	2021	2019-20
Cuccio, Peter F.	1977	1974
Cuevas-Gillis, Ajani J.	2024	2020
Culbert, Frederick P.	1915	1914
Culbreath, Edward L. (mgr.)	2001	2000
Cullen, Carl E.	1924	1922-23
Curry, Marcus E.	2012	2009
Curtis, Derwood C.	1976	1973-75
Cutter, Slade D.	1935	1932-33-34
Cylc, Joseph S.	2007	2005-06
Cylc, Lawrence J., Jr.	2007	2005-06
•		

$\star \square \star$

Name	Class Yr.	Lettered
Dabney, Barry S.	2014	2012-13
Dagampat, Richard M. (C)	1959	1956-57-58
Dague, William H.	1908	1905-06-07
Daigneault, Matthew T.	2000	1998-99
Daley, Thomas J.	1969	1966-67-68
Dalton, John P. (C)	1912	1908-09-10-11
Daly, Raymond T.	1984	1980-81
Dander, Vernon A.	1956	1955
Daniel, Jahmaal E.	2018	2017
Dashiell, Robert B.	1915	1916
Dattilo, Frank III	1961	1959-60

	2012	0045 44 47
Davenport, Myles G.	2018	2015-16-17
Davidson, William C.	1895	1893-94
Davies, Ashton J. Davies, Daniel T.	2000 2023	1999 2020
Davis, Aaron J.	2023	2012-13-14
Davis, Christopher D.	1984	1981-82
Davis, Emmett W.	2021	2020
Davis, Frederic C.	1952	1949-50-51
Davis, Joseph B.	1932	1949-50-51
Davis, John P. Jr	1932	1931
Davis, Michael A.	1992	1989-90-91
Davis, Odariius J.	2020	2018-19
Davis, Robert W.	1955	1954
Davis, Tyler (mgr.)	2022	2020
Davis, Ward P.	1917	1915
Dawson, David J.	2010	2009
Dawson, Howard W. (mgr)	1944	1942
Dawson, Jerry	1991	1989-90
Dawson, William L.	1933	1932
Day, Robert P. Jr	1989	1986-87-88
Day, Robert S.	1942	1940
DeAbreu, Jose D. (mgr)	2018	2016-17
DeCario, Raymond D.	1970	1967-68
Decker, Walter B.	1906	1903-05
Deen, Jackie W.	1969	1967
DeGeorge, Bernard J. Jr	1967	1965-66
Degree, James J.	1978	1976-77
Delahooke, Kyle	2011	2008-09-10
Deliz, Jeffrey J. (CC)	2008	2005-06-08
Delmazo, Kenneth J.	2001	1999-00
Delmonico, Tory J.	2019	2017-18
DeMell, Brady A.	2012	2009-10-11
Demott, Max B.	1909	1906-07
Denfeld, Richard E.	1952	1950
Denfield, D.N.	1922	1918-19
Dennett, Stanley P.	1895	1893
Denny, James B.	1933	1930-31
Dent, David R.	1981	1979-80
Denzer, Danika C. (trainer)	2008	2007
Deramee, Edmond L. Jr	1947	1944-45
Derode, Louis R.	1915	1914
Destafney, Robert W.	1978	1975-76-77
Detweiler, Jack A.	1970	1968-69
Devens, William G.	1924	1923
Dickinson, Larry A.	1990	1987
Dietz, Harry L.	1961	1960
Diggs, Delvin L.	2012	2011
Dill, Robert W.	1985	1982-83-84
Dillon, Hall S. II	1970	1969
Dillon, Terrol N.	1996	1995
Dimon, John T. (mgr)	1927	1926
Dingle, Irving A.	1999	1995-97-98
Dingle, Marvin E.	2006	2003-04
DiRenzo, Joseph III	1982	1981
Dittmann, Harry G.	1967	1964-65-66
Divis, Francis G.	2005	2003-04
Dixon, Damon B.	1995	1992-93-94
Dixon, R. Jerome Jr	1997	1995-96
Dixon, Kurt L.	1984	1981-82-83
Dmetruk, Stephen F.	1971	1968-69-70
Dobbs, Clarence R. (CC)	2011	2008-09-10
Dobbs, Jamel J.	2014	2011
Dodge, Wilson T.	1928	1927
Doffermyre, Jamie C. (CC)	2000	1997-98-99
Doherty, Stephen	1906	1903-04-05
Dolan, Michael F.X.	1981 1993	1979-80 1992
Doling, Stephen F. (mgr)	1773	1992





ALL-TIME LETTER WINNERS

-		
Doll, Amy (trainer)	1999	1998
Doman, Thomas M.	1987	1983-85-86
Dornin, Robert E.	1935	1932-33-34
Domino, Alex F.	1996	1994-96
Domino, Anthony R.	1991	1989-90
Donahoe, Joseph F. Jr	1943	1940
Donaldson, James C. Jr	1943	1940-41
Donatelli, Douglas R.	1983	1980
Donnelly, William P.	1965	1962-63-64
Donnelly, William P. Jr	1989	1986
Doogan, Neil J.	2012	2010
Doolittle, Alex J.	2014	2011
Dorris, Conner M.	2019	2016-17
Dorsey, Frank J.	1954	1951-52
Douglas, Archibald H. (C)	1908	1905-06-07
Douglas, Harold G.	1911	1910
Douglass, Eric C.	2012	2009-10-11
Dow, William C. (C)	1968	1965-66-67
Dowd, John S.	2012	2009-10-11
Dowell, Jonathan S.	1905	1904
Dowler, Matthew P.	2005	2004
Dowling-Fitzpatrick, Joshua	2003	2010-11-12
Downing, Donald A. (C)	1967	1964-65-66
Doyle, Bobby	2010	2007-08-09
Drake, Jordan A.	2010	2011-12-13-14
Drechsler, Brian M.	1998	1995-96-97
	1998	1995-96-97
Drenning, Ross A.		
Drew, Roger L.	1951	1948-49-50 1958-59-60
Driscoll, Allen A.	1961	
Driscoll, Daniel A. Jr	1974	1971-72-73
Driscoll, William T.	1976	1972-73-74
Drumm, Joseph T.	1946	1942
Drummings, Anthony(mgr)	1994	1993
Dryden, Corbin G.	2005	2003-04
Dryden, Zachary J.	2012	2010-11
Dubil, Brad W., trainer	2005	2004
DuBois, Raymond F. (C)	1938	1935-36-37
Duborg, Francis R.	1929	1928
Dudeck, Brendan J.	2015	2013-14
Dudeck, Cameron R.	2019	2018
Duden, Henry R. Jr (C)	1947	1943-44-45
Dudik, Charles E.	1996	1997
Dumbauld, Theodore	1981	1978-79-80
Dunaway, J. Daniel	1992	1989-90-91
Dunn, James M. (C)	1960	1958-59
Dunn, Kenneth D.	1974	1973
Duplessis, Ronald L.	1977	1974-75
Durden, John D.	1964	1961-62
Durepo, Charles F.	1964	1962-63
Durette, Robert J.	1941	1938
Dusz, Robert V. IV	2017	2016
Dutnell, Richard C.	1955	1953-54
Dwyer, James F.	1986	1984-85
Dwyer, Stephen M.	1968	1967
Dwyer, Thomas J.	1946	1943
Dykes, Steven W.	1978	1973-74-75
,,		

4	6	4
_		_

Name	Class Yr.	Lettered
Earl, William C.	1951	1946-47-48
Earnest, Richard L.	1964	1962-63
Eastburn, Benjamin D.	2003	2002
Easton, Robert W.	1964	1962
Echard, Richard D.	1955	1954

Echols, R. Colin	1997	1994
Eckel, Kyle R.	2005	2002-03-04
Eddington, Jordan A.	2010	2009
Eddy, Daniel T.	1927	1926
Eddy, Ian C.	1930	1929
Edwards, Heywood L.	1926	1925
Edwards, Kevin	2011	2007-08-09-10
Edwards, Marcus A.	2020	2018-19
Edwards, Robert E. Jr	1995	1994
Edwards, Thomas E. Jr	1937	1935-36
Eidson, Robert A. (mgr)	1945	1943
Eimersl, Homer O.	1921	1920
Eisenhauer, Peter R.	1967	1966
Eisenhauer, Stephen S.	1954	1952-53
Ekundayo, Adesina	2004	2001-03
Elflein, Robert W.	1973	1970
Elliott, Dustin T.	2005	2001-02-04
Elliott, Edward M.	1945	1942
Elliott, Lynn T.	1932	1930-31
Elliott, Saunders B.	2019	2018
Ellis, J. Brian	1993	1991-92
Ellis, A. Mark	1993	1989-90-91
Ellis, Roland L.	1979	1977-78
Ellsworth, Ralph I.	1948	1944
Elmer, Robert E.P.	1912	1910
Emerson, Scott (CC)	1949	1946-47-48
Emery, Gregory K.	1995	1992
Emrich, Charles R.	1891	1890
Emrich, Cyril E.	1938	1936
Erchul, Ronald A.	1961	1958-59-60
Erck, Leo	1933	1932
Estey, Donald H. Jr	1969	1967-68
Etchison, Frank L. Jr	1951	1950
Evans, Joseph L.	1936	1935
Ewen, Eddie C. (C)	1921	1917-18-19-20
Ewing, Edgar A.	1907	1906
Ezell, Quentin X.	2016	2013-14-15

★F★

Name	Class Yr.	Lettered
Fagins, Jonathan N.	2001	2000
Fagot, Diego J.	2022	2018-19-20
Failing, Rollin V.A.	1916	1913-14-15
Falconer, Douglas W.	1961	1959-60
Fancher, Kenneth W.	1983	1980-81-82
Farley, Louis C. (C)	1905	1902-03-04-05
Farni, Keller (video)	2021	2019-20
Farrar, Micah K.	2021	2017-18-19-20
Farrell, Ted L.	1996	1993
Favors, Grover W.	1995	1992
Fay, Benjamin P. (CC)	1997	1995-96
Fay, Jonathan M.	2000	1999
Fay, Richard J.	2003	2002
Feckler, Richard A.	1976	1973-74-75
Fedon, Christopher E.	1977	1976
Fedon, Richard C.	1944	1941-42
Fee, Benjamin P.	2022	2019-20
Feeney, Chris E. (mgr)	1977	1976
Fehr, Jerad	2013	2012
Fehr, Steven P.	1982	1979-80-81
Felder, Albrey L. Jr.	2014	2013
Feldman, Thomas M.	1980	1978-79
Feldmeier, Allan L.	1941	1939-40
Fellows, Carl M.	1936	1934-35

Fells, Myles L.	2021	2018-19-20
Felt, Matthew J.	1988	1987
Ferguson, Christopher B.	2015	2011-12-13
Ferguson, Homer L.	1892	1891
Ferguson, John M. (student coach)	2017	2016
Ferrara, Maurice	1937	1935-36
Ferraro, Donald R.	1992	1989
Fike, Irwin F.	1938	1935-36-37
Fikes, Jose	1997	1996
Fincher, Richard V.	1938	1936-37
Fink, Carl M.	1962	1961
Finnerty, Cory	2010	2008-09
Finos, Victor P.	1946	1943
Firlie, Marc P.	1987	1984-85-86
Fischer, Charles H. (C)	1899	1895-96-97-98
Fischer, David H.	1953	1950-51
Fisher, Charles E.	1997	1996-97
Fishcer, Dylan J.	2018	2016-17
Fisher, Donald R.	1953	1951-52
Fisher, Joseph O.	1902	1901
Fisher, Thomas G.	1918	1916
Fitzgerald, David M.	1982	1981
Fitzgerald, Richard N.	1962	1960-61
Flanagan, Glenn	1978	1976-77
Flathmann, Eugene R.	1943	1940-41
Flatt, Dean M.	1972	1969
Fleming, Myron T. Jr	1962	1961
Fleming, Tanner L.	2015	2012-13-14
Flippin, Royce N.	1926	1922-23-24-25
Flis, Dominic A.	1991	1990
Flood, Robert H. (mgr)	1948	1946
Flood, Thomas P.	1958	1956-57
Flowers, Duane L.	1982	1979-80
Flowers, Michael P.	2021	2019-20
Flynn, William J. IV	1982	1981
Fochtman, Evan A.	2021	2018-19-20
Fodor, James (mgr)	2008	2006-07
Foley, John V. III	1982	1980-81
Foley, Michael J. (mgr)	1964	1963
Ford, Eugene Jr	1976	1973-74-75
Ford, Joseph P. (mgr)	1959	1958
Forde, Jack D. Jr	1973	1971-72
Formoso, John	1994	1993
Forney, David R. III	2020	2017-18-19
Forrestal, Patrick M.	2017	2015-16
Forrestal, Thomas P. Jr	1958	1956-57
Fortney, Lester R.	1997	1995
Foster, James T. II	1984	1983
Foster, Richard E. (C)	1941	1939-40
Fountain, Earl E. II	2000	1999
Fowler, Hardy B.	1944	1942
Fowler, Orie W. (C)	1901	1897-98-99-00
Fraade, Zachary	2020	2016-17
Franco, Frederick J.	1954	1950-51-52
Frankland, Kip P.	2023	2020
Franks, Arthur Jr	1939	1936-37
Frantz, Frazier W.	1983	1982
Fraser, Jordan M.	2013	2010
Frasier, Harrison G.	1950	1947-48-49
Fratianne, Luca J.	2022	2020
Frawley, Edward R.	1922	1921
Frazier, Nate	2010	2007-08
Freeman, James K.	1965	1962-63-64
Freeman, Roy B. Jr	1955	1954
Freeman, Wesley A.	1990	1989
Fremont, John C.	1901	1899-00
French, James B. (CC)	2013	2011-12

 \star

ALL-TIME LETTER WINNERS

Frenzel, Joseph W. Jr	1964	1962
Fretz, Osmund R. III	1971	1969-70
Fretz, Paul H.	1903	1901-02
Frey, Eric K.	2004	2003
Freyer, Frank B.	1902	1898-99-00-01
Fricks, Donnie M., Jr. (CC)	2003	2000-01-02
Friedman, Robert C.	1991	1988-89-90
Fritsch, Raymond J.	1978	1975-76-77
Fritzinger, George R.	1959	1956-57-58
Frosch, Thomas A.	1992	1991
Froude, Robert S. (C)	1942	1939-40-41
Fryauff, Michael J. (video)	2011	2010
Fudge, Eric D. (CC)	1986	1982-83-84-85
Fullam, Donald M.	1954	1951-52-53
Fuller, John V.	1987	1984-85-86
Fullwood, Daron D.	1990	1987-88
Fulp, James D. Jr	1934	1932-33
Fundoukos, Theodore E.	1989	1987-88
Furlong, George M. Jr	1956	1955
Furman, Douglas S.	2012	2009-10-11
Furqan, Matthew B.	2003	2001-02



Na	01 V-	1 - 11 1
Name	Class Yr.	Lettered
Gabbard, Benjamin J.	2008	2006-07
Gabel, William H. III	1985	1984
Gaddy, Jeffrey J.	2002	1999-00-01
Gainer, Curtis	1981	1977-78-79-80
Gaines, Parrish D. (CC)	2015	2011-12-13-14
Gainey, John D. IV	1999	1995-96-97-98
Gallaer, David G.	1984	1983
Gallagher, Timothy J. (mgr)	1993	1992
Gallion, Zachary J.	2007	2004-05-06
Galloway, Keith A.	1996	1993-94-95
Galpin, Michael J. (CC)	1978	1975-76-77
Gambke, Frederick C.	1951	1949
Gannon, John W.	1931	1928-29-30
Gannon, Sinclair	1900	1897-98-99
Gantley, John E.	1969	1967-68
Garban, James R. (C)	1973	1970-71-72
Garcia-Bragiel, Matthew R.	2006	2006
Gardner, Thomas A. Jr	1976	1973-74-75
Garfield, Rodney A.	1974	1973
Gargiulo, Anthony (CC)	2019	2017-18
Garner, Christopher	1982	1979-80
Garnes, Chelen A.	2023	2019
Garrett, George W.	1967	1965
Garrow, Jack A.	1955	1953-54
Garvin, Ivan R	2000	1998-99
Garza, Armando A. (mgr)	1994	1993
Gaskins, Anthony R.	2009	2006-07-08
Gaston, Joseph M.	2016	2013-14-15
Gattuso, Joseph A.	1955	1952-53-54
Gattuso, Joseph A. Jr (CC)	1978	1975-76-77
Gay, Grady R.	1945	1942-43
Gazaille, Jonathan M.	2013	2010-12
Gebert, Wesley R. Jr	1942	1939-40-41
Gegg, Patrick M. (mgr.)	2001	2000
Gelpi, Cynthia (mgr.)	2005	2002-04
George, Alexis (Trainer)	2020	2019
Gephart, Gregory A.	1987	1985-86
Gerber, Myron D.	1949	1946-47
Gesell, Christopher R.	2019	2018
Gherardi, Walter R.	1895	1894

Ghesquiere, George D.	1939	1938
Ghormley, Robert L.	1906	1904-05
Giacin, Richard J. III	1989	1988
Gibbon, Daniel A.	2006	2005
Gibbs, Kyle J.	2021	2020
Gibeley, Marc M.	1987	1986
Gibson, Robert S.	1969	1968
Gierucki, James T.	1969	1967
Giese, Carl E.	1929	1927-28
Gilbert, Jaclay (video)	2020	2019
Gilchrist, K.P. (C)	1914	1910-11-12-13
Gill, James E.	1963	1961-62
Gillespie, David D.	1965	1964
Gilless, Anthony F.	1993	1990-91-92
Gillette, Edmond S. Jr	1940	1937-38-39
Gilliam, Gail H.	1946	1943-44
Gilliland, Theodore M.	1944	1942
Gillis, John W.	2019	2018
Gillooly, John F.	1945	1942-43
Gilman, Alohi O.	2020	2016
Gilman, Arthur	1919	1915
Gilmore, Edward J.	1976	1973-74-75
Giorgi, Marc A.	2003	2000
Giorgis, Albert S.	1945	1943
Gleaton, Marcell D.	2022	2018-19-20
Glenn, Jamal A.	2022	2020
Glenny, Allen R.	1974	1971-72-73
Gober, Paul D.	1957	1955-56
Goble, John C.	1973	1972
Goble, Tyler R.	2016	2013-14-15
Goebel, David M.	1962	1961
Goebel, James A.	1967	1966
Goff, Joseph L.	2020	2018-19
Golden, Daniel (mgr.)	2015	2013-14
Golding, Edwin I.	1950	1946-47
Golson, Justin L.	2004	2001
Gonzales, Daniel M. (CC)	2017	2014-15-16
Gonzalez, Anthony R. (trainer)	1995	1994
Goodin, Joshua P.	2004	2002-03
Goodman, Robert A.		1982-83-84
	1985	
Goodman, Robert W.	1949	1948
Goodman, Thomas C.	1974	1973
Goodson, Robert F. II	1993	1990-91-92
Goodstien, H.	1919	1915-16-17
Goodwin, Gerald D.	1978	1974-75
Gopffarth, Bobby L.	1991	1990
Gorder, Charles F.	1948	1946
Gordon, David W. IV	1995	1994
Goslin, Tyger J.	2022	2020
Goss, Nelson H.	1905	1904
Goss, Troy	2008	2007
Gossard, Sander	2009	2008
Goudge, Maurice E.	1927	1926
Gouge, Ethan A.	2007	2006
Gourdine, H. Lamont	1995	1992-93
Gourdeuk, David M.	2016	2013-15
Grady, Ronan C.	1906	1902-03-04-05
Graf, Homer W.	1915	1914
Gragg, Walter L. Jr	1952	1949-50-51
Graham, Andrew T.	1897	1895-96
Graham, Christopher B.	1991	1987-88-89
Graham, Darrell A.	1993	1989-90
Graham, Kelvin F.	1977	1975-76
Graham, Lawrence L. Jr	1963	1960-61-62
Graham, Mason W.		
	2012	2009-10
Grana, Brian T.	1996	1994
Grandjean, Charles F.	1981	1978

Grant, James S.	1980	1979
Grant, Roger L.	2000	1999
Grant-Johnson, Daniel M.I. Jr.	2017	2016
Graves, Edwin D. Jr	1921	1917-19
Gray, Albert D.	1931	1928-29-30
Gray, Brian T.	2000	1999
Gray, Gary R.	1966	1965
Gray, Louis P. III	1940	1938-39
Grebe, Austin S.	2016	2013-14-15
Green, James H.	1949	1948
Green, John M. III	2006	2003-04-05
Green, Marlin K.	1995	1992
Green, Robert B.	1997	1994-95-96
Greene, Alexander G.	2013	2009-10-11-12
Greene, Brandon J.	2016	2013-14-15
Gregory, Jacob C.	2021	2020
Gremillion, John D.	1993	1992
Grev, Ingar A.	1989	1988
Griffis, Jeremy L.	2020	2019
Griffith, Ryan	2009	2008
Grimes, Michael S.	1978	1975
Grissom, Billy M. III	2011	2010
Grizzard, Alton L. (CC)	1991	1987-88-89-90
Guest, Richard P. Jr	1956	1954-55
Guin, David R.	1981	1979
Guise, Chad D.	1994	1991
Guitierrez, David M.	2001	2001
Gulley, Toneo A. (CC)	2017	2013-14-15-16
Gunderson, Richard D.	1938	1936-37
Gunther, Donald L.	1971	1969-70
Gurski, John M. (C)	1953	1950-51-52
Gutekunst, Jon K.	2001	2000
Gutting, John P.	1942	1939-40-41
Guy, Charlie	1946	1945
Gwinn, Dave	1994	1993
<u> </u>		

* H *

Name	Class Yr.	Lettered
Haan, Justin M.	2013	2010
Haberer, Tony	2010	2007-08-09
Hagan, Cliff L.	1982	1980-81
Hagberg, Oscar E.	1931	1929-30
Hailey, JaJuan D.	2019	2016-17-18
Haines, Patrick M. Jr.	2002	1999-00
Halbreiner, Carl M.	1974	1972-73
Hale, Timothy E.	1973	1970
Haley, Thomas B.	1930	1929
Hall, John L. Jr	1913	1912
Hall, Matthew	2007	2004-05-06
Halligan, John Jr (C)	1898	1894-95-96-97
Halloran, Shane P.	1995	1992-93-94
Halsey, William F. J.r	1904	1902-03
Hamberg, Harold A.	1946	1942-43-44
Hamilton, Donald W.	1912	1910-11
Hamilton, Ryan J.	2002	1998-99-00
Hamilton, Thomas J.	1927	1924-25-26
Hamilton, William H.	1923	1920-21-22
Hammond, Bryan R.	2019	2018
Hammond, Mark	1996	1994-95
Hampton, Brian C.	2007	2003-04-06
Hamrick, James D.	1973	1971
Hannegan, Edward A. (C)	1928	1925-26-27
Hansell, Michael P.	1976	1974-75
Hansen, Harold D.	1940	1937-38-39



ALL-TIME LETTER WINNERS

Hansen, John E.	1946	1943-44
Harbold, Robert P. Jr	1934	1932-33
Harden, Matthew S.	1999	1997-98
Harden, Timothy S. (CC)	1975	1972-73-74
Hardin, James T.	1929	1927
Hardison, Robert P. Jr	1961	1959-60
Hardman, Eugene R.	1966	1963-64
Hardwick, Harry J.	1927	1925-26
Harmon, Matthew L.	2009	2006-07-08
Harper, Antron L.	2008	2005-06-07
Harper, Thomas J.	1978	1977
Harrell, John P.	1943	1940-41
Harrington, Sion C.	2020	2018-19
Harris, Clarence S. II	2003	2002
Harris, Erik F.C.	2019	2016
Harris, Fernando J.	1996	1993-94-95
Harris II, James L.	2022	2019-20
Harris, Ryan C.	2017	2014-15-16
Harrison, Homer H.	1915	1912-13-14
Harrison, Thomas W.	1917	1914
Hart, Christopher A. (CC)	1995	1991-92-93-94
Hartnett, Ronald J.	1966	1965
Hartung, Rennick J.	1891	1890
Harvey, John W.	1950	1949
Harwood, Harold A.	1942	1938-39-40
Hasbrouck, Raymond D.	1892	1891
Haskins, Heidi D., (trainer)	1998	1997
Hastings, Todd E.	1984	1981-83
Hatcher, Jack R.	2010	2009
Hathaway, Brian L.	1989	1987-88
Hatzidakis, Kostas J. Jr.	2000	1997-98-99
Hauburger, Jerry	2011	2010
Hauer, Kristian O.	1983	1981
Hauff, Frank W. (C)	1952	1949-50-51
Havasy, Robert	1967	1964-65-66
Hawk, Jacob C.	2019	2016-17-18
Hawkins, William F.	1950	1946-47-48
Haworth, William F.	2013	2012
Heap, Bradyn D.	2015	2012-13-14
Heaven, Astor H. III	1997	1995-96
Hebron, John C.	1942	1940
Hecomovich, Michael R.	1971	1968-69
Heflin, Taylor G.	2019	2016-17-18
Heimark, Jacob V. (mgr)	1940	1939
Heine, Kenneth A.	1985	1982-83-84
Hempel, Robert E. III	1953	1951-52
Hendershot, Carl D.	1980	1977-78-79
Henderson, Neil M.	1965	1962-63-64
Henderson, Nicholas M.	2010	2009
Henderson, Robert W.	1897	1895-96
Henderson, Weston N.	2013	2011-12
Hendrick, John M.	2015	2013-14
Henry, James B.	1896	1895
Henry, Ralph D.	2004	2001-02-03
Hepp, Edward J. Jr	1967	1966
Hepworth, Robert W.	1955	1953-54
Herlong, George H.	1984	1981-82-83
Herron, Michael S.	1987	1985-86
Herweyer, Willis E.	1990	1987
Hess, Darin (student coach)	2013	2012
Hessel, Edward W.	1937	1935-36
Hester, Loris E.	1967	1965
Hester, Zachary S.	2016	2015
Hettiger, Matthew W. (mgr.)	2010	2009
Hewitt, John F. (C)	1962	1959-60-61
Heyward, Corbin R.	2020	2018
,	2020	2010

Haral Matthew D. (videe)	2007	2005
Hezel, Matthew R. (video) Hickman, Kevin J.	2006 1995	2005 1991-92-93-94
Higginbotham, D.F.	1974	1972
Higgins, Andrew J	1998	1997
Higgins, Richard F. (QC)	2020	2017-18-19
High, Christopher D.	2018	2016-17
High, Devon S.	2022	2020
Hilburn, John E.	1969	1967
Hill, Daryl A.	2001	1998-99-00
Hill, Frank K. (C)	1884	1883
Hill, John T.	1942	1940-41
Hill, Raymond K.	1966	1965
Hill, Ward J.	1975	1973
Hills, David F.	2001 1993	2000-01 1990-91-92
Himelspach, Steven J. Hines, Lionel G.	1993	1990-91-92
Hines, Trey	2007	2003-04-05-06
Hinman, Edward D.	1999	1998
Hirst, George C.	1925	1924
Hithon, Cary J.	1977	1976
Hlatky, Gregory M.	1991	1988-89-90
Hoch, Christopher M.	1966	1965
Hodges, John J.	2023	2020
Hodrick, Christopher M.	1995	1994
Hoerner, Herbert L.	1927	1925-26
Hoernschmeyer, Robert J.	1949	1945
Hofacre, Timothy R.	1989	1987-88
Hoffman, Patrick J.	1986	1984-85
Hoffmann, Henry A.	1948	1946
Hogan, Travis A. (trainer)	2004	2003
Holden, Thomas J. Holl, Donald G.	1964 1988	1963 1986-87
Holland, Troy E.	1989	1985-86-87-88
Holley, Stephen L, Jr.	2000	1998-99
Holliday, Daniel K. (mgr.)	2013	2011-12
Hollinger, Anthony K.	1987	1984-85-86
Holloway, Alexander G. (mgr.)	2017	2015-16
Holmberg, Robert A.	1993	1990
Holsinger, Gerald L.	1893	1891
Holtmann, Oscar H.	1918	1916
Holzapfel, Chad R.	1997	1994-95-96
Homa, Eric J.	2002	1998-99
Honaker, William S. (tri-captain)	2021	2018-19-20
Hong, Ji H	2012	2009
Honour, Craig G.	1968	1965-66 1952
Honse, John H. Jr Hoobler, Jeffrey M.	1955 1977	1974-75-76
Hooper, Steven L.	1982	1974-73-70
Hopkins, John I. (C)	1956	1953-54-55
Horne, Adam A.	2005	2003
Horne, Alex	2009	2008
Horne, Robert E. Jr	1949	1947-48
Horning, George R.	1902	1899-00
Horton, Jon B.	2014	2013
Howard, Daniel P.	1974	1971-72
Howard, Douglas L. (C)	1906	1902-04-05
Howard, Douglas M.	2000	1998-99
Howard, Winn B.	2018	2015-16-17
Howe, David B.	1971	1969
Howe, George T.	1914	1911-12-13
Hower James I	2013	2010-11-12
Hower, James J.	1957 1963	1955-56 1960-61-62
Hoy, Stephen G. (C) Huang, Kathy Y. (video)	2004	2003
Hubbard, Gregory W.	1993	1992
Hubbard, William H.	2001	1999-00
Transaru, vviiiam 11.	2001	1///-00

Huey, Calvin W.	1967	1964-65
Huffman, George L. Jr	1961	1959-60
Hufft, John C.	1948	1946
Huf, Michael J.	2014	2013
Hufstetler, Beau D.	2001	2000
Hughes, Casey D.	2005	2003
Hughes, Claud W.	1930	1928-29
Hughes, Donald S.	1988	1985-86-87
Hughes, Francis M.	1923	1921
Hughes, William A.	1962	1960-61
Hulson, William T.	1936	1935
Hume, Hillis D.	1945	1942-43
Humiston, Matthew D.	2008	2006-07
Hunt, James C. Jr	1951	1948-49-50
Hunt, Joseph R.	1942	1940
Hunt, Richard C.D. (mgr)	1930	1929
Hunt, Robert G. Jr	1949	1946-47-48
Hunter, Enrico A.	1999	1996-97-98
Hunter, George K. (mgr)	1990	1989
Hunter, Harold T.	2012	2011
Hurley, Thomas B.	1932	1930-31
Hurst, Harry H.	1958	1956-57
Hurt, Philip	1943	1940-41
Hutcherson, Phillip R.	1976	1974-75
Hutchins, Carlton B.	1926	1925
Hutchins, Charles H.	1936	1935
Huxel, Terrence R. (CC)	1981	1978-79-80
Hyde, Thomas A.	1960	1957-58-59
Hydrick, Jude C.	2020	2019
Hysong, Kenneth B.	1939	1936-37-38

I

Name	Class Yr.	Lettered
Ikard, William G. II	1948	1946
Ince, Joe	1964	1961-62-63
Ingraham, Duncan N.	1966	1964-65
Ingraham, Duncan N. Jr	1994	1989-90-91-92
Ingram, Homer L.	1914	1913
Ingram, Jonas H.	1907	1906
Ingram, William A. (C)	1920	1916-17-18
Ingram, William T. II	1938	1936-37
Irby, Curtis M.	1988	1986-87
Irons, Jerry W.	2005	2003
Irwin, Noble E.	1891	1890
lwuji, Jesse	2009	2007-08
Izard, Walter B.	1895	1892-93-94

\star J \star

Name	Class Yr.	Lettered
Jackson, Erasto C.	1997	1993-94
Jackson, Lane	2005	2002-03-04
Jackson, Marcus	2002	1999-00
Jackson, Robert C.	1976	1973-74-75
Jackson, Taylor D.	2019	2016-17-18
Jackson, Timothy J.	1982	1981
Jackson, Wesley R. (mgr.)	2011	2009-10
Jacobs, Jared T.	1998	1997
Jamal, Rashad	2002	2000
James, Cory L.	1996	1992
James, George S. Jr	1932	1931
James, William D.	1994	1991-92-93

 \star



ALL-TIME LETTER WINNERS

	0045	
Jamison, George R.	2015	2013-14
Janke, Christopher D.	1991	1989-90
Janney, Frederick E.	1937	1935-36
Jarvis, Benjamin C.	1939	1936-37-38
Jaskowiak, Derek C.	2003	2001-02
Jefferson, Michael N.	1995	1992-93-94
Jeffery, John M.	2002	2001
Jeffries, John W. (mgr)	1952	1951
Jenkins, Amir A.	2005	2002-03-04
Jenkins, Byron W.	1993	1990
Jenkins, Robert T.	1947	1943-44-45
Jernigan, Gavid D.B.	2016	2015
Jesse, William L.	1948	1946
Jeter, Edward A.	1976	1973-74-75
Jimenez, Michael A.	1989	1987
Johns, Mitchell R.	2022	2020
Johnson, Aaron T.	1990	1989
Johnson, Chandler W. (mgr)	1929	1928
Johnson, Christopher J.	2015	2013-14
Johnson, Christopher L.	1992	1991
Johnson, Clarence W.	1918	1915
Johnson, Corey	2008	2007-08
Johnson, Jeffrey A. (CC)	1984	1981-82-83
Johnson, Josh (trainer)	2020	2019
Johnson, Moulton K.	1894	1890-91-92
Johnson, Robert S.	1973	1970-71-72
Johnson, Willis O.	1931	1930
Johnston, Nathan C.	1997	1996
Johnston, Robert K.	1934	1932-33
Johnston, Roe H.	1945	1942-43
Jokanovich, Peter	1958	1955-56-57
Jones, Arthur C. (mgr)	1933	1932
Jones, Bobby R.	2001	1998-99-00
Jones, Brandon D.	2018	2014-15-16-17
Jones, Carlton D. (mgr)	1998	1997
Jones, Elijah J.	2019	2018
Jones, Gregory D.	2019	2009-10
Jones, Herbert A.	1907	1903-06
Jones, Herbert S.	1907	1903-00
Jones, Hunter K. (st. coach)	1910	1996
Jones, Hunter K. (St. Coach)		2011
Jones, Joshua D.	2013	
Jones, Knute (mgr.)	2020	2019
Jones, Raymond E.	1909	1907-08
Jones, Richard H.	1916	1914
Jones, Richard S.	2000	1999
Jones, Ronald F.	1989	1987
Jones, Sandy A.	1979	1977-78
Jones, Quinton D. (mgr)	1998	1997
Jordan, Carl C.	1989	1987-88
Jordan, Justin R.	2001	1999-00
Jordan, Michael Jr	1982	1980-81
Jordan, Timothy J. (CC)	1982	1980-81
Joseforsky, David C.	1997	1995-96
Judge, Thomas J.	1986	1984
Juriga, Jacob T.	2013	2011-12 (coach)

* K *

Name	Class Yr.	Lettered
Kaheaku-Enhada, Kaipo-Noa	2009	2005-06-07-08
Kanakis, Mark R.	1983	1982
Kane, Denis J.	1998	1995-96-97
Kane, Ira W.	1953	1950-51
Kane, William R.	1933	1931-32
Kapoi, Alema	2021	2018

Kanuch, John S.	1959	1956-57-58
Karalis, Darius C.	1974	1971-72
Karns, Franklin D.	1895	1893-94
Kaslik, Matthew D.	1995	1992-93-94
Kaupiko, Reyn	2008	2007
Kavanagh, A.G.	1894	1892-93
Kearney, Sean P.	2007	2006
Keating, Travis M. (coach)	2013	2012
Keener, Alecksander J.	2019	2018
Kelley, LaVaugh Jr.	2005	2002-03-04
Kellner, Gary E.	1964	1960-61-63
Kelley, Grant B (video)	2017	2016
Kelly, John F.	1982	1979
Kelly, John G.	2022	2020
Kelly, Michael	2017	2015-16
Kelly, Michael T.	1976	1973
Kelly, Robert J.	1949	1945
Kendrick-Holmes, Clayton	1992	1990-91
Kennedy, Brian S.	2000	1999
Kennedy, John C.	1982	1981
Kennedy, Robert N.	1916	1914
Kenton, Bruce H.	1965	1962-63-64
Kercher, Merrill A.	1916	1902-03-04
Kerchner, Travis E.	2019	2018
	1977	1973
Kerr, John S.		
Kettani, Eric N.	2009	2006-07-08
Key, Harry N. Jr	1948	1947
Kiefer, Mark L.	1989	1986-87
Killeen, Calhoun J.	1949	1946
Kim, Phillip M. (mgr.)	2001	1999
Kim, Roger M. (mgr.)	2009	2007
Kimball, Billy (mgr.)	2018	2016-17
Kimball, Henry S.	1896	1893-94-95
Kimbro, Christopher K.	2008	2005
Kindler, Blaine R.	1999	1997-98
King, Caleb N.	2012	2009-10-11
King, Clyde W.	1922	1919-20-21
King, David P.	1980	1976
King, Matthew R.	2001	2000
King, Drexel R.	2009	2005-06-07-08
King, Thomas S. Jr	1936	1934-35
King, T. Starr (C)	1911	1909-10
King-El, Tyreek A.	2021	2018-19
Kinley, Cameron R. (tri-captain)	2021	2018-19-20
Kirby, Matthew	1986	1984
Kircher, Michael J.	1990	1988-89
Kirk, James A.	1990	1986-88-89
Kirkland, Andrew M.	1991	1988-89-90
Kirkpatrick, Charles E.	1931	1930
Kirn, Louis J.	1932	1929-30-31
Kirwan, Gregory W.	1997	1996
Kiser, Charles A.	1947	1944-45
Klawinski, Lawrence J. (CC)	1980	1976-77-78-79
Klein, Charles C.	1980	1977-78-79
Klemencic, Steven E.	1982	1981
Klemick, Ronald J.	1963	1961-62
Kmiec, Kenneth P.	1986	1985
Knoizen, Arthur K.	1949	1947-48
Knotts, George F.	1954	1953
Knox, Arthur C.	1944	1941-42
Knute, Christian J. (mgr.)	2020	2018
Kocisko, Lawrence M.	1965	1963-64
Koehler, Ben G.	1922	1919-20-21
Koepke, Lyle L. (C)	1930	1928-29
Koffi, James R. (mgr.)	2007	2005-06
Kohlhas, Albert P. Jr	1930	1928-29
INTITION, MINERE F. JI	1730	1720-29

Konrad, Edmond G.	1932	1931
Korn, Jeffrey	1983	1981
Kotulski, Edward P., Jr.	2006	2005
Kowalkoski, Steven A.	1985	1984
Kozinski, Kenneth E. (mgr.)	2012	2010-11
Kozischek, Albert J.	1955	1952-53
Kozub, Michael D.	1993	1990-91-92
Krah, Myer M. II	2016	2013-14-15
Kral, Theodore C.	1969	1966-68
Krebs, Conor R. (video)	2012	2010-11
Krebs, Gary L.	1965	1964
Kreh, Richard E.	1994	1993
Krekich, Alexander J.	1964	1961-62-63
Kremer, Steven R.	1979	1976-77-78
Kriner, George C.	1915	1914
Kronzer, Michael J.	1981	1978-79-80
Krstich, Jeffrey J. (CC)	1970	1968-69
Krulis, Richard P.	1968	1967
Kuberski, Robert K. Jr	1993	1990-91-92
Kubiak, James A. (CC)	1995	1991-93-94
Kuhar-Pitters, Chris	2008	2007
Kukowski, Theodore T.	1953	1950-51
Kunda, David M.	2002	1999
Kurowski, John M.	1978	1975-76-77
Kwon, Nathan C. (video)	2016	2015

\star L \star

Name	Class Yr.	Lettered
Laboon, John F. Jr	1944	1942
LaForce, Thomas W.	1969	1968
Lam, Jeffrey Q.	2002	2001
Lambert, Asad R.	2002	1999-00
Lambert, George S.	1935	1933-34
Lambert, John F.	1964	1961
Lammers, Jeffrey R.	1971	1968-69
Lammers, Roger A.	1968	1965-66-67
Land, Emory S.	1902	1898-99-00-01
Landau, Harry J.	1970	1969
Landis, Irwin F.	1897	1896
Lane, Gary D.	2000	1997-98-99
Lane, George A.	2004	2001-02-03
Lane, Max A.	1994	1991-92-93
Lane, Rufus H.	1891	1890
Lang, Charles J.	1893	1892
Lange, Edward C.	1909	1907-08
Langis, Benjamin A.	2000	1999
Lanning, Roger B.	1973	1970-71-72
Lark, Andrew	2010	2007-09
Lark, David W.	1997	1996
Larocca, Bart B.	1991	1987-88-89-90
Larson, Michael (mgr.)	2014	2013
Larson, Emery E. (C)	1922	1919-20-21
Laskey, Beau D.	1992	1988-89
Lassman, Abraham J.	1971	1969
Laster, Terrence S. Jr.	2018	2016-17
Lauletta, Joseph C. Jr	1987	1986
Lauletta, Lex	1981	1979-80
Laurenzo, Roland D.	1969	1967-68
Lawley, Thomas E.	2022	2020
Lawrence, Randlett T.	1949	1946-47-48
Laws, George W.	1891	1890
Leach, James A.	1954	1952-53
Leahy, John P.	1951	1950
Leaman, Stephen J.	1969	1968

ALL-TIME LETTER WINNERS

LeBlanc, Jean M. (mgr)	1992	1991
LeDoux, John C.	1948	1946
Lee, Chester M.	1942	1939-41
Lee, Holman Jr	1935	1933-34
Leerberg, Robert N.	1974	1971-72
Legg, Max E.	1974	1971-72-73
Lehfeldt, Henry A.	1898	1895
Leighton, Frank T.	1909	1907-08
Leiser, Thomas C.	1967	1964-65-66
Lenar, Jeffrey J. Jr.	2010	2009
Lentz, August W. (C)	1926	1922-23-24-25
Lenz, Clifford A.	1941	1938-39-40
Leonard, Harry R.	1914	1912-13
Leonard, Robert E.	1942	1939-40-41
Lepore, Christopher M.	2001	1998-99-00
Lerch, David R.	1990	1988-89
Leslie, Gene E.	1949	1946-48
Leszczynski, Robert M.	1979	1976-77-78
Lettieri, Michael F.	1969	1968
Levensky, Sol E.	1926	1923
	2018	2015-17
Lewellyn, Michael C.		
Lewis, Garret B.	2019	2017-18
Lewis, Kevin R.	1998	1995-96-97
Lewis, Paul S.	1972	1971
Lillefloren, David B.	1992	1990-91
Limbert, Jonathan E.	1999	1997-98
Lind, James J.	1975	1973-74
Lindbeck, John A.	1942	1941
Lindsey, Robert S.	2018	2015-17
Lippard, James F. Jr	1978	1976-77
Lipsey, Stephen A.	1994	1992-93
Lipsky, Raymond B. Jr	1995	1994
Lisante, Keith M.	2008	2004
Little, Keenan O.	2007	2003-04-05-06
Little, Walter K.	2020	2018-19
Lloyd, Russell	1930	1926-27-28
Lobb, John E.	1986	1984-85
Loftin, Frannk	1911	1909-10
Lohr, David M.	1968	1966-67
Long, Byron A.	1901	1898-99-00
Long, Mark R.	1985	1983-84
Lopez, Joy M. (mgr.)	2010	2009
Love, Mark E.	1997	1993-94
Lowe, David E.	1990	1986-87-88-89
Lowe, Ruper B.	1922	1919
Lowell, Robert E.	1953	1950-52
Lowhorn, Christina (mgr.)	2007	2006
Loya, David V.	1998	1995-96-97
Lucas, David W.	1973	1971
Lucci, Anthony G.	1961	1960
Luper, James A.	1961	1960
Lydick, Clayton W.	2011	2010
Lynch, Frank C. Jr	1938	1935-36-37
Lynch, Shawn E.	2014	2011-12-13
Lynch, Thomas C. (C)	1964	1961-62-63
Lynch, Tyler P.	2013	2012
Lynon, Tylor I.	2013	2012

_	_

Name	Class Yr.	Lettered
MacArthur, Malcolm	1935	1932
Macauley, Edward (C)	1896	1892-93-94-95
MacCauley, Edward Jr	1896	1893-94-95
MacCarthy, Albert H.	1897	1896
MacFarlane, Dirk N.	1986	1983-84-85

MacKay, Brian H. (mgr)	1979	1978
Macklin, Charles F.	1892	1890-91
Macy, Ulysses S.	1898	1897
Madden, Brian P.	2002	1999-01
Maddox, John	2009	2008
Magee, Sean T.	2004	2003
Maginn, James J.	1964	1962
Magruder, Cary W.	1908	1907
Maier, Michael A.	1990	1988-89
Mahler, Eric R.	2014	2013
Mahoney, David W.	2007	2003-04-05-06
Mahoney, George C.	1950	1949
Makekau, Keoni-Kordell S Malcolm, Everett A.	2021 1941	2017-18-19 1939-40
	2015	2014
Males, Nathaniel J. (Mgr.)	2002	2000-01
Malinowski, Edward F. (CC) Maloy, Tazh O.	2002	2000-01
Malynn, Edward E.	1957	1955-56
Mandarino, Khase N. (video)	2019	2018
Mandelkorn, Robert S.	1935	1934
Mangold, John F.	1948	1934
Mankowich, Paul	1960	1959
Manley, Rufus.	1901	1898-99-00
Manning, Charles S Jr.	1936	1935
Maples, Hayden C.	2014	2013
Marchetti, Michael J.	2000	1998-99
Marchetti, Ronald A.	1970	1969
Marchildon, Michael J.	1988	1986-87
Markel, Arthur L.	1948	1945-46-47
Markoff, Nicholas S.	1964	1961-62-63
Markovsky, Michael Y.	2016	2012
Marks, Jared R.	2012	2009-10-11
Markulis, George J.	1975	1972-73-74
Marlin, Frederick R. Jr (C)	1965	1962-63-64
Marquardt, Walter E. Jr	1949	1948
Marshall, Albert W.	1896	1893-94-95
Marshall, John D.	2023	2020
Marshall, Richard C.	2010	2009
Martell, Jake (mgr.)	2022	2020
Martin, Benjamin S.	1946	1942-43-44
Martin, Evan A.	2018	2016-17
Martin, Doug E.	2000	1999
Martin, Eddlie L. Jr.	2007	2006
Martin, Evan A.	2018	2014-15
Martin, Harold M.	1919	1915-16-17
Martin, Michael G. III	2019	2018
Martin, Nicholas H. (mgr.)	2016	2014
Martin, Shaka A.	2002	1998-99
Martin, John T.	1946	1943-44
Martinez, Nicholas A.	2016	2015
Martinez, Dana C.	1979	1978
Martinez, James R.	1958	1956-57
Massie, Joshua J.	1999	1998 2014-15-16
Mason, Amos R. Mason, William B. Jr	2017 1937	1935-36
Mason, William J. (CC)	1992	1989-90-91
Matalavage, Joseph A. (C)	1961	1958-59-60
Mather, George W.	1969	1967
Mather, Gregory A.	1962	1959-60-61
Mathews, Bob O.	1924	1922-23
Mathews, Benjamin C.	2004	2000-01-02-03
Mathews, Devin E.	2023	2019-20
Mathews, Samuel J.	2006	2002
Mathis-Sertic, Jemaira (video)	2020	2019
Matthews, Michael A.	2010	2009
Matthews, Tanner M.	2021	2019-20

Matthes, Michael J.	1981	1978-79-80
Mattix, Kevin S.	1994	1992-93
Mauro, Anthony J.	1984	1983
Mauro, Charles T. Jr	1930	1929
Maxfield, James G.	1960	1958-59
Maxson, Willis E. III	1943	1940-41
May, Leonard J.	1974	1971-72-73
Mayfield, Albert II	1973	1970-71
Mayo, Louis H.	1940	1937-38-39
McAndrew, Thomas T.	2000	1999
McBeth, Vincent D. (CC)	1987	1983-84-85-86
McBryde, J Doak	1996	1993-94-95
McCall, Dennis C. (CC)	1983	1981-82
McCallister, Frank F. (CC)	1981	1978-79-80
McCallum, Napoleon A. (CC)	1985	1981-82-83-84-85
McCauley, Aaron M.	2012	2009-10
McCauley, John W.	2012	2011
McCarty, Douglas J.	1965	1962-64
McClain, William J.	1948	1946
McClarin, Robert Q. III	2005	2002-03-04
McClintic, William S.	1905	1904
McClinton, Robert B.	1948	1946
McCloud, Rashad A. (mgr.)	2001	2000
McCoach, Edwin S.	1915	1914
McConkey, Philip J. (CC)	1979	1976-77-78
McConnell, Riley F.	1907	1903-04-05-06
McCool, Patrick R.	1956	1954-55
McCormack, Michael J.	1895	1892-93-94
McCormick, Kevin S. Jr. (SC)	2002	2001
McCormick, Patrick J.	1978	1976-77
McCowan, Robert C.	1953	1950-51
McCoy, Byron M.	2007	2004-05-06
McCoy, Chris C. (CC)	1998	1995-96-97
McCoy, Kevin A.	2018	2015-16-17
McCray, Jason R.	2001	1997
McCrea, Victor B.	1932	1931
McCulley, Thomas K.	1979	1978
McCully, Alvin C.	1950	1946-47-48
McDaniel, Scott E.	1968	1967
McDermott, Griffin (video)	2022	2020
McDonald, Bryce A.	2003	2000-01-02
McDonald, Harold W.	1935	1934
McDonald, Robert P.	1952	1949-50
McDonald, Ronald K.	1984	1982-83
McElhannon, Sean R.	2005	2004
McElroy, Robert L.	1949	1948
McElwee, Robert T.	1957	1956
McFarland, Alan R.	1938	1935-37
McGee, Michael P.	2001	1998-99-00
McGinn, Andrew B.	2009	2007
McGinnis, Mark N.	1993	1991-92
McGoldrick, Brian P.	1989	1986-87
McGowan, Eric J. (CC)	1993	1991-92
McGown, Jeremy L.	2007	2003-04-05-06
McGrath, Thomas P.	1940	1938-39
McGregor, Rob R.	1991	1990
McGrew, Patrick J.	1998	1994-95-96-97
McGriff, Dexter (mgr.)	2018	2016-17
McIlravy, Michael A.	2003	2001-02
McIlvain, Jamison D.	2000	1998-99
McIntosh, Gary A.	1991	1988-90
McKee, Ira C.	1924	1920-21-22-23
McKee, Wayne H.	1958	1956-57
McKenna, John J.	1987	1985-86
McKeon, Thomas J.	1969	1967-68
McKeown, Ronald E.	1961	1960

ALL-TIME LETTER WINNERS

McKinney, Stephen B.	1907	1904-06
McKinney, William L. (CC)	1971	1968-69-70
McKissick, Charles N.	1999	1998
McLaughlin, Matthw J.	2005	2004
McLauglin, Michael E.	1981	1978-79-80
McMechan, Zachary C.	1994	1993
McMenamin, James P.	2007	2006
McMorris, Michael S.	2022	2018-19-20
McNair, Frederick V. Jr	1903	1901-02
McNallen, John M.	1971	1968-69-70
McQuiston, Kelli A. (video)	2018	2017
McReavy, Clarence J.	1914	1911-12-13
McTavish, Kevin C. McTighe, John A.	1980 1943	1979 1940
	1943	1940
McVey, William J. Meagher, Patrick C. Jr	1944	1990
Meagher, Patrick C. 31	2018	2017
Meek, Joshua D.	2008	2006-07
Meier, Marc. A.	2016	2014
Meisel, William J.	1958	1956-57
Meister, John T.	1971	1968-69-70
Meraz, William P.	2005	2004
Mercer, Steven S., II	2003	2000-01
Merchant, Elijah A.	2018	2015-16-17
Merchant, Emmett	2011	2008-09-10
Meredith, Ian C.	2010	2009
Merino, Edward B.	1965	1962
Merrill, John	1980	1976-77-78-79
Merring, Harry L.	1911	1910
Merritt, Darwin R.	1895	1894
Merritt, Richard J.	1964	1961-63
Metcalf, Manuel J.	1999	1997-98
Metcalf, Victor N.	1906	1903-04-05
Metzger, Thomas D.	1986	1984-85
Meyer, George R. (C)	1910	1906-07-08-09
Meyer, Victor A.	1962	1960-61
Meyers, Charles L. Jr	1980	1977-78-79
Meyers, Edward A. (CC) Michael, Herbert H.	1982 1904	1979-80-81 1902-03
Michalowicz, Andrew T.	2004	2003
Mickelson, John R.	1965	1964
Middleton, Wyatt (CC)	2011	2007-08-09-10
Mier, Keith C.	1999	1997
Mietus, Brett W.	1992	1991
Mikal, Randy A.	1974	1971-72-73
Miles, Arthur C. (C)	1916	1914-15
Miles, Jeromy T.	2010	2006
Miletich, Charles A. (C)	1974	1972-73
Milke, Austin	2010	2008-09
Mill, James L.	1995	1993-94
Mill, Mark K.	1999	1996-97-98
Millen, Timothy J.	1990	1989
Miller, Alvin B.	1979	1977-78
Miller, Charles H. III (mgr)	1954	1953
Miller, Clair L.	1929	1927-28
Miller, David C.	1934	1932-33
Miller, Donnell T.	2014	2011-12
Miller, James	1944	1942
Miller, John D.	1937	1935-36
Miller, David E.	2023 1978	2020 1976-77
Miller, Leon E. Miller, Mark D.	1978	1976-77
Miller, Martin	1936	1935
Millican, William J.	1928	1925-26
Mills, Earl W.	1918	1914-15
Milo, Gregg C.	1980	1976-77-78-79
Milo, Michael G.	1988	1985

MILKO		
Milo, Michael J.	1972	1970
Minamyer, Bryce A.	1996	1994-95
Mini, James H.	1935	1934
Minisi, Anthony S.	1949	1945
Minter, Marshaun D.	2005	2001
Minvielle, Alphonse	1938	1937
Misch, Robert C.	1987	1984-85-86
Mitchell, Andrew (mgr.)	2021	2019-20
Mitchell, Kwesi A. Mitchell, Ralph J.	2012 1915	2009-10-11 1913-14
Mitchell, Ryan L.	2021	2018-19-20
Mitchell, Troy M.	1983	1979-81-82
Moak, Stanley T. (mgr)	1947	1945
Moehring, Bennett J.	2019	2016-17-1
Moehring, Hayden (video)	2021	2020
Moeller, Chester C. II (CC)	1976	1973-74-75
Mohn, William T. Jr	1957	1955
Mokan, Leonard M.	1976	1973-74-75
Mollahan, Mike (trnr)	1993	1993
Molloy, Matthew C.	2011	2008-09-10
Monahan, John P. (C)	1955	1952-53-54
Moncilovich, Milan	1959	1957-58
Moncure, Samuel P.	1932	1931
Monson, Scott A.	1971 1974	1969 1971-72-73
Montgomery, Donald Montgomery, Warren G.	1974	1971-72-73
Montgomery, William M.	1944	1939
Monto, Olgert V.	1957	1955-56
Monts, Jason A.	2006	2005
Moody, Grant A.	2003	2001-02
Moody, Roscoe C.	1894	1893
Moore, Ben A. Jr	1948	1947
Moore, Edward P.	1921	1919-20
Moore, Michael T.	1985	1984
Moore, Ricky	2009	2008
Moore, Robert L. Jr	1982	1981
Moore, Stephen D.	1964	1962-63
Moore, William T. III	1972	1969-70-71
Moosally, Fred P. Jr	1966 1970	1964-65 1967-68
Moosally, Robert T. Morales, William	1970	1907-08
Moret, Paul	1982	1927-28-29
Morgan, Desmond E.	1999	1927-20-27
Morgenthaler, Tyler S. (mgr.)	2019	2017-18
Moring, William E. (mgr)	1931	1930
Morrell, Richard W. II	1972	1969
Morrell, Rivers J. Jr (C)	1937	1934-35-36
Morris, Dalen B.	2021	2018-20
Morris, Joseph D. (mgr.)	2006	2003-04-05
Morris, Maurice A.	2017	2015-16
Morrison, Kenneth R., II	2006	2005
Morrison, Robert K. (mgr)	1989	1987
Mosher, Chris S.	1988	1986-87
Moss, Samuel P. II	2005	2002-03-04
Motl, Gerald P. Moultrie, Kwame N.	1968 1993	1967 1989-90
Mouton, Kendrick R.	2017	2016
Muczynski, Lawrence M.	1976	1975
Mueck, Andrew B.	1988	1986-87
Munson, James A. (student coach)	2018	2017
Murphy, Gregory B.	1970	1967
Murray, Alexander J.	2000	1999
Murray, Hugh Q. (C)	1934	1931-32-33
Murray, Roger G.	1922	1918-19
Murray, Shawn M. (mgr.)	2020	2018-19
Murray, Terrence P.	1968	1965-66-67
Murray, Vince M.	2011	2009-10

Murtha, Robert C.	1981	1979-80
Musser, Michael A. (CC)	1988	1985-86-87
Mustin, Henry C.	1896	1895
Myers, Damon L.	1999	1998
Myers, Gary D. Jr.	2012	2009-10-11
Mygas, Nicholas F. (CC)	1979	1976-77-78

\star N \star

Name	Class Yr.	Lettered
Nagy, George S. (mgr)	1981	1980
Nardi, Glen E.	1973	1970-71-72
Nash, Elan J.	2020	2017-18-19
Nash, John M.	2020	2019
Nealon, Thomas F.	1948	1946
Nechak, Matt	2010	2007-08-09
Nelson, Matthew B.	2000	1997
Nelson, Marco	2006	2003-04-05
Nelson, Scott K.	1984	1983
Nelson, Wayne S.	1945	1943
Nelson, Y. Omar	1997	1994-95-96
Nestrowitz, Peter J.	2021	2018-19-20
Nettles, Bwerani N.	2002	1998
Neumann, Jon F.	1991	1987
Neville, Thomas J.	1995	1993-94
Newkirk, Gregory D.	1993	1992
Newman, Phillip L.	1976	1975
Newsome, Kevin J.	2007	2003
Newton, William H. III	1969	1966-68
Nguyen, Bryan (mgr.)	2021	2019
Nichols, Casey	2009	2008
Nichols, Michael B.	2023	2019-20
Nicholls, William .M.	1914	1911-13
Nichols, Clark A. III	1989	1987
Nichols, Newton L. (C)	1902	1898-99-00-01
Niles, Elmer K.	1910	1909
Nixon, Hugh E.	1980	1976-77-78-79
Njiki, Laurent N.T.	2019	2016-17-18
Nobers, John J.	1988	1987
Norris, Edwin A.	1925	1922
Northcroft, Percy W. (C)	1909	1905-06-07-08
Norton, Justin C.	2018	2016-17
Norton, Phillip G.	1966	1964-65
Nowak, Gary S.	1973	1971-72
Noyes, Victor P.	1924	1920-21
Nurthern, John M. II	2013	2011-12
Nye, Matthew J.	2003	2001-02

* **•** *

Name	Class Yr.	Lettered
Oak, Edson C.	1904	1901-02-03
Obanor, Noruwa A.	2020	2017-18-19
O'Boyle, John F.	2013	2011-12
O'Brien, Thomas P. Jr	1971	1968-69-70
O'Connell, Timothy D.	1972	1969
O'Donnell, James D.	1991	1990
O'Donnell, Matthew M.	2000	1997-98-99
O'Regan, William V.	1923	1922
O'Shaughnessy, Michael J.	1973	1970-71-72
Obanor, Noruwa A.	2020	2016
Oberlander, Matthew J.	2008	2006-07
Oberle, John H.	1984	1980-81-82-83
Obermeyer, Duston M.	2001	2000





ALL-TIME LETTER WINNERS

Ogden, F. Byron (CC)	1992	1989-90-91
Ogden, Michael E.	1998	1995-96-97
Ogden, Stephen E.	1973	1970-71-72
Ohanian, Arthur J.	1979	1976-77-78
Okafor, Tobechukwu E.	2021	2019-20
Oldham, Edwin W. (C)	1958	1955-56-57
Oliver, Christian T.	2000	1997-98-99
Oliver, Robert E.	1985	1982
Olsen, Curtis R. III	2018	2017
Olsen, Perry D.	2023	2019
Olson, David E.	1991	1990
Olson, Kenneth	1982	1981
Olson, Richard L. (C)	1954	1951-52-53
Opp, Richard D. Jr	1942	1939-40-41
Optekar, Peter S.	1963	1961-62
Orlosky, Robert A.	1964	1961-62-63
Orr, Edward A. Jr	1965	1963-64
Orr, John J.	1919	1915-16-18
Osborn, James R.	2020	2017-19
Osborn, Wendell G.	1927	1924-25-26
Osterhaus, Hugo W.	1900	1899
Oswald, Peter G.	1984	1981-82-83
Ott, Douglas J. (mgr.)	2016	2014-15
Otto, Nathaniel E.	2015	2014
Ounsworth, James A.	1964	1963
Overesch, Harvey E. (C)	1915	1912-13-14
Owen, James L.	1956	1954-55
Owens, Isaiah H.	1976	1973-74-75
Owens, Lamar S. (CC)	2006	2003-04-05
Owens, Robert A.	1952	1949-50-51
Owmby, Joseph	2003	2001-02

★ F	*
------------	----------

Name	Class Yr.	Lettered
Pace, Jason R.	1991	1989-90
Padberg, Richard G.	1954	1953
Pagel, Rick A.	1984	1982-83
Pagnanelli, Marco A.	1984	1981-82
Paige, Henry R.	1927	1926
Palelei, Evan F.	2014	2012-13
Palmer, Leigh C.	1896	1895
Palmer, Steven L. (CC)	1993	1991-92
Palmore, Darren A. (CC)	2018	2014-2015-16-17
Pangrazio, Ronald B. (CC)	1989	1987-88
Papajohn, Gregory C.	1982	1978-79-80-81
Papak, Robert D.	1976	1973-74-75
Papetti, Joseph M.	1985	1982-83-84
Papp, David G.	1995	1992
Pariseau, Richard R.	1960	1958-59
Parish, Elliott W. Jr	1929	1927
Parker, Paul T.	1989	1987
Parr, William S.	1923	1920-21-22
Parrish, Chase	2021	2020
Parsons, Tom D.	1949	1948
Paskewich, Franklyn K.	1965	1962-63-64
Paulk, Thomas M. (CC)	1980	1976-77-78-79
Pauls, Artie	2009	2008
Paulson, Ryan S.	2013	2010-11-12
Peace, Travis A.	2003	2001-02
Pearson, Christian A.	2021	2020
Pearson, Donald B.	2016	2013
Pearson, Henry A.	1893	1889-90-91-92
Pease, Andrew J.	1973	1970-71-72
Peemoeller, Jangsoo	2001	2000

B. II	4040	1010
Pellett, William H.	1942	1940
Peltier, Albert R.	1989	1988
Penrose, Luke W.	2006	2005
Perkins, Jack C.	1954 2021	1952-53 2018-19-20
Perkins, Jackson H. (tri-captain) Perry, Lyman S.	1920	1916-18
Perry, Malcolm X (QC)	2020	2017-18-19
Person, Andrew M.	1996	1992-93-94-95
Person, Christopher J.	1998	1992-93-94-95
Person, Daniel W.	2003	2001-02
Person, Joseph P.	2003	2005-06
Pertel, Joseph A.	1953	1950-51-52
Pescaia, Damon K Jr	2013	2012
Pescaia, Micah D.K.	2013	2012
Peters, Daniel J.	2004	2003
Peters, Steven B.	1984	1981-82-83
Petersen, Brady J.	2019	2018
Peterson, Chad	2009	2008
Peterson, Cody (CC)	2014	2012-13
Peterson, Derek T.	1999	1997
Peterson, Jake M. (video)	2011	2010
Peterson, J. Todd	1992	1989
Peterson, Kenneth D.	1957	1956
Peterson, Mell A.	1930	1928
Pettit, James W. Jr	1947	1943-44-45
Philbin, Patrick J.	1965	1963-64
Phillips, Dennis R.	2005	2003-04
Phillips, Michael R.	1974	1973
Piccioni, Anthony J.	2007	2004-05-06
Pickrell, Robert M.	1946	1944
Pidgeon, Danny T.	1994	1990-91-92-93
Pierce, Robert A.	1928	1925-26
Pierce, Walter C. Jr	1963	1961-62
Piersol, William B.	1908	1904-05-06-07
Pierson, Edward F.	1985	1982
Pifer, Michael R.	2020	2018-19
Pihl, Eric R.	1990	1989
Pike, Daniel L. (CC)	1970	1967-68-69
Pilli, John F. Jr	1973	1971-72
Pimpo, David R.	1986	1983-84-85
Pimpo, Mark R. (CC)	1989	1986-87-88
Pistorio, Anthony T.	2020	2019
Pittman, Jackson R.	2020	2016-17-18-19
Pittman, Jordan M.	2018	2017
Pitzen, Wayne (mgr.)	2008	2006-07
Plante, Benjamin M.V.	2020	2017-18-19
Plantz, Robert N.	1987	1984-85-86
Plaskonos, Neal P.	1997	1995-96
Player, Heber	1938	1936-37
Pliske, David A.	1993	1992
Poirier, Phillip L. Jr	1976	1974-75
Polamalu, Maika F.	2015	2012-14
Polanco, Aaron K. (CC)	2005	2002-03-04
Polanco, James R.	2006	2005
Polatty, Donald P. (mgr)	1941	1940
Polk, Denzel J.	2020	2019
Pollio, Jennifer L. (mgr.)	2004	2003
Polly, Richard K.	1972	1970-71
Polu, Jarvis T.	2019	2015-16-17-18
Ponseigo, Andrew C. (CC)	1984	1980-81-82-83
Poole, Francis X.	1968	1966
Porterfield, Richard B. (C)	1972	1969-70-71
Pospisil, Ross (CC)	2010	2007-08-09
Poston, Mark T.	1978	1974-75-76
Potter, Miles B.	1969	1967
Poulter, Thomas R.	1997	1994-95-96
Powell, Joseph W. (C)	1897	1894-95-96

Powell, Josiah I	2017	2015-16
Powell, Lucien C. (C)	1939	1936-37-38
Powers, Robert B.	1980	1977-78-79
Powers, William L. Jr	1951	1948-49-50
Prahalis, Constantinus P.	1957	1956
Prather, Daniel W.	1992	1991
Pratt, Richard R.	1936	1934-35
Pray, Ralph M.	1933	1931-32
Preston, Torri R.	2012	2011
Price, Dujuan A.	2007	2003-04-05-06
Prichard, John L.	1961	1960
Pridham, Joshua	2005	2004
Prinz, Scott M.	1990	1987-88-89
Pritchard, Thomas J.	1995	1991-92
Pritchett, Matthew E.	2007	2005-06
Proctor, Kriss W.	2012	2009-10-11
Protin, James A. (trnr)	1988	1987
Puglia, Charles J.	1994	1992-93
Purifoy, Rodney R.	1992	1989-90-91
Putkonen, Edwin A.	1957	1955-56
Pyfrom, Richard H.	2007	2006
·		



Name	Class Yr.	Lettered
Querry, Ronald L. III	2018	2017
Quessenberry, Paul W.	2015	2012-13-14
Quinlan, Scott M.	1986	1985
Quinn, Cauldon D.	1997	1995



Name	Class Yr.	Lettered
Raby, James J.	1895	1894
Raiford, Michael U.	2018	2014-15-16-17
Ralston, Byron B.	1914	1911-12-13
Rampani, Brandon M.	2002	1999
Rankin, Bolton S.	1936	1933
Ransford, Howard F.	1928	1925-26-27
Rasmussen, Evan R.	1974	1971
Raster, John M.	1955	1951-52
Rattay, Sean P.	2021	2019-20
Rautenbach, David R.	2000	1998-99
Ray, Martin H. Jr	1934	1933
Ray, Michael J.	1987	1984-85-86
Read, Ryan S.	2001	1998
Read, Semmes	1902	1899-00-01
Reader, John V.	1974	1973
Reagan, Jordan	2008	2007
Reagan, Robert (video)	2007	2006
Reagans, Elliott Jr	1982	1979-80-81
Reaghard, Christopher A.	1995	1993-94
Reardon, Matthew G.	1991	1990
Reaver, Sean G.	2016	2013-14-15
Red, Richard P.	1969	1966-67
Reddick, Hunter	2007	2004
Redman, Joseph R.	1914	1911-12-13
Redvict, Pfunandre C.	1978	1976-77
Reed, Gary E.	1975	1973-74
Reedy, James R. (C)	1933	1930-31-32
Rees, Albert S.	1906	1903-04-05
Reese, Eugene	2003	1999-00-02
Reese, Evan P.	1960	1958
Reeves, John R.	1973	1970-71



ALL-TIME LETTER WINNERS

Reeves, Joseph M.	1894	1892-93
Regas, Lloyd C.	2006	2005
Rehrig, Thomas L. (mgr)	1978	1977
Reid, Edward P.	1978	1977
Reider, Scott	2009	2007-08
Reifel, William M.	1917	1916
Reifsnider, Lawrence F.	1910	1907-08-09
Reifsnyder, Robert H.	1959	1956-57
Reimann, Charles J.	1938	1936-37
Reinicke, Frederick G.	1910	1907-08-09
Reitzel, Fred P.	1981	1978-79-80
Renick, Warren T.	1994	1992-93
Renneman, Robert A.	1951	1948-49
Reppar, Gregory A.	1990	1987-89
Reyes, Ronel C.	1999	1998
Reynolds, Keenan M. (CC)	2016	2012-13-14-15
Rhoads, Gary G.	1973	1970-71-72
Rhodes, Douglas T.	1985	1983-84
Richardson, De'Von	2013	2010
Richardson, Lonnie	2015	2013
Richardson, L.C.	1897	1896
Richardson, W.A.	1910	1906-08-09
Ricketts, Claude V.	1929	1928
Ridderhof, David M.	1950	1949
Riester, John E.	1954	1952-53
Rigby, Aaron J.	1998	1996-97
Riggins, Michael P.	1994	1990-92-93
Ring, Daniel H.	2015	2012
Ringenberg, George W.	1943	1940
Roban, Michael J.	1978	1974
Robbins, Jeremiah L.	2017	2016
Roberts, Bayard IV	2010	2009
Roberts, Eric. B.	2005	2002-03-04
Roberts, Wade H. Jr	1968	1966
Roberts, Wolcott	1920	1916-17-18
Robertshaw, Louis B. (C)	1936	1933-34-35
Robertson, David C.	1971	1969
Robertson, Hulan P.	1967	1966
Robillard, Daniel R. (video)	2012	2011
Robinson, Charles	1974	1971-72-73
Robinson, Dell	2008	2007
Robinson, Edward	2016	2013
Robinson, Shakir S.W.	2015	2014
Robison, Samuel S.	1888	1887
Rodes, Pete P. (C)	1913	1910-11-12
Rodgers, George L.	1971	1968
Rodgers, John	1903	1900-02
Rodriguez, Richard (mgr.)	2013	2011-12
Roeling, Ryan C.	2007	2006
Rogers, Timothy A.	1995	1991-92
Roitsch, Brandon A.	2005	2002-03-04
Roland, Isaac Jr.	2001	2000
Rolfs, Eric K.	2004	2002-03
Roman, Paul D.	1949	1947-48
Romine, Dishan M.	2017	2014-15-16
Roodhouse, Alan M.	1966	1964-65
Root, Edmund S.	1905	1903-04
Ropiak, Michael J.	1987	1985-86
Rose, Duke J.	1948	1946
Rosmilso, Paul A. (mgr)	1985	1984
Ross, Joel M. Jr	1980	1976-77
Ross, Jon L.	1983	1978-79-80-82
Rossi, James M. (CC)	2007	2004-05-06
Rouser, Kenneth C.	1987	1984
Rouser, Michael P.	1982	1980-81
Rowney, James V.	1941	1940

 \star

Rowse, Earl J.	1941	1940
Royall, Hilary H.	1899	1898
Royer, James E. Jr	1957	1954-55
Ruland, Thomas C.	1968	1965-66-67
Ruoss, Isaac J.	2022	2019-20
Rushing, J. Mitchell	1983	1979
Russell, Roy K.	1948	1946-47
Ruth, John	1958	1956-57
Rutherford, Eric R. (CC)	1985	1982-83-84
Ryan, James J.	1966	1964
Ryan, Jarid J.V.	2019	2016-17-18
Ryan, Joseph N.	2013	2012
Ryan, Kevin P.	1978	1976-77
Ryan, Philip J. (C)	1950	1946-47-48-49
Ryder, Blaze K.	2016	2013-14-15
Ryder, Wave K.	2014	2011-12-13
Ryno, Dan	2002	2001
Ryno, David J.	2000	1997-98-99
Ryno, Thomas A.	1997	1996

* S *

Name	Class Yr.	Lettered
Saadey, Jon (analyst)	2020	2019
Sai, John J.	1964	1961-62-63
Saipai, Alefosio I	2023	2020
Salisbury, Michael C.	2022	2020
Salley, Travis H.	1998	1994
Salomon, Van L. (video)	2019	2018
Salsig, Edgar B.	1944	1942
Salu, Timothy J.	2020	2017-19
Sambo, Ebissa W.	2023	2020
Sammon, Stephen M.	1973	1971
Sampson, Richard D.	1938	1935
Samuels, Nelson T.	1933	1931
Sanborn, Alden R.	1922	1921
Sanders, Alexander D. (video)	2017	2016
Sanders, DeBrandon B.	2016	2013-14-15
Sanders, Elijah W.	2004	2001-02-03
Sanders, Heath B.	2003	2000-01-02
Sanders, Marcus D.	2004	2001-02-03
Santiago, Aaron J.	2012	2010-11
Sapp, Jeffery K. (CC)	1977	1974-75-76
Sargenti, Daniel J.	2014	2012-13
Sarra, Bernard R. (CC)	2016	2012-13-14-15
Satchell, Stephen E.	2019	2016-17-18
Sauerbrey, Erich W.	1986	1985
Saunders, Troy	1988	1985-86-87
Saunders, William H.	1921	1917-18
Sawyer, Gregory R.	1977	1974-75-76
Sayles, Tyler W.	2018	2016-17
Scaffe, Thomas C.	1920	1916-17-18
Scanlan, Matthew O.	1997	1994-95-96
Scannell, James A.	1984	1982-83
Scarle, Will	2009	2008
Schacht, Kenneth G.	1935	1933-34
Schaefer, Craig	2010	2007-08-09
Schaefer, Robert A.	1963	1961-62
Schafer, Kurt D.	1979	1977
Schantz, Curtiss W. Jr	1968	1965-66
Schecter, Gordon E.	1935	1934
Schemm, Cory D.	1997	1995-96
Schenk, Frank M.	1991	1989-90
Schickner, Mark C.	1972	1970-71
Schifferli, Walter F. Jr	1952	1949

Schildmovor Crogory D	1986	1002 04 05
Schildmeyer, Gregory P. Schilling, Kevin R. (mgr)	1900	1983-84-85 1996
Schlang, Kevill R. (Ingl)		
Schiweck, Kenneth W.	1949	1946-47-48
Schlabach, Ross P.	1903	1901-02
Schlossbach, Isaac	1915	1914
Schmidt, John S.	1937	1935-36
Schnurr, Fred A.	1944	1941-42
Schoderbek, Stephen E.	1953	1952
Schrum, Brian T.	1996	1992-93-94-95
Schuber, James B. Jr	1928	1926-27
Schulz, Brian L.	2002	2000-01
Schulze, Lori J. (video)	2000	1999
Schupp, Mike	2011	2008-09-10
Schwartz, Walter W. Jr	1945	1942-43
Schwelm, Karl T.	1971	1968-69-70
Schwind, Thomas K.	2005	2001-02-04
Schwoeffermann, Robert	1948	1946-47
Sciba, William L. Jr	1969	1966-67
	1953	1900-07
Scolpino, Frank J. Jr		1949
Scornavacchi, Matthew R.	1996	
Scott, Clyde L.	1949	1944-45
Scott, Craig S.	2018	2015-16-17
Scott, Jeffrey J.	1976	1974-75
Scott, Kerwin C. Jr.	2007	2006
Scott, Richard U. (C)	1948	1945-46-47
Scott, Ross A.	1998	1994-95-96
Scott, Stephen D.	1977	1976
Screen, James P.	1994	1992-93
Scrivener, Orlin R.	1966	1965
Sealey, Reginald M.	2005	2004
Sears, Gregg G.	1985	1981-82-83-84
Seaward, Randall A.	1975	1973-74
Seeley, George H.	1950	1949
Self, Justin B.	2021	2019-20
	1993	1992
Seoane, Steven M.		
Servello, Jeffrey T. (mgr.)	2002	2000
Severson, Eric D.	2002	2000-01
Shafer, Richard W.	1940	1939
Shaffer, John N.	1935	1934
Shafroth, John F.	1908	1905
Shalov, Holden S. (mgr.)	2012	2011
Shalov, Samuel A. (mgr)	2017	2015-16
Shannon, Jarred P.	2012	2010-11
Shannon, Rickard W.	1950	1948
Shapley, Alan	1927	1923-24-25-26
Sharp, Curtis W.	2009	2006-07-08
Sharperson, Carl H. Jr	1976	1973
Shaw, David W.	1994	1991-92-93
Shaw, James C. (mgr)	1936	1934-35
Shea, William H.	1900	1896-97-98
Shepard, William B. Jr	1945	1943
Sheppard, James M.	1970	1967-68
Sher, Thomas S.		
	1970	1967-68-69
Sherlock, Michael J.	1970 1981	1967-68-69 1979-80
Sherwood, Garrott B. (coach)	1970 1981 2013	1967-68-69 1979-80 2012
Sherwood, Garrott B. (coach) Shewell, Charles T.	1970 1981 2013 1925	1967-68-69 1979-80 2012 1923
Sherwood, Garrott B. (coach) Shewell, Charles T. Shibata, Matthew I.	1970 1981 2013 1925 2013	1967-68-69 1979-80 2012 1923 2012
Sherwood, Garrott B. (coach) Shewell, Charles T. Shibata, Matthew I. Shimshak, Richard E.	1970 1981 2013 1925 2013 1948	1967-68-69 1979-80 2012 1923 2012 1945-46-47
Sherwood, Garrott B. (coach) Shewell, Charles T. Shibata, Matthew I. Shimshak, Richard E. Shinego, Gregory	1970 1981 2013 1925 2013 1948 2009	1967-68-69 1979-80 2012 1923 2012 1945-46-47 2006-08
Sherwood, Garrott B. (coach) Shewell, Charles T. Shibata, Matthew I. Shimshak, Richard E. Shinego, Gregory Shirreffs, John J. Jr	1970 1981 2013 1925 2013 1948	1967-68-69 1979-80 2012 1923 2012 1945-46-47 2006-08 1957
Sherwood, Garrott B. (coach) Shewell, Charles T. Shibata, Matthew I. Shimshak, Richard E. Shinego, Gregory Shirreffs, John J. Jr Shoemake, Jeffrey D.	1970 1981 2013 1925 2013 1948 2009 1959 1983	1967-68-69 1979-80 2012 1923 2012 1945-46-47 2006-08 1957 1980-81
Sherwood, Garrott B. (coach) Shewell, Charles T. Shibata, Matthew I. Shimshak, Richard E. Shinego, Gregory Shirreffs, John J. Jr Shoemake, Jeffrey D. Shofner, Howard B.	1970 1981 2013 1925 2013 1948 2009 1959	1967-68-69 1979-80 2012 1923 2012 1945-46-47 2006-08 1957
Sherwood, Garrott B. (coach) Shewell, Charles T. Shibata, Matthew I. Shimshak, Richard E. Shinego, Gregory Shirreffs, John J. Jr Shoemake, Jeffrey D.	1970 1981 2013 1925 2013 1948 2009 1959 1983	1967-68-69 1979-80 2012 1923 2012 1945-46-47 2006-08 1957 1980-81
Sherwood, Garrott B. (coach) Shewell, Charles T. Shibata, Matthew I. Shimshak, Richard E. Shinego, Gregory Shirreffs, John J. Jr Shoemake, Jeffrey D. Shofner, Howard B.	1970 1981 2013 1925 2013 1948 2009 1959 1983 1946	1967-68-69 1979-80 2012 1923 2012 1945-46-47 2006-08 1957 1980-81
Sherwood, Garrott B. (coach) Shewell, Charles T. Shibata, Matthew I. Shimshak, Richard E. Shinego, Gregory Shirreffs, John J. Jr Shoemake, Jeffrey D. Shofner, Howard B. Shrawder, Steven D. Shriver, Norman W.	1970 1981 2013 1925 2013 1948 2009 1959 1983 1946 1966	1967-68-69 1979-80 2012 1923 2012 1945-46-47 2006-08 1957 1980-81 1944 1964-65
Sherwood, Garrott B. (coach) Shewell, Charles T. Shibata, Matthew I. Shimshak, Richard E. Shinego, Gregory Shirreffs, John J. Jr Shoemake, Jeffrey D. Shofner, Howard B. Shrawder, Steven D.	1970 1981 2013 1925 2013 1948 2009 1959 1983 1946 1966 1958	1967-68-69 1979-80 2012 1923 2012 1945-46-47 2006-08 1957 1980-81 1944 1964-65 1957

ALL-TIME LETTER WINNERS

Shuey, Eric D.	2006	2004-05
Sieber, Charles E.	1953	1951-52
Siegfried, Clyde W.	1944	1942
Simmons, Justin T.	2003	2000
Simmons, Tyler M.	2011	2008-09-10
Simpson, Daniel L.	1973	1970
Simpson, George W.	1907	1906
Simpson, James M.	1972	1969
Simpson, Raese V.	1961	1960
Sims, Deric J.	1991	1988-89
Sims, Lewis B.	1994	1992-93
Sims, Stephen C., II	2003	2000-01-02
Sims, William E.	1942	1939-40
Singleton, Jontavius F.	2005	2004
Singleton, Patrick F.	2000	1998-99
Singleton, Quinton R.	2015	2013-14
Singleton, Zerbin M.	2008	2005-06-07
Sinitiere, Donald A.	2004	2001-02
Sinnett, Dennis J.	1982	1981
Sivinski, Robert E.	1949	1948
Sjuggerud, David M.	1964	1961-62-63
Skaggs, John W.	2004	2001-02-03
Skehan, Andy	1983	1980-81-82
Skule, Joshua G.	1991	1988-89-90
Slack, Leslie M.	1934	1932
Slingluff, Frank Jr	1909	1906-07-08
Sliwka, Joseph P.	1942	1939-40-41
Sloan, David K.	1938	1935
Sloan, Nicholas A.	2016	2012-13-14
Sloane, Theodore P.	1930	1927
Smart, Kevin M.	1993	1992
Smith, Bertrand D.	1953	1951-52
Smith, Brian E.	2010	2009
Smith, Caleb S. (video)	2016	2015
Smith, Carlton B.	1947	1944-45
Smith, Charles E.	1903	1900-01-02
Smith, Charles M. (CC)	1988	1984-85-86-87
Smith, Cleavon L.	1994	1992-93
Smith, Cole R.	2007	2006
Smith, Donald K. (mgr)	1928	1927
Smith, Edgar N.	1948	1945-46-47
Smith, Eugene R.	1919	1915
Smith, Francis S.	1929	1927
Smith, Finney B.	1915	1914
Smith, Garrett J. (CC)	1996	1994-95
Smith, George L.	1898	1895-96-97
Smith, Harry E.	1891	1890
Smith, Herschel A.	1922	1921
Smith, Jacqueline (video)	2020	2019
Smith, Jon C.	1982	1981
Smith, Jeffrey J. Jr	1997	1995-96
Smith, Joseph E.	1988	1986-87
Smith, Joshua D. (CC)	2005	2002-03-04
Smith, Justin L.	2021	2018-19-20
Smith, Karl F.	1908	1904-05
Smith, Kirby	1906	1905
Smith, Lawrence	1932	1931
Smith, Michael K.	1987	1984-85-86
Smith, Nelson R.	2021	2017-18-19-20
Smith, Norman P.	1984	1982
Smith, Rashad A.	1998	1995-96-97
Smith, Robert N.	1948	1946-47
Smith, Russell H.	1982	1981
Smith, Sean J.	1997	1995
Smith, Stanley S.	1990	1987-88-89
Smith, Tago A.	2017	2014-15-16
Smith, Theoren P.	1976	1975

Smith, Timothy T.	1983	1982
Smith, W. Vincent	1993	1991
Smith, William E. Jr (C)	1957	1954-56
Smith, Willie J.	1997	1994-95-96
Smyth, William J.	1974	1971-72-73
Snelson, Benjamin M. (CC)	2013	2009-10-11-12
Sniffen, John M.	1987	1984-85-86
Snider, Chesley D.	1993	1991-92
Snider, Jason D. (CC)	1999	1996-97-98
Snow, Patrick R.	2011	2010
Snyder, Daniel B.	1987	1986
Snyder, Kevin	2009	2007
Snyder, Ned C.	1953	1951-52
Snyder, Raymond G.	1964	1961-62
Soares, Paul A.	1983	1980-81-82
Soballe, Verner J.	1938	1935
Sofinowski, Rachel J. (mgr)	2000	1999
Sokol, Blair J.	1994	1991-92-93
Solak, Thomas J.	1960	1958-59
Solliday, Anthony G.	1995	1993
Solomon, W. Todd	1986	1982-84-85
Soper, Bradley M.	1995	1991-92-93-94
Sorensen, Frank G. Jr	1947	1945
Sorrentino, Michael L.	1952	1951
Soucek, Archie H.	1937	1935-36
Soucek, Zeus	1923	1922
Soule, Charles C. Jr (C)	1904	1900-01-02-03
Sovie, Clint W. (CC)	2009	2005-06-08-09
Spaman, James G.	1995	1993
Sparaco, John R.	1973	1970-71-72
Spector, Herman	1939	1937-38
Speed, Joseph A.	1996	1992-93-94-95
Speers, Thomas E. Jr	1968	1966-67
Spelich, Matthew (video)	2019	2018
Spencer, Harry (SC)	2002	2001
Spencer, Herbert (C)	1907	1904-05-06
Spencer, Irvin J.	2008	2005-06-07
Spencer, Joseph C.	1992	1991
Sperling, Daniel P. (mgr)	1953	1952
Sperry, David S.	2013	2010-11
Sponholtz, Theodore F.M. (mgr.)	2019	2017
Spooner, Harold E.	1961	1960
Spring, Arthur F.	1930	1928-29
Springer, Jacob W.	2021	2019 1943
Sprinkle, Edward A.	1947	
Stackhouse, Charles D.	1961	1959
Stackhouse, Clay A.	1990	1986-87
Stahl, Edward H.	2001	1998-99-00
Stahl, Tyson S.	2005	2003-04
Stallone, Spencer (analyst)	2020	2019
Stann, Brian M.	2003	2002
Stare, Lonny M.	1992	1989 1992-93-95
Starks, Marcus D. Staten, Darius D.	1996 2014	2011-12-13
	1965	1962-63-64
Staubach, Roger T.	1905	1902-03-04
Staubitz, Alfred J.	1943	1949-50-51
Steele, William O.	1971	1949-50-51
Steelman, William J. Steen, Kenneth	1941	1939-40
Stefanon, Gregory E.	1987	1985-86
Steffanides, Edward F. Jr	1987	1985-86
Stein, Eric J.	2012	2011
Stengel, Kurt J.	2012	2019-20
Stephan, Bradley A.	1974	1970-71
Stephens, Mark D.	1979	1977-78
Stephens, Jordan T.	2010	2009
Stephenson, Andrew J. (mgr.)	2010	2009-10
otophonson, Andrew 3. (mgr.)	2011	2007-10

Sterlitz, Stephen J.	1992	1991
Stevens, Mark (CC)	1985	1982-83-84
Stewart, James H.	1963	1961-62
Stewart, Matthew T.	2019	2018
Stewart, William C (mgr.)	2005	2001-02-04
Stolz, Francis R.	1925	1922-24
Stone, Thomas A.	2014	2012-13
Storz, Erwin F.	1963	1961-62
Stowers, David B.	1994	1992-93
Strahley, Charles G.	1948	1947
Stramanak, Brad S.	1994	1990-91-93
Strassburger, Ralph B.	1905	1901-02-03-04
Straw, Nicholas F.	2023	2020
Stremic, Anthony W.	1958	1955-56-57
Strobach, Walter F.	1961	1960
Strother, Edmund W.	1908	1907
Stuart, David H.	1909	1908
Studer, Gordon P.	1945	1942
Studt, William J.	1967	1964
Stufflebeem, John D.	1975	1972-73-74
Stukel, Michael A.	2012	2010-11
Sturdivant, Collin T.	2013	2011-12
Sturges, John B. III	1978	1974-75-76-77
Stuvek, Fred L.	1974	1971-72-73
Sudderth, Gregory A.	2009	2005-07
Sullivan, Grayson H.	2019	2016-17-18
Sullivan, Joseph J.	1946	1942-43-44
Sullivan, Kevin J. (CC)	1977	1974-75-76
Summa, Gregory J.	1998	1995
Sumrall, David S.	2012	2010-11
Sunderland, Robert L.	1988	1986-87
Sundheim, George M.	1949	1945
Sundry, Arthur P.	1951	1949-50
Suszan, Christian I. (mgr.)	2009	2007
Sutton, Robert	1964	1961-62-63
Svendsen, Edward C.	1941	1940
Swain, Christopher M.	2016	2012-13-14-15
Swain, Myles D.	2017	2016
Swan, Bryan F.	1930	1928-29
Swanson, Alasdair E.	1958	1957
Swantner, Scott M.	2001	1999-00
Swecker, Claude E. Jr	1949	1948
Sweeney, Michael	1990	1987
Sweeney, Michael P.	2011	2010
Symington, Powers	1892	1891
Szabo, Steven F.	1965	1964
-		

\star T \star

Name	Class Yr.	Lettered
Tamburello, Ben A.	2016	2014
Tagliente, Joseph P.	1948	1947
Takasaki, Justin K.	2003	2000
Talbert, Sean M.	2003	2002
Talbert-Loving, Austin M.	2021	2018-19-20
Tamburello, Ben A.	2016	2014-15
Tamulevich, Carl J.	1968	1965
Tanuvasa, Michael A.P.	2021	2018
Tardy, Walter B.	1898	1895-96-97
Tarquinio, Thomas M.	1983	1980-81-82
Tata, Robert M.	1979	1976-77-78
Tate, David J.	1967	1966
Tate, Joshua L.	2015	2012
Tate, Matthew A.	1994	1991-92-93
Tate, Russell J.	1998	1996-97





ALL-TIME LETTER WINNERS

-		
Tatom, William C.	1950	1946
Tattersall, Andrew F.	2007	2005-06
Taussig, Joseph K.	1899	1897-98
Taylor, Akili A.	2019	2018
		2019
Taylor, Daniel H.	2022	
Taylor, Edmund B. (C)	1925	1923-24
Taylor, James M.	1967	1965-66
Taylor, Joe	2009	2008
Taylor, Joey	2009	2008
Taylor, John G.	1980	1978-79
Taylor, Michael W.	1986	1984-85
Taylor, N. Robert	1968	1965-66-67
Taylor, W. Allen	1928	1925-27
Taylor, Wendell S.	1923	1921-22
Tazza, Steven A.	1990	1988-89
Teague, Jon F.	2012	2008-09-10-11
Teall, Robert R.	1964	1962-63
Teff, Derek M.	1994	1993
Teich, Alexander G. (CC)	2012	2009-10-11
		1958-59
Tenbrook, James J.	1960	
Tenuta, Eugene J.	2007	2006
Tepper, Brad E.	2003	2001-02
Terrell, Marlon D.	2002	1999-00-01
Terry, Darius	2010	2007-08
Testa, Ronald F.	1963	1960-61-62
Tetreault, Paul J.	1952	1949-50-51
Teufel, Robert S.	1981	
		1980
Texeira, Bryce V.	2022	2020
Textor, George P.	1956	1953-54
Thiel, T.J,	2009	2008
Thomas, Andrew J.	1995	1994
Thomas, Demetrice D. (mgr.)	2020	2018-19
Thomas, George J. Jr	1957	1953
		2001-02
Thomas, Lenter V.	2003	
Thomas, Marcus T.	2014	2010-11-12-13
Thomas, Micah D.	2018	2015-16-17
Thomas, Newell E.	1937	1935-36
Thomas, William E.	1960	1958-59
Thomasson, Daiguan R.	2017	2015-16
Thompson, Alan L. (SC)	2002	2001
Thompson, Andrew L (CC)		1992-93-94-95
Thompson, Andrew J. (CC)	1996	
Thompson, Forest C.	1932	1930-31
Thompson, Hunter C.	2000	1999
Thompson, Jerry R.	2018	2017
Thompson, Reginald	1977	1976
Thompson Thomas W Ir	1979	1977-78
Thompson, Thomas W. Jr Thompson, Troy M. II	2017	2016
Thornton Charles II		
Thornton, Charles H.	1980	1977-78-79
Thorpe, Mark S.	1976	1973-74-75
Thrasher, Gregory	2008	2005-07
Tidwell, Tyler S.	2007	2004-05-06
Tiede, Herbert R.	1953	1951-52
Tillman, Jamir C.	2017	2013-14-15-16
Timmons, John W.	1900	1898
Todd, Shane R.	2004	2001-02-03
Tolbert, Kevin C.	1981	1978-79-80
Tolentino, David A.	2020	2017-18-19
Tomlinson, Donald H. (mgr)	1974	1973
Tomlinson, Jason T.	2007	2003-04-05-06
Torgerson, Theodore A.	1931	1930
Toth, Joseph C.	1931	1929
Townsend, Ian (mgr)	2007	2006
Traa, James F.	1988	1986-87
Tracy, Osgood V. (mgr)	1924	1923
Tracy, Peter H.	1984	1981
Tranchini, Joseph	1960	1957-58-59
Trass, Kenneth R.	1977	1974-75-76
rrass, romourra.	1711	1717-13-10

Trass, Reginald E.	1980	1977-78-79
Treadwell, Lawrence P. Jr	1951	1949-50
Trench, Martin E.	1893	1890-91-92
Trimble, Bex A. Jr	1940	1938-39
Triplett, Jefferson L.	1992	1989-90-91
Troiani, Marc L.	1977	1974
Troxell, Anthony W. (mgr)	1991	1990
Truslow, Alfred R. Jr	1927	1924
Tschirgi, Harvey C.	1932	1930-31
Tuani, Jabaree W. (CC)	2012	2008-09-10-11
Tucker, Benjamin W. Jr	1970	1969
Tuider, William W. Jr.	2017	2013-14
Tuimavave, Michael I.	2014	2011
Tuitele, Tamatane J.	2023	2019-20
Tupuola, Malu J. Jr	1976	1973-75
Turner, Brandon S.	2013	2010-11-12
Turner, Julian R.	2017	2014-16
Turner, Kyle H., III	1999	1998
Turner, Stansfield	1947	1944-45
Tuttle, James V.	1987	1985-86
Tuttle, Magruder H. (C)	1932	1930-31

$\star \sqcup \star$

Name	Class Yr.	Lettered
Ulrich, Bill	1964	1961
Underwood, Gordon W.	1932	1930-31
Uzoma, Nnamdi O.	2017	2016
Uzoma, Obinna C.	2015	2012-13-14



Name	Class Yr.	Lettered
Valentine, James E.	1959	1957
Van Halanger, Matthew	2014	2013
Van Loan, Lawrence R.	1974	1971-72-73
Van Matre, Jason B. (CC)	1994	1990-91-92-93
Van Nort, Peter S.	1959	1958
Vanak, Jeffrey T.	2005	2002-03-04
Vanderhorst, Thomas J. Jr.	1999	1996-97
VanDine, Robert W.	1973	1970-71
VanHorn, Kent R.	1987	1985-86
VanHulzen, Chad O.	1987	1984-85-86
VanSummern, Robert W.	1950	1946
Vaughan, Robert L.	1914	1912-13
Vela, Ramiro R. II	2010	2007-08-09
Venezia, Christopher A.	1989	1988
Venuto, Daniel M.	2002	2000-2001
Vereen, John S.	2000	1997-98-99
Verhovsek, Eber L.	1987	1986
Vernon, Walter N.	1901	1898-00
Veteto, Gregory M.	2008	2006-07
Vickers, Graham R.	2014	2011-12-13
Viger, David N. III	1998	1995-96-97
Villalobos, Anthony	2019	2016-17-18
Vine, Victor J.	1952	1949-50-51
Virtue, Patrick M.	1973	1970-71-72
Visted, Frank A.	1961	1959-60
Vitelli, Joseph M.	1989	1988
Vitollo, David J., (Manager)	2005	2004
Vitucci, Vito L.	1943	1940-41
Vizzier, Joseph M.	1972	1969
Vogel, Raymond W. Jr	1936	1934
Voith, Charles P.	1973	1970-71-72

Von Bargen, Michael	2009	2008
Von Sydow, Vernon H.	1963	1960-61-62
Von Heimburg, Ernest H. (C)	1919	1915-16-17
Voss, Carl C.	1992	1989-91
Voss, Kevin P.	1989	1986-87-88

* W *

Name	Class Yr.	Lettered
Wade, Charles T.	1900	1897-98-99
Wade, Christopher M.	2004	2003
Wade, Jalen A.	2017	2016
Wade, Parker W.	2018	2015-16-17
Wagner, Carl F.	1983	1981-82
Wagner, Walter R.	1950	1948-49
Wagoner, Michael W.	2002	2000-01
Wahle, Michael J.	1999	1997
Wakeham, Dean R.	1995	1994
Wakeman, Ray H.	1912	1911
Waldrop, Michael A. (mgr.)	2020	2018-19
Walker, Aprell H.	2005	2004
Walker, David W.	1979	1977-78
Walker, Donald S.	1924	1922-23
Walker, Joshua T.	2018	2015-16-17
Walker, Lyle D.	1999	1998
Walker, Mark A.	2023	2019-20
Walker, Treveon D.	2019	2016-17-18
Walkup, Benjamin F.	1934	1932-33
Walla, David L.	1972	1969
Wallace, Alfred B.	1939	1937-38
Wallace, Eric K.	1985	1982-83-84
Wallace, Vernon L.	1988	1986
Wallington, J. Travis (CC)	1983	1981-82
Walsh, David E., Jr.	2003	2001-02
Walsh, Michael	2009	2007-09
Walter, Joseph F. (video)	2004	2003
Walter, Robert E.	1971	1969
Walton, Albion W. Jr	1946	1943
Wang, Victory (video)	2022	2020
Wanggaard, Lars Jr	1942	1940-41
Ward, Clarence O. (C)	1917	1914-15-16
Ward, Henry H.	1893	1890
Warfle, Dayton F. Jr	1975	1973
Warren, Chance M.	2022	2019-20
Warren, Henry L.	1927	1926
Warren, J'arius	2022	2019-20
Warren, Jonathan R.	1948	1946
Warrick, Matthew V.	2013	2010-11-12
Washington, Mario F.	2011	2008-09
Washington, Ojala S.	2008	2005-06-07
Watkins, Tamara (video)	2020	2019
Watters, Harold.	1921	1920
Waugh, Ronald D.	1948	1946
Waybright, John J.	1934	1931
Weaver, David A.	1902	1899-00-01
Weaver, Daniel H.	1972	1969
Weaver, John C.	1955	1952-53-54
Weaver, John C. II	1987	1986
Webb, Joshua	2019	2017-18
Webster, Charles	1894	1891
Webster, Hugh L.	1955	1952-53-54
Weedo, Aaron	2005	2002
Weems, Phillip V.H.	1912	1910-11
Weidenhammer, William H.	1984	1982-83
Weiler, Christopher J.	1985	1981-82-83-84







ALL-TIME LETTER WINNERS

Weir, William D.	1949	1947-48
Weisman, Gregory J. (mgr)	1989	1988
Weissenfels, Robert D. (CC)	1990	1987-88-89
Welch, Leo F.	1906	1905
Welch, Richard M.	1981	1978-79-80
Wellborn, Raymond B.	1959	1957-58
Wellings, Joseph H.	1925	1924
Wellington, Jonathan D.	1996	1992-93
Wellons, Alfred G. Jr	1948	1946
Wells, Chester	1893	1892
Wells, Wesley C.	1973	1970
Welsh, George T.	1956	1953-54-55
Welsh, John T.	1948	1945-46
Wendolowski, Daniel J.	2006	2005
Werner, Sherwood H.	1942	1939-40-41
Wesley, Lionel P.	2005	2002-03-04
West, Adam R.	2017	2014-15-16
West, Donyale P.	2004	2001
West, Mitchell J.	2022	2018-19-20
West, Radford C. (mgr)	1937	1936
Westhofen, Charles L.	1930	1928-29
Westphall, Frederick A.	1919	1915
Wetzel, Jonathan L.	2011	2010
Wetzel, Keegan	2013	2011-12
Wev, Johnathan K.	2013	2010-11
Whelan, John N.	1918	1916
	1918	1916
Whelchel, David L.		
Whelchel, John E.	1920 1971	1916-17
Wheldon, Richard G.		1969
Whisner, Andrw S. (mgr)	2016	2014-15
White, John C.	2011	2010
White, Owen B.	2020	2017-18-19
White, Raymond M	1998	1997
White, Seth L.	2018	2017
White, Shawn D. Jr.	2017	2013-14-15-16
White, Shelley C. III	2016	2013-14-15
White, Shun T.	2009	2006-07-08
White, Theodore H. (mgr)	1932	1931
Whitehead, Ulmont I. Jr	1940	1937-38-39
Whiteside, Geoffrey L.	2015	2012-13-14
Whiting, Ken	1905	1901-02-03-04
Whitlock, Guy	1901	1900
Whitmire, Donald B.	1947	1943-44
Whitmire, Wilson R.	1957	1954-55-56
Wickhorst, Frank H. (C)	1927	1924-25-26
Wiedl, Michael W.	2001	1998-00
Wiedorn, Paul H.	1922	1921
Wiggins, Marcus L.	2021	2018-19-20
Wilcox, John W. Jr	1905	1903
Wilcox, Robert L.	1944	1941-42
Wilcox, William M.	1934	1933
Wilkes, R.J.	1971	1968
Wilkin, Bradley M. (mgr.)	2012	2010
Wilkins, Michael A.	1999	1998
Willard, Robert F.	1973	1970-71-72
Williams, Arion K.	2002	1998-99
Williams, Bradley J. (video)	2016	2015
Williams, Brian D.	2001	1999-00
Williams, Clynton J.	2021	2018-19-20
Williams, Craig B.	1983	1982
Williams, Deondrae C.	2022	2019-20
Williams, George S.	1987	1986
Williams, Hillary	1897	1895-96
Williams, Jerrey L.	1994	1993
Williams, Khaylan D.	2019	2016-17-18
Williams, Manoleto Z.	1996	1992-94
Williams, Matthew P.	1999	1998
vvimanis, mauriew i .	1/77	1770

		ALL II
Williams, Matthew T.	2006	2003-04-05
Williams, Ralph P. (CC)	1949	1945-46-47-48
Williams, Reginal L.	1995	1992
Williams, Ryan L.	2015	20121-12-13-14
Williams, Russell C.	1931	1930
Williams, Richard C. Jr	1932	1930
Williams, Ryan L.	2015	2011
Williams, Sean A. (cc)	2019	2015-16-17-18
Williams, Scott E. (trainer)	2001	2000
Williams, Thomas P.	1966	1964
Williams, Travis R.	2000	1997-98-99
Williams, Zachary G.	1996	1994
Williamson, Delbert F.	1927	1926
Williamson, Kelly H. Jr. (mgr.)	2019	2017-18
Williamson, Ricky L.	1985	1982-83
Willis, Carl J.	1975	1974
Willis, Russell L. Jr	1969	1967-68
Willkie, Edward E.	1921	1920
Wills, James W. Jr	1950	1947
Wilner, Jack D.	1953	1950-52
Wilsie, Fay E.	1937	1935-36
Wilson, Brian	2000	1996 2013-14-15
Wilson, David T. III Wilson, Gerald J.	2016 1998	1996-97
Wilson, Nick P.	2005	2003
Wilson, Paul E.	1968	1967
Wilson, Robert J.	1979	1977-78
Wilson, Samuel E. III	1969	1967
Wilson, Thomas R.	1929	1927-28
Wilson, William B.	1951	1948-49-50
Wiltsie, Ronald J.	1957	1956
Wimsatt, Bradley J. (CC)	2001	1997-98-99-00
Wimsatt, Matthew M.	2008	2006-07
Winchester, Ronald D.	2001	1999-00
Winkjer, Guy	1923	1922
Winn, Garrett E.	2021	2019
Winslow, Wallace E.	1971	1969-70
Winston, Paul R. (mgr.)	2014	2012-13
Wirginis, Theodore C.	1981	1980
Wise, J.T. (recruiting)	2020	2019
Wittenberg, Robert R. (C)	1966	1963-64-65
Witter, Ward W.	1940	1938-39
Witzmann, John H.	1958	1957
Woerner, Paul L.	1929 1999	1927
Wolf, Jason D. (CC)		1997-98
Wolf, Joshua P. Wolfe, David C.	2002 1940	2000 1938-39
Womack, Samuel D.	2014	2013
Wong, Danny	1967	1964-65-66
Wood, Andrew S.	2019	2015-16-17-18
Wood, Andrew 5. Wood, Emmett W.	1940	1937-38-39
Wood, James A.	1956	1955
Wood, Robert W.	1928	1927
Woodhouse, Mark T.	1983	1981-82
Woodruff, Wilbur J.	1921	1919
Woods, Glen S.	2010	2009
Woods, Robert E.	1944	1941
Woods, Thomas II (mgr)	1948	1947
Woodworth, Edwin B.	1906	1905
Woolley, James R.	1975	1973-74
Wooley, Lauren M. (mgr)	2004	2003
Woolwine, Emmons H. (mgr)	1951	1950
Woomer, Stuart M. (video)	2018	2017
Wooten, Tyris Jr.	2018	2016-17
Worden, William H.	1939	1938
Worth, Joseph M.	2015	2014
Worth, William T. Jr.	2017	2015-16

Worthington, Raymond B.	1989	1987-88
Wortman, Ward K. (C)	1900	1897-98-99
Wright, Carroll Q.	1911	1910
Wright, David A.	2007	2006
Wright, David J.	2012	2009-10-11
Wright, Isaac V.	2018	2017
Wright, Jason A.	2011	2010
Wright, Kendel A.	2020	2017-18-19
Wright, Percy T.	1909	1906-07-08

* Y *

Name	Class Yr.	Lettered
Yancey, William M.	1992	1989-90-91
Yaramus, Aleksandar	2020	2019
Yaramus, Nikola	2020	2019
Yarborough, William S.	2011	2008-09-10
Yeager, J. Michael	1976	1973-74-75
Yeh, Phillip M.	2001	1999-00
Yelder, Christopher E.	1982	1981
Yenior, David (mgr.)	2012	2010-11
Yokitis, Michael J.	2006	2003-04-05
Yopp, Stacey W.	1994	1991-92-93
Young, Jordan	2008	2007
Young, Steven G.	1984	1982-83
Yuvienco, Michawn A.	2003	2002



Name	Class Yr.	Lettered
Zabriskie, David Jr	1936	1933-34-35
Zakar, James P.	2003	2001-02
Zaleski, Ronald A.	1985	1983-84
Zastrow, Robert R.	1952	1949-50-51
Zechella, Alexander P.	1943	1941
Zellem, Scott A.	1991	1990
Zelov, Randolph D.	1948	1946
Zembrzuski, Richard S.	1959	1957-58
Zenyuh, John V.	1961	1960
Zetts, Andrew J.	2003	2000-01-02
Zimmerman, Scott B.	1997	1995-96
Zimmermann, David W.	1992	1991
Zingler, Charles A.	1980	1978-79
Zingler, Gregory R.	2010	2009
Zoeller, Robert J.	1943	1940-41
Zuber, Adolph	1925	1922-24
Zuluaga, Javier (CC)	1994	1990-91-92-93
Zuzek, Jacob A. J.	2015	2012-13-14
Zwieg, Jake	1995	1994

(C)-Captain; (CC)-Co-Captain; (QC)-Quad-Captain

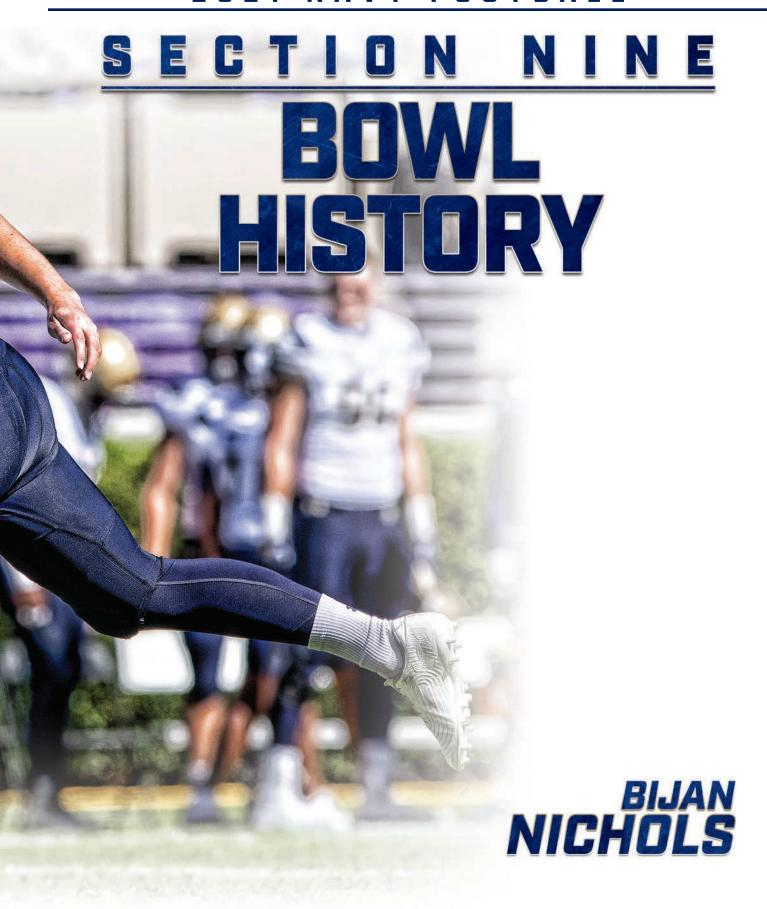
The Naval Academy Sports Information Department thanks James Lavender and William Yancey, both members of the Class of 1992, for their research efforts in compiling this list.











*

BOWL RECAPS

1924 ROSE BOWL

Navy 14, Washington 14

January 1, 1924 • Rose Bowl Stadium

PASADENA, Calif. – The Midshipmen had completed a 5-1-2 season when they were invited to meet Washington in the 1924 Rose Bowl. After a scoreless first period in which the Huskies held Navy on the one-yard line, the Mids scored early in the second quarter when Pete McKee surprised Washington with a 30-yard pass to Carl Cullen. The Huskies tied the game moments later on a 22-yard run. McKee and Cullen hooked up once again, this time on a seven-yard scoring strike to give Navy a 14-7 lead. Washington closed out the scoring following a fumble recovery on the Midshipmen 10-yard line.

QUARTER-BY-QUARTER	1	2	3	4	Final
Navy	0	14	0	0	14
Washington	0	7	0	7	14

SCORING SUMMARY

Navy – Cullen 30-yard pass from McKee (McKee kick)

UW – Wilson 14-yard run (Sherman kick)

Navy - Cullen 7-yard pass from McKee (McKee kick)

UW - Bryan 12-yard pass from Abel (Sherman kick)

Navy	TEAM STATISTICS	Washington
15	First Downs	9
362	Total Offense	202
187	Yards Rushing	137
175	Yards Passing	65
16-20	Passing	3-8
2	Passes Had Int.	2
5-33.8	Punts-Avg.	9-33
0-0	Fumbles-Lost	0-0
2-10	Penalties	4-20

INDIVIDUAL LEADERS

Unavailable.

1955 SUGAR BOWL

Navy 21, Mississippi O

January 1, 1955 • Tulane Stadium

NEW ORLEANS, La. – Quarterback George Welsh led the "Team Named Desire" to a 21-0 triumph over Southeastern Conference champion Mississippi. "He (Welsh) was a genius at calling plays today," said Navy coach Eddie Erdelatz. Fullback Joe Gattuso Sr. was given the Warren Miller Trophy as the game's most valuable player after rushing for 111 yards on 16 carries and scoring two touchdowns. Halfback Jack Weaver had 106 yards rushing and scored the Mids' other touchdown on a pass from Welsh. Welsh, in addition to running the option perfectly, completed 8-of-14 passes for 76 yards.

QUARTER-BY-QUARTER	1	2	3	4	Final
Navy	7	0	14	0	21
Mississippi	0	0	0	0	0

SCORING SUMMARY

Navy – Gattuso 3-yard run (Weaver kick)

Navy – Weaver 16-yard pass from Welsh (Weaver kick)

Navy – Gattuso 1-yard run (Weaver kick)

Navy	TEAM STATISTICS	Mississippi
20	First Downs	5
442	Total Offense	121
55-295	Rushes-Yardage	33-78
147	Yards Passing	43
12-28-4	Passing	5-18-0
4	Passes Had Int.	0
4-33.7	Punts-Avg.	9-36.1
1-0	Fumbles-Lost	2-1
1-15	Penalties	6-15

INDIVIDUAL LEADERS

Rushing: Navy – Gattuso 16-111, Weaver 16-106, Garrow 6-18, Guest 3-16, Monto 2-14, Malynn 1-9, Hepworth 2-6, Monahan 1-6, Echard 3-5, Gober 3-3, Welsh 2-1. Mississippi – Cothren 7-24, J. Patton 5-21, Murihead 7-17, Day 2-8, McCool 4-8, Blair 2-6, Kinard 2-2, H. Patton 2-1, Blajack 2-(-9).

Passing: Navy – Welsh 8-14-0, 76 yards, 1 TD; Echard 3-10-2, 40 yards; Korzep 1-3-2, 31 yards; Weaver 0-1-0, 0 yards. Mississippi – H. Patton 3-6-0, 27 yards; Day 2-9-0, 16 yards, Blajack 0-3-0, 0 yards.

Receiving: Navy – Weaver 3-39, Malynn 1-31, Beagle 3-19, Smith 2-18, Gober 1-18, Hepworth 1-18, Barker 1-4. Mississippi – J. Patton 1-19, Muirhead 2-16, Fisher 1-11, Kinard 1-7.

1958 COTTON BOWL

Navy 20, Rice 7

January 1, 1958 • Cotton Bowl

DALLAS, Texas – "Gentlemen, this was the best ball club I have ever had the privilege of coaching," intoned coach Eddie Erdelatz in the Navy locker room following the Mids' 20-7 Cotton Bowl win over Rice. The expected duel between the two quarterbacks, Navy's Tom Forrestal and Rice's King Hill, never materialized. Tony Stremic and Bob Reifsnyder paced the Navy defense early on. The Mids scored in each of the first two periods (Joe Tranchini on a one-yard keeper and Harry Hurst on a 13-yard run). Halfback and team captain Ned Oldham scored on a 19-yard run and had a pair of conversions.

QUARTER-BY-QUARTER	1	2	3	4	Final
Navy	6	7	7	0	20
Rice	0	0	7	0	7

SCORING SUMMARY

Navy - Tranchini 1-yard run (kick failed)

Navy – Hurst 13-yard run (Oldham kick)

Navy - Oldham 19-yard run (Oldham kick)

Rice - Williams 8-yard pass from Ryan (Hill kick)





BOWL RECAPS

Navy	TEAM STATISTICS	Rice
21	First Downs	14
375	Total Offense	301
50-222	Rushes-Yardage	39-137
153	Yards Passing	164
13-27-1	Passing	14-27-1
1	Passes Had Int.	1
3-36.6	Punts-Avg.	5-42.0
5-3	Fumbles-Lost	5-5
9-65	Penalties	7-53

INDIVIDUAL LEADERS

Rushing: Navy — Oldham 8-50, Hurst 10-50, Wellborn 14-38, Brandquist 5-36, Forrestal 7-34, Swanson 2-9, Tranchini 2-5, Brence 2-0. Rice — Ryan 17-69, Speer 4-16, Hill 5-14, Dueitt 4-13, Kelley 4-12, B. Williams 1-8, Chilton 2-7, K. Williams 2-(-2). Passing: Navy — Forrestal 13-24-1, 153 yards; Tranchini 0-3-0. Rice — Ryan 13-22-1, 151 yards, 1 TD; Hill 1-5-0, 13 yards.

Receiving: Navy – Ruth 5-62, Wellborn 2-20, Jokanovich 4-47, Oldham 2-24. Rice – Dial 7-80, Jones 3-30, Miller 1-16, Hill 1-15, K. Williams 2-13.

1961 ORANGE BOWL

Missouri 21, Navy 14

January 2, 1961 • Orange Bowl Stadium

MIAMI, Fla. – Missouri held 1960 Heisman Trophy winner Joe Bellino to four yards on eight carries and defeated the Midshipmen 21-14. The Midshipmen scored early when end Greg Mather intercepted a lateral and sprinted 98 yards for a score. But Missouri countered with an interception return for a touchdown. Bellino scored Navy's second touchdown of the day when he made a spectacular grab of a pass from Hal Spooner and did a somersault out of the end zone. Spooner completed 13-of-21 passes for 176 yards but was intercepted four times.

QUARTER-BY-QUARTER	1	2	3	4	Final
Navy	6	0	0	8	14
Missouri	7	7	0	7	21

SCORING SUMMARY

Navy – Mather 98-yard fumble return (kick failed)

MO – Beal 90-yard interception return (Tobin kick)

MO – D. Smith 4-yard run (Tobin kick)

MO – Taylor 1-yard run (Tobin kick)

Navy - Bellino 28-yard pass from Spooner (Luper pass from Spooner)

Navy 9	TEAM STATISTICS First Downs	Missouri 19
168	Total Offense	302
24-(-8)	Rushes-Yardage	66-296
176	Yards Passing	5
13-23-4	Passing	1-6-0
4	Passes Had Int.	0
7-35.4	Punts-Avg.	4-30.5
2-0	Fumbles-Lost	5-3
1-4	Penalties	1-15

INDIVIDUAL LEADERS

Rushing: Navy – Prichard 1-9, Meyer 2-6, Bellino 8-4, McKeown 3-1, Matalavage 1-(-1), Spooner 9-(-27). Missouri – West 21-108, Smith 16-93, Mehrer 5-41, Stevenson 7-37, Russell 5-12, Brossart 2-9, Beal 2-3, Taylor 7-3, La Rose 1-(-10).

Passing: Navy – Spooner 13-21-4, 176 yards, 1 TD; Dietz 0-2-0, 0 yards. Missouri – Taylor 1-6-0, 5 yards.

Receiving: Navy – Prichard 4-69, Bellino 3-37, Matalavage 2-33, Luper 1-17, Mather 1-15, Zenyuh 1-6, McKeown 1-(-1). Missouri – West 1-5.

1964 COTTON BOWL

Texas 28, Navy 6

January 1, 1964 • Cotton Bowl

DALLAS, Texas – Top-ranked Texas used three touchdowns in the first half to knock off Navy, 28-6, in the Cotton Bowl. The second-ranked Midshipmen had a stellar performance from Heisman Trophy-winning quarterback Roger Staubach, who set Cotton Bowl records for pass completions (21), pass attempts (31) and yards passing (228). Flanker Ed "Skip" Orr set a bowl record with his nine receptions.

QUARTER-BY-QUARTER	1	2	3	4	Final
Texas	7	14	7	0	28
Navy	0	0	0	6	6

SCORING SUMMARY

Texas – Harris 58-yard pass from Carlisle (Crosby kick)

Texas – Harris 63-yard pass from Carlisle (Crosby kick)

Texas – Carlisle 9-yard run (Crosby kick)

Texas – Philipp 2-yard run (Crosby kick)

Navy - Staubach 2-yard run (2-pt. conversion failed)

TEAM STATISTICS	Texas
First Downs	18
Total Offense	402
Rushes-Yardage	43-168
Yards Passing	234
Passing	8-21-1
Passes Had Int.	1
Punts-Avg.	3-43.3
Fumbles Lost	1
Penalties	8-72
	First Downs Total Offense Rushes-Yardage Yards Passing Passing Passes Had Int. Punts-Avg. Fumbles Lost

INDIVIDUAL LEADERS

Rushing: Navy – Donnelly 8-12, Ounsworth 1-8, Sai 5-8, Teall 1-3, Ulrich 1-1, Markoff 1-1, Staubach 12-(-47). Texas – Carlisle 11-54, Ford 9-39, Stockton 5-35, Philipp 6-23, Green 7-18, King 1-9, Harris 2-5, Kristymik 1-1, Dixon 1-(-16).

Passing: Navy – Staubach 21-31-1, 228 yards; Donnelly 1-1-0, (-1) yards; Abel 0-1-0, Orr 0-1-0. Texas – Carlisle 7-19-1, 213 yards, 2 TDs; Wade 1-2-0, 21 yards.

Receiving: Navy – Orr 9-112, Sjuggerud 4-52, Donnelly 3-16, Campbell 2-16, Henderson 1-13, Kellner 1-12, Sai 1-7, Staubach 1-(-1). Texas – Harris 3-157, Talbert 2-26, Lammoas 2-30, Sauer 1-21.





BOWL RECAPS

1978 HOLIDAY BOWL

Navy 23, BYU 16

December 22, 1978 • San Diego Stadium

SAN DIEGO, Calif. – Navy rallied from a 13-point deficit early in the second half to defeat Brigham Young 23-16 in the first Holiday Bowl. The catalyst in the Mids' comeback was split end Phil McConkey, with help from quarterback Bob Leszczynski and the defensive unit. Leszczynski got the Mids going in the third period on a 77-yard TD drive that featured a 16-yard reverse by McConkey, the game's MVP. Moments later, a McConkey reverse of 26 yards set up a 28-yard field goal from Bob Tata that narrowed the deficit to 16-13. With the defense holding the Cougars to just 24 yards over the final 24 minutes, Leszczynski fired down the sideline to McConkey, who raced to the end zone to complete a 65-yard play. Navy was ranked 17th in the country in the final UPI poll.

QUARTER-BY-QUARTER	1	2	3	4	Final
Navy	0	3	7	13	23
BYU	3	6	7	0	16

SCORING SUMMARY

BYU - Johnson 33-yard field goal

Navy – Tata 40-yard field goal

BYU - Chronister 10-yard pass from McMahon (kick failed)

BYU – McMahon 2-yard run (Johnson kick)

Navy – Tolbert 4-yard run (Tata kick)

Navy - Tata 28-yard field goal

Navy - McConkey 65-yard pass from Leszczynski (Tata kick)

Navy - Tata 27-yard field goal

Navy	TEAM STATISTICS	BYU
20	First Downs	16
352	Total Offense	255
58-235	Rushes-Yardage	33-74
138	Yards Passing	181
8-14	Passing	16-34
1	Passes Had Int.	2
3-38.7	Punts-Avg.	5-37.0
2-2	Fumbles-Lost	0-0
3-37	Penalties	12-91

INDIVIDUAL LEADERS

Rushing: Navy – Sherlock 19-62, Tolbert 14-50, Leszczynski 9-31, Callahan 14-29, McConkey 2-42. BYU – Wilson 7-10, Ring 4-3, Wingard 7-37, McMahon 12-17, Phillips 2-4, Whittingham 1-3.

Passing: Navy – Leszczynski 7-13-0, 123 yards, Callahan 1-1-0, 15 yards. **BYU** – Wilson 7-16-1, McMahon 9-18-1, 133 yards.

Receiving: Navy – McConkey 4-88, Callahan 2-24, Jones 1-13, Hendershot 1-15. BYU – Ring 5-21, Chronister 3-60, Davis, 2-38, Wingard 2-27, Phillips 2-17, Tingey 1-13, Brown 1-5.

 \star

1980 GARDEN STATE BOWL

Houston 35, Navy O

December 14, 1980 · Giants Stadium

EAST RUTHERFORD, N.J. – Mistakes allowed Houston to score two early touchdowns, as the Cougars defeated the Midshipmen 35-0 in the 1980 Garden State Bowl. The powerful Cougars rolled up 405 yards on the ground. Navy played without its season rushing leader, Eddie Meyers, who was injured in the first quarter.

QUARTER-BY-QUARTER	1	2	3	4	Final
Houston	14	14	7	0	35
Navy	0	0	0	0	0

SCORING SUMMARY

Houston – Clark 1-yard run (Shaffer kick)

Houston - Elston 1-yard run (Shaffer kick)

Houston - Barrett 14-yard run (kick failed)

Houston – Clark 26-yard run (Elston kick)

Houston – Clark 2-yard run (Shaffer kick)

Navy	TEAM STATISTICS	Houston
12	First Downs	24
201	Total Offense	450
35-136	Rushes-Yardage	78-405
65	Yards Passing	45
7-25-1	Passing	3-7-1
1	Passes Had Int.	1
6-29.7	Punts-Avg.	2-35.5
4-2	Fumbles-Lost	8-3
2-26	Penalties	4-39

INDIVIDUAL LEADERS

Rushing: Navy – Meyers 3-13, Tolbert 7-53, Sherlock 15-41, Tarquino 3-12, Flowers 1-9, Reitzel 4-7, Callahan 1-1, Dent 1-(-1). Houston – Clark 26-163, Polk 17-76, Barrett 9-61, Elston 12-45, Newhouse 4-17, Wilson 4-17, Wesley 3-13, Chinn 2-9, Herring 1-4.

Passing: Navy – Reitzel 5-12-0, 42 yards; Tarquinio 2-12-1, 23 yards; Sherlock 0-1-0, 0 yards. Houston – Elston 1-4-0, 28 yards; Chinn 2-3-1, 17 yards. Receiving: Navy – Papajohn 3-36, Dent 2-23, Gainer 1-6, Tolbert 1-0. Houston – Miller 1-28, Phea 1-11, Herring 1-6.

1981 LIBERTY BOWL

Ohio State 31, Navy 28

December 30, 1981 • Liberty Bowl Memorial Stadium

MEMPHIS, Tenn. – Navy twice rallied from significant deficits before eventually bowing to Ohio State 31-28 in the 23rd playing of the Liberty Bowl. The determined Midshipmen had a 97-yard scoring drive in the final 5:14 that pulled them to within three points. Navy trailed 10-0 at one time, but had pulled to 17-13 at halftime. The Mids went ahead in the third period when George Herlong blocked a punt and Ken Olson raced in from 10 yards out for a touchdown. Trailing 31-20 with only eight seconds left in the game, Navy scored when Marco Pagnanelli passed one yard to tight end Greg Papajohn, and the two teamed for the two-point conversion. Tailback Eddie Meyers was the game MVP for his 117-yard rushing effort, finishing ahead of Ohio State's Art Schlichter.





BOWL RECAPS

QUARTER-BY-QUARTER	1	2	3	4	Final
Ohio State	10	7	7	7	31
Navy	7	6	7	8	28

SCORING SUMMARY

OSU – Atha 35-yard field goal

OSU – Williams 50-yard pass from Schlichter (Atha kick)

Navy – Papajohn 1-yard pass from Pagnanelli (Fehr kick)

Navy – Fehr 41-yard field goal

OSU – J. Gayle 1-yard run (Atha kick)

Navy - Fehr 23-vard field goal

Navy - Olson 20-yard blocked punt return (Fehr kick)

OSU – J. Gayle 2-yard run (Atha kick)

OSU – Anderson 9-yard pass from Schlichter (Atha kick)

Navy - Papajohn 1-yard pass from Pagnanelli (Papajohn pass from Pagnanelli)

Navy	TEAM STATISTICS	Ohio State
19	First Downs	19
315	Total Offense	332
50-75	Rushes-Yardage	47-173
240	Yards Passing	159
15-29-1	Passing	11-26-1
1	Passes Had Int.	1
5-22.8	Punts-Avg.	6-32.6
3-2	Fumbles-Lost	2-1
2-20	Penalties	9-76

INDIVIDUAL LEADERS

Rushing: Navy - Meyers 30-117, Jackson 3-5, Yelder 1-2, Clouse 1-2, McCallum 1-0, Pagnanelli 13-(-26). Ohio State – Spencer 22-96, J. Gayle 15-88, Broadnax 4-11. Passing: Navy - Pagnanelli 14-27-1, 201, 2 TDs; Fehr 1-1-0, 39 yards; McCallum 0-1-0. Ohio State - Schlichter 11-26-1, 159 yards, 2 TDs.

Receiving: Navy – Yelder 2-37, Papajohn 4-41, Meyers 3-15, McCallum 2-45, Weller 2-50, Ciamella 1-39, Jackson 1-13. Ohio State – Williams 2-61, Frank 3-36, Anderson 5-57, Spencer 1-5.

1996 ALOHA BOWL

Navy 42, California 38

December 25, 1996 · Aloha Stadium

HONOLULU, Hawai'i - Ben Fay came off the bench in the fourth quarter to lead touchdown drives of 80 and 84 yards, as Navy rallied for a 42-38 victory over California

Cal jumped on top on the opening kickoff as Deltha O'Neal returned it 100 yards for a touchdown. Navy answered quickly on a three-play, 69-yard drive, capped off by a seven-yard touchdown run from Tim Cannada. After Cal went back on top, 14-7, Navy answered with two quick touchdowns of its own, as Chris McCoy scored from one yard out and Ross Scott scored from four yards out. Cal bounced right back to take a 28-21, but McCoy answered with a two-yard touchdown run to tie the game at 28 with 39 seconds remaining in the half. That was plenty of time for Cal, as it marched 61 yards in 29 seconds to take a 35-28 halftime lead.

Fay entered the game with 10:38 remaining and promptly drove the Mids 80 yards in 10 plays, as he scored from two yards out to pull the Mids to within three. The Navy defense got the ball back for Fay when junior tackle David Viger stripped Cal quarterback Pat Barnes of the ball and Jerome Dixon recovered it.

Fay made the game-winning drive look easy, marching the Mids 84 yards on six plays, the big play being a 52-yard pass to senior slotback Cory Schemm. Fay scored from 10 yards out to give the Mids a 42-38 victory.

QUARTER-BY-QUARTER	1	2	3	4	Final
Navy	7	21	0	14	42
California	13	22	3	0	38

SCORING SUMMARY

Cal – O'Neal 100-yard kickoff return (kick failed)

Navy – Cannada 7-yard run (Vanderhorst kick)

Cal - Shaw 6-yard pass from Barnes (Longwell kick)

Navy – McCoy 1-yard run (Vanderhorst kick)

Navy – Scott 4-yard run (Vanderhorst kick)

Cal - Bullard 8-yard pass from Barnes (Benjamin pass from Barnes)

Cal – O'Neal 31-yard run (Longwell kick)

Navy - McCoy 2-yard run (Vanderhorst kick)

Cal - Shaw 20-yard pass from Barnes (Longwell kick)

Cal – Longwell 41-yard field goal

Navy – Fay 3-yard run (Vanderhorst kick)

Navy - Fay 10-yard run (Vanderhorst kick)

Navy	TEAM STATISTICS	California
25	First Downs	24
646	Total Offense	434
50-251	Rushes-Yardage	38-121
395	Yards Passing	313
14-21	Passing	27-38
1	Passes Had Int.	0
2-43.0	Punts-Avg.	4-52.8
1-1	Fumbles-Lost	1-1
4-21	Penalties	5-40

INDIVIDUAL LEADERS

Rushing: Navy - Nelson 15-119, McCoy 19-61, Cannada 4-25, 1 TD, McGrew 3-13, Scott 3-13, 1 TD, Schemm 1-12, Fay 4-12, 2 TD, Plaskonos 1-(-2). California – O'Neal 22-78, 1 TD, Benjamin 1-32, Vera 2-10, Willis 5-2, Barnes 8-(-1).

Passing: Navy – McCoy 9-13-1, 277 yards, Fay 5-8-0, 118 yards. California – Barnes 27-38-0, 313 yards, 1 TD.

Receiving: Navy - Schemm 5-194, Plaskonos 2-58, Cannada 1-25, McGrew 1-36, Nelson 1-13, Scott 1-15, Butts 1-28, Bryant 1-10, Heaven 1-16. California – Gonzalez 9-69, Benjamin 8-95, Shaw 3-39, 2 TD, Douglas 2-56, O'Neal 2-16, Bullard 2-23, 1 TD: Nartev 1-15.

2003 EV1.NET HOUSTON BOWL

Texas Tech 38, Navy 14

December 30, 2003 • Reliant Stadium

HOUSTON, Texas - Texas Tech quarterback B.J. Symons threw for 497 yards and four touchdowns as Texas Tech defeated Navy 38-14 in front of 51,068 fans at Reliant Stadium in the EV1.net Houston Bowl.

The game started exactly like the Mids would have liked as Texas Tech missed a field goal on its opening drive, after advancing the ball to the Navy six-yard line, and then the Mids marched 78 yards on 15 plays on its initial drive, chewing up the clock as they went. The first quarter ended scoreless with Craig Candeto being ruled down at the one-yard line on his third down option keeper.









BOWL RECAPS

Navy head coach Paul Johnson decided to go for it on fourth down and Candeto was stopped short once again and when he tried to reach for the goal line the ball popped out of his hands and Texas Tech's Keyunta Dawson picked it up and returned the fumble to the Tech 34. Replays showed Candeto was clearly down when he fumbled.

The Navy defense held again as Tech quickly moved down to the Navy seven-yard line, but Josh Smith picked off Symons' pass on third down and returned it 36 yards to the Navy 38.

The Mids couldn't move the ball on its second possession and after a failed fake punt, Texas Tech moved 47 yards on five plays to take a 7-0 lead on a four-yard touchdown pass from Symons to Mickey Peters.

The Navy offense moved the ball right back down the field on its next possession, but on third-and-four fullback Kyle Eckel was stopped for no gain and then Eric Rolfs missed his first field goal attempt in nine tries as his 37-yard attempt went wide left.

Tech took advantage of the missed field goal as Symons hit Nehemiah Glover with a 17-yard touchdown to make it 14-0 Tech at the half.

The Mids refused to give up as Candeto directed an 11-play, 79-yard drive to start the second half, capped off by his own two-yard touchdown run on fourth and goal to make it 14-7.

Tech answered Navy's touchdown drive with one of its own as the Red Raiders marched 67 yards on nine plays with Taurean Henderson scoring from four yards out to make it 21-7.

QUARTER-BY-QUARTER	1	2	3	4	Final
Navy	0	0	7	0	14
Texas Tech	0	14	10	14	38

SCORING SUMMARY

Texas Tech - Peters 4-yard pass from Symons (Toogood kick)

Texas Tech – Glover 17-yard pass from Symons (Toogood kick)

Navy - Candeto 2-yard run (Rolfs kick)

Texas Tech – Henderson 4-yard run (Toogood kick)

Texas Tech - Toogood 21-yard field goal (Toogood kick)

Navy - Candeto 1-yard run (Rolfs kick)

Texas Tech – Hicks 13-yard pass from Symons (Toogood kick)

Texas Tech – Peters 4-yard pass from Symons (Toogood kick)

TEAM STATISTICS	Texas Tech
First Downs	30
Total Offense	561
Rushes-Yardage	20-64
Yards Passing	497
Passing	41-53
Passes Had Int.	1
Punts-Avg.	0-0.0
Fumbles-Lost	1-0
Penalties	11-127
	First Downs Total Offense Rushes-Yardage Yards Passing Passing Passes Had Int. Punts-Avg. Fumbles-Lost

INDIVIDUAL LEADERS

Rushing: Navy – Candeto 23-90, 2 TD, Eckel 14-71, Roberts 7-54, Lane 4-44, Brimage 2-13, Divis 1-9, Michalowicz 1-8, Polanco 2-1. Texas Tech – Henderson 11-43, 1 TD, Glover 1-9, Mack 1-5, Welker 1-4, Symons 5-3, Bongo-Wanga 1-0.

Passing: Navy – Candeto 2-9-0, 33 yards, Poloanco 3-1-0, 7 yards, Lane 0-1-0, 0 yards. Texas Tech – Symons 41-53-1, 497 yards, 4 TD.

Receiving: Navy – Jenkins 2-33, Wesley 1-7. Texas Tech – Glover 9-116, 1 TD, Henderson 9-83, Peters 8-80, 2 TD, Welker 7-107, Francis 6-90, Hicks 1-13, 1 TD, Fuller 1-8.

 \star

2004 EMERALD BOWL

Navy 34, New Mexico 19

December 30, 2004 • SBC Park

SAN FRANCISCO, **Calif.** – Aaron Polanco accounted for four touchdowns and 237 yards of total offense as Navy defeated New Mexico 34-19 in the 2004 Emerald Bowl. The victory gave the Midshipmen a school-record tying 10 wins for the season and marked just the fifth bowl victory in school history.

After the Lobos took a 7-0 lead on the first possesion of the game, the Mids answered with a touchdown drive of their own, moving 80 yards on just seven plays. Polanco scored from 14 yards out to tie the game at seven.

The game turned on the ensuing possession when safety Vaughn Kelley hit New Mexico's DonTrell Moore just as he was catching a pitch. The hit caused a fumble that was recovered by Lane Jackson and knocked Moore out of the game.

Navy quickly took advantage of the turnover, as Polanco scored from one yard out five plays later to give Navy a 14-7 lead. The touchdown was set up by a third-and-eight pass from slot back Frank Divis to Polanco for 17 yards

Josh Smith stopped New Mexico's next drive with an interception and the Mids made the Lobos pay dearly, as Polanco hit wide receiver Corey Dryden on the second play from scrimmage with a 61-yard touchdown pass to make the score 21-7.

After the two teams punted on their initial possessions of the third quarter, Polanco ran for his third touchdown of the day, this one from 27 yards out, to make the score 31-19

New Mexico, however, marched right back down the field. The Lobos had the ball first-and-goal at the Navy six, but on fourth-and-goal from the one Lobo running back D.D. Cox was stopped short of the goal line by Kelley and Bobby McClarin.

The Navy offense would take over the game from there, mounting an epic 26-play, 94-yard, 14:26 drive that was capped off by a Geoff Blumenfeld 22-yard field goal to make the score 34-19. The 26 plays and 14:26 time of possession were both NCAA records for a single drive.

QUARTER-BY-QUARTER	1	2	3	4	Final
New Mexico	7	12	0	0	19
Navy	14	10	7	3	34

SCORING SUMMARY

New Mexico – Hall 17-yard pass from McKamey (Zunker kick)

Navy – Polanco 14-yard run (Blumenfeld kick)

Navy – Polanco 1-yard run (Blumenfeld kick)

Navy – Dryden 61-yard pass from Polanco (Blumenfeld kick)

New Mexico – Ferguson 4-yard run (kick failed)

Navy – Blumenfeld 27-yard field goal

New Mexico – McKamey 3-yard run (pass failed)

Navy – Polanco 27-yard run (Blumenfeld kick)

Navy – Blumenfeld 22-yard field goal

New Mexico	TEAM STATISTICS	Navy
23	First Downs	22
419	Total Offense	393
42-212	Rushes-Yardage	58-269
207	Yards Passing	124
15-24	Passing	5-8
2	Passes Had Int.	0
1-27.0	Punts-Avg.	2-39.0
1-1	Fumbles-Lost	1-0
9-85	Penalties	6-53





BOWL RECAPS

INDIVIDUAL LEADERS

RUSHING: Navy – Polanco 26-136, 3 TD's, Eckel 24-85, Tomlinson 1-31, Divis 4-15, Roberts 2-3, Team 1-(-)1. **New Mexico** – McKamey 19-138, 1 TD, Cox 11-32, Ferguson 4-19, 1 TD, Brody 3-15, Moore 5-8.

PASSING: Navy – Polanco 3-6-0, 101 yards, 1 TD, Divis 2-2-0. 23 yards. New Mexico – McKamey 15-24-2, 207 yards, 1 TD.

RECEIVING: Navy – Polanco 2-23, Dryden 1-61, 1 TD, Roberts 1-35, Nelson 1-5. New Mexico – Baskett 5-115, Moore 3-21, Hall 2-23, 1 TD, Augustyniak 2-18, Brown 1-11, Ferguson 1-11, Ramirez 1-8.

2005 POINSETTIA BOWL

Navy 51, Colorado State 30

December 22, 2005 • Qualcomm Stadium

SAN DIEGO, Calif. – Sophomore slot back Reggie Campbell tied an NCAA bowl game record with five touchdowns as he helped lead Navy (8-4) to a 51-30 rout of Colorado State (6-6) in front of 36,842 fans at the inaugural Poinsettia Bowl. The two teams combined for a then NCAA bowl game-record 1,183 yards.

Campbell, who was named the game's offensive MVP, scored on 55- and 34-yard scoring strikes from quarterback Lamar Owens and on runs of 22, two and 21 yards to tie a record set by four others, most notably by Barry Sanders in the 1988 Holiday Bowl.

Navy took its first lead of the game, a lead it would never give up, early in the second quarter when Marco Nelson scored on a 22-yard run around the right end, capping off a seven-play, 68-yard drive.

After the Navy defense forced a Colorado State punt, the Mids marched 80 yards on 11 plays as Campbell matched Nelson's TD run with a 22-yard touchdown gallop of his own. The Mids defense forced another punt and Campbell capped off an 89-yard drive with a two-yard touchdown run 28 seconds before intermission and the rout was on

Campbell would score his fourth touchdown of the game on the first possession of the second half on a 21-yard jaunt to give the Mids a 34-10 lead.

QUARTER-BY-QUARTER	1	2	3	4	Final
Navy	7	20	10	14	51
Colorado State	10	0	14	6	30

SCORING SUMMARY

CSU – Bell 1-yard run (Smith PAT)

Navy - Campbell 55-yard pass from Owens (Bullen PAT)

CSU - Smith 34-yard field goal

Navy – Nelson 22-yard run (kick failed)

Navy – Campbell 22-yard run (Bullen PAT)

Navy – Campbell 2-yard run (Bullen PAT)

Navy - Campbell 21-yard run (Bullen PAT)

CSU - Osborn 10-yard pass from Holland (Smith PAT)

CSU – Osborn 20-yard pass from Holland (Smith PAT)

Navy - Campbell 34-yd. pass from Owens (Bullen PAT)

Navy – Nelson 21-yard run (Bullen PAT)

CSU - Walker 22-yard pass from Holland (run failed)

Navy - Bullen 25-yard field goal

Navy 33	TEAM STATISTICS First Downs	Colorado State 26
611	Total Offense	572
69-467	Rushes-Yardage	34-141
144	Yards Passing	431
5-11	Passing	28-39
1	Passes Had Int.	0
0-0.0	Punts-Avg.	4-39.8
1-1	Fumbles-Lost	1-0
2-10	Penalties	7-79

INDIVIDUAL LEADERS

Rushing: Navy – Ballard 15-129, Campbell 16-116, 3 TD's, Neson 7-80, 2 TD's, Owens 18-50, Bryant 3-26, Tomlinson 1-22, Hampton 3-21, White 2-13, Hines 4-10. Colorado State – Bell 22-122, 1 TD, Horton 1-17, Hanie 2-14, Ohaeri 3-5, Green 1-5, Walker 1-1, Holland 4-(-)23.

Passing: Navy – Owens 5-10-0, 144 yards, 2 TD's, Bryant 0-1-1, 0 yards. Colorado State – Holland 26-33-0, 381 yards, 3 TD's, Hanie 2-6-0, 50 yards.

Receiving: Navy – Campbell 2-89, 2 TD's, White 1-29, Tomlinson 1-18, Washington 1-8. Colorado State – Anderson 9-126, Sperry 8-117, Morton 2-77, Walker 2-49, 1 TD, Osborn 2-30, 2 TD's, Bartz 2-14, Bell 2-10, Davis 1-8.

2006 MEINEKE CAR CARE BOWL

Boston College 25, Navy 24

December 30, 2006 • Bank of America Stadium

CHARLOTTE, N.C. – Steve Aponavicius nailed a 37-yard field goal as time expired to give Boston College (10-3) a 25-24 victory over Navy (9-4) in the Meineke Car Care Bowl.

Navy outplayed the Eagles on both sides of the ball, but a couple of turnovers, two questionable holding calls and a bad bounce allowed the Eagles to escape with the victory.

Boston College jumped out to a 6-0 lead in the first quarter when Eagle quarterback Matt Ryan scored from two yards out.

Navy answered with a 10-play, 88-yard drive capped off by a 31-yard touchdown pass from Kaipo-Noa Kaheaku-Enhada to Tyree Barnes to give a 7-6 lead.

After a Jeremy McGown interception of a Ryan pass gave Navy the ball back at the BC 44-yard line, the Mids took eight plays to take a 14-6 lead on a five-yard touchdown run by Zerbin Singleton. It was Singleton's first-career touchdown.

Kaheaku-Enhada threw his second touchdown pass of the day, this time to Jason Tominson, to give Navy a 21-13 lead.

Aponavicius hit a 26-yard field goal at the gun to cut Navy's lead to five at the half. Navy regained the momentum to start the second half, going 85 yards on 11 plays. Matt Harmon's 22-yard field goal gave Navy a 24-16 lead.

Ryan threw a 25-yard touchdown pass to cut the lead to 24-22, but the two-point conversion failed.

After both teams traded punts, Navy took the ball over at its own 24 with 4:09 remaining in the game. After picking up two first down, the Mids ran a toss play to Shun White on third-and-six. White appeared to pick up the first down and clinch the game, but the officials flagged the Mids for holding. On the next play Reggie Campbell took his eyes off of Kaheaku-Enhada's pitch and Boston College's Jolon Dunbar picked up the fumble at the Navy 45 and returned it five yards. Six plays later, Aponavicius nailed the 37-yard field goal to give the Eagles the win.





BOWL RECAPS

QUARTER-BY-QUARTER	1	2	3	4	Final
Navy	7	14	3	0	24
Boston College	6	10	0	9	25

SCORING SUMMARY

BC – Ryan 1-yard run (kick failed)

Navy – Barnes 31-yard pass from Kaheaku-Enhada (Harmon PAT)

Navy – Singleton 5-yard run (Harmon PAT)

BC – Toal 1-yard run (Aponavicius PAT)

Navy - Tomlinson 24-yard pass from Kaheaku-Enhada (Harmon PAT)

BC - Aponavicius 26-yard field goal

Navy – Harmon 22-yard field goal

BC – Purvis 25-yard pass from Ryan (pass failed)

BC - Aponavicius 37-yard field goal

Navy	TEAM STATISTICS	Boston College
21	First Downs	17
403	Total Offense	315
59-322	Rushes-Yardage	31-73
81	Yards Passing	242
6-8	Passing	20-30
0	Passes Had Int.	2
4-36.0	Punts-Avg.	5-48.8
3-2	Fumbles-Lost	0-0
3-30	Penalties	5-25

INDIVIDUAL LEADERS

Rushing: Navy – White 7-116, Singleton 6-71, 1 TD, Campbell 13-51, Kettani 15-40, Kaheaku-Enhada 13-27, Hines 2-16, Hall 2-5, Washington 1-(-4). BC – Callender 19-66, Robinson 1-6, Whitworth 2-1, Ryan 7-1, 1 TD, Toal 1-1, 1 TD, Brooks 1-(-2).

Passing: Navy – Kaheaku-Enhada 6-6-0, 77 yards, 2 TD's, Bryant 2-2-0, 4 yards. BC – Ryan 20-29-2, 242 yards, 1 TD, Team 0-1-0, 0 yards.

Receiving: Navy – Tomlinson 2-36, 1 TD, Kaheaku-Enhada 2-4, Barnes 1-31, 1 TD, Washington 1-10. BC – Gonzalez 4-50, Robinson 3-61, Callender 3-20, Purvis 2-40, 1 TD, Challenger 2-35, Palmer 2-15, Whitworth 2-14, Gunnell 1-4, Ross 1-3.

2007 POINSETTIA BOWL

Utah 35, Navy 32

December 20, 2007 • Qualcomm Stadium

SAN DIEGO, Calif. – Utah (9-4) outscored Navy (8-5), 21-0, over a seven-minute span in the second half to rally for a 35-32 Poinsettia Bowl victory over the Midshipmen in front of 39,129 fans at Qualcomm Stadium in San Diego. The game was the debut for Navy head coach Ken Niumatalolo.

Utah would take a 7-0 lead early in the second quarter on a five-yard touchdown run by Darrell Mack. The Mids would answer Utah's score with one of their own, driving 70 yards in eight plays. Junior quarterback Kaipo-Noa Kaheaku-Enhada capped the drive with a one-yard touchdown run to tie the score at seven.

Joey Bullen's 39-yard field goal with 28 seconds left in the half gave Navy a 10-7 halftime lead.

The Mids made it 17-7 on the first drive of the third quarter. Junior fullback Eric Kettani busted through the Utah secondary and rumbled 43 yards for a touchdown to give Navy a 17-7 lead.

Jereme Brooks scored from 23 yards out off a reverse to cut Navy's lead to 17-14 and then Utah took the lead when Johnson hit Derrek Richards with a 40-yard

touchdown pass to make the score 21-17. Johnson's 19-yard quarterback draw gave Utah a 28-17 lead with 12:47 left in the contest.

To Navy's credit, the Mids refused to quit as Kaheaku-Enhada led Navy on a nineplay, 81-yard drive that was capped off by a 10-yard touchdown pass to White that made the score 28-25.

The Utah offense would answer with a Mack one-yard run and the Utes appeared to have an insurmounable 35-25 lead with 1:27 left.

The Mids, however, had other ideas. Kaheaku-Enhada hit Zerbin Singleton with a 58-yard touchdown pass that made the score 35-32 with 57 seconds left. Bullen then pulled off a perfectly-executed on-side kick that initially Utah's Dale had his hands on, but Singleton ripped it out of his hands giving the ball to Navy at its own 42 with 57 seconds left. After Kaheaku-Enhada ran for nine yards on first down, his pass was intercepted by Dale at the Utah 31 after Campbell slipped coming out of his route.

QUARTER-BY-QUARTER	1	2	3	4	Final
Utah	0	7	14	14	35
Navy	0	10	7	15	32

SCORING SUMMARY

Utah - Mack 5-yard run (Sakoda PAT)

Navy - Kaheaku-Enhada 1-yard run (Bullen PAT)

Navy – Bullen 39-yard field goal (Bullen PAT)

Navy – Kettani 43-yard run (Bullen PAT)

Utah – Brooks 23-yard run (Sakoda PAT)

Utah - Richards 40-yard pass from Johnson (Sakoda PAT)

Utah – Johnson19-yard run (Sakoda PAT)

Navy – White 10-yard pass from Kaheaku-Enhada (Kaheaku-Enhada run)

Utah – Mack 1-yard run (Sakoda PAT)

Navy – Singleton 58-yard pass from Kaheaku-Enhada (Bullen kick)

Utah	TEAM STATISTICS	Navy
26	First Downs	21
451	Total Offense	438
45-213	Rushes-Yardage	58-316
238	Yards Passing	122
22-27	Passing	7-14
1	Passes Had Int.	1
4-34.5	Punts-Avg.	3-45.7
1-1	Fumbles-Lost	4-2
4-37	Penalties	4-21

INDIVIDUAL LEADERS

Rushing: Navy – Kettani 12-125, 1 TD, Campbell 7-58, White 9-57, Kaheaku-Enhada 18-52, 1 TD, Ballard 6-21, Barnes 1-8, Singleton 3-6, Bryant 1-1, Veteto 1-(-12). Utah – Mack 22-76, 2 TD's, Johnson 11-69, 1 TD, Brooks 2-25, 1 TD, Louks 6-25, Stowers 2-8, Wilson 1-7, Wesson 1-3.

Passing: Navy – Kaheaku-Enhada 7-14-1, 122 yards, 2 TD's. **Utah** – Johnson 20-25-1, 226 yards, 1 TD, Louks 2-2-0, 12 yards.

Receiving: Navy – Singleton 2-64, 1 TD, Campbell 1-29, Washington 1-14, White 1-10, 1 TD, Ballard 1-9, Kettani 1- (-4). Utah – Hernandez 5-63, Richards 4-61, 1 TD, Mack 4-31, Brown 3-41, Brooks 3-14, Godfrey 1-14, Wesson 1-10. Sims 1-5.



BOWL RECAPS

2008 EAGLEBANK BOWL

Wake Forest 29, Navy 19

December 20, 2008 • Robert F. Kennedy Memorial Stadium

WASHINGTON, D.C. – Wake Forest (8-5) outscored Navy (8-5) 22-6 in the second half to rally for a 29-19 victory over the Midshipmen in the inaugural EagleBank Bowl at RFK Stadium in Washington, D.C.

Navy jumped out to a 13-0 lead thanks to field goals of 40 and 47 yards by Matt Harmon and a 50-yard return of an Alphonso Smith fumble by senior cornerback Rashawn King.

The Mids were looking to add to their lead late in the second quarter, driving the ball deep into Wake Forest territory, but on second down from the Wake Forest 27-yard line senior quarterback Kaipo-Noa Kaheaku-Enhada overthrew Tyree Barnes and Smith intercepted the ball at the two-yard line.

The Navy defense had dominated the game up to that point, but the Mids allowed Wake Forest to drive 98 yards in 3:48 to cut the Mids lead to 13-7 at the half.

The Demon Deacons took their first lead of the game on their first drive of the second half, driving 73 yards on 10 plays (nine of those plays were runs) in 5:17. Adams scored from five yards out to make the score 14-13.

Navy would retake the lead early in the fourth quarter after a defensive stand gave the ball to the offense at the 50-yard line. Kaheaku-Enhada ripped off a 35-yard run on the first play and then he scored from two yards out five plays later to make the score 19-13. Navy's two-point conversion attempt failed.

Navy's lead did not last long as Wake answered Navy's touchdown with one of its own, marching 80 yards in nine plays. The big play of the drive was on third-and-seven when Skinner hit Chip Brinkman with a 44 yard pass down to the Navy 11-yard line. Skinner struck again two plays later on another third-and-seven, this time hitting Ben Wooster with an eight-yard touchdown pass. Skinner converted the two-point conversion with a pass to Devin Brown to make the score 22-19.

Shun White returned the ensuing kickoff all the way down to the Wake Forest 11-yard line, but the play was called back after Navy was nailed for holding.

Navy still had two opportunities to tie or retake the lead, but Kaheaku-Enhada was stopped for no gain on third-and-five from the Navy 47 on the first drive and then lost a fumble on fourth-and-10 on the second drive.

QUARTER-BY-QUARTER	1	2	3	4	Final
Wake Forest	0	7	7	15	29
Navy	10	3	0	6	19

SCORING SUMMARY

Navy – Harmon 40-yard field goal

Navy – King 50-yard fumble recovery (Harmon PAT)

Navy - Harmon 47-yard field goal

WF - Adams 4-yard run (Swank PAT)

WF - Adams 5-yard run (Swank PAT)

Navy – Kaheaku-Enhada 2-yd. run (pass failed)

WF - Wooster 8-yard pass from Skinner (Brown pass from Skinner)

WF - Belton 35-yd. run (Swank PAT)

Wake Forest	TEAM STATISTICS	Navy
18	First Downs	12
405	Total Offense	253
48-239	Rushes-Yardage	48-221
166	Yards Passing	32
11-11	Passing	2-7
0	Passes Had Int.	1
4-40.2	Punts-Avg.	3-42.3
2-1	Fumbles-Lost	2-1
6-55	Penalties	3-20

INDIVIDUAL LEADERS

Rushing: Wake Forest – Harris 24-136, Belton 5-46, Skinner 7-29, Adams 7-13, Rinfrette 3-12, Smith 1(-1). Navy – Kaheaku-Enhada 15-83, White 14-71, Kettani 14-50, Doyle 1-10, Shinego 3-5, Dobbs 1-2.

Passing: Wake Forest – Skinner 11-11-0, 166 yards, 1 TD. Navy – Kaheaku-Enhada 2-7-1, 32 yards.

Receiving: Wake Forest – Boldin 4-66, Brinkman 2-51, Harris 2-36, Wooster 1-8, 1 TD, Williams 1-7, Belton 1(-2). Navy – Barnes 2-32.

2009 TEXAS BOWL

Navy 35, Missouri 13

December 31, 2009 • Reliant Stadium

HOUSTON, **Texas** – Quarterback Ricky Dobbs rushed for 166 yards and three touchdowns on 30 carries and completed nine of his 14 pass attempts for 130 yards and a touchdown, while the Navy defense held Missouri to just one touchdown as the Mids routed the Tigers 35-13 in front of a crowd of 69,441 at the Texas Bowl.

Dobbs set a Navy bowl record for rushing yards and tied the record for carries and rushing touchdowns en route to being named the Texas Bowl MVP. Slot back Marcus Curry also had a big day, rushing for 109 yards and a touchdown on 12 carries and catching five passes for 97 yards.

The Navy defense opened the game in a 2-4-5 alignment that befuddled the Missouri offense all day. After giving up a 58-yard touchdown pass from Blaine Gabbert to Danario Alexander on the second play of the game, the Mids allowed just six points over the final 59:24.

After the Alexander touchdown run on the second play of the game, Navy tied it on a one-yard touchdown run by Dobbs with 2:58 left in the first quarter and then took the lead for good on a 12-yard run by Dobbs with 45 seconds left in the half. That touchdown was set up by a Vela fumble recovery.

Bobby Doyle's three-yard touchdown reception on a slant route from Dobbs extended the lead to 21-10 early in the third quarter and then Navy put the game away in the fourth on Curry's 11-yard touchdown run and a one-yard touchdown run by Dobbs.

The Mids gashed the Missouri defense, which entered the game ranked 11th in the country against the run, for 515 yards, including a Texas Bowl-record 385 yards on the ground. Missouri was held to 356 yards of total offense, including a paltry 65 rushing vards.

Linebacker Ross Pospisil led the Navy defense with nine tackles, 1.5 sacks and an interception, while outside linebacker Craig Schaefer had eight tackles, three tackles for a loss and a sack. Safety Wyatt Middleton added an interception and outside linebacker Ram Vela recovered a fumble.





BOWL RECAPS

QUARTER-BY-QUARTER	1	2	3	4	Final
Navy	7	7	7	14	35
Missouri	7	3	0	3	13

SCORING SUMMARY

Navy - Harmon 40-yard field goal

Missouri - Alexander 58-yard pass from Gabbert (Ressel PAT)

Navy - Dobbs 1-yard run (Buckley PAT)

Navy – Dobbs 12-yard run (Buckley PAT)

Missouri – Ressel 31-yard field goal

Navy - Doyle 3-yard pass from Dobbs (Buckley PAT)

Missouri - Ressel 31-yard field goal

Navy – Curry 11-yard run (Buckley PAT)

Navy – Dobbs 1-yard run (Buckley PAT)

Navy	TEAM STATISTICS	Missouri
28	First Downs	17
515	Total Offense	356
67-385	Rushes-Yardage	26-65
130	Yards Passing	291
9-14	Passing	15-31
0	Passes Had Int.	2
2-43.0	Punts-Avg.	4-43.2
3-2	Fumbles-Lost	1-1
2-10	Penalties	0-0

INDIVIDUAL LEADERS

Rushing: Navy – Dobbs 30-166, Curry 12-109, Murray 10-46, Finnerty 5-31, Greene 4-29, Doyle 3-13, Hatcher 1-(-4), Team 2-(-5). **Missouri** – Washington 11-62, Moore 5-24, Lawrence 1-3, Gabbert 9-(-24).

Passing: Navy - Dobbs 9-14-0-130. Missouri - Gabbert 15-31-2-291.

Receiving: Navy – Curry 5-97, Doyle 2-18, Finnerty 1-8, Henderson 1-7. Missouri – Alexander 6-137, Kemp 3-83, Washington 3-57, Lawrence 1-7, Jones 1-4, Woodland 1-2

2010 POINSETTIA BOWL

San Diego State 35, Navy 14

December 23, 2010 • Qualcomm Stadium

SAN DIEGO, Calif. – Freshman tailback Ronnie Hillman rushed for 228 yards and three touchdowns, while junior quarterback Ryan Lindley completed 18 of his 23 passes for 276 yards and two TDs to lead San Diego State to a 35-14 victory over Navy in front of a San Diego County Credit Union Poinsettia Bowl record crowd of 48,049 at Qualcomm Stadium.

The Aztecs jumped out to a 14-0 lead in the first quarter as Hillman scored on a 22-yard touchdown run and wide receiver Vincent Brown caught a 53-yard touchdown pass from Lindley.

Navy cut the lead to 14-7 early in the second quarter when, on third-and-19, senior quarterback Ricky Dobbs hit wide receiver Greg Jones with a 30-yard touchdown pass.

San Diego State went back up by 14 with 3:15 left in the half when Hillman scored on a 37-yard run, but the Mids answered with a 10-play, 73-yard scoring drive to cut the lead to 21-14 at the half. Dobbs hit Jones with a 40-yard pass down to the San Diego State 11 and then scored from the one with seven seconds remaining to give the Mids some momentum heading into the locker room.

Navy got the ball to start the third quarter and moved it to the San Diego State 9-yard line where the Mids had it first-and-goal. On first down, Dobbs was stopped for no gain and on second down he rushed for six yards to the Aztecs 3-yard line. On third-and-goal, sophomore slot back Bo Snelson was stopped for no gain and on fourth down Dobbs just barely overthrew an open Snelson in the end zone as the Mids turned the ball over on downs.

The score remained 21-14 until early in the fourth quarter when Lindley hit Hillman with a 15-yard touchdown pass to make it 28-14.

Dobbs ended his celebrated career by rushing for 107 yards and a touchdown on 24 carries and completing eight of his 15 passes for 147 yards with one TD and one interception. Meanwhile, Jones finished with three catches for 85 yards and a touchdown.

Outside linebacker Jerry Hauburger led the defense with 11 tackles, while linebacker Tyler Simmons and safety De'Von Richardson finished with seven stops each. Linebacker Matt Warrick and safety Wyatt Middleton pitched in five stops each.

QUARTER-BY-QUARTER	1	2	3	4	Final
Navy	0	14	0	0	14
San Diego State	14	7	0	14	35

SCORING SUMMARY

SDSU - Hillman 22-yard run (Perez PAT)

SDSU - Brown 53-yard pass from Lindley (Perez PAT)

Navy - Jones 30-yard pass from Dobbs (Buckley PAT)

SDSU - Hillman 37-yard run (Perez PAT)

Navy – Dobbs 1-yard run (Buckley PAT)

SDSU – Hillman 15-yard pass from Lindley (Perez PAT)

SDSU - Hillman 1-yard run (Perez PAT)

TEAM STATISTICS First Downs	San Diego St. 27
Total Offense	555
Rushes-Yardage	41-279
Yards Passing	276
Passing	18-23
Passes Had Int.	0
Punts-Avg.	3-40.3
Fumbles-Lost	2-0
Penalties	3-18
	First Downs Total Offense Rushes-Yardage Yards Passing Passing Passes Had Int. Punts-Avg. Fumbles-Lost

INDIVIDUAL LEADERS

Rushing: Navy – Dobbs 24-107, Teich 10-38, Greene 5-33, Santiago 4-27, Howell 4-25, Snelson 2-13, Murray 1-0, Jones 1-(-8). SDSU – Hillman 28-228, Kazee 7-41, Sandifer 1-14, Lindley 1-8, Young 1-3, Team (2-(-2), Brown 1-(-13).

Passing (Comp-Att-Int, Yds): Navy – Dobbs 8-15-1, 147. SDSU – Lindley 18-23-0, 276

Receiving: Navy – Jones 3-85, Teich 2-9, Greene 1-30, Santiago 1-16, Furman 1-7. SDSU – Brown 8-165, Escobar 3-24, Sampson 2-45, Hillman 2-16, Sandifer 1-10, Denso 1-8, Sullivan 1-8.





BOWL RECAPS

2012 KRAFT FIGHT HUNGER BOWL

Arizona State 62, Navy 28

December 29, 2012 • AT&T Park

SAN FRANCISCO, Calif. - Taylor Kelly threw four touchdown passes and ran for a fifth score to lead Arizona State to a 62-28 victory over Navy in the Kraft Fight Hunger Bowl in front of 34,172 fans at AT&T Park.

Offensive MVP Marion Grice ran for 159 yards and two touchdowns for the Sun Devils (8-5), who used their fast-paced spread offense to score touchdowns on their first nine possessions.

Among the highlights for Navy were Keenan Reynolds' 3-yard TD pass to Matt Aiken in the first half and a 95-yard kickoff return for a score by Gee Gee Greene in the third quarter. Greene's kickoff return for a TD was the first in school history in a bowl game.

Arizona State's Rashad Ross started and ended the first-half scoring with touchdown receptions. His 16-yard catch from Kelly capped a 75-yard game-opening drive and he got behind the Navy defense for a 52-yard score in the final minute of the half to make it 34-7. Ross then caught a 50-yard TD pass on Arizona State's first drive of the second half to make it 41-7.

Grice scored on a 10-yard run in the first quarter and a 39-yarder in the third. He had 19 touchdowns this season, with 11 coming on the ground.

The Midshipmen had a few opportunities to keep the game close on offense in the first half but Greene was unable to hold onto a pass in the end zone on fourth-and-7 from the 31 in the first guarter and Reynolds lost three yards on a third-and-1 keeper from the eight before Nick Sloan missed a field goal.

Sen. John McCain, a former Navy fighter pilot who represents Arizona in Congress, handled the pregame toss. Instead of using a coin, the game sponsored by Kraft, uses an Oreo with one side being a chocolate cookie and the other vanilla.

Greene carried the ball 12 times for 112 yards to go along with his kickoff return for a touchdown. Freshman fullback Chris Swain rushed for 93 yards and a touchdown on four carries, while sophomore fullback Noah Copeland rushed for 47 yards on 10

Brandon Turner caught a 23-yard touchdown pass from Trey Miller in the fourth quarter. Matt Warrick led the Navy defense with nine tackles, while Tra'ves Bush, Keegan Wetzel, Jordan Drake and Parrish Gaines had six tackles apiece.

QUARTER-BY-QUARTER	1	2	3	4	Final
Navy	0	7	7	14	28
Arizona State	21	13	28	0	62

SCORING SUMMARY

ASU - Ross 16-yard pass from Kelly (Garoutte PAT)

ASU - Grice 10-yard run (Garoutte PAT)

ASU – Kelly 1-yard run (Garoutte PAT)

Navy - Aiken 3-yard pass from Reynolds (Sloan PAT)

ASU – Agwuenu 11-yard pass from Kelly (Garoutte PAT)

ASU - Ross 52-yard pass from Kelly (kick failed)

ASU – Ross 50-yard pass from Kelly (Garoutte PAT)

ASU - Marshall 1-yard run (Garoutte PAT)

Navy - Greene 95-yard kickoff return (Sloan PAT)

ASU – Grice 39-yard run (Garoutte PAT)

ASU - Marshall 33-yard run (Garoutte PAT)

Navy – Swain 46-yard run (Sloan PAT)

Navy - Turner 23-yard pass from Miller (Sloan PAT)

Navy 18	TEAM STATISTICS First Downs	Arizona St. 36
350	Total Offense	648
55-313	Rushes-Yardage	48-381
37	Yards Passing	267
6-12	Passing	17-20
1	Passes Had Int.	0
4-41.0	Punts-Avg.	0-0.0
0-0	Fumbles-Lost	1-1
6-43	Penalties	2-25

INDIVIDUAL LEADERS

Rushing: Navy - Greene 12-112, Swain 4-93, Copeland 10-47, Whiteside 4-23, Reynolds 22-21, Staten 1-8, Aiken 1-6, Christian 1-3. Arizona State – Grice 14-159, Kelly 7-81, Marshall 8-59, Eubank 7-38, Lewis 7-27, Robinson 2-20, Foster 1-1, Team 2-(-4).

Passing (Comp-Att-Int, Yds): Navy - Reynolds 5-11-1, 14, Miller 1-1-0, 23. Arizona State - Kelly 17-19-0, 267, Eubank 0-1-0, 0.

Receiving: Navy – Turner 2-24, Copeland 2-4, Greene 1-6, Aiken 1-3. Arizona State - Ross 4-139, Coyle 4-37, Agwuenu 2-21, Miles 2-21, Grice 2-19, Foster 2-11, Marshall

2013 BELL HELICOPTER ARMED FORCES BOWL

Navy 24. Middle Tennessee 6

December 30, 2013 · Amon G. Carter Stadium

FORT WORTH, Texas - Keenan Reynolds joined the 30-touchdown rushing club in Navy's 24-6 victory over Middle Tennessee in the Bell Helicopter Armed Forces Bowl.

Reynolds had a three-yard score to cap the opening drive for Navy (9-4) and added a one-varder in the fourth quarter. Already holding the NCAA record for rushing touchdowns by a quarterback, Reynolds upped his total to 31 to match Colorado State running back Kapri Bibbs, also a sophomore, for the national lead in 2013.

The only players with more rushing TDs in a season were Barry Sanders (37) with Oklahoma State and Wisconsin's Montee Ball (33).

Navy piled up 366 yards rushing and finished its season with five straight victories The Blue Raiders (8-5) were held to a season low in points. They had finished the regular season with a five-game winning streak, averaging nearly 43 points a game in that stretch - since a 34-7 loss on Oct. 12 at North Texas.

Reynolds lost two fumbles, matching his total during the regular season, but Middle Tennessee failed to convert into points on either of the miscues. Both fumbles were recovered by linebacker T.T. Barber, Middle Tennessee's MVP, after Navy drove inside

Down 10-6 at halftime, the Blue Raiders moved to the Navy seven on the opening drive of the second half. They went for it on fourth down instead of trying a short field goal, but fullback Corey Carmichael managed only a yard before getting taken down by Travis Bridges and George Jamison, who also had an interception.

QUARTER-BY-QUARTER	1	2	3	4	Final
Middle Tennessee (8-5)	3	3	0	0	6
Navy (9-4)	7	3	0	14	24





197

BOWL RECAPS

SCORING SUMMARY

Navy – Reynolds 3-yard run (Sloan PAT)

MT - Clark 43-yard field goal

Navy - Sloan 32-yard field goal

MT - Clark 24-yard field goal

Navy - Reynolds 1-yard run (Sload PAT)

Navy - Sanders 41-yard run (Sloan PAT)

M. Tennessee	TEAM STATISTICS	Navy
21	First Downs	26
309	Total Offense	385
27-91	Rushes-Yardage	67-366
218	Yards Passing	19
19-33	Passing	3-7
2	Passes Had Int.	0
3-40.3	Punts-Avg.	2-30.0
1-0	Fumbles-Lost	4-2
6-74	Penalties	2-18

INDIVIDUAL LEADERS

Rushing: M. Tennessee – Bryson 9-43, Whatley 8-26, Tucker 4-15, Carmichael 3-9, Parker 1-4, Kilgore 2-(-6). Navy – Reynolds 20-86, Copeland 11-59, Sanders 5-53, Whiteside 8-44, Staten 6-37, Singleton 7-27, Brown 3-26, Swain 5-22, Smith 2-12. Passing (Comp-Att-Int, Yds): M. Tennessee – Kilgore 19-33-2, 218. Navy – Reynolds 3-7-0. 19.

Receiving: M. Tennessee – Griswould 9-106, Jefferson 5-79, Henry 2-21, Perkins 1-6, Bryson 1-3, Frazier 1-3. Navy – Whiteside 1-10, Sanders 1-6, Staten 1-3.

2014 POINSETTIA BOWL

Navy 17, San Diego State 16

December 23, 2014 • Qualcomm Stadium

SAN DIEGO, Calif. – Austin Grebe kicked the go-ahead, 24-yard field goal with 1 minute, 27 seconds left to lead the Midshipmen to a 17-16 victory over San Diego State in the San Diego County Credit Union Poinsettia Bowl.

The Mids won their fourth straight and for the sixth time in seven games. They've won consecutive bowl games for just the second time in history. Additionally, they were playing just 10 days after beating Army for the 13th straight time.

The Midshipmen won the contest after the Aztecs' Donny Hageman was wide right on a 34-yard field goal attempt with 20 seconds left.

The winning drive was set up when Navy's Chris Johnson forced and recovered a fumble by Donnel Pumphrey.

Fullback Chris Swain converted on a fourth-and-1 and Ryan Williams-Jenkins took a pitch and ran 28 yards to help set up the game-winner by Grebe.

San Diego State then got to the Navy 17 before Hageman missed. Hageman earlier made field goals of 43, 37 and 30 yards. His third field goal gave SDSU a 16-14 lead late in the third guarter.

Junior quarterback Keenan Reynolds ran for two touchdowns, extending his own NCAA record for scores by a quarterback to 64.

He scored on a 1-yard keeper for the game's first score and then somersaulted into the end zone at the end of a 6-yard run to give Navy a 14-13 lead midway through the third quarter.

Leading 16-14, SDSU went for it on fourth-and-5 from the Navy 12 but Quinn Kaehler's pass to Mikah Holder was incomplete.

Navy punted on its next possession but got the ball back after Pumphrey fumbled.

The Midshipmen rushed for 254 yards, led by Swain with 72 yards on eight car-

Navy improved to 2-2 in the Poinsettia Bowl. The victory avenged a 35-14 loss to SDSU in the 2010 Poinsettia Bowl.

Reynolds was named the game's offensive MVP, while senior linebacker Jordan Drake, who tied his career high with 13 tackles, was named the game's defensive MVP

QUARTER-BY-QUARTER	1	2	3	4	Final
Navy (8-5)	7	0	7	3	17
San Diego State (7-6)	10	3	3	0	16

SCORING SUMMARY

Navy – Reynolds 1-yard run (Grebe PAT)

SDSU - Pumphrey 5-yard run (Hageman PAT)

SDSU - Hageman 43-yard field goal

SDSU - Hageman 37-yard field goal

Navy - Reynolds 6-yard run (Grebe PAT)

SDSU - Hageman 30-yard field goal

Navy - Grebe 24-yard field goal

TEAM STATISTICS	San Diego St.
First Downs	18
Total Offense	327
Rushes-Yardage	33-186
Yards Passing	141
Passing	11-27
Passes Had Int.	2
Punts-Avg.	3.34.3
Fumbles-Lost	1-1
Penalties	5-34
	First Downs Total Offense Rushes-Yardage Yards Passing Passing Passes Had Int. Punts-Avg. Fumbles-Lost

INDIVIDUAL LEADERS

Rushing: Navy – C. Swain 8-72, Williams-Jenkins 8-67, Coopeland 12-63, Sanders 4-24, Whiteside 6-20, Reynolds 19-9, Team 1-(1). **SDSU** – Pumphrey 21-112, Price 11-69, Kaehler 1-5.

Passing (Comp-Att-Int, Yds): Navy – Reynolds 3-7-0, 17. SDSU – 11-27-2, 141. Receiving: Navy – Dudeck 2-15, Whiteside 1-2. SDSU – Pumphrey 4-42, Clark 3-45, Price 2-9, Judge 1-32, Favreau 1-13.

2015 MILITARY BOWL

Navy 44, Pitt 28

December 28, 2015 • Navy-Marine Corps Memorial Stadium

ANNAPOLIS, Md. – Senior quarterback Keenan Reynolds wrapped up his record-setting college career in spectacular fashion, running for three scores and throwing for another to lead Navy past Pittsburgh 44-28 in the Military Bowl. With Reynolds leading the way, the Midshipmen completed their first 11-win season in 135 years of football.

After the Midshipmen let a 24-point cushion dwindle to 38-28, Reynolds capped a nine-play drive with a 9-yard touchdown run with 4:19 remaining. It was his 88th career TD, breaking a tie with Kenneth Dixon of Louisiana Tech for most in Football Bowl Subdivision history. Reynolds ran for 144 yards on 24 carries, completed 9 of 17 passes for 126 yards and had a reception for 47 yards on a trick play. He leaves Navy as the FBS career leader in touchdowns and points (530). His 4,559 yards





BOWL RECAPS

rushing are the most by a quarterback in Division I history.

Qadree Ollison rushed for 73 yards and scored two touchdowns for Pitt. Nate Peterman threw a TD pass, but was intercepted three times. It all added up to a disappointing ending for the Panthers in their first season under coach Pat Narduzzi.

After Quadree Henderson returned the opening kickoff 100 yards for Pitt, Navy went up 21-7 at halftime and built a 31-7 lead midway through the third quarter. Pitt scored two touchdowns in 17 seconds to close to 31-21, but could not complete the complack

Playing before a sellout crowd of 36,352 in its home stadium, Navy used its triple-option attack to overwhelm a team that went 6-2 in the Atlantic Coast Conference and ranked 20th in the nation against the run. The Midshipmen finished with 590 yards in offense, including 417 on the ground - 114 by senior fullback Chris Swain.

After Henderson weaved from end zone to end zone for the game-opening score, Reynolds directed a 75-yard drive that ended with his 1-yard touchdown run. Later in the first quarter, Reynolds capped a 14-play march with a 5-yard TD. Navy's next touchdown came on an 11-yard pass from Reynolds to Tyler Carmona.

Niumatalolo momentarily abandoned the triple option in the third quarter in favor of a bit of trickery. Reynolds pitched the ball to fullback Shawn White, then went around the right side of the line for a catch-and-run that set up a 26-yard touchdown jaunt by Demond Brown.

It was 31-7 before Nate Peterman threw a 4-yard TD pass to Ollison, and a 22-yard fumble return by Jordan Whitehead got Pitt within 10 points. After Navy scored another touchdown, Ollison ran for a 45-yard score to make it 38-28.

But this was to be Reynolds' day. In his final significant drive with the Midshipmen, he converted three third downs and drew the Panthers offside on a fourth-and-3. Junior corner Brendon Clements had two interceptions for the Navy defense, while senior safety Lorentez Barbour also picked off Peterman.

QUARTER-BY-QUARTER	1	2	3	4	Final
Pitt (8-5 / 6-2 ACC)	7	0	14	7	28
Navy (11-2 / 7-1 AAC)	14	7	10	13	44

SCORING SUMMARY

Pitt – Henderson 100-yard kickoff return (Blewitt PAT)

Navy – Reynolds 1-yard run Keenan Reynolds (Grebe PAT)

Navy - Reynolds 5-yard run Keenan Reynolds (Grebe PAT)

Navy – Carmona 11-yard pass from Reynolds (Grebe PAT)

Navy – Brown 26-yard run (Grebe PAT)

Navy - Grebe 35-yard field goal

Pitt – Ollison 4-yard pass from Peterman (Blewitt PAT)

Pitt - Whitehead 22-yard fumble recovery (Blewitt PAT)

Navy – Gulley 15-yard run (Grebe PAT)

Pitt – Ollison 45-yard run (Blewitt PAT)

Navy - Reynolds 9-yard run (kick failed)

Pitt	TEAM STATISTICS	Navy
17	First Downs	31
335	Total Offense	590
21-198	Rushes-Yardage	71-417
137	Yards Passing	173
13-21	Passing	10-18
3	Passes Had Int.	0
2-38.5	Punts-Avg.	1-13.0
0-0	Fumbles-Lost	1-1
1-5	Penalties	2-15

INDIVIDUAL LEADERS

Rushing: Pitt – Ollison 8-73, Boyd 5-55, Whitehead 2-43, Peterman 3-25, Hall 3-2. Navy – Reynolds 24-144, C. Swain 27-114, Romine 4-84, Brown 4-32, Gulley 3-20, Cass Jr. 2-10, Ezell 4-8, Tillman 1-7, Team 1-(2)

Passing (Comp-Att-Int, Yds): Pitt – Peterman 13-21-3, 137. Navy – Reynolds 9-17-0, 126, White 1-1-0, 47.

Receiving: Pitt – Boyd 6-53, Ford 3-39, Orndoff 2-31, Ollison 2-14. Navy – Brown 2-30, Sanders 2-30, Tillman 2-27, Carmona 2-23, Reynolds 1-47, Gulley 1-16.

Interceptions: Pitt – None. Navy – Clements 2-16, Barbour 1-0.

Sacks (#Yds): Pitt - None. Navy - None.

Tackles: Pitt – Glambos 19, Whitehead 10, Bradley 9, Mitchell 8, Soto 7, Grigsby 7. **Navy** – Adams 5, Thomas 5, Colburn 5, Thomasson 4, Barbour 4.

2016 ARMED FORCES BOWL

Louisiana Tech 48, Navy 45

December 23, 2016 • Amon G. Carter Stadium

FORT WORTH, Texas – Louisiana Tech senior quarterback Ryan Higgins threw for 409 yards and four touchdowns, two each to Trent Taylor and Carlos Henderson, and Jonathan Barnes' 32-yard field goal broke the game's fourth tie as the Bulldogs beat Navy 48-45 in the Lockheed Martin Armed Forces Bowl.

The Bulldogs drove for the winning score after Navy freshman quarterback Malcolm Perry ran 30 yards for a touchdown on his only play. Higgins was then 4 for 4 for 58 yards on the final drive.

Taylor, the 5-foot-8 senior, set an Armed Forces Bowl record with his 12 catches for 233 yards, including a 51-yard TD just before halftime for a 31-24 lead, and joined Troy Edwards as the only Bulldog with more than 4,000 career receiving yards. Henderson, a junior, had 10 catches for 129 yards and finished this season with 19 TDs

Perry, whose TD with 3:46 left tied the game at 45-45, came in after Zach Abey took a shot to the ribs on a play that led to a targeting ejection by Tech defensive tackle lorden Bradford.

Abey, who made only his second career start, ran for 114 yards and two scores and threw for 159 yards and another touchdown. Abey was named Navy's Most Valuable Player in the game.

The 45 points were the second-most points Navy has ever scored in a bowl game and most it has scored in a loss.

QUARTER-BY-QUARTER	1	2	3	4	Final
Louisiana Tech (9-5)	17	14	0	17	48
Navy (9-5, 7-1 AAC)	7	17	7	14	45





BOWL RECAPS

SCORING SUMMARY

LaTech – 1-yd run Ryan Higgins (Barnes PAT)

LaTech - 22-yd field goal Jonathan Barnes

Navy - 3-yd run Zach Abey (Moehring PAT)

LaTech - 19-yd pass Trent Taylor from Ryan Higgins (Barnes PAT)

Navy - 64-yd pass Darryl Bonner from Zach Abey (Moehring PAT)

Navy – 2-yd run Zach Abey (Moehring PAT)

LaTech – 3-yd pass Carlos Henderson from Ryan Higgins (Banres PAT)

Navy - 40-yd field goal Bennett Moehring

LaTech – 51-yd pass Trent Taylor from Ryan Higgins (Barnes PAT)

Navy – 24-yd run Chris High (Moehring PAT)

LaTech – 12-yd run Boston Scott (Banres PAT)

Navy – 9-yd run Chris High (Moehring PAT)

LaTech – 4-yd pass Carlos Henderson from Ryan Higgins (Banres PAT)

Navy – 30-yd run Malcolm Perry (Moehring PAT)

LaTech – 32-yd field goal Jonathan Barnes

La. Tech	TEAM STATISTICS	Navy
31	First Downs	25
497	Total Offense	459
33-88	Rushes-Yardage	49-300
409	Yards Passing	159
29-40	Passing	7-12
0	Passes Had Int.	0
2-47.0	Punts-Avg.	3-47.3
2-1	Fumbles-Lost	2-1
4-50	Penalties	6-70

INDIVIDUAL LEADERS

Rushing: La. Tech – Craft 17-63, Scott 7-33, Team 1-(1), Higgins 8-(7). **Navy** – Abey 25-114, Romine 3-47, High 7-46, Perry 1-30, Bonner 4-22, Cass Jr. 6-19, T. Walker 1-15, Sh. White 2-7.

Passing (Comp-Att-Int, Yds): La. Tech – Higgins 29-40-0, 409. Navy – Abey 7-12-0, 159

Receiving: La. Tech – Taylor 12-233, Henderson 10-129, C. Smith 4-34, A. Smith 1-7, Bonnette 1-5, Craft 1-1. Navy – Bonner 2-79, Tillman 2-16, High 1-38, Brown III 1-16, Colon 1-10.

Interceptions: La. Tech – None. Navy – None.

Sacks (#Yds): La. Tech – Farris 1.0-2, Washington 0.5-1, Brown 0.5-2. Navy – Thomas 1.0-7, Palmore 1.0-4, Polu 1.0-13.

TACKLES: La. Tech – Woods 8, Grogan 8, Farris 8, Scott 6, Canty 5, Lewis 5, Washington 5. Navy – Thomas 9, Wooten 6, Gilman 6, Thomasson 6, Norton 6, Ryan 6.

2017 MILITARY BOWL

Navy 49, Virginia 7

December 28, 2017 • Navy-Marine Corps Memorial Stadium

ANNAPOLIS, Md. – Backup quarterback Zach Abey scored five touchdowns, starter Malcolm Perry ran for 114 yards and two scores and Navy rolled to a surprisingly easy 49-7 victory over Virginia in the Military Bowl played at Navy-Marine Corps Memorial Stadium.

After Virginia's Joe Reed took the opening kickoff 98 yards for a touchdown, the Midshipmen got two TDs apiece from Perry and Abey in taking a 28-7 halftime lead.

Perry left in the third quarter with a foot injury, leaving Abey to score on runs of 5 and 20 yards to make it 42-7 in a game Navy entered as a 1 1/2-point favorite.

 \star

The Midshipmen rolled up a Military Bowl-record 452 yards rushing, including 101 by Chris High and 88 by Abey, who began the season as the starter before losing the job.

After scoring on a 1-yard run with 11:11 remaining, Abey sat down after becoming the fifth player in FBS history to rush for five TDs in a bowl game.

Playing in their first bowl since 2011, the Cavaliers (6-7) could not contain Navy's triple option and had no success moving the ball.

Seeking its first winning season in six years, Virginia instead absorbed its sixth loss in seven games.

Virginia senior Kurt Benkert came in with a school-record 3,062 yards passing this season, along with 25 touchdown passes. In this one, he went 15 for 34 for 133 yards and an interception, and the Cavaliers finished with a season-low 175 yards in offense.

Navy scored on its opening drive that ended with a 1-yard run by Abey. The Midshipmen then forced a three-and-out, and Perry finished an eight-play drive with a 22-yard touchdown run for a 14-7 lead.

Perry scored from 19 yards out and Abey concluded the first-half scoring with a 1-yard TD. By then, Reed's kickoff return was irrelevant.

QUARTER-BY-QUARTER	1	2	3	4	Final
Virginia (6-7)	7	0	0	0	7
Navy (7-6, 4-4 AAC)	14	14	14	7	49

SCORING SUMMARY

Virginia – 98-yd kickoff return Joe Reed (Mejia)

Navy – 1-yd run Zach Abey (Moehring)

Navy – 22-yd run Malcolm Perry (Moehring)

Navy – 19-yd run Malcolm Perry (Moehring)

Navy – 1-yd run Zach Abey (Moehring)

Navy – 5-yd run Zach Abey (Moehring)

Navy – 20-yd run Zach Abey (Moehring)

Navy – 1-yd run Zach Abey (Moehring)

Virginia	TEAM STATISTICS	Navy
11	First Downs	24
175	Total Offense	452
18-30	Rushes-Yardage	76-462
145	Yards Passing	0
16-36	Passing	0-1
1	Passes Had Int.	0
4-38.8	Punts-Avg.	3-32.0
3-2	Fumbles-Lost	0-0
4-40	Penalties	3-25

INDIVIDUAL LEADERS

Rushing: Virginia - Ellis 11-37, Reed 2-11, Benkert 4-(4), Team 1-(14). **Navy** - Perry 16-114, High 19-101, Abey 13-88, Josh Brown 5-47, Gariulo 5-40, Lewis 6-36, Bonner 3-15, Smith 4-8, Makekau 2-5, John Brown 1-2, Team 1-(2), Taylor 1-(2).

Passing (Comp-Att-Int, Yds): Virginia - Benkert 16-36-1, 145. Navy - Abey 0-1-0, 0, Perry 0-0-0, 0.

Receiving: Virginia - Zaccheaus 5-62, Levrone 3-27, Ellis 2-19, Dowling 2-15, Reed 2-12, Butts 2-10. Navy - None.

Interceptions: Virginia - None. Navy - S. Williams 1-0.

Sacks (#Yds): Virginia - Cook 0.5-6, Brown 0.5-5. Navy - Norton 1.0-6.

Tackles: Virginia - Blanding 16, Kiser 11, Thornhill 10, Mack 9, Peace 8. Navy - Wooten 5, Heflin 5, Norton 4, Sayles 4, Merchant 3, Davenport 3, K. Williams 3.







BOWL RECAPS

2019 LIBERTY BOWL

Navy 20, Kansas State 17

December 31, 2019 • Liberty Bowl Memorial Stadium

MEMPHIS, TENN.- Bijan Nichols kicked a 23-yard field goal with two seconds remaining and No. 21 Navy capitalized on a fourth-down gamble in the final minute to beat Kansas State 20-17 in the Liberty Bowl.

A Navy team with the nation's top-ranked rushing attack set up the winning score by completing a halfback option pass with less than 30 seconds left. The Midshipmen snapped the ball on fourth-and-3 from the Kansas State 46. Quarterback Malcolm Perry pitched to C.J. Williams, and he threw downfield to a wide-open Chance Warren for a 41-yard gain.

Perry, who rushed for 213 yards, spiked the ball with 5 seconds left to set up Nichols' field goal. Nichols had missed a 38-yarder earlier in the fourth guarter.

The victory enabled Navy (11-2) to tie a program record for wins and ensured the Midshipmen will finish a season in the AP Top 25 for just the third time in the last 56 years. Navy finished 18th in 2015 - when it also won 11 games - and was 24th in 2004

Navy went 3-10 last year and matched the second-biggest season-to-season improvement in win-loss record of any team in Football Bowl Subdivision history. Hawai'i owns the record by going 9-4 in 1999 after finishing 0-12 in 1998.

The Mids made that dramatic turnaround thanks largely to Perry, who capped a brilliant senior season with 28 carries and a touchdown pass.

Perry ran for 2,017 yards this season to set a Football Bowl Subdivision record for yards rushing by a quarterback. The record had been owned by Jordan Lynch, who ran for 1,920 yards for Northern Illinois in 2013.

Navy dominated much of the game but wasted a couple of opportunities to put it away. The Mids led 17-10 late in the third quarter when a holding penalty on Billy Honaker wiped out a 31-yard run by Perry that would have given them first-and-goal at the 2. Navy ended up punting.

Nichols then sent a 38-yard field goal attempt wide left with 8:26 left in the game. At that point, Navy was outgaining Kansas State, 351-83, but only led 17-10.

Kansas State finally got its offense going at that point, as Skylar Thompson connected with Wykeen Gill on a 15-yard completion and a 42-yard pass on back-to-back plays. Those long gains set up Thompson's 1-yard sneak that tied the game with 5:14 left

That set up Navy's dramatic winning drive.

QUARTER-BY-QUARTER	1	2	3	4	Final
Navy (11-2, 7-1 AAC)	3	7	7	3	20
Kansas State (8-5)	0	10	0	7	17

SCORING SUMMARY

Navy – 21-yd field goal Bijan Nichols

Kansas State – 66-yd punt return Phillp Brooks (Lynch)

Navy – 27-yd pass K. Makekau from Malcolm Perry (Nichols)

Kansas State - 39-yd field goal Blake Lynch

Navy – 20-yd run Chance Warren (Nichols)

Kansas State - 1-yd run Skyler Thompson (Lynch)

Navy - 23-yd field goal Bijan Nichols

Navy	TEAM STATISTICS	Kansas State
19	First Downs	10
421	Total Offense	170
54-323	Rushes-Yardage	27-46
98	Yards Passing	124
6-9	Passing	10-14
0	Passes Had Int.	0
3-39.3	Punts-Avg.	3-51.3
1-0	Fumbles-Lost	4-1
7-55	Penalties	5-40

INDIVIDUAL LEADERS

Rushing: Navy - Perry 28-213, C. Williams 2-34, Makekau 6-24, J. Carothers 13-22, C. Warren 1-20, Fells 2-9, N. Smith 1-1, Team 1-0. Kansas St. - Gilbert 8-39, Brown 3-13, Brooks 1-4, Wright 2-3, Thompson 9-3, Knowles 1-2, Trotter 1-2, Team 2-(20).

Passing (Comp-Att-Int, Yds): Navy - Perry 5-7-0, 57, Team 0-1-0, 0, C. Williams 1-1-0, 41. Kansas St. - Thompson 10-14-0, 124.

Receiving: Navy - Cooper 3-25, C. Warren 1-41, Makekau 1-27, R. Mitchell 1-5. Kansas St. - Knowles 5-47, Gill 2-57, Schoen 2-12, Long 1-4, Holtorf 0-4.

Interceptions: Navy - None. Kansas St. - None.

Sacks (#Yds): Navy - Fagot 2.0-3, Perkins 1.0-4. Kansas St. - Walker 1.0-4.

Tackles: Navy - Fagot 7, P. Carothers 6, Springer 4, Cromartie 4, Brennan 3, Kinley 3, McMorris 3, J. Warren 3. Kansas St. - Sullivan 11, Patton 8, Goolsby 8, Dishon 6, Mittie 6.



BOWL RECORDS

INDIVIDUAL RECORDS

RUSHING

Most Atte	empts	
30	Eddie Meyers vs. Ohio State	1981 Liberty Bowl
	Ricky Dobbs vs. Missouri	2009 Texas Bowl
Most Yar	ds Gained	
213	Malcolm Perry vs. Kansas State	2019 Liberty Bowl
Touchdo	wns	
5	Zach Abey vs. Virginia	2017 Military Bowl

PASSING

Most Atte	empts	
31	Roger Staubach vs. Texas	1964 Cotton Bowl
Most Con	npletions	
21	Roger Staubach vs. Texas	1964 Cotton Bowl
Most Yard	ds Gained	
277	Chris McCoy vs. California	1996 Aloha Bowl
Completion	on Percentage (minimum 10 attempts)	
.692	Chris McCoy (9-of-13) vs. California	1996 Aloha Bowl
Most TD I	Passes	
2	Marco Pagnanelli vs. Ohio State	1981 Liberty Bowl
	Lamar Owens vs. Colorado State	2005 Poinsettia Bowl
	Kaipo-Noa Kaheaku-Enhada vs. BC	2006 Meineke Bowl
	Kaipo-Noa Kaheaku-Enhada vs. Utah	2007 Poinsettia Bowl

RECEIVING

Most Rec	eptions	
9	Ed "Skip" Orr vs. Texas	1964 Cotton Bowl
Most Yar	ds Gained	
194	Cory Schemm vs. California	1996 Aloha Bowl
Touchdo	wn Receptions	
2	Reggie Campbell vs. Colorado State	2005 Poinsettia Bowl

TOTAL OFFENSE

Most Play	y S	
44	Ricky Dobbs vs. Missouri	2009 Texas Bowl
Total Offe	ense Yards	
388	Chris McCoy vs. California	1996 Aloha Bowl

PUNTING

Most Pun	its	
6	Greg Mather vs. Missouri	1961 Orange Bowl
Highest A	Avg. (min. 3)	
47.3	Alex Barta (3-142) vs. Louisiana Tech	2016 Armed Forces Bowl

PUNT RETURNS

Most Ret	urns	
3	Jason Tomlinson vs Boston Coll.	2006 Meineke Car Care Bowl
Most Ret	urn Yards	
31	Calvin Cass, Jr. vs. Louisiana Tech	2016 Armed Forces Bowl

KICKOFF RETURNS

KIUKU	KICKOTT KETOKIAS			
Most Ret	urns			
6	Gee Gee Greene vs. Arizona St.	2012 Kraft Fight Hunger		
Most Ret	urn Yards			
187	Gee Gee Greene vs. Arizona St.	2012 Kraft Fight Hunger		

INTERCEPTIONS

	Most Interceptions		
	2	Brendon Clements vs. Pittsburgh	2015 Military Bowl
	Most Yards Returned		
	62	Wyatt Middleton vs. Missouri	2009 Texas Bowl
	Most Tac	kles	
	20	Mike Rouser vs. Houston	1980 Garden State Bowl
ı			

SCORING

NΛ	act	Dai	ints
IVI	0 > 1	P()	11115

WOSt i Oil	11.5	
30	Reggie Campbell (5 TD's) vs. Colorado State	2005 Poinsettia Bowl
Most Tou	ichdowns	
5	Reggie Campbell vs. Colorado State	2005 Poinsettia Bowl
5	Zach Abey vs. Virginia	2017 Military Bowl
Field Goals Made		
3	Bob Tata vs. BYU	1978 Holiday Bowl
Field Goa	als Attempted	
3	Bob Tata vs. BYU	1978 Holiday Bowl
	Matt Harmon vs. Wake Forest	2008 EagleBank Bowl
Most PAT	Ts .	
7	Bennett Moehring vs. Virginia	2017 Military Bowl







BOWL RECORDS

TEAM RECORDS

FIRST DOWNS

33 vs. Colorado State 2005 Poinsettia Bowl

RUSHING

 Rushing Attempts
 76 vs. Virginia, 2017 Military Bowl

 Most Rushing Yards
 467 vs. Colorado State, 2005 Poinsettia Bowl

PASSING

Most Passing Attempts	34 vs. Texas, 1963 Cotton Bowl
Most Pass Completions	22 vs. Texas, 1963 Cotton Bowl
Most Passing Yards	395 vs. California, 1996 Aloha Bowl
Most Interceptions Thrown	4 vs. Missouri, 1961 Orange Bowl
	4 vs. Mississippi, 1955 Sugar Bowl

TOTAL OFFENSE

Most Yards — Total Offense 646 vs. California, 1996 Aloha Bowl

PUNTING

Most Punts 7 vs. Missouri, 1961 Orange Bowl

RETURNS

 Most Punt Returns
 5 vs. Rice, 1958 Cotton Bowl

 Most Kickoff Returns
 9 vs. Ariona State, 2012 Kraft Fight Hunger Bowl

INTERCEPTIONS

Most Interceptions 3 vs. Pittsburgh, 2015 Military Bowl

FUMBLES

Most Fumbles 4 vs. Utah, 2007 Poinsettia Bowl 4 vs. Middle Tennessee State, 2013 Armed Forces Bowl 4 vs. San Diego State, 2014 Poinsettia Bowl

PENALTIES

Most Penalties 9 vs. Rice, 1958 Cotton Bowl

SCORING

Most Points Scored	51 vs. Colorado State, 2005 Poinsettia Bowl
Most Points Allowed	62 vs. Arizona State, 2012 Kraft Fight Hunger Bowl
Most Touchdowns	7 vs. Colorado State, 2005 Poinsettia Bowl
	7 vs. Virginia, 2017 Military Bowl
Most Field Goals	3 vs. BYU, 1978 Holiday Bowl

 \star

LONGEST PLAYS

RUN

59 Malcolm Perry vs. Kansas State, 2019 Liberty Bowl

PASS

65 Bob Leszczynski-Phil McConkey vs. BYU, 1978 Holiday Bowl

PUNT

57 Greg Veteto vs. Utah, 2007 Poinsettia Bowl Alex Barta vs. Louisiana Tech, 2016 Armed Forces Bowl

FIELD GOAL

47 Matt Harmon vs. Wake Forest, 2008 EagleBank Bowl

INTERCEPTION RETURN

62 Wyatt Middleton vs. Missouri, 2009 Texas Bowl

FUMBLE RETURN

98 Greg Mather (TD) vs. Missouri, 1961 Orange Bowl

KICKOFF RETURN

95 Gee Gee Greene vs. Arizona State, 2012 Kraft Fight Hunger Bowl

PUNT RETURN

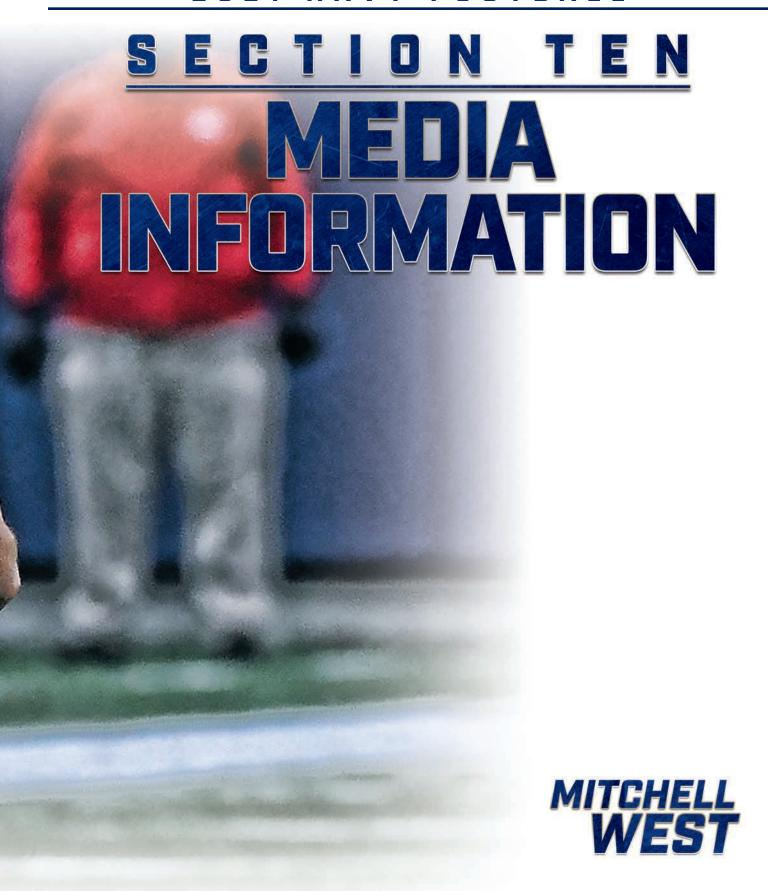
20 Ken Olson vs. Ohio State, 1981 Liberty Bowl







 \bigstar



MEDIA INFORMATION

WORKING PRESS

Admittance to the Navy-Marine Corps Memorial Stadium press box is limited to the working press only. The press box is located on the Blue (west) side of the stadium, while the TV box is located on the Gold (east) side of the stadium.

The photo work room is located in the Southwest corner of Navy-Marine Corps Memorial Stadium under the stands across from the Navy locker room.

PRESS CREDENTIALS

All requests for working press, photo and broadcast credentials for Navy home games should be made at www.navysports.com. Go to the Info Center on the football page and fill out the online form for media credentials. Please allow ample time for credentials to be mailed to you. Credentials not mailed can be picked up 90 minutes before kickoff at the will call window, located in the north end zone. If you would like your credentials federal-expressed to you please include a Fed-Ex account number, an overnight mailing address and a phone number or the form.

MASK POLICY

All members of the media who are NOT fully vaccinated are required to wear a mask covering their mouth and nose while in Navy-Marine Corps Memorial Stadium. Media members who are fully vaccinated and prefer to not wear a mask may do so.

PHOTOGRAPHERS

Still and newsreel photographers with hand-held equipment may work the sidelines and the goal line in both directions. Sideline credentials are issued to photographers representing daily newspapers, wire services, magazines and television stations or networks.

INTERVIEWS

All interviews with coaches and student-athletes on the football team must be arranged through Senior Associate Athletic Director for Sports Information Scott Strasemeier at least one day in advance.

RADIO

There are two radio booths in Navy-Marine Corps Memorial Stadium. One booth is reserved for the Navy Football Network, while the visiting team is assigned the other broadcast space.

COLLEGEPRESSBOX.COM

collegepressbox.com is the official media website for Division I football. Access and download weekly game notes, quotes, statistics, media guides, headshots, logos and more. Login information will be distributed to accredited media or you can apply for a password by sending an e-mail to: password@collegepressbox.com

WEB SITE

All 33 of Navy's varsity sports can be followed via the internet at http://www.navysports.com. Releases, game notes and general information will be continually updated on the Navy home page.



MEDIA INFORMATION

SPORTS INFORMATION



Scott Strasemeier
Senior Associate Athletic Director
for Sports Information

for Sports Information
~ Primary Football Contact ~

Strasemeier Phone Information

Cell: (443) 336-9023 Office: (410) 293-8775 Fax: (410) 293-8954

Michaud Phone Information

Cell: (410) 212-3761 Office: (410) 293-8773



Stacie Michaud

Assistant Athletic Director
for Sports Information

Secondary Football Contact ~



Justin Kischefsky
Assistant Athletic Director
for Sports Information



Mark Leddy
Director of Publications



Alex Lumb
Associate Sports
Information Director



Chris Whitehead
Assistant Sports
Information Director



Ryan Sargent
Assistant Sports
Information Director

STADIUM DIRECTIONS

From the North (Baltimore)

Take I 97 South to US 50 East
Exit US 50 at Rowe Blvd. (exit #24) and bear to the right
Navy-Marine Corps Memorial Stadium is on your right
Right on Farragut Avenue gives access to gates 1&2
Right on Taylor (second right) gives access to gates 5&6

From the West (Washington, D.C.)

Take US 50 East

Exit US 50 at Rowe Blvd. (exit #24) and bear to the right Navy-Marine Corps Memorial Stadium is on your right Right on Farragut Avenue gives access to gates 1&2 Right on Taylor Avenue (second right) gives access to gates 5&6

From the South

Take I 95 North to 495 East
Take I 495 East to 50 East
Exit US 50 at Rowe Blvd. (exit #24) and bear to the right
Navy-Marine Corps Memorial Stadium is on your right
Right on Farragut Avenue gives access to gates 1&2
Right on Taylor Avenue (second right) gives access to gates 5&6

From the East

Take US 50 West across the Bay Bridge
Exit US 50 at Rowe Blvd. (South)
Navy-Marine Corps Memorial Stadium is on your right
Right on Farragut Avenue gives access to gates 1&2
Right on Taylor Avenue (second right) gives access to gates 5&6



MEDIA OUTLETS

PRINT MEDIA

The Capital (Annapolis)

Bill Wagner (Beat Writer) 2000 Capital Drive Annapolis, Md. 21401 (410) 280-5926

The Baltimore Sun

Bill Wagner (Beat Writer) 300 East Cromwell Street Baltimore, Md. 21230 (410) 332-6200

The Washington Post

Kareem Copeland (Beat Writer) 1301 K Street, NW Washington, D.C. 20071 (202) 334-7350

The Washington Times

3600 New York Avenue, NE Washington, D.C. 20002 (202) 636-4939

Associated Press (Baltimore)

6207 Caswell Ridge Way Reisterstown, Md. (410) 215-5169

PressBox

3600 Clipper Mill Road Suite 300 Baltimore, Md. 21211 (410) 366-7272

What's Up? Media

201 Defense Highway Suite 203 Annapolis, Md. 21401 (410) 266-6287 Fax: (410) 224-4308

RADIO

WNAV Radio - 1430 AM/99.9 FM

236 Admiral Drive Annapolis, Md. 21401 (410) 263-1430 Fax: 268-5360

WBAL Radio - 1090 AM

Scott Wykoff (Navy Football Beat) 3800 Hooper Avenue Baltimore, Md. 21211 (410) 935-5334

WTOP 103.5 FM WFED Radio - 820, 1500 AM

3400 Idaho Avenue, NW Washington, D.C. 20016 (202) 895-5086 Fax: 895-5144

WXTG Radio - 102.1 FM/1490 AM

232 Business Park Drive Suite 120 Virginia Beach, Va. 23462 (757) 747-1021 Fax: 490-2755

106.7 FM The Fan/99.1 WNEW / ESPN 980

Chris Kinard (Program Director) 1015 Half Street SE #200 Washington, D.C. 20003

TELEVISION

Comcast SportsNet

7700 Wisconsin Avenue Suite 200 Bethesda, Md. 20814 (240) 223-6934

WBAL-TV Channel 11 (NBC)

3800 Hooper Avenue Baltimore, Md. 21211 (410) 338-1750 Fax: 467-6671

WBFF-TV Channel 45 (FOX)

2000 West 41st Street Baltimore, Md. 21211 (410) 467-5595 Fax: 467-5093

WJLA-TV Channel 7 (ABC)

1100 Wilson Boulevard Arlington, Va. 22209 (703) 236-9499 Fax: 236-9263

WJZ-TV Channel 13 (CBS)

Television Hill Baltimore, Md. 21211 (410) 578-7522 Fax: 578-0642

WMAR-TV Channel 2 (ABC)

6400 York Road Baltimore, Md. 21212 (410) 377-7558 Fax: 377-5321

WRC-TV Channel 4 (NBC)

4001 Nebraska Ave., NW Washington, D.C. 20016 (202) 885-4870 Fax: 885-4002

WTTG-TV Channel 5 (FOX)

5151 Wisconsin Ave., NW Washington, D.C. 20016 (202) 895-3026 Fax: 895-3133

WUSA-TV Channel 9 (CBS)

4100 Wisconsin Ave., NW Washington, D.C. 20016 (202) 895-5600 Fax: 363-6472



 \star





NAVY RADIO NETWORK

Pete Medhurst is in his ninth year as the Voice of Navy Football and has been with the Navy Radio Network since 1997 handling pregame, postgame, sideline and play-by-play duties for football and play-by-play for men's and women's basketball, men's and women's lacrosse, baseball, volleyball, swimming and wrestling.

Medhurst, born and raised in Anne Arundel County and a graduate of Southern High School, has been the play-by-play announcer for Navy basketball for the past 11 seasons and has been the voice of Navy lacrosse for the last 21 years. He is widely considered one of the top lacrosse announcers in the country.

Medhurst has also handled football play-by-play duties for HDNet and CBS Sports Network and lacrosse for ESPNU and the Big Ten Network. He has also filled in on radio broadcasts for the Washington Nationals and is the proud owner of a 2019 Washington National World Series ring.

Medhurst co-hosts a show with Chris Russell during drive time in Washington, DC on Sportstalk 980.

Joe Miller, who has been involved with the Navy Radio Network since 2001, enters his ninth year on the broadcast team and his third as the color analyst.

Miller, who was also born and raised in Anne Arundel County and is a Southern High School graduate, has worked with Medhurst on the football pregame and postgame shows and has been the play-by-play announcer for Navy men's and women's basketball, men's and women's lacrosse, men's and women's soccer and baseball.

Miller was the play-by-play announcer for Johns Hopkins lacrosse from 2004-12 where he called four NCAA Lacrosse Championships. Additionally, he's also called Maryland lacrosse on the Maryland Radio Network and has served as play-by-play announcer on the Comcast Network. Miller has also called games for D.C. United.

Keith Mills is in his third year with the Navy Football Radio Network serving as the sideline reporter.

A former Maryland Sportscaster of the Year, Mills joined the WBAL Sports team in 2006, part of a 40-year-local broadcasting career that began in June of 1979.

A multiple Edward R. Murrow and Emmy award winner, Keith began his journalism career at the Baltimore News American working for legendary Sports Editor John Steadman. He began his television career at WJZ TV as a sports producer in 1979 and eventually became an on-air sports reporter for the station.

In 1987, Keith joined the sports department at WMAR-TV as the weekend sports anchor before joining WBAL in 2006.

A graduate of Brooklyn Park High School and Towson University, Keith was the Monday through Friday sports anchor for the WBAL TV Morning Show while hosting a variety of special programming for WBAL TV, WBAL AM 1090 and 98 Rock radio before retiring in 2019.

Mills still does work for WBAL including Ravens pre-game and post-game shows and NFL draft, Preakness, Orioles and Navy Football.

Among some of his most memorable sports moments in Baltimore that Mills has covered include the last Orioles World Series championship in 1983, the Orioles last weekend at Memorial Stadium in September of 1991, both Ravens Super Bowls wins, Cal Ripken breaking Lou Gehrig's consecutive game streak and numerous Army-Navy football games.

A member of the Anne Arundel County Sports Hall of Fame and the Maryland Swimming Hall of Fame, Keith was also heavily involved in covering the Olympic Games, producing ABC's regional soccer tournament coverage in Annapolis during the 1984 games while documenting the many local athletes who went on to win Olympic gold medals: such as Theresa Andrews, Beth Botsford, Anita Nall and Michal Phelps in swimming, Carmelo Anthony and Angel McCoughtry in basketball and Matthew Centrowitz in track and field.

Extremely active in the community, Mills has coached a variety of amateur and high school sports while also serving a six-year term on the Board of Directors of Special Olympics Maryland while emceeing dozens of charitable and foundation events.

Scott Wykoff returns for his third year as the studio host on the Navy Football Radio Network.

For nearly two decades, Wykoff has been one of the most enthusiastic and recognizable voices in Baltimore radio.

Wykoff joined WBAL Radio in 2002 and his signature natural sound-rich stories and live coverage of breaking news and sports stories have been honored with some of the most coveted awards in broadcasting, including four National Edward R. Murrow awards from the RTDNA and two Best In Show honors from the prestigious National Headliner Awards.

Wykoff was the station's lead reporter for WBAL's National Thoroughbred Racing Association Eclipse Award winning coverage of the 2006 Preakness documenting Barbaro and the Kentucky Derby winning horse's breakdown in Baltimore and lifesaving surgery at the New Bolton Center in Kennett Square, PA.

In addition to covering the top story live on-location each weekday morning on WBAL Radio, Wykoff also covers the Ravens and Orioles, including Super Bowl XLVII in New Orleans. He reported back to Baltimore from the 2004, 2008 and 2012 Democratic and Republican National Conventions.

In addition to being a studio host for the Navy Football Radio Network, Wykoff is WBAL Radio's Navy Football beat reporter.

Before joining WBAL, Wykoff was a reporter at WMAL Radio in Washington, DC from 1992-2002. He covered a wide variety of news and sports stories in the Nation's Capital, including breaking news, the 9-11 attacks, the Redskins and the University of Maryland basketball team. While at WMAL, he won a National Edward R. Murrow Award for his coverage of the last game of Cal Ripken Jr's Hall of Fame career with the Orioles.

In 2010, Wykoff's extensive coverage of the Preakness and horse racing in Maryland earned him the prestigious Maryland Jockey Club's Old Hilltop Award. He joined the likes of legendary sports journalists like Red Smith and Jim McKay as winners of the Old Hilltop Award.

Wykoff was selected as "Baltimore's Best Radio News Reporter" by Baltimore Magazine In 2011.

THE NAVY FOOTBALL RADIO NETWORK

WBAL	Baltimore, Md.	1090 AM / 101.5 FM
WNAV	Annapolis, Md.	1430 AM / 99.9 FM

WFED Washington, D.C. 1500 AM / 820 AM /104.5 FM / 97.3

FM/94.3 FM

WBQH Washington, D.C. 1050 AM / 93.5 FM

WGH Norfolk, Va. 1310 AM /100.9 FM / 97.3 HD2-3

KWFN San Diego, Calif. 97.3 FM WJBT Jacksonville, Fla. 100.3 FM

Games are also available on SIRIUSXM and live streaming on the web sites of the network stations.





STADIUM POLICIES

ACCESSIBLE SEATING & PARKING

Specially constructed areas to accommodate wheelchair spectators are located throughout the lower level of the stadium. Specific tickets are needed to access these areas. Please contact or visit the Navy Ticket Office to arrange seating accommodations. Parking is available on the East and the West sides of the stadium to those with both a pre-paid parking pass and a state-issued handicapped license plate or placard.

AGE LIMIT POLICY

Children age two and under, who are sitting on the lap of an adult, do not need a valid game ticket. Children who have reached their third birthday must have a valid game ticket to gain entrance to the stadium and are permitted seating access only in their ticketed location.

ATMs

The Navy Federal Credit Union ATMs are located on both the Blue and Gold lower concourses.

CLEAR BAG POLICY

To provide a safer environment for the public and to significantly expedite fan entry into Navy Marine Corps Memorial Stadium, Navy Athletics will implement a new security policy regulating the size and type of bag that may be carried into the stadium on game day. Fans are encouraged not to bring any types of bags to games however the following will be permitted:

- Bags that are clear plastic, vinyl or PVC and do not exceed 12"x12"x6"
- One gallon clear plastic freezer bags (Ziploc bag or similar)
- Small clutch bags, with or without a handle or strap, that do not exceed 4.5"x
 6.5" (approximately the size of a hand)
- An exception will be made for medically necessary items or diaper bags (infant must be present) after proper inspection at the gate
- · Seat cushions without zipper and blankets

Prohibited bags include, but are not limited to: purses larger than a clutch bag, brief cases, backpacks, cinch bags, fanny packs, oversized totes, mesh bags, luggage of any kind, computer bags and cases, camera bags and cases, binocular cases or any bag larger than the permissible size.

CONCESSIONS

Concession stands are conveniently located throughout the stadium in the concourse areas. Vendors will serve the stands throughout the game.

E-CRUISERS COURTESY CARTS

Look for the eco-friendly E-Cruisers courtesy carts circulating through the parking lots and tailgating areas. These carts are available to assist you with getting around the parking lot and to and from the stadium as needed. Please do not hesitate to stop one of these carts to ask for assistance.

FIRST AID

Emergency medical treatment is available at the first aid stations located on the lower and upper levels on both the Blue and Gold sides. On the Blue side, the first aid stations are located on the South end behind sections 1 and 101. On the Gold side, first aid stations are located on the North end behind sections 25 and 125. Also available are emergency medical teams on both the upper and lower levels on both sides of the stadium on a roving basis. Contact the nearest usher to request medical assistance.

GATES OPEN

Gates at Navy-Marine Corps Memorial Stadium open two hours before kickoff.

LOST & FOUND

Items lost or found can be identified at the ticket office located in the North end zone. Lost items not claimed on game day can be claimed by calling (800) US4-NAVY.

MASK POLICY

All fans who are NOT fully vaccinated and are unable to maintain appropriate social distancing (6') are required to wear a mask covering their mouth and nose. Fans who are fully vaccinated and prefer to not wear a mask may do so.

MERCHANDISE

Merchandise is available on both the Blue & Gold Concourse (upper and lower), at the trailer outside the main ticket office located at the north end of the stadium and adjacent to the concession stand on the Northeast side of the stadium.

NON-PERMISSIBLE ITEMS

Bottles (glass or plastic), cans, thermoses, coolers, alcoholic beverages, outside food or drink, bags or backpacks larger than 12x12x12, folding chairs, umbrellas, professional cameras and tripods, noise makers, hanging banners/signs/sticks, chains, illegal substances, laser pointers, clothing containing vulgar language, large strollers, fireworks, aerosol cans, pets, pepper spray, firearms, drones and any item deemed by management to be dangerous or inappropriate.

SMOKING POLICY

Smoking is allowed only in the open-air areas in the Memorial Plaza at the north end of the Stadium and near the concession stand buildings at the south end of the Stadium near the two large Blue and Gold tents. Smoking is prohibited in all other areas of the Stadium.

TAILGATING

Tailgating is allowed for all cars parking in the stadium lots. Tailgating is permitted directly behind your car and may not interfere with adjacent parking spaces and/ or traffic lanes. Reserving parking spaces adjacent to your car in the parking lots is not permitted. Please refrain from littering in the parking lot and throw trash in the proper receptacles. Fans who do not exercise their tailgating privileges in a responsible manner will face forfeiture of their parking pass for the remainder of the season and possible cancellation of season ticket privileges for future seasons.

Organized and private tailgate locations are available on a game-by-game or season basis in the NavyFest area. For more information contact the Navy Group Sales Office at (410) 293-8743 or (410) 293-8791.

TICKETS

Tickets may be purchased 24 hours a day at www.NavySports.com. The game day ticket office is located at the Class of 1953 Pavilion in the North end zone of the stadium. The ticket office opens 2 1/2 hours prior to kickoff.

TICKET QUESTIONS

All ticket questions or problems can be answered at the main ticket office located at the Class of 1953 Pavilion in the North end zone of the stadium.

UMBRELLAS

Umbrellas are not permitted in Navy-Marine Corps Memorial Stadium.













9.4 MARSHALL ANNAPOLIS, MD.



9.11 AIR FORCE ANNAPOLIS, MD.



9.25 HOUSTON HOUSTON, TEXAS



10.2 UCF ANNAPOLIS, MD.



10.9 SMU ANNAPOLIS, MD.



10.14 MEMPHIS MEMPHIS, TENN.



10.23 CINCINNATI ANNAPOLIS, MD.



10.29 TULSA TULSA, OKLA.



11.6 NOTRE DAME SOUTH BEND, IND.



11.20 ECU ANNAPOLIS, MD.



11.27 TEMPLE PHILADELPHIA, PA.



12.11 ARMY EAST RUTHERFORD, N.J.

