# BOUTING BEIN

2022 Quick Lane Bowl Guide



# Falcons vs. Aggies

December 26, 2022 • 2:30 PM • Ford Field • Detroit, Mich.



#### BOWLING **QUICK LANE BOWL GUIDE**



#### **MEDIA INFORMATION**

| Table of Contents                     | 1    |
|---------------------------------------|------|
| Bowling Green's All-Time Bowl Results | 1    |
| Bowling Green Football Information    | 2    |
| Communications Information            | 2    |
| Depth Chart                           | 3    |
| Bowling Green Rosters                 | .4-5 |
| Pronunciation Guide                   | 5    |
| 2022 Postseason Honors                | 6    |
| BGSU Facts                            | 6    |
| QUICK LANE BOWL GAME NO               | TES  |
| Game Information                      |      |
| D. I. C. NIMOLI                       |      |

#### Bowling Green vs. NMSU...... 8 Team Notes ......9-20 ACC Standings/Preseason Poll........9 Active Reception Streak ...... 12 100-vd Rushing/Receiving Games 12 200/300 Passing Games ...... 12 Career Starts...... 14 2022 BGSU Opponents ...... 14 BGSU Overtime Games ......14 QB Matt McDonald......15 Head Coach Scot Loeffler......16 Season Honors & Awards ...... 17 DidYou Know? ...... 17 Game-By-Game Notables ...... 18 Opening Drives/Goal-to-Goal ......... 19 Starting Field Position...... 19 Penalties...... 19 NCAA & MAC Stat Leaders......20 Individual Statistics.....21-22 Team Statistics......23 Defensive Statistics......24 Game-By-Game Starters ......25 Statistical Leaders ......25 Season Drive & Turnover Analysis. 26 Takeaway Analysis ......26 All-Purpose Statistics ......29 Game-By-Game Statistics ......... 27-36 Team Game Highs/Lows ......37 Opp. Game Highs/Lows ......38 Individual Game Highs.....39 Participation......40 Drive Charts......41-42 Game-By-Game Summeries .....43-48 Career Highs......49-50 The Last Time ...... 51 Bowling Green Long Plays.....51

# **Bowling Green's All-Time Bowl Results**Bowling Green's All-Time Bowl Record: 5-8

| Date          | Bowl                 | Result                                |
|---------------|----------------------|---------------------------------------|
| Nov. 23, 1961 | Mercy                | Fresno State 36, Bowling Green 6      |
| Dec. 18, 1982 | California           | Fresno State 29, Bowling Green 28     |
| Dec. 14, 1985 | California           | Fresno State 51, Bowling Green 7      |
| Dec. 14, 1991 | California           | Bowling Green 28, Fresno State 21     |
| Dec. 18, 1992 | Las Vegas            | Bowling Green 35, Nevada 34           |
| Dec. 26, 2003 | Motor City           | Bowling Green 28, Northwestern 24     |
| Dec. 22, 2004 | GMAC                 | Bowling Green 52, Memphis 35          |
| Jan. 6, 2008  | GMAC                 | Tulsa 63, Bowling Green 7             |
| Dec. 30, 2009 | Humanitarian         | Idaho 43, Bowling Green 42            |
| Dec. 27, 2012 | Military             | San Jose State 29, Bowling Green 20   |
| Dec. 26, 2013 | Little Caesars Pizza | Pitt 30, Bowling Green 27             |
| Dec. 20, 2014 | Camellia             | Bowling Green 33, South Alabama 28    |
| Dec. 23, 2015 | GoDaddy              | Georgia Southern 58, Bowling Green 27 |
|               |                      |                                       |

#### 2022 SEASON IN REVIEW

| LULL ULAGOIT IIT IILTILIT |       |
|---------------------------|-------|
| Game-By-Game Summeries    | 43-48 |
| UCLA Recap                | 43    |
| Eastern Kentucky Recap    |       |
| Marshall Recap            |       |
| Mississippi State Recap   |       |
| Akron Recap               |       |
| Buffalo Recap             |       |
| Miami (OH) Recap          |       |
| Central Michigan Recap    |       |
| Western Michigan Recap    |       |
| Kent State Recap          |       |
| Toledo Recap              |       |
| Ohio Recap                |       |
| F                         |       |

| BOWL HISTORY                     |      |
|----------------------------------|------|
| BOWL HISTORY<br>All-Time Results | .110 |
| Bowl MVPs                        |      |
| 1961 Mercy Bowl                  | 52   |
| 1982 California Bowl             | 52   |
| 1985 California Bowl             |      |
| 1991 California Raisin Bowl      | 53   |
| 1992 Las Vegas Bowl              | 54   |
| 2003 Motor City Bowl             | 54   |
| 2004 GMAC Bowl                   |      |
| 2008 GMAC Bowl                   | 55   |
| 2009 Humanitarian Bowl           | 56   |
| 2012 Military Bowl               | 56   |
| 2013 Little Caesars Pizza Bowl   |      |
| 2014 Camellia Bowl               | 57   |
| 2015 GoDaddy Bowl                | 58   |
| All-time BGSÚ Bowl MVPs          | 58   |
| BGSU Bowl Game-by Game           | 59   |
| Individual BGSU Bowl Records     | 60   |
| Team BGSU Bowl Records           | 60   |
| BGSUTop-10 Bowl Performances     | 61   |
| •                                |      |

## **2022 BOWLING GREEN FOOTBALL INFORMATION**

#### **STRATEGIC COMMUNICATIONS**

#### VINCENT BRIEDIS

Asst. AD for Strategic Communications (Primary Football Contact)

Office: 419-372-7075 Mobile: 434-326-3792 vinceb@bgsu.edu @VincentBriedis



#### **MIKE CIHON**

Assoc. Director for Strategic Communications

Office: 419-372-0474 Mobile: 419-308-0691 mjcihon@bgsu.edu @MikeCihon



#### **KYLE EDMOND**

Assistant Director for Strategic Communications (Secondary Football Contact)

Office: 419-372-4027 Mobile: 419-618-3485 kedmond@bgsu.edu @kyleedmond7



#### **DAVID DIETRICH**

Strategic Communications Assistant

Mobile: 567-938-9138 ddietri@bgsu.edu @DDietrichBGSU

> MAILING ADDRESS Sebo Athletic Center 1610 Stadium Dr. Bowling Green, OH 43403

#### A QUICK LOOK AT BOWLING GREEN

|                       | Bowling Green, Ohio 43403            |
|-----------------------|--------------------------------------|
|                       | 1910<br>20,232                       |
| President             | Dr. Rodney Rogers                    |
|                       | Derek van der Merwe                  |
| Facutly Athletics Rep | Dr. Ray Schneider                    |
|                       | Dr. Donna Trautman                   |
| Nickname              | Falcons                              |
|                       | Freddie and Frieda Falcon            |
| Colors                | Orange and Brown                     |
| Song                  | Ay Ziggy Zoomba                      |
| -                     | Forward Falcons                      |
|                       | Alma Mater                           |
| Affiliations          | NCAA, Division I FBS                 |
|                       | -American Conference (East Division) |

#### **2022 COACHING STAFF**

| Coot Loofflor   | Lload Coash                               |
|-----------------|---|
|                 | Head Coach                                |
| Steve Morrison  | Associate Head Coach/ILBs                 |
| Eric Lewis      | Defensive Coordinator/Defensive Backs     |
|                 | Co-Offensive Coordinator/Tight Ends       |
| Max Warner      | Co-Offensive Coordinator/Quarterbacks     |
|                 | Special Teams Coordinator                 |
|                 |   |
| Julian Campenni | Defensive Run Game Coord./Defensive Line  |
| Chris Hedden    | .Offensive Run Game Coord./Offensive Line |
| Sammy Lawanson  | Outside Linebackers                       |
| Brian White     | Running Backs                             |
| KevinTolbert    | Football Strength and Conditioning Coach  |
| Mitch Fair      | Graduate Assistant (Defense)              |
| Pat Fogarty     | Graduate Assistant (Offense)              |
|                 | Graduate Assistant (Offense)              |
| BradyThomas     | Graduata Assistant (Defense)              |
| Drady Hiornas   | Graduate Assistant (Defense)              |

#### **STADIUM**

| Stadium Complex             | Doyt Perry Stadium                   |
|-----------------------------|--------------------------------------|
| Official Capacity           | 24,000                               |
|                             | 33,527 - Oct. 8, 1983 (UT 6, BGSU 3) |
| Playing Surface             | Shaw Sports Turf                     |
| Total Games Played at Site. | 290                                  |
|                             | 174-110-6 (.610345)                  |
| First Game at Site          | Oct. 1, 1966 (BGSU 13, Dayton 0)     |
|                             |                                      |

#### **FOOTBALL INFORMATION**

| 2022 Record         | 6-6                                      |
|---------------------|--|
| MAC Record (Finish) | 5-2 (T2nd)                               |
| Captains            | Karl Brooks, Walter Haire, Matt McDonald |
| Offensive Alignment | No Huddle Multiple                       |
| Defensive Alignment | Multiple                                 |
|                     |  |

#### **COACH SCOT LOEFFLER**

| Seasons             | 2019-present (2022 is | s his 4th season at BG) |
|---------------------|-----------------------|-------------------------|
| BGSU Record         |                       | 13-28 (four seasons)    |
| Overall Career Head | Coaching Record       | 13-28 (four seasons)    |
|                     |                       | 9-20 (.310) 29 games    |
|                     |                       | 4-8 (.333) 12 games     |
| Twitter             |                       | @CoachLoefflerBG        |

#### **PROGRAM HISTORY**

| First Year of Football | 1919 (2022 is the 104th season) |
|------------------------|---------------------------------|
| Total Number of Games  |                                 |
| All-Time Record        |                                 |
| Winning Seasons        | 60                              |
| Losing Seasons         | 38                              |
| .500 Seasons           | 5                               |

#### SOCIAL MEDIA • #AYZIGGY • #TOTHEMOON

| OOGIVE MIPPIV . MVI TI | GGI ' # I GI I I LIVIGGI V |
|------------------------|----------------------------|
| Twitter                | @BG Football               |
|                        | @CoachLoefflerBG           |
|                        | @BGathletics               |
| Instagram              | @BGSUFootball              |
|                        | @BGFalcons                 |
| Facebook               | BGSUFootball               |
|                        | BGFalcons                  |

#### **SUPPORT STAFF**

| Director of Football Operations                   | Damaris Linker |
|---|----------------|
| Dir. of Personnel/Recruiting                      |                |
| Assistant Director of Player Personnel/Recruiting |                |
| Athletic Trainer                                  | Dani Coppes    |



## **OFFENSE** (Multiple)

| WR (X)         0         Tyrone Broden         6-7         210         Jr.           18         Austin Osborne         6-2         210         Sr.           80         Jaedyn McKinstry         6-5         210         So.           LT         76         Kameren Stewart         6-6         285         Jr.           or         53         Tunde Fatukasi         6-5         300         So.           52         Jeremiah Banks-Wall         6-5         280         Jr.           LG         77         Jalen Grant         6-3         285         Jr.           72         Cade Zimmerly         6-1         295         So.           or         51         Cedric Dunbar II         6-5         325         Jr.           RG         64         Bronson Warner         6-3         305         So.           72         Cade Zimmerly         6-1         295         So.           RT         50         Alex Wollschlaeger         6-7         290         So.           72         Cade Zimmerly         6-1         295         So.           RT         50         Alex Wollschlaeger         6-7         290         So.   | Pos                  | No                       | Name                | Ht   | Wt  | Yr  |
|---|----------------------|--------------------------|---------------------|------|-----|-----|
| So  | WR (X) 0             |                          | Tyrone Broden       | 6-7  | 210 | Jr. |
| LT         76         Kameren Stewart         6-6         285         Jr.           or         53         Tunde Fatukasi         6-5         300         So.           52         Jeremiah Banks-Wall         6-5         280         Jr.           LG         77         Jalen Grant         6-3         285         Jr.           72         Cade Zimmerly         6-1         295         So.           or         51         Cedric Dunbar II         6-5         325         Jr.           C         55         Jakari Robinson         6-1         310         Sr.           77         Jalen Grant         6-3         285         Jr.           RG         64         Bronson Warner         6-3         305         So.           72         Cade Zimmerly         6-1         295         So.           RT         50         Alex Wollschlaeger         6-7         290         So.           TE (A)         88         Christian Sims         6-4         240         Sr.           44         Harold Fannin Jr.         6-4         240         Sr.           Or         9         Griffin Little         6-4         240         <  |                      | 18                       | Austin Osborne      | 6-2  | 210 | Sr. |
| or         53         Tunde Fatukasi         6-5         300         So.           52         Jeremiah Banks-Wall         6-5         280         Jr.           LG         77         Jalen Grant         6-3         285         Jr.           72         Cade Zimmerly         6-1         295         So.           or         51         Cedric Dunbar II         6-5         325         Jr.           C         55         Jakari Robinson         6-1         310         Sr.           77         Jalen Grant         6-3         285         Jr.           RG         64         Bronson Warner         6-3         305         So.           72         Cade Zimmerly         6-1         295         So.           RT         50         Alex Wollschlaeger         6-7         290         So.           TE (A)         88         Christian Sims         6-4         240         Sr.           44         Harold Fannin Jr.         6-4         240         Sr.           or         9         Griffin Little         6-4         240         So.           OB         3         Matt McDonald         6-3         210   |                      | 80                       | Jaedyn McKinstry    | 6-5  | 210 | So. |
| 52         Jeremiah Banks-Wall         6-5         280         Jr.           LG         77         Jalen Grant         6-3         285         Jr.           72         Cade Zimmerly         6-1         295         So.           or         51         Cedric Dunbar II         6-5         325         Jr.           C         55         Jakari Robinson         6-1         310         Sr.           77         Jalen Grant         6-3         285         Jr.           RG         64         Bronson Warner         6-3         305         So.           72         Cade Zimmerly         6-1         295         So.           RT         50         Alex Wollschlaeger         6-7         290         So.           ST         Cade Zimmerly         6-1         295         So.           RT         50         Alex Wollschlaeger         6-7         290         So.           RT         50         Alex Wollschlaeger         6-7         290         So.           TE (A)         88         Christian Sims         6-4         240         Sr.           44         Harold Fannin Jr.         6-4         240         Sr.  | LT                   | 76                       | Kameren Stewart     | 6-6  | 285 | Jr. |
| LG       77       Jalen Grant       6-3       285       Jr.         72       Cade Zimmerly       6-1       295       So.         or       51       Cedric Dunbar II       6-5       325       Jr.         C       55       Jakari Robinson       6-1       310       Sr.         77       Jalen Grant       6-3       285       Jr.         RG       64       Bronson Warner       6-3       305       So.         72       Cade Zimmerly       6-1       295       So.         RT       50       Alex Wollschlaeger       6-7       290       So.         51       Cedric Dunbar II       6-5       325       Jr.         TE (A)       88       Christian Sims       6-4       240       Sr.         44       Harold Fannin Jr.       6-4       240       Sr.         OB       3       Matt McDonald       6-3       210       Sr.         12       Camden Orth       6-3       210       Sr.         TB       19       Ta'ron Keith       5-10       195       So.         Or       5       Nick Mosley       5-10       200       So.  | or                   | 53                       | Tunde Fatukasi      | 6-5  | 300 | So. |
| 72 Cade Zimmerly 6-1 295 So.  or 51 Cedric Dunbar II 6-5 325 Jr.  C 55 Jakari Robinson 6-1 310 Sr.  77 Jalen Grant 6-3 285 Jr.  RG 64 Bronson Warner 6-3 305 So.  72 Cade Zimmerly 6-1 295 So.  RT 50 Alex Wollschlaeger 6-7 290 So.  51 Cedric Dunbar II 6-5 325 Jr.  TE (A) 88 Christian Sims 6-4 240 Sr.  44 Harold Fannin Jr. 6-4 230 Fr.  or 9 Griffin Little 6-4 240 So.  QB 3 Matt McDonald 6-3 210 Sr.  12 Camden Orth 6-3 230 Jr.  6 Drew Gunther 6-3 215 Jr.  TB 19 Ta'ron Keith 5-10 195 So.  28 Jaison Patterson 6-0 220 So.  or 5 Nick Mosley 5-10 200 So.  TE (Y) 10 Levi Gazarek 6-5 250 So.  89 Andrew Bench 6-5 250 Jr.  WR (Z) 1 Odieu Hiliare 6-0 180 Sr.  WR (Z) 1 Odieu Hiliare 6-0 180 Sr.  WR (Z) 1 Odieu Hiliare 6-2 210 Sr.  |                      | 52                       | Jeremiah Banks-Wall | 6-5  | 280 | Jr. |
| or         51         Cedric Dunbar II         6-5         325         Jr.           C         55         Jakari Robinson         6-1         310         Sr.           77         Jalen Grant         6-3         285         Jr.           RG         64         Bronson Warner         6-3         305         So.           72         Cade Zimmerly         6-1         295         So.           RT         50         Alex Wollschlaeger         6-7         290         So.           51         Cedric Dunbar II         6-5         325         Jr.           TE (A)         88         Christian Sims         6-4         240         Sr.           44         Harold Fannin Jr.         6-4         240         Sr.           44         Harold Fannin Jr.         6-4         240         So.           OB         3         Matt McDonald         6-3         210         Sr.           12         Camden Orth         6-3         230         Jr.           TB         19         Ta'ron Keith         5-10         195         So.           28         Jaison Patterson         6-0         220         So.           <  | LG                   | 77                       | Jalen Grant         | 6-3  | 285 | Jr. |
| C         55         Jakari Robinson         6-1         310         Sr.           77         Jalen Grant         6-3         285         Jr.           RG         64         Bronson Warner         6-3         305         So.           72         Cade Zimmerly         6-1         295         So.           RT         50         Alex Wollschlaeger         6-7         290         So.           51         Cedric Dunbar II         6-5         325         Jr.           TE (A)         88         Christian Sims         6-4         240         Sr.           44         Harold Fannin Jr.         6-4         240         Sr.           44         Harold Fannin Jr.         6-4         240         So.           QB         3         Matt McDonald         6-3         210         Sr.           12         Camden Orth         6-3         230         Jr.           B         Drew Gunther         6-3         215         Jr.           TB         19         Ta'ron Keith         5-10         195         So.           Or         5         Nick Mosley         5-10         200         So.           TE (Y)<  |                      | 72                       | Cade Zimmerly       | 6-1  | 295 | So. |
| 77         Jalen Grant         6-3         285         Jr.           RG         64         Bronson Warner         6-3         305         So.           72         Cade Zimmerly         6-1         295         So.           RT         50         Alex Wollschlaeger         6-7         290         So.           51         Cedric Dunbar II         6-5         325         Jr.           TE (A)         88         Christian Sims         6-4         240         Sr.           44         Harold Fannin Jr.         6-4         240         Sr.           44         Harold Fannin Jr.         6-4         230         Fr.           or         9         Griffin Little         6-4         240         So.           QB         3         Matt McDonald         6-3         210         Sr.           12         Camden Orth         6-3         230         Jr.           TB         19         Ta'ron Keith         5-10         195         So.           28         Jaison Patterson         6-0         220         So.           TE (Y)         10         Levi Gazarek         6-5         250         So. <t< td=""><td>or</td><td>51</td><td>Cedric Dunbar II</td><td>6-5</td><td>325</td><td>Jr.</td></t<>  | or                   | 51                       | Cedric Dunbar II    | 6-5  | 325 | Jr. |
| RG         64         Bronson Warner         6-3         305         So.           72         Cade Zimmerly         6-1         295         So.           RT         50         Alex Wollschlaeger         6-7         290         So.           51         Cedric Dunbar II         6-5         325         Jr.           TE (A)         88         Christian Sims         6-4         240         Sr.           44         Harold Fannin Jr.         6-4         230         Fr.           or         9         Griffin Little         6-4         240         So.           QB         3         Matt McDonald         6-3         210         Sr.           12         Camden Orth         6-3         230         Jr.           12         Camden Orth         6-3         215         Jr.           TB         19         Ta'ron Keith         5-10         195         So.           28         Jaison Patterson         6-0         220         So.           TE (Y)         10         Levi Gazarek         6-5         250         So.           TE (Y)         10         Levi Gazarek         6-5         250         Jr.   | С                    | 55                       | Jakari Robinson     | 6-1  | 310 | Sr. |
| 72         Cade Zimmerly         6-1         295         So.           RT         50         Alex Wollschlaeger         6-7         290         So.           51         Cedric Dunbar II         6-5         325         Jr.           TE (A)         88         Christian Sims         6-4         240         Sr.           44         Harold Fannin Jr.         6-4         230         Fr.           or         9         Griffin Little         6-4         240         So.           OB         3         Matt McDonald         6-3         210         Sr.           12         Camden Orth         6-3         230         Jr.           12         Camden Orth         6-3         215         Jr.           TB         19         Ta'ron Keith         5-10         195         So.           28         Jaison Patterson         6-0         220         So.           0r         5         Nick Mosley         5-10         200         So.           TE (Y)         10         Levi Gazarek         6-5         250         Jr.           WR (Z)         1         Odieu Hiliare         6-0         180         Sr.  |                      | 77                       | Jalen Grant         | 6-3  | 285 | Jr. |
| RT         50         Alex Wollschlaeger         6-7         290         So.           51         Cedric Dunbar II         6-5         325         Jr.           TE (A)         88         Christian Sims         6-4         240         Sr.           44         Harold Fannin Jr.         6-4         230         Fr.           or         9         Griffin Little         6-4         240         So.           QB         3         Matt McDonald         6-3         210         Sr.           12         Camden Orth         6-3         230         Jr.           6         Drew Gunther         6-3         215         Jr.           TB         19         Ta'ron Keith         5-10         195         So.           28         Jaison Patterson         6-0         220         So.           TE (Y)         10         Levi Gazarek         6-5         250         So.           TE (Y)         10         Levi Gazarek         6-5         250         Jr.           WR (Z)         1         Odieu Hiliare         6-0         180         Sr.           18         Austin Osborne         6-2         210         Sr. <td>RG</td> <td>64</td> <td>Bronson Warner</td> <td>6-3</td> <td>305</td> <td>So.</td> | RG                   | 64                       | Bronson Warner      | 6-3  | 305 | So. |
| 51         Cedric Dunbar II         6-5         325         Jr.           TE (A)         88         Christian Sims         6-4         240         Sr.           44         Harold Fannin Jr.         6-4         230         Fr.           or         9         Griffin Little         6-4         240         So.           OB         3         Matt McDonald         6-3         210         Sr.           12         Camden Orth         6-3         230         Jr.           6         Drew Gunther         6-3         215         Jr.           TB         19         Ta'ron Keith         5-10         195         So.           28         Jaison Patterson         6-0         220         So.           Or         5         Nick Mosley         5-10         200         So.           TE (Y)         10         Levi Gazarek         6-5         250         So.           WR (Z)         1         Odieu Hiliare         6-0         180         Sr.           WR (Z)         1         Odieu Hiliare         6-2         210         Sr.   |                      | 72 Cade Zimmerly         |                     | 6-1  | 295 | So. |
| TE (A)       88       Christian Sims       6-4       240       Sr.         44       Harold Fannin Jr.       6-4       230       Fr.         or       9       Griffin Little       6-4       240       So.         QB       3       Matt McDonald       6-3       210       Sr.         12       Camden Orth       6-3       230       Jr.         6       Drew Gunther       6-3       215       Jr.         TB       19       Ta'ron Keith       5-10       195       So.         28       Jaison Patterson       6-0       220       So.         or       5       Nick Mosley       5-10       200       So.         TE (Y)       10       Levi Gazarek       6-5       250       So.         89       Andrew Bench       6-5       250       Jr.         WR (Z)       1       Odieu Hiliare       6-0       180       Sr.         18       Austin Osborne       6-2       210       Sr.  | RT 50 Alex Wo        |                          | Alex Wollschlaeger  | 6-7  | 290 | So. |
| or       9       Griffin Little       6-4       230       Fr.         OB       3       Matt McDonald       6-3       210       Sr.         12       Camden Orth       6-3       230       Jr.         6       Drew Gunther       6-3       215       Jr.         TB       19       Ta'ron Keith       5-10       195       So.         28       Jaison Patterson       6-0       220       So.         or       5       Nick Mosley       5-10       200       So.         TE (Y)       10       Levi Gazarek       6-5       250       So.         89       Andrew Bench       6-5       250       Jr.         WR (Z)       1       Odieu Hiliare       6-0       180       Sr.         18       Austin Osborne       6-2       210       Sr.  |                      | 51                       | Cedric Dunbar II    | 6-5  | 325 | Jr. |
| or         9         Griffin Little         6-4         240         So.           QB         3         Matt McDonald         6-3         210         Sr.           12         Camden Orth         6-3         230         Jr.           6         Drew Gunther         6-3         215         Jr.           TB         19         Ta'ron Keith         5-10         195         So.           28         Jaison Patterson         6-0         220         So.           or         5         Nick Mosley         5-10         200         So.           TE (Y)         10         Levi Gazarek         6-5         250         So.           89         Andrew Bench         6-5         250         Jr.           WR (Z)         1         Odieu Hiliare         6-0         180         Sr.           18         Austin Osborne         6-2         210         Sr.  | TE (A)               | TE (A) 88 Christian Sims |                     | 6-4  | 240 | Sr. |
| QB       3       Matt McDonald       6-3       210       Sr.         12       Camden Orth       6-3       230       Jr.         6       Drew Gunther       6-3       215       Jr.         TB       19       Ta'ron Keith       5-10       195       So.         28       Jaison Patterson       6-0       220       So.         or       5       Nick Mosley       5-10       200       So.         TE (Y)       10       Levi Gazarek       6-5       250       So.         89       Andrew Bench       6-5       250       Jr.         WR (Z)       1       Odieu Hiliare       6-0       180       Sr.         18       Austin Osborne       6-2       210       Sr.  |                      | 44 Harold Fannin Jr.     |                     | 6-4  | 230 | Fr. |
| 12       Camden Orth       6-3       230       Jr.         6       Drew Gunther       6-3       215       Jr.         TB       19       Ta'ron Keith       5-10       195       So.         28       Jaison Patterson       6-0       220       So.         or       5       Nick Mosley       5-10       200       So.         TE (Y)       10       Levi Gazarek       6-5       250       So.         89       Andrew Bench       6-5       250       Jr.         WR (Z)       1       Odieu Hiliare       6-0       180       Sr.         18       Austin Osborne       6-2       210       Sr.   |                      |                          | Griffin Little      | 6-4  | 240 | So. |
| 6         Drew Gunther         6-3         215         Jr.           TB         19         Ta'ron Keith         5-10         195         So.           28         Jaison Patterson         6-0         220         So.           or         5         Nick Mosley         5-10         200         So.           TE (Y)         10         Levi Gazarek         6-5         250         So.           89         Andrew Bench         6-5         250         Jr.           WR (Z)         1         Odieu Hiliare         6-0         180         Sr.           18         Austin Osborne         6-2         210         Sr.  | QB                   | 3                        | Matt McDonald       | 6-3  | 210 | Sr. |
| TB       19       Ta'ron Keith       5-10       195       So.         28       Jaison Patterson       6-0       220       So.         or       5       Nick Mosley       5-10       200       So.         TE (Y)       10       Levi Gazarek       6-5       250       So.         89       Andrew Bench       6-5       250       Jr.         WR (Z)       1       Odieu Hiliare       6-0       180       Sr.         18       Austin Osborne       6-2       210       Sr.   | 12 Camden O          |                          | Camden Orth         | 6-3  | 230 | Jr. |
| 28 Jaison Patterson 6-0 220 So.  or 5 Nick Mosley 5-10 200 So.  TE (Y) 10 Levi Gazarek 6-5 250 So.  89 Andrew Bench 6-5 250 Jr.  WR (Z) 1 Odieu Hiliare 6-0 180 Sr.  18 Austin Osborne 6-2 210 Sr.  |                      | 6                        | Drew Gunther        | 6-3  | 215 | Jr. |
| or         5         Nick Mosley         5-10         200         So.           TE (Y)         10         Levi Gazarek         6-5         250         So.           89         Andrew Bench         6-5         250         Jr.           WR (Z)         1         Odieu Hiliare         6-0         180         Sr.           18         Austin Osborne         6-2         210         Sr.   | TB                   | 19                       | Ta'ron Keith        | 5-10 | 195 | So. |
| TE (Y)       10       Levi Gazarek       6-5       250       So.         89       Andrew Bench       6-5       250       Jr.         WR (Z)       1       Odieu Hiliare       6-0       180       Sr.         18       Austin Osborne       6-2       210       Sr.   |                      | 28                       | Jaison Patterson    | 6-0  | 220 | So. |
| 89         Andrew Bench         6-5         250         Jr.           WR (Z)         1         Odieu Hiliare         6-0         180         Sr.           18         Austin Osborne         6-2         210         Sr.  | or                   | 5                        | Nick Mosley         | 5-10 | 200 | So. |
| WR (Z) 1 Odieu Hiliare 6-0 180 Sr.<br>18 Austin Osborne 6-2 210 Sr.   | TE (Y)               | 10                       | Levi Gazarek        | 6-5  | 250 | So. |
| 18 Austin Osborne 6-2 210 Sr.   |                      | 89 Andrew Bench          |                     | 6-5  | 250 | Jr. |
|   | WR (Z) 1 Odieu Hilia |                          | Odieu Hiliare       |      | 180 | _   |
| 8 Jhaylin Embry 6-0 180 So.   |                      |                          |                     | -    |     | _   |
|   |                      | 8                        | Jhaylin Embry       | 6-0  | 180 | So. |

## **DEFENSE (Multiple)**

| Doo   | No  | Nama                 | Ш4            | Wt  | V.        |
|-------|-----|----------------------|---------------|-----|-----------|
| Pos   |     | Name<br>Welter Heire | <b>Ht</b> 6-3 | 275 | Yr<br>Sr. |
|       |     | Walter Haire         |               | _   |           |
|       |     | Dontrez Brown        | 6-3           | 295 | Jr.       |
| NG 54 |     | Anthony Hawkins      | 6-2           | 290 | Jr.       |
|       | 35  | Billie Roberts       | 6-5           | 290 | So.       |
| DE    | 11  | Karl Brooks          | 6-4           | 300 | Sr.       |
|       | 33  | Jordan Porter        | 6-4           | 260 | Jr.       |
| RLB   | 6   | Bryce Brand          | 6-0           | 250 | Sr.       |
|       | 14  | Demetrius Hardamon   | 6-4           | 235 | Sr.       |
| or    | 30  | Cashius Howell       | 6-4           | 235 | R-Fr.     |
| WLB   | 23  | Darren Anders        | 6-0           | 230 | Jr.       |
|       | 12  | JB Brown             | 6-2           | 230 | Jr.       |
| MLB   | 2   | Brock Horne          | 6-1           | 235 | Jr.       |
| or    | 17  | DJTaylor             | 6-1           | 235 | Sr.       |
|       | 24  | Diego Neri           | 6-2           | 235 | So.       |
| SLB   | 9   | Blaine Spires        | 6-2           | 240 | Jr.       |
|       | 13  | Charles Rosser       | 6-3           | 220 | So.       |
| LC    | 4   | Deshawn Jones Jr.    | 5-11          | 180 | So.       |
|       | 10  | Jordan Oladokun      | 6-0           | 185 | So.       |
| BS    | 3   | Chris Bacon          | 6-1           | 195 | Sr.       |
|       | 26  | Davion Daniels       | 6-0           | 190 | Jr.       |
| or    | 32  | Patrick Day          | 5-11          | 190 | Jr.       |
| FS    | 0   | Jordan Anderson      | 5-10          | 200 | Sr.       |
|       | 8   | Trent Simms          | 6-0           | 205 | So        |
| RC    | 10  | Jordan Oladokun      | 6-0           | 185 | So.       |
| 18    |     | Jalen Burton         | 5-10          | 190 | So.       |
| SPECI | ALT | EAMS                 |               |     |           |
| P     | 99  | Sami Sir             | 6-2           | 210 | Fr.       |
| •     |     | Mason Lawler         | 6-3           | 220 | Sr.       |
| PK    | 93  | Mason Lawler         | 6-3           | 220 | Sr.       |
|       | 35  | Owen Rozanc          | 5-11          | 190 | Sr.       |
| КО    | 93  | Mason Lawler         | 6-3           | 220 | Sr.       |
| 110   | 35  | Owen Rozanc          | 5-11          | 190 | Sr.       |
| Hold  | 43  | Jack Sauder          | 5-10          | 175 | So.       |
| Holu  | 99  | Sami Sir             | 6-2           | 210 | Fr.       |
| LS    | 47  | George Carlson       | 6-1           | 215 | R-Fr.     |
| LU    | 46  | James Miller         | 6-1           | 220 | Jr.       |
| PR    | 8   |                      | 6-0           | 180 | So.       |
|       |     | Jhaylin Embry        |               |     |           |
| V∩P   | 14  | Jake Rogers          | 5-9           | 180 | Jr.       |
| KOR   | 19  | Ta'ron Keith         | 5-10<br>5-10  | 195 | So.       |
|       | 5   | Nick Mosley          | 5-10          | 200 | So.       |

#### BOWLING GREEN FOOTBALL ROSTERS

| No.             | Name                               | Pos      | Ht                  | Wt         | Yr         | Hometown                              | High School/Previous School              | No.      | NamePos.                                   |
|-----------------|------------------------------------|----------|---------------------|------------|------------|---------------------------------------|--|----------|--|
| 0               | Jordan Anderson***                 | S        | 5-10                | 200        | Sr.        | Detroit, Mich.                        | Harper Woods                             | 98       | Alan AnayaK                                |
| _0_             | Tyrone Broden**                    | WR       | 6-7                 | 210        | Jr.        | Detroit, Mich.                        | West Bloomfield                          | 23       | Darren Anders***ILB                        |
| _1_             | Odieu Hiliare                      | WR       | 6-0                 | 180        | Sr.        | Belle Glade, Fla.                     | Glades Central/Alabama A&M               | 0        | Jordan Anderson***S                        |
| 2               | Brock Horne**                      | LB       | 6-1                 | 235        | Jr.        | Romeo, Mich.                          | Romeo                                    | 3        | Chris BaconS                               |
| 3               | Chris Bacon                        | S        | 6-1                 | 195        | Sr.*       | Atlanta, Ga.                          | Westlake/Georgia State                   | 7        | Owen BainbridgeQB                          |
| 3               | Matt McDonald** Deshawn Jones Jr.* | QB       | 6-3                 | 210        | Sr.*       | Newport Beach, Calif.                 | Mission Viejo/Boston College             | 52       | Jeremiah Banks-Wall** .OT                  |
| 4               | Nick Mosley*                       | CB<br>RB | <u>5-11</u><br>5-10 | 180<br>200 | So.        | Akron, Ohio Pickerington, Ohio        | East CLC Pickerington Central            | 89<br>81 | Andrew Bench**TE                           |
| <u>5</u><br>6   | Bryce Brand*                       | OLB      | 6-0                 | 250        | Sr.*       | Detroit, Mich.                        | Clayton Valley Charter/West Virginia     | 48       | Bryce BoyerTE<br>Myles BradleyOLB          |
| 6               | Drew Gunther                       | QB       | 6-3                 | 215        | Jr.        | Chester Springs, Pa.                  | Malvern Prep/Syracuse                    | 6        | Bryce Brand*OLB                            |
| 7               | Owen Bainbridge                    | QB       | 6-4                 | 210        | Fr.        | Stow, Ohio                            | Stow-Munroe Falls                        | 0        | Tyrone Broden** WR                         |
| 8               | Jhaylin Embry*                     | WR       | 6-0                 | 180        | So.        | Jacksonville, Fla.                    | Sandalwood                               | `11      | Karl Brooks**** DL                         |
| 8               | Trent Simms**                      | S        | 6-0                 | 205        | So.        | Toledo, Ohio                          | Sylvania Northyiew                       | `60      | Dontrez Brown** DL                         |
| 9               | Griffin Little                     | TE       | 6-4                 | 240        | So.        | Fort Wayne, Ind.                      | Homestead                                | 12       | JB Brown**ILB                              |
| 9               | Blaine Spires**                    | OLB      | 6-2                 | 240        | Jr.        | Youngstown, Ohio                      | East                                     | 65       | Jake BurnsOG                               |
| 10              | Levi Gazarek*                      | TE       | 6-5                 | 250        | So.        | North Baltimore, Ohio                 | North Baltimore                          | `18      | Jalen Burton*CB                            |
| 10              | Jordan Oladokun                    | CB       | 6-0                 | 185        | So.        | Tampa, Fla.                           | Gaither/Samford                          | 47       | George CarlsonLS                           |
| 11              | Karl Brooks****                    | DL       | 6-4                 | 300        | Sr.*       | Lansing, Mich.                        | Lansing Sexton                           | 23       | Ty CookWR                                  |
| 12              | JB Brown**                         | ILB      | 6-2                 | 230        | Jr.        | Hughes, Ark.                          | Har-Ber                                  | 85       | Cavon Croom**WR                            |
| 12              | Camden Orth                        | QB       | 6-3                 | 230        | Jr.        | Gainesville, Fla.                     | Buchholz/LIU                             | 26       | Davion Daniels**S                          |
| 13              | Nick Niehoff                       | WR       | 6-2                 | 185        | Jr.        | Mason, Ohio                           | Mason                                    | 32       | Patrick Day**S                             |
| 13              | Charles Rosser*                    | OLB      | 6-3                 | 220        | So.        | Cleveland, Ohio                       | Benedictine                              | `86      | lan DrummondTE                             |
| 14              | Demetrius Hardamon                 |          | 6-4                 | 235        | Sr.*       | Beavercreek, Ohio                     | Beavercreek/Georgetown College (Ky.)     | `51      | Cedric Dunbar II OT                        |
| 14              | Jake Rogers***                     | WR       | 5-9                 | 180        | Jr.        | Medina, Ohio                          | Highland                                 | 8        | Jhaylin Embry*WR                           |
| 15              | Avi McGary*                        | OLB      | 6-2                 | 200        | Jr.        | Cincinnati, Ohio                      | Lakota East                              | `44      | Harold Fannin JrTE                         |
| 16              | Willie Jones                       | CB       | 6-2                 | 190        | R-Fr.      | Chicago, III.                         | Wendell Phillips Academy                 | `53      | Tunde Fatukasi OT                          |
| 17              | Tae'Shaun Johnson                  | WR       | 5-11                | 190        | R-Fr.      | Toledo, Ohio                          | Central Catholic                         | `79      | Darius GaddyOT                             |
| 17              | DJTaylor<br>Jalen Burton*          | ILB      | 6-1                 | 235        | Sr.*       | Belvidere, Tenn.                      | Huntland/Wake Forest                     | 10       | Levi Gazarek*TE                            |
| 18              | Austin Osborne*                    | CB<br>WR | 5-10<br>6-2         | 195<br>210 | So.<br>Sr. | Waukegan, III.                        | Carmel Catholic Mission Viejo/Washington | 77<br>6  | Jalen Grant**OG                            |
| 18<br>19        | Ta'ron Keith*                      | RB       | 5-10                | 195        | So.        | DeLand, Fla.                          | Mainland                                 | 56       | Drew GuntherQB<br>Walter Haire*** DL       |
| 19              | Darius Lorfils                     | CB       | 6-2                 | 175        | Fr.        | Germantown, Md.                       | Northwest                                | 14       | Demetrius Hardamon* .OLB                   |
| 20              | Jalen Huskey                       | CB       | 6-1                 | 180        | Fr.        | Gaithersburg, Md.                     | Quince Orchard                           | 54       | Anthony Hawkins**. DL                      |
| 20              | Jamal Johnson*                     | RB       | 5-10                | 195        | So.        | Frankford, III.                       | Lincoln-Way East                         | 45       | Rocco HicksTE                              |
| 22              | Joseph Sipp Jr.                    | ILB      | 6-0                 | 215        | Fr.        | Tampa, Fla.                           | Hillsborough                             | 1        | Odieu HiliareWR                            |
| 23              | Darren Anders***                   | ILB      | 6-0                 | 230        | Sr.        | North Olmsted, Ohio                   | North Olmsted                            | 83       | Jalen HollyWR                              |
| 23              | Ty Cook                            | WR       | 6-1                 | 165        | So.        | Pickerington, Ohio                    | Pickerington North                       | 2        | Brock Horne**ILB                           |
| 24              | Diego Neri*                        | LB       | 6-2                 | 230        | So.        | Cincinnati, Ohio                      | Cincinnati Northwest                     | 87       | Princeton HoskinsWR                        |
| 24              | BraxtonTodd                        | RB       | 6-0                 | 205        | Fr.        | Martinsburg, W.Va.                    | Martinsburg                              | 30       | Cashius HowellOLB                          |
| 25              | Jaylen Jennings                    | RB       | 5-10                | 195        | Fr.        | Columbus, Ohio                        | Harvest Preparatory School               | 20       | Jalen Huskey CB                            |
| 25              | Canaan Williams                    | OLB      | 6-2                 | 205        | Fr.        | Waldorf, Md.                          | Rock Creek Christian Academy             | 36       | Jordan Jackson RB                          |
| 26              | Davion Daniels**                   | S        | 5-10                | 190        | Jr.        | Hubbard, Ohio                         | Hubbard                                  | 25       | Jaylen Jennings RB                         |
| 26              | Trey Johnson                       | RB       | 6-0                 | 190        | Fr.        | Frankfort, III.                       | Lincoln-Way East                         | 20       | Jamal Johnson* RB                          |
| 27              | Nic Kilbride                       | WR       | 6-3                 | 230        | So.        | Perrysburg, Ohio                      | Perrysburg                               | 17       | Tae'Shaun Johnson.WR                       |
| 28              | Jaison Patterson*                  | RB       | 6-0                 | 220        | So.        | Jacksonville, Fla.                    | Edward H. White                          | 26       | Trey JohnsonRB                             |
| 30              | Cashius Howell                     | OLB      | 6-4                 | 235        | R-Fr.      | Kansas City, Mo.                      | Rockhurst                                | 4        | Deshawn Jones Jr.*. CB                     |
| 30              | PaSean Wimberly* Patrick Day**     | RB<br>S  | 5-10<br>5-11        | 175<br>190 | Jr.<br>Jr. | Toledo, Ohio<br>Hilliard, Ohio        | Whitmer<br>Bradley                       | 16<br>54 | Willie Jones CB                            |
| 32<br>33        | Jordan Porter**                    | DL       | 6-4                 | 260        | Jr.<br>Jr. | Muskegon, Mich.                       | Muskegon                                 | 19       | Delonus Kabir OG<br>Ta'ron Keith* RB       |
| 34              | Adrian Wilson*                     | DL       | 6-5                 | 260        | So.        | Tinley Park, III.                     | Lincoln-Way East                         | 38       | Dierre Kelly* DL                           |
| 35              | Billie Roberts**                   | DL       | 6-5                 | 290        | So.        | Muskegon, Mich.                       | Muskegon                                 | 27       | Nic KilbrideWR                             |
| 35              | Owen Rozanc                        | PK       | 5-11                | 190        | Sr.*       | Sheffield Lake, Ohio                  | Brookside/West Liberty                   | 93       | Mason Lawler*** P/PK                       |
| 36              | Jordan Jackson                     | RB       | 6-0                 | 200        | Fr.        | Daytona, Fla.                         | Mainland/Army Prep                       | 9        | Griffin LittleTE                           |
| 37              | Victor Vazquez                     | S        | 5-10                | 180        | R-Fr.      | Miami, Fla.                           | Florida Christian                        | 19       | Darius Lorfils CB                          |
| 38              | Dierre Kelly*                      | DL       | 6-2                 | 270        | So.        | Gary, Ind.                            | Merrillville                             | 3        | Matt McDonald** QB                         |
| 39              | Markim McKinnie                    | DB       | 5-11                | 175        | Fr.        | Akron, Ohio                           | Archbishop Hoban                         | ,15      | Avi McGary*OLB                             |
| 40              | Ethan Warner                       | PK       | 5-9                 | 165        | Fr.        | Bowling Green, Ohio                   | Bowling Green                            | 39       | Markim McKinnie DB                         |
| 41              | Justin Schiets                     | ILB      | 5-11                | 225        | Jr.        | Woodville, Ohio                       | Toledo Central Catholic                  | 80       | Jaedyn McKinstryWR                         |
| 43              | Jack Sauder                        | K        | 5-10                | 175        | So.        | Franklin, Tenn.                       | Battleground Academy                     | 90       | Davonte Miles DL                           |
| 44              | Harold Fannin Jr.                  | TE       | 6-4                 | 230        | Fr.        | Canton, Ohio                          | McKinley                                 | 46       | James Miller**ILB                          |
| 45              | Rocco Hicks                        | TE       | 6-4                 | 250        | R-Fr.      | Overland Park, Kan.                   | Blue Valley West                         | 5        | Nick Mosley*RB                             |
| 46              | James Miller**                     | ILB      | 6-1                 | 220        | Jr.        | Gaylord, Mich.                        | Gaylord                                  | 24       | Diego Neri*ILB                             |
| 47              | George Carlson                     | LS       | 6-1                 | 215        | R-Fr.      | Woodstock, III.                       | Marian Central                           | 13       | Nick NiehoffWR                             |
| 48              | Myles Bradley                      | OLB      | 6-0                 | 220        | <u>Fr.</u> | Mansfield, Ohio                       | Mansfield                                | 10       | Jordan Oladokun CB                         |
| 50              | Alex Wollschlaeger*                | OT       | 6-7                 | 290        | So.        | Aurora, III.                          | Oswego East                              | 12       | Camden OrthQB                              |
| 51              | Cedric Dunbar II                   | OT       | 6-5                 | 325        | Jr.        | Natchez, Miss.                        | Cathedral/Jackson State                  | 18       | Austin Osborne*WR                          |
| 51              | Chris Williams                     | ILB      | 6-2                 | 205        | So.        | Alpharetta, Ga.                       | King's Ridge Christian                   | 91       | Nate PabstDL                               |
| <u>52</u>       | Jeremiah Banks-Wall**              |          | 6-5                 | 280        | Jr.        | Chicago, III.                         | Montini Catholic                         | 57       | Alex Padgett OT                            |
| <u>52</u>       | Kitione Tau<br>Tunde Fatukasi      | DL<br>OT | 6-0<br>6-5          | 285        | Jr.        | Concord, Calif.                       | Pittsburg/Lance CC                       | 28       | Jaison Patterson* RB<br>Jordan Porter** DL |
| <u>53</u><br>54 | Anthony Hawkins**                  | OT<br>DL | 6-2                 | 300<br>290 | So.<br>Jr. | Far Rockaway, N.Y.<br>Mansfield, Ohio | Erasmus Hall/Rutgers Mansfield Senior    | 33<br>93 | Billie Roberts** DL                        |
| 54<br>54        | Delonus Kabir                      | OG       | 6-3                 | 325        | So.        | Belle Glade, Fla.                     | Pahokee/Florida A&M                      | 55       | Jakari Robinson                            |
| 55<br>55        | Jakari Robinson                    | C        | 6-1                 | 310        | Sr.*       | Talladega, Ala.                       | Munford/Memphis                          | 14       | Jake Rogers***WR                           |
| <u> </u>        | CURUIT HUDINGUII                   |          | V 1                 | 010        | O1.        | ranuuoyu, Alui                        | mamora/mornpina                          | '-       | Caro nogora VVII                           |

| No. |                   | Pos  | Ht   | Wt  | Yr    | Hometown            | High School/Previous School    |
|-----|-------------------|------|------|-----|-------|---------------------|--------------------------------|
| 56  | Walter Haire***   | DL   | 6-3  | 275 | Sr.*  | Indianapolis, Ind.  | North Central                  |
| 57  | Alex Padgett      | OT   | 6-6  | 315 | R-Fr. | Avon Lake, Ohio     | Avon Lake                      |
| 60  | Dontrez Brown**   | DL   | 6-3  | 295 | Jr.   | Fremont, Ohio       | Fremont Ross                   |
| 64  | Bronson Warner    | OG   | 6-3  | 305 | Jr.   | Chaska, Minn.       | Eden Prairie/Abilene Christian |
| 65  | Jake Burns        | OG   | 6-2  | 300 | So.   | Akron, Ohio         | Archbishop Hoban/Cincinnati    |
| 72  | Cade Zimmerly*    | C/OG | 6-1  | 295 | So.   | Perrysburg, Ohio    | Perrysburg                     |
| 76  | Kameren Stewart   | OT   | 6-6  | 285 | Jr.   | Irmo, S.C.          | Dutch Fork/Coastal Carolina    |
| 77  | Jalen Grant**     | OG   | 6-3  | 285 | Jr.   | Chicago III.        | Mount Carmel                   |
| 79  | Darius Gaddy      | OT   | 6-9  | 330 | R-Fr. | Atlanta, Ga.        | Meadowcreek/SW Ohio Prep       |
| 80  | Jaedyn McKinstry  | WR   | 6-5  | 210 | So.   | Fremont, Ohio       | St. John's Jesuit              |
| 81  | Bryce Boyer       | TE   | 6-3  | 230 | So.   | Whitehouse, Ohio    | Anthony Wayne                  |
| 82  | Zach Russell      | TE   | 6-3  | 250 | R-Fr. | East Point, Ky.     | Johnson Central                |
| 83  | Jalen Holly       | WR   | 6-0  | 190 | Fr.   | River Rouge, Mich.  | River Rouge                    |
| 85  | Cavon Croom**     | WR   | 6-0  | 195 | Sr.*  | Sandusky, Ohio      | Sandusky                       |
| 86  | lan Drummond      | TE   | 6-4  | 240 | Jr.   | Lewis Center, Ohio  | Olentangy/Elon                 |
| 87  | Princeton Hoskins | WR   | 5-10 | 185 | So.   | Reynoldsburg, Ohio  | Reynoldsburg                   |
| 88  | Christian Sims*** | TE   | 6-4  | 240 | Sr.   | Norcross, Ga.       | Norcross                       |
| 89  | Andrew Bench**    | TE   | 6-5  | 250 | Jr.   | Elmore, Ohio        | Genoa                          |
| 90  | Davonte Miles     | DL   | 6-5  | 275 | Fr.   | River Rouge, Mich.  | River Rouge                    |
| 91  | Nate Pabst        | DL   | 6-5  | 275 | R-Fr. | Springdale, Ohio    | Archbishop Moeller             |
| 93  | Mason Lawler***   | P/PK | 6-3  | 220 | Sr.   | Avon, Ohio          | St. Edward                     |
| 98  | Alan Anaya        | K    | 5-6  | 180 | R-Fr. | Mexico City, Mexico | ITESM Queretaro                |
| 99  | Ali Saad*         | DL   | 6-3  | 265 | So.   | Dearborn, Mich.     | Dearborn/Minnesota             |
| 99  | Sami Sir          | Р    | 6-2  | 210 | Fr.   | Oak Park, Australia | Essendon Keilor College        |

| No. | Name Pos.               |
|-----|-------------------------|
| 13  | Charles Rosser*OLB      |
| 35  | Owen Rozanc PK          |
| 82  | Zach RussellTE          |
| 99  | Ali Saad* DL            |
| 43  | Jack SauderK            |
| 41  | Justin SchietsILB       |
| 8   | Trent Simms**S          |
| 88  | Christian Sims***TE     |
| 22  | Joseph Sipp JrILB       |
| 99  | Sami SirP               |
| 9   | Blaine Spires**OLB      |
| 76  | Kameren Stewart OT      |
| 52  | KitioneTauDL            |
| 17  | DJTaylorILB             |
| 24  | BraxtonToddRB           |
| 37  | Victor VazquezS         |
| 64  | Bronson Warner OG       |
| 40  | Ethan Warner PK         |
| 25  | Canaan Williams . OLB   |
| 51  | Chris WilliamsILB       |
| 34  | Adrian Wilson* DL       |
| 30  | PaSean Wimberly* RB     |
| 50  | Alex Wollschlaeger*. OT |
| 72  | Cade Zimmerly* C/OG     |

#### Key:

Yr\* = utilizing COVID year, \*\*\* beside name indicates letters won

#### **Coaching Staff:**

Scot Loeffler (head coach), Steve Morrison (associate head coach/inside linebackers), Eric Lewis (defensive coordinator/defensive backs), Greg Nosal (co-offensive coordinator/tight ends), Max Warner (co-offensive coordinator/quarterbacks), Alex Bayer (special teams coordinator), Chris Hedden (offensive line), Erik Campbell (passing game coordinator/wide receivers), Julian Campenni (defensive run coordinator/defensive line), Chris Hedden (offensive run game coordinator/offensive line), Sammy Lawanson (outside linebackers), Brian White (running backs), KevinTolbert (football strength and conditioning coach), Mitch Fair (graduate assistant/defense), Pat Fogarty (graduate assistant/offense), Grant Strock (graduate assistant/offense), BradyThomas (graduate assistant/defense).

|  | ATION |  |
|--|-------|--|
|  |       |  |
|  |       |  |
|  |       |  |

| COACH PRONUNCIATION GUIDE |            |
|---------------------------|------------|
| Scot Loeffler             | LEFF-luhr  |
| Julian Campenni           | cam-PENNY  |
| Sammy Lawanson            | La-WON-son |
| Greg Nosal                | NO-sail    |
|                           |            |

#### **PLAYER PRONUNCIATION GUIDE**

| Alan Anaya     | A-NYE-AH                  |
|----------------|---------------------------|
| Cavon Croom    | KUH-von                   |
| Jhaylin Embry  | JAY-linn                  |
| Tunde Fatukasi | tune-day, faa-too-KAH-see |
| Levi Gazarek   | guh-ZAIR-eck              |
| Odieu Hiliare  | Oh-Do Hill-Air            |
| Delonus Kabir  | De-LAWN-us KAH-beer       |
| Ta'ron Keith   | Tah-Ron                   |

| Dierre Kelly     | Dee-Air             |
|------------------|---------------------|
| Darius Lorfils   | Lore-Fills          |
| Avi McGary       | AY-vee              |
| Diego Neri       | Near-ee             |
| Nick Niehoff     | KNEE-hoff           |
| Jordan Oladokun  | Oh-LAH-Doe-KUN      |
| Jaison Patterson | Jye-Son             |
| Owen Rozanc      | Row-Zank            |
| Ali Saad         | ollie sod           |
| Kitione Tau      | Key-tee-own-ee, Tau |
| PaSean Wimberly  | PAY-shawn           |

#### OSTSEASON



DL Karl Brooks was named a first-team All-American by Pro Football Focus. He is No. 8 in the nation with 10 sacks and No. 9 in the nation with 18 tackles for loss. Brooks led the nation with 47 hurries per PFF and his 63 total pressures rank No. 2 in the nation among all FBS defenders, applying pressure on 17.3 percent of his pass rush attempts.

#### Karl Brooks, Sr., DL

- PFF All-America (1st)
- PFN All-America (HM)
- All-MAC (1st) PFF All-MAC (1st)
- PFN All-MAC (1st)

#### **Demetrius Hardamon, Sr., OLB**

PFF All-MAC (3rd)

#### Odieu Hiliare, Sr., WR

- All-MAC (2nd) PFF All-MAC (3rd)
- PFN All-MAC (HM)

## Ta'ron Keith, So., RB • All-MAC (2nd) - KR

# Matt McDonald, Sr., QB • PFF AII-MAC (3rd) • PFN AII-MAC (HM)

## Jakari Robinson, Sr., C • PFF All-MAC (1st)

## Christian Sims, Sr., TE • All-MAC (2nd)

- PFF All-MAC (3rd)

#### Alex Wollschlaeger, So., OT

• PFN AII-MAC (HM)

#### **FACT BOOK/ROSTER FILES**

Bowling Green's fact book is available online throughout the season at BGSUFalcons.com at this link:

https://bgsufalcons.com/2022FootballMediaCenter

The most up-to-date Bowling Green roster files also are available at BGSUFalcons.com. Audio pronunciations of player names can be viewed by clicking on the \( \bigcirc \text{ next to the player/coach name on their bio} \) or roster.

#### **COLLEGEPRESSBOX.COM**

CollegePressBox.com is the official media website for Division I football. Access and download weekly game notes, guotes, statistics, media guides, headshots, logos and more for each conference and its member schools. Register for access at collegepressbox.com/register.



#### BOWLING GREEN

#### THE FALCONS

The nickname Falcons was chosen for BGSU athletic teams in 1927. It was suggested by the sports editor of the Daily Sentinel Tribune, who thought the nickname was fitting because it was indicative of a powerful bird that was small in stature, its coloring represented the school colors, and, like the athlete, the falcon must go through a long period of training before battle. Freddie and Frieda Falcon are the campus mascots.

#### **UNIVERSITY COLORS**

The historical story behind how BGSU began using Brown and Orange as its school colors dates back to 1914.

Dr. Williams, the university's first President, gathered a group of people which included a Dr. L.L.Winslow from Industrial Arts as a selection committee for the school's new colors. While on an interurban (or trolley) ride to Toledo, Dr. Winslow sat behind a woman wearing a large hat adorned with beautiful brown and orange feathers. It is unclear whether or not she ever actually gave him a few of these feathers from her hat, however, he was so interested in the color scheme of the pair that he convinced the committee to approve the combination of Brown and Orange.

#### **INSPIRATION TO THE CLEVELAND BROWNS**

It was early in the calendar year of 1946 and Browns general manager/head coach Paul Brown was scouring Ohio, looking for a training camp site for that summer on which the team could get ready for its inaugural season in the start-up All-America Football Conference.

His travels took him to Bowling Green and Bowling Green State University. Brown was interested in the school because it was far enough away from Cleveland that he could sequester his team there away from all the noise and chatter of the big city, but close enough that the Browns, when they needed to, could get back to Cleveland in a decent amount of time (two hours-plus at a point in history before the existence of the Ohio Turnpike).

Brown was getting a tour when he stopped in an athletic building. What caught his attention was a framed BGSU football jersey on a wall. He really liked the school's orange-and-brown color combination and the rest is history.

#### **SONGS OF BGSU**

President Ralph McDonald opened a five-year contest during which each year a college song was chosen and presented on Honors Day. At the end of the five-year period, a committee convened to listen to all five winners. Edith Ludwig Bell's composition was publicly presented as The Alma Mater of BGSU at the Golden Anniversary Convocation on May 19, 1960.

Before 1948, there was not an official fight song for campus. The Commoners, a men's independent group, created a contest for a new fight song. Following the students' lead, campus officials asked the music department to develop an official fight song. Dr. Wayne Bohrnstedt, assistant professor of music from 1947-53, composed the current song, "Forward Falcons." The words were written by Sidney Freeman, a graduate assistant in the English department.

Brought to Bowling Green over half a century ago by original SICSIC member and World War II veteran Gilbert Fox, "Ay Ziggy Zoomba" is BGSUs unofficial fight song. In 1946, Fox, an Army Air Corps bombardier who served in Italy, brought his interpretation based upon a Zulu war chant back to the University.

#### YOU ARE NOT FORGOTTEN

Bowling Green has a permanently unoccupied seat in Doyt Perry Stadium to honor the tens of thousands of military personnel who are or were prisoners of war (POW) or have been declared missing in action (MIA).

POW/MIA Chair of Honor is a national program designed to remember prisoners of war and those missing in action. The chair was permanently installed in the stadium in 2014 to help visitors and fans remember that even though our service members are not with us, they are not forgotten.



#### **NEW MEXICO STATE**

December 26, 2022 2:30 p.m. • ESPN Detroit, Mich. Ford Field (65,000)

SCHEMITTE



#### 959 NATIONAL CHAMPIONS 12 MAC CHAMPIONSHIPS



**NEW MEXICO STATE AGGIES** Record: 6-6. Road: 2-4

Head Coach: Jerry Kill NMSU Record: 6-6 · first season Career Record: 164-109 · 25th season Kill vs. BG: 1-0

|  | Date:                        | Mon., Dec. 26, 2022 |
|--|------------------------------|---------------------|
| The state of the s | Location:                    | Detroit, Mich       |
|  | Stadium:                     | Ford Field (65,000) |
| g G  | Bowling Green at Ford        | Field: 3-2          |
|  | <b>Bowling Green in Bowl</b> | <b>Games:</b> 5-8   |
|  | Loeffler in Bowl Games       | : First Bowl        |
|  | Series vs. NMSU:             | First Meeting       |
|  | Loeffler vs. Kill:           | First Meeting       |
|  | Websites:                    | BGSUFalcons.com     |
| BOWLING GREEN FALCONS  |                              | NMStateSports.com   |

#### OPENING KICK

Record: 6-6. MAC: 5-3

Head Coach: Scot Loeffler

Loeffler vs. NMSU: 0-0

BG Record: 13-28 · fourth season

Career Record: 13-28 · fourth season

#### FALCONSTO SPEND HOLIDAYS IN THE "MOTOR CITY"

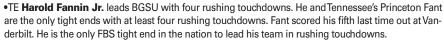
- · Bowling Green State University returns to action in the eighth annual Quick Lane Bowl against the New Mexico State Aggies on Mon., Dec. 26.
- It is Bowling Green's first appearance in the Quick Lane Bowl, but the Falcons appeared in a bowl game two previous times at Ford Field, including the now-defunct Motor City Bowl (2003) and the Little Caesar's Pizza Bowl (2013). Both those games also happened to be played on Dec. 26.

#### **BOWLING GREEN VS. NEW MEXICO STATE**

- The 2022 Quick Lane Bowl will be the first all-time meeting between Bowling Green and New Mexico State in football.
- BGSU is playing a FBS Independent team for the first time since traveling to Notre Dame in 2019.

#### **FIVE TOP STORYLINES**

- Bowling Green is playing in its first bowl game since the 2015 GoDaddy Bowl when the Falcons fell to the Georgia Southern Eagles.
- Bowling Green enters Bowl Season as one of four FBS programs whose win totals improved 4+ games from 2020 to 2021 and then improved 2+ more games from 2021 to 2022. Joining BGSU on the list are Kansas State, Oregon State and Tennessee as the Falcons are the only program from outside the "Power-5" to accomplish the feat.
- DL Karl Brooks is a first-team All-American by Pro Football Focus and is the highest graded edge rusher in the nation. He enters Bowl Season No. 8 in the nation in sacks with 10.0. He is also No. 9 in the nation with 18.0 tackles for loss.
- WR Odieu Hiliare has a catch in 34-straight games, which includes his career at Alabama A&M. It is the 14th-best active streak in the nation. The Alabama A&M transfer has 156 career receptions for 2,069 career receiving yards and 19 receiving touchdowns.





DL Karl Brooks is a first-team All-American (PFF)

and the highest graded edge in the nation. He is

No. 3 all-time at BGSU in single-season

sacks (10).

#### **#ToTheMoon: BY THE NUMBERS**

- Ta'ron Keith has three game-winning touchdowns this season. They came in overtime vs. Marshall, against Miami (OH) and at Toledo with nine seconds left.
- Bowling Green is playing its sixth all-time game at Ford Field, which includes two bowl games and three MAC Championship games.
- QB Matt McDonald is No. 10 all-time in the Bowling Green record book with 5,906 career passing yards.

#### **Date Opponent** Time /Result S. 3 at UCLA L/17-45 P12N S. 10 EASTERN KENTUCKY L/57-59(7ot) ESPN3 S. 17 MARSHALL W/34-31(ot) NFL Network L/14-45 SEC Network S. 24 at Mississippi State 0.1 at Akron\* W/31-28 ESPN+ 0.8 **BUFFALO\*** L/7-38 ESPN+ ESPN+ O. 15 MIAMI (OH)\* W/17-13 O. 22 at Central Michigan\* W/34-18 ESPN3 N. 2 **WESTERN MICHIGAN\*®** W/13-9 ESPN2 KENT STATE\*® L/6-40 **CBSSN** N. 15 atToledo\* W/42-35 **ESPNU ESPNU** N. 22 at Ohio\*! L/14-38 D. 26 New Mexico State (Quick Lane Bowl) 2:30 p.m. **ESPN** AllTimes Eastern; \*MAC game; 'Tues; @Wed.; Mon. ON THE AIR

#### **ESPN**

John Schriffen, play-by-play Rene Ingoglia, analyst Tera Talmadge, sideline



#### Falcon Sports Radio Network

Todd Walker, play-by-play John Gibson, analyst Kevin Piel, sideline



#### **Bowl Season Radio**

Kyle Wiggs, play-by-play John Denton, analyst Adam Jaska, sideline



#### **Satellite Radio**

SiriusXM 388 • Internet 970 • National 84

((SiriusXM))

#### BOWLING GREEN

#### **ONTHE FIELD**

Scot Loeffler, Head Coach

Erik Campbell, Passing Game Coordinator/Wide Receivers Julian Campenni, Def. Run Game Coord./Defensive Line Chris Hedden, Off. Run Game Coord./Offensive Line Alex Bayer/SpecialTeams Coordinator Sammy Lawanson/Outside Linebacker Brian White/Running Backs

Pat Fogarty, Offensive Graduate Assistant Grant Strock, Offensive Graduate Assistant Brady Thomas, Defensive Graduate Assistant

#### **INTHE BOOTH**

Eric Lewis, Defensive Coordinator/Defensive Backs Steve Morrison, Assoc. HC/Linebackers Max Warner, Co-Offensive Coord./Quarterbacks Greg Nosal, Co-Offensive Coord. /Tight Ends Mitch Fair, Defensive Graduate Assistant

#### STRATERIC COMMINICATIONS

#### **Asst. AD for Strategic Communications**

Vincent Briedis • @VincentBriedis > O: (419) 372-7075 • C: (434) 326-3792 • vinceb@bgsu.edu

#### **Secondary Football Contact (Players)**

Kyle Edmond • @kyleedmond7 > O: (419) 372-4027 • C: (419) 618-3485 • kedmond@bgsu.edu

#### #TOTHEMOON








7

#### TEAM COMPARISON







| Record                  | 6-6    |
|-------------------------|--------|
| Scoring Offense         | 25.6   |
| Rushing Offense         | 154.9  |
| Passing Offensive       | 169.3  |
| Pass Efficiency         | 123.73 |
| Total Offense           |        |
| Time/Possession         | 27:35  |
| Scoring Defense         | 24.3   |
| Rushing Defense         | 155.8  |
| Passing Defense         | 183.7  |
| Pass Efficiency Defense | 120.30 |
| Total Defense           |        |
| Sacks                   | 2.25   |
| Tackles for Loss        |        |
| Turnover Margin         | 0.50   |
| Net Punting             | 39.61  |
| Punt Returns            | 7.23   |
| Kickoff Returns         | 17.62  |

#### ON THIS DATE • DEC. 26

▶ Bowling Green has played two previous games in its history on Dec. 26. The Falcons are 1-1 all-time on this date and both those games were also bowl games at Ford Field in Detroit.

| Seaso | n Bowl         | <b>BGSU Coach</b> | W/L/T | Score | <b>BGSU Rank</b> | Opponent     | Opp. Coach   | Opp. Rank |
|-------|----------------|-------------------|-------|-------|------------------|--------------|--------------|-----------|
| 2003  | Motor City     | Gregg Brandon     | W     | 28-24 | NR               | Northwestern | Randy Walker | NR        |
| 2013  | Little Caesars | Adam Scheler      | L     | 27-30 | NR               | Pitt         | Paul Chryst  | NR        |

#### **BOWLING GREEN FIRST WENT BOWLING IN 1961**

- In 1961, Bowling Green played in its first bowl game, the Mercy Bowl at the Los Angeles Coliseum. The game against Fresno State was played to raise money to help the families of 16 members of the Cal Poly San Luis Obispo football team. The 16 players perished in a plane crash shortly after takeoff from Toledo Express Airport after a 1960 game against BG. The game netted \$170,000 for the memorial fund.
- A bronze plaque mounted on the peristyle end of the Los Angeles Coliseum commemorates the 1961 Mercy Bowl. Until the 2021 LA Bowl, it was the last bowl game played in the city limits of Los Angeles.

#### MCDONALD FAMILY KNOWS BOTH BGSU AND NEW MEXICO STATE

- Bowling Green quarterback Matt McDonald is no stranger to New Mexico State. His older brother Andrew was a quarterback for the Aggies in 2012 and 2013. As the starter in 2013, he finished with 2,497 passing yards and 15 passing touchdowns.
- Matt and Andrew's older brother, Michael, was a quarterback at USC following in dad Paul's footsteps. More on McDonald family on page 10.

#### **BGSU AND NEW MEXICO STATE WILL SEE A CLASH OF LINES**

- Bowling Green is No. 11 in the nation with 37 sacks, or No. 9 in the nation with 3.08 sacks a game. They will have a battle in the trenches as New Mexico State is No. 25 in the nation by allowing only 15 sacks.
- The most sacks New Mexico State gave up in a game was three against UMass. BGSU tallied six in a game three times.

#### **AGGIES HAVE HOSTED A NO-FLY ZONE IN 2022**

- New Mexico is No. 13 in the nation by allowing only 183.7 yards per game through the air
- Bowling Green's Matt McDonald has thrown for 200+ yards in a game eight times this season, creating a fun matchup to watch.

#### **BOWLING GREEN IN FORD FIELD BOWL GAMES**

- Northwestern took away Bowling Green's running game. So Josh Harris beat the Wildcats through the air. Harris passed for 386 yards and three touchdowns to lead Bowling Green to a 28-24 victory over Northwestern in the 2003 Motor City Bowl. It was the first postseason meeting ever between schools from the MAC and Big Ten.
- Bowling Green took the lead for good on Harris' 3-yard touchdown pass to Cole Magner with 4:06 left. Harris, who also ran for a TD, set a Motor City Bowl and BGSU record for completions with 38 in 50 attempts. It also marked the third fourth-quarter rally for BGSU against a Big Ten squad (Northwestern in 2001 and Purdue in 2003). Magner also set a game record for catches, finishing with 12 for 97 yards and two touchdowns.
- Bowling Green used two 80-yard scoring drives to take a 21-17 lead early in the fourth. Harris threw a 7-yard TD pass to Magner, and put the Falcons on top with an 11-yarder to Steve Sanders.
- Chris Blewitt's field goal with 1:17 remaining gave the Pitt a 30-27 win over the Bowling Green in the 2013 Little Caesars Pizza Bowl at Ford Field.
- Pitt freshman James Conner ran for 229 yards and a touchdown, while the Panthers' Tyler Boyd had 173 receiving yards and returned a punt 54 yards for a score.
- On BG's second drive, Johnson found Shaun Joplin for gains of 18 and 17 yards, respectively, on back-to-back plays. Joplin led the BG receivers with six catches and 86 yards vs. the Panthers. The Falcons got into the red zone before the drive stalled, and Tyler Tate kicked a 28-yard field goal fo give the Brown and Orange the early lead.
- •Trailing by a touchdown at halftime, BGSU drew even at the start of the second half, as BooBoo Gates returned the opening kickoff 94 yards for a score. Tate's PAT tied the game with only 11 seconds elapsed.
- •That Gates return tied the school record for longest kickoff return in history, matching Leon Weathersby's 94-yard return in a 1997 game at Doyt Perry Stadium.
- •The next drive, however, saw the Panthers kick what proved to be the winning field goal. On the second play of that drive, Voytik rolled out and gained 19 yards, giving Pitt a first down at midfield. Conner gained 20 yards on the following play. Voytik handed the ball to Conner on each of the next three plays, gaining a total of nine yards. On that third-down play, Conner was stopped for no gain, but on fourth down, Blewitt's 39-yard kick was good.

#### **BOWLING GREEN - NMSU CONNECTIONS**

- BGSU's KitioneTau and New Mexico State'sTa'ir Brooks were teammates in 2019 and 2021 at Laney Community College in Oakland, Calif. The duo were true freshmen at Laney when the school was featured on the fifth season of Netflix's Last Chance U.
- New Mexico State's Linwood Crump was at Colorado State in 2021 when BGSU running back's coach Brian White was the interim head coach/senior associate head coach/running backs coach.
- Below is a list of connections between players on Bowling Green's roster and those on New Mexico State's roster:

| <b>Bowling Green</b> | <b>Previous School</b> | NMSU         |
|----------------------|------------------------|--------------|
| Kitione Tau          | Laney College          | Ta'ir Brooks |

#### **TEAM NOTES**

#### **FALCONS ARE BOWL-ELIGIBLE FORTHE FIRSTTIME SINCE 2015**

- Currently BGSU has the most season wins (6) and MAC wins (5) since 2015 when BGSU went 10-4 overall and 7-1 in MAC play.
- BGSU's win at Toledo made Bowling Green bowl-eligible for the first time since 2015.
- A win in the Quick Lane Bowl will give BGSU its first winning season since 2015 and 61st in program history.

#### **MCDONALD'S CATCHABLE PASS RATE IS HIGH**

- QB Matt McDonald is tied for No. 4 in the nation on catchable pass rate on throws 15+ yards downfield vs. FBS opponents.
- Below is where Matt ranks in the category:

| Name, School                       | Catchable Pass Rate |  |
|------------------------------------|---------------------|--|
| 1. C.J. Stroud, Ohio State         | 77.3                |  |
| 2. Kedon Slovis, Pitt              | 76.4                |  |
| 3. Bo Nix, Oregon                  | 76.1                |  |
| 4. Matt McDonald, Bowling Green    | 75.0                |  |
| Spencer Rattler, South Carolina    | 75.0                |  |
| 6. Chevan Cordeiro, San Jose State | 74.6                |  |
|                                    |                     |  |

#### **BOWLING GREEN IS GETTING TO THE QUARTERBACK**

- In records dating back to 1990, BGSU is tied for the third-most team sacks over the past 33 seasons. BGSU cracked the top-5 during that span in just eight games, while the other teams on the list all played in bowl games, with three playing for a MAC championship. The 1992 and 2013 teams won the MAC championship.
- BGSU all-time career sack leader Kevin O'Brien had 19 of those 38 team sacks in 1992.
- BGSU is one of 50 FBS programs since 2000 to have at least 33 team sacks through the first nine games of the season.
- Below are the top-five BGSU team sacks seasons since 2000:

| Year    | Team Sacks (Games) |
|---------|--------------------|
| 1. 2012 | 38 (13)            |
| 1992    | 38 (11)            |
| 3. 2022 | 37 (12)            |
| 4. 2014 | 33 (14)            |
| 5. 2013 | 30 (14)            |

#### **BOWLING GREEN DEFENSE PUTS PRESSURE ON THE QUARTERBACK**

- Bowling Green is No. 9 in the nation with 241 QB pressures, per Pro Football Focus.
- Karl Brooks owns 47 of those pressures, or nearly 20 percent (19.5) of the team QB pressures.
- Below is BGSU ranks in team QB pressures heading into Bowl Season:

| School               | QB Pressures |  |
|----------------------|--------------|--|
| 1. Clemson           | 287          |  |
| 2.Texas              | 277          |  |
| 3. Pitt              | 272          |  |
| 4. Penn State        | 268          |  |
| 5. Houston           | 256          |  |
| 6. Utah              | 253          |  |
| 7. NC State          | 248          |  |
| 8. Washington        | 243          |  |
| 9. Bowling Green     | 241          |  |
| 10. Coastal Carolina | 240          |  |

#### MCDONALD CLIMBSTHE BGSU CAREER PASSING LIST

- Matt McDonald has entered BGSUTop-10 list for career passing touchdown at Bowling Green.
- McDonald needs 14 passing yards to pass Mark Miller for No. 9 all-time at Bowling Green in career passing.
- McDonald needs 167 passing yards to jump past Erik White for No. 8 all-time in the BGSU career passing annals.
- With 94 passing yards, McDonald will become the ninth Falcon all-time with 6,000 career passing yards. He would be the 59th quarterback in MAC history to reach the milestone.
- Below is where McDonald sits on the BGSU career passing list:

|     | Player        | Years      | Career Passing Yards |  |
|-----|---------------|------------|----------------------|--|
| 7.  | Rich Dackin   | 1986-89    | 6,862                |  |
| 8.  | ErikWhite     | 1989-92    | 6,072                |  |
| 9.  | Mark Miller   | 1974-77    | 5,919                |  |
| 10. | Matt McDonald | 2020-pres. | 5.906                |  |



#### **MAC STANDINGS**

| Confe | renc      | e Ove          | rall                                 |
|-------|-----------|----------------|--------------------------------------|
| W     | L         | W              | L                                    |
| 7     | 1         | 9              | 4                                    |
| EN 5  | 3         | 6              | 6                                    |
| 5     | 3         | 6              | 6                                    |
| 4     | 4         | 6              | 6                                    |
| 4     | 4         | 5              | 7                                    |
| 1     | 7         | 2              | 10                                   |
|       | 7<br>EN 5 | W L 7 1 EN 5 3 | 7 1 9  EN 5 3 6  5 3 6  4 4 6  4 4 5 |

| WEST              | W | L | W | L |  |
|-------------------|---|---|---|---|--|
| Toledo            | 5 | 3 | 8 | 5 |  |
| Eastern Michigan  | 5 | 3 | 8 | 4 |  |
| Western Michigan  | 4 | 4 | 5 | 7 |  |
| Ball State        | 3 | 5 | 5 | 7 |  |
| Central Michigan  | 3 | 5 | 4 | 8 |  |
| Northern Illinois | 2 | 6 | 3 | 9 |  |

## 2022 PRESEASON MAC POLL EAST DIVISION

| 1. Miami (OH) (20)   | 139 |
|----------------------|-----|
| 2. Kent State (3)    | 116 |
| 3. Buffalo           | 78  |
| 4. Ohio              | 72  |
| 5. Bowling Green (1) | 71  |
| 6. Akron             | 28  |

#### **WEST DIVISION**

| 1. Northern Illinois (11) | 122 |
|---------------------------|-----|
| 2.Toledo (9)              | 120 |
| 3. Central Michigan (4)   | 112 |
| 4. Western Michigan       | 56  |
| 5. Eastern Michigan       | 52  |
| 6. Ball State             | 42  |

#### **MAC Football Championship Game Winner:**

Northern Illinois (9), Toledo (7), Miami (OH) (5), Central Michigan (4)

#### **TEAM NOTES**

#### BGSU'S 1,000-YARD RUSHING LIST

| Щ   | 120,2 1 <sup>7</sup> 000-XYKN KA2HI | NG LIST    |
|-----|-------------------------------------|------------|
|     |                                     | otal Yards |
| 1.  | Travis Greene (2011-15)             | 3,852      |
| 2.  | Dave Preston (1973-76)              | 3.423      |
| 3.  | Paul Miles (1971-73)                | 3,239      |
| 4.  | P.J. Pope (2002-05)                 | 3,238      |
| 5.  | Fred Coppet (2013-16)               | 2,833      |
| 6.  | Fred Durig (1950-52)                | 2,564      |
| 7.  | Josh Harris (2000-03)               | 2,473      |
| 8.  | Bryant Jones (1980-82)              | 2,357      |
| 9.  | LeRoy Smith (1989-92)               | 2,313      |
| 10. | Willie Geter (2007-10)              | 2,156      |
| 11. | Joe Alls (1999-02)                  | 2,137      |
| 12. | Zeb Jackson (1990-93)               | 2,044      |
| 13. | Courtney Davis (1993-96)            | 2,011      |
| 14. | Bernard White (1984-85)             | 1,985      |
| 15. | Dan Saleet (1974-77)                | 1,965      |
| 16. | Andrew Clair (2017-20)              | 1,937      |
| 17. | Anthon Samuel (2011-12)             | 1,842      |
| 18. | Keylan Cates (1994-96)              | 1,827      |
| 19. | Chris Bullock (2006-09)             | 1,756      |
| 20. | Jack Woodland (1947-49)             | 1,752      |
| 21. | Anthony Turner (2005-07)            | 1,569      |
| 22. | Stew Williams (1964-66)             | 1,550      |
| 23. | Vic DeOrio (1955-57)                | 1,545      |
| 24. | Josh Cleveland (2016-17)            | 1,442      |
| 25. | Phil Polak (1971-73)                | 1,435      |
| 26. | Chris Bullock (2006-09)             | 1,434      |
| 27  | Godfrey Lewis (1998-02)             | 1,431      |
| 28. | Bob Ramlow (1956-58)                | 1,384      |
| 29. | Jay Cunningham (1962-64)            | 1,258      |
| 30. | Dave Windatt (1977-80)              | 1,221      |
| 31. | Don Lisbon (1960-62)                | 1,215      |
| 32. | John Gibson 1998-01)                | 1.199      |
| 33. | Mike Otten (1979-82)                | 1,182      |
| 34. | B.J. Lane (2002-05)                 | 1,799      |
| 35. | Jeff Davis (1984-87)                | 1,177      |
| 36. | Mike Wright (1976-79)               | 1,149      |
| 37. | Rich Pont (1949-51)                 | 1,073      |
| 38. |                                     | 1,046      |
| _   | Jerry Fields (1969-71)              | 1,027      |



Travis Greene set the Bowling Green career rushing record with 3,852 career rushing yards (2011-15).

#### **WATCH OUT FOR KARL BROOKS**

- DL Karl Brooks returns in 2021 after finishing the regular season in 2021 No. 5 in the MAC with 7.5 sacks. Brooks currently is No. 8 in the nation with 10.0 sacks.
- Brooks earned first-team All-America and All-MAC honors in 2022.
- Below is where Brooks ranks in the career BGSU annals.

| Name, Years                | Career Sacks |  |
|----------------------------|--------------|--|
| 1. Kevin O'Brien, 1989-92  | 31.0         |  |
| 2. Chris Jones, 2009-12    | 28.0         |  |
| 3. Karl Brooks, 2018-pres. | 27.5         |  |
| 4. Diyral Briggs, 2005-08  | 26.0         |  |

• Below is where Brooks ranks on the BGSU single-season ledger.

| Name, Year             | Season Sacks |  |
|------------------------|--------------|--|
| 1. Kevin O'Brien, 1992 | 19.0         |  |
| 2. Chris Jones, 2012   | 12.5         |  |
| 3. Karl Brooks, 2022   | 10.0         |  |
| 4. Diyral Briggs, 2008 | 9.5          |  |

#### **BROOKS CAPPING ATREMENDOUS CAREER IN A MONSTER FASHION**

- Karl Brooks enters Bowl Season leading the nation with 47 hurries per Pro Football Focus and his 63 total pressures rank No. 2 in the nation among all FBS defenders, applying pressure on 17.3 percent of his pass rush attempts. Brooks' 91.3 PFF grade on pass rush is No. 2 in the nation among all defenders with at least 300 pass rushes.
- Brooks has 46 career tackles for loss and in records dating back to 2000, only Chris Jones has more careerTFLs (46.5).
- Brooks has 18 tackles for loss this season. In records dating back to 2000, only Chris Jones in 2012 had more (19.0). Gabe Martin in 2014 also had 18TFLs.

#### **BROOKS ONE OF A FEW**

• DL Karl Brooks is one of three players in the nation with at least 40+ tackles, 16+TFLs, 8+ sacks, 2+ pass breakups and at least one fumble recovery. Liberty's Durrell Johnson and EMU's Jose Ramirez are the others.

#### **MCDONALD FAMILY OF QUARTERBACKS**

- QB Matt McDonald's pass that went for a 31-yard touchdown pass to WRTyrone Broden at Central Michigan pushed him past 5,000 career passing yards, which includes 118 yards from his time at Boston College.
- McDonald is the fourth male in his family to be an FBS quarterback, which includes his All-American dad, Paul McDonald, who led USC to the national title in 1979.
- Matt's old brothers Michael (USC) and Andrew (New Mexico State) also were FBS quarterbacks.
- Earlier this year (at UCLA) McDonald became the fourth in his family to play a game at the Rose Bowl Stadium.
- Matt boasts the most career passing yards among the four McDonalds. You can see how their career numbers match up below:

|   | Career | Career        | Career            |
|---|--------|---------------|-------------------|
| Name, School, Years                         | Games  | Passing Yards | <b>Touchdowns</b> |
| Matt McDonald, Bowling Green/BC, 2018-pres. | 30     | 6,024         | 37                |
| Paul McDonald, USC, 1976-79                 | 49     | 4,138         | 37                |
| Andrew McDonald, New Mexico State, 2012-13  | 13     | 2,500         | 15                |
| Michael McDonald, USC, 2005-07              | 30     | 24            | 2                 |

#### **BOWLING GREEN SPREADING THE SACKS AROUND**

• Bowling Green No. 11 in the nation with 37 team sacks. The Falcons also spread those sacks around. Bowling Green has 16 Falcons with at least one full sack on the year, which is tops in the nation.

| School                           | Individuals with 1.0+ Sacks |  |
|----------------------------------|-----------------------------|--|
| 1. Bowling Green                 | 16                          |  |
| Penn State                       | 16                          |  |
| 3. Southern Miss                 | 15                          |  |
| 4. Louisville                    | 14                          |  |
| 5. Central Michigan, Cincinnati, | 13                          |  |
| Tennessee                        |                             |  |

#### **HILIARE'S GAME RECEPTION STREAK**

- Bowling Green's Odieu Hiliare owns a 34-game reception streak. It is No. 14 in the nation among active streaks and is the third-best in the MAC behind No. 7 Yo'HeinzTyler (Ball State, 37) and Jayshon Jackson (Ball State, 37), and No. 11 Hassan Beydoun (EMU, 35).
- Jacob Cowing (Arizona) and Zakhari Franklin (UTSA) lead the nation at 44 games. Below is where Hiliare currently ranks:

|     | Name, School                         | Rec. Game Streak |  |
|-----|--------------------------------------|------------------|--|
| 10. | Michael Mayer, Notre Dame            | 36               |  |
| 11. | Hassan Beydoun, Eastern Michigan     | 35               |  |
|     | Jalen Moreno-Cropper, Fresno State   | 35               |  |
|     | Jo'quavious Marks, Mississippi State | 35               |  |
| 14. | Odieu Hiliare, Bowling Green         | 34               |  |
| 15. | A.T. Perry, Wake Forest              | 33               |  |

#### **BRODEN ISTHETALLEST WIDE RECEIVER INTHE NATION**

- WRTyrone Broden had a breakout season in 2021 as he led BGSU with 596 receiving yards on 36 receptions. He also had a team-best five receiving touchdowns. His 16.56 yards per reception ranked No. 4 in the MAC and No. 57 nationally.
- Broden is listed at 6-7, but was only 5-8 as a junior in high school. He was 6-4 by his senior year in high school and 6-5 by the time he arrived at BGSU in 2019. While he has been at Bowling Green, he has grown to 6-7.
- He is the tallest wide receiver in the nation, sharing the spot with three ACC wide receivers. The nation's tallest wide receivers are listed below:

|    | Name, School                 | Height |   |
|----|------------------------------|--------|---|
| 1. | Tyrone Broden, Bowling Green | 6-7    |   |
|    | Lavel Davis Jr., Virginia**  | 6-7    |   |
|    | E.J. Jenkins, Georgia Tech   | 6-7    |   |
|    | Johnny Wilson, Florida State | 6-7    |   |
|    |                              |        | _ |

\*\* - Will posthumously remain on the list for remainder of the 2022 season

#### **BOWLING GREEN WINSTHE BATTLE OF 1-75 IN AN INSTANT CLASSIC**

- For the second time in four tries under BGSU head coach Scot Loeffler, BGSU defeated Toledo and laid claim to the Battle of I-75 trophy.
- BGSU won at Toledo's Glass Bowl for the first time since 2008.
- BGSU blocked its fourth punt of the season in the second quarter. It was recovered for a touchdown, which marks the second time this season BGSU has blocked a punt for a touchdown this season (at UCLA).
- •Ta'ron Keith's 42-yard game-winning touchdown is his third game-winning score of the season when it was the last score of the game in the fourth quarter or overtime. He also scored the game-winner in OT vs. Marshall and in the fourth quarter against Miami (OH). It came with nine seconds left in the game after Toledo took its first lead of the evening, 35-34, with 51 seconds left.
- QB Matt McDonald finished 20-of-36 for 395 yards and four touchdowns. With four passing touchdown McDonald now has 21 for the season which puts him in a tie at No. 11 on BGSU's single-season list with Brian McClure (1984).
- •The 395 passing yards for McDonald were a career high and the second time in his career he threw for 300+ yards.
- •WR Odieu Hiliare finished with a career-high 246 receiving yards. It is the second time this season and seventh time in his career he has recorded 100+ receiving yards in a game.
- Hiliare's 246 receiving yards are No. 3 all-time at BGSU for a single game and is No. 2 in the nation this season.
- PaSean Wimberly blocked his third punt of the season and for the second time BGSU scored a touchdown from it (at UCLA). Wimberly is tied for the nation's lead with three blocked punts.
- DL Karl Brooks finished with 2.0 sacks, 4.0TFLs and seven tackles. Brooks has 27.5 sacks for his career, which moves him past Diyral Briggs (26.0) for No. 3 all-time in program history. His 10 sacks this season puts him No. 3 all-time on the single-season list at BGSU.

#### **BGSU PUNT RETURNS AND PUNT COVERAGE**

- Bowling Green is No. 10 in the nation and No. 1 in the MAC with 14.18 yards per punt return.
- Jhaylin Embery (14.75 ypr) and Jake Rogers (12.30 ypr) both don't have enough returns to be ranked as individuals nationally. But both would be in the top 10 in the nation.
- BGSU is also No. 24 in the nation and No. 2 in the MAC in punt return defense (4.07).
- BGSU is one of five schools in the nation to be in the Top-30 in punt returns and punt defense. , Cincinnati, Houston, Oklahoma and Tennessee are the others.

#### **TEAM NOTES**

| BG  | SU'S 1,000-YARD RECEIVING    | LIST    |
|-----|------------------------------|---------|
|     | Name (Years) Total           | l Yards |
| 1.  | Charles Sharon (2002-05)     | 3,450   |
| 2.  | Freddie Barnes (2006-09)     | 3,290   |
| 3.  | Scotty Miller (2015-18)      | 2,867   |
| 4.  | Robert Redd (1998-02)        | 2,726   |
| 5.  | Ronnie Moore (2013-16)       | 2,701   |
| 6.  | Stan Hunter (1982-85)        | 2,679   |
| 7   | Roger Lewis (2014-15)        | 2,637   |
| 8.  | Ronald Heard (1986-89)       | 2,491   |
| 9.  | Mark Szlachcic (1989-92)     | 2,446   |
| 10. | Cole Magner (2001-04)        | 2,385   |
| 11. | Steve Sanders (2002-05)      | 2,324   |
| 12. | Jeff Groth (1975-78)         | 2,268   |
| 13. | Reggie Thornton (1986-89)    | 2,231   |
| 14. | Ryan Burbrink (2011-15)      | 2,213   |
| 15. | Kamar Jorden (2010-11)       | 2,198   |
| 16. | Ronnie Redd (1991-94)        | 2,196   |
| 17. | Kurt Gerling (1998-01)       | 2,191   |
| 18. | Corey Partridge (2005-08)    | 1,990   |
| 19. | Shaun Joplin (2010-13)       | 1,850   |
| 20. | Shawn Potts (1979-82)        | 1,618   |
| 21. | Ed Jones (1966-68)           | 1,615   |
| 22. |                              | 1,576   |
| 23. | Alex Bayer (2010-13)         | 1,543   |
|     | Quintin Morris (2017-20)     | 1,529   |
| 25. | Gehrig Dieter (2014-15)      | 1,493   |
| 26. | James Hawkins (2001-04)      | 1,483   |
| 27. |                              | 1,453   |
|     | Mark Dowdell (1981-84)       | 1,422   |
|     | Bob Zimpfer (1967-69)        | 1,412   |
| 30. | Dan Shetler (1977-80)        | 1,349   |
| 31. |                              | 1,341   |
| 32. | Teo Redding (2013-17)        | 1,328   |
| 33. | Damron Hamilton (1996-97)    | 1,242   |
| 34. | Kyle Hockman (1987-89)       | 1,210   |
| 35. | Chris Wright (2006-09)       | 1,201   |
| 36. | . Tyrone Broden (2019-pres.) | 1,166   |
| 37. | P.J. Pope (2002-05)          | 1,148   |
|     | Greg Meehan (1983-85)        | 1,120   |
|     | Jack Hecker (1953-55)        | 1,081   |
| 40. | Joe Boxley (1984-85)         | 1,061   |
|     |                              |         |

#### **NEXT UP:**

Christian Sims (2019-pres.) 892 Austin Osborne (2021-pres.) 546



Against Western Michigan on Nov. 2, 2022, WRTyrone Broden became the 40th Falcon in program history with 1,000 career receiving yards.

#### **TEAM NOTES**

#### CONSECUTIVE GAMES WITH A RECEPTION

| Name, Pos.            | Streak | <b>'22 Rec.</b> | Career Re | ec. Streak Started        |
|-----------------------|--------|-----------------|-----------|---------------------------|
| Odieu Hiliare, WR     | 34     | 54              | 156       | Sept. 1, 2019 (vs. MC)    |
| Ta'ron Keith, RB      | 23     | 32              | 58        | Sept. 2, 2021 (at Tenn.)  |
| Christian Sims,TE     | 13     | 41              | 90        | Nov. 16, 2021 (at MU)     |
| Cavon Croom, WR       | 9      | 18              | 36        | Sept. 10, 2022 (vs. EKU)  |
| Harold Fannin Jr., TE | 6      | 18              | 18        | Oct. 15, 2022 (vs. Miami) |
| Jaison Patterson, RB  | 2      | 7               | 19        | Nov. 15, 2022 (at Toledo) |
| Andrew Bench, TE      | 2      | 10              | 12        | Nov. 15, 2022 (atToledo)  |
| Tyrone Broden, WR     | 1      | 30              | 72        | Nov. 22, 2022 (at Ohio)   |
| Jhaylin Embry, WR     | 1      | 2               | 9         | Nov. 22, 2022 (at Ohio)   |
|                       |        |                 |           |                           |

| 1 | п | п |   | v | П | П | I | П | П | П | П   | П | π | п |
|---|---|---|---|---|---|---|---|---|---|---|-----|---|---|---|
|   | ш | ш | _ | ш | м | m |   |   | ш | м | III | П | ı | м |
|   |   |   |   |   |   |   |   |   |   |   |     |   |   |   |

|                     | 10  | 0+Yard | Rusi       | ning | Games  |  |
|---------------------|-----|--------|------------|------|--------|--|
| Name, Pos.          | '19 | '20    | <b>'21</b> | '22  | Career |  |
| Jaison Patterson, R | B * | *      | 0          | 1    | 1      |  |
|                     |     |        |            |      |        |  |

| 100+Yard Receiving Games |     |            |            |     |        |  |  |  |
|--------------------------|-----|------------|------------|-----|--------|--|--|--|
| Name, Pos.               | '19 | <b>'20</b> | <b>'21</b> | '22 | Career |  |  |  |
| Odieu Hiliare, WR        | 0*  | 1*         | 4*         | 2   | 7      |  |  |  |
| Tyrone Broden, WR        | *   | 0          | 2          | 0   | 2      |  |  |  |
| Christian Sims, TE       | 0   | 0          | 1          | 0   | 1      |  |  |  |
|                          |     |            |            |     |        |  |  |  |

<sup>\* -</sup> while at Alabama A&M

| 200 |  |  |  |
|-----|--|--|--|
|     |  |  |  |
|     |  |  |  |

| 200+Yard Passing Games |     |            |     |     |        |  |  |  |  |
|------------------------|-----|------------|-----|-----|--------|--|--|--|--|
| Name                   | '19 | <b>'20</b> | '21 | 122 | Career |  |  |  |  |
| Matt McDonald, QB      | *   | 1          | 8   | 8   | 17     |  |  |  |  |

|                   | 30  | 0+Yar      | d Pas | I Passing Game |        |  |
|-------------------|-----|------------|-------|----------------|--------|--|
| Name              | '19 | <b>'20</b> | '21   | '22            | Career |  |
| Matt McDonald, QB | *   | 0          | 1     | 1              | 2      |  |

#### WIMBERLY COMES WITHTHE BLOCKED PUNTS

- RB PaSean Wimberly is tied for No. 1 in the nation in blocked punts with three.
- Wimberly, who was awarded a scholarship a week before the season, blocked a punt at UCLA and another one against Eastern Kentucky to start the season.
- Against Toledo he blocked a punt in the second quarter that Patrick Day fell on in the end zone for a touchdown.
- Temple's De'Von Fox leads the nation with three blocked punts, all of which came in week No. 2 against Lafayette. Max Melton at Rutgers also has three blocked punts.
- BGSÜ also blocked a punt against Marshall (James Miller), giving the Falcons one in each of their first three games.
- BGSU is tied for No. 4 in the nation with four blocked punts.

#### **BGSU JUMPING ON THE FUMBLES**

• BGSU has recovered 14 fumbles, which ranks No. 5 in the nation. OLB Charles Rosser is tied for No. 3 in the nation with three fumbles recovered.

#### **HOW DOYOU ODIEU?**

• WR Odieu Hiliare has been on fire the last five games. He has made 32 receptions for 434 receiving yards, which included three receptions of 50+ yards in the win overToledo. He also had two receiving touchdowns against the Rockets.

#### MCDONALD ONTHIRD DOWN

- QB Matt McDonald has 11 passing touchdowns on third down which ranks No. 4 in the nation. Only Sam Hartman (Wake Forest, 14) and C.J. Stroud (Ohio State, 12) and Will Rogers (Mississippi State, 12) have more.
- On 3rd and 10 yards or more situations, McDonald is tied for No. 2 in the nation with three touchdowns. His 345 passing yards in the same situation ranks No. 5 in the nation.

#### **BACON SIZZLING FOR BGSU**

- S Chris Bacon leads BGSU with 77 tackles, which ranks No. 8 in the MAC among defensive backs. He is also No. 18 in the nation among safeties in tackles.
- Bacon transferred to BGSU as a grad transfer from Georgia State.

#### **DEFENSE SHINES DURING MID-SEASON WINNING STREAK**

- After allowing 492.3 yards per game over the first six games of the season, BGSU's defense locked down during a recent three-game winning streak.
   During wins over Miami (OH), Central Michigan and Western Michigan, BGSU has allowed an average of 271.0 yards.
- BGSU held Miami (OH) to 189 yards of total offense. It was just the 10th time since 2000 (second time this season, vs. Cincinnati) that the RedHawks were held under 190 yards of total offense.
- BGSU held Miami (OH) under 200 yards of total offense, which is the third time the Falcons have done that to an opponent under Scot Loeffler. It was the first time since the 2019 Akron game. Bowling Green under Loeffler is 3-0 in those games.
- Bowling Green allowed Miami (OH) to just 10 first downs. BGSU is 4-0 under Scot Loeffler when the opponent has 10 or fewer first downs.
- BGSU held CMU running backs to just 20 rushing yards and 60 of the Chippewas 102 rushing yards came on a scamper by the QB via a broken play.
- BGSU held Western Michigan to 91 yards of total offense in the first half. WMU finished with 318 yards of total offense.

#### **BRODEN REACHES CAREER RECEIVING MARK**

- •WRTyrone Broden became the 40th Falcon all-time to notch 1,000-career receiving yards in program history against Western Michigan.
- Broden currently has 1,166 career receiving yards. He became the first Falcon to reach the plateau since current Buffalo Bills tight end Quintin Morris reached the mark in 2019.

#### **BGSU HASTWO OTHER 1,000-YARD RECEIVER**

- •With Broden passing the 1,000 career receiving yards plateau, he joins two other Falcons that have already reached that milestone.
- •WR CJ Lewis has 81 career receptions for 1,169 receiving yards and eight touchdowns.
- •WR Odieu Hiliare has 156 career receptions for 2,069 receiving yards and 19 touchdowns.
- Lewis (Boston College) and Hiliare (Alabama A&M) both joined BGSU this year.
- Lewis opted out for the bowl game.

#### **JB BROWN HAS JUMPED ON THE SCENE**

- ILB JB Brown has jumped onto the scene in 2022.
- Brown is tied for No. 4 in the nation with three fumbles forced.
- Brown forced two fumbles against Marshall inside BGSU's five-yard line.
- He is tied for No. 5 on the team with both 50 tackles and has 4.5 tackles for loss, which is also No. 5 on the team.

#### **FANNIN'S DAY AT MISSISSIPPI STATE**

- Harold Fannin's five receptions at MSU last time out are the second most single-game catches by a true freshman tight end in the nation this season. They are the most by a true freshman tight end this season against an FBS opponent.
- Ball State's Tanner Koziol made six catches against Murray State on Sept. 17.
- Fannin missed the Akron game with an injury.

#### JAKARI ROBINSON CLEARED TO PLAY FOR MISSISSIPPI STATE

- C Jakari Robinson learned upon the team planning landing in Mississippi on Sept. 23 that the NCAA granted his transfer waiver from Memphis. Robinson made his BGSU debut to start the second quarter and promptly helped lead the Falcons on a 97-yard drive that resulted in a Camden Orth to Tyrone Broden touchdown pass (25 yards).
- Robinson made 24 career starts at Cincinnati and was part of its 2020 AAC championship team. A graduate of UC, Robinson transferred to Memphis in 2021 and appeared in seven games last season.
- Robinson, who enrolled at BGSU in January, received the second most votes for captain on the offense behind Matt McDonald.
- Robinson and his wife, Gabrielle, have one daughter, Rhythm.

#### **2022 BOWLING GREEN FOOTBALL**

#### **DUAL-SPORT ATHLETE IN GAZAREK**

- •TE Levi Gazarek is also a RHP on the Bowling Green baseball team.
- He is one of 15 FBS players that is also on a baseball roster for next spring.
- Gazarek pitched 42.1 innings in 2022, going 2-3 with a 7.87 ERA. He notched 22 strikeouts and made five starts.
- Last season for BGSU Gazarek appeared in all 12 football games with 10 starts.
- He made his first collegiate catches at Tennessee in the 2021 season opener caught his for 23 yards. He finished last season with 10 receptions for 88 yards.
- In the spring of 2021, Gazarek pitched 8.0 innings, striking out five.

#### SIMS ONE OF THE NATION'S TOP TIGHT ENDS

- •TE Christian Sims is currently No. 9 among the nation's tight ends with 3.7 receptions per game. The 2021 first-team All-MAC tight end is on the John Mackey Award Watch List, the Senior Bowl Watch List and the East-West Shrine 1,000 List.
- Sims missed the Mississippi State game with an injury.

| Name, School                      | Receptions Per Game |  |
|-----------------------------------|---------------------|--|
| 1. Dalton Kincaid, Utah           | 5.8                 |  |
| 2. Michael Mayer, Notre Dame      | 5.6                 |  |
| 3. Joel Wilson, Central Michigan  | 4.9                 |  |
| 4. Sam LaPorta, Iowa              | 4.8                 |  |
| 5. Payne Durham, Purdue           | 4.3                 |  |
| 6. SeydouTraore, Arknsas St.      | 4.2                 |  |
| 7. Ja'Tavion Sanders, Texas       | 4.1                 |  |
| Benjamin Yurosek, Stanford        | 4.1                 |  |
| 9. Brock Bowers, Georgia          | 4.0                 |  |
| 10. Christian Sims, Bowling Green | 3.8                 |  |

#### LOEFFLER QUARTERBACKS AND THE LOMBARDITROPHY

• Bowling Green head coach Scot Loeffler has coached seven quarterbacks who went on to play in the NFL. Those seven quarterbacks have gone on to win a combined nine Super Bowl championships (Tom Brady - 7; Brian Griese - 1; Chad Henne - 1).

#### **ANDERS CONTINUES TO BE ELITE**

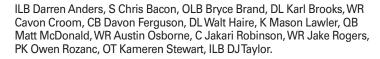
- ILB Darren Anders was a first-team All-MAC honoree in 2021 after leading the league in tackles (10.3 per game) and finishing No. 8 in the nation in tackles per game.
- One of three players in all of FBS over the last two seasons to rank in the top-15 nationally in tackles and is the only one who returns to CFB in 2022.
- He was one of three FBS players in 2021 with 120+ tackles, 3.0+ sacks, 1+ fumbles recovered and 1+ interceptions (one of two through the regular season) and only one returning to CFB in 2022.
- Anders, who has also been named to the Butkus Award, Bednarik Award, Lombardi Award and Nagurski Trophy watch lists, leads all Mid-American Conference players in total watch lists named to with four. He is the first Bowling Green player to be named to four different watch lists. He was also named a first-team preseason Pro Football Network All-American.

#### **SPECIALTEAMS SHOW UP BIG AT UCLA**

- No more than 1:14 into the season-opening game against UCLA at the Rose Bowl did Bowling Green make a special teams play.
- PaSean Wimberly blocked a UCLA punt and Charles Rosser picked it up and dashed 11 yards for the touchdown. Later, Patrick Day covered a fumbled punt by UCLA.
- Mason Lawler connected on a 24-yard field goal in the first quarter. It was his first field goal
  made or attempted since Nov. 19, 2019, against Ohio. Lawler is 10-of-13 this season on field
  goals after replacing Nate Needham, who was a first-team All-American by the Football Writers
  Association of America (FWAA) in 2021.

#### **BOWLING GREEN GRADUATES**

• Bowling Green has 15 players that are participating this fall as college graduates. The full list is below:





#### **TEAM NOTES**

#### FUTURE SCHEDULES

#### 2023

| Sept. 2  | at Liberty       | Lynchburg, Va.      |
|----------|------------------|---------------------|
| Sept. 9  | Eastern III.     | Bowling Green, Ohio |
| Sept. 17 | at Michigan      | Ann Arbor, Mich.    |
| Sept. 30 | at GeorgiaTech   | Atlanta, Ga.        |
| TBA      | Akron            | Bowling Green, Ohio |
| TBA      | Ohio             | Bowling Green, Ohio |
| TBA      | Ball State       | Bowling Green, Ohio |
| TBA      | Toledo           | Bowling Green, Ohio |
| TBA      | at Buffalo       | Buffalo, N.Y.       |
| TBA      | at Kent State    | Kent, Ohio          |
| TBA      | at Miami (OH)    | Oxford, Ohio        |
| TBA      | at Western Mich. | Kalamazoo, Mich.    |
|          |                  |                     |

#### 2024

| Aug. 29  | Fordham       | Bowling Green, Ohio    |  |  |  |  |
|----------|---------------|------------------------|--|--|--|--|
| Sept. 7  | at Penn State | State College, Pa.     |  |  |  |  |
| Sept. 21 | atTexas A&M   | College Station, Texas |  |  |  |  |
| Sept. 28 | Old Dominion  | Bowling Green, Ohio    |  |  |  |  |
| TBA      | Buffalo       | Bowling Green, Ohio    |  |  |  |  |
| TBA      | Kent State    | Bowling Green, Ohio    |  |  |  |  |
| TBA      | Miami (OH)    | Bowling Green, Ohio    |  |  |  |  |
| TBA      | Western Mich. | Bowling Green, Ohio    |  |  |  |  |
| TBA      | at Akron      | Akron, Ohio            |  |  |  |  |
| TBA      | at Ohio       | Athens, Ohio           |  |  |  |  |
| TBA      | at Ball State | Muncie, Ind.           |  |  |  |  |
| TBA      | at Toledo     | Toledo, Ohio           |  |  |  |  |
|          |               |                        |  |  |  |  |

#### 2025

| Sept. 6  | at Minnesota     | Minneapolis, Minn.  |
|----------|------------------|---------------------|
| Sept. 20 | at Louisville    | Louisville, Ky.     |
| Oct. 4   | at UMass         | Amherst, Mass.      |
| TBA      | Akron            | Bowling Green, Ohio |
| TBA      | Ohio             | Bowling Green, Ohio |
| TBA      | Eastern Mich.    | Bowling Green, Ohio |
| TBA      | Toledo           | Bowling Green, Ohio |
| TBA      | at Buffalo       | Buffalo, N.Y.       |
| TBA      | at Kent State    | Kent, Ohio          |
| TBA      | at Miami (OH)    | Oxford, Ohio        |
| TBA      | at Central Mich. | Mt. Pleasant, Mich. |
|          |                  |                     |

#### 2026

| Sept. 5. | at Arizona State     | Tempe, Ariz.        |
|----------|----------------------|---------------------|
| Sept. 12 |                      | Bowling Green, Ohio |
| Sept. 19 | at Iowa State        | Ames, Iowa          |
| Oct. 3   | UMass                | Bowling Green, Ohio |
| TBA      | Buffalo              | Bowling Green, Ohio |
| TBA      | Kent State           | Bowling Green, Ohio |
| TBA      | Miami (OH)           | Bowling Green, Ohio |
| TBA      | Ball State           | Bowling Green, Ohio |
| TBA      | at Akron             | Akron, Ohio         |
| TBA      | at Ohio              | Athens, Ohio        |
| TBA      | at Northern Illinois | DeKalb, III.        |
| TBA      | at Toledo            | Toledo, Ohio        |
|          |                      |                     |

#### 2027

|     | at Ohio State    | Columbus, Ohio      |
|-----|------------------|---------------------|
|     | Iowa State       | Bowling Green, Ohio |
|     | at Marshall      | Huntington, W.Va.   |
| TBA | Akron            | Bowling Green, Ohio |
| TBA | Ohio             | Bowling Green, Ohio |
| TBA | Central Mich.    | Bowling Green, Ohio |
| TBA | Toledo           | Bowling Green, Ohio |
| TBA | at Buffalo       | Buffalo, N.Y.       |
| TBA | at Kent State    | Kent, Ohio          |
| TBA | at Miami (OH)    | Oxford, Ohio        |
| TBA | at Western Mich. | Kalamazoo, Mich.    |

#### CAREER STARTS

#### **Defensive Players**

| Name, Pos.             | '18 | '19 | '20 | '21 | '22 | Career | Streak |
|------------------------|-----|-----|-----|-----|-----|--------|--------|
| Karl Brooks, DL        | 8   | 12  | 3   | 12  | 12  | 48     | 26     |
| Jordan Anderson, S     | *   | 7   | 4   | 12  | 10  | 33     | 4      |
| Walter Haire, DL       | 0   | 4   | 5   | 12  | 11  | 32     | 8      |
| Darren Anders, LB      | *   | 1   | 5   | 12  | 12  | 30     | 30     |
| Chris Bacon, S         | 2   | 1   | 3   | 5   | 12  | 23     | 12     |
| DJ Taylor, LB          | 7   | 0   | *   | 1   | 11  | 19     | 11     |
| Anthony Hawkins, DL    | *   | *   | 0   | 7   | 11  | 18     | 8      |
| Davon Ferguson, CB     | 0   | 5   | 4   | 7   | 2   | 17     | -      |
| Blaine Spires, DL      | *   | *   | 0   | 11  | 6   | 17     | -      |
| Bryce Brand, OLB       | 0   | 1   | 0   | 3   | 12  | 16     | 12     |
| Brock Horne, LB        | *   | *   | 0   | 10  | 1   | 11     | -      |
| Trent Simms, S         | *   | *   | 0   | 4   | 8   | 12     | 6      |
| Deshawn Jones Jr., CB  | *   | *   | *   | 2   | 10  | 12     | 10     |
| Jalen Burton, CB       | *   | *   | *   | 3   | 7   | 10     | -      |
| Marcus Sheppard, CB    | *   | *   | 1   | 6   | 0   | 7      | -      |
| Billie Roberts, DL     | *   | *   | 0   | 6   | 0   | 6      | -      |
| Jordan Oladokun, CB    | *   | *   | *   | 0   | 5   | 5      | 5      |
| Patrick Day, S         | *   | *   | 1   | 0   | 1   | 2      | -      |
| Demetrius Hardamon, LB | 0   | 0   | 0   | 1   | 0   | 1      | -      |
| Diego Neri, LB         | *   | *   | *   | 1   | 0   | 1      | -      |
| Joseph Sipp Jr., LB    | *   | *   | *   | *   | 1   | 1      | -      |
| X I'I A I NI A O       |     |     |     | *,* | 4 4 | - 1    | · · ·  |

<sup>\*</sup> did not play Note: Some starts may be at positions other than the ones listed.

#### **Offensive Players**

| Name, Pos.                | '18    | <b>'19</b> | '20     | <b>'21</b> | '22      | Career      | Streak     |
|---------------------------|--------|------------|---------|------------|----------|-------------|------------|
| Jakari Robinson, C        | 6      | 14         | 4       | 0          | 8        | 32          | 8          |
| Matt McDonald, QB         | 0      | *          | 5       | 12         | 11       | 28          | 8          |
| Jalen Grant, OG           | *      | *          | 3       | 12         | 11       | 26          | 7          |
| Cedric Dunbar II, OG      | 0      | 10         | 0       | 12         | 3        | 25          | -          |
| Odieu Hiliare, WR         | *      | 3          | 4       | 10         | 8        | 25          | 2          |
| CJ Lewis, WR              | 0      | 0          | 10      | 4          | 7        | 21          | -          |
| Tyrone Broden, WR         | *      | *          | 5       | 9          | 7        | 21          | 2          |
| Christian Sims, TE        | *      | 0          | 1       | 9          | 11       | 21          | 8          |
| Levi Gazarek, TE          | *      | *          | 0       | 10         | 10       | 20          | 6          |
| Bronson Warner, OG        | *      | *          | *       | 4          | 12       | 16          | 12         |
| Kameren Stewart, OT       | *      | 6          | 2       | 0          | 8        | 16          | 1          |
| Jeremiah Banks-Wall, OT   | *      | *          | 1       | 11         | 1        | 13          | -          |
| Alex Wollschlaeger, OT    | *      | *          | *       | 2          | 11       | 13          | -          |
| Cade Zimmerly, OG         | *      | *          | *       | 10         | 2        | 12          | -          |
| Camden Orth, QB           | *      | 0          | 0       | 10         | 1        | 11          | -          |
| Austin Osborne, WR        | *      | 0          | 0       | 9          | 0        | 9           | -          |
| Ta'ron Keith, RB          | *      | *          | 0       | 3          | 6        | 9           | -          |
| Cavan Croom, WR           | 0      | 0          | 0       | 3          | 5        | 8           | -          |
| Jaison Patterson, RB      | *      | *          | *       | 4          | 3        | 7           | 3          |
| Jamal Johnson, RB         | *      | *          | *       | 2          | 2        | 5           | -          |
| Andrew Bench, TE          | *      | *          | 2^      | 3          | 0        | 5           | -          |
| Tunde Fatukasi, OT        | *      | *          | *       | 0          | 4        | 4           | 2          |
| Jhaylin Embry, WR         | *      | *          | 1       | 2          | 0        | 3           | -          |
| Alex Padgett, OG          | *      | *          | *       | 3          | 0        | 3           | -          |
| Harold Fannin Jr., TE     | *      | *          | *       | *          | 1        | 1           | -          |
| Trevon Raymore, RB        | *      | *          | 1       | 0          | 0        | 1           | -          |
| Nick Mosley, RB           | *      | *          | *       | 1          | 0        | 1           | -          |
| * did not play Note: Some | starts | may b      | e at po | sitions (  | other th | nan the one | es listed. |

| BOW      | LING   | GREEN OP  | PONENTS   |
|----------|--|---|---|
| 2 Record | AP Rank  | <b>Bowl Game</b>  | Opponent  |
| 9-3      | 18   | Sun   | Pitt  |
| 7-5      |  | (FCS Playoffs)  | Season Finished   |
| 8-4      |  | Myrtle Beach  | UConn   |
| 8-4      | 24   | ReliaQuest  | Illinois  |
| 2-10     |  |   |   |
| 6-6      |  | Camellia  | Georgia Southern  |
| 6-6      |  | Bahamas   | vs. UAB   |
| 4-8      |  |   |   |
| 5-7      |  |   |   |
| 5-7      |  |   |   |
| 8-5      |  | Boca Raton  | Liberty   |
| 9-4      |  | Arizona   | Wyoming   |
|          | 2 Record<br>9-3<br>7-5<br>8-4<br>8-4<br>2-10<br>6-6<br>6-6<br>4-8<br>5-7<br>5-7<br>8-5 | Pank           9-3         18           7-5         8-4           8-4         24           2-10         6-6           6-6         6-6           4-8         5-7           5-7         8-5 | 9-3 18 Sun 7-5 (FCS Playoffs) 8-4 Myrtle Beach 8-4 24 ReliaQuest 2-10 6-6 Camellia 6-6 Bahamas 4-8 5-7 5-7 8-5 Boca Raton |

#### BGSU'S ALL-TIME OVERTIME

• BGSU has played five all-time OT games and has a 3-4 record all-time:

| Year | Opponent         | SiteResult                     |                 |
|------|------------------|--------------------------------|-----------------|
| 1996 | Western Michigan | Doyt Perry Stadium             | L, 13-16        |
| 1999 | at UCF           | Citrus Bowl (Orlando, Fla.)    | W, 33-30        |
| 2005 | Toledo           | Doyt Perry Stadium             | L, 41-49 (2 ot) |
| 2007 | at Minnesota     | Metrodome (Minneapolis, Minn.) | W, 32-31        |
| 2008 | Buffalo          | Doyt Perry Stadium             | L, 34-40 (2 ot) |
| 2022 | Eastern Kentucky | Doyt Perry Stadium             | L, 57-59 (7 ot) |
| 2022 | Marshall         | Doyt Perry Stadium             | W, 34-31        |

#### DOYT PERRY STADIUM

Doyt Perry Stadium is named in honor of the man who led Bowling Green to a 77-11-5 record in his 10 years as the head coach of the Falcons.

Doyt L. Perry was simply one of the greatest football coaches of his day. His .855 winning percentage over 10 seasons in the 1950s and 1960s remains one of the highest in football history. In fact, Perry is sixth all-time behind Bob Reade (Augustana), Knute Rockne (Notre Dame), Frank Leahy (Notre Dame), Larry Kehres (Mount Union) and Jeff Devanney (Trinity, Conn.) in winning percentage among coaches with at least 10 years of service on the collegiate level. Perry served as the BGSU athletic director for seven years (1965-71) after stepping down as football coach.

Bowling Green won the first game ever played in Perry Stadium, defeating Dayton, 13-0, on Oct. 1, 1966. The football facility at BGSU was formally dedicated as Doyt L. Perry Stadium on Sept. 26, 1992.

Bowling Green has played 290 games in the venue. BGSU's all-time record at Doyt Perry Stadium stands at 174-110-6.

#### Top 10 Doyt Perry Stadium Crowds All-Time

| Date       | Attend. | Opponent    | Result   |
|------------|---------|-------------|----------|
| 10/8/1983  | 33,527  | Toledo      | L, 3-6   |
| 10/25/2003 | 31,007  | N. Illinois | W, 34-18 |
| 11/29/2003 | 29,724  | Toledo      | W, 31-23 |
| 10/2/1993  | 29,210  | Toledo      | W, 17-10 |
| 11/16/1985 | 28,110  | Toledo      | W, 21-0  |
|            |         |             |          |

| Date       | Attend. | Opponent   | Result   |
|------------|---------|------------|----------|
| 10/19/1991 | 27,333  | Toledo     | W, 24-21 |
| 10/9/1971  | 26,860  | Toledo     | L, 7-24  |
| 11/23/2001 | 26,483  | Toledo     | W, 56-21 |
| 11/15/2006 | 25,616  | Miami (OH) | L, 7-9   |
| 9/30/1989  | 25,057  | Akron      | L, 24-38 |

| OFFENS      | E               |               |              |             |                    |            |               |               |             |             |              |  |
|-------------|-----------------|---------------|--------------|-------------|--------------------|------------|---------------|---------------|-------------|-------------|--------------|--|
| WR          | LT              | LG            | С            | RG          | RT                 | TE         | QB            | TB            | WR          | WR          | TE           |  |
| Broden (16) | Banks-Wall (13) | Grant (13)    | Grant (12)   | Warner (11) | Wollschlaeger (12) | Sims (20)  | McDonald (27) | Keith (7)     | Embry (3)   | Osborne (9) | Gazarek (19) |  |
| Lewis (7)   | Stewart (8)     | Zimmerly (8)  | Robinson (7) |             | Fatukasi (1)       | Fannin (1) | Orth (1)      | Patterson (6) | Keith (2)   | Croom (8)   | Bench (3)    |  |
|             | Fatukasi (2)    | Dunbar II (3) | Zimmerly (4) |             |                    |            |               | Johnson (4)   | Johnson (1) | Hiliare (7) |              |  |
|             | Padgett (3)     |               |              |             |                    |            |               | Mosley (1)    |             |             |              |  |

#### **DEFENSE**

| DE           | DT         | NT | DE           | OLB        | ILB          | ILB         | OLB         | СВ           | FS            | SS           | CB             |
|--------------|------------|----|--------------|------------|--------------|-------------|-------------|--------------|---------------|--------------|----------------|
| Roberts (7)  | Haire (31) |    | Brooks (48)  | Brand (14) | Anders (28)  | Taylor (11) | Spires (17) | Sheppard (7) | Anderson (21) | Bacon (11)   | Jones Jr. (11) |
| Bench (2)    |            |    | Hawkins (15) |            | Horne (11)   | Neri (1)    |             | Burton (10)  | Simms (3)     | Anderson (4) | Ferguson (8)   |
| Hardamon (1) |            |    |              |            | Sipp Jr. (1) |             |             | Oladokun (4) | Day (1)       | Ferguson (1) | Simms (8)      |

<sup>^ -</sup> starts while playing defense

#### 3 MATT MCDONALD

Quarterback • 6-3 • 210 • Senior

Newport Beach, Calif. • Mission Viejo HS/Boston College

#### MCDONALD CLIMBSTHE SINGLE-SEASON PASSINGTD LIST

- Matt McDonald is on the verge of jumping into the BGSU Top-20 list for single-season passing touchdown list.
- Below is the complete list for Top 20 quarterbacks single-season passing touchdown list:

|            | Player           | Year | Touchdowns |
|------------|------------------|------|------------|
| 1.         | Matt Johnson     | 2015 | 46         |
| 2.         | Omar Jacobs      | 2004 | 41         |
| 3.         | Matt Schilz      | 2011 | 28         |
| 4.         | Josh Harris      | 2003 | 27         |
|            | Tyler Sheehan    | 2009 | 27         |
|            | Jarret Doege     | 2018 | 27         |
| 7.         | Omar Jacobs      | 2005 | 26         |
| 8.         | Ryan Henry       | 1994 | 25         |
|            | Matt Johnson     | 2013 | 25         |
| 10.        | Tyler Sheehan    | 2007 | 23         |
| <b>11.</b> | Matt McDonald    | 2022 | 22         |
| 12.        | Brian McClure    | 1984 | 21         |
| 12         |                  | 2008 | 20         |
| 13.        | Josh Harris      | 2002 | 19         |
| 14.        | Brian McClure    | 1985 | 18         |
|            | Rich Dackin      | 1989 | 18         |
|            | Erik White       | 1991 | 17         |
|            | Erik White       | 1992 | 17         |
| 19.        |                  | 1983 | 16         |
|            | James Morgan     | 2016 | 16         |
| 21.        | Vern Wireman     | 1969 | 15         |
|            | James Knapke     | 2014 | 15         |
|            | Carrios Rinapito | _011 |            |

#### MATT MCDONALD NOTES

#### **MCDONALD INTHE NATIONAL RANKINGS**

- QB Matt McDonald is No. 2 in the MAC and No. 31 in the nation with 22 passing touchdowns. His 146 points responsible ranks No. 3 in the MAC and No. 46 in the nation. Three of his passing touchdowns have come in overtime.
- McDonald in his fourth game played this season (at Akron) has already passed his 2021 output of 12 passing touchdowns.

#### MCDONALD CONTINUES TO ELEVATE HIS GAME

- Since throwing three interceptions in the Akron (Oct. 9, 2021) game last year, QB Matt McDonald has thrown for 3,535 yards, 27 touchdowns and only eight interceptions over the past 15 games. Three or interceptions came last time out at Ohio.
- McDonald had gone 241 passes between interceptions, which came on his first pass of the third quarter against Eastern Michigan and the streak ended at Akron when CJ Lewis dropped a pass and it then hit off his helmet for an easy INT by the Zips.
- However, McDonald has been sacked 49 times over the last 15 games.
- McDonald is the son of former Cleveland Brown starting quarterback Paul McDonald. Paul led the USCTrojans to the 1979 National Title and was a first-team All-American and firstteam academic All-American for the Trojans.

#### MCDONALD INTHE BGSU RECORD BOOK

• QB Matt McDonald is tied for No. 1 in the BGSU single-game record book with six total touchdowns against Eastern Kentucky. McDonald had five passing TDs and one rushing, matching Matt Johnson (2x, 2015), Josh Harris (2001) and Ryan Henry (1994).

#### **MCDONALD SPREADING THE WEALTH**

- QB Matt McDonald has connected with 15 different receivers so far this season.
- McDonald is No. 2 in the MAC and No. 31 in the nation with 22 passing touchdowns. Seven different receivers have caught his 22 touchdown passes.
- McDonald threw five touchdown passes to four-different receivers in the Eastern Kentucky game. The five touchdowns are tied for the seventh-most in a game this season.
- McDonald missed the Mississippi State game with an injury sustained against Marshall.

#### **MCDONALD BY THE NUMBERS (CAREER)**

| Rushing  | and Pass | sing |     |     |    |    |       |         |  |      |    |    |       |       |       |       |
|----------|----------|------|-----|-----|----|----|-------|---------|--|------|----|----|-------|-------|-------|-------|
| Rushing  |          |      |     |     |    |    |       | Passing |  |      |    |    |       |       |       |       |
| SEASON   | TEAM     | gp   | att | yds | td | lg | avg/c | avg/g   | comp-att-int                               | yds  | td | lg | pct   | avg/p | avg/g | effic |
| 2018-19  | BC       | 2    | 1   | 3   | 0  | 3  | 3.0   | 1.5     | 7-8-0                                      | 118  | 2  | 65 | 87.5  | 16.9  | 59.0  | 293.9 |
| 2020-21  | BGSU     | 5    | 27  | 39  | 1  | 24 | 1.4   | 7.8     | 54-123-6                                   | 712  | 1  | 53 | 43.9  | 13.2  | 142.4 | 85.5  |
| 2021-22  | BGSU     | 12   | 80  | 13  | 4  | 49 | 0.2   | 1.1     | 236-393-7                                  | 2555 | 12 | 81 | 60.1  | 10.8  | 212.9 | 121.2 |
| 2022-23  | BGSU     | 11   | 70  | -35 | 1  | 31 | -0.5  | -3.2    | 230-375-8                                  | 2639 | 22 | 59 | 61.3  | 11.5  | 239.9 | 135.5 |
| TOTAL FO | OR BGSU  | 28   | 177 | 17  | 6  | 49 | 0.1   | 0.6     | 6 520-891-21 5906 35 81 58.4 11.4 210.9 12 |      |    |    | 122.3 |       |       |       |
| тот      | ΓAL      | 30   | 178 | 20  | 6  | 49 | 0.1   | 0.7     | 0.7 527-899-21 6024 37 81 58.6 11.4 200.8  |      |    |    | 123.8 |       |       |       |

Scoring and Total Offense

| scoring a | orning and rotal oriense |    |    |         |     |     |     |      |    |       |       |               |      |       |       |
|-----------|--------------------------|----|----|---------|-----|-----|-----|------|----|-------|-------|---------------|------|-------|-------|
|           |                          |    |    | Scoring |     |     |     |      |    |       |       | Total Offense |      |       |       |
| SEASON    | TEAM                     | gp | td | rush    | rcv | ret | pat | 2pat | fg | total | avg/g | rush          | pass | total | avg/g |
| 2018-19   | BC                       | 2  | 0  | 0       | 0   | 0   | 0   | 0    | 0  | 0     | 0.0   | 3             | 118  | 121   | 60.5  |
| 2020-21   | BGSU                     | 5  | 1  | 1       | 0   | 0   | 0   | 0    | 0  | 6     | 1.2   | 39            | 712  | 751   | 150.2 |
| 2021-22   | BGSU                     | 12 | 4  | 4       | 0   | 0   | 0   | 1    | 0  | 24    | 2.0   | 13            | 2555 | 2568  | 214.0 |
| 2022-23   | BGSU                     | 11 | 1  | 1       | 0   | 0   | 0   | 4    | 0  | 6     | 0.5   | -35           | 2639 | 2604  | 236.7 |
| TOTAL FO  | OR BGSU                  | 28 | 6  | 6       | 0   | 0   | 0   | 5    | 0  | 36    | 1.3   | 17            | 5906 | 5923  | 211.5 |
| тот       | ΓAL                      | 30 | 6  | 6       | 0   | 0   | 0   | 5    | 0  | 36    | 1.2   | 20            | 6024 | 6044  | 201.5 |



## **Scot Loeffler Head Coach • Fourth Season**

Scot Loeffler is in his fourth season as the head coach at Bowling Green State University. The 20th head coach of the Bowling Green football program, Loeffler came to BGSU after serving as deputy head coach and offensive coordinator at Boston College.

Coming to BGSU, Loeffler inherited one of the nation's biggest rebuilding projects as the BGSU offense and defense both ranked nearly last in the nation in both offensive and defensive production the season before his arrival.

The gains during Loeffler's tenure started to take root in 2021 as the Falcons enjoyed some signature wins, highlighted by a 14-10 triumph at Minnesota. The Gophers ultimately finished the year 9-4 and in second place in the West division of the Big Ten. BGSU's gains in 2021 were foundational as the Flacons were one of the nation's youngest teams with 71 student-athletes on the roster that were taking part in their first

or second season of college football.

The BGSU defense led the way in 2021 as it recorded its best season dating back to the 2013 MAC championship year, allowing opponents only 373.7 yards per game. Nate Needham earned first-team All-America honors from the Football Writers Association of America after leading the nation in field goal percentage through the regular season (.950) on 19-of-20 field goal attempts. He was only the third Falcon to earn first-team honors from the FWAA, the second-oldest All-America team.

Linebacker Darren Anders, Needham and tight end Christian Sims all earned first-team All-MAC honors, giving BGSU the most first-team nods since the 2015 MAC championship season. Anders led the MAC and was No. 8 in the nation with 10.3 tackles per game. Sims led the MAC tight ends with 41 receptions and 418 receiving yards.

Loeffler's second season at Bowling Green came during the Covid-19 pandemic when the MAC started its season late and the Falcons played only five games. Despite going winless, the young Falcons had valuable game experience. Tight end Quintin Morris earned first-team All-MAC honors after leading the league in tight end receptions and tight end receiving yards.

In his first season at Bowling Green, the Falcons built a foundation for success. Although BGSU went just 3-9 overall and 2-6 in MAC play, the program started the rebuild in many ways. Most notably, the Falcons defeated rival Toledo 20-7 to end a nine-game losing streak in the Battle of I-75.

In BGSU's three victories (overToledo, Akron and Morgan State), the Falcons outscored their opponents 101-16, highlighting explosive offensive performances and stifling defensive efforts. Bowling Green held Morgan State to just 70 yards of offense and Akron to 100 yards. BGSU gave up just one touchdown in those three victories.

Loeffler's coaching career, which spans back to his time as a student assistant at Michigan during the 1996 season, includes stops at Michigan, Central Michigan, Florida,Temple, Auburn, VirginiaTech and Boston College. He also spent a year coaching the quarterbacks for the Detroit Lions.

Over his career, Loeffler has coached seven quarterbacks who went on to play in the NFL -Tom Brady, Tim Tebow, Brian Griese, Chad Henne, Drew Henson, John Navarre and LoganThomas. Those seven quarterbacks have won a combined nine Super Bowl championships (Tom Brady, 7; Brian Griese, 1; Chad Henne, 1). He has also directed a potent rushing attack at Boston College behind AJ Dillon, who was 12th nationally in rushing yards per game in 2018. Dillon was the ACC Rookie of the Year in 2017 and the nation's second-leading rusher among freshmen. Dillon was later drafted in the second round by the Green Bay Packers in the 2020 NFL Draft.

In 2018, Boston College scored 40+ points in four of its first five games, including an average of 52.7 points in consecutive wins over Massachusetts, Holy Cross and Wake Forest. The Eagles then defeated Temple 45-35 and Louisville 38-20. The team ended the regular season at 7-5 overall.

Prior to coming to BGSU, Loeffler's teams have played in 15 bowl games in the 17 seasons he has been a college

In 2017, Loeffler's offense posted 35+ points in three consecutive games for the first time in 15 years at Boston College. The team scored 40+ points in consecutive conference games for the first time in the program's Big East and ACC history. The rushing offense climbed from 96th to 25th in the country and the Eagles were one of the faster teams in the nation, ranking 18th nationally in total plays.

In 2016, his first year on staff at Boston College, the Eagles won a bowl game for the first time in nine years. Prior to his tenure at Boston College, Loeffler served as offensive coordinator and quarterbacks coach under Frank
Beamer at Virginia Tech from 2013-15. He mentored Logan Thomas, who finished his collegiate career by breaking career records for passing yards, attempts, touchdown passes and rushing touchdowns by a quarterback. He oversaw a trio of wide receivers who became the first group in Virginia Tech history to each record 40 or more receptions in a season. While at Virginia Tech he directed a VT offense that went into Columbus, Ohio, and defeated Ohio State, 35-21, in the Buckeyes only loss during their 2014 national championship season.

As the offensive coordinator and quarterbacks coach at Auburn in 2012, Loeffler mentored Tre Mason, a 1000-yard rusher who became the first non-quarterback to lead Auburn in total offense since Bo Jackson in 1985.

Loeffler guided Temple to the seventh-best rushing average in the nation as offensive coordinator in 2011 and running back Bernard Pierce ranked sixth nationally, including 107 yards on the ground in Doyt L. Perry Stadium in a 13-10 BGSU victory. That team went on to win the program's first bowl game since 1979.

Prior to his time at Temple, he was the quarterbacks coach at Florida under former BGSU head coach Urban Meyer, helping the unit to the best pass efficiency in the nation in 2009. He guided Tebow in his final season in Gainesville as he passed for 2,895 yards and 21 touchdowns. Tebow graduated from Florida with five NCAA, 14 SEC and 28 school

In 2008, Loeffler worked with the Detroit Lions' guarterbacks, following his tenure at Michigan. From 2002-07, he coached quarterbacks for the Wolverines. Chad Henne became the first true freshman quarterback to lead his team to a BigTen title and start in a BCS game, while John Navarre became Michigan's first All-BigTen first-team quarterback

Along with his time at Temple, Loeffler has familiarity in the Mid-American Conference as he was Central Michigan's quarterbacks coach from 2000-01. Prior to that, he was a graduate assistant and student assistant at Michigan, working with Brady and Griese. He was part of the Wolverines' undefeated national championship season in 1997.

A native of Barberton, Ohio and Barberton High School, Loeffler played quarterback at Michigan from 1993-96. A 1998 graduate of Michigan, Loeffler earned his undergraduate degree in history with a minor in political science

Loeffler is married to Amie, who holds an undergraduate degree in chemistry from Bowling Green in 1999 and a graduate degree in chemistry in 2005. The couple has three children – Luke, Alexis and Mary Elizabeth.

#### THE LOEFFLER RECOR

**PERSONAL** 

Born: Nov. 1, 1974 in Barberton, Ohio Hometown: Barberton, Ohio

Wife: Amie

Children: Luke, Alexis and Mary Elizabeth

**EDUCATION** 

High School: Barberton High School, Barberton, Ohio (1993)

College: Michigan (1998)

#### **PLAYING EXPERIENCE**

Michigan (1993-96)

#### **COACHING EXPERIENCE**

1996-97: Michigan, Student Assistant 1998-99: Michigan, Graduate Assistant 2000-01: Central Michigan, Quarterbacks

2002-07: Michigan, Quarterbacks 2008: Detroit Lions, Quarterbacks

2009-10: Florida, Quarterbacks

2011: Temple, Offensive Coordinator/Quarterbacks

2012: Auburn, Offensive Coordinator/Quarterbacks

2013-15: Virginia Tech, Offensive Coordinator/Quarterbacks

2016-17: Boston College, Offensive Coord./Quarterbacks

2018: Boston College, Deputy HC Offense/Offensive Coord./QBs

2019-pres: Bowling Green, Head Coach

#### **BOWLS COACHED**

1997: Michigan, Rose (National Championship)

1998: Michigan, Citrus 1999: Michigan, Orange

2002: Michigan, Outback 2003: Michigan, Rose

2004: Michigan, Rose

2005: Michigan, Alamo 2006: Michigan, Rose

2007: Michigan, Capital One

2009: Florida, Sugar

2010: Florida, Outback

2011: Temple, New Mexico

2013: Virginia Tech, Sun 2014: Virginia Tech, Military

2015: Virginia Tech, Independence

2016: Boston College, Quick Lane

2017: Boston College, Pinstripe

2022: Bowling Green, Quick Lane

#### The Loeffler Record

| 1110 = 0             | 7011101 1100014 |         |            |             |   |
|----------------------|-----------------|---------|------------|-------------|---|
| Year                 | School          | Overall | Conference | Place       |   |
| 2019                 | Bowling Green   | 3-9     | 2-6        | 5th (East)  |   |
| 2020                 | Bowling Green   | 0-5     | 0-5        | 6th (East)  |   |
| 2021                 | Bowling Green   | 4-8     | 2-6        | T4th (East) | _ |
| 2022                 | Bowling Green   | 6-6     | 5-3        | 2nd (East)  |   |
| <b>Totals (fourt</b> | h year)         | 13-28   | 9-20 MAC   |             |   |

#### **DID YOU KNOW?**

- QB Matt McDonald, DL Karl Brooks and DL Walter Haire were voted on as team captains by their peers. McDonald and Brooks repeat as captains after serving the same role in 2021.
- OB Matt McDonald and WR Austin Osborne were high school teammates at Mission Viejo High School in Southern California. Osborne was part of MVHS's 2015 state championship team. That year McDonald was the starting OB at Mater Dei and was injured early in the season and while he was out with injury JT Daniels (West Virginia) took over. In 2016, McDonald took over at Mission Viejo and teamed up with Osborne. Osborne holds school records for receiving touchdowns in a game (4), season (20) and a career (46).
- OT **Tunde Fatukasi** started playing the drums in church when he was six years old. He taught himself to play the drums and has played over the years at churches in the USA and Nigeria. Fatukasi's older brothers Foley (Jaguars) and Olakunle (Buccaneers) currently play in the NFL. The Fatukasi family was displaced from their Far Rockaway, N.Y., due to Hurricane Sandy. The family of five lived in a hotel for three months and then a friend's apartment after that while their home was fixed.
- While in high school, WR Jaedyn McK-instry overcame rhabdomyosarcoma, a cancer that mostly affects children and forms in soft skeletal muscle tissue. The cancer was determined to be in stage 4 based on location paratesticular, lymph node and lung and required surgical removal. He was given only a 50 percent chance of surviving. He beat it and returned to high school sports in the fall of 2019.
- Head coach Scot Loeffler, associate head coach (LBs) Steve Morrison, and passing game coordinator (WRs) Erik Campbell were all on staff with each other at Michigan under former head coach Lloyd Carr.
- •The Falcons have a unique legacy on their team in 2022. Tight end **Bryce Boyer** is a fourth-generation falcon. His dad (Lee), grandfather (Chester) and great grandfather (Rodney) all played football at Bowling Green. Research to this point has the Boyers as the second four-generation family in FBS history and first that is a direct line of son-yfather-ygrandfather-ygreat grandfather. Washington State is the other, but it was a direct line of three and a maternal grandfather.
- Co-Offensive Coordinator **Greg Nosal** played offensive guard at Virginia Tech and in 2010 received the nickname "Nine-Fingers Nosal" after he lost the tip of his pinkie during a game with Central Michigan. His pinkie got stuck in a facemask on a block and the tip was ripped off. They found it in his glove, put it on ice and Nosal played the rest of the game with his hand tapped up. Later in the fourth quarter they stiched it back on his finger.
- BĠSU director of football operations **Damaris Linker** is one of six female director of football operations at the FBS level that oversee the entire operation for the program. Along with **Dani Coppes**, BGSU's football sports medicine provider, Bowling Green and Kansas State are the only schools in the nation with female leads over football operations and sports medicine.

#### 2022 HONORS/AWARDS

#### Darren Anders, Sr., ILB

- PFN preseason first-team All-America
- Bednarik Award Watch List
- Bronko Nagurski Trophy Watch List
- Butkus Award Watch List
- Lombardi Award Watch List
- Athlon Sports preseason first-team All-MAC
- Phil Steele preseason first-team All-MAC

#### Jordan Anderson, Sr., S

- Jim Thorpe Award Watch List
- East-West Shrine Game 1000 List Member
- Athlon Sports preseason first-team All-MAC
- Phil Steele preseason first-team All-MAC
- MAC East Defensive Player of the Week (Sept. 19)

#### Tyrone Broden, Jr., WR

• Athlon Sports preseason third-team All-MAC

#### Karl Brooks, Sr., DL

- East-West Shrine Game 1000 List Member
- Athlon Sports preseason first-team All-MAC
- Phil Steele preseason second-team All-MAC
- MAC East Defensive Player of the Week (Sept. 19)
- PFF's National Team of the Week (Oct. 3)
- East-West Shrine Game Def. Breakout POW (Oct. 24)

#### Jhaylin Embry, So., WR

- Athlon Sports preseason fourth-team All-MAC (PR)
- Phil Steele preseason first-team All-MAC (PR)

#### Davon Ferguson, Sr., CB

- PFN preseason honorable mention All-America
- East-West Shrine Game 1000 List Member
- Athlon Sports preseason first-team All-MAC
- Phil Steele preseason third-team All-MAC

#### Walter Haire, Sr., DL

- Athlon Sports preseason second-team All-MAC
- Phil Steele preseason third-team All-MAC

#### Demetrius Hardamon, Sr., OLB

MAC East Defensive Player of the Week (Oct. 17)

#### Brock Horne, Jr., ILB

• Athlon Sports preseason fourth-team All-MAC

#### Ta'ron Keith, So., RB

MAC East Special Teams Player of the Week (Nov. 7)

#### Matt McDonald, Sr., QB

- Campbell Trophy Semifinalist
- Wuerffel Trophy Watch List
- AllState AFCA Good Works Team Nominee
- MAC East Offensive Player of the Week (Sept. 12)
- MAC East Offensive Player of the Week (Sept. 19)

#### Austin Osborne, Sr., WR

• Wuerffel Trophy Watch List

#### Jakari Robinson, Sr., C

Athlon Sports preseason third-team All-MAC

#### Christian Sims, Sr., TE

- John Mackey Award Watch List
- Senior Bowl Watch List
- East-West Shrine Game 1000 List Member
- Athlon Sports preseason first-team All-MAC
- Phil Steele preseason first-team All-MAC

#### Sami Sir, Fr., P

MAC East Special Teams Player of the Week (Oct. 24)

#### Alex Wollschlaeger, So., OT

Phil Steele preseason fourth-team All-MAC

#### **TEAM NOTES**

#### NATIONAL AWARD WATCH LISTS

#### **BEDNARIK AWARD**

Darren Anders, ILB



#### **BRONKO NAGURSKITROPHY**

• Darren Anders, ILB



#### **BUTKUS AWARD**

• Darren Anders, ILB



#### **LOMBARDI AWARD**

• Darren Anders, ILB



#### JIM THORPE AWARD

Jordan Anderson, S



#### **JOHN MACKEY AWARD**

Christian Sims, TE



#### **CAMPBELLTROPHY SEMIFINALIST**

Matt McDonald, QB



#### **WUERFFELTROPHY**

- Matt McDonald, QB
- Austin Osborne, WR



#### **SENIOR BOWL WATCH LIST**

• Christian Sims, TE



#### **EAST-WEST SHRINE 1000 LIST**

- Jordan Anderson, S
- Karl Brooks, DL
- Davon Ferguson, CB
- Christian Sims, TE



#### **ALLSTATE AFCA GOOD WORKS NOMINEE**

Matt McDonald, QB

GOOD WORKS TEAM

Allstate. AFEA

| GAME-BY-GAME NOTABLES |              |                     |                   |                   |                |                  |        |            |                |  |
|-----------------------|--------------|---------------------|-------------------|-------------------|----------------|------------------|--------|------------|----------------|--|
| Opponent              | Coin<br>Toss | Kickoff/<br>Receive | BGSU<br>1st Poss. | Game<br>Time (ET) | Game<br>Length | Jersey/<br>Pants | Helmet | Attendance | Result         |  |
| at UCLA               | Won          | Kickoff             | Punt              | 2:30 p.m.         | 3:32           | White/Orange     | White  | 27,143     | L, 17-45       |  |
| Eastern Kentucky      | Won          | Kickoff             | Field Goal        | 4 p.m.            | 4:26           | White/White      | White  | 17,376     | L, 57-59 (7ot) |  |
| Marshall              | Won          | Kickoff             | Punt              | 5 p.m.            | 3:52           | Brown/Orange     | Orange | 21,158     | W, 34-31 (ot)  |  |
| at Mississippi State  | Won          | Kickoff             | Punt              | 12 p.m.           | 3:01           | White/Orange     | Orange | 48,376     | L, 14-45       |  |
| at Akron              | Loss         | Receive             | Downs             | 3:30 p.m.         | 3:20           | White/Brown      | White  | 8,093      | W, 31-28       |  |
| Buffalo               | Won          | Kickoff             | Interception      | 12 p.m.           | 3:24           | Brown/White      | Orange | 8,724      | L, 7-38        |  |
| Miami (OH)            | Won          | Kickoff             | Punt              | 12 p.m.           | 3:11           | Brown/Brown      | Orange | 7,841      | W, 17-13       |  |
| at Central Michigan   | Loss         | Receive             | Touchdown         | 1 p.m.            | 3:22           | White/Brown      | White  | 14,676     | W, 34-18       |  |
| Western Michigan      | Won          | Kickoff             | Punt              | 7 p.m.            | 3:09           | Brown/Brown      | White  | 7,589      | W, 13-9        |  |
| Kent State            | Loss         | Receive             | Downs             | 7 p.m.            | 3:10           | Brown/Orange     | Orange | 7,291      | L, 6-40        |  |
| at Toledo             | Won          | Kickoff             | Punt              | 7 p.m.            | 3:58           | White/White      | White  | 20,027     | W, 42-35       |  |
| at Ohio               | Loss         | Receive             | Punt              | 7 p.m.            | 3:14           | White/Brown      | White  | 11,693     | L, 14-38       |  |

## BOWLING GREEN'S RECORD WHEN ...

|   | 2022       | Loeffler |
|---|------------|----------|
| Overall Record  | 6-6        | 13-28    |
| MAC Record  | 5-3        | 9-20     |
| Non Conference  | 1-3        | 4-8      |
| Home  | 3-3        | 8-11     |
| Road  | 3-3        | 5-16     |
| Neutral   | 0-0        | 0-0      |
| Current Streak  | L1         | L1       |
| Day   | 3-4        | 9-17     |
| Night   | 3-4        | 4-11     |
| TV Game   | 6-6        | 10-16    |
| August  | 0-0        | 1-0      |
| September   | 1-3        | 3-8      |
| October   | 3-1        | 5-8      |
| November  | 2-2        | 4-11     |
| December  | 0-0        | 0-1      |
| vs. top 25 Teams  | 0-0        | 0-1      |
| vs. Non ranked teams                                    | 6-6        | 13-27    |
| vs. Bowl Eligible teams                                 | 1-1        | 2-11     |
| OnTurf  | 6-4        | 13-25    |
| On natural grass  | 0-4        | 0-3      |
| Scoring first   | 4-3        | 9-10     |
| Leading after first quarter                             | 4-3<br>4-3 | 9-10     |
| Behind after first quarter                              | 2-3        | 3-16     |
| Tied after first quarter                                | 0-0        | 0-3      |
| Leading after second quarter                            | 4-0        | 9-2      |
| Behind after second quarter                             | 1-6        | 1-26     |
| Tied after second quarter                               | 1-0        | 3-0      |
| Leading after third quarter                             | 4-0        | 11-1     |
| Behind after third quarter                              | 1-6        | 1-26     |
| Tied after third quarter                                | 1-0        | 1-20     |
| Overtime  | 1-0        | 1-1      |
| Scoring less than 20 points                             | 2-5        | 3-19     |
| Scoring 20-29 points                                    | 0-0        | 3-19     |
| Scoring 30-29 points                                    | 3-0        | 4-0      |
| Scoring 40+ points                                      | 1-1        | 3-1      |
| Allowing less than 20 points                            | 3-0        | 9-0      |
| Allowing 20-29 points                                   | 1-0        | 1-2      |
| Allowing 30-39 points                                   | 1-3        | 1-11     |
| Allowing 40+ points                                     | 0-4        | 1-16     |
|   | 3-0        | 8-2      |
| Outgain opponent Opponent outgains BGSU                 | 3-6        | 5-26     |
| Win turnover margin                                     | 4-2        | 10-5     |
|   | 2-4        | 3-20     |
| Lose turnover margin Tie in turnovers                   | 0-0        | 1-3      |
|   |            | 6-4      |
| Game decided by 10- points Game decided by 11-20 points | 1-0        | 5-2      |
|   |            |          |
| Game decided by 20+ points                              | 0-5        | 2-22     |

| GAME-OPENING DRIVES |     |              |          |      |       |     |           |                  |        |       |
|---------------------|-----|--------------|----------|------|-------|-----|-----------|------------------|--------|-------|
|                     | Pts | _            | OWLING O |      | Time  | Pts | Res       | OPPO<br>1st Down |        | Time  |
| UCLA                | 0   | Punt         | 0        | 3-3  | 1:33  | 0   | Punt      | 0                | 4-(-2) | 1:14  |
| Eastern Kentucky    | 3   | Field Goal   | 3        | 9-36 | 3:57  | 0   | Punt      | 0                | 3-9    | 2:05  |
| Marshall            | 0   | Punt         | 0        | 3-4  | 0:50  | 7   | TD-Pass   | 1                | 4-75   | 1:01  |
| Mississippi State   | 0   | Punt         | 0        | 3-5  | 1:00  | 7   | TD-Pass   | 4                | 6-72   | 1:53  |
| Akron               | 0   | Downs        | 2        | 8-50 | 2:09  | 0   | Fumble    | 3                | 11-38  | 4:47  |
| Buffalo             | 0   | Interception | 1        | 6-19 | 1:31  | 7   | TD-Rush   | 3                | 8-75   | 3:36  |
| Miami (OH)          | 0   | Punt         | 1        | 8-8  | 3:29  | 3   | Field Goa | l 3              | 9-54   | 4:02  |
| Central Michigan    | 7   | TD-Rush      | 2        | 8-75 | 4:12  | 0   | Punt      | 0                | 3-(-1) | 1:14  |
| Western Michigan    | 0   | Punt         | 2        | 6-29 | 3:26  | 0   | Punt      | 1                | 4-16   | 1:56  |
| Kent State          | 0   | Downs        | 1        | 6-32 | 2:38  | 0   | FG-Miss   | 0                | 4-4    | 1:08  |
| Toledo              | 0   | Punt         | 1        | 6-10 | 2:52  | 0   | Punt      | 0                | 3-4    | 1:07  |
| Ohio                | 0   | Punt         | 0        | 3-1  | 2:05  | 0   | Punt      | 0                | 3-0    | 1:30  |
| Totals              | 10  |              |          |      | 2:28* | 17  |           |                  |        | 2:07* |
| *-average           |     |              |          |      |       |     |           |                  |        |       |

| ٠ | aro.ugo |  |  |   |
|---|---------|--|--|---|
|   |         |  |  | ſ |

|                   | PECOND-HALL OPENING THISE |             |         |        |       |     |           |          |        |       |  |
|-------------------|---------------------------|-------------|---------|--------|-------|-----|-----------|----------|--------|-------|--|
|                   |                           | В           | OWLING  | GREEN  |       | •   |           | OPPO     | NENT   |       |  |
|                   | Pts                       | Res 1       | st Down | PI-Yds | Time  | Pts | Res       | 1st Down | PI-Yds | Time  |  |
| UCLA              | 0                         | Punt        | 0       | 3-0    | 1:37  | 7   | TD-Rush   | 3        | 8-58   | 2:20  |  |
| Eastern Kentucky  | 0                         | Punt        | 1       | 6-17   | 2:38  | 7   | TD-Pass   | 4        | 12-82  | 4:33  |  |
| Marshall          | 0                         | Punt        | 0       | 3-9    | 2:05  | 0   | Downs     | 3        | 10-47  | 2:55  |  |
| Mississippi State | 0                         | Punt        | 0       | 3-(-3) | 2:07  | 7   | TD-Pass   | 2        | 5-65   | 1:43  |  |
| Akron             | 0                         | Interceptio | n 2     | 6-35   | 2:45  | 0   | Punt      | 1        | 6-8    | 2:02  |  |
| Buffalo           | 0                         | Punt        | 0       | 3-5    | 1:22  | 0   | Punt      | 0        | 4-(-7) | 1:36  |  |
| Miami (OH)        | 0                         | Punt        | 2       | 7-29   | 3:28  | 3   | Field Goa | I 0      | 4-7    | 1:31  |  |
| Central Michigan  | 0                         | Punt        | 2       | 7-18   | 3:47  | 7   | TD-Rush   | 2        | 3-35   | 1:07  |  |
| Western Michigan  | 7                         | TD-Rush     | 1       | 3-17   | 1:07  | 0   | Fumble    | 3        | 9-52   | 4:40  |  |
| Kent State        | 0                         | Downs       | 1       | 7-18   | 2:21  | 0   | Downs     | 2        | 7-25   | 1:54  |  |
| Toledo            | 3                         | Field Goal  | 1       | 6-59   | 1:19  | 0   | Fumble    | 2        | 6-73   | 1:58  |  |
| Ohio              | 0                         | Punt        | 1       | 5-24   | 2:12  | 0   | Punt      | 1        | 5-17   | 2:36  |  |
| Totals            | 10                        |             |         |        | 2:14* | 17  |           |          |        | 2:24* |  |

| STARTING FIELD POSITION                      |    |    |     |  |  |  |  |  |  |  |  |
|--|----|----|-----|--|--|--|--|--|--|--|--|
| BG Avg. Start Opp. Avg. Start BGSU Advantage |    |    |     |  |  |  |  |  |  |  |  |
| UCLA   | 30 | 38 | -8  |  |  |  |  |  |  |  |  |
| Eastern Kentucky                             | 34 | 27 | +7  |  |  |  |  |  |  |  |  |
| Marshall                                     | 32 | 20 | +12 |  |  |  |  |  |  |  |  |
| Mississippi State                            | 21 | 35 | -14 |  |  |  |  |  |  |  |  |
| Akron  | 39 | 28 | +11 |  |  |  |  |  |  |  |  |
| Buffalo                                      | 28 | 32 | -4  |  |  |  |  |  |  |  |  |
| Miami (OH)                                   | 34 | 31 | +3  |  |  |  |  |  |  |  |  |
| Central Michigan                             | 38 | 27 | +11 |  |  |  |  |  |  |  |  |
| Western Michigan                             | 39 | 25 | +14 |  |  |  |  |  |  |  |  |
| Kent State                                   | 26 | 48 | -22 |  |  |  |  |  |  |  |  |
| Toledo                                       | 27 | 31 | -4  |  |  |  |  |  |  |  |  |
| Ohio   | 24 | 40 | -16 |  |  |  |  |  |  |  |  |
| Totals (per gm avg.)                         | 31 | 32 | -1  |  |  |  |  |  |  |  |  |

| PENALTIES            |         |              |           |  |  |  |  |
|----------------------|---------|--------------|-----------|--|--|--|--|
|                      | PenYds. | Opp. PenYds. | BGYd Diff |  |  |  |  |
| UCLA                 | 5-45    | 9-60         | +15       |  |  |  |  |
| Eastern Kentucky     | 12-98   | 9-74         | -25       |  |  |  |  |
| Marshall             | 4-25    | 4-35         | +10       |  |  |  |  |
| Mississippi State    | 5-40    | 3-30         | -10       |  |  |  |  |
| Akron                | 8-60    | 8-68         | +8        |  |  |  |  |
| Buffalo              | 12-117  | 9-97         | -20       |  |  |  |  |
| Miami (OH)           | 8-85    | 6-60         | -25       |  |  |  |  |
| Central Michigan     | 17-146  | 6-44         | -102      |  |  |  |  |
| Western Michigan     | 5-50    | 4-40         | -10       |  |  |  |  |
| Kent State           | 6-60    | 4-45         | -15       |  |  |  |  |
| Toledo               | 12-110  | 5-40         | -70       |  |  |  |  |
| Ohio                 | 2-19    | 2-17         | -2        |  |  |  |  |
| Totals (per gm avg.) | 71      | 51           | -20       |  |  |  |  |

#### GOAL-TO-GOAL SITUATIONS

#### **SUMMARY**

| Totals                | Offense | Defense |
|-----------------------|---------|---------|
| Goal-to-Go Situations | 20      | 29      |
| Scores                | 16      | 26      |
| Total Points          | 100     | 173     |
| Touchdowns            | 13      | 24      |
| Field Goals           | 3       | 2       |
| Fumbles               | 3       | 1       |
| Interceptions         | 0       | 0       |
| Missed Field Goals    | 0       | 1       |
| Lost on Downs         | 1       | 1       |
| End of Half/Game      | 0       | 0       |
| Ran Out Clock         | 0       | 0       |

#### **GAME-BY-GAME**

| Date     | Opponent        | Offense | Defense    |
|----------|-----------------|---------|------------|
| Sept. 3  | UCLA            |         | Field Goal |
|          |                 |         | TD-Rush    |
|          |                 |         | FG Miss    |
|          |                 |         | TD-Rush    |
| Sept. 10 | EKU             | TD-Rush | TD-Pass    |
|          |                 | TD-Pass | TD-Pass    |
|          |                 | TD-Pass | TD-Pass    |
|          |                 |         | TD-Rush    |
|          |                 |         | TD-Rush    |
| Sept. 17 | Marshall        | TD-Rush | Fumble     |
|          |                 | TD-Pass | TD-Rush    |
| Sept. 24 | Mississippi St. | TD-Pass | TD-Pass    |
|          |                 |         | TD-Pass    |
|          |                 |         | TD-Pass    |
| Oct. 1   | Akron           | Downs   | TD-Rush    |
|          |                 | FG-Made |            |
|          |                 | TD-Pass |            |
|          |                 | TD-Pass |            |
| Oct. 8   | Buffalo         | Fumble  | TD-Rush    |
|          |                 | Fumble  | TD-Rush    |
|          |                 |         | Downs      |
|          |                 |         | TD-Rush    |
| Oct. 15  | Miami (OH)      | TD-Rush |            |
|          |                 | FG-Made |            |
| Oct. 22  | Central Mich.   | TD-Rush | TD-Rush    |
|          |                 | TD-Pass | TD-Pass    |
|          |                 | FG-Made |            |
| Nov. 2   | Western Mich.   | FG-Made | FG-Made    |
|          |                 | Fumble  |            |
| Nov. 9   | Kent State      |         | TD-Rush    |
| Nov. 15  | Toledo          | TD-Pass | TD-Rush    |
|          |                 |         | TD-Pass    |
|          |                 |         | TD-Pass    |
|          |                 |         | TD-Pass    |
|          |                 |         | TD-Rush    |
| Nov. 22  | Ohio            | TD-Rush | TD-Rush    |

| B   | GSU'S CAREER RECEP          | TIONS (100+)   |
|-----|-----------------------------|----------------|
|     | Name                        | Career Catches |
| 1.  | Freddie Barnes (2006-09)    | 298            |
| 2.  | Charles Sharon (2002-05)    | 232            |
| 3.  | Cole Magner (2001-04)       | 215            |
|     | Scotty Miller (2015-18)     | 215            |
| 5.  | Robert Redd (1998-02)       | 211            |
| 6.  | Ronnie Moore (2013-16)      | 198            |
| 7.  | Ryan Burbrink (2012-15)     | 189            |
| 8.  | Mark Szlachcic (1989-92)    | 182            |
| 9.  | Corey Patridge (2005-08)    | 181            |
| 10. | Stan Hunter (1982-85)       | 176            |
| 11. | Kamar Jorden (2010-11)      | 174            |
| 12. | Reggie Thornton (1986-89)   | 158            |
|     | Roger Lewis (2014-15)       | 158            |
| 14. | Steve Sanders (2002-05)     | 156            |
| 15. | Kurt Gerling (1998-01)      | 152            |
| 16. | Ronald Heard (1986-89)      | 139            |
| 17. | Mark Dowdell (1981-84)      | 138            |
| 18. | Jeff Groth (1966-68)        | 136            |
| 19  | P.J. Pope (2002-05)         | 133            |
| 20. | Ronnie Redd (1991-94)       | 129            |
|     | Gehrig Dieter (2014-15)     | 129            |
| 22. | Quintin Morris (2017-20)    | 125            |
| 23. | David Bautista (2000-01)    | 121            |
| 24. | Willie Geter (2007-10)      | 120            |
| 25. | Ed Jones (1966-68)          | 119            |
| 26. | Alex Bayer (2010-13)        | 115            |
|     | Shaun Joplin (2011-13)      | 115            |
| 28. | Kyle Hockman (1987-89)      | 110            |
| 29. | James Hawkins (2001-04)     | 108            |
| 30. | Bob Zimpfer (1967-69)       | 106            |
| 31. | Shawn Potts (1979-82)       | 105            |
| 32. | LeRoy Smith (1989-92)       | 104            |
| Nex | ct Up:                      |                |
|     | Christian Sims (2019-pres.) | 90             |
|     | Tyrone Broden (2019-pres.)  | 72             |

| Christian Sims (2019-pres.) | 90 |
|-----------------------------|----|
| Tyrone Broden (2019-pres.)  | 72 |
| Austin Osborne (2021-pres.) | 64 |

#### ROSTER NOTES BY STATES

| State          | No. of Players | % of 108<br>man roster |
|----------------|----------------|------------------------|
| Ohio           | 43             | 39.8                   |
| Michigan       | 14             | 13.0                   |
| Florida        | 11             | 10.2                   |
| Illinois       | 9              | 8.3                    |
| Indiana        | 4              | 3.7                    |
| Maryland       | 4              | 3.7                    |
| California     | 3              | 2.8                    |
| Georgia        | 3              | 2.8                    |
| Pennsylvania   | 2              | 2.8                    |
| Tennessee      | 2              | 2.8                    |
| Alabama        | 1              | 0.9                    |
| Arkansas       | 1              | 0.9                    |
| Connecticut    | 1              | 0.9                    |
| Kansas         | 1              | 0.9                    |
| Kentucky       | 1              | 0.9                    |
| Minnesota      | 1              | 0.9                    |
| Mississippi    | 1              | 0.9                    |
| Missouri       | 1              | 0.9                    |
| New York       | 1              | 0.9                    |
| South Carolina | a 1            | 0.9                    |
| West Virginia  | 1              | 0.9                    |
| Australia      | 1              | 0.9                    |
| Mexico         | 1              | 0.9                    |

<sup>• 67</sup> percent of BGSU's roster of 108 hail from Ohio, Michigan, Illinois, Indiana and Pennsylvania.

| F                                | ALCONS AMO | NG NAT | IONAL/MAG LEAD                       | ERS          |      |
|----------------------------------|------------|--------|--------------------------------------|--------------|------|
| Category                         | MAC        | NCAA   | National Leade                       | er Stat      |      |
| Rushing Offense                  | 11 - 99.6  | 121    | Air Force                            | 330.9        |      |
| Passing Offense                  | 3 - 236.8  | 59     | Washington                           | 376.7        |      |
| Total Offense                    | 10 - 336.3 | 106    | Tennessee                            | 538.1        |      |
| Scoring Offense                  | 8 - 23.8   | 97     | Tennessee                            | 47.3         |      |
| Rushing Defense                  | 10 - 163.0 | 86     | Georgia                              | 77.0         |      |
| Total Defense                    | 10 - 420.7 | 105    | Air Force                            | 256.4        |      |
| Scoring Defense                  | 11 - 33.2  | 116    | Illinois                             | 12.2         |      |
| Net Punting                      | 8 - 36.8   | 106    | Michigan State                       | 45.5         |      |
| Punt Returns                     | 1 - 14.2   | 10     | Duke / Fresno St                     | ate 19.9     |      |
| Kickoff Returns                  | 5 - 20.9   | 50     | Mississippi State                    | e 27.8       |      |
| Pass Defense                     | 10 - 257.7 | 102    | Texas A&M                            | 156.2        |      |
| Sacks                            | 1 - 3.1    | 9      | Pittsburgh                           | 3.8          |      |
| Tackles For Loss                 | 3 - 6.8    | 25     | Liberty                              | 9.1          |      |
| Sacks Allowed                    | 10 - 3.0   | 106    | Oregon                               | 0.3          |      |
| Turnover Margin                  | 6 - 0.1    | 62     | USC                                  | 1.7          |      |
| Passing Efficiency               | 4 - 132.9  | 71     | Tennessee                            | 181.6        |      |
| Pass Efficiency Def.             | 10 - 146.9 | 113    | Illinois                             | 89.8         |      |
| 3rd-Down Conv.                   | 10 - 34.1  | 110    | Washington                           | 57.1         |      |
| Opp. 3rd-Down Conv.              | 12 - 45.4  | 122    | Marshall                             | 23.4         |      |
| Red-Zone%                        | 9 - 77.8   | 113    | Georgia                              | 97.2         |      |
| Opp. Red-Zone%                   | 3 - 82.0   | 57     | Georgia                              | 60.7         |      |
| Comp. Per Game                   | NCAA/MAC   | Stat   | Passing TDs                          | NCAA/MAC     | Stat |
| Matt McDonald                    | 30/4       | 20.9   | Matt McDonald                        | 31/2         | 22   |
| Passing Yards Per Gar            | <b></b>    |        | Points Responsible                   | For Por Como |      |
| Matt McDonald                    | 45/3       | 239.9  | Matt McDonald                        | 42/3         | 13.3 |
| IVIALL IVICDONAIU                | 45/3       | 233.3  | IVIALL IVICDOTIAIU                   | 42/3         | 13.3 |
| Total Offense Per Gar            | me         |        | Receiving TDs                        |              |      |
| Matt McDonald                    | 59/5       | 236.7  | Tyrone Broden/Odieu Hil              | iare 74/10   | 6    |
| Receptions Per Game              | •          |        | Total Sacks                          |              |      |
| Odieu Hiliare                    | 99/11      | 4.5    | Karl Brooks                          | 8/3          | 10.0 |
| Fundales Deservers               |            |        | Total Tables 4: " ! -                |              |      |
| Fumbles Recovered Charles Rosser | 2/1        | 3      | Total Tackles for Los<br>Karl Brooks |              | 10.0 |
| Charles Hosser                   | 2/ I       | 3      | Kari Brooks                          | 9/3          | 18.0 |
| Forced Fumbles                   |            |        | Kickoff Return Yard                  | <del>-</del> |      |
| JB Brown                         | 4/1        | 3      | Ta'ron Keith                         | 35/5         | 416  |
| Punting                          |            |        | Blocked Kicks                        |              |      |
| Sami Sir                         | 86/10      | 38.5   | PaSean Wimberly                      | 1/1          | 3    |
|                                  |            |        | ,                                    |              |      |

#### INDIVIDUAL STATISTICS

#### **Rushing**

| Rusining          |    |     |      |      |      |      |    |    |       |
|-------------------|----|-----|------|------|------|------|----|----|-------|
| Player            | gp | att | gain | loss | net  | avg  | td | lg | avg/g |
| Jaison Patterson  | 12 | 129 | 584  | 24   | 560  | 4.3  | 1  | 36 | 46.7  |
| Jamal Johnson     | 9  | 51  | 242  | 7    | 235  | 4.6  | 0  | 24 | 26.1  |
| Ta'ron Keith      | 11 | 41  | 206  | 19   | 187  | 4.6  | 1  | 32 | 17.0  |
| Nick Mosley       | 12 | 23  | 95   | 3    | 92   | 4.0  | 0  | 14 | 7.7   |
| PaSean Wimberly   | 12 | 17  | 70   | 11   | 59   | 3.5  | 0  | 23 | 4.9   |
| Harold Fannin Jr. | 11 | 10  | 53   | 0    | 53   | 5.3  | 4  | 24 | 4.8   |
| Camden Orth       | 9  | 15  | 58   | 23   | 35   | 2.3  | 1  | 17 | 3.9   |
| Jaylen Jennings   | 3  | 6   | 28   | 0    | 28   | 4.7  | 0  | 8  | 9.3   |
| Jhaylin Embry     | 7  | 3   | 28   | 2    | 26   | 8.7  | 0  | 19 | 3.7   |
| Cavon Croom       | 10 | 3   | 9    | 1    | 8    | 2.7  | 0  | 6  | 0.8   |
| Christian Sims    | 11 | 2   | 7    | 0    | 7    | 3.5  | 0  | 5  | 0.6   |
| Jordan Jackson    | 1  | 3   | 7    | 2    | 5    | 1.7  | 0  | 4  | 5.0   |
| Odieu Hiliare     | 12 | 6   | 10   | 5    | 5    | 0.8  | 0  | 5  | 0.4   |
| Levi Gazarek      | 12 | 1   | 2    | 0    | 2    | 2.0  | 0  | 2  | 0.2   |
| CJ Lewis          | 12 | 1   | 0    | 1    | -1   | -1.0 | 0  | 0  | -0.1  |
| Mason Lawler      | 12 | 1   | 0    | 9    | -9   | -9.0 | 0  | 0  | -0.8  |
| Matt McDonald     | 11 | 70  | 216  | 251  | -35  | -0.5 | 1  | 31 | -3.2  |
| Team              | 12 | 12  | 0    | 62   | -62  | -5.2 | 0  | 0  | -5.2  |
| Total             | 12 | 394 | 1615 | 420  | 1195 | 3.0  | 8  | 36 | 99.6  |
| Opponents         | 12 | 463 | 2298 | 342  | 1956 | 4.2  | 21 | 92 | 163.0 |

#### **Passing**

| Player            | gp | effic | comp-att-int | pct  | yds  | td | lg | avg/g |
|-------------------|----|-------|--------------|------|------|----|----|-------|
| Matt McDonald     | 11 | 135.5 | 230-375-8    | 61.3 | 2639 | 22 | 59 | 239.9 |
| Camden Orth       | 9  | 109.5 | 20-35-2      | 57.1 | 187  | 2  | 31 | 20.8  |
| CJ Lewis          | 12 | 113.0 | 1-2-0        | 50.0 | 15   | 0  | 15 | 1.3   |
| Harold Fannin Jr. | 11 | 0.0   | 0-1-0        | 0.0  | 0    | 0  | 0  | 0.0   |
| Total             | 12 | 132.9 | 251-413-10   | 60.8 | 2841 | 24 | 59 | 236.8 |
| Opponents         | 12 | 146.9 | 264-405-9    | 65.2 | 3092 | 27 | 78 | 257.7 |

#### Receiving

| Player            | gp | no. | yds  | avg  | td | lg | avg/g |
|-------------------|----|-----|------|------|----|----|-------|
| Odieu Hiliare     | 12 | 54  | 704  | 13.0 | 6  | 59 | 58.7  |
| Christian Sims    | 11 | 41  | 402  | 9.8  | 2  | 35 | 36.5  |
| Ta'ron Keith      | 11 | 32  | 278  | 8.7  | 4  | 42 | 25.3  |
| Tyrone Broden     | 12 | 30  | 473  | 15.8 | 6  | 44 | 39.4  |
| CJ Lewis          | 12 | 26  | 352  | 13.5 | 2  | 34 | 29.3  |
| Cavon Croom       | 10 | 18  | 159  | 8.8  | 1  | 30 | 15.9  |
| Harold Fannin Jr. | 11 | 18  | 217  | 12.1 | 1  | 42 | 19.7  |
| Andrew Bench      | 12 | 10  | 125  | 12.5 | 2  | 31 | 10.4  |
| Jaison Patterson  | 12 | 7   | 31   | 4.4  | 0  | 11 | 2.6   |
| Jamal Johnson     | 9  | 5   | 16   | 3.2  | 0  | 7  | 1.8   |
| Levi Gazarek      | 12 | 3   | 12   | 4.0  | 0  | 5  | 1.0   |
| Jhaylin Embry     | 7  | 2   | 42   | 21.0 | 0  | 35 | 6.0   |
| Griffin Little    | 6  | 2   | 17   | 8.5  | 0  | 13 | 2.8   |
| Nick Mosley       | 12 | 2   | 14   | 7.0  | 0  | 7  | 1.2   |
| Matt McDonald     | 11 | 1   | -2   | -2.0 | 0  | 0  | -0.2  |
| Total             | 12 | 251 | 2840 | 11.3 | 24 | 59 | 236.7 |
| Opponents         | 12 | 264 | 3092 | 11.7 | 27 | 78 | 257.7 |

#### **Punt Returns**

| Player         | no. | yds | avg  | td | lg |
|----------------|-----|-----|------|----|----|
| Jake Rogers    | 7   | 86  | 12.3 | 0  | 27 |
| Jhaylin Embry  | 4   | 59  | 14.8 | 0  | 42 |
| Charles Rosser | 0   | 11  | 0.0  | 1  | 11 |
| Patrick Day    | 0   | 0   | 0.0  | 1  | 0  |
| Total          | 11  | 156 | 14.2 | 2  | 42 |
| Opponents      | 14  | 57  | 4.1  | 0  | 13 |

#### Interceptions

| Player            | no. | yds | avg  | td | lg |
|-------------------|-----|-----|------|----|----|
| DJ Taylor         | 2   | 26  | 13.0 | 0  | 24 |
| Trent Simms       | 2   | 1   | 0.5  | 0  | 1  |
| Walter Haire      | 1   | 26  | 26.0 | 0  | 26 |
| Jordan Anderson   | 1   | 0   | 0.0  | 0  | 0  |
| Chris Bacon       | 1   | 39  | 39.0 | 0  | 39 |
| Deshawn Jones Jr. | 1   | 4   | 4.0  | 0  | 4  |
| Jalen Burton      | 1   | 29  | 29.0 | 1  | 29 |
| Total             | 9   | 125 | 13.9 | 1  | 39 |
| Opponents         | 10  | 114 | 11.4 | 1  | 33 |

#### **Kick Returns**

| icicic riccurris |     |     |      |    |    |
|------------------|-----|-----|------|----|----|
| Player           | no. | yds | avg  | td | lg |
| Ta'ron Keith     | 17  | 416 | 24.5 | 0  | 83 |
| Jhaylin Embry    | 7   | 160 | 22.9 | 0  | 30 |
| Odieu Hiliare    | 3   | 50  | 16.7 | 0  | 22 |
| Andrew Bench     | 1   | -1  | -1.0 | 0  | 0  |
| Davon Ferguson   | 1   | 8   | 8.0  | 0  | 8  |
| Nick Mosley      | 1   | 21  | 21.0 | 0  | 21 |
| Diego Neri       | 1   | 0   | 0.0  | 0  | 0  |
| Jaison Patterson | 1   | 21  | 21.0 | 0  | 21 |
| Rocco Hicks      | 1   | 13  | 13.0 | 0  | 13 |
| Total            | 33  | 688 | 20.8 | 0  | 83 |
| Opponents        | 32  | 696 | 21.8 | 0  | 88 |

#### **Fumble Returns**

| Player             | no. | yds | avg  | td | lg |
|--------------------|-----|-----|------|----|----|
| Jordan Oladokun    | 1   | 20  | 20.0 | 0  | 20 |
| Cashius Howell     | 1   | 7   | 7.0  | 0  | 7  |
| Charles Rosser     | 3   | 0   | 0.0  | 0  | 0  |
| Demetrius Hardamon | 1   | 0   | 0.0  | 1  | 0  |
| Darren Anders      | 1   | 0   | 0.0  | 0  | 0  |
| Karl Brooks        | 1   | 0   | 0.0  | 0  | 0  |
| Jordan Anderson    | 1   | 0   | 0.0  | 0  | 0  |
| Patrick Day        | 1   | 0   | 0.0  | 0  | 0  |
| JB Brown           | 1   | 0   | 0.0  | 0  | 0  |
| Dontrez Brown      | 1   | 0   | 0.0  | 0  | 0  |
| Total              | 13  | 27  | 2.1  | 1  | 20 |
| Opponents          | 11  | 106 | 9.6  | 2  | 97 |

#### INDIVIDUAL STATISTICS

#### Scoring

| Player             | td | fg    | kick  | rush | rcv | pass | dxp | saf | pts |  |
|--------------------|----|-------|-------|------|-----|------|-----|-----|-----|--|
| Mason Lawler       | -  | 10-13 | 32-32 | -    | -   | -    | -   | -   | 62  |  |
| Odieu Hiliare      | 6  | -     | -     | -    | 2   | -    | -   | -   | 40  |  |
| Tyrone Broden      | 6  | -     | -     | -    | -   | -    | -   | -   | 36  |  |
| Ta'ron Keith       | 5  | -     | -     | -    | 1   | -    | -   | -   | 32  |  |
| Harold Fannin Jr.  | 5  | -     | -     | -    | -   | -    | -   | -   | 30  |  |
| Christian Sims     | 2  | -     | -     | -    | 1   | -    | -   | -   | 14  |  |
| CJ Lewis           | 2  | -     | -     | -    | -   | -    | -   | -   | 12  |  |
| Andrew Bench       | 2  | -     | -     | -    | -   | -    | -   | -   | 12  |  |
| Cavon Croom        | 1  | -     | -     | -    | -   | -    | -   | -   | 6   |  |
| Patrick Day        | 1  | -     | -     | -    | -   | -    | -   | -   | 6   |  |
| Matt McDonald      | 1  | -     | -     | -    | -   | 4    | -   | -   | 6   |  |
| Camden Orth        | 1  | -     | -     | -    | -   | -    | -   | -   | 6   |  |
| Charles Rosser     | 1  | -     | -     | -    | -   | -    | -   | -   | 6   |  |
| Demetrius Hardamon | 1  | -     | -     | -    | -   | -    | -   | -   | 6   |  |
| Jalen Burton       | 1  | -     | -     | -    | -   | -    | -   | -   | 6   |  |
| Jaison Patterson   | 1  | -     | -     | -    | -   | -    | -   | -   | 6   |  |
| Total              | 36 | 10-13 | 32-32 | 0    | 4   | 4    | 0   | 0   | 286 |  |
| Opponents          | 51 | 12-16 | 47-47 | 1    | 4   | 4    | 0   | 0   | 399 |  |

#### **Total Offense**

| Player            | g  | plays | rush | pass | total | avg/g |
|-------------------|----|-------|------|------|-------|-------|
| Matt McDonald     | 11 | 445   | -35  | 2639 | 2604  | 236.7 |
| Jaison Patterson  | 12 | 129   | 560  | 0    | 560   | 46.7  |
| Jamal Johnson     | 9  | 51    | 235  | 0    | 235   | 26.1  |
| Camden Orth       | 9  | 50    | 35   | 187  | 222   | 24.7  |
| Ta'ron Keith      | 11 | 41    | 187  | 0    | 187   | 17.0  |
| Nick Mosley       | 12 | 23    | 92   | 0    | 92    | 7.7   |
| PaSean Wimberly   | 12 | 17    | 59   | 0    | 59    | 4.9   |
| Harold Fannin Jr. | 11 | 11    | 53   | 0    | 53    | 4.8   |
| Jaylen Jennings   | 3  | 6     | 28   | 0    | 28    | 9.3   |
| Jhaylin Embry     | 7  | 3     | 26   | 0    | 26    | 3.7   |
| CJ Lewis          | 12 | 3     | -1   | 15   | 14    | 1.2   |
| Cavon Croom       | 10 | 3     | 8    | 0    | 8     | 8.0   |
| Christian Sims    | 11 | 2     | 7    | 0    | 7     | 0.6   |
| Jordan Jackson    | 1  | 3     | 5    | 0    | 5     | 5.0   |
| Odieu Hiliare     | 12 | 6     | 5    | 0    | 5     | 0.4   |
| Levi Gazarek      | 12 | 1     | 2    | 0    | 2     | 0.2   |
| Mason Lawler      | 12 | 1     | -9   | 0    | -9    | -0.8  |
| Team              | 12 | 0     | -62  | 0    | -62   | -5.2  |
| Total             | 12 | 807   | 1195 | 2841 | 4036  | 336.3 |
| Opponents         | 12 | 868   | 1956 | 3092 | 5048  | 420.7 |

#### **Field Goals**

| Player       | fg    | pct. | 01-19 | 20-29 | 30-39 | 40-49 | 50-99 | lg | blk |
|--------------|-------|------|-------|-------|-------|-------|-------|----|-----|
| Mason Lawler | 10-13 | 76.9 | 1-1   | 5-5   | 3-5   | 1-1   | 0-1   | 45 | 0   |
| Opponents    | 12-16 | 75.0 | 0-0   | 5-6   | 4-6   | 1-2   | 2-2   | 53 | 0   |

#### **Punting**

| Player    | no. | yds  | avg  | lg | tb | fc | i20 | 50+ | blk |
|-----------|-----|------|------|----|----|----|-----|-----|-----|
| Sami Sir  | 66  | 2544 | 38.5 | 61 | 3  | 26 | 16  | 4   | 0   |
| Total     | 66  | 2544 | 38.5 | 61 | 3  | 26 | 16  | 4   | 0   |
| Opponents | 51  | 1900 | 37.3 | 57 | 5  | 12 | 15  | 3   | 4   |

#### **FG** Sequence

| Team Name       | Bowling Green | Opponents    |
|-----------------|---------------|--------------|
| UCLA            | (24)          | (24),28,44   |
| Eastern Ky.     | (45),32       | (24)         |
| Akron           | (29)          |              |
| Miami (OH)      | (22),31       | (41),(39)    |
| Central Mich.   | (38),(19)     | (52)         |
| Western Mich.   | (24),(28)     | (31)         |
| Kent St.        | 52            | 37,(26),(27) |
| Toledo          | (39),(35)     | 36           |
| Marshall        |               | (38)         |
| Mississippi St. |               | (53)         |
| Buffalo         |               | (26)         |
| Ohio            |               | (32)         |

| Kickoffs     |     |      |      |    |    |      |      |      |  |  |  |
|--------------|-----|------|------|----|----|------|------|------|--|--|--|
| Player       | no. | yds  | avg  | tb | ob | retn | net  | ydln |  |  |  |
| Mason Lawler | 56  | 3214 | 57.4 | 16 | 2  |      |      |      |  |  |  |
| Total        | 56  | 3214 | 57.4 | 16 | 2  | 32   | 36   | 28   |  |  |  |
| Opponents    | 69  | 4087 | 59.2 | 28 | 1  | 32   | 38.9 | 26   |  |  |  |

Numbers in (parentheses) indicate field goal was made

#### **2021 TEAM STATISTICS**

#### **Team Statistics**

|                             | BGSU         | OPP          |
|-----------------------------|--------------|--------------|
| Scoring                     | 286          | 399          |
| Points per game             | 23.8         | 33.3         |
| Points Off Turnovers        | 57           | 76           |
| First Downs                 | 211          | 260          |
| Rushing                     | 77           | 102          |
| Passing                     | 115          | 139          |
| Penalty                     | 19           | 19           |
| Rushing Yardage             | 1195         | 1956         |
| Yards gained rushing        | 1615         | 2298         |
| Yards lost rushing          | 420          | 342          |
| Rushing attempts            | 394          | 463          |
| Average per rush            | 3.0          | 4.2          |
| Average per game            | 99.6         | 163.0        |
| TDs Rushing                 | 8            | 21           |
| Passing Yardage             | 2841         | 3092         |
| Comp-Att-Int                | 251-413-10   | 264-405-9    |
| Average per pass            | 6.9          | 7.6          |
| Average per catch           | 11.3         | 11.7         |
| Average per game            | 236.8        | 257.7        |
| TDs Passing                 | 24           | 27           |
| Total offense               | 4036         | 5048         |
| Total plays                 | 807          | 868          |
| Average per play            | 5.0          | 5.8          |
| Average per game            | 336.3        | 420.7        |
| Kick returns: #-Yards       | 33-688       | 32-696       |
| Punt returns: #-Yards       | 11-156       | 14-57        |
| Int returns: #-Yards        | 9-125        | 10-114       |
| Kick return average         | 20.8         | 21.8         |
| Punt return average         | 14.2         | 4.1          |
| Int return average          | 13.9         | 11.4         |
| Fumbles-Lost                | 19-11        | 19-13        |
| Penalties-Yards             | 97-870       | 69-610       |
| Average per game            | 72.5         | 50.8         |
| Punts-Yards                 | 66-2544      | 51-1900      |
| Average per punt            | 38.5         | 37.3         |
| Net punt average            | 36.8         | 31.5         |
| Kickoffs-Yards              | 56-3214      | 69-4087      |
| Average per kick            | 57.4         | 59.2         |
| Net kick average            | 36.0         | 38.9         |
| Time of possession / game   | 29:41        | 30:23        |
| 3rd-down conversion         | 61/179       | 83/183       |
| 3rd-down pct                | 34%          | 45%          |
| 4rd-down conversion         | 11/25        | 13/26        |
|                             |              |              |
| 4rd-down pct                | 44%          | 50%          |
| Sacks by-Yards              | 37-225       | 36-241       |
| Misc Yards                  | 0            | 0            |
| Touchdowns scored           | 36           | 51           |
| Field goals - attempts      | 10-13        | 12-16        |
| On-Side kicks               | 0-0          | 0-1          |
| Red-zone scores             | (28-36) 78%  | (41-50) 82%  |
| Red-zone touchdowns         | (19-36) 53%  | (34-50) 68%  |
| PAT-attempts                | (32-32) 100% | (47-47) 100% |
| 2-point conversion-attempts | (4-8) 50%    | (5-9) 56%    |
| Attendance                  | 69981        | 130008       |
| Games / Avg per game        | 6/11664      | 6/21668      |
| Neutral site games          | -            | 0/0          |

#### **Score by Periods**

| Team          | 1st | 2nd | 3rd | 4th | ОТ | TOT |
|---------------|-----|-----|-----|-----|----|-----|
| Bowling Green | 58  | 86  | 36  | 81  | 25 | 286 |
| Opponents     | 68  | 152 | 57  | 98  | 24 | 399 |

#### DEFENSIVE STATISTICS

#### **Team Defense**

|    |                    |    |     | Ta  | ckles |         | Sacks  | Pass o  | defen | se  | Fumble | es | blkd     |
|----|--------------------|----|-----|-----|-------|---------|--------|---------|-------|-----|--------|----|----------|
| ## | Player             | gp | ua  | a   | tot   | tfl/yds | no-yds | int-yds | brup  | qbh | fr-yds | ff | kick saf |
| 3  | Chris Bacon        | 12 | 53  | 24  | 77    | 0.5-1   |        | 1-39    | 1     | 1   |        | 1  |          |
| 17 | DJ Taylor          | 12 | 36  | 40  | 76    | 4-11    | 1.5-3  | 2-26    | 1     | 1   |        |    |          |
| 23 | Darren Anders      | 12 | 35  | 34  | 69    | 2-15    | 1.5-13 |         | 4     | 2   | 1-0    | 1  |          |
| 8  | Trent Simms        | 12 | 28  | 25  | 53    | 1.5-4   |        | 2-1     | 2     | 1   |        |    |          |
| 12 | JB Brown           | 12 | 32  | 18  | 50    | 4.5-20  | 1.5-11 |         | 1     | 1   | 1-0    | 3  |          |
| 11 | Karl Brooks        | 12 | 30  | 20  | 50    | 18-87   | 10-69  |         | 3     | 6   | 1-0    | 2  |          |
| 2  | Brock Horne        | 12 | 14  | 30  | 44    | 3-10    | 1-7    |         |       |     |        |    |          |
| 0  | Jordan Anderson    | 10 | 20  | 22  | 42    | 1.5-4   | 0.5-2  | 1-0     | 5     |     | 1-0    |    |          |
| 4  | Deshawn Jones Jr.  | 12 | 34  | 6   | 40    | 2.5-4   |        | 1-4     | 3     | 1   |        |    |          |
| 54 | Anthony Hawkins    | 12 | 16  | 16  | 32    | 5-19    | 1-10   |         | 1     |     |        |    |          |
| 56 | Walter Haire       | 12 | 13  | 16  | 29    | 7-29    | 4-23   | 1-26    | 1     | 1   |        |    |          |
| 32 | Patrick Day        | 12 | 14  | 10  | 24    | 3.5-19  | 1-8    |         | 2     | 2   | 1-0    | 1  |          |
| 14 | Demetrius Hardamon | 12 | 12  | 12  | 24    | 8-40    | 6-36   |         |       | 4   | 1-0    | 1  |          |
| 38 | Dierre Kelly       | 12 | 9   | 13  | 22    | 2-11    | 1.5-11 |         |       |     |        |    |          |
| 60 | Dontrez Brown      | 12 | 9   | 13  | 22    | 4-11    | 1-8    |         |       | 2   | 1-0    |    |          |
| 18 | Jalen Burton       | 12 | 17  | 4   | 21    |         |        | 1-29    | 3     |     |        |    |          |
| 30 | Cashius Howell     | 12 | 6   | 14  | 20    | 2.5-20  | 2-15   |         | 1     | 1   | 1-7    |    |          |
| 22 | Joseph Sipp Jr.    | 12 | 11  | 8   | 19    |         |        |         |       |     |        |    |          |
| 10 | Jordan Oladokun    | 12 | 14  | 4   | 18    | 1-3     |        |         | 7     |     | 1-20   |    |          |
| 9  | Blaine Spires      | 12 | 9   | 8   | 17    | 3-6     | 1-2    |         |       | 3   |        |    |          |
| 6  | Bryce Brand        | 12 | 5   | 11  | 16    | 1.5-5   | 0.5-0  |         | 2     | 2   |        |    |          |
| 35 | Billie Roberts     | 12 | 2   | 13  | 15    | 2-4     |        |         |       | 2   |        |    |          |
| 26 | Davion Daniels     | 12 | 10  | 5   | 15    |         |        |         |       |     |        | 1  |          |
| 33 | Jordan Porter      | 12 | 5   | 6   | 11    | 1-1     | 1-1    |         |       | 1   |        | 1  |          |
| 24 | Diego Neri         | 12 | 8   | 3   | 11    |         |        |         |       |     |        |    |          |
| 34 | Adrian Wilson      | 11 | 5   | 5   | 10    | 1-4     | 1-4    |         |       |     |        |    |          |
| 52 | Kitione Tau        | 10 | 3   | 7   | 10    | 0.5-1   |        |         |       |     |        | 1  |          |
| 7  | Davon Ferguson     | 2  | 6   | 2   | 8     | 1-2     | 1-2    |         |       | 1   |        |    |          |
| 13 | Charles Rosser     | 12 | 3   | 5   | 8     |         |        |         |       |     | 3-0    |    |          |
| 19 | Darius Lorfils     | 8  | 3   | 3   | 6     |         |        |         |       |     |        | 1  |          |
| 30 | PaSean Wimberly    | 12 | 2   | 4   | 6     |         |        |         |       |     |        |    | 3 .      |
| 20 | Jalen Huskey       | 8  | 3   | 3   | 6     |         |        |         |       |     |        |    |          |
| 85 | Cavon Croom        | 10 | 3   | 1   | 4     |         |        |         |       |     |        |    |          |
| 99 | Ali Saad           | 7  |     | 3   | 3     |         |        |         |       |     |        |    |          |
| 15 | Avi McGary         | 12 | 2   |     | 2     |         |        |         |       |     |        |    |          |
| 3  | Matt McDonald      | 11 | 1   | 1   | 2     |         |        |         |       |     |        |    |          |
| 47 | George Carlson     | 12 |     | 2   | 2     |         |        |         |       |     |        |    |          |
| 93 | Mason Lawler       | 12 | 1   | 1   | 2     |         |        |         |       |     |        |    |          |
| 10 | Levi Gazarek       | 12 | 1   |     | 1     |         |        |         |       |     |        |    |          |
| 19 | Ta'ron Keith       | 11 | 1   |     | 1     |         |        |         |       |     |        |    |          |
| 91 | Nate Pabst         | 3  |     | 1   |       |         |        |         |       |     |        |    |          |
| 5  | Nick Mosley        | 12 |     | 1   |       |         |        | -       | -     |     |        |    |          |
| 50 | Alex Wollschlaeger | 11 |     | 1   |       | •       | •      |         | •     | •   | •      |    |          |
| 88 | Christian Sims     | 11 | 1   |     | 1     | •       | •      | •       |       | •   | •      | Ė  |          |
| 0  | Tyrone Broden      | 12 | 1   |     | 1     | •       | •      |         |       |     | •      |    |          |
| 90 | Davonte Miles      | 1  | T   | 1   |       | 0.5-0   | •      | •       | •     | ·   | •      |    |          |
| 51 | Chris Williams     | 6  | 1   |     | 1     | 0.5-0   | •      | •       | •     | •   | •      | •  |          |
|    | James Miller       | 10 | Τ.  | •   | 1     |         | •      | •       |       | ·   | •      |    | 1 .      |
| 70 | Totals             | 12 | 479 | /16 | 895   | 81-331  | 37-225 | 9-125   | 37    | 32  | 13-27  | 12 | 4 0      |
|    | Opponents          | 12 | 417 |     |       | 90-363  | 36-241 |         | 52    |     | 11-106 |    | 0 0      |
|    | Opponents          | 17 | +1/ | +02 | 013   | 20-202  | 50-241 | 10-114  | 52    | 20  | 11-100 | TO | 0 0      |

# **GAME-BY-GAME STARTERS OFFENSE**

| Game              | WR      | LT         | LG        | С        | RG     | RT            | TB          | QB       | TE         | TE/WR        | WR      |
|-------------------|---------|------------|-----------|----------|--------|---------------|-------------|----------|------------|--------------|---------|
| UCLA              | Lewis   | Fatukasi   | Grant     | Zimmerly | Warner | Wollschlaeger | Johnson, J. | McDonald | Sims       | Gazarek (TE) | Hiliare |
| Eastern Kentucky  | y Lewis | Fatukasi   | Grant     | Zimmerly | Warner | Wollschlaeger | Keith       | McDonald | Sims       | Gazarek (TE) | Broden  |
| Marshall          | Broden  | Banks-Wall | Dunbar II | Grant    | Warner | Wollschlaeger | Keith       | McDonald | Sims       | Gazarek (TE) | Hiliare |
| Mississippi State | e Lewis | Stewart    | Dunbar II | Grant    | Warner | Wollschlaeger | Keith       | Orth     | Fannin Jr. | Croom        | Hiliare |
| Akron             | Lewis   | Stewart    | Dunbar II | Robinson | Warner | Wollschlaeger | Johnson, J. | McDonald | Sims       | Gazarek (TE) | Croom   |
| Buffalo           | Lewis   | Stewart    | Grant     | Robinson | Warner | Wollschlaeger | Johnson, J. | McDonald | Sims       | Croom        | Broden  |
| Miami (OH)        | Lewis   | Stewart    | Grant     | Robinson | Warner | Wollschlaeger | Keith       | McDonald | Sims       | Gazarek (TE) | Hiliare |
| Central Michigan  | Broden  | Stewart    | Grant     | Robinson | Warner | Wollschlaeger | Keith       | McDonald | Sims       | Gazarek (TE) | Hiliare |
| Central Michigan  | Croom   | Stewart    | Grant     | Robinson | Warner | Wollschlaeger | Keith       | McDonald | Sims       | Gazarek (TE) | Hiliare |
| Kent State        | Croom   | Stewart    | Grant     | Robinson | Warner | Wollschlaeger | Patterson   | McDonald | Sims       | Gazarek (TE) | Lewis   |
| Toledo            | Broden  | Fatukasi   | Grant     | Robinson | Warner | Wollschlaeger | Patterson   | McDonald | Sims       | Gazarek (TE) | Hiliare |
| Ohio              | Broden  | Stewart    | Grant     | Robinson | Warner | Fatukasi      | Patterson   | McDonald | Sims       | Gazarek (TE) | Hiliare |

#### **DEFENSE**

| Game                 | DE/CB      | NT/LB         | DE     | RLB   | WLB    | MLB    | SLB/CB     | CB         | FS       | BS    | СВ       |
|----------------------|------------|---------------|--------|-------|--------|--------|------------|------------|----------|-------|----------|
| UCLA                 | Hawkins    | Haire         | Brooks | Brand | Anders | Horne  | Spires     | Ferguson   | Anderson | Bacon | Burton   |
| Eastern Kentucky     | Hawkins    | Haire         | Brooks | Brand | Anders | Taylor | Spires     | Ferguson   | Anderson | Bacon | Burton   |
| Marshall             | Hawkins    | Haire         | Brooks | Brand | Anders | Taylor | Day (CB)   | Jones, Jr. | Anderson | Bacon | Burton   |
| Mississippi State \$ | Simms (CB) | Sipp Jr. (LB) | Brooks | Brand | Anders | Taylor | Spires     | Jones. Jr. | Anderson | Bacon | Burton   |
| Akron                | Hawkins    | Haire         | Brooks | Brand | Anders | Taylor | Simms (CB) | Jones. Jr. | Anderson | Bacon | Burton   |
| Buffalo              | Hawkins    | Haire         | Brooks | Brand | Anders | Taylor | Spires     | Jones, Jr. | Anderson | Bacon | Burton   |
| Miami (OH)           | Hawkins    | Haire         | Brooks | Brand | Anders | Taylor | Spires     | Jones, Jr. | Simms    | Bacon | Burton   |
| Central Michigan     | Hawkins    | Haire         | Brooks | Brand | Anders | Taylor | Spires     | Jones, Jr. | Simms    | Bacon | Oladokun |
| Western Michigan     | n Hawkins  | Haire         | Brooks | Brand | Anders | Taylor | Simms (CB) | Jones, Jr. | Anderson | Bacon | Oladokun |
| Kent State           | Hawkins    | Haire         | Brooks | Brand | Anders | Taylor | Simms (CB) | Jones, Jr. | Anderson | Bacon | Oladokun |
| Toledo               | Hawkins    | Haire         | Brooks | Brand | Anders | Taylor | Simms (CB) | Jones, Jr. | Anderson | Bacon | Oladokun |
| Ohio                 | Hawkins    | Haire         | Brooks | Brand | Anders | Taylor | Simms (CB) | Jones, Jr. | Anderson | Bacon | Oladokun |

#### **STATISTICAL LEADERS**

| Game                 | Rushing (AttYds-TD)   | Passing (C-A-I-Y-TD)     | Receiving (RecYdsTD) | Tackles Total (S-A-T) |
|----------------------|-----------------------|--------------------------|----------------------|-----------------------|
| at UCLA              | Johnson, J. (10-45-0) | McDonald (17-34-0-125-1) | Sims (4-33-1)        | Daniels (7-3-10)      |
|                      |                       |                          |                      | Sipp Jr. (8-2-10)     |
| Eastern Kentucky     | McDonald (5-64-1)     | McDonald (23-40-0-283-5) | Hiliare (7-60-1)     | Bacon (7-3-10)        |
| Marshall             | Wimberly (5-35-0)     | McDonald (27-45-0-282-4) | Hiliare (4-79-2)     | Bacon (5-2-7)         |
| at Mississippi State | Jennings (6-28-0)     | Orth (17-28-1-172-2)     | Fannin (5-49-1)      | Simms (5-4-9)         |
| at Akron             | Johnson, J. (13-70-0) | McDonald (18-29-1-247-3) | Hiliare (4-95-1)     | Taylor (7-4-11)       |
| Buffalo              | Patterson (3-42-0)    | McDonald (21-42-1-281-1) | Lewis (4-82-0)       | Bacon (7-1-8)         |
| Miami (OH)           | Patterson (18-94-0)   | McDonald (16-29-1-149-0) | Broden (3-42-0)      | Anders (4-3-7)        |
|                      |                       |                          |                      | Taylor (2-5-7)        |
| at Central Michigan  | Patterson (18-101-0)  | McDonald (18-21-0-253-2) | Hiliare (4-105-0)    | Simms (5-0-5)         |
|                      |                       |                          |                      | Bacon (5-0-5)         |
| Western Michigan     | Patterson (10-56-0)   | McDonald (23-31-0-161-0) | Hiliare (9-51-0)     | Brooks (5-2-7)        |
| Kent State           | Patterson (16-52-0)   | McDonald (31-40-1-246-1) | Broden (8-84-1)      | Anders (7-4-11)       |
| at Toledo            | Patterson (15-49-0)   | McDonald (20-36-1-395-4) | Hiliare (8-246-2)    | Bacon (7-1-8)         |
|                      |                       |                          |                      | Taylor (4-4-8)        |
| at Ohio              | Mosley (4-29-0)       | McDonald (16-29-3-217-1) | Broden (2-81-1)      | Taylor (3-9-12)       |
|                      |                       |                          |                      |                       |

#### **DRIVE ANALYSIS**

|   | <b>BGSU</b> | Opp.   |
|---|-------------|--------|
| Total Drives Started                    | 154         | 153    |
| Times Started Inside Own 20             | 28          | 34     |
| <b>Drives Started in Opp. Territory</b> | 21          | 25     |
| Avg. Starting Field Position            | own 31      | own 32 |
| "Three & Out"                           | 44          | 37     |

#### **TURNOVER SUMMARY**

|                          | BGSU  | Opp. |
|--------------------------|-------|------|
| <b>Turnovers Gained</b>  | 22    | 21   |
| led to touchdown         | 7     | 10   |
| led to field goal        | 6     | 2    |
| led to punt              | 5     | 4    |
| other (end of game/half, | 4     | 5    |
| downs turnover missed FG | etc ) |      |

| YS P |  |  |
|------|--|--|
|      |  |  |
|      |  |  |
|      |  |  |

| Bowling Green     |            |               |              |  |  |  |  |
|-------------------|------------|---------------|--------------|--|--|--|--|
| Opponent          | Off. Plays | <b>Drives</b> | Avg.         |  |  |  |  |
| UČĽA              | 61         | 14            | 4.36         |  |  |  |  |
| Eastern Kentucky  | 85         | 15            | 5.67         |  |  |  |  |
| Marshall          | 74         | 16            | 4.63<br>4.75 |  |  |  |  |
| Mississippi State | 57         | 12            | 4.75         |  |  |  |  |
| Akron             | 65         | 11            | 5.91         |  |  |  |  |
| Buffalo           | 72         | 14            | 5.14         |  |  |  |  |
| Miami (OH)        | 73         | 11            | 6.64         |  |  |  |  |
| Central Michigan  | 62         | 11            | 5.64         |  |  |  |  |
| Western Michigan  | 63         | 12            | 5.25         |  |  |  |  |
| Kent State        | 80         | 12            | 6.67         |  |  |  |  |
| Toledo            | 63         | 14            | 4.50         |  |  |  |  |
| Ohio              | 53         | 12            | 4.42         |  |  |  |  |
| Total             | 808        | 154           | 5.25         |  |  |  |  |

**Opponent** 

| Opponione         |            |        |      |
|-------------------|------------|--------|------|
| Opponent          | Off. Plays | Drives | Avg. |
| UCLA              | 92         | 14     | 6.57 |
| Eastern Kentucky  | 84         | 13     | 6.46 |
| Marshall          | 75         | 15     | 5.00 |
| Mississippi State | 65         | 12     | 5.42 |
| Akron             | 76         | 11     | 6.91 |
| Buffalo           | 72         | 13     | 5.54 |
| Miami (OH)        | 51         | 11     | 4.64 |
| Central Michigan  | 59         | 12     | 4.92 |
| Western Michigan  | 63         | 12     | 5.25 |
| Kent State        | 71         | 12     | 5.92 |
| Toledo            | 85         | 16     | 5.31 |
| Ohio              | 75         | 12     | 6.25 |
| Total             | 868        | 153    | 5.67 |

|--|

| YARDS | No. ofTD | No. of TD Drives |
|-------|----------|------------------|
| 1-10  | 14       | 1                |
| 11-20 | 5        | 1                |
| 21-30 | 7        | 4                |
| 31-40 | 3        | 2                |
| 41-50 | 2        | 1                |
| 51-60 | 1        | 4                |
| 61-70 | 0        | 6                |
| 71-80 | Ö        | 8                |
| 81-90 | Ö        | 4                |
| 91-99 | 0        | 1                |

| POSS.TIME | TD Drives | Plays on TD Drive |
|-----------|-----------|-------------------|
| 0:01-0:30 | 1         | 1:1               |
| 0:31-1:00 | 2         | 2:1               |
| 1:01-1:30 | 2         | 3:2               |
| 1:31-2:00 | 2         | 4:2               |
| 2:01-3:00 | 7         | 5:1               |
| 3:01-4:00 | 8         | 6:8               |
| 4:01-5:00 | 6         | 7:6               |
| 5:01-6:00 | 1         | 8:3               |
| 6:01-7:00 | 0         | 9:3               |
| 7:01+     | 0         | 10:2              |
| OT        | 3         | 11⊥.3             |

#### TAKEAWAYS & TURNOVERS

**Bowling Green Takeaways** 

| Opponent   | Takeaway                    | Qtr | YdLin | e Result           |
|------------|-----------------------------|-----|-------|--------------------|
| UČĹA       | Interception by Taylor      | 1   | B45   | Punt               |
| UCLA       | Fumble recovery by Day      | 1   | U11   | Field Goal         |
| EKU        | Fumble recovery by Rosser   | 1   | B38   | Field Goal         |
| EKU        | Interception by Anderson    | 1   | B40   | TD-Pass            |
| Marshall   | Fumble recovery by Brooks   | 1   | B04   | Punt               |
| Marshall   | Interception by Simms       | 2   | B41   | TD-Pass            |
| Marshall   | Fumble out of end zone      | 3   | B00   | TD-Rush            |
| Akron      | Fumble recovery by Brown    | 1   | A39   | Field Goal         |
| Akron      | Interception by Burton      | 1   | A29   | Int-TD             |
| Akron      | Fumble Recovery by Rosser   | 2   | A03   | TD-Pass            |
| Buffalo    | Fumble Recovery by Oladokun | 1   | UB31  | Fumble             |
| Miami (OH) | Fumble Recovery by Brown    | 3   | M34   | FG-Miss            |
| CMU        | Fumble Recovery by Howell   | 3   | B23   | Punt               |
| CMU        | Fumble Recovery by Rosser   | 3   | C28   | Field Goal         |
| CMU        | Fumble Recovery by Hardamor | ո 4 | C45   | Fumble Recovery-TD |
| CMU        | Interception by Haire       | 4   | B38   | TD-Pass            |
| WMU        | Interception by Bacon       | 1   | W25   | Field Goal         |
| WMU        | Fumble Recovery by Anders   | 3   | B20   | Punt               |
| Kent State | Interception by Taylor      | 1   | B23   | Downs              |
| Toledo     | Interception by Simms       | 2   | B00   | End of Half        |
| Toledo     | Fumble Recovery by Anderson |     | B02   | Punt               |
| Toledo     | Interception by Jones Jr.   | 3   | B17   | Field Goal         |
|            |                             |     |       |                    |

Totals 22 Takeaways

RESULT TD-Pass TD-Pass

TD-Pass TD-Pass

TD-Pass

7TD, 6 FG (67 points)

## **Bowling Green Turnovers**

|            |                          |             | •      |                 |
|------------|--------------------------|-------------|--------|-----------------|
| Opponent   | <u>Turnover</u>          |             | YdLine | Result          |
| UCLA       | <u>T</u> eam fumble      | 3<br>2      | B36    | FG Miss         |
| EKU        | Team fumble              |             |        | Fumble Recovery |
| Miss. St.  | Interception by Orth     | 2           | B50    | End of half     |
| Akron      | Interception by McDonald | 3           | A33    | _ TD-Pass       |
| Buffalo    | Interception by McDonald | 1           | BG49   | Field Goal      |
| Buffalo    | Fumble by Lawler         | 1           | UB20   | _Downs          |
| Buffalo    | Fumble by Patterson      | 2<br>3      | UB01   | TD-Rush         |
| Buffalo    | Fumble by Johnson        | 3           | UB02   | FR-TD           |
| Miami (OH) | Interception by McDonald | 2           | M00    | Punt            |
| Miami (OH) | Fumble by Keith          | 3           | B28    | Field Goal      |
| WMU        | Fumble by Patterson      | Ţ           | W25    | Interception    |
| WMU        | Fumble by McDonald       | 2           | W42    | Punt            |
| WMU        | Fumble by Sims           | 4           | W00    | Punt            |
| Kent State | Fumble by Bench          | I           | B24    | FG Miss         |
| Kent State | Interception by McDonald | 4           | K50    | TD-Pass         |
| Kent State | Interception by Orth     | 4           | B33    | Int-TD          |
| Toledo     | Interception by McDonald | 2           | B24    | TD-Rush         |
| Ohio       | Interception by McDonald | 2<br>2<br>2 | 021    | TD-Pass         |
| Ohio       | Interception by McDonald | 2           | 023    | Punt            |
| Ohio       | Interception by McDonald | 3           | B14    | TD-Rush         |
| Ohio       | Fumble by McDonald       | 3           | B33    | TD-Rush         |

#### Totals 21 Turnovers 10 TD, 2 FG (76 points)

| First HalfTakeaways  | 13 | First HalfTurnovers    | 13 |
|----------------------|----|------------------------|----|
| First Quarter        | 10 | First Quarter          | 4  |
| Second Quarter       | 3  | Second Quarter         | 9  |
| Second HalfTakeaways | 9  | Second HalfTurnovers   | 8  |
| Third Quarter        | 7  | Third Quarter          | 5  |
| Fourth Quarter       | 2  | Fourth Quarter         | 3  |
| Total Takeaways      | 22 | <b>Total Turnovers</b> | 21 |
| INT *                | 9  | INT                    | 10 |
| FR                   | 13 | FR                     | 11 |

#### TOP DRIVES

|   | <b>PLAYS</b> | GAME           | RESULT       | YARDS | GAME         |
|---|--------------|----------------|--------------|-------|--------------|
| 1 | . 14         | vs. Marshall   | TD-Rush      | 1. 97 | at Miss. St. |
| 2 | . 13         | vs. Buffalo    | Downs        | 2. 89 | at Ohio      |
|   | 13           | vs. Miami (OH) | Interception | 3. 88 | at Akron     |
|   | 13           | vs. Kent State | Downs        | 4. 83 | vs. EKU      |
| 5 | . 11         | vs. Marshall   | TD-Pass      | 5. 81 | vs. Marshall |
|   |              |                |              |       |              |

**Total TD Drive Time:** 86:29/5,189 seconds

Total Offensive TD: 32

AVGTDTime: 2:42

**Shortest TD Drive, Yards:** 3 (at Akron, McDonald 3-yd pass to Sims, 1 play, 0:06) **Longest TD Drive, Yards:** 97 (at Miss. St., Orth 25-yd pass to Broden, 9 plays, 5:57)

|   |    |      | GAIVIE         | RESULI       |
|---|----|------|----------------|--------------|
| _ | 1. | 5:57 | at Miss. St.   | TD-Pass      |
| _ | 2. | 5:54 | vs. Marshall   | TD-Rush      |
| _ | 3. | 5:24 | vs. Miami (OH) | Interception |
| _ | 4. | 5:11 | vs. Kent State | Downs        |
|   | 5. | 5:08 | at Akron       | Downs        |
|   |    |      |                |              |

ShortestTD DriveTime: 0:06 (at Akron, McDonald 3-yd pass to Sims, 1 play, 3 yards)
LongestTD DriveTime: 5:57 (at Miss. St. Orth 25-yd pass to Broden, 9 plays, 97 yards)
Most Plays onTD Drive: 14 (vs. Marshall, Fannin Jr. 1-yd rush, 80 yards, 5:54)
Fewest Plays onTD Drive: 1 (at Akron, McDonald 3-yd pass to Sims, 3 yards, 0:06)

## TEAM GAME-BY-GAME

|            |                    |     | Rushi | ng |    | ı   | Receiv | ing |    | Pas         | sing |    |    | Kic | k Re | tur | ns | Pui | nt Re | tur | ns | tot  |
|------------|--------------------|-----|-------|----|----|-----|--------|-----|----|-------------|------|----|----|-----|------|-----|----|-----|-------|-----|----|------|
| Date       | Opponent           | no. | yds   | td | lg | no. | yds    | td  | lg | cmp-att-int | yds  | td | lg | no. | yds  | td  | lg | no. | yds   | td  | lg | off  |
| 09/03/2022 | at UCLA            | 25  | 37    | 0  | 12 | 17  | 125    | 1   | 27 | 17-36-0     | 125  | 1  | 27 | 0   | 0    | 0   | 0  | 0   | 11    | 1   | 11 | 162  |
| 09/10/2022 | Eastern Ky.        | 45  | 148   | 2  | 31 | 23  | 283    | 5   | 34 | 23-40-0     | 283  | 5  | 34 | 2   | 29   | 0   | 21 | 2   | 26    | 0   | 24 | 431  |
| 09/17/2022 | Marshall           | 27  | 77    | 1  | 23 | 29  | 300    | 4   | 30 | 29-47-0     | 300  | 4  | 30 | 1   | 16   | 0   | 16 | 0   | 0     | 0   | 0  | 377  |
| 09/24/2022 | at Mississippi St. | 29  | 78    | 0  | 10 | 17  | 172    | 2   | 31 | 17-28-1     | 172  | 2  | 31 | 2   | 36   | 0   | 18 | 2   | 8     | 0   | 8  | 250  |
| 10/01/2022 | at Akron           | 36  | 175   | 0  | 24 | 18  | 247    | 3   | 59 | 18-29-1     | 247  | 3  | 59 | 5   | 125  | 0   | 43 | 1   | 9     | 0   | 9  | 422  |
| 10/08/2022 | Buffalo            | 29  | 99    | 0  | 32 | 21  | 280    | 1   | 35 | 21-43-1     | 281  | 1  | 35 | 3   | 59   | 0   | 22 | 3   | 52    | 0   | 42 | 380  |
| 10/15/2022 | Miami (OH)         | 44  | 176   | 2  | 24 | 16  | 149    | 0   | 20 | 16-29-1     | 149  | 0  | 20 | 3   | 58   | 0   | 27 | 1   | 11    | 0   | 11 | 325  |
| 10/22/2022 | at Central Mich.   | 41  | 101   | 1  | 36 | 18  | 253    | 2   | 46 | 18-20-0     | 253  | 2  | 46 | 1   | 20   | 0   | 20 | 1   | 27    | 0   | 27 | 354  |
| 11/02/2022 | Western Mich.      | 32  | 128   | 1  | 32 | 23  | 161    | 0   | 26 | 23-31-0     | 161  | 0  | 26 | 3   | 115  | 0   | 83 | 1   | 12    | 0   | 12 | 289  |
| 11/09/2022 | Kent St.           | 38  | 65    | 0  | 11 | 31  | 246    | 1   | 24 | 31-42-2     | 246  | 1  | 24 | 3   | 27   | 0   | 20 | 0   | 0     | 0   | 0  | 311  |
| 11/15/2022 | at Toledo          | 27  | 61    | 0  | 13 | 20  | 395    | 4   | 59 | 20-36-1     | 395  | 4  | 59 | 5   | 112  | 0   | 30 | 0   | 0     | 1   | 0  | 456  |
| 11/22/2022 | at Ohio            | 21  | 50    | 1  | 17 | 18  | 229    | 1   | 44 | 18-32-3     | 229  | 1  | 44 | 5   | 91   | 0   | 28 | 0   | 0     | 0   | 0  | 279  |
| Bowling Gr | reen               | 394 | 1195  | 8  | 36 | 251 | 2840   | 24  | 59 | 251-413-10  | 2841 | 24 | 59 | 33  | 688  | 0   | 83 | 11  | 156   | 2   | 42 | 4036 |
| Opponents  | <b>5</b>           | 463 | 1956  | 21 | 92 | 264 | 3092   | 27  | 78 | 264-405-9   | 3092 | 27 | 78 | 32  | 696  | 0   | 88 | 14  | 57    | 0   | 13 | 5048 |

**Bowling Green Averages** 

| Games | Avg/ rush | Avg/ catch | Pass effic | KR avg | PR avg | All purpose avg/game | Total offense avg/game |
|-------|-----------|------------|------------|--------|--------|----------------------|------------------------|
| 12    | 3.0       | 11.3       | 132.9      | 20.8   | 14.2   | 417.0                | 336.3                  |

|            |                    |     | Т   | ackle | S        | Sacks  | F  | umble  | Pass D  | efe | nse  | blkd | PAT at | temp | ts  |     | off |     |
|------------|--------------------|-----|-----|-------|----------|--------|----|--------|---------|-----|------|------|--------|------|-----|-----|-----|-----|
| Date       | Opponent           | ua  | a   | total | tfl-yds  | no-yds | ff | fr-yds | int-yds | qbh | brup | kick | kick   | rush | rcv | saf | t/o | pts |
| 09/03/2022 | at UCLA            | 64  | 24  | 88    | 5.0-14   | 2-8    | 1  | 1-0    | 1-24    | 5   | 3    | 1    | 2-2    | 0    | 0   | 0   | 3   | 17  |
| 09/10/2022 | Eastern Ky.        | 40  | 44  | 84    | 9.0-47   | 6-36   | 0  | 1-0    | 1-0     | 5   | 4    | 1    | 6-6    | 0    | 3   | 0   | 7   | 57  |
| 09/17/2022 | Marshall           | 46  | 30  | 76    | 7.0-35   | 4-29   | 2  | 2-0    | 1-1     | 0   | 5    | 1    | 4-4    | 0    | 0   | 0   | 14  | 34  |
| 09/24/2022 | at Mississippi St. | 27  | 48  | 75    | 3.0-18   | 2-17   | 1  | 0-0    | 0-0     | 3   | 4    | 0    | 2-2    | 0    | 0   | 0   | 0   | 14  |
| 10/01/2022 | at Akron           | 43  | 34  | 77    | 9.0-32   | 6-24   | 1  | 2-0    | 1-29    | 2   | 3    | 0    | 4-4    | 0    | 0   | 0   | 17  | 31  |
| 10/08/2022 | Buffalo            | 37  | 36  | 73    | 4.0-16   | 2-12   | 1  | 1-20   | 0-0     | 2   | 2    | 0    | 1-1    | 0    | 0   | 0   | 0   | 7   |
| 10/15/2022 | Miami (OH)         | 33  | 22  | 55    | 10.0-33  | 4-23   | 1  | 1-0    | 0-0     | 3   | 3    | 0    | 2-2    | 0    | 0   | 0   | 0   | 17  |
| 10/22/2022 | at Central Mich.   | 43  | 4   | 47    | 8.0-53   | 6-50   | 3  | 3-7    | 1-26    | 2   | 2    | 0    | 4-4    | 0    | 0   | 0   | 10  | 34  |
| 11/02/2022 | Western Mich.      | 42  | 26  | 68    | 5.0-21   | 1-6    | 2  | 1-0    | 1-39    | 1   | 3    | 0    | 1-1    | 0    | 0   | 0   | 3   | 13  |
| 11/09/2022 | Kent St.           | 37  | 38  | 75    | 4.0-11   | 0-0    | 0  | 0-0    | 1-2     | 1   | 6    | 0    | 0-0    | 0    | 0   | 0   | 0   | 6   |
| 11/15/2022 | at Toledo          | 41  | 42  | 83    | 14.0-46  | 4-20   | 1  | 1-0    | 2-4     | 5   | 2    | 1    | 4-4    | 0    | 1   | 0   | 3   | 42  |
| 11/22/2022 | at Ohio            | 26  | 68  | 94    | 3.0-5    | 0-0    | 0  | 0-0    | 0-0     | 3   | 0    | 0    | 2-2    | 0    | 0   | 0   | 0   | 14  |
| Bowling Gr | een                | 479 | 416 | 895   | 81.0-331 | 37-225 | 13 | 13-27  | 9-125   | 32  | 37   | 4    | 32-32  | 0    | 4   | 0   | 57  | 286 |
| Opponents  |                    | 417 | 402 | 819   | 90.0-363 | 36-241 | 10 | 11-106 | 10-114  | 36  | 52   | 0    | 47-47  | 1    | 4   | 0   | 76  | 399 |

|                   |                    |     |      |      | Punt | ing  |    |    |     |     | Field  | l Goa | ls   |     | Kic  | koffs |    |    |
|-------------------|--------------------|-----|------|------|------|------|----|----|-----|-----|--------|-------|------|-----|------|-------|----|----|
| Date              | Opponent           | no. | yds  | avg  | long | blkd | tb | fc | 50+ | i20 | md-att | long  | blkd | no. | yds  | avg   | tb | ob |
| 09/03/2022        | at UCLA            | 8   | 301  | 37.6 | 44   | 0    | 0  | 4  | 0   | 0   | 1-1    | 24    | 0    | 4   | 252  | 63.0  | 3  | 1  |
| 09/10/2022        | Eastern Ky.        | 4   | 148  | 37.0 | 49   | 0    | 1  | 2  | 0   | 1   | 1-2    | 45    | 0    | 7   | 401  | 57.3  | 4  | 0  |
| 09/17/2022        | Marshall           | 9   | 376  | 41.8 | 46   | 0    | 0  | 4  | 0   | 0   | 0-0    | 0     | 0    | 5   | 306  | 61.2  | 1  | 0  |
| 09/24/2022        | at Mississippi St. | 8   | 302  | 37.8 | 52   | 0    | 0  | 3  | 1   | 1   | 0-0    | 0     | 0    | 3   | 184  | 61.3  | 0  | 0  |
| 10/01/2022        | at Akron           | 2   | 75   | 37.5 | 44   | 0    | 0  | 1  | 0   | 2   | 1-1    | 29    | 0    | 6   | 351  | 58.5  | 2  | 0  |
| 10/08/2022        | Buffalo            | 6   | 241  | 40.2 | 61   | 0    | 0  | 2  | 1   | 2   | 0-0    | 0     | 0    | 2   | 108  | 54.0  | 1  | 0  |
| 10/15/2022        | Miami (OH)         | 4   | 158  | 39.5 | 47   | 0    | 0  | 2  | 0   | 1   | 1-2    | 22    | 0    | 4   | 224  | 56.0  | 1  | 1  |
| 10/22/2022        | at Central Mich.   | 6   | 249  | 41.5 | 48   | 0    | 1  | 1  | 0   | 3   | 2-2    | 38    | 0    | 8   | 435  | 54.4  | 4  | 0  |
| 11/02/2022        | Western Mich.      | 5   | 232  | 46.4 | 52   | 0    | 1  | 1  | 2   | 2   | 2-2    | 28    | 0    | 4   | 228  | 57.0  | 0  | 0  |
| 11/09/2022        | Kent St.           | 2   | 44   | 22.0 | 37   | 0    | 0  | 1  | 0   | 0   | 0-1    | 0     | 0    | 2   | 108  | 54.0  | 0  | 0  |
| 11/15/2022        | at Toledo          | 7   | 243  | 34.7 | 46   | 0    | 0  | 3  | 0   | 2   | 2-2    | 39    | 0    | 8   | 447  | 55.9  | 0  | 0  |
| 11/22/2022        | at Ohio            | 5   | 175  | 35.0 | 47   | 0    | 0  | 2  | 0   | 2   | 0-0    | 0     | 0    | 3   | 170  | 56.7  | 0  | 0  |
| <b>Bowling Gr</b> | een                | 66  | 2544 | 38.5 | 61   | 0    | 3  | 26 | 4   | 16  | 10-13  | 45    | 0    | 56  | 3214 | 57.4  | 16 | 2  |
| Opponents         |                    | 51  | 1900 | 37.3 | 57   | 4    | 5  | 12 | 3   | 15  | 12-16  | 53    | 0    | 69  | 4087 | 59.2  | 28 | 1  |

#### OPPONENT GAME-BY-GAME

|                   |                    |     | Rushi | ng |    | ı   | Receiv | ing |    | Pas         | sing |    |    | Kid | k Re | tur | ns | Pur | nt Re | turns | tot   |
|-------------------|--------------------|-----|-------|----|----|-----|--------|-----|----|-------------|------|----|----|-----|------|-----|----|-----|-------|-------|-------|
| Date              | Opponent           | no. | yds   | td | lg | no. | yds    | td  | lg | cmp-att-int | yds  | td | lg | no. | yds  | td  | lg | no. | yds   | td l  | g off |
| 09/03/2022        | at UCLA            | 45  | 269   | 3  | 68 | 35  | 357    | 3   | 52 | 35-47-1     | 357  | 3  | 52 | 0   | 0    | 0   | 0  | 3   | 15    | 0 13  | 626   |
| 09/10/2022        | Eastern Ky.        | 37  | 118   | 3  | 33 | 33  | 324    | 3   | 23 | 33-47-1     | 324  | 3  | 23 | 2   | 35   | 0   | 23 | 0   | 0     | 0 (   | 442   |
| 09/17/2022        | Marshall           | 37  | 191   | 2  | 49 | 26  | 356    | 2   | 78 | 26-38-1     | 356  | 2  | 78 | 4   | 77   | 0   | 23 | 4   | 13    | 0 10  | 547   |
| 09/24/2022        | at Mississippi St. | 11  | 45    | 0  | 40 | 42  | 420    | 6   | 32 | 42-54-0     | 420  | 6  | 32 | 3   | 91   | 0   | 42 | 2   | 7     | 0 5   | 465   |
| 10/01/2022        | at Akron           | 42  | 184   | 1  | 27 | 20  | 224    | 3   | 41 | 20-34-1     | 224  | 3  | 41 | 4   | 141  | 0   | 88 | 1   | 0     | 0 (   | 408   |
| 10/08/2022        | Buffalo            | 52  | 280   | 4  | 92 | 13  | 186    | 0   | 47 | 13-20-0     | 186  | 0  | 47 | 1   | 3    | 0   | 3  | 1   | 10    | 0 10  | 466   |
| 10/15/2022        | Miami (OH)         | 34  | 98    | 0  | 26 | 9   | 91     | 1   | 30 | 9-17-0      | 91   | 1  | 30 | 2   | 16   | 0   | 13 | 0   | 0     | 0 (   | 189   |
| 10/22/2022        | at Central Mich.   | 29  | 102   | 1  | 60 | 21  | 204    | 1   | 22 | 21-30-1     | 204  | 1  | 22 | 3   | 90   | 0   | 37 | 1   | -2    | 0 (   | 306   |
| 11/02/2022        | Western Mich.      | 36  | 127   | 0  | 18 | 16  | 191    | 1   | 48 | 16-27-1     | 191  | 1  | 48 | 4   | 88   | 0   | 35 | 1   | 11    | 0 1   | 318   |
| 11/09/2022        | Kent St.           | 41  | 201   | 1  | 20 | 17  | 214    | 3   | 26 | 17-30-1     | 214  | 3  | 26 | 2   | 51   | 0   | 36 | 0   | 0     | 0 (   | 415   |
| 11/15/2022        | at Toledo          | 45  | 153   | 2  | 27 | 22  | 329    | 3   | 34 | 22-40-2     | 329  | 3  | 34 | 4   | 57   | 0   | 22 | 1   | 3     | 0 3   | 482   |
| 11/22/2022        | at Ohio            | 54  | 188   | 4  | 12 | 10  | 196    | 1   | 48 | 10-21-0     | 196  | 1  | 48 | 3   | 47   | 0   | 18 | 0   | 0     | 0 (   | 384   |
| Opponents         | 1                  | 463 | 1956  | 21 | 92 | 264 | 3092   | 27  | 78 | 264-405-9   | 3092 | 27 | 78 | 32  | 696  | 0   | 88 | 14  | 57    | 0 13  | 5048  |
| <b>Bowling Gr</b> | een                | 394 | 1195  | 8  | 36 | 251 | 2840   | 24  | 59 | 251-413-10  | 2841 | 24 | 59 | 33  | 688  | 0   | 83 | 11  | 156   | 2 42  | 4036  |

#### **Opponents Averages**

| Games | Avg/ rush | Avg/ catch | Pass effic | KR avg | PR avg | All purpose avg/game | Total offense avg/game |
|-------|-----------|------------|------------|--------|--------|----------------------|------------------------|
| 12    | 4.2       | 11.7       | 146.9      | 21.8   | 4.1    | 492.9                | 420.7                  |

|                   |                    |     | Т   | ackle | s        | Sacks  | F  | umble  | Pass D  | efer | ise  | blkd | PAT at | ttemp | ots |     | off |     |
|-------------------|--------------------|-----|-----|-------|----------|--------|----|--------|---------|------|------|------|--------|-------|-----|-----|-----|-----|
| Date              | Opponent           | ua  | a   | total | tfl-yds  | no-yds | ff | fr-yds | int-yds | qbh  | brup | kick | kick   | rush  | rcv | saf | t/o | pts |
| 09/03/2022        | at UCLA            | 31  | 16  | 47    | 9.0-21   | 2-11   | 0  | 1-0    | 0-0     | 1    | 8    | 0    | 6-6    | 0     | 0   | 0   | 0   | 45  |
| 09/10/2022        | Eastern Ky.        | 43  | 38  | 81    | 7.0-15   | 0-0    | 0  | 1-0    | 0-0     | 7    | 6    | 0    | 6-6    | 1     | 3   | 0   | 7   | 59  |
| 09/17/2022        | Marshall           | 29  | 36  | 65    | 7.0-26   | 2-14   | 0  | 0-0    | 0-0     | 4    | 6    | 0    | 4-4    | 0     | 0   | 0   | 0   | 31  |
| 09/24/2022        | at Mississippi St. | 22  | 48  | 70    | 5.0-20   | 2-13   | 0  | 0-0    | 1-20    | 2    | 2    | 0    | 6-6    | 0     | 0   | 0   | 0   | 45  |
| 10/01/2022        | at Akron           | 30  | 46  | 76    | 5.0-19   | 1-11   | 0  | 0-0    | 1-0     | 1    | 1    | 0    | 4-4    | 0     | 0   | 0   | 7   | 28  |
| 10/08/2022        | Buffalo            | 46  | 10  | 56    | 5.0-26   | 4-25   | 2  | 3-106  | 1-20    | 3    | 11   | 0    | 5-5    | 0     | 0   | 0   | 17  | 38  |
| 10/15/2022        | Miami (OH)         | 36  | 40  | 76    | 7.0-26   | 4-19   | 2  | 1-0    | 1-0     | 2    | 4    | 0    | 1-1    | 0     | 0   | 0   | 3   | 13  |
| 10/22/2022        | at Central Mich.   | 47  | 18  | 65    | 12.0-74  | 6-49   | 0  | 0-0    | 0-0     | 0    | 1    | 0    | 1-1    | 0     | 1   | 0   | 0   | 18  |
| 11/02/2022        | Western Mich.      | 40  | 32  | 72    | 8.0-25   | 4-17   | 3  | 3-0    | 0-0     | 0    | 3    | 0    | 0-0    | 0     | 0   | 0   | 0   | 9   |
| 11/09/2022        | Kent St.           | 46  | 38  | 84    | 12.0-48  | 5-36   | 0  | 1-0    | 2-33    | 2    | 2    | 0    | 4-4    | 0     | 0   | 0   | 14  | 40  |
| 11/15/2022        | at Toledo          | 25  | 42  | 67    | 5.0-25   | 3-20   | 1  | 0-0    | 1-12    | 5    | 6    | 0    | 5-5    | 0     | 0   | 0   | 7   | 35  |
| 11/22/2022        | at Ohio            | 22  | 38  | 60    | 8.0-38   | 3-26   | 2  | 1-0    | 3-29    | 9    | 2    | 0    | 5-5    | 0     | 0   | 0   | 21  | 38  |
| Opponents         |                    | 417 | 402 | 819   | 90.0-363 | 36-241 | 10 | 11-106 | 10-114  | 36   | 52   | 0    | 47-47  | 1     | 4   | 0   | 76  | 399 |
| <b>Bowling Gr</b> | een                | 479 | 416 | 895   | 81.0-331 | 37-225 | 13 | 13-27  | 9-125   | 32   | 37   | 4    | 32-32  | 0     | 4   | 0   | 57  | 286 |

|                      |                    |     |      |      | Punt | ting |    |    |     |     | Field  | d Goa | ls   |     | Kic  | koffs |    |    |
|----------------------|--------------------|-----|------|------|------|------|----|----|-----|-----|--------|-------|------|-----|------|-------|----|----|
| Date                 | Opponent           | no. | yds  | avg  | long | blkd | tb | fc | 50+ | i20 | md-att | long  | blkd | no. | yds  | avg   | tb | ob |
| 09/03/2022           | at UCLA            | 2   | 28   | 14.0 | 28   | 1    | 0  | 1  | 0   | 1   | 1-3    | 24    | 0    | 8   | 520  | 65.0  | 8  | 0  |
| 09/10/2022           | Eastern Ky.        | 5   | 135  | 27.0 | 39   | 1    | 0  | 1  | 0   | 0   | 1-1    | 24    | 0    | 6   | 371  | 61.8  | 4  | 0  |
| 09/17/2022           | Marshall           | 6   | 254  | 42.3 | 46   | 1    | 0  | 1  | 0   | 4   | 1-1    | 38    | 0    | 5   | 321  | 64.2  | 3  | 1  |
| 09/24/2022           | at Mississippi St. | 4   | 179  | 44.8 | 47   | 0    | 1  | 0  | 0   | 2   | 1-1    | 53    | 0    | 8   | 517  | 64.6  | 6  | 0  |
| 10/01/2022           | at Akron           | 3   | 149  | 49.7 | 57   | 0    | 2  | 0  | 1   | 1   | 0-0    | 0     | 0    | 5   | 291  | 58.2  | 0  | 0  |
| 10/08/2022           | Buffalo            | 5   | 219  | 43.8 | 48   | 0    | 1  | 0  | 0   | 2   | 1-1    | 26    | 0    | 7   | 396  | 56.6  | 2  | 0  |
| 10/15/2022           | Miami (OH)         | 6   | 217  | 36.2 | 44   | 0    | 0  | 2  | 0   | 2   | 2-2    | 41    | 0    | 4   | 252  | 63.0  | 1  | 0  |
| 10/22/2022           | at Central Mich.   | 4   | 165  | 41.3 | 54   | 0    | 0  | 1  | 1   | 1   | 1-1    | 52    | 0    | 3   | 195  | 65.0  | 2  | 0  |
| 11/02/2022           | Western Mich.      | 5   | 217  | 43.4 | 51   | 0    | 1  | 2  | 1   | 0   | 1-1    | 31    | 0    | 3   | 169  | 56.3  | 0  | 0  |
| 11/09/2022           | Kent St.           | 0   | 0    | 0.0  | 0    | 0    | 0  | 0  | 0   | 0   | 2-3    | 27    | 0    | 8   | 347  | 43.4  | 0  | 0  |
| 11/15/2022           | at Toledo          | 6   | 177  | 29.5 | 41   | 1    | 0  | 2  | 0   | 0   | 0-1    | 0     | 0    | 5   | 297  | 59.4  | 0  | 0  |
| 11/22/2022           | at Ohio            | 5   | 160  | 32.0 | 38   | 0    | 0  | 2  | 0   | 2   | 1-1    | 32    | 0    | 7   | 411  | 58.7  | 2  | 0  |
| Opponents            |                    | 51  | 1900 | 37.3 | 57   | 4    | 5  | 12 | 3   | 15  | 12-16  | 53    | 0    | 69  | 4087 | 59.2  | 28 | 1  |
| <b>Bowling Great</b> | een                | 66  | 2544 | 38.5 | 61   | 0    | 3  | 26 | 4   | 16  | 10-13  | 45    | 0    | 56  | 3214 | 57.4  | 16 | 2  |

#### GAME-BY-GAME COMPARISON

|                 |         |           | First D  | owns      |         | Rushing             | Passing                |             | Total Offense       | Return    | Turn-   |
|-----------------|---------|-----------|----------|-----------|---------|---------------------|------------------------|-------------|---------------------|-----------|---------|
| Opponent        | Score   | Total     | Rush     | Pass      | Pen     | Number-Yards        | Comp-AttInt            | Yards       | Plays-Yards         | Yards     | Overs   |
| UCLA            | 17-45   | 9 / 29    | 4 / 14   | 5 / 15    | 0/0     | 25-37 / 45-269      | 17-36-0 / 35-47-1      | 125 / 357   | 61-162 / 92-626     | 35 / 15   | 1/2     |
| Eastern Ky.     | 57-59   | 27 / 28   | 8/5      | 15 / 20   | 4/3     | 45-148 / 37-118     | 23-40-0 / 33-47-1      | 283 / 324   | 85-431 / 84-442     | 55 / 35   | 1/2     |
| Marshall        | 34-31   | 19 / 23   | 6 / 11   | 12 / 12   | 1/0     | 27-77 / 37-191      | 29-47-0 / 26-38-1      | 300 / 356   | 74-377 / 75-547     | 17 / 90   | 0/3     |
| Mississippi St. | 14-45   | 13 / 25   | 4/3      | 7 / 21    | 2/1     | 29-78 / 11-45       | 17-28-1 / 42-54-0      | 172 / 420   | 57-250 / 65-465     | 44 / 118  | 1/0     |
| Akron           | 31-28   | 21 / 24   | 11 / 10  | 8 / 12    | 2/2     | 36-175 / 42-184     | 18-29-1 / 20-34-1      | 247 / 224   | 65-422 / 76-408     | 163 / 141 | 1/3     |
| Buffalo         | 7-38    | 20 / 19   | 5 / 11   | 12 / 7    | 3/1     | 29-99 / 52-280      | 21-43-1 / 13-20-0      | 281 / 186   | 72-380 / 72-466     | 131 / 139 | 4/1     |
| Miami (OH)      | 17-13   | 21 / 10   | 11 / 4   | 8 / 4     | 2/2     | 44-176 / 34-98      | 16-29-1 / 9-17-0       | 149 / 91    | 73-325 / 51-189     | 69 / 16   | 2/1     |
| Central Mich.   | 34-18   | 16 / 17   | 7/3      | 8 / 10    | 1/4     | 41-101 / 29-102     | 18-20-0 / 21-30-1      | 253 / 204   | 61-354 / 59-306     | 80 / 88   | 0/4     |
| Western Mich.   | 13-9    | 16 / 15   | 7/6      | 8/7       | 1/2     | 32-128 / 36-127     | 23-31-0 / 16-27-1      | 161 / 191   | 63-289 / 63-318     | 166 / 99  | 3/2     |
| Kent St.        | 6-40    | 21 / 25   | 6 / 12   | 13 / 11   | 2/2     | 38-65 / 41-201      | 31-42-2 / 17-30-1      | 246 / 214   | 80-311 / 71-415     | 29 / 84   | 3/1     |
| Toledo          | 42-35   | 14 / 24   | 3/9      | 11 / 13   | 0/2     | 27-61 / 45-153      | 20-36-1 / 22-40-2      | 395 / 329   | 63-456 / 85-482     | 116 / 72  | 1/3     |
| Ohio            | 14-38   | 14 / 21   | 5 / 14   | 8/7       | 1/0     | 21-50 / 54-188      | 18-32-3 / 10-21-0      | 229 / 196   | 53-279 / 75-384     | 91 / 76   | 4/0     |
| Totals          | 286-399 | 211 / 260 | 77 / 102 | 115 / 139 | 19 / 19 | 394-1195 / 463-1956 | 251-413-10 / 264-405-9 | 2841 / 3092 | 807-4036 / 868-5048 | 996 / 973 | 21 / 22 |

|                 | 3rd Down        | 4th Down      | Time of         | TOP    | Avg       | Avg        | Avg       | Punting           | Penalties           |         |
|-----------------|-----------------|---------------|-----------------|--------|-----------|------------|-----------|-------------------|---------------------|---------|
| Opponents       | Conversion      | Conversion    | Possession      | Margin | Yds/Rush  | Yds/Pass   | Yds/Play  | Number-Avg        | Number-Yards        | Sacks   |
| UCLA            | 2-16 / 10-19    | 2-3 / 2-3     | 25:12 / 34:48   | -09:36 | 1.5 / 6.0 | 3.5 / 7.6  | 2.7 / 6.8 | 8-37.6 / 2-14.0   | 6-60.0 / 9-60.0     | 2/2     |
| Eastern Ky.     | 10-20 / 11-17   | 2-2 / 0-0     | 26:29 / 33:31   | -07:02 | 3.3 / 3.2 | 7.1 / 6.9  | 5.1 / 5.3 | 4-37.0 / 5-27.0   | 12-98.0 / 9-74.0    | 6/0     |
| Marshall        | 7-18 / 7-15     | 2-2 / 0-1     | 31:48 / 28:12   | 03:36  | 2.9 / 5.2 | 6.4 / 9.4  | 5.1 / 7.3 | 9-41.8 / 6-42.3   | 4-25.0 / 4-35.0     | 4/2     |
| Mississippi St. | 3-12 / 4-11     | 0-0 / 2-2     | 33:35 / 27:12   | 06:23  | 2.7 / 4.1 | 6.1 / 7.8  | 4.4 / 7.2 | 8-37.8 / 4-44.8   | 5-40.0 / 3-30.0     | 2/2     |
| Akron           | 7-13 / 11-17    | 0-2 / 0-2     | 29:18 / 30:42   | -01:24 | 4.9 / 4.4 | 8.5 / 6.6  | 6.5 / 5.4 | 2-37.5 / 3-49.7   | 8-60.0 / 8-68.0     | 6/1     |
| Buffalo         | 3-14 / 5-14     | 0-3 / 1-2     | 27:13 / 32:47   | -05:34 | 3.4 / 5.4 | 6.5 / 9.3  | 5.3 / 6.5 | 6-40.2 / 5-43.8   | 12-117.0 / 9-97.0   | 2/4     |
| Miami (OH)      | 6-15 / 6-15     | 2-2 / 0-1     | 33:03 / 26:57   | 06:06  | 4.0 / 2.9 | 5.1 / 5.4  | 4.5 / 3.7 | 4-39.5 / 6-36.2   | 8-85.0 / 6-60.0     | 4/4     |
| Central Mich.   | 3-13 / 4-12     | 2-2 / 1-2     | 33:32 / 26:28   | 07:04  | 2.5 / 3.5 | 12.7 / 6.8 | 5.8 / 5.2 | 6-41.5 / 4-41.3   | 17-146.0 / 6-44.0   | 6/6     |
| Western Mich.   | 4-14 / 5-15     | 1-1 / 1-3     | 30:10 / 29:50   | 00:20  | 4.0 / 3.5 | 5.2 / 7.1  | 4.6 / 5.0 | 5-46.4 / 5-43.4   | 5-50.0 / 4-40.0     | 1/4     |
| Kent St.        | 6-17 / 3-13     | 0-6 / 2-5     | 34:02 / 25:58   | 08:04  | 1.7 / 4.9 | 5.9 / 7.1  | 3.9 / 5.8 | 2-22.0 / 0-0.0    | 6-60.0 / 4-45.0     | 0/5     |
| Toledo          | 6-15 / 6-17     | 0-0 / 4-4     | 28:09 / 31:51   | -03:42 | 2.3 / 3.4 | 11.0 / 8.2 | 7.2 / 5.7 | 7-34.7 / 6-29.5   | 12-110.0 / 5-40.0   | 4/3     |
| Ohio            | 4-12 / 11-18    | 0-2 / 0-1     | 23:41 / 36:19   | -12:38 | 2.4 / 3.5 | 7.2 / 9.3  | 5.3 / 5.1 | 5-35.0 / 5-32.0   | 2-19.0 / 2-17.0     | 0/3     |
| Totals          | 61-179 / 83-183 | 11-25 / 13-26 | 356:12 / 364:35 | -08:23 | 3.0 / 4.2 | 6.9 / 7.6  | 5.0 / 5.8 | 66-38.5 / 51-37.3 | 97-870.0 / 69-610.0 | 37 / 36 |

Note: Game totals are displayed in the format TEAM/OPPONENT for each category

#### ALL-PURPOSE YARDS

| Player            | g  | rush | rcv  | pr  | kr  | ir  | total | avg/g |
|-------------------|----|------|------|-----|-----|-----|-------|-------|
| Ta'ron Keith      | 11 | 187  | 278  | 0   | 416 | 0   | 881   | 80.1  |
| Odieu Hiliare     | 12 | 5    | 704  | 0   | 50  | 0   | 759   | 63.3  |
| Jaison Patterson  | 12 | 560  | 31   | 0   | 21  | 0   | 612   | 51.0  |
| Tyrone Broden     | 12 | 0    | 473  | 0   | 0   | 0   | 473   | 39.4  |
| Christian Sims    | 11 | 7    | 402  | 0   | 0   | 0   | 409   | 37.2  |
| CJ Lewis          | 12 | -1   | 352  | 0   | 0   | 0   | 351   | 29.3  |
| Jhaylin Embry     | 7  | 26   | 42   | 59  | 160 | 0   | 287   | 41.0  |
| Harold Fannin Jr. | 11 | 53   | 217  | 0   | 0   | 0   | 270   | 24.5  |
| Jamal Johnson     | 9  | 235  | 16   | 0   | 0   | 0   | 251   | 27.9  |
| Cavon Croom       | 10 | 8    | 159  | 0   | 0   | 0   | 167   | 16.7  |
| Nick Mosley       | 12 | 92   | 14   | 0   | 21  | 0   | 127   | 10.6  |
| Andrew Bench      | 12 | 0    | 125  | 0   | -1  | 0   | 124   | 10.3  |
| Jake Rogers       | 9  | 0    | 0    | 86  | 0   | 0   | 86    | 9.6   |
| PaSean Wimberly   | 12 | 59   | 0    | 0   | 0   | 0   | 59    | 4.9   |
| Chris Bacon       | 12 | 0    | 0    | 0   | 0   | 39  | 39    | 3.3   |
| Camden Orth       | 9  | 35   | 0    | 0   | 0   | 0   | 35    | 3.9   |
| Jalen Burton      | 12 | 0    | 0    | 0   | 0   | 29  | 29    | 2.4   |
| Jaylen Jennings   | 3  | 28   | 0    | 0   | 0   | 0   | 28    | 9.3   |
| DJ Taylor         | 12 | 0    | 0    | 0   | 0   | 26  | 26    | 2.2   |
| Walter Haire      | 12 | 0    | 0    | 0   | 0   | 26  | 26    | 2.2   |
| Griffin Little    | 6  | 0    | 17   | 0   | 0   | 0   | 17    | 2.8   |
| Levi Gazarek      | 12 | 2    | 12   | 0   | 0   | 0   | 14    | 1.2   |
| Rocco Hicks       | 7  | 0    | 0    | 0   | 13  | 0   | 13    | 1.9   |
| Charles Rosser    | 12 | 0    | 0    | 11  | 0   | 0   | 11    | 0.9   |
| Davon Ferguson    | 2  | 0    | 0    | 0   | 8   | 0   | 8     | 4.0   |
| Jordan Jackson    | 1  | 5    | 0    | 0   | 0   | 0   | 5     | 5.0   |
| Deshawn Jones Jr. | 12 | 0    | 0    | 0   | 0   | 4   | 4     | 0.3   |
| Trent Simms       | 12 | 0    | 0    | 0   | 0   | 1   | 1     | 0.1   |
| Mason Lawler      | 12 | -9   | 0    | 0   | 0   | 0   | -9    | -0.8  |
| Matt McDonald     | 11 | -35  | -2   | 0   | 0   | 0   | -37   | -3.4  |
| Team              | 12 | -62  | 0    | 0   | 0   | 0   | -62   | -5.2  |
| Total             | 12 | 1195 | 2840 | 156 | 688 | 125 | 5004  | 417.0 |
| Opponents         | 12 | 1956 | 3092 | 57  | 696 | 114 | 5915  | 492.9 |

#### GAME-BY-GAME STATISTICS

#### Rushing

| Player            | No-Yds/TD | UCLA    | EKU     | Marsh  | MSU    | UA      | UB      | Miami   | CMU      | WMU     | KentSt  | UT      | Ohio   |
|-------------------|-----------|---------|---------|--------|--------|---------|---------|---------|----------|---------|---------|---------|--------|
| Jaison Patterson  | 129-560/1 | 4-7/0   | 18-48/1 | 2-5/0  | 7-23/0 | 11-66/0 | 3-42/0  | 18-94/0 | 18-101/0 | 10-56/0 | 16-52/0 | 15-49/0 | 7-17/0 |
| Matt McDonald     | 7035/1    | 211/0   | 5-64/1  | 8-24/0 | DNP    | 5-12/0  | 11-14/0 | 9-1/0   | 1058/0   | 59/0    | 536/0   | 612/0   | 424/0  |
| Jamal Johnson     | 51-235/0  | 10-45/0 | DNP     | DNP    | DNP    | 14-73/0 | 9-36/0  | 6-31/0  | 5-18/0   | 3-18/0  | 2-8/0   | -       | 2-6/0  |
| Ta'ron Keith      | 41-187/1  | 1-0/0   | 13-61/0 | 3-15/0 | 3-5/0  | 12/0    | 1-4/0   | 4-21/1  | 5-30/0   | 10-53/0 | DNP     | -       | -      |
| Nick Mosley       | 23-92/0   | 3-16/0  | 42/0    | 1-6/0  | 5-20/0 | -       | 3-18/0  | -       | -        | -       | 3-5/0   | -       | 4-29/0 |
| PaSean Wimberly   | 17-59/0   | 12/0    | -       | 5-35/0 | 3-4/0  | 1-1/0   | -       | -       | -        | -       | 6-24/0  | -       | 13/0   |
| Camden Orth       | 15-35/1   | -       | -       | 22/0   | 52/0   | DNP     | 16/0    | 1-4/0   | DNP      | DNP     | -       | 4-14/0  | 2-27/1 |
| Harold Fannin Jr. | 10-53/4   | -       | -       | 1-1/1  | -      | DNP     | -       | 2-25/1  | 2-4/1    | 1-8/1   | 2-5/0   | 2-10/0  | -      |
| Jaylen Jennings   | 6-28/0    | DNP     | DNP     | -      | 6-28/0 | DNP     | DNP     | DNP     | DNP      | DNP     | DNP     | -       | DNP    |
| Odieu Hiliare     | 6-5/0     | 2-4/0   | 2-5/0   | 24/0   | -      | -       | -       | -       | -        | -       | -       | -       | -      |
| Jhaylin Embry     | 3-26/0    | -       | DNP     | -      | -      | 2-28/0  | -       | DNP     | DNP      | DNP     | DNP     | -       | 12/0   |
| Cavon Croom       | 3-8/0     | -       | -       | 11/0   | -      | -       | -       | 1-3/0   | 1-6/0    | -       | -       | DNP     | DNP    |
| Jordan Jackson    | 3-5/0     | DNP     | DNP     | DNP    | DNP    | DNP     | DNP     | DNP     | DNP      | DNP     | 3-5/0   | DNP     | DNP    |
| Christian Sims    | 2-7/0     | -       | 1-2/0   | -      | DNP    | -       | -       | -       | -        | 1-5/0   | -       | -       | -      |
| Levi Gazarek      | 1-2/0     | -       | -       | -      | -      | -       | -       | -       | -        | -       | 1-2/0   | -       | -      |
| CJ Lewis          | 11/0      | -       | -       | -      | -      | -       | -       | -       | -        | 11/0    | -       | -       | -      |
| Mason Lawler      | 19/0      | -       | -       | -      | -      | -       | 19/0    | -       | -        | -       | -       | -       | -      |

#### Receiving

| Receiving         |           |        |        |        |        |        |        |        |         |        |        |         |        |
|-------------------|-----------|--------|--------|--------|--------|--------|--------|--------|---------|--------|--------|---------|--------|
| Player            | No-Yds/TD | UCLA   | EKU    | Marsh  | MSU    | UA     | UB     | Miami  | CMU     | WMU    | KentSt | UT      | Ohio   |
| Odieu Hiliare     | 54-704/6  | 1-4/0  | 7-60/1 | 4-79/2 | 2-21/0 | 3-79/1 | 3-10/0 | 2-17/0 | 4-105/0 | 9-51/0 | 8-24/0 | 8-246/2 | 3-8/0  |
| Christian Sims    | 41-402/2  | 4-33/1 | 4-46/0 | 5-25/0 | DNP    | 3-12/1 | 4-53/0 | 3-20/0 | 3-24/0  | 4-41/0 | 6-68/0 | 1-35/0  | 4-45/0 |
| Ta'ron Keith      | 32-278/4  | 12/0   | 5-59/1 | 8-62/1 | 2-6/0  | 1-3/0  | 3-32/1 | 2-10/0 | 2-28/0  | 1-10/0 | DNP    | 5-64/1  | 2-6/0  |
| Tyrone Broden     | 30-473/6  | 2-14/0 | 1-20/1 | 2-34/0 | 2-30/1 | 3-61/0 | 2-39/0 | 3-42/0 | 3-53/2  | 2-15/0 | 8-84/1 | -       | 2-81/1 |
| CJ Lewis          | 26-352/2  | 3-33/0 | 3-60/2 | 4-45/0 | 2-11/0 | 2-31/0 | 4-82/0 | 3-28/0 | 1-19/0  | 1-15/0 | -      | 2-14/0  | 1-14/0 |
| Harold Fannin Jr. | 18-217/1  | 1-16/0 | -      | -      | 5-49/1 | DNP    | -      | 2-25/0 | 2-16/0  | 2-15/0 | 2-12/0 | 2-26/0  | 2-58/0 |
| Cavon Croom       | 18-159/1  | -      | 2-20/0 | 4-50/1 | 1-7/0  | 1-2/0  | 3-26/0 | 1-7/0  | 1-6/0   | 2-11/0 | 3-30/0 | DNP     | DNP    |
| Andrew Bench      | 10-125/2  | 1-6/0  | 1-18/0 | -      | 1-31/0 | 2-19/1 | 2-38/0 | -      | 1-3/0   | -      | -      | 1-3/1   | 1-7/0  |
| Jaison Patterson  | 7-31/0    | -      | -      | 12/0   | 1-4/0  | -      | -      | -      | -       | -      | 2-19/0 | 1-7/0   | 2-3/0  |
| Jamal Johnson     | 5-16/0    | 1-6/0  | DNP    | DNP    | DNP    | 1-7/0  | -      | -      | 11/0    | 1-0/0  | 1-4/0  | -       | -      |
| Levi Gazarek      | 3-12/0    | 1-4/0  | -      | -      | -      | -      | -      | -      | -       | 1-3/0  | 1-5/0  | -       | -      |
| Jhaylin Embry     | 2-42/0    | -      | DNP    | -      | -      | 1-35/0 | -      | DNP    | DNP     | DNP    | DNP    | -       | 1-7/0  |
| Griffin Little    | 2-17/0    | 1-4/0  | -      | DNP    | 1-13/0 | -      | -      | DNP    | DNP     | DNP    | -      | DNP     | DNP    |
| Nick Mosley       | 2-14/0    | 1-7/0  | -      | 1-7/0  | -      | -      | -      | -      | -       | -      | -      | -       | -      |
| Matt McDonald     | 12/0      | -      | -      | -      | DNP    | 12/0   | -      | -      | -       | -      | -      | -       | -      |

#### GAME-BY-GAME STATISTICS

#### **Punt Returns**

| Player        | No-Yds | UCLA | EKU  | Marsh | MSU | UA  | UB   | Miami | CMU  | WMU  | KentSt | UT | Ohio |
|---------------|--------|------|------|-------|-----|-----|------|-------|------|------|--------|----|------|
| Jake Rogers   | 7-86   | DNP  | 2-26 | DNP   | -   | DNP | 2-10 | 1-11  | 1-27 | 1-12 | -      | -  | -    |
| Jhaylin Embry | 4-59   | -    | DNP  | -     | 2-8 | 1-9 | 1-42 | DNP   | DNP  | DNP  | DNP    | -  | -    |

#### **Kick Returns**

| Player           | No-Yds | UCLA | EKU  | Marsh | MSU  | UA    | UB   | Miami | CMU  | WMU   | KentSt | UT   | Ohio |
|------------------|--------|------|------|-------|------|-------|------|-------|------|-------|--------|------|------|
| Ta'ron Keith     | 17-416 | -    | -    | 1-16  | 2-36 | 5-125 | 3-59 | 3-58  | 1-20 | 2-102 | DNP    | -    | -    |
| Jhaylin Embry    | 7-160  | -    | DNP  | -     | -    | -     | -    | DNP   | DNP  | DNP   | DNP    | 4-91 | 3-69 |
| Odieu Hiliare    | 3-50   | -    | -    | -     | -    | -     | -    | -     | -    | -     | 2-28   | -    | 1-22 |
| Nick Mosley      | 1-21   | -    | -    | -     | -    | -     | -    | -     | -    | -     | -      | 1-21 | -    |
| Jaison Patterson | 1-21   | -    | 1-21 | -     | -    | -     | -    | -     | -    | -     | -      | -    | -    |
| Rocco Hicks      | 1-13   | -    | DNP  | DNP   | -    | -     | -    | -     | -    | 1-13  | DNP    | DNP  | DNP  |
| Davon Ferguson   | 1-8    | -    | 1-8  | DNP   | DNP  | DNP   | DNP  | DNP   | DNP  | DNP   | DNP    | DNP  | DNP  |
| Diego Neri       | 1-0    | -    | -    | -     | -    | -     | -    | -     | -    | -     | -      | -    | 1-0  |
| Andrew Bench     | 11     | -    | -    | -     | -    | -     | -    | -     | -    | -     | 11     | -    | -    |

#### **Interceptions Returns**

| Player            | No-Yds | UCLA | EKU | Marsh    | MSU | UA   | UB | Miami | СМИ  | WMU  | KentSt | UT  | Ohio |
|-------------------|--------|------|-----|----------|-----|------|----|-------|------|------|--------|-----|------|
| DJ Taylor         | 2-26   | 1-24 | -   | -        | -   | -    | -  | -     | -    | -    | 1-2    | -   | -    |
| Trent Simms       | 2-1    | -    | -   | 1-1      | -   | -    | -  | -     | -    | -    | -      | 1-0 | -    |
| Chris Bacon       | 1-39   | -    | -   | -        | -   | -    | -  | -     | -    | 1-39 | -      | -   | -    |
| Jalen Burton      | 1-29   | -    | -   | -        | -   | 1-29 | -  | -     | -    | -    | -      | -   | -    |
| Walter Haire      | 1-26   | -    | -   | -        | -   | -    | -  | -     | 1-26 | -    | -      | -   | -    |
| Deshawn Jones Jr. | 1-4    | -    | -   | -        | -   | -    | -  | -     | -    | -    | -      | 1-4 | -    |
| Jordan Anderson   | 1-0    | -    | 1-0 | <b>-</b> | -   | -    | -  | DNP   | DNP  | -    | -      | -   | -    |

#### **Fumble Returns**

| Player             | No-Yds | UCLA | EKU | Marsh | MSU | UA  | UB   | Miami | СМИ | WMU | KentSt | UT  | Ohio |
|--------------------|--------|------|-----|-------|-----|-----|------|-------|-----|-----|--------|-----|------|
| Charles Rosser     | 3-0    | -    | 1-0 | -     | -   | 1-0 | -    | -     | 1-0 | -   | -      | -   | -    |
| Jordan Oladokun    | 1-20   | -    | -   | -     | -   | -   | 1-20 | -     | -   | -   | -      | -   | -    |
| Cashius Howell     | 1-7    | -    | -   | -     | -   | -   | -    | -     | 1-7 | -   | -      | -   | -    |
| Jordan Anderson    | 1-0    | -    | -   | -     | -   | -   | -    | DNP   | DNP | -   | -      | 1-0 | -    |
| Karl Brooks        | 1-0    | -    | -   | 1-0   | -   | -   | -    | -     | -   | -   | -      | -   | -    |
| JB Brown           | 1-0    | -    | -   | -     | -   | 1-0 | -    | -     | -   | -   | -      | -   | -    |
| Demetrius Hardamon | 1-0    | -    | -   | -     | -   | -   | -    | -     | 1-0 | -   | -      | -   | -    |
| Darren Anders      | 1-0    | -    | -   | -     | -   | -   | -    | -     | -   | 1-0 | -      | -   | -    |
| Patrick Day        | 1-0    | 1-0  | -   | -     | -   | -   | -    | -     | -   | -   | -      | -   | -    |
| Dontrez Brown      | 1-0    | -    | -   | -     | -   | -   | -    | 1-0   | -   | -   | -      | -   | -    |

## PASSING GAME-BY-GAME STATISTICS

| #3 Matt McDonald | Comp | Att | Int | Pct  | Yards | TD | Long | Sacked | Effic. |
|------------------|------|-----|-----|------|-------|----|------|--------|--------|
| UCLA             | 17   | 34  | 0   | 50.0 | 125   | 1  | 27   | 2-11   | 90.6   |
| Eastern Ky.      | 23   | 40  | 0   | 57.5 | 283   | 5  | 34   | 0-0    | 158.2  |
| Marshall         | 27   | 45  | 0   | 60.0 | 282   | 4  | 30   | 2-14   | 142.0  |
| Akron            | 18   | 29  | 1   | 62.1 | 247   | 3  | 59   | 1-11   | 160.9  |
| Buffalo          | 21   | 42  | 1   | 50.0 | 281   | 1  | 35   | 3-19   | 109.3  |
| Miami (OH)       | 16   | 29  | 1   | 55.2 | 149   | 0  | 20   | 4-19   | 91.4   |
| Central Mich.    | 18   | 20  | 0   | 90.0 | 253   | 2  | 46   | 6-49   | 229.3  |
| Western Mich.    | 23   | 31  | 0   | 74.2 | 161   | 0  | 26   | 3-16   | 117.8  |
| Kent St.         | 31   | 40  | 1   | 77.5 | 246   | 1  | 24   | 5-36   | 132.4  |
| Toledo           | 20   | 36  | 1   | 55.6 | 395   | 4  | 59   | 3-20   | 178.8  |
| Ohio             | 16   | 29  | 3   | 55.2 | 217   | 1  | 44   | 3-26   | 108.7  |
| Totals           | 230  | 375 | 8   | 61.3 | 2639  | 22 | 59   | 32-221 | 135.5  |

| #11 CJ Lewis | Comp | Att | Int | Pct   | Yards | TD | Long | Sacked | Effic. |
|--------------|------|-----|-----|-------|-------|----|------|--------|--------|
| UCLA         | 0    | 1   | 0   | 0.0   | 0     | 0  | 0    | 0-0    | 0.0    |
| Marshall     | 1    | 1   | 0   | 100.0 | 15    | 0  | 15   | 0-0    | 226.0  |
| Totals       | 1    | 2   | 0   | 50.0  | 15    | 0  | 15   | 1-1    | 113.0  |

| #12 Camden Orth | Comp | Att | Int | Pct   | Yards | TD | Long | Sacked | Effic. |
|-----------------|------|-----|-----|-------|-------|----|------|--------|--------|
| UCLA            | 0    | 1   | 0   | 0.0   | 0     | 0  | 0    | 0-0    | 0.0    |
| Marshall        | 1    | 1   | 0   | 100.0 | 3     | 0  | 3    | 0-0    | 125.2  |
| Mississippi St. | 17   | 28  | 1   | 60.7  | 172   | 2  | 31   | 2-13   | 128.7  |
| Buffalo         | 0    | 1   | 0   | 0.0   | 0     | 0  | 0    | 1-6    | 0.0    |
| Kent St.        | 0    | 1   | 1   | 0.0   | 0     | 0  | 0    | 0-0    | -200.0 |
| Ohio            | 2    | 3   | 0   | 66.7  | 12    | 0  | 7    | 0-0    | 100.3  |
| Totals          | 20   | 35  | 2   | 57.1  | 187   | 2  | 31   | 3-19   | 109.5  |

| #44 Harold Fannin Jr. | Comp | Att | Int | Pct | Yards | TD | Long | Sacked | Effic. |
|-----------------------|------|-----|-----|-----|-------|----|------|--------|--------|
| Kent St.              | 0    | 1   | 0   | 0.0 | 0     | 0  | 0    | 0-0    | 0.0    |
| Totals                | 0    | 1   | 0   | 0.0 | 0     | 0  | 0    | 0-0    | 0.0    |

## 3RD- AND 4TH-DOWN CONVERSIONS

#### **3rd-Down Conversions**

| Date       | Opponent             |      | Score | Over   | Overall 1 |       | Qtr  | 2nd   | Qtr  | 3rd   | Qtr  | 4th   | Qtr  | Overtime |      |  |
|------------|----------------------|------|-------|--------|-----------|-------|------|-------|------|-------|------|-------|------|----------|------|--|
| 09/03/2022 | at UCLA              | L    | 17-45 | 2-16   | 12.5      | 0-4   | 0.0  | 1-4   | 25.0 | 1-4   | 25.0 | 0-4   | 0.0  | 1-2      | 50.0 |  |
| 09/10/2022 | Eastern Ky.          | Lot7 | 57-59 | 10-20  | 50.0      | 2-4   | 50.0 | 3-5   | 60.0 | 1-4   | 25.0 | 2-4   | 50.0 | 0-0      | 0.0  |  |
| 09/17/2022 | Marshall             | Wot1 | 34-31 | 7-18   | 38.9      | 0-5   | 0.0  | 3-5   | 60.0 | 2-4   | 50.0 | 2-4   | 50.0 | 0-0      | 0.0  |  |
| 09/24/2022 | at Mississippi St.   | L    | 14-45 | 3-12   | 25.0      | 0-3   | 0.0  | 0-2   | 0.0  | 3-5   | 60.0 | 0-2   | 0.0  | 0-0      | 0.0  |  |
| 10/01/2022 | at Akron             | W    | 31-28 | 7-13   | 53.8      | 1-4   | 25.0 | 1-2   | 50.0 | 3-4   | 75.0 | 2-3   | 66.7 | 0-0      | 0.0  |  |
| 10/08/2022 | Buffalo              | L    | 7-38  | 3-14   | 21.4      | 1-5   | 20.0 | 1-3   | 33.3 | 1-3   | 33.3 | 0-3   | 0.0  | 0-0      | 0.0  |  |
| 10/15/2022 | Miami (OH)           | W    | 17-13 | 6-15   | 40.0      | 3-5   | 60.0 | 1-3   | 33.3 | 1-3   | 33.3 | 1-4   | 25.0 | 0-0      | 0.0  |  |
| 10/22/2022 | at Central Mich.     | W    | 34-18 | 3-13   | 23.1      | 0-3   | 0.0  | 2-4   | 50.0 | 1-3   | 33.3 | 0-3   | 0.0  | 0-0      | 0.0  |  |
| 11/02/2022 | Western Mich.        | W    | 13-9  | 4-14   | 28.6      | 0-3   | 0.0  | 3-6   | 50.0 | 1-3   | 33.3 | 0-2   | 0.0  | 0-0      | 0.0  |  |
| 11/09/2022 | Kent St.             | L    | 6-40  | 6-17   | 35.3      | 0-3   | 0.0  | 3-6   | 50.0 | 2-3   | 66.7 | 1-5   | 20.0 | 0-0      | 0.0  |  |
| 11/15/2022 | at Toledo            | W    | 42-35 | 6-15   | 40.0      | 2-3   | 66.7 | 0-3   | 0.0  | 1-5   | 20.0 | 3-4   | 75.0 | 0-0      | 0.0  |  |
| 11/22/2022 | at Ohio              | L    | 14-38 | 4-12   | 33.3      | 3-5   | 60.0 | 0-3   | 0.0  | 1-3   | 33.3 | 0-1   | 0.0  | 0-0      | 0.0  |  |
|            | <b>Bowling Green</b> |      |       | 61-179 | 34.1      | 12-47 | 25.5 | 18-46 | 39.1 | 18-44 | 40.9 | 11-39 | 28.2 | 1-2      | 50.0 |  |
|            | Opponents            |      |       | 83-183 | 45.4      | 16-45 | 35.6 | 24-46 | 52.2 | 24-43 | 55.8 | 19-48 | 39.6 | 0-1      | 0.0  |  |

#### **4th-Down Conversions**

| Date       | Opponent             |      | Score | Ove   | rall  | 1s   | t Qtr | 2nd  | d Qtr | 3rc  | d Qtr | 4th  | Qtr   | Over | time |
|------------|----------------------|------|-------|-------|-------|------|-------|------|-------|------|-------|------|-------|------|------|
| 09/03/2022 | at UCLA              | L    | 17-45 | 2-3   | 66.7  | 1-1  | 100.0 | 0-0  | 0.0   | 0-0  | 0.0   | 1-2  | 50.0  | 0-0  | 0.0  |
| 09/10/2022 | Eastern Ky.          | Lot7 | 57-59 | 2-2   | 100.0 | 0-0  | 0.0   | 0-0  | 0.0   | 0-0  | 0.0   | 2-2  | 100.0 | 0-0  | 0.0  |
| 09/17/2022 | Marshall             | Wot1 | 34-31 | 2-2   | 100.0 | 0-0  | 0.0   | 2-2  | 100.0 | 0-0  | 0.0   | 0-0  | 0.0   | 0-0  | 0.0  |
| 09/24/2022 | at Mississippi St.   | L    | 14-45 | 0-0   | 0.0   | 0-0  | 0.0   | 0-0  | 0.0   | 0-0  | 0.0   | 0-0  | 0.0   | 0-0  | 0.0  |
| 10/01/2022 | at Akron             | W    | 31-28 | 0-2   | 0.0   | 0-1  | 0.0   | 0-0  | 0.0   | 0-1  | 0.0   | 0-0  | 0.0   | 0-0  | 0.0  |
| 10/08/2022 | Buffalo              | L    | 7-38  | 0-3   | 0.0   | 0-1  | 0.0   | 0-0  | 0.0   | 0-0  | 0.0   | 0-2  | 0.0   | 0-0  | 0.0  |
| 10/15/2022 | Miami (OH)           | W    | 17-13 | 2-2   | 100.0 | 1-1  | 100.0 | 1-1  | 100.0 | 0-0  | 0.0   | 0-0  | 0.0   | 0-0  | 0.0  |
| 10/22/2022 | at Central Mich.     | W    | 34-18 | 2-2   | 100.0 | 1-1  | 100.0 | 0-0  | 0.0   | 0-0  | 0.0   | 1-1  | 100.0 | 0-0  | 0.0  |
| 11/02/2022 | Western Mich.        | W    | 13-9  | 1-1   | 100.0 | 0-0  | 0.0   | 0-0  | 0.0   | 1-1  | 100.0 | 0-0  | 0.0   | 0-0  | 0.0  |
| 11/09/2022 | Kent St.             | L    | 6-40  | 0-6   | 0.0   | 0-2  | 0.0   | 0-1  | 0.0   | 0-1  | 0.0   | 0-2  | 0.0   | 0-0  | 0.0  |
| 11/15/2022 | at Toledo            | W    | 42-35 | 0-0   | 0.0   | 0-0  | 0.0   | 0-0  | 0.0   | 0-0  | 0.0   | 0-0  | 0.0   | 0-0  | 0.0  |
| 11/22/2022 | at Ohio              | L    | 14-38 | 0-2   | 0.0   | 0-0  | 0.0   | 0-2  | 0.0   | 0-0  | 0.0   | 0-0  | 0.0   | 0-0  | 0.0  |
|            | <b>Bowling Green</b> |      |       | 11-25 | 44.0  | 3-7  | 42.9  | 3-6  | 50.0  | 1-3  | 33.3  | 4-9  | 44.4  | 0-0  | 0.0  |
| Opponents  |                      |      | 13-26 | 50.0  | 1-3   | 33.3 | 4-7   | 57.1 | 1-5   | 20.0 | 7-11  | 63.6 | 0-0   | 0.0  |      |

#### **Time of Possession**

| Date       | Opponent             |      | Score | Overall | 1st Qtr | 2nd Qtr | 3rd Qtr | 4th Qtr | Overtime |
|------------|----------------------|------|-------|---------|---------|---------|---------|---------|----------|
| 09/03/2022 | at UCLA              | L    | 17-45 | 25:12   | 05:14   | 06:28   | 06:43   | 06:47   | 00:00    |
| 09/10/2022 | Eastern Ky.          | Lot7 | 57-59 | 26:29   | 08:29   | 07:02   | 04:58   | 06:00   | 00:00    |
| 09/17/2022 | Marshall             | Wot1 | 34-31 | 31:48   | 06:43   | 09:47   | 04:49   | 10:29   | 00:00    |
| 09/24/2022 | at Mississippi St.   | L    | 14-45 | 33:35   | 04:55   | 10:17   | 06:56   | 11:27   | 00:00    |
| 10/01/2022 | at Akron             | W    | 31-28 | 29:18   | 05:41   | 09:08   | 08:00   | 06:29   | 00:00    |
| 10/08/2022 | Buffalo              | L    | 7-38  | 27:13   | 06:04   | 05:41   | 07:27   | 08:01   | 00:00    |
| 10/15/2022 | Miami (OH)           | W    | 17-13 | 33:03   | 03:36   | 12:02   | 07:19   | 10:06   | 00:00    |
| 10/22/2022 | at Central Mich.     | W    | 34-18 | 33:32   | 09:15   | 10:35   | 08:20   | 05:22   | 00:00    |
| 11/02/2022 | Western Mich.        | W    | 13-9  | 30:10   | 07:58   | 09:55   | 03:03   | 09:14   | 00:00    |
| 11/09/2022 | Kent St.             | L    | 6-40  | 34:02   | 08:03   | 08:51   | 06:33   | 10:35   | 00:00    |
| 11/15/2022 | at Toledo            | W    | 42-35 | 28:09   | 07:24   | 06:59   | 09:28   | 04:18   | 00:00    |
| 11/22/2022 | at Ohio              | L    | 14-38 | 23:41   | 08:38   | 04:50   | 04:32   | 05:41   | 00:00    |
|            | <b>Bowling Green</b> | ,    | Total | 356:12  | 82:00   | 101:35  | 78:08   | 94:29   | 00:00    |
|            |                      |      | Avg.  | 29:41   | 06:50   | 08:28   | 06:31   | 07:52   | 00:00    |
|            | Opponents            |      | Total | 364:35  | 76:00   | 101:12  | 80:21   | 107:02  | 00:00    |
|            |                      |      | Avg.  | 30:23   | 06:20   | 08:26   | 06:42   | 08:55   | 00:00    |

## RED-ZONE STATS

#### **Bowling Green Inside Opponent Red-Zone**

|            |                    |     |               | Times | Times  | Total |     | Rush | Pass | FGs  | F   | ailed t | 0 S | core ins | side | RZ   |
|------------|--------------------|-----|---------------|-------|--------|-------|-----|------|------|------|-----|---------|-----|----------|------|------|
| Date       | Opponent           |     | Score         | In RZ | Scored | Pts   | TDs | TDs  | TDs  | Made | FGA | Down    | Int | Fumb l   | Half | Game |
| 09/03/2022 | at UCLA            | L   | 17-45         | 1     | 1      | 3     | 0   | 0    | 0    | 1    | 1   | 0       | 0   | 0        | 0    | 0    |
| 09/10/2022 | Eastern Ky.        | L   | 57-59         | 7     | 6      | 37    | 5   | 1    | 4    | 1    | 2   | 0       | 0   | 0        | 0    | 0    |
| 09/17/2022 | Marshall           | W   | 34-31         | 2     | 2      | 13    | 2   | 1    | 1    | 0    | 0   | 0       | 0   | 0        | 0    | 0    |
| 09/24/2022 | at Mississippi St. | L   | 14-45         | 1     | 1      | 7     | 1   | 0    | 1    | 0    | 0   | 0       | 0   | 0        | 0    | 0    |
| 10/01/2022 | at Akron           | W   | 31-28         | 5     | 4      | 24    | 3   | 0    | 3    | 1    | 1   | 1       | 0   | 0        | 0    | 0    |
| 10/08/2022 | Buffalo            | L   | 7-38          | 3     | 1      | 7     | 1   | 0    | 1    | 0    | 0   | 0       | 0   | 2        | 0    | 0    |
| 10/15/2022 | Miami (OH)         | W   | 17-13         | 6     | 3      | 17    | 2   | 2    | 0    | 1    | 2   | 0       | 1   | 0        | 0    | 1    |
| 10/22/2022 | at Central Mich.   | W   | 34-18         | 4     | 4      | 20    | 2   | 1    | 1    | 2    | 2   | 0       | 0   | 0        | 0    | 0    |
| 11/02/2022 | Western Mich.      | W   | 13-9          | 4     | 3      | 13    | 1   | 1    | 0    | 2    | 2   | 0       | 0   | 1        | 0    | 0    |
| 11/09/2022 | Kent St.           | L   | 6-40          | 0     | 0      | 0     | 0   | 0    | 0    | 0    | 0   | 0       | 0   | 0        | 0    | 0    |
| 11/15/2022 | at Toledo          | W   | 42-35         | 2     | 2      | 10    | 1   | 0    | 1    | 1    | 1   | 0       | 0   | 0        | 0    | 0    |
| 11/22/2022 | at Ohio            | L   | 14-38         | 1     | 1      | 7     | 1   | 1    | 0    | 0    | 0   | 0       | 0   | 0        | 0    | 0    |
|            | Totals 28 of 36    | (77 | <b>'.8</b> %) | 36    | 28     | 158   | 19  | 7    | 12   | 9    | 11  | 1       | 1   | 3        | 0    | 1    |

## Opponents Inside Bowling Green Red-Zone

|                         |                 |    |       | Times | Times  | Total |     | Rush | Pass | FGs  | F   | RZ   |     |      |      |      |
|-------------------------|-----------------|----|-------|-------|--------|-------|-----|------|------|------|-----|------|-----|------|------|------|
| Date                    | Opponent        |    | Score | In RZ | Scored | Pts   | TDs | TDs  | TDs  | Made | FGA | Down | Int | Fumb | Half | Game |
| 09/03/2022              | UCLA            | L  | 17-45 | 5     | 4      | 24    | 3   | 2    | 1    | 1    | 2   | 0    | 0   | 0    | 0    | 0    |
| 09/10/2022              | Eastern Ky.     | L  | 57-59 | 7     | 7      | 44    | 6   | 3    | 3    | 1    | 1   | 0    | 0   | 0    | 0    | 0    |
| 09/17/2022              | Marshall        | W  | 34-31 | 4     | 2      | 14    | 2   | 2    | 0    | 0    | 0   | 0    | 0   | 2    | 0    | 0    |
| 09/24/2022              | Mississippi St. | L  | 14-45 | 3     | 3      | 21    | 3   | 0    | 3    | 0    | 0   | 0    | 0   | 0    | 0    | 0    |
| 10/01/2022              | Akron           | W  | 31-28 | 2     | 2      | 14    | 2   | 1    | 1    | 0    | 0   | 0    | 0   | 0    | 0    | 0    |
| 10/08/2022              | Buffalo         | L  | 7-38  | 5     | 4      | 25    | 3   | 3    | 0    | 1    | 1   | 1    | 0   | 0    | 0    | 0    |
| 10/15/2022              | Miami (OH)      | W  | 17-13 | 1     | 1      | 7     | 1   | 0    | 1    | 0    | 0   | 0    | 0   | 0    | 0    | 0    |
| 10/22/2022              | Central Mich.   | W  | 34-18 | 3     | 2      | 15    | 2   | 1    | 1    | 0    | 0   | 0    | 0   | 1    | 0    | 0    |
| 11/02/2022              | Western Mich.   | W  | 13-9  | 2     | 1      | 3     | 0   | 0    | 0    | 1    | 1   | 1    | 0   | 0    | 0    | 0    |
| 11/09/2022              | Kent St.        | L  | 6-40  | 6     | 4      | 20    | 2   | 1    | 1    | 2    | 3   | 1    | 0   | 0    | 0    | 0    |
| 11/15/2022              | Toledo          | W  | 42-35 | 6     | 5      | 35    | 5   | 2    | 3    | 0    | 1   | 0    | 0   | 0    | 0    | 0    |
| 11/22/2022              | Ohio            | L  | 14-38 | 6     | 6      | 38    | 5   | 4    | 1    | 1    | 1   | 0    | 0   | 0    | 0    | 0    |
| Totals 41 of 50 (82.0%) |                 | 50 | 41    | 260   | 34     | 19    | 15  | 7    | 10   | 3    | 0   | 3    | 0   | 0    |      |      |

## GAME-BY-GAME TACKLES

#### **Total Tackles**

| Player             | S-A   | Total | UCLA     | EKU | Marsh      | MSU      | UA  | UB       | Miami | СМИ      | WMU        | KentSt | UT  | Ohio |
|--------------------|-------|-------|----------|-----|------------|----------|-----|----------|-------|----------|------------|--------|-----|------|
| Chris Bacon        | 53-24 | 77    | 4-0      | 7-3 | 5-2        | 2-4      | 5-2 | 7-1      | 3-0   | 5-0      | 3-2        | 1-3    | 7-1 | 4-6  |
| DJ Taylor          | 36-40 | 76    | 6-2      | 2-4 | 3-2        | 2-3      | 7-4 | 1-2      | 2-5   | 3-0      | 2-2        | 1-3    | 4-4 | 3-9  |
| Darren Anders      | 35-34 | 69    | 3-0      | 3-6 | 2-2        | 1-4      | 5-4 | 2-2      | 4-3   | 1-0      | 2-3        | 7-4    | 4-3 | 1-3  |
| Trent Simms        | 28-25 | 53    | 1-1      | 0-1 | 2-2        | 5-4      | 1-4 | 4-2      | 2-1   | 5-0      | 3-3        | 3-2    | 1-2 | 1-3  |
| JB Brown           | 32-18 | 50    | 7-1      | 4-2 | 4-1        | 1-3      | 3-0 | 1-1      | 2-1   | 2-1      | 3-0        | 2-2    | 0-1 | 3-5  |
| Karl Brooks        | 30-20 | 50    | -        | 3-1 | 3-2        | 0-1      | 4-3 | 2-3      | 2-1   | 3-0      | 5-2        | 2-1    | 3-4 | 3-2  |
| Brock Horne        | 14-30 | 44    | 3-0      | 1-6 | 1-3        | 0-1      | 2-5 | 1-4      | 1-0   | 2-0      | 1-1        | 1-3    | 1-3 | 0-2  |
| Jordan Anderson    | 20-22 | 42    | 3-1      | 4-3 | 1-4        | 1-3      | 0-1 | 2-0      | DNP   | DNP      | 3-0        | 1-3    | 3-3 | 2-4  |
| Deshawn Jones Jr.  | 34-6  | 40    | 4-0      | 4-1 | 3-1        | 5-1      | 3-0 | 0-1      | 2-0   | 4-0      | 4-0        | 1-0    | 2-1 | 2-4  |
| Anthony Hawkins    | 16-16 | 32    | 2-2      | 0-4 | 2-0        | J-1      | 0-2 | 2-1      | 2-3   | 2-0      | -          | 3-1    | 1-1 | 2-1  |
| Walter Haire       | 13-16 | 29    | 0-1      | 1-2 | 0-2        | 0-2      | 1-1 | -        | 3-2   | 2-0      | 3-0        | 1-0    | 2-2 | 0-3  |
| Patrick Day        | 14-10 | 24    | 2-0      | 2-4 | 1-0        | 1-0      | T-T |          | 2-1   | 2-1      | 0-2        | 2-1    | 2-2 | 0-3  |
| Demetrius Hardamon | 12-12 | 24    | 1-1      | 2-4 | 2-0        | 0-2      | -   | -<br>0-1 | 4-1   | 1-0      | 0-2        | 0-2    | 1-2 | 1-2  |
|                    | 9-13  | 22    |          | 0-1 | 2-0        |          | 0-1 | 0-1      | 1-1   |          | 2-1        | 2-2    | 2-2 | 0-3  |
| Dontrez Brown      | :     |       | -<br>0-1 |     | 1-1        | -<br>0-1 | 1-1 | 0-1      |       | -<br>1-0 |            | :      |     | :    |
| Dierre Kelly       | 9-13  | 22    |          | 0-1 | 1          |          | :   | :        | -     |          | 2-1<br>1-1 | 2-1    | 1-3 | 1-1  |
| Jalen Burton       | 17-4  | 21    | -        | 3-0 | 4-1<br>1-1 | -        | 2-1 | 4-0      | -     | -<br>2-1 |            | 1-0    | 1-0 | 1-1  |
| Cashius Howell     | 6-14  | 20    | 0-2      | -   |            | 2-1      | 1-1 | 0-1      | -     |          | 0-1        | 0-2    | -   | 0-4  |
| Joseph Sipp Jr.    | 11-8  | 19    | 7-3      | -   | -          | 1-2      | 0-1 | 1-1      | -     | -        | 1-1        | -      | 1-0 | -    |
| Jordan Oladokun    | 14-4  | 18    | -        | -   | 1-0        | 1-0      | -   | 1-0      | 1-1   | 1-0      | 4-0        | 3-0    | 2-2 | 0-1  |
| Blaine Spires      | 9-8   | 17    | 2-0      | 1-2 | -          | -        | 1-1 | 1-2      | 0-1   | 2-1      | 1-0        | -      | 1-0 | 0-1  |
| Bryce Brand        | 5-11  | 16    | 1-0      | 0-1 | 0-1        | 0-1      | 4-2 | 0-2      | -     | -        | -          | -      | -   | 0-4  |
| Davion Daniels     | 10-5  | 15    | 8-2      | -   | -          | 1-2      | -   | 0-1      | -     | -        | -          | -      | 1-0 | -    |
| Billie Roberts     | 2-13  | 15    | 0-2      | 0-1 | 0-1        | 0-1      | -   | 1-2      | 0-1   | -        | 0-1        | 0-2    | 1-1 | 0-1  |
| Diego Neri         | 8-3   | 11    | 2-0      | -   | 2-0        | 3-1      | -   | -        | -     | -        | 0-1        | 1-0    | 0-1 | -    |
| Jordan Porter      | 5-6   | 11    | 0-1      | -   | 1-0        | -        | 1-0 | 1-1      | -     | -        | 1-0        | 0-3    | -   | 1-1  |
| Adrian Wilson      | 5-5   | 10    | 1-0      | 1-0 | -          | -        | 1-0 | 1-1      | DNP   | 1-0      | -          | 0-2    | -   | 0-2  |
| Kitione Tau        | 3-7   | 10    | -        | -   | 1-0        | 0-2      | -   | 1-1      | 1-0   | -        | DNP        | DNP    | -   | 0-4  |
| Davon Ferguson     | 6-2   | 8     | 5-1      | 1-1 | DNP        | DNP      | DNP | DNP      | DNP   | DNP      | DNP        | DNP    | DNP | DNP  |
| Charles Rosser     | 3-5   | 8     | 0-2      | -   | 1-1        | 0-1      | -   | 1-0      | -     | 1-0      | -          | -      | 0-1 | -    |
| Darius Lorfils     | 3-3   | 6     | DNP      | DNP | DNP        | 0-1      | DNP | 1-0      | -     | 1-0      | 0-1        | 1-0    | 0-1 | -    |
| Jalen Huskey       | 3-3   | 6     | 1-0      | DNP | DNP        | -        | DNP | 1-1      | 1-0   | -        | DNP        | 0-1    | -   | 0-1  |
| PaSean Wimberly    | 2-4   | 6     | 1-0      | -   | 1-1        | 0-1      | -   | -        | -     | -        | 0-1        | -      | -   | 0-1  |
| Cavon Croom        | 3-1   | 4     | -        | 1-0 | 1-0        | -        | 1-0 | -        | -     | -        | 0-1        | -      | DNP | :    |
| Ali Saad           | 0-3   | 3     | 0-1      | -   | DNP        | -        | -   | 0-1      | DNP   | DNP      | DNP        | -      | DNP | 0-1  |
| Avi McGary         | 2-0   | 2     | -        | -   | -          | -        | -   | -        | -     | 2-0      | -          | -      | -   | -    |
| Matt McDonald      | 1-1   | 2     | -        | -   | -          | DNP      | -   | 1-0      | -     | -        | -          | -      | 0-1 | -    |
| Mason Lawler       | 1-1   | 2     | -        | -   | -          | 0-1      | -   | -        | -     | -        | 1-0        | -      | -   | -    |
| George Carlson     | 0-2   | 2     | -        | -   | -          | 0-2      | -   | -        | -     | -        | -          | -      | -   | -    |
| Chris Williams     | 1-0   | 1     | DNP      | DNP | DNP        | DNP      | -   | DNP      | DNP   | -        | -          | 1-0    | -   | -    |
| Ta'ron Keith       | 1-0   | 1     | -        | -   | -          | 1-0      | -   | -        | -     | -        | -          | DNP    | -   | -    |
| Levi Gazarek       | 1-0   | 1     | -        | -   | -          | -        | -   | -        | -     | -        | -          | 1-0    | -   | -    |
| Christian Sims     | 1-0   | 1     | -        | -   | 1-0        | DNP      | -   | -        | -     | -        | -          | -      | -   | -    |
| Tyrone Broden      | 1-0   | 1     | -        | -   | -          | -        | -   | -        | -     | -        | -          | -      | -   | 1-0  |
| Alex Wollschlaeger | 0-1   | 1     | -        | -   | -          | -        | -   | -        | -     | -        | -          | -      | 0-1 | DNP  |
| Nick Mosley        | 0-1   | 1     | -        | -   | 0-1        | -        | -   | -        | -     | -        | -          | -      | -   | -    |
| Davonte Miles      | 0-1   | 1     | DNP      | DNP | DNP        | 0-1      | DNP | DNP      | DNP   | DNP      | DNP        | DNP    | DNP | DNP  |
| Nate Pabst         | 0-1   | 1     | -        | DNP | DNP        | -        | :   | 0-1      | DNP   | DNP      |            | DNP    |     | DNP  |

## SACKS GAME-BY-GAME

| Player             | UA-A | Total | UCLA  | EKU  | Marsh | MSU   | UA     | UB   | Miami | CMU  | WMU   | KentSt | UT    | Ohio |
|--------------------|------|-------|-------|------|-------|-------|--------|------|-------|------|-------|--------|-------|------|
| Karl Brooks        | 8-4  | 10    | -     | 1-12 | 1-7   | -     | 2.5-10 | -    | -     | 3-29 | 0.5-3 | -      | 2-8   | -    |
| Demetrius Hardamon | 5-2  | 6     | -     | 1-7  | 1-8   | 0.5-4 | -      | -    | 2-7   | 1-7  | 0.5-3 | -      | -     | -    |
| Walter Haire       | 3-2  | 4     | 0.5-3 | 1-5  | -     | -     | -      | -    | 1-7   | 1-6  | -     | -      | 0.5-2 | -    |
| Cashius Howell     | 1-2  | 2     | 0.5-3 | -    | -     | 1-8   | 0.5-4  | -    | -     | -    | -     | -      | -     | -    |
| Darren Anders      | 1-1  | 1.5   | -     | -    | -     | -     | 0.5-4  | -    | 1-9   | -    | -     | -      | -     | -    |
| Dierre Kelly       | 1-1  | 1.5   | -     | -    | 1-7   | -     | 0.5-4  | -    | -     | -    | -     | -      | -     | -    |
| JB Brown           | 1-1  | 1.5   | -     | 1-6  | -     | 0.5-5 | -      | -    | -     | -    | -     | -      | -     | -    |
| DJ Taylor          | 1-1  | 1.5   | -     | -    | -     | -     | 0.5-1  | 1-2  | -     | -    | -     | -      | -     | -    |
| Jordan Porter      | 1-0  | 1     | -     | -    | -     | -     | 1-1    | -    | -     | -    | -     | -      | -     | -    |
| Anthony Hawkins    | 1-0  | 1     | -     | -    | -     | -     | -      | 1-10 | -     | -    | -     | -      | -     | -    |
| Adrian Wilson      | 1-0  | 1     | -     | 1-4  | -     | -     | -      | -    | DNP   | -    | -     | -      | -     | -    |
| Dontrez Brown      | 1-0  | 1     | -     | -    | -     | -     | -      | -    | -     | -    | -     | -      | 1-8   | -    |
| Patrick Day        | 1-0  | 1     | -     | -    | -     | -     | -      | -    | -     | 1-8  | -     | -      | -     | -    |
| Brock Horne        | 1-0  | 1     | -     | -    | 1-7   | -     | -      | -    | -     | -    | -     | -      | -     | -    |
| Blaine Spires      | 1-0  | 1     | -     | 1-2  | -     | -     | -      | -    | -     | -    | -     | -      | -     | -    |
| Davon Ferguson     | 1-0  | 1     | 1-2   | -    | DNP   | DNP   | DNP    | DNP  | DNP   | DNP  | DNP   | DNP    | DNP   | DNP  |
| Bryce Brand        | 0-1  | 0.5   | -     | -    | -     | -     | 0.5-0  | -    | -     | -    | -     | -      | -     | -    |
| Jordan Anderson    | 0-1  | 0.5   | -     | -    | -     | -     | -      | -    | DNP   | DNP  | -     | -      | 0.5-2 | -    |

## TACKLES FOR LOSS GAME-BY-GAME

| Player             | UA-A | Total | UCLA  | EKU    | Marsh | MSU   | UA     | UB     | Miami  | CMU    | WMU   | KentSt | UT     | Ohio  |
|--------------------|------|-------|-------|--------|-------|-------|--------|--------|--------|--------|-------|--------|--------|-------|
| Karl Brooks        | 15-6 | 18.0  | -     | 2.0-17 | 1.0-7 | -     | 3.5-11 | 1.0-2  | 1.5-3  | 3.0-29 | 0.5-3 | 0.5-1  | 4.0-12 | 1.0-2 |
| Demetrius Hardamon | 7-2  | 8.0   | -     | 2.0-8  | 1.0-8 | 0.5-4 | -      | -      | 3.0-10 | 1.0-7  | 0.5-3 | -      | -      | -     |
| Walter Haire       | 6-2  | 7.0   | 0.5-3 | 1.0-5  | -     | -     | -      | -      | 1.0-7  | 2.0-8  | 1.0-2 | 1.0-2  | 0.5-2  | -     |
| Anthony Hawkins    | 4-2  | 5.0   | -     | -      | -     | -     | -      | 1.0-10 | 1.5-1  | -      | -     | -      | 1.5-6  | 1.0-2 |
| JB Brown           | 3-3  | 4.5   | 1.5-3 | 1.0-6  | -     | 0.5-5 | -      | -      | -      | -      | -     | 1.5-6  | -      | -     |
| Dontrez Brown      | 4-0  | 4.0   | -     | -      | 1.0-1 | -     | -      | -      | 1.0-1  | -      | -     | -      | 2.0-9  | -     |
| DJ Taylor          | 2-4  | 4.0   | -     | -      | 0.5-1 | -     | 0.5-1  | 1.0-2  | -      | -      | -     | -      | 1.5-7  | 0.5-0 |
| Patrick Day        | 3-1  | 3.5   | 1.0-2 | 1.0-5  | -     | -     | -      | -      | -      | 1.0-8  | 0.5-4 | -      | -      | -     |
| Blaine Spires      | 3-0  | 3.0   | -     | 1.0-2  | -     | -     | -      | -      | -      | 1.0-1  | -     | -      | 1.0-3  | -     |
| Brock Horne        | 2-2  | 3.0   | -     | -      | 1.0-7 | -     | 1.0-2  | -      | -      | -      | -     | 0.5-0  | 0.5-1  | -     |
| Deshawn Jones Jr.  | 2-1  | 2.5   | -     | -      | 1.0-2 | -     | -      | -      | -      | -      | 1.0-1 | -      | 0.5-1  | -     |
| Cashius Howell     | 1-3  | 2.5   | 0.5-3 | -      | -     | 1.0-8 | 0.5-4  | -      | -      | -      | 0.5-5 | -      | -      | -     |
| Dierre Kelly       | 1-2  | 2.0   | -     | -      | 1.0-7 | -     | 0.5-4  | -      | -      | -      | -     | -      | 0.5-0  | -     |
| Billie Roberts     | 1-2  | 2.0   | 0.5-1 | -      | -     | -     | -      | -      | -      | -      | -     | 0.5-2  | 1.0-1  | -     |
| Darren Anders      | 1-2  | 2.0   | -     | -      | -     | -     | 0.5-4  | -      | 1.0-9  | -      | -     | -      | 0.5-2  | -     |
| Jordan Anderson    | 1-1  | 1.5   | -     | -      | -     | -     | -      | 1.0-2  | DNP    | DNP    | -     | -      | 0.5-2  | -     |
| Bryce Brand        | 1-1  | 1.5   | -     | -      | -     | -     | 1.5-5  | -      | -      | -      | -     | -      | -      | -     |
| Trent Simms        | 1-1  | 1.5   | -     | -      | 0.5-2 | -     | -      | -      | 1.0-2  | -      | -     | -      | -      | -     |
| Jordan Porter      | 1-0  | 1.0   | -     | -      | -     | -     | 1.0-1  | -      | -      | -      | -     | -      | -      | -     |
| Adrian Wilson      | 1-0  | 1.0   | -     | 1.0-4  | -     | -     | -      | -      | DNP    | -      | -     | -      | -      | -     |
| Jordan Oladokun    | 1-0  | 1.0   | -     | -      | -     | -     | -      | -      | -      | -      | 1.0-3 | -      | -      | -     |
| Davon Ferguson     | 1-0  | 1.0   | 1.0-2 | -      | DNP   | DNP   | DNP    | DNP    | DNP    | DNP    | DNP   | DNP    | DNP    | DNP   |
| Kitione Tau        | 0-1  | 0.5   | -     | -      | -     | 0.5-1 | -      | -      | -      | -      | DNP   | DNP    | -      | -     |
| Chris Bacon        | 0-1  | 0.5   | -     | -      | -     | -     | -      | -      | -      | -      | -     | -      | -      | 0.5-1 |
| Davonte Miles      | 0-1  | 0.5   | DNP   | DNP    | DNP   | 0.5-0 | DNP    | DNP    | DNP    | DNP    | DNP   | DNP    | DNP    | DNP   |

## BOWLING GREEN TEAM GAME HIGHS/LOWS

### **Bowling Green - Game Highs**

| Bowning Green - Game ringins |      |                               |
|------------------------------|------|-------------------------------|
| RUSHES                       | 45   | Eastern Ky. (09/10/2022)      |
| YARDS RUSHING                | 176  | Miami (OH) (10/15/2022)       |
| YARDS PER RUSH               | 4.9  | at Akron (10/01/2022)         |
| TD RUSHES                    | 2    | Eastern Ky. (09/10/2022)      |
|                              | 2    | Miami (OH) (10/15/2022)       |
| PASS ATTEMPTS                | 47   | Marshall (09/17/2022)         |
| PASS COMPLETIONS             | 31   | Kent St. (11/09/2022)         |
| YARDS PASSING                | 395  | at Toledo (11/15/2022)        |
| YARDS PER PASS               | 12.7 | at Central Mich. (10/22/2022) |
| TD PASSES                    | 5    | Eastern Ky. (09/10/2022)      |
| TOTAL PLAYS                  | 85   | Eastern Ky. (09/10/2022)      |
| TOTAL OFFENSE                | 456  | at Toledo (11/15/2022)        |
| YARDS PER PLAY               | 7.2  | at Toledo (11/15/2022)        |
| POINTS                       | 57   | Eastern Ky. (09/10/2022)      |
| SACKS BY                     | 6    | at Central Mich. (10/22/2022) |
|                              | 6    | at Akron (10/01/2022)         |
|                              | 6    | Eastern Ky. (09/10/2022)      |
| FIRST DOWNS                  | 27   | Eastern Ky. (09/10/2022)      |
| PENALTIES                    | 17   | at Central Mich. (10/22/2022) |
| PENALTY YARDS                | 146  | at Central Mich. (10/22/2022) |
| TURNOVERS                    | 4    | Buffalo (10/08/2022)          |
|                              | 4    | at Ohio (11/22/2022)          |
| PUNTS                        | 9    | Marshall (09/17/2022)         |
| PUNTING AVG                  | 46.4 | Western Mich. (11/02/2022)    |
| LONG PUNT                    | 61   | Buffalo (10/08/2022)          |
| PUNTS INSIDE 20              | 3    | at Central Mich. (10/22/2022) |
| LONG PUNT RETURN             | 42   | Buffalo (10/08/2022)          |
|                              |      |                               |

#### **Bowling Green - Game Lows**

| Bowling Green - Game Lows |      |                                 |
|---------------------------|------|---------------------------------|
| RUSHES                    | 21   | at Ohio (11/22/2022)            |
| YARDS RUSHING             | 37   | at UCLA (09/03/2022)            |
| YARDS PER RUSH            |      | at UCLA (09/03/2022)            |
| TD RUSHES                 | 0    | at Toledo (11/15/2022)          |
|                           | -    | Kent St. (11/09/2022)           |
|                           | 0    | Buffalo (10/08/2022)            |
|                           | 0    | at Akron (10/01/2022)           |
|                           | 0    | at Mississippi St. (09/24/2022) |
|                           | 0    | at UCLA (09/03/2022)            |
| PASS ATTEMPTS             | 20   | at Central Mich. (10/22/2022)   |
| PASS COMPLETIONS          | 16   | Miami (OH) (10/15/2022)         |
| YARDS PASSING             | 125  | at UCLA (09/03/2022)            |
| YARDS PER PASS            | 3.5  | at UCLA (09/03/2022)            |
| TD PASSES                 | 0    | Western Mich. (11/02/2022)      |
|                           | 0    | Miami (OH) (10/15/2022)         |
| TOTAL PLAYS               | 53   | at Ohio (11/22/2022)            |
| TOTAL OFFENSE             | 162  | at UCLA (09/03/2022)            |
| YARDS PER PLAY            | 2.7  | at UCLA (09/03/2022)            |
| POINTS                    | 6    | Kent St. (11/09/2022)           |
| SACKS BY                  | 0    | at Ohio (11/22/2022)            |
|                           | 0    | Kent St. (11/09/2022)           |
| FIRST DOWNS               | 9    | at UCLA (09/03/2022)            |
| PENALTIES                 | 2    | at Ohio (11/22/2022)            |
| PENALTY YARDS             | 19   | at Ohio (11/22/2022)            |
| INTERCEPTIONS BY          | 0    | at Ohio (11/22/2022)            |
|                           | 0    | Miami (OH) (10/15/2022)         |
|                           | 0    | Buffalo (10/08/2022)            |
|                           | 0    | at Mississippi St. (09/24/2022) |
| PUNTS                     | 2    | Kent St. (11/09/2022)           |
|                           | 2    | at Akron (10/01/2022)           |
| PUNTING AVG               | 22.0 | Kent St. (11/09/2022)           |
| LONG PUNT                 | 37   | Kent St. (11/09/2022)           |
| PUNTS INSIDE 20           | 0    | Kent St. (11/09/2022)           |
|                           |      |                                 |

## OPPONENT TEAM GAME HIGHS/LOWS

**Opponent - Game Highs** 

| Opponent - Game nighs |      |                                 |
|-----------------------|------|---------------------------------|
| RUSHES                | 54   | at Ohio (11/22/2022)            |
| YARDS RUSHING         | 280  | Buffalo (10/08/2022)            |
| YARDS PER RUSH        | 6.0  | at UCLA (09/03/2022)            |
| TD RUSHES             | 4    | Buffalo (10/08/2022)            |
|                       | 4    | at Ohio (11/22/2022)            |
| PASS ATTEMPTS         | 54   | at Mississippi St. (09/24/2022) |
| PASS COMPLETIONS      | 42   | at Mississippi St. (09/24/2022) |
| YARDS PASSING         | 420  | at Mississippi St. (09/24/2022) |
| YARDS PER PASS        | 9.4  | Marshall (09/17/2022)           |
| TD PASSES             | 6    | at Mississippi St. (09/24/2022) |
| TOTAL PLAYS           | 92   | at UCLA (09/03/2022)            |
| TOTAL OFFENSE         | 626  | at UCLA (09/03/2022)            |
| YARDS PER PLAY        | 7.3  | Marshall (09/17/2022)           |
| POINTS                | 59   | Eastern Ky. (09/10/2022)        |
| SACKS BY              | 6    | at Central Mich. (10/22/2022)   |
| FIRST DOWNS           | 29   | at UCLA (09/03/2022)            |
| PENALTIES             | 9    |                                 |
|                       | 9    | Buffalo (10/08/2022)            |
|                       | 9    | at UCLA (09/03/2022)            |
| PENALTY YARDS         | 97   | Buffalo (10/08/2022)            |
| TURNOVERS             | 4    | at Central Mich. (10/22/2022)   |
| PUNTS                 | 6    | ==                              |
|                       | 6    | Miami (OH) (10/15/2022)         |
|                       | 6    | Marshall (09/17/2022)           |
| PUNTING AVG           | 49.7 | at Akron (10/01/2022)           |
| LONG PUNT             | 57   | at Akron (10/01/2022)           |
| PUNTS INSIDE 20       | 4    | Marshall (09/17/2022)           |
| LONG PUNT RETURN      | 13   | at UCLA (09/03/2022)            |
|                       |      |                                 |

## **Opponent - Game Lows**

| RUSHES           | 11  | at Mississippi St. (09/24/2022) |
|------------------|-----|---------------------------------|
| YARDS RUSHING    | 45  | at Mississippi St. (09/24/2022) |
| YARDS PER RUSH   | 2.9 | Miami (OH) (10/15/2022)         |
| TD RUSHES        | 0   | Western Mich. (11/02/2022)      |
|                  | 0   | Miami (OH) (10/15/2022)         |
|                  | 0   | at Mississippi St. (09/24/2022) |
| PASS ATTEMPTS    | 17  | Miami (OH) (10/15/2022)         |
| PASS COMPLETIONS | 9   | Miami (OH) (10/15/2022)         |
| YARDS PASSING    | 91  | Miami (OH) (10/15/2022)         |
| YARDS PER PASS   | 5.4 | Miami (OH) (10/15/2022)         |
| TD PASSES        | 0   | Buffalo (10/08/2022)            |
| TOTAL PLAYS      | 51  | Miami (OH) (10/15/2022)         |
| TOTAL OFFENSE    | 189 | Miami (OH) (10/15/2022)         |
| YARDS PER PLAY   | 3.7 | Miami (OH) (10/15/2022)         |
| POINTS           | 9   | Western Mich. (11/02/2022)      |
| SACKS BY         | 0   | Eastern Ky. (09/10/2022)        |
| FIRST DOWNS      | 10  | Miami (OH) (10/15/2022)         |
| PENALTIES        | 2   | at Ohio (11/22/2022)            |
| PENALTY YARDS    | 17  | at Ohio (11/22/2022)            |
| INTERCEPTIONS BY | 0   | Western Mich. (11/02/2022)      |
|                  | 0   | at Central Mich. (10/22/2022)   |
|                  | 0   | Marshall (09/17/2022)           |
|                  | 0   | Eastern Ky. (09/10/2022)        |
|                  | 0   | at UCLA (09/03/2022)            |
| PUNTS            | 0   | Kent St. (11/09/2022)           |
| PUNTING AVG      | 0.0 | Kent St. (11/09/2022)           |
| LONG PUNT        | 0   | Kent St. (11/09/2022)           |
| PUNTS INSIDE 20  | 0   | 41 10.040 (11/10/1011)          |
|                  | 0   | Kent St. (11/09/2022)           |
|                  | 0   | Western Mich. (11/02/2022)      |
|                  | 0   | Eastern Ky. (09/10/2022)        |

## BOWLING GREEN/OPPONENT INDIVIDUAL GAME HIGHS

| Bowling | Green - | Individual | Game Highs |
|---------|---------|------------|------------|
|---------|---------|------------|------------|

|     | Jaison Patterson at Central Mich. (10/22/2022)   |
|-----|--|
| 18  | Jaison Patterson vs Miami (OH) (10/15/2022)  |
| 18  | Jaison Patterson vs Eastern Ky. (09/10/2022)   |
| 101 | Jaison Patterson at Central Mich. (10/22/2022)   |
| 1   | Camden Orth at Ohio (11/22/2022)   |
| 1   | Harold Fannin Jr. vs Western Mich. (11/02/2022)  |
| 1   | Harold Fannin Jr. at Central Mich. (10/22/2022)  |
| 1   | Ta'ron Keith vs Miami (OH) (10/15/2022)  |
| 1   | Harold Fannin Jr. vs Miami (OH) (10/15/2022)   |
| 1   | Harold Fannin Jr. vs Marshall (09/17/2022)   |
| 1   | Matt McDonald vs Eastern Ky. (09/10/2022)  |
|     | Jaison Patterson vs Eastern Ky. (09/10/2022)   |
|     | Jaison Patterson at Central Mich. (10/22/2022)   |
|     | Matt McDonald vs Marshall (09/17/2022)   |
|     | Matt McDonald vs Kent St. (11/09/2022)   |
|     | Matt McDonald at Toledo (11/15/2022)   |
|     | Matt McDonald vs Eastern Ky. (09/10/2022)  |
|     | Matt McDonald at Toledo (11/15/2022)   |
|     | Matt McDonald at Akron (10/01/2022)  |
| 9   | Odieu Hiliare vs Western Mich. (11/02/2022)  |
| 246 | Odieu Hiliare at Toledo (11/15/2022)   |
|     | Odieu Hiliare at Toledo (11/15/2022)   |
|     | Tyrone Broden at Central Mich. (10/22/2022)  |
|     | Odieu Hiliare vs Marshall (09/17/2022)   |
|     | CJ Lewis vs Eastern Ky. (09/10/2022)   |
|     | Odieu Hiliare at Toledo (11/15/2022)   |
| -   | Odieu Hiliare at Akron (10/01/2022)  |
|     | Sami Sir vs Marshall (09/17/2022)  |
|     | Sami Sir vs Western Mich. (11/02/2022)   |
|     | Sami Sir vs Buffalo (10/08/2022)   |
|     | Sami Sir at Central Mich. (10/22/2022)   |
|     | Jhaylin Embry vs Buffalo (10/08/2022)  |
|     | Ta'ron Keith vs Western Mich. (11/02/2022)   |
|     | DJ Taylor at Ohio (11/22/2022)   |
| 3   | Karl Brooks at Central Mich. (10/22/2022)  |
| 4   | Karl Brooks at Toledo (11/15/2022)   |
|     | 18 18 18 101 1 1 1 1 1 1 1 1 1 1 1 1 1 36 45 31 395 5 59 9 246 2 2 2 2 2 59 9 46.4 61 3 42 83 12 3 |

| Opponent - Individual Game Highs |      |   |
|----------------------------------|------|---|
| RUSHES                           | 27   | Sieh Bangura at Ohio (11/22/2022)             |
| YARDS RUSHING                    | 157  | Khalan Laborn vs Marshall (09/17/2022)        |
| TD RUSHES                        | 3    | CJ Harris at Ohio (11/22/2022)                |
| LONG RUSH                        | 92   | Mike Washington vs Buffalo (10/08/2022)       |
| PASS ATTEMPTS                    | 50   | Will Rogers at Mississippi St. (09/24/2022)   |
| PASS COMPLETIONS                 | 39   | Will Rogers at Mississippi St. (09/24/2022)   |
| YARDS PASSING                    | 409  | Will Rogers at Mississippi St. (09/24/2022)   |
| TD PASSES                        | 6    | Will Rogers at Mississippi St. (09/24/2022)   |
| LONG PASS                        | 78   | Henry Colombi vs Marshall (09/17/2022)        |
| RECEPTIONS                       | 10   | Kazmeir Allen at UCLA (09/03/2022)            |
| YARDS RECEIVING                  | 151  | Corey Crooms vs Western Mich. (11/02/2022)    |
| TD RECEPTIONS                    | 2    | Devontez Walker vs Kent St. (11/09/2022)      |
|                                  | 2    | Alex Adams at Akron (10/01/2022)              |
|                                  | 2    | Caleb Ducking at Mississippi St. (09/24/2022) |
|                                  | 2    | 33 7 (12)                                     |
| LONG RECEPTION                   | 78   | Caleb McMillan vs Marshall (09/17/2022)       |
| FIELD GOALS                      | 2    | Andrew Glass vs Kent St. (11/09/2022)         |
|                                  | 2    | Graham Nicholson vs Miami (OH) (10/15/2022)   |
| LONG FIELD GOALS                 | 53   |   |
| PUNTS                            | 6    | Dom Dzioban vs Miami (OH) (10/15/2022)        |
| PUNTING AVG                      | 49.7 | Noah Gettman at Akron (10/01/2022)            |
| LONG PUNT                        | 57   | Noah Gettman at Akron (10/01/2022)            |
| PUNTS INSIDE 20                  | 4    | John McConnell vs Marshall (09/17/2022)       |
| LONG PUNT RETURN                 | 13   | Jake Bobo at UCLA (09/03/2022)                |
| LONG KICKOFF RETURN              | 88   | Shocky Jacques-Louis at Akron (10/01/2022)    |
| TACKLES                          | 17   | Michael Dowell vs Miami (OH) (10/15/2022)     |
| SACKS                            | 3    | Saivon Davis vs Kent St. (11/09/2022)         |
| TACKLES FOR LOSS                 | 3    | Saivon Davis vs Kent St. (11/09/2022)         |
|                                  | 3    | Keni-H Lovely vs Western Mich. (11/02/2022)   |
| INTERCEPTIONS                    | 2    | Tariq Drake at Ohio (11/22/2022)              |

#### **PARTICIPATION**

| ## | Player             | GP-GS | UCLA  | EKU   | Marsh   | MSU     | UA      | UB      | Miami   | CMU     | WMU     | KentSt | UT    | Ohio    | ##       | Player                     |
|----|--------------------|-------|-------|-------|---------|---------|---------|---------|---------|---------|---------|--------|-------|---------|----------|----------------------------|
| )  | Tyrone Broden      | 12/6  | XXX   | START | START   | XXX     | XXX     | START   | XXX     | START   | XXX     | XXX    | START | START   | 40       | Ethan Warner               |
| 0  | Jordan Anderson    | 10/10 | START | START | START   | START   | START   | START   |         |         | START   | START  | START | START   | 41       | Justin Schiets             |
| 1  | Odieu Hiliare      | 12/8  | START | XXX   | START   | START   | XXX     | XXX     | START   | START   | START   | XXX    | START | START   | 42       | Dominic Kono               |
| 2  | Brock Horne        | 12/1  | START | XXX   | XXX     | XXX     | XXX     | XXX     | XXX     | XXX     | XXX     | XXX    | XXX   | XXX     | 43       | Jack Sauder                |
| 2  | Javonte Kinsey     | 1/0   |       |       |         |         |         |         | XXX     |         |         |        |       |         | 44       | Harold Fannin              |
| 3  | Matt McDonald      | 11/11 | START | START | START   |         | START   | START   | START   | START   | START   | START  | START | START   | 45       | Rocco Hicks                |
| 3  | Chris Bacon        | 12/12 | START | START | START   | START   | START   | START   | START   | START   | START   | START  | START | START   | 46       | James Miller               |
| 4  | Deshawn Jones Jr.  | 12/10 | XXX   | XXX   | START   | START  | START | START   | 47       | George Carlso              |
| 5  | Nick Mosley        | 12/0  | XXX   | XXX   | XXX     | XXX     | XXX     | XXX     | XXX     | XXX     | XXX     | XXX    | XXX   | XXX     | 48       | Myles Bradley              |
| 6  | Bryce Brand        | 12/12 | START | START | START   | START   | START   | START   | START   | START   | START   | START  | START | START   | 50       | Alex Wollschl              |
| 6  | Drew Gunther       | 0/0   |       |       |         |         |         |         |         |         |         |        |       |         | 51       | Cedric Dunba               |
| 7  | Davon Ferguson     | 2/2   | START | START |         |         |         |         |         |         |         |        |       |         | 51       | Chris Williams             |
| 7  | Owen Bainbridge    | 0/0   |       |       |         |         |         |         |         |         |         |        |       |         | 52       | Jeremiah Banl              |
| 8  | Trent Simms        | 12/8  | XXX   | XXX   | XXX     | START   | START   | XXX     | START   | START   | START   | START  | START | START   | 52       | Kitione Tau                |
| 8  | Jhaylin Embry      | 7/0   | XXX   |       | XXX     | XXX     | XXX     | XXX     |         |         |         |        | XXX   | XXX     | 53       | Tunde Fatuka               |
| 9  | Blaine Spires      | 12/6  | START | START | XXX     | START   | XXX     | START   | START   | START   | XXX     | XXX    | XXX   | XXX     | 54       | Anthony Hawl               |
| 9  | Griffin Little     | 6/0   | XXX   | XXX   |         | XXX     | XXX     | XXX     |         |         |         | XXX    |       |         | 54       | Delonus Kabir              |
| 10 | Levi Gazarek       | 12/10 | START | START | START   | XXX     | START   | XXX     | START   | START   | START   | START  | START | START   | 55       | Jakari Robinso             |
| 10 | Jordan Oladokun    | 12/5  | XXX   | XXX   | XXX     | XXX     | XXX     | XXX     | XXX     | START   | START   | START  | START | START   | 56       | Walter Haire               |
| 11 | CI Lewis           | 12/7  | START | START | XXX     | START   | START   | START   | START   | XXX     | XXX     | START  | XXX   | XXX     | 57       | Alex Padgett               |
| 11 | Karl Brooks        | 12/12 | START | START | START   | START   | START   | START   | START   | START   | START   | START  | START | START   | 58       | Leiris Manzi               |
| 12 | Camden Orth        | 9/1   | XXX   | XXX   | XXX     | START   |         | XXX     | XXX     |         |         | XXX    | XXX   | XXX     | 60       | Dontrez Brow               |
| 12 | IB Brown           | 12/0  | XXX   | XXX   | XXX     | XXX     | XXX     | XXX     | XXX     | XXX     | XXX     | XXX    | XXX   | XXX     | 64       | Bronson Warn               |
| 13 | Nick Niehoff       | 0/0   |       |       |         |         |         |         |         |         |         |        |       |         | 65       | Jake Burns                 |
| 13 | Charles Rosser     | 12/0  | XXX   | XXX   | XXX     | XXX     | XXX     | XXX     | XXX     | XXX     | XXX     | XXX    | XXX   | XXX     | 72       | Cade Zimmer                |
| 14 | Jake Rogers        | 9/0   |       | XXX   |         | XXX     |         | XXX     | XXX     | XXX     | XXX     | XXX    | XXX   | XXX     | 76       | Kameren Stev               |
| 14 | Demetrius Hardamon | 12/0  | XXX   | XXX   | XXX     | XXX     | XXX     | XXX     | XXX     | XXX     | XXX     | XXX    | XXX   | XXX     | 77       | Jalen Grant                |
| 15 | Avi McGary         | 12/0  | XXX   | XXX   | XXX     | XXX     | XXX     | XXX     | XXX     | XXX     | XXX     | XXX    | XXX   | XXX     | 79       | Darius Gaddy               |
| 16 | Willie Jones       | 0/0   |       |       |         |         |         |         |         |         |         |        |       |         | 80       | Jaedyn McKins              |
| 17 | DJ Taylor          | 12/11 | XXX   | START | START   | START   | START   | START   | START   | START   | START   | START  | START | START   | 81       | Bryce Boyer                |
| 17 | Tae'Shaun Johnson  | 2/0   |       | XXX   | XXX     |         |         |         |         |         |         |        |       |         | 82       | Zach Russell               |
| 18 | Austin Osborne     | 3/0   |       |       |         |         |         |         |         |         |         | XXX    | XXX   | XXX     | 83       | Jalen Holly                |
| 18 | Jalen Burton       | 12/7  | START | START | START   | START   | START   | START   | START   | XXX     | XXX     | XXX    | XXX   | XXX     | 85<br>86 | Cavon Croom<br>Ian Drummon |
| 19 | Ta'ron Keith       | 11/6  | XXX   | START | START   | START   | XXX     | XXX     | START   | START   | START   |        | XXX   | XXX     | 87       | Princeton Hos              |
| 19 | Darius Lorfils     | 8/0   |       |       |         | XXX     |         | XXX     | XXX     | XXX     | XXX     | XXX    | XXX   | XXX     | 88       | Christian Sims             |
| 20 | Jamal Johnson      | 9/3   | START |       |         |         | START   | START   | XXX     | XXX     | XXX     | XXX    | XXX   | XXX     | 89       | Andrew Bench               |
| 20 | Jalen Huskey       | 8/0   | XXX   |       |         | XXX     |         | XXX     | XXX     | XXX     |         | XXX    | XXX   | XXX     | 90       | Davonte Miles              |
| 21 | Marcus Sheppard    | 10/0  | XXX   | XXX   | XXX     | XXX     |         | XXX     | XXX     | XXX     | XXX     |        | XXX   | XXX     | 91       | Nate Pabst                 |
| 22 | Joseph Sipp Jr.    | 12/1  | XXX   | XXX   | XXX     | START   | XXX     | XXX     | XXX     | XXX     | XXX     | XXX    | XXX   | XXX     | 93       | Mason Lawler               |
| 23 | Darren Anders      | 12/12 | START | START | START   | START   | START   | START   | START   | START   | START   | START  | START | START   | 98       | Alan Anaya                 |
| 23 | Ty Cook            | 3/0   |       | XXX   |         |         |         |         | XXX     |         |         |        | XXX   |         | 99       | Ali Saad                   |
| 24 | Diego Neri         | 12/0  | XXX   | XXX   | XXX     | XXX     | XXX     | XXX     | XXX     | XXX     | XXX     | XXX    | XXX   | XXX     | 99       | Sami Sir                   |
| 24 | Braxton Todd       | 0/0   |       |       |         |         |         |         |         |         |         |        |       |         | 23       | ; Jailii Jii               |
| 25 | Canaan Williams    | 0/0   |       |       |         |         |         |         |         |         |         |        |       |         |          |                            |
| 25 | Jaylen Jennings    | 3/0   |       |       | XXX     | XXX     |         |         |         |         |         |        | XXX   |         |          |                            |
| 26 | Davion Daniels     | 12/0  | XXX   | XXX   | XXX     | XXX     | XXX     | XXX     | XXX     | XXX     | XXX     | XXX    | XXX   | XXX     |          |                            |
| 26 | Trey Johnson       | 0/0   |       |       |         |         |         |         |         |         |         |        |       |         |          |                            |
| 27 | Nic Kilbride       | 1/0   |       | XXX   |         |         |         |         |         |         |         |        |       |         |          |                            |
| 28 | Jaison Patterson   | 12/3  | XXX   | XXX   | XXX     | XXX     | XXX     | XXX     | XXX     | XXX     | XXX     | START  | START | START   |          |                            |
| 30 | PaSean Wimberly    | 12/0  | XXX   | XXX   | XXX     | XXX     | XXX     | XXX     | XXX     | XXX     | XXX     | XXX    | XXX   | XXX     |          |                            |
| 30 | Cashius Howell     | 12/0  | XXX   | XXX   | XXX     | XXX     | XXX     | XXX     | XXX     | XXX     | XXX     | XXX    | XXX   | XXX     |          |                            |
| 32 | Patrick Day        | 12/1  | XXX   | XXX   | START   | XXX     | XXX     | XXX     | XXX     | XXX     | XXX     | XXX    | XXX   | XXX     |          |                            |
| 33 | lordan Porter      | 12/1  | XXX   | XXX   | XXX     | XXX     | XXX     | XXX     | XXX     | XXX     | XXX     | XXX    | XXX   | XXX     |          |                            |
| 34 | Adrian Wilson      | 11/0  | XXX   | XXX   | XXX     | XXX     | XXX     | XXX     |         | XXX     | XXX     | XXX    | XXX   | XXX     |          |                            |
| 35 | Owen Rozanc        | 0/0   |       |       |         |         |         |         |         |         |         |        |       |         |          |                            |
| 35 | Billie Roberts     | 12/0  | XXX   | XXX   | <br>XXX | XXX    | XXX   | <br>XXX |          |                            |
|    |                    |       |       | 1     |         |         |         |         | 1       |         |         |        |       |         |          |                            |
| 36 | Jordan Jackson     | 1/0   |       |       |         |         |         |         |         |         |         | XXX    |       |         |          |                            |
| 37 | Victor Vazquez     | 0/0   |       |       |         |         |         |         |         |         |         |        |       |         |          |                            |
| 38 | Dierre Kelly       | 12/0  | XXX   | XXX   | XXX     | XXX     | XXX     | XXX     | XXX     | XXX     | XXX     | XXX    | XXX   | XXX     |          |                            |
| 39 | Markim McKinnie    | 0/0   |       |       |         |         |         |         |         |         |         |        |       |         |          |                            |

| #     | #   | Player              | GP-GS | UCLA  | EKU   | Marsh | MSU     | UA      | UB    | Miami   | CMU     | WMU   | KentSt | UT    | Ohio  |
|-------|-----|---------------------|-------|-------|-------|-------|---------|---------|-------|---------|---------|-------|--------|-------|-------|
| 4     | 0   | Ethan Warner        | 0/0   |       |       |       |         |         |       |         |         |       |        |       |       |
| 4     | 1   | Justin Schiets      | 0/0   |       |       |       |         |         |       |         |         |       |        |       |       |
| 4     | 2   | Dominic Konopka     | 2/0   |       |       |       |         | XXX     |       |         |         |       |        | XXX   |       |
| 4     | 3   | Jack Sauder         | 12/0  | XXX   | XXX   | XXX   | XXX     | XXX     | XXX   | XXX     | XXX     | XXX   | XXX    | XXX   | XXX   |
| 4     | 4   | Harold Fannin Jr.   | 11/1  | XXX   | XXX   | XXX   | START   |         | XXX   | XXX     | XXX     | XXX   | XXX    | XXX   | XXX   |
| 4     | 5   | Rocco Hicks         | 7/0   | XXX   |       |       | XXX     | XXX     | XXX   | XXX     | XXX     | XXX   |        |       |       |
| 4     | 6   | James Miller        | 10/0  | XXX   | XXX   | XXX   | XXX     | XXX     | XXX   |         | XXX     | XXX   |        | XXX   | XXX   |
| 4     | 7   | George Carlson      | 12/0  | XXX   | XXX   | XXX   | XXX     | XXX     | XXX   | XXX     | XXX     | XXX   | XXX    | XXX   | XXX   |
| 4     | 8   | Myles Bradley       | 0/0   |       |       |       |         |         |       |         |         |       |        |       |       |
| 1 5   | 0   | Alex Wollschlaeger  | 11/10 | START | START | START | START   | START   | START | XXX     | START   | START | START  | START |       |
| 1 5   | 1   | Cedric Dunbar II    | 9/4   | XXX   | XXX   | START | START   | START   | XXX   | START   | XXX     |       | XXX    |       |       |
| 5     | 1   | Chris Williams      | 6/0   |       |       |       |         | XXX     |       |         | XXX     | XXX   | XXX    | XXX   | XXX   |
| 5     | 2   | Ieremiah Banks-Wall | 3/1   |       |       | START |         |         |       |         |         |       | XXX    | XXX   |       |
| 5     |     | Kitione Tau         | 10/0  | XXX   | XXX   | XXX   | XXX     | XXX     | XXX   | XXX     | XXX     |       |        | XXX   | XXX   |
| 5     |     | Tunde Fatukasi      | 8/4   | START | START |       |         |         | XXX   |         | XXX     | XXX   | XXX    | START | START |
| 5     | -   | Anthony Hawkins     | 12/11 | START | START | START | XXX     | START   | START | START   | START   | START | START  | START | START |
| 5     | - 1 | Delonus Kabir       | 1/0   |       | JIAKI | JIAKI | XXX     | JIAIN   | JIAKI | XXX     | JIAM    | JIAKI | JIAKI  | JIAKI | JIANI |
| 5     |     | lakari Robinson     | 9/8   |       | ***   |       | XXX     | START   | START | START   | START   | START | START  | START | START |
| 5     |     | Walter Haire        | 12/11 | START | START | START | XXX     | START   | START | START   | START   | START | START  | START | START |
| 5     |     | Alex Padgett        | 12/11 | XXX   | XXX   | XXX   | XXX     | XXX     | XXX   | XXX     | XXX     | XXX   | XXX    | XXX   | XXX   |
| 5     | - 1 | Leiris Manzi        | 0/0   |       |       |       |         |         |       |         |         |       |        |       |       |
| 6     | - 1 | Dontrez Brown       | 12/0  | XXX   | XXX   | XXX   | <br>XXX | <br>XXX | XXX   | <br>XXX | <br>XXX | XXX   | XXX    | XXX   | XXX   |
| 6     | - : | Bronson Warner      | 12/0  | START | START | START | START   | START   | START | START   | START   | START | START  | START | START |
| 11.   | - 1 |                     | 2/0   |       |       |       |         |         |       |         |         |       |        |       |       |
| 6     |     | Jake Burns          | 2/0   | START | START |       |         |         |       |         |         |       |        | XXX   | XXX   |
| I L   | - : | Cade Zimmerly       |       |       |       |       |         |         |       |         |         |       |        |       |       |
| 7     |     | Kameren Stewart     | 11/8  | XXX   | XXX   | XXX   | START   | START   | START | START   | START   | START | START  |       | START |
| 7     | - 1 | Jalen Grant         | 12/11 | START | START | START | START   | XXX     | START | START   | START   | START | START  | START | START |
| 7     |     | Darius Gaddy        | 0/0   |       |       |       |         |         |       |         |         |       |        |       |       |
| 8     |     | Jaedyn McKinstry    | 3/0   | XXX   |       |       | XXX     |         |       |         |         |       | XXX    |       |       |
| 8     |     | Bryce Boyer         | 0/0   |       |       |       |         |         |       |         |         |       |        |       |       |
| 1 1 - | 2   | Zach Russell        | 0/0   |       |       |       |         |         |       |         |         |       |        |       |       |
| 8     |     | Jalen Holly         | 0/0   |       |       |       |         |         |       |         |         |       |        |       |       |
| 8     | - 1 | Cavon Croom         | 10/5  | XXX   | XXX   | XXX   | START   | START   | START | XXX     | XXX     | START | START  |       |       |
| 8     |     | Ian Drummond        | 2/0   |       |       |       |         |         |       |         |         |       |        | XXX   | XXX   |
| 8     | 7   | Princeton Hoskins   | 0/0   |       |       |       |         |         |       |         |         |       |        |       |       |
| 8     | - 1 | Christian Sims      | 11/11 | START | START | START |         | START   | START | START   | START   | START | START  | START | START |
| 8     | 9   | Andrew Bench        | 12/0  | XXX   | XXX   | XXX   | XXX     | XXX     | XXX   | XXX     | XXX     | XXX   | XXX    | XXX   | XXX   |
| 9     |     | Davonte Miles       | 1/0   |       |       |       | XXX     |         |       |         |         |       |        |       |       |
| 9     | 1   | Nate Pabst          | 3/0   | XXX   |       |       | XXX     |         | XXX   |         |         |       |        |       |       |
| 9     | 3   | Mason Lawler        | 12/0  | XXX   | XXX   | XXX   | XXX     | XXX     | XXX   | XXX     | XXX     | XXX   | XXX    | XXX   | XXX   |
| 9     | 8   | Alan Anaya          | 0/0   |       |       |       |         |         |       |         |         |       |        |       |       |
| 9     | 9   | Ali Saad            | 7/0   | XXX   | XXX   |       | XXX     | XXX     | XXX   |         |         |       | XXX    |       | XXX   |
| 9     | 9   | Sami Sir            | 12/0  | XXX   | XXX   | XXX   | XXX     | XXX     | XXX   | XXX     | XXX     | XXX   | XXX    | XXX   | XXX   |

|      |     |        | BOWL    | ING GREE        | N DRI  | WE C    | HARTS       |          |       |
|------|-----|--------|---------|-----------------|--------|---------|-------------|----------|-------|
|      |     |        |         | VS.             | UCLA   |         |             |          |       |
|      |     |        | Drive S | Started         |        | Drive E | nded        | Consu    | med   |
| Team | Qtr | Spot   | Time    | Obtained        | Spot   | Time    | How lost    | PI - Yds | TOP   |
| BGU  | 1st | BGU25  | 12:20   | Kickoff         | BGU28  | 10:47   | Punt        | 312      | 01:33 |
| BGU  |     | BGU45  | 08:10   | Interception    | UCLA41 | 05:42   | Punt        | 7 - 14   | 02:28 |
| BGU  |     | UCLA11 | 05:42   | Punt            | UCLA06 | 04:29   | *FIELD GOAL | 4 - 5    | 01:13 |
| BGU  |     | BGU27  | 01:14   | Downs           | UCLA00 | 13:43   | *TOUCHDOWN  | 8 - 73   | 02:31 |
| BGU  | 2nd | BGU25  | 08:28   | Kickoff         | BGU20  | 07:02   | Punt        | 35       | 01:26 |
| BGU  |     | BGU25  | 04:04   | Kickoff         | BGU31  | 02:31   | Punt        | 3 - 6    | 01:33 |
| BGU  |     | BGU25  | 02:18   | Kickoff         | BGU23  | 01:52   | Punt        | 32       | 00:26 |
| BGU  |     | BGU18  | 00:32   | Punt            | BGU16  | 00:00   | End of half | 12       | 00:32 |
| BGU  | 3rd | BGU25  | 15:00   | Kickoff         | BGU25  | 13:23   | Punt        | 3 - 0    | 01:37 |
| BGU  |     | BGU25  | 11:03   | Kickoff         | BGU42  | 06:54   | Fumble      | 8 - 17   | 04:09 |
| BGU  |     | BGU20  | 03:36   | FieldGoalMissed | BGU08  | 02:39   | Punt        | 312      | 00:57 |
| BGU  | 4th | BGU25  | 14:54   | Kickoff         | UCLA38 | 11:20   | Downs       | 10 - 37  | 03:34 |
| BGU  |     | BGU26  | 08:39   | FieldGoalMissed | BGU33  | 07:05   | Punt        | 3 - 7    | 01:34 |
| BGU  |     | BGU25  | 04:21   | Kickoff         | BGU26  | 02:42   | Punt        | 3 - 1    | 01:39 |

|      |     |        | VS         | S. EASTI     | ERN KE | NTU     | CKY         |          |       |
|------|-----|--------|------------|--------------|--------|---------|-------------|----------|-------|
|      |     |        | Drive Star | ted          |        | Drive E | nded        | Consu    | med   |
| Team | Qtr | Spot   | Time       | Obtained     | Spot   | Time    | How lost    | PI - Yds | TOP   |
| BGSU | 1st | BGSU38 | 14:56      | Kickoff      | EKU26  | 10:59   | *FIELD GOAL | 9 - 36   | 03:57 |
| BGSU |     | BGSU32 | 08:54      | Punt         | EKU49  | 07:46   | Punt        | 4 - 19   | 01:08 |
| BGSU |     | BGSU40 | 05:07      | Interception | EKU00  | 01:43   | *TOUCHDOWN  | 8 - 60   | 03:24 |
| BGSU | 2nd | BGSU42 | 14:49      | Punt         | EKU14  | 11:29   | Missed FG   | 10 - 44  | 03:20 |
| BGSU |     | BGSU25 | 07:52      | Kickoff      | EKU00  | 05:39   | *TOUCHDOWN  | 6 - 75   | 02:13 |
| BGSU |     | BGSU25 | 02:12      | Kickoff      | BGSU00 | 01:41   | Fumble      | 225      | 00:31 |
| BGSU |     | BGSU25 | 01:41      | Kickoff      | BGSU28 | 00:56   | Punt        | 3 - 3    | 00:45 |
| BGSU |     | BGSU25 | 00:13      | Kickoff      | BGSU23 | 00:00   | End of half | 12       | 00:13 |
| BGSU | 3rd | BGSU21 | 14:55      | Kickoff      | BGSU38 | 12:17   | Punt        | 6 - 17   | 02:38 |
| BGSU |     | BGSU17 | 07:36      | Kickoff      | EKU00  | 05:49   | *TOUCHDOWN  | 6 - 83   | 01:47 |
| BGSU |     | BGSU23 | 00:39      | Punt         | BGSU23 | 00:19   | Punt        | 3 - 0    | 00:20 |
| BGSU | 4th | BGSU47 | 12:09      | Punt         | EKU00  | 08:55   | *TOUCHDOWN  | 7 - 53   | 03:14 |
| BGSU |     | EKU22  | 06:25      | Punt         | EKU00  | 03:39   | *TOUCHDOWN  | 7 - 22   | 02:46 |
| BGSU | OT1 | EKU25  | 00:00      | Kickoff      | EKU00  | 00:00   | *TOUCHDOWN  | 10 - 25  | 00:00 |
| BGSU | OT2 | EKU25  | 00:00      | Kickoff      | EKU00  | 00:00   | *TOUCHDOWN  | 5 - 25   | 00:00 |

|      |     |        | Drive Start | ed           |        | Drive E | nded        | Consu    | med   |
|------|-----|--------|-------------|--------------|--------|---------|-------------|----------|-------|
| Team | Qtr | Spot   | Time        | Obtained     | Spot   | Time    | How lost    | PI - Yds | TOP   |
| BGSU | 1st | BGSU35 | 13:59       | Kickoff      | BGSU39 | 13:09   | Punt        | 3 - 4    | 00:50 |
| BGSU |     | BGSU16 | 12:22       | Kickoff      | BGSU20 | 10:49   | Punt        | 3 - 4    | 01:33 |
| BGSU |     | BGSU14 | 09:36       | Punt         | BGSU07 | 07:56   | Punt        | 37       | 01:40 |
| BGSU |     | BGSU10 | 06:39       | Punt         | BGSU12 | 05:03   | Punt        | 3 - 2    | 01:36 |
| BGSU |     | BGSU04 | 04:10       | Fumble       | BGSU06 | 03:12   | Punt        | 3 - 2    | 00:58 |
| BGSU |     | BGSU19 | 01:11       | Punt         | MAR00  | 12:30   | *TOUCHDOWN  | 11 - 81  | 03:41 |
| BGSU | 2nd | BGSU25 | 09:25       | Kickoff      | MAR00  | 06:10   | *TOUCHDOWN  | 6 - 75   | 03:15 |
| BGSU |     | BGSU41 | 04:24       | Interception | MAR00  | 01:44   | *TOUCHDOWN  | 7 - 59   | 02:40 |
| BGSU |     | BGSU38 | 00:11       | Punt         | BGSU37 | 00:00   | End of half | 11       | 00:11 |
| BGSU | 3rd | BGSU25 | 15:00       | Kickoff      | BGSU34 | 12:55   | Punt        | 3 - 9    | 02:05 |
| BGSU |     | BGSU25 | 10:00       | Downs        | BGSU29 | 07:16   | Punt        | 4 - 4    | 02:44 |
| BGSU |     | BGSU20 | 04:02       | Fumble       | MAR00  | 13:08   | *TOUCHDOWN  | 14 - 80  | 05:54 |
| BGSU | 4th | BGSU07 | 09:42       | Punt         | BGSU13 | 08:00   | Punt        | 3 - 6    | 01:42 |
| BGSU |     | BGSU25 | 05:43       | Kickoff      | BGSU34 | 03:54   | Punt        | 4 - 9    | 01:49 |
| BGSU |     | BGSU01 | 01:04       | Punt         | BGSU11 | 00:00   | End of half | 4 - 10   | 01:04 |
| BGSU | OT1 | MAR25  | 00:00       | Kickoff      | MAR00  | 00:00   | *TOUCHDOWN  | 2 - 25   | 00:00 |

|      |     |       | Drive Start | ed       |       | Drive B | nded         | Consu    | med   |
|------|-----|-------|-------------|----------|-------|---------|--------------|----------|-------|
| Team | Qtr | Spot  | Time        | Obtained | Spot  | Time    | How lost     | PI - Yds | TOP   |
| BGS  | 1st | BGS25 | 13:07       | Kickoff  | BGS30 | 12:07   | Punt         | 3 - 5    | 01:00 |
| BGS  |     | BGS11 | 10:54       | Kickoff  | BGS20 | 09:01   | Punt         | 3 - 9    | 01:53 |
| BGS  |     | BGS18 | 02:53       | Kickoff  | BGS23 | 01:51   | Punt         | 3 - 5    | 01:02 |
| BGS  | 2nd | BGS03 | 14:52       | Punt     | MSU00 | 08:55   | *TOUCHDOWN   | 9 - 97   | 05:57 |
| BGS  |     | BGS25 | 06:18       | Kickoff  | BGS28 | 04:42   | Punt         | 3 - 3    | 01:36 |
| BGS  |     | BGS25 | 02:49       | Kickoff  | MSU48 | 00:05   | Interception | 7 - 27   | 02:44 |
| BGS  | 3rd | BGS25 | 15:00       | Kickoff  | BGS22 | 12:53   | Punt         | 33       | 02:07 |
| BGS  |     | BGS25 | 11:10       | Kickoff  | BGS45 | 06:21   | Punt         | 6 - 20   | 04:49 |
| BGS  |     | BGS28 | 04:35       | Punt     | MSU00 | 14:55   | *TOUCHDOWN   | 11 - 67  | 04:40 |
| BGS  | 4th | BGS25 | 11:37       | Kickoff  | BGS30 | 09:49   | Punt         | 3 - 5    | 01:48 |
| BGS  |     | BGS20 | 06:23       | Punt     | BGS40 | 02:04   | Punt         | 5 - 20   | 04:19 |
| BGS  |     | BGS19 | 00:40       | Punt     | BGS24 | 00:00   | End of half  | 1 - 5    | 00:40 |

|      |     |         | Drive Started |          |         | Drive En | ded          | Consu    | med   |
|------|-----|---------|---------------|----------|---------|----------|--------------|----------|-------|
| Team | Qtr | Spot    | Time          | Obtained | Spot    | Time     | How lost     | PI - Yds | TOP   |
| BG   | 1st | BG49    | 14:49         | Kickoff  | AKRON01 | 12:40    | Downs        | 8 - 50   | 02:09 |
| BG   |     | AKRON39 | 07:53         | Fumble   | AKRON11 | 04:41    | *FIELD GOAL  | 7 - 28   | 03:12 |
| BG   |     | BG28    | 02:59         | Kickoff  | AKRON39 | 14:53    | Punt         | 6 - 33   | 03:06 |
| BG   | 2nd | BG20    | 10:41         | Punt     | AKRON00 | 07:22    | *TOUCHDOWN   | 7 - 80   | 03:19 |
| BG   |     | BG29    | 03:53         | Kickoff  | AKRON44 | 01:21    | Punt         | 5 - 27   | 02:32 |
| BG   |     | AKRON03 | 01:21         | Punt     | AKRON00 | 01:15    | *TOUCHDOWN   | 1 - 3    | 00:06 |
| BG   | 3rd | BG20    | 12:50         | Punt     | AKRON45 | 10:05    | Interception | 6 - 35   | 02:45 |
| BG   |     | BG26    | 07:30         | Kickoff  | AKRON32 | 02:22    | Downs        | 11 - 42  | 05:08 |
| BG   |     | BG12    | 00:13         | Punt     | AKRON00 | 12:12    | *TOUCHDOWN   | 6 - 88   | 03:01 |
| BG   | 4th | BG27    | 08:03         | Kickoff  | AKRON46 | 06:16    | Punt         | 4 - 27   | 01:47 |
| BG   |     | AKRON42 | 01:33         | Downs    | AKRON35 | 00:00    | End of half  | 5 - 7    | 01:33 |

|      |     |        | Drive Starte | d        |        | Drive E | nded         | Consu    | med   |
|------|-----|--------|--------------|----------|--------|---------|--------------|----------|-------|
| Team | Qtr | Spot   | Time         | Obtained | Spot   | Time    | How lost     | PI - Yds | TOP   |
| BGSU | 1st | BGSU25 | 11:23        | Kickoff  | BGSU44 | 09:52   | Interception | 6 - 19   | 01:3  |
| BGSU |     | BGSU22 | 06:37        | Kickoff  | BGSU19 | 05:08   | Punt         | 33       | 01:29 |
| BGSU |     | BGSU13 | 04:36        | Kickoff  | BGSU18 | 03:53   | Punt         | 3 - 5    | 00:43 |
| BGSU |     | UB46   | 02:57        | Fumble   | UB16   | 00:48   | Fumble       | 6 - 30   | 02:09 |
| BGSU | 2nd | BGSU01 | 09:45        | Downs    | BGSU34 | 05:27   | Punt         | 6 - 18   | 04:18 |
| BGSU |     | UB33   | 03:54        | Punt     | UB01   | 03:43   | Fumble       | 1 - 32   | 00:1  |
| BGSU |     | BGSU25 | 02:43        | Kickoff  | BGSU18 | 01:45   | Punt         | 37       | 00:58 |
| BGSU |     | BGSU31 | 00:14        | Kickoff  | UB46   | 00:00   | End of half  | 3 - 23   | 00:14 |
| BGSU | 3rd | BGSU26 | 14:56        | Kickoff  | BGSU31 | 13:34   | Punt         | 3 - 5    | 01:22 |
| BGSU |     | BGSU19 | 11:58        | Punt     | UB03   | 08:33   | Fumble       | 9 - 78   | 03:25 |
| BGSU |     | BGSU25 | 08:33        | Kickoff  | UB00   | 05:57   | *TOUCHDOWN   | 7 - 75   | 02:36 |
| BGSU |     | BGSU19 | 02:20        | Punt     | UB24   | 13:23   | Downs        | 13 - 57  | 03:57 |
| BGSU | 4th | BGSU20 | 09:45        | Punt     | BGSU25 | 07:52   | Punt         | 4 - 12   | 01:5  |
| BGSU |     | BGSU38 | 03:10        | Punt     | UB35   | 00:59   | Downs        | 5 - 27   | 02:1  |

|      |     |        |              |          | UCLA   |         |              |          |       |
|------|-----|--------|--------------|----------|--------|---------|--------------|----------|-------|
|      |     |        | Drive Starte | d        |        | Drive E | nded         | Consu    | med   |
| Team | Qtr | Spot   | Time         | Obtained | Spot   | Time    | How lost     | PI - Yds | TOP   |
| UCLA | 1st | UCLA25 | 15:00        | Kickoff  | UCLA23 | 13:46   | Punt         | 42       | 01:14 |
| UCLA |     | UCLA25 | 13:46        | Kickoff  | BGU00  | 12:20   | *TOUCHDOWN   | 3 - 75   | 01:26 |
| UCLA |     | UCLA48 | 10:47        | Punt     | BGU32  | 08:10   | Interception | 7 - 20   | 02:37 |
| UCLA |     | UCLA25 | 04:29        | Kickoff  | BGU27  | 01:14   | Downs        | 10 - 48  | 03:15 |
| UCLA | 2nd | UCLA35 | 13:43        | Kickoff  | BGU06  | 08:28   | *FIELD GOAL  | 10 - 59  | 05:15 |
| UCLA |     | UCLA39 | 07:02        | Punt     | BGU00  | 04:04   | *TOUCHDOWN   | 8 - 61   | 02:58 |
| UCLA |     | UCLA48 | 02:31        | Punt     | BGU00  | 02:18   | *TOUCHDOWN   | 1 - 52   | 00:13 |
| UCLA |     | UCLA33 | 01:52        | Punt     | BGU46  | 00:32   | Punt         | 7 - 21   | 01:20 |
| UCLA | 3rd | UCLA42 | 13:23        | Punt     | BGU00  | 11:03   | *TOUCHDOWN   | 8 - 58   | 02:20 |
| UCLA |     | BGU36  | 06:54        | Fumble   | BGU10  | 03:36   | Missed FG    | 9 - 26   | 03:18 |
| UCLA |     | BGU47  | 02:39        | Punt     | BGU00  | 14:54   | *TOUCHDOWN   | 9 - 47   | 02:45 |
| UCLA | 4th | UCLA38 | 11:20        | Downs    | BGU26  | 08:39   | Missed FG    | 7 - 36   | 02:41 |
| UCLA |     | UCLA32 | 07:05        | Punt     | BGU00  | 04:21   | *TOUCHDOWN   | 7 - 68   | 02:44 |
| UCLA |     | UCLA39 | 02:42        | Punt     | BGU44  | 00:00   | End of half  | 5 - 17   | 02:42 |

|      |     |        | Drive S | started         |        | Drive E | nded         | Consu    | med   |
|------|-----|--------|---------|-----------------|--------|---------|--------------|----------|-------|
| Team | Qtr | Spot   | Time    | Obtained        | Spot   | Time    | How lost     | PI - Yds | TOP   |
| EKU  | 1st | EKU25  | 10:59   | Kickoff         | EKU34  | 08:54   | Punt         | 3 - 9    | 02:05 |
| EKU  |     | EKU20  | 07:46   | Punt            | EKU42  | 05:07   | Interception | 5 - 22   | 02:39 |
| EKU  |     | EKU25  | 01:43   | Kickoff         | EKU31  | 14:49   | Punt         | 3 - 6    | 01:54 |
| EKU  | 2nd | EKU20  | 11:29   | FieldGoalMissed | BGSU00 | 07:52   | *TOUCHDOWN   | 8 - 80   | 03:37 |
| EKU  |     | EKU23  | 05:32   | Kickoff         | BGSU07 | 02:12   | *FIELD GOAL  | 9 - 70   | 03:20 |
| EKU  |     | BGSU44 | 00:56   | Punt            | BGSU00 | 00:13   | *TOUCHDOWN   | 6 - 44   | 00:43 |
| EKU  | 3rd | EKU18  | 12:17   | Punt            | BGSU00 | 07:44   | *TOUCHDOWN   | 12 - 82  | 04:33 |
| EKU  |     | EKU25  | 05:49   | Kickoff         | EKU44  | 00:39   | Punt         | 8 - 19   | 05:10 |
| EKU  |     | EKU38  | 00:19   | Punt            | EKU38  | 12:09   | Punt         | 5 - 0    | 03:10 |
| EKU  | 4th | EKU25  | 08:55   | Kickoff         | EKU32  | 06:25   | Punt         | 6 - 7    | 02:30 |
| EKU  |     | EKU25  | 03:39   | Kickoff         | BGSU00 | 00:00   | *TOUCHDOWN   | 14 - 75  | 03:39 |
| EKU  | OT1 | BGSU25 | 00:00   | Kickoff         | BGSU00 | 00:00   | *TOUCHDOWN   | 3 - 25   | 00:00 |
| EKU  | OT2 | BGSU25 | 00:00   | Kickoff         | BGSU00 | 00:00   | *TOUCHDOWN   | 3 - 25   | 00:00 |

|      |     |        | Drive Starter | d .      |        | Drive E | nded         | Consu    | med  |
|------|-----|--------|---------------|----------|--------|---------|--------------|----------|------|
| Team | Qtr | Spot   | Time          | Obtained | Spot   | Time    | How lost     | PI - Yds | TO   |
| MAR  | 1st | MAR25  | 15:00         | Kickoff  | BGSU00 | 13:59   | *TOUCHDOWN   | 4 - 75   | 01:0 |
| MAR  |     | MAR21  | 13:09         | Punt     | BGSU00 | 12:28   | *TOUCHDOWN   | 2 - 79   | 00:4 |
| MAR  |     | MAR40  | 10:49         | Punt     | MAR42  | 09:36   | Punt         | 3 - 2    | 01:1 |
| MAR  |     | BGSU41 | 07:56         | Punt     | BGSU45 | 06:39   | Punt         | 34       | 01:1 |
| MAR  |     | MAR46  | 05:03         | Punt     | BGSU04 | 04:10   | Fumble       | 2 - 50   | 00:5 |
| MAR  |     | MAR40  | 03:12         | Punt     | MAR47  | 01:11   | Punt         | 3 - 7    | 02:0 |
| MAR  | 2nd | MAR31  | 12:24         | Kickoff  | BGSU00 | 09:25   | *TOUCHDOWN   | 9 - 69   | 02:  |
| MAR  |     | MAR23  | 06:04         | Kickoff  | BGSU46 | 04:24   | Interception | 5 - 31   | 01:4 |
| MAR  |     | MAR15  | 01:39         | Kickoff  | MAR18  | 00:11   | Punt         | 3 - 3    | 01:  |
| MAR  | 3rd | MAR28  | 12:55         | Punt     | BGSU25 | 10:00   | Downs        | 10 - 47  | 02:5 |
| MAR  |     | MAR26  | 07:16         | Punt     | BGSU00 | 04:02   | Fumble       | 9 - 74   | 03:  |
| MAR  | 4th | MAR27  | 13:00         | Kickoff  | MAR42  | 09:42   | Punt         | 6 - 15   | 03:  |
| MAR  |     | MAR47  | 08:00         | Punt     | BGSU00 | 05:43   | *TOUCHDOWN   | 6 - 53   | 02:  |
| MAR  |     | MAR26  | 03:54         | Punt     | BGSU47 | 01:04   | Punt         | 7 - 27   | 02:5 |
| MAR  | OT1 | BGSU25 | 00:00         | Kickoff  | BGSU21 | 00:00   | *FIELD GOAL  | 4 - 4    | 00:0 |

|      |     |       | Drive Star | rted         | 1     | Drive E | inded       | Consu    | med   |
|------|-----|-------|------------|--------------|-------|---------|-------------|----------|-------|
| Team | Qtr | Spot  | Time       | Obtained     | Spot  | Time    | How lost    | PI - Yds | TOP   |
| MSU  | 1st | MSU28 | 15:00      | Kickoff      | BGS00 | 13:07   | *TOUCHDOWN  | 6 - 72   | 01:53 |
| MSU  |     | MSU44 | 12:07      | Punt         | BGS00 | 11:01   | *TOUCHDOWN  | 3 - 56   | 01:06 |
| MSU  |     | MSU28 | 09:01      | Punt         | BGS35 | 02:59   | *FIELD GOAL | 12 - 37  | 06:02 |
| MSU  |     | MSU43 | 01:51      | Punt         | BGS45 | 14:52   | Punt        | 5 - 12   | 01:59 |
| MSU  | 2nd | MSU46 | 08:48      | Kickoff      | BGS00 | 06:18   | *TOUCHDOWN  | 5 - 54   | 02:30 |
| MSU  |     | MSU45 | 04:42      | Punt         | BGS00 | 02:49   | *TOUCHDOWN  | 5 - 55   | 01:53 |
| MSU  |     | BGS50 | 00:05      | Interception | BGS50 | 00:00   | End of half | 1 - 0    | 00:05 |
| MSU  | 3rd | MSU35 | 12:53      | Punt         | BGS00 | 11:10   | *TOUCHDOWN  | 5 - 65   | 01:43 |
| MSU  |     | MSU13 | 06:21      | Punt         | MSU37 | 04:35   | Punt        | 5 - 24   | 01:46 |
| MSU  | 4th | MSU28 | 14:47      | Kickoff      | BGS00 | 11:37   | *TOUCHDOWN  | 8 - 72   | 03:10 |
| MSU  |     | MSU33 | 09:49      | Punt         | BGS47 | 06:23   | Punt        | 8 - 20   | 03:26 |
| MSU  |     | MSU26 | 02:04      | Punt         | MSU34 | 00:40   | Punt        | 3 - 8    | 01:24 |

| AKRON |     |         |              |              |         |          |              |          |       |  |  |
|-------|-----|---------|--------------|--------------|---------|----------|--------------|----------|-------|--|--|
|       | ĺ   |         | Drive Starte | ed           |         | Drive En | ded          | Consu    | med   |  |  |
| Team  | Qtr | Spot    | Time         | Obtained     | Spot    | Time     | How lost     | PI - Yds | TOP   |  |  |
| AKRON | 1st | AKRON01 | 12:40        | Downs        | AKRON39 | 07:53    | Fumble       | 11 - 38  | 04:47 |  |  |
| AKRON |     | AKRON13 | 04:41        | Kickoff      | AKRON18 | 03:29    | Interception | 3 - 5    | 01:12 |  |  |
| AKRON |     | BG02    | 03:13        | Kickoff      | BG00    | 03:08    | *TOUCHDOWN   | 1 - 3    | 00:05 |  |  |
| AKRON | 2nd | AKRON08 | 14:53        | Punt         | BG44    | 10:41    | Punt         | 8 - 48   | 04:12 |  |  |
| AKRON |     | AKRON25 | 07:22        | Kickoff      | BG00    | 03:58    | *TOUCHDOWN   | 9 - 75   | 03:24 |  |  |
| AKRON |     | AKRON26 | 01:09        | Kickoff      | BG43    | 00:00    | Downs        | 9 - 31   | 01:09 |  |  |
| AKRON | 3rd | AKRON44 | 14:52        | Kickoff      | BG48    | 12:50    | Punt         | 6 - 8    | 02:02 |  |  |
| AKRON |     | AKRON33 | 10:05        | Interception | BG00    | 07:37    | *TOUCHDOWN   | 6 - 67   | 02:28 |  |  |
| AKRON |     | AKRON32 | 02:22        | Downs        | AKRON40 | 00:13    | Punt         | 3 - 8    | 02:09 |  |  |
| AKRON | 4th | AKRON25 | 12:12        | Kickoff      | BG00    | 08:11    | *TOUCHDOWN   | 9 - 75   | 04:01 |  |  |
| AKRON |     | AKRON02 | 06:16        | Punt         | AKRON42 | 01:33    | Downs        | 11 - 40  | 04:43 |  |  |

|      |     |        | Drive Start | ed           | 1      | Drive E | nded        | Consu    | med   |
|------|-----|--------|-------------|--------------|--------|---------|-------------|----------|-------|
| Team | Qtr | Spot   | Time        | Obtained     | Spot   | Time    | How lost    | PI - Yds | TOP   |
| UB   | 1st | UB25   | 14:59       | Kickoff      | BGSU00 | 11:23   | *TOUCHDOWN  | 8 - 75   | 03:36 |
| UB   |     | BGSU40 | 09:52       | Interception | BGSU08 | 06:43   | *FIELD GOAL | 7 - 32   | 03:09 |
| UB   |     | BGSU48 | 05:08       | Punt         | BGSU00 | 04:42   | *TOUCHDOWN  | 2 - 48   | 00:26 |
| JB   |     | BGSU47 | 03:53       | Punt         | BGSU49 | 02:57   | Fumble      | 32       | 00:56 |
| JB   |     | UB15   | 00:48       | Fumble       | BGSU01 | 09:45   | Downs       | 15 - 84  | 06:03 |
| JB   | 2nd | UB34   | 05:27       | Punt         | UB29   | 03:54   | Punt        | 35       | 01:33 |
| JB   |     | UB01   | 03:43       | Fumble       | BGSU00 | 02:43   | *TOUCHDOWN  | 3 - 99   | 01:00 |
| UB   |     | UB46   | 01:45       | Punt         | BGSU00 | 00:14   | *TOUCHDOWN  | 9 - 54   | 01:31 |
| UB   | 3rd | UB40   | 13:34       | Punt         | UB33   | 11:58   | Punt        | 47       | 01:36 |
| UB   |     | UB30   | 05:57       | Kickoff      | UB47   | 02:20   | Punt        | 6 - 17   | 03:37 |
| JB   | 4th | UB24   | 13:23       | Downs        | BGSU44 | 09:45   | Punt        | 5 - 32   | 03:38 |
| JB   |     | UB07   | 07:52       | Punt         | UB25   | 03:10   | Punt        | 6 - 18   | 04:42 |
| JB   |     | UB35   | 00:59       | Downs        | UB32   | 00:00   | End of half | 23       | 00:59 |

#### **2022 BOWLING GREEN FOOTBALL**

## **BOWLING GREEN DRIVE CHARTS**

#### VS. MIAMI (OH)

|      |     |         |              | ٧٥.      | IAIIVIAII | (011)   |              |          |       |
|------|-----|---------|--------------|----------|-----------|---------|--------------|----------|-------|
|      | 1   |         | Drive Starte | d        | 1         | Drive E | nded         | Consu    | med   |
| Team | Qtr | Spot    | Time         | Obtained | Spot      | Time    | How lost     | PI - Yds | TOP   |
| BGSU | 1st | BGSU24  | 10:46        | Kickoff  | BGSU32    | 07:17   | Punt         | 8 - 8    | 03:29 |
| BGSU |     | BGSU20  | 04:50        | Punt     | MIAMI13   | 14:26   | Interception | 13 - 67  | 05:24 |
| BGSU | 2nd | BGSU39  | 12:09        | Punt     | MIAMI00   | 07:13   | *TOUCHDOWN   | 10 - 61  | 04:56 |
| BGSU |     | BGSU09  | 02:38        | Punt     | BGSU01    | 01:27   | Punt         | 38       | 01:11 |
| BGSU |     | BGSU25  | 00:31        | Kickoff  | BGSU24    | 00:00   | End of half  | 11       | 00:31 |
| BGSU | 3rd | BGSU14  | 13:14        | Kickoff  | BGSU43    | 09:46   | Punt         | 7 - 29   | 03:28 |
| BGSU |     | MIAMI48 | 08:20        | Punt     | MIAMI04   | 04:44   | *FIELD GOAL  | 9 - 44   | 03:36 |
| BGSU |     | MIAMI34 | 01:11        | Fumble   | MIAMI13   | 14:51   | Missed FG    | 6 - 21   | 01:20 |
| BGSU | 4th | BGSU45  | 13:52        | Punt     | MIAMI00   | 11:31   | *TOUCHDOWN   | 6 - 55   | 02:21 |
| BGSU |     | BGSU10  | 07:10        | Punt     | BGSU34    | 03:23   | Punt         | 6 - 24   | 03:47 |
| BGSU |     | MIAMI34 | 02:38        | Downs    | MIAMI19   | 00:00   | End of half  | 6 - 15   | 02:38 |

#### **VS. CENTRAL MICHIGAN**

|      | 1   | Drive Started |       |              |       | Drive E | Consumed    |          |       |
|------|-----|---------------|-------|--------------|-------|---------|-------------|----------|-------|
| Team | Qtr | Spot          | Time  | Obtained     | Spot  | Time    | How lost    | PI - Yds | TOP   |
| BGS  | 1st | BGS25         | 15:00 | Kickoff      | CMU00 | 10:48   | *TOUCHDOWN  | 8 - 75   | 04:12 |
| BGS  |     | BGS20         | 09:20 | Punt         | BGS14 | 07:20   | Punt        | 36       | 02:00 |
| BGS  |     | BGS20         | 04:09 | Kickoff      | BGS49 | 01:12   | Punt        | 4 - 29   | 02:57 |
| BGS  | 2nd | CMU40         | 14:05 | Punt         | CMU20 | 10:27   | *FIELD GOAL | 7 - 20   | 03:38 |
| BGS  |     | BGS09         | 08:41 | Punt         | CMU48 | 04:06   | Punt        | 9 - 43   | 04:35 |
| BGS  |     | CMU50         | 02:44 | Punt         | CMU00 | 00:22   | *TOUCHDOWN  | 6 - 50   | 02:22 |
| BGS  | 3rd | BGS30         | 13:46 | Kickoff      | BGS48 | 09:59   | Punt        | 7 - 18   | 03:47 |
| BGS  |     | BGS23         | 04:48 | Fumble       | BGS31 | 00:15   | Punt        | 6 - 8    | 04:33 |
| BGS  |     | CMU28         | 00:15 | Punt         | CMU02 | 12:53   | *FIELD GOAL | 6 - 26   | 02:22 |
| BGS  | 4th | BGS45         | 06:09 | Kickoff      | CMU41 | 05:04   | Punt        | 4 - 14   | 01:05 |
| BGS  |     | CMU36         | 02:40 | Interception | CMU00 | 00:49   | *TOUCHDOWN  | 4 - 36   | 01:51 |

#### **VS. WESTERN MICHIGAN**

|      |     | Drive Started |       |              | 1      | Drive E | nded        | Consumed |       |
|------|-----|---------------|-------|--------------|--------|---------|-------------|----------|-------|
| Team | Qtr | Spot          | Time  | Obtained     | Spot   | Time    | How lost    | PI - Yds | TOP   |
| BGSU | 1st | BGSU20        | 12:59 | Punt         | BGSU49 | 09:33   | Punt        | 6 - 29   | 03:26 |
| BGSU |     | BGSU30        | 07:43 | Punt         | WMU41  | 04:26   | Punt        | 6 - 29   | 03:17 |
| BGSU |     | WMU38         | 02:17 | Punt         | WMU25  | 01:02   | Fumble      | 3 - 13   | 01:15 |
| BGSU |     | WMU25         | 00:45 | Interception | WMU06  | 12:54   | *FIELD GOAL | 7 - 19   | 02:51 |
| BGSU | 2nd | BGSU48        | 11:34 | Downs        | WMU42  | 08:28   | Fumble      | 6 - 10   | 03:06 |
| BGSU |     | BGSU20        | 05:43 | Punt         | WMU10  | 01:45   | *FIELD GOAL | 10 - 70  | 03:58 |
| BGSU | 3rd | WMU17         | 14:46 | Kickoff      | WMU00  | 13:39   | *TOUCHDOWN  | 3 - 17   | 01:07 |
| BGSU |     | BGSU20        | 08:52 | Fumble       | BGSU20 | 07:19   | Punt        | 3 - 0    | 01:33 |
| BGSU |     | BGSU26        | 03:02 | Kickoff      | WMU00  | 14:18   | Fumble      | 10 - 74  | 03:44 |
| BGSU | 4th | BGSU32        | 13:21 | Punt         | BGSU40 | 10:40   | Punt        | 5 - 8    | 02:41 |
| BGSU |     | BGSU32        | 05:21 | Kickoff      | BGSU38 | 04:01   | Punt        | 3 - 6    | 01:20 |
| BGSU |     | BGSU22        | 01:22 | Downs        | BGSU33 | 00:00   | End of half | 3 - 11   | 01:22 |

#### **VS. KENT STATE**

|      |     | Drive Started |       |                 |        | Drive E | Consumed     |          |       |
|------|-----|---------------|-------|-----------------|--------|---------|--------------|----------|-------|
| Team | Qtr | Spot          | Time  | Obtained        | Spot   | Time    | How lost     | PI - Yds | TOP   |
| BGSU | 1st | BGSU20        | 13:49 | FieldGoalMissed | KSU48  | 11:11   | Downs        | 6 - 32   | 02:38 |
| BGSU |     | BGSU12        | 08:39 | Downs           | BGSU13 | 06:44   | Punt         | 3 - 1    | 01:55 |
| BGSU |     | BGSU25        | 05:51 | Interception    | KSU50  | 02:24   | Downs        | 8 - 25   | 03:27 |
| BGSU | 2nd | BGSU23        | 14:56 | Kickoff         | KSU24  | 09:45   | Downs        | 13 - 53  | 05:11 |
| BGSU |     | BGSU25        | 04:43 | Kickoff         | BGSU44 | 03:05   | Punt         | 4 - 19   | 01:38 |
| BGSU |     | BGSU25        | 02:02 | Kickoff         | KSU34  | 00:00   | Missed FG    | 9 - 41   | 02:02 |
| BGSU | 3rd | BGSU32        | 12:59 | Downs           | BGSU50 | 10:38   | Downs        | 7 - 18   | 02:21 |
| BGSU |     | BGSU32        | 08:39 | Kickoff         | KSU00  | 04:29   | *TOUCHDOWN   | 9 - 68   | 04:10 |
| BGSU |     | BGSU26        | 02:44 | Downs           | KSU47  | 14:24   | Interception | 7 - 27   | 03:20 |
| BGSU | 4th | BGSU41        | 13:12 | Kickoff         | BGSU38 | 11:14   | Downs        | 43       | 01:58 |
| BGSU |     | BGSU26        | 06:35 | Kickoff         | BGSU27 | 05:16   | Interception | 3 - 1    | 01:19 |
| BGSU |     | BGSU25        | 05:16 | Kickoff         | KSU46  | 01:23   | Downs        | 8 - 29   | 03:53 |

#### **VS. TOLEDO**

|      |     |          | Drive Sta | rted            | 1        | Drive En | ded          | Consumed |       |  |
|------|-----|----------|-----------|-----------------|----------|----------|--------------|----------|-------|--|
| Team | Qtr | Spot     | Time      | Obtained        | Spot     | Time     | How lost     | PI - Yds | TOP   |  |
| BGSU | 1st | BGSU45   | 13:47     | Punt            | TOLEDO45 | 10:55    | Punt         | 6 - 10   | 02:52 |  |
| BGSU |     | TOLEDO38 | 09:10     | Punt            | TOLEDO00 | 07:41    | *TOUCHDOWN   | 4 - 38   | 01:29 |  |
| BGSU |     | BGSU32   | 05:53     | Punt            | TOLEDO00 | 02:50    | *TOUCHDOWN   | 6 - 68   | 03:03 |  |
| BGSU |     | BGSU24   | 01:35     | Punt            | BGSU39   | 13:19    | Punt         | 5 - 15   | 03:16 |  |
| BGSU | 2nd | BGSU20   | 09:05     | FieldGoalMissed | BGSU24   | 08:12    | Interception | 2 - 4    | 00:53 |  |
| BGSU |     | BGSU15   | 06:16     | Kickoff         | BGSU18   | 04:51    | Punt         | 3 - 3    | 01:25 |  |
| BGSU |     | BGSU14   | 01:13     | Kickoff         | BGSU12   | 00:05    | Punt         | 32       | 01:08 |  |
| BGSU | 3rd | BGSU20   | 14:56     | Kickoff         | TOLEDO21 | 13:37    | *FIELD GOAL  | 6 - 59   | 01:19 |  |
| BGSU |     | BGSU02   | 11:39     | Fumble          | BGSU09   | 10:55    | Punt         | 3 - 7    | 00:44 |  |
| BGSU |     | BGSU21   | 09:25     | Interception    | TOLEDO17 | 05:31    | *FIELD GOAL  | 9 - 62   | 03:54 |  |
| BGSU |     | BGSU32   | 03:31     | Punt            | BGSU35   | 00:04    | Punt         | 5-3      | 03:27 |  |
| BGSU | 4th | BGSU34   | 10:18     | Kickoff         | TOLEDO00 | 09:20    | *TOUCHDOWN   | 3 - 66   | 00:58 |  |
| BGSU |     | BGSU24   | 04:55     | Kickoff         | BGSU45   | 02:36    | Punt         | 3 - 21   | 02:19 |  |
| BGSU |     | BGSU28   | 00:47     | Kickoff         | TOLEDO00 | 00:09    | *TOUCHDOWN   | 6 - 72   | 00:38 |  |

#### VS. OHIO

|      |     |        | Drive Starte | d        |        | Drive E | nded         | Consu    | med   |
|------|-----|--------|--------------|----------|--------|---------|--------------|----------|-------|
| Team | Qtr | Spot   | Time         | Obtained | Spot   | Time    | How lost     | PI - Yds | TOP   |
| BGSU | 1st | BGSU22 | 14:55        | Kickoff  | BGSU23 | 12:50   | Punt         | 3 - 1    | 02:05 |
| BGSU |     | BGSU13 | 11:20        | Punt     | BGSU07 | 09:05   | Punt         | 36       | 02:15 |
| BGSU |     | BGSU11 | 06:34        | Punt     | OHIO00 | 02:21   | *TOUCHDOWN   | 9 - 89   | 04:13 |
| BGSU | 2nd | BGSU25 | 11:40        | Kickoff  | OHIO29 | 09:59   | Interception | 5 - 46   | 01:41 |
| BGSU |     | BGSU26 | 08:19        | Kickoff  | BGSU16 | 06:49   | Punt         | 310      | 01:30 |
| BGSU |     | BGSU25 | 03:42        | Kickoff  | OHIO37 | 02:40   | Interception | 5 - 38   | 01:02 |
| BGSU |     | BGSU22 | 00:46        | Punt     | BGSU22 | 00:39   | Interception | 1 - 0    | 00:07 |
| BGSU |     | BGSU36 | 00:21        | Kickoff  | OHIO47 | 00:00   | End of half  | 3 - 17   | 00:21 |
| BGSU | 3rd | BGSU23 | 12:18        | Punt     | BGSU47 | 10:06   | Punt         | 5 - 24   | 02:12 |
| BGSU |     | BGSU22 | 02:21        | Kickoff  | BGSU33 | 00:07   | Fumble       | 6 - 11   | 02:14 |
| BGSU | 4th | BGSU29 | 11:37        | Kickoff  | BGSU36 | 10:07   | Punt         | 3 - 7    | 01:30 |
| BGSU |     | BGSU35 | 06:29        | Punt     | OHIO00 | 02:24   | *TOUCHDOWN   | 7 - 65   | 04:05 |

### **DRIVE CHARTS**

#### OPPONENT DRIVE CHARTS

| MIAMI ( |  |
|---------|--|
|         |  |

|       |     |         |         |                 | (,      |         |             |          |       |
|-------|-----|---------|---------|-----------------|---------|---------|-------------|----------|-------|
|       |     |         | Drive S | tarted          | 1       | Drive E | Consumed    |          |       |
| Team  | Qtr | Spot    | Time    | Obtained        | Spot    | Time    | How lost    | PI - Yds | TOP   |
| MIAMI | 1st | MIAMI22 | 14:55   | Kickoff         | BGSU24  | 10:53   | *FIELD GOAL | 9 - 54   | 04:02 |
| MIAMI |     | MIAMI40 | 07:17   | Punt            | MIAMI43 | 04:50   | Punt        | 3 - 3    | 02:27 |
| MIAMI | 2nd | MIAMI20 | 14:26   | Interception    | MIAMI28 | 12:09   | Punt        | 3 - 8    | 02:17 |
| MIAMI |     | MIAMI35 | 07:13   | Kickoff         | BGSU41  | 02:38   | Punt        | 7 - 24   | 04:35 |
| MIAMI |     | BGSU43  | 01:27   | Punt            | BGSU00  | 00:31   | *TOUCHDOWN  | 4 - 43   | 00:56 |
| MIAMI | 3rd | BGSU28  | 14:52   | Kickoff         | BGSU21  | 13:21   | *FIELD GOAL | 4 - 7    | 01:31 |
| MIAMI |     | MIAMI10 | 09:46   | Punt            | MIAMI10 | 08:20   | Punt        | 3 - 0    | 01:26 |
| MIAMI |     | MIAMI12 | 04:37   | Kickoff         | MIAMI34 | 01:11   | Fumble      | 7 - 22   | 03:26 |
| MIAMI | 4th | MIAMI20 | 14:51   | FieldGoalMissed | MIAMI21 | 13:52   | Punt        | 3 - 1    | 00:59 |
| MIAMI |     | MIAMI25 | 11:31   | Kickoff         | BGSU42  | 07:10   | Punt        | 6 - 33   | 04:21 |
| MIAMI |     | MIAMI25 | 03:23   | Punt            | MIAMI34 | 02:38   | Downs       | 4 - 9    | 00:45 |

#### **CENTRAL MICHIGAN**

|      | Drive Sta |       | Drive Start | ed       |       | Drive E | Ended        | Consumed |       |
|------|-----------|-------|-------------|----------|-------|---------|--------------|----------|-------|
| Team | Qtr       | Spot  | Time        | Obtained | Spot  | Time    | How lost     | PI - Yds | TOP   |
| CMU  | 1st       | CMU41 | 10:34       | Kickoff  | CMU40 | 09:20   | Punt         | 31       | 01:14 |
| CMU  |           | CMU45 | 07:20       | Punt     | BGS34 | 04:15   | *FIELD GOAL  | 7 - 21   | 03:05 |
| CMU  |           | CMU07 | 01:12       | Punt     | CMU13 | 14:05   | Punt         | 3 - 6    | 02:07 |
| CMU  | 2nd       | CMU25 | 10:27       | Kickoff  | BGS47 | 08:41   | Punt         | 4 - 28   | 01:46 |
| CMU  |           | CMU08 | 04:06       | Punt     | CMU17 | 02:44   | Punt         | 3 - 9    | 01:22 |
| CMU  |           | CMU25 | 00:22       | Kickoff  | CMU11 | 00:00   | End of half  | 114      | 00:22 |
| CMU  | 3rd       | BGS35 | 14:53       | Kickoff  | BGS00 | 13:46   | *TOUCHDOWN   | 3 - 35   | 01:07 |
| CMU  |           | CMU20 | 09:59       | Punt     | BGS16 | 04:48   | Fumble       | 9 - 64   | 05:11 |
| CMU  | 4th       | CMU25 | 12:53       | Kickoff  | CMU45 | 09:49   | Fumble       | 6 - 20   | 03:04 |
| CMU  |           | CMU25 | 09:49       | Kickoff  | BGS00 | 06:13   | *TOUCHDOWN   | 10 - 75  | 03:36 |
| CMU  |           | CMU04 | 05:04       | Punt     | BGS38 | 02:40   | Interception | 6 - 58   | 02:24 |
| CMU  |           | CMU29 | 00:45       | Kickoff  | BGS40 | 00:00   | End of half  | 5 - 31   | 00:45 |

#### **WESTERN MICHIGAN**

|      |     |       | Drive Started |          |        | Drive E | Consu        | med      |       |
|------|-----|-------|---------------|----------|--------|---------|--------------|----------|-------|
| Team | Qtr | Spot  | Time          | Obtained | Spot   | Time    | How lost     | PI - Yds | TOP   |
| WMU  | 1st | WMU20 | 14:55         | Kickoff  | WMU36  | 12:59   | Punt         | 4 - 16   | 01:56 |
| WMU  |     | WMU20 | 09:33         | Punt     | WMU29  | 07:43   | Punt         | 3 - 9    | 01:50 |
| WMU  |     | WMU03 | 04:26         | Punt     | WMU11  | 02:17   | Punt         | 3 - 8    | 02:09 |
| WMU  |     | WMU25 | 01:02         | Fumble   | WMU25  | 00:45   | Interception | 1 - 0    | 00:17 |
| WMU  | 2nd | WMU43 | 12:47         | Kickoff  | BGSU48 | 11:34   | Downs        | 4 - 9    | 01:13 |
| WMU  |     | WMU42 | 08:28         | Fumble   | WMU49  | 05:43   | Punt         | 4 - 7    | 02:45 |
| WMU  |     | WMU29 | 01:39         | Kickoff  | BGSU49 | 00:00   | End of half  | 6 - 22   | 01:39 |
| WMU  | 3rd | WMU28 | 13:32         | Kickoff  | BGSU20 | 08:52   | Fumble       | 9 - 52   | 04:40 |
| WMU  |     | WMU35 | 07:19         | Punt     | BGSU00 | 03:11   | *TOUCHDOWN   | 9 - 65   | 04:08 |
| WMU  | 4th | WMU20 | 14:18         | Fumble   | WMU26  | 13:21   | Punt         | 3 - 6    | 00:57 |
| WMU  |     | WMU25 | 10:40         | Punt     | BGSU14 | 05:28   | *FIELD GOAL  | 10 - 61  | 05:12 |
| WMU  |     | WMU10 | 04:01         | Punt     | BGSU22 | 01:22   | Downs        | 8 - 68   | 02:39 |

#### **KENT STATE**

|      |     |        | Drive Start | ed           | 1      | Drive E | Consu        | Consumed |       |
|------|-----|--------|-------------|--------------|--------|---------|--------------|----------|-------|
| Team | Qtr | Spot   | Time        | Obtained     | Spot   | Time    | How lost     | PI - Yds | TOP   |
| KSU  | 1st | BGSU24 | 14:57       | Kickoff      | BGSU20 | 13:49   | Missed FG    | 4 - 4    | 01:08 |
| KSU  |     | KSU48  | 11:11       | Downs        | BGSU12 | 08:39   | Downs        | 8 - 40   | 02:32 |
| KSU  |     | KSU50  | 06:44       | Punt         | BGSU24 | 05:51   | Interception | 4 - 26   | 00:53 |
| KSU  |     | KSU50  | 02:24       | Downs        | BGSU00 | 14:56   | *TOUCHDOWN   | 8 - 50   | 02:28 |
| KSU  | 2nd | KSU24  | 09:45       | Downs        | BGSU00 | 04:43   | *TOUCHDOWN   | 12 - 76  | 05:02 |
| KSU  |     | KSU49  | 03:05       | Punt         | BGSU00 | 02:02   | *TOUCHDOWN   | 3 - 51   | 01:03 |
| KSU  | 3rd | KSU43  | 14:53       | Kickoff      | BGSU32 | 12:59   | Downs        | 7 - 25   | 01:54 |
| KSU  |     | BGSU50 | 10:38       | Downs        | BGSU09 | 08:41   | *FIELD GOAL  | 8 - 41   | 01:57 |
| KSU  |     | KSU30  | 04:22       | Kickoff      | BGSU26 | 02:44   | Downs        | 7 - 44   | 01:38 |
| KSU  | 4th | KSU50  | 14:24       | Interception | BGSU00 | 13:17   | *TOUCHDOWN   | 3 - 50   | 01:07 |
| KSU  |     | BGSU38 | 11:14       | Downs        | BGSU10 | 06:35   | *FIELD GOAL  | 8 - 28   | 04:39 |
| KSU  |     | KSU46  | 01:23       | Downs        | BGSU44 | 00:00   | End of half  | 2 - 10   | 01:23 |

#### **TOLEDO**

|        |     |          |              |              | LLDO     |          |              |          |       |
|--------|-----|----------|--------------|--------------|----------|----------|--------------|----------|-------|
|        |     |          | Drive Starte | d            |          | Drive En | ded          | Consumed |       |
| Team   | Qtr | Spot     | Time         | Obtained     | Spot     | Time     | How lost     | PI - Yds | TOP   |
| TOLEDO | 1st | TOLEDO15 | 14:54        | Kickoff      | TOLEDO19 | 13:47    | Punt         | 3 - 4    | 01:07 |
| TOLEDO |     | TOLEDO14 | 10:55        | Punt         | TOLEDO11 | 09:10    | Punt         | 33       | 01:45 |
| TOLEDO |     | TOLEDO25 | 07:41        | Kickoff      | TOLEDO31 | 05:53    | Punt         | 3-6      | 01:48 |
| TOLEDO |     | TOLEDO15 | 02:40        | Kickoff      | TOLEDO40 | 01:35    | Punt         | 4 - 25   | 01:05 |
| TOLEDO | 2nd | TOLEDO30 | 13:19        | Punt         | TOLEDO22 | 12:00    | Punt         | 38       | 01:19 |
| TOLEDO |     | TOLEDO25 | 12:00        | Kickoff      | BGSU18   | 09:05    | Missed FG    | 7 - 57   | 02:55 |
| TOLEDO |     | BGSU15   | 08:12        | Interception | BGSU00   | 06:20    | *TOUCHDOWN   | 6 - 15   | 01:52 |
| TOLEDO |     | TOLEDO36 | 04:51        | Punt         | BGSU00   | 01:26    | *TOUCHDOWN   | 10 - 64  | 03:25 |
| TOLEDO |     | BGSU39   | 00:05        | Punt         | BGSU39   | 00:00    | Interception | 2 - 0    | 00:05 |
| TOLEDO | 3rd | TOLEDO25 | 13:37        | Kickoff      | BGSU02   | 11:39    | Fumble       | 6 - 73   | 01:58 |
| TOLEDO |     | BGSU40   | 10:55        | Punt         | BGSU30   | 09:25    | Interception | 4 - 10   | 01:30 |
| TOLEDO |     | TOLEDO37 | 05:31        | Kickoff      | TOLEDO27 | 03:31    | Punt         | 310      | 02:00 |
| TOLEDO |     | TOLEDO31 | 00:04        | Punt         | BGSU00   | 10:23    | *TOUCHDOWN   | 12 - 69  | 04:41 |
| TOLEDO | 4th | TOLEDO23 | 09:15        | Kickoff      | BGSU00   | 05:09    | *TOUCHDOWN   | 11 - 77  | 04:06 |
| TOLEDO |     | TOLEDO15 | 02:36        | Punt         | BGSU00   | 00:51    | *TOUCHDOWN   | 8 - 85   | 01:45 |
| TOLEDO |     | TOLEDO01 | 00:05        | Kickoff      | TOLEDO19 | 00:00    | End of half  | 1 - 18   | 00:05 |

#### ОНЮ

|      |     |        | Drive Start | ted          | 1      | Drive E | nded        | Consu    | ned   |
|------|-----|--------|-------------|--------------|--------|---------|-------------|----------|-------|
| Team | Qtr | Spot   | Time        | Obtained     | Spot   | Time    | How lost    | PI - Yds | TOP   |
| OHIO | 1st | BGSU42 | 12:50       | Punt         | BGSU42 | 11:20   | Punt        | 3 - 0    | 01:30 |
| OHO  |     | BGSU42 | 09:05       | Punt         | BGSU39 | 06:34   | Punt        | 3 - 3    | 02:31 |
| OHIO |     | OHIO23 | 02:15       | Kickoff      | BGSU00 | 11:40   | *TOUCHDOWN  | 12 - 77  | 05:35 |
| OHIO | 2nd | OHIO21 | 09:59       | Interception | BGSU00 | 08:25   | *TOUCHDOWN  | 5 - 79   | 01:34 |
| OHIO |     | OHIO49 | 06:49       | Punt         | BGSU00 | 03:42   | *TOUCHDOWN  | 8 - 51   | 03:07 |
| OHO  |     | OHIO23 | 02:40       | Interception | OHIO40 | 00:46   | Punt        | 6 - 17   | 01:54 |
| OHO  |     | BGSU14 | 00:39       | Interception | BGSU00 | 00:24   | *TOUCHDOWN  | 3 - 14   | 00:15 |
| OHIO | 3rd | OHIO23 | 14:54       | Kickoff      | OHIO40 | 12:18   | Punt        | 5 - 17   | 02:36 |
| OHIO |     | OHIO14 | 10:06       | Punt         | BGSU15 | 02:27   | *FIELD GOAL | 15 - 71  | 07:39 |
| OHIO |     | BGSU33 | 00:07       | Fumble       | BGSU00 | 11:43   | *TOUCHDOWN  | 7 - 33   | 03:24 |
| OHIO | 4th | OHIO17 | 10:07       | Punt         | OHIO37 | 06:29   | Punt        | 5 - 20   | 03:38 |
| OHIO |     | OHIO41 | 02:17       | Kickoff      | OHIO33 | 00:00   | Downs       | 48       | 02:17 |

## GAME 1 • UCLA 45, Bowling Green 17 Sept. 3 • Pasadena, Calif.

#### **Game Notes**

- BGSU was playing at the Rose Bowl for the second time. The Falcons picked up a 42-27 win over Cal State Los Angeles on Nov. 26, 1967.
- •The Falcons recorded the first blocked punt for aTD since 2014, when Herve Coby returned one for 29 yards against VMI. BGSU blocked two
- A host of Falcons made their collegiate debuts. That list included Joseph Sipp Jr., Jack Sauder, Harold Fannin Jr., George Carlson, Tunde Fatukasi, Jalen Huskev and Sami Sir.
- PaSean Wimberly recorded his first career blocked punt against the Bruins.
- Charles Rosser returned that blocked kick 11 yards for a touchdown, for the first points of his career.
- DJ Taylor had his first career interception midway through the first
- Harold Fannin Jr. made a 16-yard catch on his first collegiate play, late in the opening quarter.
- Cashius Howell had the first sack of his career as he combined with Walter Haire on a third-quarter sack.
- Odieu Hiliare extended his streak to 23 consecutive games with a reception when he caught a fourth-down pass from Matt McDonald early in the fourth quarter. It was the transfer's first catch as a Falcon. His 22-game streak entering the game was tied for the 14th-longest streak in the nation and the third-longest in the MAC.
- Joe Sipp Jr. and Davion Daniels tied for the team lead with 10 tackles each, a career-high total for both players.
- JB Brown had a career-high eight tackles, while DJTaylor tied his career best with eight tackles as well.

#### **Score by Quarters:**

| Bowling Green | 10 | 7  | 0 | 0  | — 17 |
|---------------|----|----|---|----|------|
| UCI A         | 7  | 17 | 7 | 14 | _ 45 |

- **Scoring Summary:** 13:46 BGU - #13 C.Rosser 11 yd blocked punt return (#93 M.Lawler kick), 01:14, 7-0
- 12:20 UCLA #1 D.Thompson-Robinson 68 yd rush (#2 N.Barr-Mira kick), 3-75, 01:26, 7-7
- 04:29 BGU #93 M.Lawler 24 vd FG, 4-5, 01:13 10-7
- 13:43 BGU #88 C.Sims 22 yd pass from #3 M.McDonald (#93 M.Lawler kick), 8-73, 02:31,17-7 2nd
- 08:28 UCLA #2 N.Barr-Mira 24 yd FG, 10-59, 05:15 17-10 2nd
- 04:04 UCLA #19 K.Allen 20 yd pass from #1 D.Thompson-Robinson (#2 N.Barr-Mira kick), 8-61, 02:58, 17-17 2nd
- 02:18 UCLA #22 K.Jones 52 yd pass from #1 D.Thompson-Robinson (#2 N.Barr-Mira kick), 1-52, 00:13, 17-24 2nd 11:03 UCLA - #24 Z.Charbonnet 4 yd rush (#2 N.Barr-Mira kick), 8-58, 02:20, 17-31 3rd
- 14:54 UCLA #1 D.Thompson-Robinson 8 yd rush (#2 N.Barr-Mira kick), 9-47, 02:45, 17-38 4th
- 04:21 UCLA #14 J.Norwood 50 yd pass from #4 E.Garbers (#2 N.Barr-Mira kick), 7-68, 02:44, 17-45 4th

#### Attendance - 27,143

|                            | BG      | UCLA    |                         | BG      | UCLA     |
|----------------------------|---------|---------|-------------------------|---------|----------|
| FIRST DOWNS                | 9       | 29      | Punts (Number-Avg)      | 9-36.9  | 2-14.0   |
| RUSHES-YARDS (NET)         | 25-37   | 45-269  | Fumbles-Lost            | 2-1     | 2-1      |
| PASSING YDS (NET)          | 125     | 357     | Penalties-Yards         | 5-45    | 9-60     |
| Passes Att-Comp-Int        | 36-17-0 | 47-35-1 | Possession Time         | 25:12   | 34:48    |
| TOTAL OFFENSE PLAYS-YARDS  | 61-162  | 92-626  | Third-Down Conversions  | 2 of 16 | 10 of 19 |
| Fumble Returns-Yards       | 0-0     | 1-16    | Fourth-Down Conversions | 2 of 3  | 2 of 3   |
| Punt Returns-Yards         | 1-23    | 3-15    | Red-Zone Scores-Chances | 1-1     | 4-5      |
| Kickoff Returns-Yards      | 0-0     | 0-0     | Sacks By: Number-Yards  | 2-8     | 2-11     |
| Interception Returns-Yards | 1-24    | 0-0     | •                       |         |          |

RUSHING: Bowling Green- Jamal Johnson 10-45, Nick Mosley 3-16, Jaison Patterson 4-7, Odieu Hiliare 2-4, Ta'ron Keith 1-0, PaSean Wimberly 1(-2), Matt McDonald 2(-11), TEAM 2(-22). UCLA-Zach Charbonnet 21-111, Dorian Thompson-Robinson 7-87, Keegan Jones 10-42, T.J. Harden 6-24, Atonio Mafi 0-7, TEAM 1(-2).

PASSING: Bowling Green- Matt McDonald 17-34-0-125, CJ Lewis 0-1-0-0, Camden Orth 0-1-0-0. UCLA-Dorian Thompson-Robinson 32-43-1-298, Ethan Garbers 3-4-0-59.

RECEIVING: Bowling Green- Christian Sims 4-33, CJ Lewis 3-33, Tyrone Broden 2-14, Harold Fannin Jr. 1-16, Nick Mosley 1-7, Andrew Bench 1-6, Jamal Johnson 1-6, Levi Gazarek 1-4, Odieu Hiliare 1-4, Griffin Little 1-4, Ta'ron Keith 1(-2). UCLA-Kazmeir Allen 10-85, Josiah Norwood 5-63, Zach Charbonnet 5-36, Michael Ezeike 5-32, Jake Bobo 3-38, Keegan Jones 2-56 Hudson Habermehl 2-25, Carsen Ryan 2-16, Titus Mokiao-Atimalala 1-6.

## GAME 2 • Eastern Ky. 59, Bowling Green 57 (7ot) Sept. 10 • Bowling Green, Ohio

#### Game Notes

- Bowling Green played its sixth all-time overtime game and first since losing to Buffalo in two overtimes in 2008 at Doyt Perry Stadium.
- •The seven overtimes are a MAC record and tied for the second-longest game in FBS history.
- QB Matt McDonald tallied his first rushing touchdown of the season on a 31-yard run in the second quarter. It is the sixth rushing touchdown of his career.
- McDonald fished with 283 yards passing. It is the 10th time in his career he has thrown for 200+ yards in a game.
- McDonald threw for a career-high five touchdowns and set a career high with six total touchdowns.
- S Chris Bacon had a career-high 10 tackles.
- •With a 1.0 sack, DL Karl Brooks passes Mitch Crossley for No. 6 all-time in BGSU history with 18.5 sacks.
- •WR CJ Lewis tied his career high with two receiving touchdowns. He first accomplished the feat on Oct. 24, 2020 against Georgia Tech.
- •WR Odie Hiliare finished the game with seven receptions, which extends his active streak to 24 games. He entered the day tied for the 16th-longest streak in the nation.

#### **Score by Quarters:**

| Eastern Kentucky | 0  | 24 | 7 | 7  | 7 | 6 | 2 | 2 | 0 | 2 | 2 - 59 |
|------------------|----|----|---|----|---|---|---|---|---|---|--------|
| Bowling Green    | 10 | 7  | 7 | 14 | 7 | 6 | 2 | 2 | 0 | 2 | 0 - 57 |

#### Cooring Comment

| ı | <b>500</b> | oring | Summary:   |       |
|---|------------|-------|--|-------|
|   | 1st        | 10:59 | BGSU - #93 M.Lawler 45 yd FG, 9-36, 03:57 0-3                                      |       |
|   | 1st        | 01:43 | BGSU - #11 C.Lewis 6 yd pass from #3 M.McDonald (#93 M.Lawler kick), 8-60, 03:24   | 40-10 |
|   | 2nd        | 07:52 | EKU - #9 J.Higgins 6 yd pass from #18 P.McKinney (#46 P.Nations kick), 8-80, 03:37 | 7-10  |
|   | 2nd        | 05:39 | BGSU - #3 M.McDonald 31 yd rush (#93 M.Lawler kick), 6-75, 02:13 7-17              |       |
|   | 2nd        | 02:12 | EKU - #46 P.Nations 24 yd FG, 9-70, 03:20 10-17                                    |       |
|   | 2nd        | 01:41 | EKU - #55 J.Bost 0 yd fumble return (#46 P.Nations kick), 00:31 17-17              |       |
|   | 2nd        | 00:13 | EKU - #21 B.Sloan 15 yd rush (#46 P.Nations kick), 6-44, 00:43 24-17               |       |
|   | 3rd        | 07:44 | EKU - #5 C.McCoy 2 yd pass from #18 P.McKinney (#46 P.Nations kick), 12-82, 04:33  | 31-17 |
| ı | 01         | 05.40 | DCCLL #44 CL   | 04 04 |

GSU - #11 C.Lewis 34 yd pass from #3 M.McDonald (#93 M.Lawler kick), 6-83, 01:47 31-24 4th 08:55 BGSU - #4T.Broden 20 yd pass from #3 M.McDonald (#93 M.Lawler kick), 7-53, 03:14 31-31 03:39 BGSU - #28 J.Patterson 2 yd rush (#93 M.Lawler kick), 7-22, 02:46 31-38 4th

4th 00:00 EKU - #9 J.Higgins 3 yd pass from #18 P.McKinney (#46 P.Nations kick), 14-75, 03:39 38-38

OT1 00:00 BGSU - #19T.Keith 3 yd pass from #3 M.McDonald (#93 M.Lawler kick), 10-25 38-45 OT1 00:00 EKU - #4 K.Magloire 3 yd rush (#46 P.Nations kick), 3-25 45-45

OT2 00:00 EKU - #21 B.Sloan 4 yd rush (#13 D.Allen pass from #18 P.McKinney failed), 3-2551-45 OT2 00:00 BGSU - #1 O.Hiliare 7 yd pass from #3 M.McDonald (#4T.Broden pass from #3 M.McDonald failed), 5-25 51-51

OT3 00:00 BGSU - #88 C.Sims pass from #3 M.McDonald OT3 00:00 EKU - #9 J.Higgins pass from #18 P.McKinney 53-53 OT4 00:00 EKU - #9 J.Higgins pass from #18 P.McKinney 55-53 BGSU - #1 O.Hiliare pass from #3 M.McDonald OT4 00:00 55-55 OT6 00:00 EKU - #21 B.Sloan rush OT6 00:00 BGSU - #1 O.Hiliare pass from #3 M.McDonald 57-57 OT7 00:00 EKU - #21 B.Sloan pass from #18 P.McKinney

#### Attendance – 17,376

|                            | EKU     | BG      |                                | EKU      | BG       |
|----------------------------|---------|---------|--------------------------------|----------|----------|
| FIRST DOWNS                | 28      | 27      | Punts (Number-Avg)             | 5-27.0   | 4-37.0   |
| RUSHES-YARDS (NET)         | 37-118  | 45-148  | Fumbles-Lost                   | 1-1      | 2-1      |
| PASSING YDS (NET)          | 324     | 283     | Penalties-Yards                | 9-74     | 12-98    |
| Passes Att-Comp-Int        | 47-33-1 | 40-23-0 | Possession Time                | 33:31    | 26:29    |
| TOTAL OFFENSE PLAYS-YARDS  | 84-442  | 85-431  | Third-Down Conversions         | 11 of 17 | 10 of 20 |
| Fumble Returns-Yards       | 0-0     | 0-0     | Fourth-Down Conversions        | 0 of 0   | 2 of 2   |
| Punt Returns-Yards         | 0-0     | 3-36    | <b>Red-Zone Scores-Chances</b> | 7-7      | 6-7      |
| Kickoff Returns-Yards      | 2-35    | 2-29    | Sacks By: Number-Yards         | 0-0      | 6-36     |
| Interception Returns-Yards | 0-0     | 1-0     | -                              |          |          |

RUSHING: Eastern Kentucky- Braedon Sloan 9-56, Parker McKinney 15-36, Kyeandre Magloire 13-26. **Bowling Green**-Matt McDonald 5-64, Ta'ron Keith 13-61, Jaison Patterson 18-48, Odieu Hiliare 2-5, Christian Sims 1-2, Nick Mosley 4(-2), TEAM 2(-30).

PASSING: Eastern Kentucky- Parker McKinney 33-47-1-324. Bowling Green-Matt McDonald 23-40-0-283.

RECEIVING: Eastern Kentucky- Jaden Smith 7-102, Braedon Sloan 7-52, Dakota Allen 6-67, Jayden Higgins 5-28, Cornelius McCoy 4-30, Kyeandre Magloire 2-22, Mo Edwards Jr. 1-18, Jyran Mitchell 1-5. Bowling Green-Odieu Hiliare 7-60, Ta'ron Keith 5-59, Christian Sims 4-46, CJ Lewis 3-60, Cavon Croom 2-20, Tyrone Broden 1-20, Andrew Bench 1-18.

# GAME 3 • Bowling Green 34, Marshall 31 (ot) Sept. 17 • Bowling Green, Ohio

#### **Game Notes**

- Bowling Green is 22-8 all-time against Marshall, including 10-1 at Doyt Perry Stadium.
- Bowling Green is now 28-12 all-time against current members of the Sun Belt.
- Bowling Green won the toss for the third time this year and deferred for the third time.
- Bowling Green has forced a turnover is five-straight games.
- Bowling Green has forced at least two turnovers in four-straight games.
- RBTa'ron Keith, who scored the game-winning touchdown in overtime, tallied a career eight receptions and a career-high 62 receiving yards.
- •With 282 passing yards, QB Matt McDonald has thrown for 200+ yards for the second time this season and for the 11th time in his career.
- McDonald also threw for four touchdowns. It is the second-straight game he has thrown four at least four touchdowns. He connected for five last week vs. Eastern Kentucky.
- •TE Harold Fanning Jr.'s first career rush in the fourth quarter resulted in his first career touchdown. The score was a one-yard scamper.
- DL Karl Brooks finished with 1.0 sacks, pushing him to 19.5 for his career. He is currently No. 6 all-time in BGSU history.
- ILB Brock Horne recorded his first sack of the season and second of his career in the first quarter. His last sack came in the 2021 Minnesota game.
- •WR Odieu Hiliare tied his career high with two receiving touchdowns. He reached the plateau twice before while at Alabama A&M last season.
- •WR Cavon Croom scored his first career touchdown in the second quarter to tie the game, 21-21. The 30-yard strike came on 4th and two.

#### **Score by Quarters:**

| Marshall      | 14 | 7  | 0 | 7 | 3 | _ | 31 |
|---------------|----|----|---|---|---|---|----|
| Bowling Green | 0  | 21 | 0 | 7 | 6 | _ | 34 |

#### **Scoring Summary:**

- 1st 13:59 MAR #7 C.Gammage 51 yd pass from #3 H.Colombi (#90 R.Verhoff kick), 4-75, 01:01 7-0
- 1st 12:28 MAR #5 C.McMillan 78 yd pass from #3 H.Colombi (#90 R.Verhoff kick), 2-79, 00:41 14-0
- 2nd 12:30 BGSU #1 0.Hilliare 25 yd pass from #3 M.McDonald (#93 M.Lawler kick), 11-81, 03:41 14-7
- 2nd 09:25 MAR #8 K.Laborn 5 yd rush (#90 R.Verhoff kick), 9-69, 02:59 21-7
- 2nd 06:10 BGSU #1 O.Hiliare 27 yd pass from #3 M.McDonald (#93 M.Lawler kick), 6-75, 03:15 21-14
- 2nd 01:44 BGSU #85 C.Croom 30 yd pass from #3 M.McDonald (#93 M.Lawler kick), 7-59, 02:40 21-21
- 4th 13:08 BGSU #44 H.Fannin Jr. 1 yd rush (#93 M.Lawler kick), 14-80, 05:54 21-28
- 4th 05:43 MAR #8 K.Laborn 8 yd rush (#90 R.Verhoff kick), 6-53, 02:17 28-28
- OT1 00:00 MAR #90 R. Verhoff 38 yd FG, 4-4 31-28
- OT1 00:00 BGSU #19T.Keith 2 yd pass from #3 M.McDonald, 2-25 31-34

#### Attendance-21,158

|                            | MU      | BG      |                         | IVIU    | DG      |
|----------------------------|---------|---------|-------------------------|---------|---------|
| FIRST DOWNS                | 23      | 19      | Punts (Number-Avg)      | 6-42.3  | 9-41.8  |
| RUSHES-YARDS (NET)         | 37-191  | 27-77   | Fumbles-Lost            | 2-2     | 0-0     |
| PASSINGYDS (NET)           | 37-191  | 300     | Penalties-Yards         | 4-35    | 4-25    |
| Passes Att-Comp-Int        | 38-26-1 | 47-29-0 | Possession Time         | 28:12   | 31:48   |
| TOTAL OFFENSE PLAYS-YARDS  |         | 74-377  | Third-Down Conversions  | 7 of 15 | 7 of 18 |
| Fumble Returns-Yards       | 0-0     | 0-0     | Fourth-Down Conversions | 0 of 1  | 2 of 2  |
| Punt Returns-Yards         | 3-11    | 0-0     | Red-Zone Scores-Chances | 2-4     | 2-2     |
| Kickoff Returns-Yards      | 4-77    | 1-16    | Sacks By: Number-Yards  | 2-14    | 4-29    |
| Interception Returns-Yards | 0-0     | 1-1     |                         |         |         |

**RUSHING: Marshall**- Khalan Laborn 24-157, Cam Fancher 2-24, Ethan Payne 2-9, Henry Colombi 9-1. **Bowling Green**-PaSean Wimberly 5-35, Matt McDonald 8-24, Ta'ron Keith 3-15, Nick Mosley 1-6, Jaison Patterson 2-5, Harold Fannin Jr. 1-1, Cavon Croom 1(-1), Camden Orth 2(-2), TEAM 2 (-2), Odieu Hiliare 2(-4).

**PASSING: Marshall**- Henry Colombi 23-34-1-338, Cam Fancher 3-4-0-18. **Bowling Green**-Matt McDonald 27-45-0-282, CJ Lewis 1-1-0-15, Camden Orth 1-1-0-3.

**RECEIVING: Marshall**- Corey Gammage 7-100, Devin Miller 5-29, Shadeed Ahmed 3-36, Khalan Laborn 3-29, Caleb McMillan 2-92, Ethan Payne 2-22, Charles Montgomery 2-7, Talik Keaton 1-38, Jayden Harrison 1-3.

**Bowling Green**-Ta'ron Keith 8-62, Christian Sims 5-25, Odieu Hiliare 4-79, Cavon Croom 4-50, CJ Lewis 4-45, Tyrone Broden 2-34, Nick Mosley 1-7, Jaison Patterson 1(-2).

# GAME 4 • Mississippi State 45, Bowling Green 14 Sept. 24 • Starkville, Miss.

#### **Game Notes**

- Head coach Scot Loeffler did not travel with the team as he took care of a personal health matter.
- Bowling Green won the toss for the fourth-straight game this season.
- Bowling Green's 97-yrd touchdown drive in the second quarter was its longest of the season.
- sfer waiver from the NCAA.
- •With two receptions, WR Odieu Hiliare extended his active streak with a reception to 26 games.
- •WRTyrone Broden secured his second receiving touchdown of the season on a 25-yard scoring streak in the second quarter. It was Broden's seventh career receiving touchdown.
- •TE Harold Fannin Jr. finished with a career-high five receptions. His 49 receiving yards were also a career high.
- Fannin recorded his first career receiving touchdown in the fourth quarter on a 5-yard pass by Camden Orth.
- P Sami Sir had a career-high 52-yard punt in the first quarter.
- •With two receptions, RBTaron Keith extended his active streak with a reception to 16 games.
- With two receptions, WRTyrone Broden extended his active streak with a reception to four games.
- With two receptions, WR CJ Lewis extended his active streak with a reception to four games.

#### Score by Quarters:

| Bowling Green     | 0  | 7  | 0 | 7 — | 14 |
|-------------------|----|----|---|-----|----|
| Mississippi State | 17 | 14 | 7 | 7 — | 45 |

#### **Scoring Summary:**

- 1st 13:07 MSU #4 C.Ducking 22 yd pass from #2 W.Rogers (#89 B.Raybon kick), 6-72, 01:53 0-7
- 1st 11:01 MSU #22 S.Price 32 yd pass from #2 W.Rogers (#89 B.Raybon kick), 3-56, 01:06 0-14
- 1st 02:59 MSU #89 B.Raybon 53 yd FG, 12-37, 06:02 0-17
- 2nd 08:55 BGS #0T.Broden 25 yd pass from #12 C.Orth (#93 M.Lawler kick), 9-97, 05:57 7-17
- 2nd 06:18 MSU #4 C.Ducking 26 yd pass from #2W.Rogers (#89 B.Raybon kick), 5-54, 02:30 7-24
- 2nd 02:49 MSU #6 J.Calvin 2 yd pass from #2 W.Rogers (#89 B.Raybon kick), 5-55, 01:53 7-31
- 3rd 11:10 MSU #5 L.Griffin 9 yd pass from #2 W.Rogers (#89 B.Raybon kick), 5-65, 01:43 7-38
- 4th 14:55 BGS #44 H.Fannin Jr. 5 yd pass from #12 C.Orth (#93 M.Lawler kick), 11-67, 04:40 14-38 4th 11:37 MSU - #11 J.Walley 8 yd pass from #2W.Rogers (#89 B.Raybon kick), 8-72, 03:10 14-45
- The meet will extrainly by a pass normal visitogen

#### Attendance – 48,376

МП

RC.

|                                   | BG      | MSU     |                         | BG      | MSU     |
|-----------------------------------|---------|---------|-------------------------|---------|---------|
| FIRST DOWNS                       | 13      | 25      | Punts (Number-Avg)      | 8-37.8  | 4-44.8  |
| RUSHES-YARDS (NET)                | 29-78   | 11-45   | Fumbles-Lost            | 2-0     | 2-0     |
| PASSING YDS (NET)                 | 172     | 420     | Penalties-Yards         | 5-40    | 3-30    |
| Passes Att-Comp-Int               | 28-17-1 | 54-42-0 | Possession Time         | 32:48   | 27:12   |
| TOTAL OFFENSE PLAYS-YARDS         | 57-250  | 65-465  | Third-Down Conversions  | 3 of 12 | 4 of 11 |
| Fumble Returns-Yards              | 0-0     | 0-0     | Fourth-Down Conversions | 0 of 0  | 3 of 3  |
| Punt Returns-Yards                | 2-8     | 2-7     | Red-Zone Scores-Chances | 1-1     | 3-3     |
| Kickoff Returns-Yards             | 2-36    | 3-91    | Sacks By: Number-Yards  | 2-17    | 2-13    |
| <b>Interception Returns-Yards</b> | 0-0     | 1-20    | -                       |         |         |

**RUSHING: Bowling Green-** Jaylen Jennings 6-28, Jaison Patterson 7-23, Nick Mosley 5-20, Ta'ron Keith 3-5, PaSean Wimberly 3-4,

Camden Orth 5-(-2). **Mississippi State**-Dillon Johnson 4-57, J.J. Jernighan 1-6, Simeon Price 3-3, Sawyer Robertson 1(-8), Will Rogers 2(-13). **PASSING: Bowling Green**- Camden Orth 17-28-1-172.

**Mississippi State**-Will Rogers 39-50-0-409, Sawyer Robertson 3-4-0-11. **RECEIVING: Bowling Green**- Harold Fannin Jr. 5-49, Tyrone Broden 2-30, Odieu Hiliare 2-21, CJ Lewis 2-11, Ta'ron Keith 2-6, Andrew Bench 1-31, Griffin Little 1-13, Cavon Croom 1-7, Jaison Patterson 1-4.

Mississippi State-Caleb Ducking 7-96, Lideatrick Griffin 6-57, Rufus Harvey 5-51, Dillon Johnson 4-21, Jamire Calvin 4-17, Simeon Price 3-49, Jaden Walley 3-39, Scoobie Ford 3-20, Justin Robinson 2-20, Austin Williams 2-19, Antonio Harmon 1-15, RaraThomas 1-14, J.J. Jernighan 1-2.

## GAME 5 • Bowling Green 38, Akron 21 Oct. 1 • Akron, Ohio

#### **Game Notes**

- BGSU won its first MAC opener since 2015.
- BGSU won the turnover battle (3-1) for the fourth time this season.
- Bowling Green is 5-1 all-time against Akron at InfoCision Stadium.
- BGSU had a "pick-6" for the first time this season and for the first time since Darren Anders against South Alabama (Sept. 11, 2021).
- BGSU generated 17 points off turnovers in the first half.
- BGSU's 24 points in the first half tied for the most at the intermission this season. They also had 24 at UCLA.
- CB Jalen Burton recorded his first career interception and returned it 29 yards for a touchdown in the first quarter.
- QB Matt McDonald has thrown for 2+ touchdowns in three-straight games he has played.
- McDonald's streak of 241 passes without an interception (dating back to 2021) was snapped on a dropped pass by CJ Lewis that was caught by Akron for the INT.
- McDonald finished with 247 passing yards, giving him three games this season and 12 for his career with 200+ yards passing.
- DL Karl Brooks finished with a 2.5 sack, which puts him at 22 for his career passing No. 5 Brandon Hicks (1998-01) in BGSU history and tying Devon Parks (2003-06).

#### **Score by Quarters:**

Bowling Green 10 Akron

#### **Scoring Summary:**

- 1st 04:41 BG #93 M.Lawler 29 yd FG, 7-28, 03:12 3-0
- 03:29 BG #18 J.Burton 29 yd interception return (#93 M.Lawler kick), 01:12 10-0
- 03:08 AKRON #20 C.Price III 3 yd rush (#44 N.Perez kick), 1-3, 00:05 10-7
- 2nd 07:22 BG - #89 A.Bench 3 yd pass from #3 M.McDonald (#93 M.Lawler kick), 7-80, 03:19 17-7
- 03:58 AKRON #20 C.Price III 13 yd pass from #0 D.Irons (#44 N.Perez kick), 9-75, 03:24 17-14 2nd
- 01:15 BG #88 C.Sims 3 yd pass from #3 M.McDonald (#93 M.Lawler kick), 1-3, 00:06 24-14 2nd
- 07:37 AKRON #7 A.Adams 36 yd pass from #0 D.Irons (#44 N.Perez kick), 6-67, 02:28 24-21 3rd
- 12:12 BG #1 O.Hiliare 18 yd pass from #3 M.McDonald (#93 M.Lawler kick), 6-88, 03:01 31-21 4th
- 08:11 AKRON #7 A.Adams 41 yd pass from #0 D.Irons (#44 N.Perez kick), 9-75, 04:01 31-28

#### Attendance - 8,093

|                            | BG      | Akron   |                         | BG      | Akron    |
|----------------------------|---------|---------|-------------------------|---------|----------|
| FIRST DOWNS                | 21      | 24      | Punts (Number-Avg)      | 3-38.7  | 3-49.7   |
| RUSHES-YARDS (NET)         | 36-175  | 42-184  | Fumbles-Lost            | 0-0     | 2-2      |
| PASSING YDS (NET)          | 247     | 224     | Penalties-Yards         | 8-60    | 8-68     |
| Passes Att-Comp-Int        | 29-18-1 | 34-20-1 | Possession Time         | 29:18   | 30:42    |
| TOTAL OFFENSE PLAYS-YARDS  | 65-422  | 76-408  | Third-Down Conversions  | 7 of 13 | 11 of 17 |
| Fumble Returns-Yards       | 0-0     | 0-0     | Fourth-Down Conversions | 0 of 2  | 0 of 2   |
| Punt Returns-Yards         | 1-9     | 1-0     | Red-Zone Scores-Chances | 4-5     | 2-2      |
| Kickoff Returns-Yards      | 5-125   | 4-141   | Sacks By: Number-Yards  | 6-24    | 1-11     |
| Interception Returns-Yards | 1-29    | 1-0     |                         |         |          |

RUSHING: Bowling Green- Jamal Johnson 14-73, Jaison Patterson 11-66, Jhaylin Embry 2-28, Matt McDonald 5-12, PaSean Wimberly 1-1, Ta'ron Keith 1(-2), TEAM 2(-3). **Akron**-DJ Irons 23-105, Clyde Price III 17-71, Cam Wiley 2-8.

PASSING: Bowling Green- Matt McDonald 18-29-1-247. Akron-DJ Irons 20-33-1-224.

RECEIVING: Bowling Green- Odieu Hiliare 4-95, Tyrone Broden 3-61 Christian Sims 3-12, CJ Lewis 2-31, Jhaylin Embry 1-35, Jamal Johnson 1-7, Andrew Bench 1-3, Ta'ron Keith 1-3, Cavon Croom 1-2, Matt McDonald 1(-2). **Akron**-Shocky Jacques-Louis 5-60, Alex Adams 4-96, Clyde Price III 4-26, Daniel George 4-25, TJ Banks 2-19, Cam Wiley 1(-2).

## GAME 6 • Buffalo 38, Bowling Green 7 Oct. 8 • Bowling Green, Ohio

#### **Game Notes**

- Bowling Green won the toss for the fifth time this season. All five times BGSU deferred to the second half.
- Bowling Green is 12-8 all-time against Buffalo.
- It was Josh Harris Bobblehead Day
- CB Jordan Oladokun recovered his first career fumble and returned in 20 yards in the first quarter.
- QB Matt McDonald finished with 281 passing yards. He now has thrown for 200+ vards in four games this season and for 13 times in his career.
- DL Anthony Hawkins netted his first sack of the season. BGSU now has 12-different players with 1.0+ sacks, which is tops in the nation.
- With three receptions, WR Odieu Hiliare extends his streak of active games with a reception to 28-straight games. He entered the weekend tied for the 16th-best active streak in the nation.
- With three receptions, RBTa'ron Keith extends his streak of active games with a reception to 18-straight games.
- With four receptions, TE Christian Sims extends his streak of active games with a reception to seven-straight games.
- With two receptions, WRTyrone Broden extends his streak of active games with a reception to six games.
- With four receptions, WR CJ Lewis extends his streak of active games with a reception to six games.
- · Lewis finished with a career-high 82 receiving yards.
- Sami Sir had a career-high 61-yard punt in the fourth quarter.

#### Score by Quarters:

| Buffalo       | 17 | 14 | 7 | 0 — | 38 |
|---------------|----|----|---|-----|----|
| Bowling Green | 0  | 0  | 7 | 0 — | 7  |

#### **Scoring Summary:**

- 11:23 UB #2 R.Cook 2 yd rush (#16 A.McNulty kick), 8-75, 03:36 7-0 1st
- 06:43 UB #16 A.McNulty 26 yd FG, 7-32, 03:09 10-0
- 1st 04:42 UB #2 R.Cook 1 yd rush (#16 A.McNulty kick), 2-48, 00:26 17-0 2nd 02:43 UB #41 M.Washington 92 yd rush (#16 A.McNulty kick), 3-99, 01:00 24-0
- 2nd 00:14 UB #41 M.Washington 1 yd rush (#16 A.McNulty kick), 9-54, 01:31 31-0
- 08:33 UB #8 J.Patterson 97 yd fumble return (#16 A.McNulty kick), 03:25 38-0
- 3rd 05:57 BGSU #19T.Keith 11 yd pass from #3 M.McDonald (#93 M.Lawler kick), 7-75, 02:36 38-7

#### Attendance - 8,724

|                            | BUF     | BG      |                         | ROF     | BG      |
|----------------------------|---------|---------|-------------------------|---------|---------|
| FIRST DOWNS                | 19      | 20      | Punts (Number-Avg)      | 5-43.8  | 6-40.2  |
| RUSHES-YARDS (NET)         | 52-280  | 29-99   | Fumbles-Lost            | 3-1     | 4-3     |
| PASSINGYDS (NET)           | 186     | 281     | Penalties-Yards         | 9-97    | 12-117  |
| Passes Att-Comp-Int        | 20-13-0 | 43-21-1 | Possession Time         | 32:47   | 27:13   |
| TOTAL OFFENSE PLAYS-YARDS  | 72-466  | 72-380  | Third-Down Conversions  | 5 of 14 | 3 of 14 |
| Fumble Returns-Yards       | 2-106   | 1-20    | Fourth-Down Conversions | 1 of 2  | 0 of 3  |
| Punt Returns-Yards         | 1-10    | 3-52    | Red-Zone Scores-Chances | 4-5     | 1-3     |
| Kickoff Returns-Yards      | 1-3     | 3-59    | Sacks By: Number-Yards  | 4-25    | 2-12    |
| Interception Returns-Yards | 1-20    | 0-0     |                         |         |         |

RUSHING: Buffalo- Mike Washington 16-155, Ron Cook 17-89, Al-Jay Henderson 7-24, Cole Snyder 8-20, Robbie Mangas 1-5, TEAM 3(-13). Bowling Green-Jaison Patterson 3-42, Jamal Johnson 9-36, Nick Mosley 3-18, Matt McDonald 11-14, Ta'ron Keith 1-4, Camden Orth 1(-6) Mason Lawler 1(-9).

PASSING: Buffalo- Cole Snyder 12-19-0-171, Quian Williams 1-1-0-15 Bowling Green-Matt McDonald 21-42-1-281, Camden Orth 0-1-0-0 RECEIVING: Buffalo- Justin Marshall 3-43, Jamari Gassett 2-49, Ron Cook 2-18, Quian Williams 1-33, Boobie Curry 1-20, Cole Snyder 1-15, Cole Harrity 1-6, Al-Jay Henderson 1-2, Mike Washington 1-0.

Bowling Green-CJ Lewis 4-82, Christian Sims 4-53, Ta'ron Keith 3-32, Cavon Croom 3-26, Odieu Hiliare 3-10, Tyrone Broden 2-39, Andrew Bench 2-38.

#### GAME 7 • Bowling Green 17, Miami (OH) 13 Oct. 15 • Bowling Green, Ohio

#### **Game Notes**

- Bowling Green rushed for 176 yards against Miami (OH), which is the most they have given up to date in 2022. The RedHawks entered the game No. 9 in the nation in rush defense, allowing 88.8 rushing yards per game.
- BGSU held Miami (OH) under 200 yards of total offense, which is the third time the Falcons have done that to an opponent under Scot Loeffler. It was the first time since the 2019 Akron game. Bowling Green under Loeffler is 3-0 in those games.
- Bowling Green allowed Miami (OH) to just 10 first downs. BGSU is 4-0 under Scot Loeffler when the opponent has 10 or fewer first downs.
- BGSU held Miami (OH) to 189 yards of total offense. It is just the 10th time since 2000 (second time this season, vs. Cincinnati) that the Red-Hawks were held under 190 yards of total offense.
- Bowling Green had four sacks, which is the fourth time this season they have notched at least four sacks.
- •The win over Miami (OH) snapped a three-game losing streak to the RedHawks and was the first over MU at Doyt Perry Stadium since a 37-12 win in 2012.
- •TE Harold Fannin Jr. rushed for his second career rushing touchdown in the first half. It went for one yard. He later had a career-long 24-yard rush.

**Score by Quarters:** 

Miami (OH) 3 7 3 0 — 13 Bowling Green 0 7 3 7 — 17

**Scoring Summary:** 

- 1st 10:53 MIAMI #98 G.Nicholson 41 yd FG, 9-54, 04:02 3-0
- 2nd 07:13 BGSU #44 H.Fannin Jr. 1 vd rush (#93 M.Lawler kick), 10-61, 04:56 3-7
- 2nd 00:31 MIAMI #13 M.Marshall 19 yd pass from #2 A.Smith (#98 G.Nicholson kick), 4-43, 00:56 10-7
- 3rd 13:21 MIAMI #98 G.Nicholson 39 yd FG, 4-7, 01:31 13-7
- 3rd 04:44 BGSU #93 M.Lawler 22 yd FG, 9-44, 03:36 13-10
- 4th 11:31 BGSU #19T.Keith 19 yd rush (#93 M.Lawler kick), 6-55, 02:21 13-17

#### Attendance - 7.841

|                            | MU     | BG      |                         | MU      | BG      |
|----------------------------|--------|---------|-------------------------|---------|---------|
| FIRST DOWNS                | 10     | 21      | Punts (Number-Avg)      | 6-36.2  | 4-39.5  |
| RUSHES-YARDS (NET)         | 34-98  | 44-176  | Fumbles-Lost            | 1-1     | 2-1     |
| PASSING YDS (NET)          | 91     | 149     | Penalties-Yards         | 6-60    | 8-85    |
| Passes Att-Comp-Int        | 17-9-0 | 29-16-1 | Possession Time         | 26:57   | 33:03   |
| TOTAL OFFENSE PLAYS-YARDS  | 51-189 | 73-325  | Third-Down Conversions  | 6 of 15 | 6 of 15 |
| Fumble Returns-Yards       | 0-0    | 0-0     | Fourth-Down Conversions | 0 of 1  | 2 of 2  |
| Punt Returns-Yards         | 0-0    | 1-11    | Red-Zone Scores-Chances | 1-1     | 3-6     |
| Kickoff Returns-Yards      | 2-16   | 3-58    | Sacks By: Number-Yards  | 4-19    | 4-23    |
| Interception Returns-Yards | 1-0    | 0-0     | -                       |         |         |
|                            |        |         |                         |         |         |

**RUSHING: Miami (OH)**- Aveon Smith 14-55, Tyre Shelton 6-22, Kenny Tracy 3-10, Keyon Mozee 4-7, Kevin Davis 7-4.

**Bowling Green**-Jaison Patterson 18-94, Jamal Johnson 6-31, Harold Fannin Jr. 2-25, Ta'ron Keith 4-21, Camden Orth 1-4, Cavon Croom 1-3 Matt McDonald 9-1, TEAM 3-(-3).

**PASSING: Miami (OH)**- Aveon Smith 9-17-0-91. **Bowling Green**-Matt McDonald 16-29-1-149.

**RECEIVING: Miami (OH)**- Jalen Walker 3-45, Mac Hippenhammer 2-14, Jack Coldiron 2-12, Miles Marshall 1-19, Kevin Davis 1-1.

**Bowling Green**-Tyrone Broden 3-42, CJ Lewis 3-28, Christian Sims 3-20, Harold Fannin Jr. 2-25, Odieu Hiliare 2-17, Ta'ron Keith 2-10, Cavon Croom 1-7.

# GAME 8 • Bowling Green 34, Central Michigan 18 Oct. 22 • Mount Pleasant, Mich.

#### Game Notes

- Bowling Green held Central Michigan to 34 yards of total offense in the first half.
- •The Falcons managed 241 yards of total offense in the first half.
- Bowling Green returned a fumble for a touchdown. It was the first time the Falcons have done that since Oct. 19, 2019, against Central Michigan. Caleb Biggers returned a fumble 100 yards for a touchdown.
- Bowling Green was +4 in turnover margin. It was just the seventh time since 2000, and first since 2017 at Kent State, where BGSU had four or more takeaways without turning the ball over.
- Bowling Green had six sacks on the afternoon. It is the second time this season and the 12th time since 2000 that the Falcons had at least six sacks in a game.
- DL Karl Brooks finished with 3.0 sack, breaking a tie with Devon Parks (2003-06, 22.0) for No. 4 all-time at BGSU in career sacks. With 25.0 career sacks, Brooks is one away from tying Diyral Briggs (2005-08) for No. 3 alltime on BGSU's career ledger.
- It was only the fifth time since 2000 that a BGSU player had 3.0+ sacks in a game and the first time since 2011 when Chris Jones did so against
   With 253 passing yards, QB Matt McDonald recorded his fifth game this
- •With his two passing touchdowns, McDonald is tied for No. 18 all-time at BGSU in single-season touchdown passes (16). He shares the spot with Brian McClure (1983) and James Morgan (2016).
- McDonald's 253 passing yards pushes him over 5,000 career passing yards. He passed the plateau on his 31-yard passing touchdown to Tyrone Broden with 49 seconds left.
- DL Walter Haire had his first career interception in the fourth quarter. He returned it 26 yards.

#### **Score by Quarters:**

Bowling Green 7 10 0 17 - 34 Central Michigan 3 0 7 8 - 18

year with 200+ passing yards and the 14th of his career.

#### **Scoring Summary:**

- 1st 10:48 BGS #44 H.Fannin Jr. 1 yd rush (#93 M.Lawler kick), 8-75, 04:12 7-0
- 1st 04:15 CMU #64 M.Meeder 52 yd FG, 7-21, 03:05 7-3 2nd 10:27 BGS - #93 M.Lawler 38 yd FG, 7-20, 03:38 10-3
- 2nd 00:22 BGS #0T.Broden 11 yd pass from #3 M.McDonald (#93 M.Lawler kick), 6-50, 02:22 17-3
- 3rd 13:46 CMU #23 J.Tafelski 3 yd rush (#64 M.Meeder kick), 3-35, 01:07 17-10
- 4th 12:53 BGS #93 M.Lawler 19 yd FG, 6-26, 02:22 20-10
- 4th 09:49 BGS #14 D.Hardamon 45 yd fumble return (#93 M.Lawler kick), 03:04 27-10
- 4th 06:13 CMU #83 J.Wilson 8 yd pass from #16 J.Bauer (#2 C.Carriere pass from #16 J.Bauer), 10-75, 03:36 27-18
- hth 00:49 BGS #0T.Broden 31 yd pass from #3 M.McDonald (#93 M.Lawler kick), 4-36, 01:51 34-18

#### Attendance-14,676

| ,                          | BG      | CMU     |                         | BG      | CMU     |
|----------------------------|---------|---------|-------------------------|---------|---------|
| FIRST DOWNS                | 16      | 17      | Punts (Number-Avg)      | 6-42.2  | 4-41.2  |
| RUSHES-YARDS (NET)         | 41-116  | 29-102  | Fumbles-Lost            | 0-0     | 3-3     |
| PASSINGYDS (NET)           | 253     | 204     | Penalties-Yards         | 17-146  | 6-44    |
| Passes Att-Comp-Int        | 20-18-0 | 30-21-1 | Possession Time         | 33:32   | 26:28   |
| TOTAL OFFENSE PLAYS-YARDS  | 62-369  | 59-306  | Third-Down Conversions  | 3 of 13 | 4 of 12 |
| Fumble Returns-Yards       | 2-52    | 0-0     | Fourth-Down Conversions | 2 of 2  | 1 of 2  |
| Punt Returns-Yards         | 1-27    | 1-0     | Red-Zone Scores-Chances | 4-4     | 2-3     |
| Kickoff Returns-Yards      | 1-20    | 4-141   | Sacks By: Number-Yards  | 6-50    | 6-49    |
| Interception Returns-Yards | 1-26    | 1-0     |                         |         |         |

**RUSHING: Bowling Green-** Jaison Patterson 18-101, Ta'ron Keith 5-30, Jamal Johnson 5-18, Cavon Croom 1-6, Harold Fannin Jr. 2-4, Matt McDonald 10(-43). **Central Michigan-** Jase Bauer 16-109, Marion Lukes 7-16, Jake Tafelski 3-4, Daniel Richardson 3(-27).

PASSING: Bowling Green- Matt McDonald 18-20-0-253.

**Central Michigan**-Jase Bauer 18-25-1-185, Daniel Richardson 3-5-0-19. **RECEIVING: Bowling Green**- Odieu Hiliare 4-105, Tyrone Broden 3-53, Christian Sims 3-24, Ta'ron Keith 2-28, Harold Fannin Jr. 2-16, CJ Lewis 1-19, Cavon Croom 1-6, Andrew Bench 1-3, Jamal Johnson 1(-1).

**Central Michigan**-Joel Wilson 8-75, Jake Tafelski 4-37, Carlos Carriere 3-54, Irone Jackson 2-16, Jalen McGaughy 1-10, Langston Lewis 1-7, Finn Hogan 1-3, De' Javion Stepney 1-2.

# GAME 9 • Bowling Green 13, Western Michigan 9 Nov. 2 • Bowling Green, Ohio

#### **Game Notes**

- Bowling Green is 33-20-3 all-time against Western Michigan.
- BGSU is 2-0 against WMU when the game is played as a mid-week MACtion game.
- BGSU's fifth win of the season gives them the most since the Falcons won the MAC in 2015 with a 10-4 record.
- BGSU's fourth win in league play give the Falcons the most since going 7-1 during 2015.
- Bowling Green won the toss for the seventh time this season and deferred for the seventh time this season.
- BGSU held Western Michigan to 91 yards of total offense in the first half.
- •TE Harold Fanning Jr. scored his fourth rushing touchdown of the season in the third quarter. The score went for eight yards. He currently leads BGSU with four rushing touchdowns.
- RBTa'ron Keith returned the second half opening kick for a career-high 83 yards. It set up BGSU's first touchdown on the game.
- •With 15 receiving yards, WRTyrone Broden became the 40th Falcon in program history to reach 1,000-career receiving yards. He is the first Falcon to surpass the plateau since current Buffalo Bill Quintin Morris joined the club in 2019.
- S Chris Bacon snatched his first interception of the season and fourth of his career. His first career BGSU interception was returned 39 yards.
- •With nine receptions, WR Odieu Hiliare has a reception in 31-straight games. He entered the game tied for the 16th-best active streak in the nation.

#### **Score by Quarters:**

| Western Michigan | 0 | 0 | 6 | 3 — | 9  |
|------------------|---|---|---|-----|----|
| Bowling Green    | 0 | 6 | 7 | 0 — | 13 |

#### **Scoring Summary:**

| 2nd | 12:54 BGSU - #93 M.Lawler 24 yd FG, 7-19, 02:51  |
|-----|--|
| 2nd | 01:45 BGSU - #93 M.Lawler 28 vd FG. 10-70, 03:58 |

- 3rd 13:39 BGSU #44 H.Fannin Jr. 8 yd rush (#93 M.Lawler kick), 3-17, 01:07
- 3rd 03:11 WMU #4 C.Crooms 39 yd pass from #2T.Bourguet (#39 N.Mihalic rush failed), 9-65, 04:08
- 4th 05:28WMU #37 P.Domschke 31 yd FG, 10-61, 05:12

#### Attendance - 7,589

| ,                          | WMU     | BG      |                         | WMU     | BG      |
|----------------------------|---------|---------|-------------------------|---------|---------|
| FIRST DOWNS                | 15      | 16      | Punts (Number-Avg)      | 5-43.4  | 5-46.4  |
| RUSHES-YARDS (NET)         | 36-127  | 32-130  | Fumbles-Lost            | 2-1     | 3-3     |
| PASSING YDS (NET)          | 191     | 161     | Penalties-Yards         | 4-40    | 5-50    |
| Passes Att-Comp-Int        | 27-16-1 | 31-23-0 | Possession Time         | 29:50   | 30:10   |
| TOTAL OFFENSE PLAYS-YARDS  | 63-318  | 63-291  | Third-Down Conversions  | 5 of 15 | 4 of 14 |
| Fumble Returns-Yards       | 0-0     | 0-0     | Fourth-Down Conversions | 1 of 3  | 1 of 1  |
| Punt Returns-Yards         | 1-11    | 1-12    | Red-Zone Scores-Chances | 1-2     | 3-4     |
| Kickoff Returns-Yards      | 3-169   | 4-228   | Sacks By: Number-Yards  | 4-17    | 1-6     |
| Interception Returns-Yards | 0-0     | 1-39    | -                       |         |         |

**RUSHING: Western Michigan-** Sean Tyler 26-93, Treyson Bourguet 7-29, Zahir Abdus-Salaam 2-5, Marevohn Hrabowski 1-0.

**Bowling Green**-Jaison Patterson 10-56, Ta'ron Keith 10-53, Jamal Johnson 3-18, Harold Fannin Jr. 1-8, Christian Sims 1-5, CJ Lewis 1(-1)TEAM 1(-2), Matt McDonald 5(-7).

PASSING: Western Michigan-Treyson Bourguet 16-27-1-191. Bowling Green-Matt McDonald 23-31-0-161, CJ Lewis 0-0-0-0.

**RECEIVING: Western Michigan**- Corey Crooms 8-151, Jehlani Galloway 4-15, Anthony Sambucci 2-20, Nate Anderson 1-5, Sean Tyler 1-0. **Bowling Green**-Odieu Hiliare 9-51, Christian Sims 4-41, Tyrone Broden 2-15, Harold Fannin Jr. 2-15, Cavon Croom 2-11, CJ Lewis 1-15, Ta'ron Keith 1-10, Levi Gazarek 1-3, Jamal Johnson 1-0.

#### GAME 10 • Kent State 40, Bowling Green 6 Nov. 9 • Bowling Green, Ohio

#### **Game Notes**

- ILB DJTaylor picked off his second interception of the season (and career) near the end of the first quarter. He deflected the ball up and won the jump ball.
- •WRTyrone Broden finished with a career-high eight receptions.
- Broden also recorded his fifth touchdown reception of the season and 10th of his career in the third quarter
- QB Matt McDonald finished with 246 passing yards. It marked the sixth time this season and the 15th time in his career that McDonald threw for 200+ vards.
- •With his passing touchdown, McDonald moves into a three-way tie at No. 16 on the BGSU's single-season list. He shares spot with Erik White who reached the number in 1991 and 1992
- •With eight receptions, WR Odieu Hiliare extends his active streak with at least one reception to 32-straight games.

#### **Score by Quarters:**

| Kent State    | 0 | 20 | 3 | 17 — | 40 |
|---------------|---|----|---|------|----|
| Bowling Green | 0 | 0  | 6 | 0 —  | 6  |

#### **Scoring Summary:**

| ı | 2nd | 14:56 | KSU - #31 B.Bradford 14 yd pass from #19 C.Schlee (#96 J.Smith kick), 8-50, 02:28                         |
|---|-----|-------|---|
| ı | 2nd | 04:43 | KSU - #19 C.Schlee 4 yd rush (#60 A.Glass kick), 12-76, 05:02   |
| ı | 2nd | 02:02 | KSU - #81 D.Walker 21 yd pass from #19 C.Schlee (#0 Z.West rush failed), 3-51, 01:03                      |
| ı | 3rd | 08:41 | KSU - #60 A.Glass 26 yd FG, 8-41, 01:57   |
| ı | 3rd | 04:29 | BGSU - #0T.Broden 24 yd pass from #3 M.McDonald (#85 C.Croom pass from #3 M.McDonald failed), 9-68, 04:10 |
| ı | 4th | 13:17 | KSU - #81 D.Walker 26 yd pass from #19 C.Schlee (#60 A.Glass kick), 3-50, 01:07                           |
| ı | 4th | 06:35 | KSU - #60 A.Glass 27 yd FG, 8-28, 04:39   |
| ı | 4th | 05:16 | KSU - #33 M.Pierre 33 yd interception return (#60 A.Glass kick), 01:19                                    |

#### Attendance-7,291

|                                   | KSU     | BG      |                         | KSU     | BG      |
|-----------------------------------|---------|---------|-------------------------|---------|---------|
| FIRST DOWNS                       | 25      | 21      | Punts (Number-Avg)      | 0-0.0   | 2-22.0  |
| RUSHES-YARDS (NET)                | 41-201  | 38-65   | Fumbles-Lost            | 0-0     | 1-1     |
| PASSING YDS (NET)                 | 214     | 246     | Penalties-Yards         | 4-45    | 6-60    |
| Passes Att-Comp-Int               | 30-17-1 | 42-31-2 | Possession Time         | 25:58   | 34:02   |
| TOTAL OFFENSE PLAYS-YARDS         | 71-415  | 80-311  | Third-Down Conversions  | 3 of 13 | 6 of 17 |
| Fumble Returns-Yards              | 0-0     | 0-0     | Fourth-Down Conversions | 2 of 5  | 0 of 6  |
| Punt Returns-Yards                | 0-0     | 0-0     | Red-Zone Scores-Chances | 4-6     | 0-0     |
| Kickoff Returns-Yards             | 2-51    | 3-27    | Sacks By: Number-Yards  | 5-36    | 0-0     |
| <b>Interception Returns-Yards</b> | 2-33    | 1-2     | -                       |         |         |

**RUSHING: Kent State-** Marquez Cooper 19-93, Bryan Bradford 8-49, Gavin Garcia 7-37. Collin Schlee 7-22.

**Bowling Green**-Jaison Patterson 16-52, PaSean Wimberly 6-24, Jamal Johnson 2-8, Harold Fannin Jr. 2-5, Nick Mosley 3-5, Jordan Jackson 3-5, Levi Gazarek 1-2, Matt McDonald 5(-36).

**PASSING: Kent State**- Collin Schlee 17-30-1-214. **Bowling Green**-Matt McDonald 31-40-1-246, Harold Fannin Jr. 0-1-0-0, Camden Orth 0-1-1-0. **RECEIVING: Kent State**- Devontez Walker 5-86, Ja'Shaun Poke 5-54, Marquez Cooper 2-26, Bryan Bradford 1-14, Dante Cephas 1-13, Trell Harris 1-9, Raymond James 1-6, Luke Floriea 1-6.

**Bowling Green**-Tyrone Broden 8-84, Odieu Hiliare 8-24, Christian Sims 6-68, Cavon Croom 3-30, Jaison Patterson 2-19, Harold Fannin Jr. 2-12, Levi Gazarek 1-5, Jamal Johnson 1-4.

# GAME 11 • Bowling Green 42, Toledo 35 Nov. 15 • Toledo, Ohio

#### **Game Notes**

- Bowling Green is bowl-eligible for the first time since 2015.
- •Ta'ron Keith's 42-yard game-winning touchdown is his third game-winning score of the season when it was the last score of the game in the fourth quarter or overtime. He also scored the game-winner in OT vs. Marshall and in the fourth quarter against Miami (OH).
- QB Matt McDonald finished 19-of-35 for 392 yards and four touchdowns.
   With four passing touchdown McDonald now has 21 for the season which puts him in a tie at No. 11 on BGSU's single-season list with Brian McClure (1984).
- •The 392 passing yards for McDonald were a career high and the second time in his career he threw for 300+ yards.
- •With the 392 passing yards, McDonald is now No. 10 in BGSU history with 5,686 passing yards. He passed Ryan Henry (5,668) on the game-winning touchdown to Ta'ron Keith.
- Hilliare finished with a career-high 243 receiving yards. It is the second time this season and seventh time in his career he has recorded 100+ receiving yards in a game.
- Hiliare's 243 receiving yards are No. 3 all-time at BGSU for a single game.
- PaSean Wimberly blocked his third punt of the season and for the second time BGSU scored a touchdown from it (at UCLA).
- DL Karl Brooks finished with 2.0 sacks, 4.0TFLs and seven tackles. Brooks has 27.5 sacks for his career, which moves him past Diyral Briggs (26.0) for No. 3 all-time in program history. His 10 sacks this season puts him No. 3 all-time on the single-season list at BGSU.

#### **Score by Quarters:**

| Bowling Green | 14 | 7  | 6 | 15 — | 42 |
|---------------|----|----|---|------|----|
| Toledo        | 0  | 14 | 0 | 21 — | 35 |

#### **Scoring Summary:**

| 1st | 07:41 BGSU - #1 O.Hiliare 25 yd pass from #3 M.McDonald (#93 M.Lawler kick), 4-38, 01:29 7-0                  |
|-----|---|
| 1st | 02:50 BGSU - #89 A.Bench 3 yd pass from #3 M.McDonald (#93 M.Lawler kick), 6-68, 03:03 14-0                   |
| 2nd | 12:00 BGSU - #32 P.Day 0 yd blocked punt return (#93 M.Lawler kick), 01:19 21-0                               |
| 2nd | 06:20TOLEDO - #4T.Gleason 5 yd rush (#17T.Cluckey kick), 6-15, 01:52 21-7                                     |
| 2nd | 01:26TOLEDO - #3 M.Kelly 4 yd pass from #4T.Gleason (#17T.Cluckey kick), 10-64, 03:25 21-14                   |
| 3rd | 13:37 BGSU - #93 M.Lawler 39 yd FG, 6-59, 01:19 24-14   |
| 3rd | 05:31 BGSU - #93 M.Lawler 35 yd FG, 9-62, 03:54 27-14   |
| 4th | 10:23TOLEDO - #9 J.Turner 2 yd pass from #4T.Gleason (#17T.Cluckey kick), 12-69, 04:41 27-21                  |
| 4th | 09:20 BGSU - #1 O.Hiliare 59 yd pass from #3 M.McDonald (#93 M.Lawler kick), 3-66, 00:58 34-21                |
| 4th | 05:09TOLEDO - #1 J.Newton 3 yd pass from #4T.Gleason (#17T.Cluckey kick), 11-77, 04:06 34-28                  |
| 4th | 00:51TOLEDO - #4T.Gleason 1 yd rush (#17T.Cluckey kick), 8-85, 01:45 34-35                                    |
| 4th | 00:09 BGSU - #19T.Keith 42 yd pass from #3 M.McDonald (#19T.Keith pass from #3 M.McDonald), 6-72, 00:38 42-35 |

#### Attendance - 20,027

|                            | BG      | UT      |                         | BG      | UT      |
|----------------------------|---------|---------|-------------------------|---------|---------|
| FIRST DOWNS                | 14      | 24      | Punts (Number-Avg)      | 7-34.7  | 6-29.5  |
| RUSHES-YARDS (NET)         | 27-61   | 45-153  | Fumbles-Lost            | 1-0     | 1-1     |
| PASSING YDS (NET)          | 395     | 329     | Penalties-Yards         | 12-110  | 5-40    |
| Passes Att-Comp-Int        | 36-20-1 | 40-22-2 | Possession Time         | 28:09   | 31:51   |
| TOTAL OFFENSE PLAYS-YARDS  | 63-456  | 85-482  | Third-Down Conversions  | 6 of 15 | 6 of 17 |
| Fumble Returns-Yards       | 0-0     | 0-0     | Fourth-Down Conversions | 0 of 0  | 4 of 4  |
| Punt Returns-Yards         | 1-22    | 1-3     | Red-Zone Scores-Chances | 2-2     | 5-6     |
| Kickoff Returns-Yards      | 5-112   | 4-57    | Sacks By: Number-Yards  | 4-20    | 3-20    |
| Interception Returns-Yards | 2-4     | 1-12    |                         |         |         |

**RUSHING: Bowling Green-** Jaison Patterson 15-49, Camden Orth 4-14, Harold Fannin Jr. 2-10, Matt McDonald 6(-12).

**Toledo**-Tucker Gleason 17-106, Micah Kelly 16-20, Peny Boone 8-14, Jacquez Stuart 4-13.

**Bowling Green**- Matt McDonald 20-36-1-395. **Toledo**-Tucker Gleason 22-40-2-329.

**RECEIVING: Bowling Green**- Odieu Hiliare 8-246, Ta'ron Keith 5-64, Harold Fannin Jr. 2-26, CJ Lewis 2-14, Christian Sims 1-35, Jaison Patterson 1-7, Andrew Bench 1-3.

**Toledo**-Jerjuan Newton 4-54, Micah Kelly 4-21, DeMeer Blankumsee 3-79, Devin Maddox 3-77, Jamal Turner 3-22, Thomas Zsiros 2-53, Junior Vandeross III 1-18, Mikel Barkley 1-4, Jacquez Stuart 1-1.

# GAME 12 • Ohio 38, Bowling Green 14 Nov. 22 • Athens, Ohio

#### **Game Notes**

- BGSU's first touchdown drive of the game went 89 yards, which is the second-longest drive of the season.
- •WRTyrone Broden collected his sixth touchdown of the year and 11th of his career on a 44-yard scoring strike in the first quarter.
- Broden finished with 81 receiving yards, pushing him to No. 36 all-time in program history with 1,186 career receiving yards.
- QB Matt McDonald completed at least one pass to eight different receivers
- McDonald finished with 217 passing yards, which marks the eighth time this season and the 17th time in his career where he threw for 200+ yards.
- •With three receptions, WR Odieu Hiliare has extended his active streak with at least one reception to 34-straight games.
- TE Harold Fannin Jr. had a career-high 58 receiving yards.
- DL Kitione Tau had a career-high four tackles.
- QB Camden Orth rushed for a 10-yard touchdown, which was his first rushing touchdown of the season and second of his career. He previously rushed for a touchdown in the final game of his career at LIU last season.
- S Chris Bacon tied his career high with 10 tackles. He also had 10 stops against Eastern Kentucky.

#### Score by Quarters:

| Bowling Green | 7 | 0  | 0 | 7 — | 14 |
|---------------|---|----|---|-----|----|
| Ohio          | 0 | 28 | 3 | 7 — | 38 |

#### **Scoring Summary:**

- 1st 02:21 BGSU #0T.Broden 44 yd pass from #3 M.McDonald (#93 M.Lawler kick), 9-89, 04:13 7-0
- 2nd 11:40 OHIO #10 C.Harris 5 yd rush (#90 N.Vakos kick), 12-77, 05:35 7-7
- 2nd 08:25 OHIO #12 S.Wiglusz 20 yd pass from #10 C.Harris (#90 N.Vakos kick), 5-79, 01:34 7-14
- 2nd 03:42 OHIO #22 S.Bangura 3 yd rush (#90 N.Vakos kick), 8-51, 03:07 7-21
- 2nd 00:24 OHIO #10 C.Harris 8 yd rush (#90 N.Vakos kick), 3-14, 00:15 7-28
- 3rd 02:27 OHIO #90 N.Vakos 32 yd FG, 15-71, 07:39 7-31
- 4th 11:43 OHIO #10 C.Harris 12 yd rush (#90 N.Vakos kick), 7-33, 03:24 7-38
- 4th 02:24 BGSU #12 C.Orth 10 yd rush (#93 M.Lawler kick), 7-65, 04:05 14-38

#### Attendance - 11,693

|                                   | BG      | OU      |                         | BG      | OU       |
|-----------------------------------|---------|---------|-------------------------|---------|----------|
| FIRST DOWNS                       | 14      | 21      | Punts (Number-Avg)      | 5-35.0  | 5-32.0   |
| RUSHES-YARDS (NET)                | 21-50   | 54-188  | Fumbles-Lost            | 2-1     | 0-0      |
| PASSINGYDS (NET)                  | 229     | 196     | Penalties-Yards         | 2-19    | 2-17     |
| Passes Att-Comp-Int               | 32-18-3 | 21-10-0 | Possession Time         | 23:41   | 36:19    |
| TOTAL OFFENSE PLAYS-YARDS         | 53-279  | 75-384  | Third-Down Conversions  | 4 of 12 | 11 of 18 |
| Fumble Returns-Yards              | 0-0     | 0-0     | Fourth-Down Conversions | 0 of 2  | 0 of 1   |
| Punt Returns-Yards                | 0-0     | 0-0     | Red-Zone Scores-Chances | 1-1     | 6-6      |
| Kickoff Returns-Yards             | 5-91    | 3-47    | Sacks By: Number-Yards  | 0-0     | 3-26     |
| <b>Interception Returns-Yards</b> | 0-0     | 3-29    | -                       |         |          |

**RUSHING: Bowling Green-** Nick Mosley 4-29, Camden Orth 2-27, Jaison Patterson 7-17, Jamal Johnson 2-6, Jhaylin Embry 1(-2), PaSean Wimberly 1(-3), Matt McDonald 4(-24).

**Ohio**-Sieh Bangura 27-96, CJ Harris 12-65, Julian Ross 4-18, Jake Neatherton 5-13, Nolan McCormick 2-4, Tyler Toledo 1-2, TEAM 3(-10).

**Bowling Green**- Matt McDonald 16-29-3-217, Camden Orth 2-3-0-12. **Ohio**-CJ Harris 10-21-0-196.

**RECEIVING: Bowling Green**- Christian Sims 4-45, Odieu Hiliare 3-8, Tyrone Broden 2-81, Harold Fannin Jr. 2-58, Ta'ron Keith 2-6, Jaison Patterson 2-3, CJ Lewis 1-14, Jhaylin Embry 1-7, Andrew Bench 1-7.

**Ohio**-Jacoby Jones 4-96, James Bostic 2-37, Miles Cross 2-20, Tyler Foster 1-23, Sam Wiglusz 1-20.

#### **2022 BOWLING GREEN FOOTBALL**

#### **89 ANDREW BENCH**

Receptions: 2, at Akron, Oct. 1, 2022 Buffalo, Oct. 8, 2022 Receiving yards: 38, Buffalo, Oct. 8, 2022 Receiving TD: 1, 3x, last at Toledo, Nov. 15, 2022 Long Receiving TD, 33, South Alabama, Sept. 11, 2021 Long reception: 33, South Alabama, Sept. 11, 2021 All-purpose yards: 38, Buffalo, Oct. 8, 2022

#### **81 BRYCE BOYER**

Receptions: 1, Eastern Michigan, Oct. 23, 2021 Receiving Yards: 21, Eastern Michigan, Oct. 23, 2021 Long reception: 21, Eastern Michigan, Oct. 23, 2021

#### **OTYRONE BRODEN**

Receptions: 8, Kent State, Nov. 9, 2022
Receiving yards: 111, Akron, Oct. 9, 2021
Receiving TD: 2, 3x, last at Central Michigan, Oct. 22, 2022
Long reception: 64, at Buffalo, Oct. 30, 2021 All-purpose yards: 111, Akron, Oct. 9, 2021

#### **47 GEORGE CARLSON**

Tackles: 2, at Mississippi State, Sept. 24, 2022

#### **85 CAVON CROOM**

Receptions: 5, at Tennesse, Sept. 2, 2021 Receiving Yards: 50, Marshall, Sept. 17, 2022
Receiving TD: 1, Marshall, Sept. 17, 2022
Long Reception: 30, Marshall, Sept. 17, 2022
Lung Reception: 30, Marshall, Sept. 17, 2022
Rush Attempts: 1, at Central Michigan, Oct. 22, 2022
Rush yards: 6, at Central Michigan, Oct. 22, 2022
All-Purpose Yards: 50, Marshall, Sept. 17, 2022
Rush Sept. 1, 32, Jact at Akron, Oct. 1, 2022 Tackles: 1, 3x, last at Akron, Oct. 1, 2022

#### **8 JHAYLIN EMBRY**

Receptions: 3, at Northern Illinois, Oct. 16, 2021 Receiving Yards: 64, at Northern Illinois, Oct. 16, 2021 Rush attempts: 5, at Minnesota, Sept. 25, 2021 Rush yards: 32, Kent State, Nov. 10, 2020 Long rush: 22, Kent State, Nov. 10, 2020 Total offense attempts: 5, at Minnesota, Sept. 25, 2021 Total offense vards: 73, at Northern Illinois, Oct. 16, 2021 Kick return yards: 91, at Toledo, Nov. 15, 2022 Long kick return: 30, at Toledo, Nov. 15, 2022 Punt return yards: 42, Buffalo, Oct. 8, 2022 Long punt return: 42, Buffalo, Oct. 8, 2022 All-purpose yards: 91, at Toledo, Nov. 15, 2022

#### 44 HAROLD FANNIN JR.

Receptions: 5, at Mississippi State, Sept. 24, 2022 Receiving Yards: 58, at Ohio, Nov. 22, 2022 Long Reception: 42, at Ohio, Nov. 22, 2022 Receiving TD: 1, at Mississippi State, Sept. 24, 2022 Rush Attempts: 2, 3x, last vs. Kent State, Nov. 9, 2022 Rush Yards: 25, Miami (OH), Oct. 15, 2022 Long rush: 24, Miami (OH), Oct. 15, 2022 Rush TD: 1, 4x, last vs. Western Michigan, Nov. 2, 2022 All-purpose yards: 58, at Ohio, Nov. 22, 2022

#### 10 LEVI GAZAREK

Receptions: 3, at Tennesse, Sept. 2, 2021 at Kent State, Oct. 2, 2021 Receiving Yards: 23, at Tennesse, Sept. 2, 2021 Long Reception: 19, at Kent State, Oct. 2, 2021 All-Purpose Yards: 23, at Tennesse, Sept. 2, 2021 Tackles: 1, Kent State, Nov. 9, 2022

#### **45 ROCCO HICKS**

All-Purpose Yards: 13, Western Michigan, Nov. 2, 2022 Longest Kick Return: 13, Western Michigan, Nov. 2, 2022

1 ODIEU HILIARE Receptions: 12\*, at Texas Southern, Nov. 13, 2021 Receiving Yards: 246, at Toledo, Nov. 15, 2022 Rush attempts: 2, at UCLA, Sept. 3, 2022 Rush attempts: 2, at UCLA, Sept. 3, 2022
Eastern Kentucky, Sept. 10, 2022
Rushing yards: 5, Eastern Kentucky, Sept. 10, 2022
Long rush: 5, at UCLA, Sept. 3, 2022
Long reception: 66\*, at Grambling, Oct. 2, 2021
Receiving IDs: 2\*, 4x, last at Toledo, Nov. 15, 2022
Kick return yards: 28, Kent State, Nov. 9, 2022

\*- while at Alabama A&M

#### **36 JORDAN JACKSON**

Rush attempts: 3, Kent State, Nov. 9, 2022 Rush yards: 5, Kent State, Nov. 9, 2022

#### **25 JAYLEN JENNINGS**

Rush attempts: 6, at Mississippi State, Sept. 24, 2022 Rush yards: 28, at Mississippi State, Sept. 24, 2022 Long rush: 8, at Mississippi State, Sept. 24, 2022

#### **20 JAMAL JOHNSON**

Receptions: 3, three times, last Toledo, Nov. 10, 2021
Receiving Yards: 44, at Tennesse, Sept. 2, 2021
Long Reception: 31, at Tennesse, Sept. 2, 2021
Receiving TDs: 1, Toledo, Nov. 10, 2021 Rush attempts: 14, at Akron, Oct. 1, 2022 Rushing yards: 73, at Akron, Oct. 1, 2022 Long rush: 24, at Akron, Oct. 1, 2022 All-Purpose Yards: 77, at Akron, Oct. 1, 2022

#### 19TA'RON KEITH

Rush attempts: 13, Eastern Kentucky, Sept. 10, 2022 Rushing yards: 61, Eastern Kentucky, Sept. 10, 2022 Receptions: 8, Marshall, Sept. 17, 2022 Receiving yards: 64, at Toledo, Nov. 15, 2022 Long reception: 42, at Toledo, Nov. 15, 2022 Receiving TD: 1, 4x, last at Toledo, Nov. 15, 2022 Total offense attempts: 18, Eastern Kentucky, Sept. 10, 2022 Total offense yards: 120, Eastern Kentucky, Sept. 10, 2022 All-Purpose Yards: 165, Western Michigan, Nov. 2, 2022 Longest Kick Return: 83, Western Michigan, Nov. 2, 2022 Tackles: 1, at Mississippi State, Sept. 24, 2022 at Central Michigan, Oct. 22, 2022

#### **2 JAVONTE KINSEY**

Points scored: 6, at Ohio, Nov. 28, 2020 Touchdowns: 1, at Ohio, Nov. 28, 2020 Receptions: 1, three times, last at UCLA, Sept. 3, 2022 Receiving yards: 26, at Ohio, Nov. 28, 2020 Receiving TDs: 1, at Ohio, Nov. 28, 2020 Long reception: 26, at Ohio, Nov. 28, 2020 All-purpose yards: 26, at Ohio, Nov. 28, 2020

93 MASON LAWLER
Points scored: 10, at Central Michigan, Oct. 22, 2022
at Toledo, Nov. 15, 2022 Kick PATs: 6, Eastern Kentucky, Sept. 10, 2022 Points by kicking: 10, at Central Michigan, Oct. 22, 2022 at Toledo, Nov. 15, 2022

Field goals made: 2, at Central Michigan, Oct. 22, 2022 at Toledo, Nov. 15, 2022 Field goal attempts: 2, 4x, last at at Toledo, Nov. 15, 2022 Longest field goal: 45, Eastern Kentucky, Sept. 10, 2022 Punt attempts: 3, at Akron, Dec. 05, 2020 Punt yards: 79, at Akron, Dec. 05, 2020 Longest punt: 48, at Tennesse, Sept. 2, 2021 Tackles: 3, Akron, Nov. 02, 2019

#### 9 GRIFFIN LITTLE

Receptions: 1, 3x, last at Mississippi State, Sept. 24, 2022 Receiving Yards: 13, at Mississippi State, Sept. 24, 2022 Long Reception: 13, at Mississippi State, Sept. 24, 2022

#### 3 MATT MCDONALD

Points scored: 36, Eastern Kentucky, Sept. 10, 2022 Total Touchdowns: 6, Eastern Kentucky, Sept. 10, 2022 Rush attempts: 11, Buffalo, Oct. 8, 2022 Rush yards: 75, at Northern Illinois, Oct. 16, 2021 Rush TDs: 2, at Minnesota, Sept. 25, 2021 Long rush: 49, at Northern Illinois, Oct. 16, 2021 Pass attempts: 45, at Kent State, Oct. 2, 2021
Pass completions: 31, Kent State, Nov. 9, 2022 Pass yards: 395, at Toledo, Nov. 15, 2022 rass yards: 395, at Ioledo, Nov. 15, 2022
Pass TDs: 5, Eastern Kentucky, Sept. 10, 2022
Had intercepted: 3, at Ohio, Nov. 28, 2020
at Ohio, Nov. 22, 2022
Long pass: 81, at Buffalo, Oct. 30, 2021
Total offense attempts: 55, at Kent State, Oct. 2, 2021
Total offense yards: 383, at Toledo, Nov. 15, 2022

#### **80 JAEDYN MCKINSTRY**

Receptions: 3, at Tennesse, Sept. 2, 2021 Receiving Yards: 22, at Tennesse, Sept. 2, 2021 Long Reception: 12: at Tennesse, Sept. 2, 2021 All-Purpose Yards: 22, at Tennesse, Sept. 2, 2021

#### **5 NICK MOSLEY**

Rushing TDs: 1, at Kent State, Oct. 2, 2021; Eastern Michigan, Oct. 23, 2021 Rushes: 14, at Miami, Nov. 16, 2021 Rushing Yards: 90, at Miami, Nov. 16, 2021 Long Rush: 26, at Miami, Nov. 16, 2021 Receptions: 1, at Miami, Nov. 16, 2021
at UCLA, Sept. 3, 2022
Receiving Yards: 7, at UCLA, Sept. 3, 2022
Long Reception: 7, at UCLA, Sept. 3, 2022
Total Offense attempts: 15, at Miami, Nov. 16, 2021

Total offense yards: 94, at Miami, Nov. 16, 2021 Kick return yards: 21, at Toledo, Nov. 15, 2022 Tackles: 1, Marshall, Sept. 17, 2022

#### **OFFENSIVE - KICKER CAREER HIGHS**

12 CAMDEN ORTH
Pass attempts: 36\*, Duquesne, Nov. 6, 2021
Pass Completions: 22\*, Wagner, Oct. 30, 2021
Pass Yards: 348\*, Duquesne, Nov. 6, 2021
Rush Yards: 34\*, at Central Conn. St., Oct. 23, 2021
Passing TDs: 3\*, Wagner, Oct. 30, 2021

\*- while at LIU

#### **18 AUSTIN OSBORNE**

Receptions: 8, at Tennesse, Sept. 2, 2021 Receiving TDs: 1, at Northern Illinois, Oct. 16, 2021 Receiving Yards: 69, Murray State, Sept. 18, 2021 Long Reception: 36, at Northern Illinois, Oct. 16, 2021 All-Purpose Yards: 69, Murray State, Sept. 18, 2021

#### 28 JAISON PATTERSON

Rush attempts: 18, 3x, last at Central Mich., Oct. 22, 2022
Rush yards: 101, at Central Michigan, Oct. 22, 2022
Long rush: 36, at Central Michigan, Oct. 22, 2022
Rushing TD: 1, three times, last vs. EKU, Sept. 10, 2022 Rushing 1D: 1, three times, last vs. ENO, sept. 10, 20 Long Rushing TD: 2, Murray State, Sept. 18, 2021 Eastern Kentucky, Sept. 10, 2022 Receptions: 3, Eastern Michigan, Oct. 23, 2021 Receiving Yards: 27, Eastern Michigan, Oct. 23, 2021 Long Reception: 13, Eastern Michigan, Oct. 23, 2021 All-Purpose Yards: 71, Kent State, Nov. 9, 2022

#### **14 JAKE ROGERS**

Punt Return Yards: 27, at Central Michigan, Oct. 22, 2022 Long Punt Return: 27, at Central Michigan, Oct. 22, 2022

#### **35 OWEN ROZNAC**

Points scored: 12, West Virginia State, Oct. 20, 2018 Kick PATs: 6, Fairmont State, Oct. 16, 2021;

Concord, Oct. 12, 2019
Points by kicking: 12, West Virginia State, Oct. 20, 2018 Field goals made: 3, West Virginia State, Oct. 20, 2018; UVA Wise, Sept. 22, 2018 Field goal attempts: 4, at Alderson Broaddus, Sept. 11, 2021

Longest field goal: 46, Notre Dame (OH), Sept. 11, 2019;

Bloomsburg, Nov. 3, 2018 Punt attempts: 8, UNC Pembroke, Oct. 30, 2021; at Concord, Oct. 9, 2021

Punt yards: 298, UNC Pembroke, Oct. 30, 2021; at Concord, Oct. 9, 2021 Longest punt: 78, at Glenville State, April 10, 2021 Tackles: 1, seven times, last at Frostburg State, Nov. 13, 2021

#### **88 CHRISTIAN SIMS**

Points scored: 12, at Buffalo, Oct. 30, 2021 Touchdowns: 2, at Buffalo, Oct. 30, 2021 Receptions: 8, South Alabama, Sept. 11, 2021 Receiving yards: 103, at Buffalo, Oct. 30, 2021
Receiving TDs: 2, at Buffalo, Oct. 30, 2021
Long reception: 81, at Buffalo, Oct. 30, 2021
Rush attempts: 1, 3x, last vs. Western Michigan, Nov. 2, 2022 Rush yards: 5, Western Michigan, Nov. 2, 2022 Long rush: 5, Western Michigan, Nov. 2, 2022 Rushing TDs: 1, at Northern Illinois, Oct. 16, 2021 All-purpose yards: 103, at Buffalo, Oct. 30, 2021 Tackles: 2, at Ohio, Nov. 28, 2020 Central Michigan, Oct. 19, 2019

#### 99 SAMI SIR

Punt attempts: 9, at UCLA, Sept. 3, 2022 Marshall, Sept. 17, 2022 Punt yards: 362, Marshall, Sept. 17, 2022 Longest punt: 61, Buffalo, Oct. 8, 2022

#### **30 PASEAN WIMBERLY**

Rush attempts: 5, Marshall, Sept. 17, 2022 Rush yards: 35, Marshall, Sept. 17, 2022 Punt Return Yards: 10, Eastern Kentucky, Sept. 10, 2022 Tackles: 2, Marshall, Sept. 17, 2022 Blocked punts: 1, 3x, last at Toledo, Nov. 15, 2022

<sup>\*-</sup> while at West Liberty

#### 2022 BOWLING GREEN FOOTBALL

#### 23 DARREN ANDERS

Tackles: 14, Buffalo, Nov. 17, 2020

at Tennesse, Sept. 2, 2021 Sacks: 1.0, five times, last vs. Miami (OH), Oct. 15, 2022 Tackles for loss: 1.5, four times, last Akron, Oct. 9, 2021 Fumbles forced: 1, 3x, last vs. Western Mich., Nov. 2, 2022 Fumbles recovered: 1, 4x, last vs. Western Mich., Nov. 2, 2022 Pars breakups: 2, Miami (OH), Oct. 15, 2022 Interceptions: 1, South Alabama, Sept. 11, 2021 Long INT Return: 27, South Alabama, Sept. 11, 2021 INT Return for TD: 1, South Alabama, Sept. 11, 2021

#### **0 JORDAN ANDERSON**

Interceptions: 1, five times, last vs. EKU, Sept. 10, 2022 Tackles: 12, at Buffalo, Nov. 29, 2019 (7-5) Sacks: 1.0, Toledo, Oct. 12, 2019 (1-0)
Tackles for loss: 1.5, Kent State, Nov. 10, 2020 (1-0) Fumbles forced: 1, at Western Michigan, Oct. 26, 2019 Fumbles recoverd: 1, 3x, last at Toledo, Nov. 15, 2022 Pass breakups: 2, Toledo, Oct. 12, 2019 Central Michigan, Oct. 19, 2019

#### 3 CHRIS BACON

Tackles: 10, Eastern Kentucky, Sept. 10, 2022
at Ohio, Nov. 22, 2022
Tackles for loss: 1.0\*, 4x, last vs. Louisiana, Sept. 19, 2020
Fumbles forced: 1\*, at NC State, Sept. 8, 2018

at Toledo, Nov. 15, 2022 Pass breakups: 1\*, 4x, last vs. Miami (OH), Oct. 15, 2022 QB Hurries: 1, Kent State, Nov. 9, 2022

\*- while at Georgia State

#### **6 BRYCE BRAND**

Tackles: 7, at Minnesota, Sept. 25, 2021 Sacks: 1.0, at Rutgers, Oct. 5, 2019 Tackles for Loss: 3.0, at Rutgers, Oct. 5, 2020 Pass Breakups: 1, Marshall, Sept. 17, 2022 Buffalo, Oct. 8, 2022

#### 11 KARL BROOKS

All-purpose yards: 33, Akron, Nov. 02, 2019 Interceptions: 1, Akron, Nov. 02, 2019 Long interception return: 33, Akron, Nov. 02, 2019 Tackles: 9, Eastern Kentucky, Sep 15, 2018 Sacks: 3.0, at Central Michigan, Oct. 22, 2022 Tackles for loss: 4.0, at Toledo, Nov. 15, 2022
Fumbles forced: 1, 5x, last vs. Western Mich., Nov. 2, 2022
Fumbles recovered: 1, Marshall, Sept. 17, 2022 Pass breakups: 1, 3x, last at Mississippi State, Sept. 24, 2022

#### **60 DONTREZ BROWN**

Tackles: 4, Kent State, Nov. 9, 2022 at Toledo, Nov. 15, 2022 Sacks: 1.0, at Buffalo, Oct. 30, 2021 at Toledo, Nov. 15, 2022 Tackles for loss: 2.0, at Toledo, Nov. 15, 2022 Fumbles recovered: 1, Miami (OH), Oct. 15, 2022

#### 12 JB BROWN

Tackles: 8, at UCLA, Sept. 3, 2022 Tackles for loss: 1.5, at UCLA, Sept. 3, 2022 Kent State, Nov. 9, 2022 Sacks: 1, Eastern Kentucky, Sept. 10, 2022 Fumbles Recovered: 1, at Tennesse, Sept. 2, 2021 at Akron, Oct. 1, 2022 Fumbles Forced: 2, Marshall, Sept. 17, 2022

Pass Breakups: 1, at Mississippi State, Sept. 24, 2022

#### 18 JALEN BURTON

Tackles: 5, three times, last vs. Marshall, Sept. 17, 2022 Tackles for loss: 1.0, at Northern Illinois, Oct. 16, 2021; at Buffalo, Oct. 30, 2021

Interceptions: 1, at Akron, Oct. 1, 2022 Long INT Return: 29, at Akron, Oct. 1, 2022 INT returned for TD: 1, at Akron, Oct. 1, 2022 Fumbles forced: 1, at Northern Illinois, Oct. 16, 2021 Pass Breakups: 2, at Buffalo, Oct. 30, 2021

#### **26 DAVION DANIELS**

Tackles: 10, at UCLA, Sept. 3, 2022 Forced fumbles: 1, at UCLA, Sept. 3, 2022

32 PATRICK DAY Tackles: 6, Kent State, Nov. 10, 2020
Eastern Kentucky, Sept. 10, 2022
Sacks: 1.0, Kent State, Nov. 10, 2020 at Central Michigan, Oct. 22, 2022 Tackles for loss: 1.5, Kent State, Nov. 10, 2020 Forced Fumbles: 1, Eastern Michigan, Oct. 23, 2021 at Central Michigan, Oct. 22, 2022 Fumbles recovered: 1, at UCLA, Sept. 3, 2022

Pass Breakups: 1, 3x, last vs. Kent State, Nov. 9, 2022 Blocked Punt Return for TD: 1, at Toledo, Nov. 15, 2022

#### **7 DAVON FERGUSON**

Tackles: 17, at Northern Illinois, Oct. 16, 2021 Fumbles forced: 1, vs. Texas Tech, Oct. 26, 2019; Akron, Oct. 9, 2021 Sacks: 2, at Minnesota, Sept. 25, 2021

Tackles for loss: 2.0 vs. Murray State, Sept. 18, 2021; at Minnesota, Sept. 25, 2021

Interceptions: 1, at West Virginia, Oct. 6, 2018 Pass Breakups: 2, vs. South Alabama, Sept. 11, 2021 vs. Murray State, Sept. 18, 2021

#### **56 WALTER HAIRE**

Tackles: 7, at Kent State, Oct. 2, 2021 Sacks: 1.0, 5x, last at Central Michigan, Oct. 22, 2022 Tackles for loss: 2.0, 3x, last at Central Mich., Oct. 22, 2022 Interceptions: 1, at Central Michigan, Oct. 22, 2022 Long INT Return: 26, at Central Michigan, Oct. 22, 2022

#### **14 DEMETRIUS HARDAMON**

Tackles: 10, at Buffalo, Oct. 30, 2021 Sacks: 2.0, Miami (OH), Oct. 15, 2022 Tackles for Loss: 3.0, Miami (OH), Oct. 15, 2022 Forced fumbles: 1, Miami (OH), Oct. 15, 2022 Fumbles Recovered: 1, at Central Michigan, Oct. 22, 2022 Fumbles Recovered for TD: 1, at Central Mich., Oct. 22, 2022 Long Fumble Return: 45, at Central Mich., Oct. 22, 2022 QB Hurries: 2, at Miami, Nov. 16, 2021 Blocked Kicks: 1, at Miami, Nov. 16, 2021

#### **54 ANTHONY HAWKINS**

Tackles: 10, at Buffalo, Oct. 30, 2021 Sacks: 1.0, at Buffalo, Oct. 30, 2021 Buffalo, Oct. 8, 2022

Tackles for loss: 1.5, Miami (OH), Oct. 15, 2022 at Toledo, Nov. 15, 2022 Pass breakups: 1, at Toledo, Nov. 04, 2020; at UCLA, Sept. 3, 2022

#### **2 BROCK HORNE**

Tackles: 15, at Buffalo, Oct. 30, 2021 Sacks: 1, at Minnesota, Sept. 25, 2021 Marshall, Sept. 17, 2022 Tackles for loss: 1.5, Akron, Oct. 9, 2021 Forced Fumbles: 1, at Minnesota, Sept. 25, 2021 Interceptions: 1, vs. Murray State, Sept. 18, 2021
Pass Breakups: 1, at Kent State, Oct. 2, 2021 QB Hurries: 1, at Kent State, Oct. 2, 2021

#### **30 CASHIUS HOWELL**

Tackles: 5, at Miami, Nov. 16, 2021 Tackles for loss: 1, at Mississippi State, Sept. 24, 2022 Sacks: 1, at Mississippi State, Sept. 24, 2022 Pass Breakups: 1, at Mississippi State, Sept. 24, 2022 Fumbles Recovered: 1, at Central Mich., Oct. 22, 2022 Long Fumble Return: 7, at Central Mich., Oct. 22, 2022

#### **20 JALEN HUSKEY**

Tackles: 2, Buffalo, Oct. 8, 2022

#### 4 DESHAWN JONES JR.

Tackles: 6, at Mississippi State, Sept. 24, 2022 Tackles for Loss: 1.0, Marshall, Sept. 17, 2022 Western Michigan, Nov. 2, 2022 Interceptions: 1, at Miami, Nov. 16, 2021 at Toledo, Nov. 15, 2022 Pass Breakups: 2, at Akron, Oct. 1, 2022

#### **38 DIERRE KELLY**

Tackles: 4, atToledo, Nov. 15, 2022 Tackles for Loss: 1.0, at Kent State, Oct. 2, 2021 Marshall, Sept. 17, 2022 Sacks: 1, Marshall, Sept. 17, 2022

#### 19 DARIUS LORFILS

Tackles: 1, 5x, last at Toledo, Nov. 15, 2022 Fumbles Forced: 1, at Central Michigan, Oct. 22, 2022

#### 15 AVI McGARY

Tackles: 2, 3x, last at Central Mich., Oct. 22, 2022

#### 90 DAVONTE MILES

Tackles: 1, at Mississippi State, Sept. 24, 2022 Tackles for Loss: 0.5, at Mississippi State, Sept. 24, 2022

#### **46 JAMES MILLER**

Blocked punts: 1, Marshall, Sept. 17, 2022

#### 24 DIEGO NERI

Tackles: 6, at Kent State, Oct. 2, 2021

#### **DEFENSIVE CAREER HIGHS**

#### **10 JORDAN OLADOKUN**

Tackles: 4, Western Michigan, Nov. 2, 2022 at Toledo, Nov. 15, 2022 Tackles for Loss: 1.0, Western Michigan, Nov. 2, 2022 Fumbles recovered: 1, Buffalo, Oct. 8, 2022 Pass Breakups: 2, Marshall, Sept. 17, 2022 at Central Mich., Oct. 22, 2022

#### 33 JORDAN PORTER

Tackles: 4, Kent State, Nov. 10, 2020 Sacks: 1.0, 3x, last at Akron, Oct. 1, 2022 Tackles for loss: 1.0, 4x, last at Akron, Oct. 1, 2022 Forced Fumbles: 1, at Akron, Oct. 1, 2022 QB Hurries: 1, Eastern Michigan, Oct. 23, 2021 Buffalo, Oct. 8, 2022

#### **35 BILLIE ROBERTS**

Tackles: 3, 3x, last vs. Buffalo, Oct. 8, 2022 Sacks: 0.5, Akron, Oct. 9, 2021 Tackles for loss: 2.0, at Miami, Nov. 16, 2021 Pass breakups: 2, at Minnesota, Sept. 25, 2021

#### **13 CHARLES ROSSER**

Tackles: 2, five times, last vs. Marshall, Sept. 17, 2022 Tackles for loss: 1, at Northern Illinois, Oct. 16, 2021 Fumbles Recovered: 1, 3x, last at Central Mich., Oct. 22, 2022

#### 99 ALI SAAD

Tackles: 3, at Kent State, Oct. 2, 2021 Tackles for Loss: 1, at Kent State, Oct. 2, 2021

#### 21 MARCUS SHEPPARD

Tackles: 4, at Akron, Dec. 05, 2020

#### 8TRENT SIMMS

Tackles: 11, Toledo v. Nov. 10, 2021 Tackles for Loss: 0.5, Marshall, Sept. 17, 2022 Interceptions: 1, Marshall, Sept. 17, 2022 at Toledo, Nov. 15, 2022 Long INT Return: 1, Marshall, Sept. 17, 2022 QB Hurries: 1, Buffalo, Oct. 8, 2022 Pass breakups: 1, Kent State, Nov. 9, 2022

#### 22 JOSEPH SIPP JR.

Tackles: 10, at UCLA, Sept. 3, 2022

#### 9 BLAINE SPIRES

Tackles: 6, at Tennesse, Sept. 2, 2021 Sacks: 1.0, Eastern Kentucky, Sept. 10, 2022
Tackles for loss: 2.0, Kent State, Nov. 10, 2020 (2-0) QB Hurry: 1, Akron, Oct. 9, 2021; Eastern Michigan, Oct. 23, 2021 Pass Breakups: 1, Toledo v. Nov. 10, 2021 Eastern Kentucky, Sept. 10, 2022

#### **52 KITIONETAU**

Tackles: 4, at Ohio, Nov. 22, 2022 Tackles for Loss: 0.5, at Mississippi State, Sept. 24, 2022 Forced fumbles: Buffalo, Oct. 8, 2022

#### 17 DJTAYLOR

Tackles: 12, at Ohio, Nov. 22, 2022 Sacks: 1.0\*, Clemson, Oct. 6, 2018 Buffalo, Oct. 8, 2022
Tackles for loss: 2.0\*, vs. Memphis, Dec. 22, 2018
Forced Fumbles: 1\*, Florida State, Sept. 18, 2021
Pass Breakups: 2\*, at Duke, Nov. 24, 2018
Interceptions: 1, at UCLA, Sept. 3, 2022 Kent State, Nov. 9, 2022 Long INT Return: 24, at UCLA, Sept. 3, 2022

#### **37 VICTOR VAZQUEZ**

Tackles: 1, three times, last at Miami, Nov. 16, 2021

#### **51 CHRIS WILLIAMS**

Tackles: 1, Kent State, Nov. 9, 2022

#### **34 ADRIAN WILSON**

Tackles: 2, three times, last at Ohio, Nov. 22, 2022

<sup>\*-</sup> while at Wake Forest

| LONGESTTOUCHDOWN RUN |                                 |      |  |  |
|----------------------|---------------------------------|------|--|--|
| Yards                | Name/Opponent                   | Year |  |  |
| 96                   | Anthon Samuel vs. Miami         | 2011 |  |  |
| 95                   | Matt Domer at Ball State        | 2015 |  |  |
| 93                   | Mike McGee vs. Central Michigan | 1987 |  |  |
| 89                   | Mike McGee vs. Ball State       | 1987 |  |  |
| 88                   | P.J. Pope vs. Western Michigan  | 2004 |  |  |

| LONGEST | <b>NON-SCORING</b> | RUN |
|---------|--------------------|-----|
|---------|--------------------|-----|

| Yards | Name/Opponent              | Year |
|-------|----------------------------|------|
| 78    | B.J. Lane vs. Ball State   | 2003 |
| 71    | Chris Bullock vs. Akron    | 2009 |
| 69    | Fred Coppet vs. Ball State | 2014 |
| 65    | Andy Sahm vs. Kansas       | 2002 |
| 64    | Jeff Davis vs. Richmond    | 1984 |

#### LONGESTTOUCHDOWN PASS

| Yards | Name/Opponent                                  | Year |
|-------|--|------|
| 96    | Mark Miller to Dave Dudley vs. San Diego State | 1976 |
| 94    | Eric Smith to Ronald Heard vs. Ohio            | 1988 |
| 94    | Matt Johnson to Roger Lewis vs. Memphis        | 2015 |
| 92    | Matt Johnson to Ryan Burbrink, vs. Kent State  | 2013 |
| 91    | Josh Harris to Charles Sharon vs. Kent State   | 2003 |

#### LONGEST NON-SCORING PASS

| Yards | Name/Opponent                               | Year    |
|-------|---|---------|
| 78    | Bob Niemet to Robert Redd vs. Akron         | 1998    |
| 77    | Josh Harris to James Hawkins vs. Purdue     | 2003    |
| 76    | Matt Schilz to Kamar Jorden vs. Miami       | 2010    |
| 74    | Vern Wireman to Bob Zimpfer vs. Utah State  | 1969    |
| 69    | Mark Miller to John Park vs. TennChattanoog | ja 1977 |
| 69    | James Morgan to Scott Miller vs. Ohio       | 2017    |
|       |   |         |

| LUNG  | SI NICKUFF RETURN                    |      |
|-------|--------------------------------------|------|
| Yards | Name/Opponent                        | Year |
| 96*   | Clint Stephens vs. Ball State        | 2014 |
| 94*   | BooBoo Gates vs. Pittsburgh          | 2013 |
| 94*   | Leon Weathersby vs. Western Michigan | 1997 |
| 93*   | B.J. Lane vs. Ball State             | 2004 |
| 93*   | Roger Reynolds vs. Kent              | 1961 |
|       |                                      |      |

#### LONGEST PUNT RETURN

I ONICECT VICYOEE DETLIDN

| Yards | Name/Opponent                         | Year |
|-------|---------------------------------------|------|
| 100*  | Courtney Davis vs. Kent               | 1996 |
| 91*   | Richard Lowry vs. Grosse Ile          | 1942 |
| 86*   | Bob Zimpfer vs. Ball State            | 1968 |
| *08   | BooBoo Gates vs. Rhode Island         | 2012 |
| 79*   | Charles Sharon vs. Southeast Missouri | 2004 |
| 79    | Corey Partridge vs. Temple            | 2005 |

#### LONGEST PASS INTERCEPTION

| Yds. | Name/Opponent              | Year |
|------|----------------------------|------|
| 90*  | Rodney Lash vs.Toledo      | 1948 |
| 88   | Julius Livas vs. Miami     | 1971 |
| 85*  | DernardTurner              | 2015 |
| 82   | BooBoo Gates vs. Ohio      | 2013 |
| 82*  | Robert Lorenzi vs. Buffalo | 2010 |
|      |                            |      |

#### **LONGEST PUNT**

| Yds. | Name/Opponent                 | Year |
|------|-------------------------------|------|
| 95   | Macs Leitman vs. Bluffton     | 1928 |
| 82   | Joseph Davidson atToledo      | 2016 |
| 81   | Brian Schmiedebusch vs. Idaho | 2011 |
| 81   | Cris Shale vs. Ohio           | 1990 |
| 79   | Joseph Davidson at Ohio       | 2016 |
| 79   | Nick lovinelli vs. Pittsburgh | 2008 |
| 79   | Jim Phelps vs. Toledo         | 1982 |
|      |                               |      |

#### LONGEST FIELD GOAL

| Yds. | Name/Opponent                      | Year |
|------|------------------------------------|------|
| 60   | Derek Schorejs vs. Toledo          | 1995 |
| 56   | Gehad Youssef vs. Western Michigan | 1983 |
| 52   | Derek Schorejs vs. Akron           | 1995 |
| 52   | Shaun Suisham vs. Ohio             | 2004 |
| 52   | TylerTate vs. Northern Illinois    | 2013 |
| 52   | TylerTate at Western Kentucky      | 2014 |
| 52   | Nate Needham at Kent State         | 2021 |

\*resulted in a touchdown

#### THE LAST TIME

A BG Player Returned a Kickoff for a Touchdown
Clint Stephens (96 yards), vs. Ball State, Nov. 28, 2014
An Opposing Player Returned a Kickoff for a Touchdown
Trayvon Rudolph (100 yards), at NIU, Oct. 16, 2021
A BG Player Returned a Punt for a Touchdown
Ryan Burbrink (75 yards), vs. VMI, Sept. 6, 2014
An Opposing Player Returned a Punt for a Touchdown
William Likely (85 yards), at Maryland, Sept. 12, 2015
A BG Player Returned an Interception for a Touchdown
Jalen Burton (29 yards), at Akron, Oct. 1, 2022
An Opposing Player Returned an Interception for a TD
Marvin Pierre (Kent State), 33 yards, Nov. 9, 2022
A BG Player Returned a Fumble for a Touchdown
Demetrius Hardamon (45 yards), at Central Michigan, of the state of the st

A BG Player Returned a Fumble for a Touchdown
Demetrius Hardamon (45 yards), at Central Michigan, Oct. 22, 2022

An Opposing Player Returned a Fumble for aTD
James Patterson (97 yards), vs. Buffalo, Oct. 1, 2022

A BG Player Returned a Blocked Punt for a Touchdown
Patrick Day (0 yards), at Toledo, Nov. 15, 2022

An Opposing Player Returned a Blocked Punt for aTD
David Carter 42 yards (Faster Michigan), Oct. 23, 2021

Patrick Day (0 yards), at Toledo, Nov. 15, 2022

An Opposing Player Returned a Blocked Punt for a TD
David Carter, 42 yards (Eastern Michigan), Oct. 23, 2021

A BG Player Blocked a Punt for a Safety
Patrick Day, vs. South Alabama, Sept. 11, 2021

A BG Player Blocked a Punt
PaSean Wimberly, at Toledo, Nov. 15, 2022

A BG Player Rushed for 100 or more yards
Jaison Patterson at Central Michigan, October 22, 2022 (18/101)

A BG Player Rushed for 200 or more yards
Willie Geter vs. Kent State, October 20, 2007 (22/203)

An Opponent Rushed for 200 or more yards
Jay Ducker (NIU), Oct. 18, 2021 (33/210)

An Opponent Threw for 400 or more yards in a Game
Will Rogers (Mississippi State), Sept. 24, 2022 (409)

An Opponent Threw for Six Touchdowns in a Game
Will Rogers (Mississippi State), Sept. 24, 2022 (6)

An Opponent Threw for Five Touchdowns in a Game
Will Rogers (Mississippi State), Sept. 24, 2022 (6)

An Opponent Threw for Four Touchdowns in a Game
Will Rogers (Mississippi State), Sept. 24, 2022 (6)

An Opponent Threw for Four Touchdowns in a Game
Usil Rogers (Mississippi State), Sept. 24, 2022 (6)

A BG Player Had Two Interceptions in a Game
Deshawn Jones Jr. vs. Ohio, Nov. 25, 2021 (2)

A BG Player Had Three Interceptions in a Game
Jamsen Patton vs. Northern Illinois, Oct. 25, 2003

An Opposing Player Had Three Interceptions in a Game
Jamie Silva (Boston College), Oct. 6, 2007

A BG Player Threw for Five Touchdowns in a Game
Matt McDonald vs. Eastern Kentucky, Sept. 10, 2022

A BG Player Threw for Four Touchdowns in a Game
Matt McDonald vs. Eastern Kentucky, Sept. 10, 2022

A BG Player Threw for Three Touchdowns in a Game Matt McDonald at Toledo, Nov. 15, 2022

A BG Player Caught Two Touchdowns in a Game Odieu Hiliare at Toledo, Nov. 15, 2022

Two BG Players Rushed for 100 or more yards in a Game Andrew Clair (121)

Josh Cleveland (117), at Miami, Oct. 7, 2017

Three BG Players Rushed for 100 or more yards in a Game Fred Connet (160)

Fred Coppet (160) Josh Cleveland (109) Donovan Wilson (107), vs. Buffalo, Nov. 25, 2016

Donovan Wilson (107), vs. Butfalo, Nov. 25, 2016

Two BG Players had 100 or more receiving yards
Tyrone Broden (110)
Christian Sims (103), at Buffalo, Oct. 30, 2021

Three BG Players had 100 or more receiving yards in a Game
Roger Lewis (148)
Ryan Burbrink (132)
Ronnie Moore (109), vs. UMass, Sept. 27, 2014

A BG Player Rushed for 100 or more yards and a BG Players had 100 or

more receiving yards
at Central Michigan, Oct. 22, 20222; Jaison Patterson (101 rushing yards),
Odieu Hiliare (105 receiving)

A BG Player Rushed for 100 or more yards and Two BG Players had 100

or more receiving yards at Buffalo, Oct. 30, 2021; Terion Stewart (170 rushing yards), Tyrone Broden (110 receiving), Christian Sims (103 receiving) A BG Player Passed for 300 or more yards in a Game Matt McDonald (308), vs. South Alabama, Sept. 11, 2021

Matt McDonald (308), vs. South Alabama, Sept. 11, 2021

BG forced a safety
vs. Ohio, Nov. 26, 2021

BG Blocked two kicks in a Game
vs. Akron, Oct. 9, 2021; DevinTaylor (FG) and Sy Dabney (Punt)

Three BG Players Recorded 10+ Tackles
vs. Toledo, Nov. 10, 2021; Darren Anders (12),
Trent Simms (11), Brock Horne (10)

Four BG Players Recorded 10+ Tackles
at Buffalo, Oct. 30, 2021; Brock Horne (15), Darren Anders (12),
Anthony Hawkins (10), Demetrius Hardamon (10)

A BG Lineman Intercepted a Pass
Walter Haire, at Central Michigan, Oct. 22, 2022

A BG Linebacker Intercepted a Pass
DJ Taylor, vs. Kent State, Nov. 9, 2022





# 131 Teams 10 Conferences 42 Bowls 25 Awards

**collegepressbox** is the official media website for Division I football

Access and download game notes, quotes, statistics, media guides, headshots, logos and more for all FBS schools, conferences, postseason games, awards and the College Football Playoff

For access, please register for an account at: collegepressbox.com/register



