2022 TOLEDO STATISTICS - TEAM



Team Statistics

	UT	ОРР
Scoring	417	332
Points per game	32.1	25.5
Points Off Turnovers	58	55
First Downs	281	224
Rushing	118	103
Passing	132	108
Penalty	31	13
Rushing Yardage	2314	1903
Yards gained rushing	2639	2273
Yards lost rushing	325	370
Rushing attempts	526	503
Average per rush	4.4	3.8
Average per game	178.0	146.4
TDs Rushing	22	24
Passing Yardage	2961	2411
Comp-Att-Int	228-410-15	221-408-12
Average per pass	7.2	5.9
Average per catch	13.0	10.9
Average per game	227.8	185.5
TDs Passing	30	15
Total offense	5275	4314
Total plays	936	911
Average per play	5.6	4.7
Average per game	405.8	331.8
Kick returns: #-Yards	21-341	48-1035
Punt returns: #-Yards	28-224	8-40
Int returns: #-Yards	12-87	15-89
Kick return average	16.2	21.6
Punt return average	8.0	5.0
Int return average	7.3	5.9
Fumbles-Lost	20-10	13-5
Penalties-Yards	89-715	97-898
Average per game	55.0	69.1
Punts-Yards	67-2513	90-3504
Average per punt	37.5	38.9
Net punt average	35.9	35.3
Kickoffs-Yards	79-4761	61-3684
Average per kick	60.3	60.4
Net kick average	38.6	40.1
Time of possession / game	29:08	30:53
3rd-down conversion	74/192	72/213
3rd-down pct	39%	34%
	1 0/ 1/2/2	JT /0

2022 TOLEDO STATISTICS - TEAN



	UT	OPP
4rd-down pct	62%	42%
Sacks by-Yards	32-208	24-159
Misc Yards	0	0
Touchdowns scored	54	42
Field goals - attempts	13-17	12-15
On-Side kicks	0-1	0-0
Red-zone scores	(43-49) 88%	(33-38) 87%
Red-zone touchdowns	(35-49) 71%	(27-38) 71%
PAT-attempts	(54-54) 100%	(36-37) 97%
2-point conversion-attempts	(0-0) 0%	(4-5) 80%
Attendance	117339	182293
Games / Avg per game	6/19557	6/30382
Neutral site games	-	1/15550

Score by Periods

Team	1st	2nd	3rd	4th	ОТ	TOT
Toledo	76	155	65	121	0	417
Opponents	87	86	58	101	0	332

2022 TOLEDO STATISTICS : INDIVIDUAL



Rushing

ivasiiiig									
Player	gp	att	gain	loss	net	avg	td	lg	avg/g
Jacquez Stuart	13	111	694	35	659	5.9	4	48	50.7
Dequan Finn	11	113	725	117	608	5.4	8	38	55.3
Peny Boone	12	110	429	11	418	3.8	3	16	34.8
Micah Kelly	12	113	425	49	376	3.3	1	24	31.3
Tucker Gleason	8	42	243	58	185	4.4	3	27	23.1
Willie Shaw III	6	19	68	8	60	3.2	1	17	10.0
Jordan Lowe	7	2	37	0	37	18.5	1	29	5.3
Devin Maddox	12	5	17	5	12	2.4	0	7	1.0
Judge Culpepper	13	1	1	0	1	1.0	0	1	0.1
Team	13	10	0	42	-42	-4.2	0	0	-3.2
Total	13	526	2639	325	2314	4.4	22	48	178.0
Opponents	13	503	2273	370	1903	3.8	24	63	146.4

Passing

Player	gp	effic	comp-att-int	pct	yds	td	lg	avg/g
Dequan Finn	11	137.2	172-291-12	59.1	2127	22	69	193.4
Tucker Gleason	8	124.1	56-118-3	47.5	834	8	57	104.3
Team	13	0.0	0-1-0	0.0	0	0	0	0.0
Total	13	133.1	228-410-15	55.6	2961	30	69	227.8
Opponents	13	110.1	221-408-12	54.2	2411	15	72	185.5

Receiving

Player	gp	no.	yds	avg	td	lg	avg/g
Jerjuan Newton	13	48	788	16.4	9	43	60.6
Devin Maddox	12	38	536	14.1	3	57	44.7
DeMeer Blankumsee	10	37	470	12.7	3	41	47.0
Jamal Turner	13	26	325	12.5	8	69	25.0
Mikel Barkley	11	22	289	13.1	3	39	26.3
Micah Kelly	12	12	68	5.7	1	20	5.7
Peny Boone	12	10	84	8.4	0	28	7.0
Jacquez Stuart	13	9	51	5.7	0	11	3.9
Thomas Zsiros	13	9	192	21.3	1	50	14.8
Lenny Kuhl	13	5	27	5.4	2	8	2.1
Anthony Torres	13	4	46	11.5	0	23	3.5
Ezechiel Tieide	9	2	6	3.0	0	6	0.7
Adam Beale	13	2	30	15.0	0	24	2.3
Larry Stephens	10	2	23	11.5	0	21	2.3
Willie Shaw III	6	1	8	8.0	0	8	1.3
Junior Vandeross III	11	1	18	18.0	0	18	1.6
Total	13	228	2961	13.0	30	69	227.8
Opponents	13	221	2411	10.9	15	72	185.5

Punt Returns

Player	no.	yds	avg	td	lg
Adam Beale	28	224	8.0	0	36
Total	28	224	8.0	0	36
Opponents	8	40	5.0	1	14

Interceptions

Player	no.	yds	avg	td	lg
Quinyon Mitchell	5	51	10.2	2	25
Nate Bauer	2	-3	-1.5	0	0
Maxen Hook	2	16	8.0	0	16
Zachary Ford	1	11	11.0	0	11
Desjuan Johnson	1	12	12.0	0	12
Chris McDonald Jr.	1	0	0.0	0	0
Total	12	87	7.3	2	25
Opponents	15	89	5.9	1	36

Kick Returns

Player	no.	yds	avg	td	lg
Jacquez Stuart	14	259	18.5	0	48
Junior Vandeross III	3	44	14.7	0	22
Jerjuan Newton	2	17	8.5	0	14
Jalen Riven	1	0	0.0	0	0
Nasir Bowers	1	21	21.0	0	21
Total	21	341	16.2	0	48
Opponents	48	1035	21.6	0	46

Fumble Returns

Player	no.	yds	avg	td	lg
Troy Simon	1	22	22.0	0	22
Dyontae Johnson	2	0	0.0	0	0
Darius Alexander	1	0	0.0	0	0
Adrian Woliver	1	0	0.0	0	0
Total	5	22	4.4	0	22
Opponents	10	9	0.9	1	72

2022 TOLEDO STATISTICS INDIVIDUAL



Scoring

Scoring				PAT					
Diaman	A al	£	latala				alara		
Player	td		kick	rush	rcv	pass	axp	sar	
Thomas Cluckey	-	11-15	51-51	-	-	-	-	-	84
Jerjuan Newton	9	-	-	-	-	-	-	-	54
Jamal Turner	8	-	-	-	-	-	-	-	48
Dequan Finn	8	-	-	-	-	-	-	-	48
Jacquez Stuart	4	-	-	-	-	-	-	-	24
Mikel Barkley	3	-	-	-	-	-	-	-	18
Peny Boone	3	-	-	-	-	-	-	-	18
DeMeer Blankumsee	3	-	-	-	-	-	-	-	18
Tucker Gleason	3	-	-	-	-	-	-	-	18
Devin Maddox	3	-	-	-	-	-	-	-	18
Micah Kelly	2	-	-	-	-	-	-	-	12
Quinyon Mitchell	2	-	-	-	-	-	-	-	12
Lenny Kuhl	2	-	-	-	-	-	-	-	12
Thomas Zsiros	2	-	-	-	-	-	-	-	12
Luke Pawlak	-	2-2	3-3	-	-	-	-	-	9
Jordan Lowe	1	-	-	-	-	-	-	-	6
Willie Shaw III	1	-	-	-	-	-	-	-	6
Total	54	13-17	54-54	0	0	0	0	0	417
Opponents	42	12-15	36-37	1	3	3	0	0	332

Field Goals

Player	fg	pct.	01-19	20-29	30-39	40-49	50-99	lg	blk
Thomas Cluckey	11-15	73.3	0-0	3-3	3-5	5-7	0-0	45	0
Luke Pawlak	2-2	100.0	0-0	1-1	0-0	1-1	0-0	44	0
Opponents	12-15	80.0	0-0	2-2	5-6	4-4	1-3	50	0

FG Sequence

Team Name	Toledo	Opponents
LIU	(43),(27),(30)	
Massachusetts	(43),(27)	(24)
San Diego St.	36	(50)
Central Mich.	(45),43	(42)
NIU	(33)	(46)
Kent St.	(43)	(20),35
Buffalo	(39),(23)	57,(40),(42)
Eastern Mich.	(27),(44)	(34)
Ball St.	47	
Bowling Green	36	(39),(35)
Ohio	(44)	56
Western Mich.		(33),(38)

Numbers in (parentheses) indicate field goal was made

Total Offense

Player	g	plays	rush	pass	total	avg/g
Dequan Finn	11	404	608	2127	2735	248.6
Tucker Gleason	8	160	185	834	1019	127.4
Jacquez Stuart	13	111	659	0	659	50.7
Peny Boone	12	110	418	0	418	34.8
Micah Kelly	12	113	376	0	376	31.3
Willie Shaw III	6	19	60	0	60	10.0
Jordan Lowe	7	2	37	0	37	5.3
Devin Maddox	12	5	12	0	12	1.0
Judge Culpepper	13	1	1	0	1	0.1
Team	13	0	-42	0	-42	-3.2
Total	13	936	2314	2961	5275	405.8
Opponents	13	911	1903	2411	4314	331.8

Punting

Player	no.	yds	avg	lg	tb	fc	i20	50+	blk
Jonathon Batzke	62	2440	39.4	91	3	20	11	7	0
Thomas Cluckey	1	48	48.0	48	0	0	1	0	0
Luke Pawlak	1	19	19.0	19	0	0	1	0	0
Team	3	6	2.0	0	0	0	0	0	3
Total	67	2513	37.5	91	3	20	13	7	3
Opponents	90	3504	38.9	64	7	26	24	11	1

Kickoffs

KICKOIIS								
Player	no.	yds	avg	tb	ob	retn	net	ydln
Thomas Cluckey	73	4388	60.1	17	2			
Luke Pawlak	6	373	62.2	2	0			
Total	79	4761	60.3	19	2	49	38.6	26
Opponents	61	3684	60.4	28	2	21	40.1	24

2022 TOLEDO STATISTICS INDIVIDUAL



Team Defense

				Ta	ckles		Sacks	Pass defense		Fumbl	blk	d		
##	Player	gp	ua	а	tot	tfl/yds	no-yds	int-yds brup qbh			fr-yds	kick	saf	
19	Dallas Gant	13	50	63	113	5.5-10			5	2		2		
2	Dyontae Johnson	13	41	62	103	8-41	3-24		3	1	2-0	1		
25	Maxen Hook	11	39	34	73	3-12	1-8	2-16	4	2				
1	Desjuan Johnson	13	26	39	65	16.5-57	5.5-30	1-12		3				
6	Nate Bauer	13	31	26	57	3.5-16	1-6	23	4	1				
7	Zachary Ford	13	27	29	56	4.5-14	2-9	1-11	6					
91	Jamal Hines	13	21	34	55	9-51	6.5-48		6	10		1		\Box
95	Judge Culpepper	13	12	31	43	4-16	1-6			1		1		
27	Quinyon Mitchell	13	25	14	39	3.5-10		5-51	20					\Box
13	Chris McDonald Jr.	11	24	13	37	1-1		1-0	4					
42	Jackson Barrow	13	11	18	29	1.5-6								\Box
5	Nate Givhan	10	11	14	25	5.5-32	4-29			1				
85	Adrian Woliver	12	9	15	24	6-28	4.5-27		1	1	1-0	1		\Box
11	Ronald Delancy III	11	18	4	22				3			1		
98	Darius Alexander	13	8	13	21	7-20	1.5-11		3	1	1-0			\Box
47	Rourke Freeburg	10	6	12	18	1-5								
20	Andre Fuller	13	9	8	17	1-5	1-5		3					\Box
35	Deshawn Holt	12	2	13	15	3-8				1				
44	D'Andre Ragin	12	7	8	15	2-2				2				\Box
52	Cavon Butler	6	2	12	14	1.5-6	1-5			1				
12	Avery Smith	10	5	6	11	2-9								
21	Nasir Bowers	10	4	6	10									
26	Jaylin Mines	12	4	5	9									\Box
84	Thomas Zsiros	13	6	2	8									
29	Nick Turner	7	5	3	8									\Box
22	Emmanuel McNeil-Warren	13	3	4	7							1		
87	Eric Holley	7	4	2	6									\Box
23	Troy Simon	5	2	4	6	0.5-1			1		1-22		1	
33	CJ Wilson Jr	2		6	6	0.5-1								\Box
15	Junior Vandeross III	11	4	2	6									
59	Martez Poynter	10	1	4	5	0.5-1								\Box
24	Xavier Black	1	1	4	5									
43	Sawiaha Ellis	13	1	4	5									\Box
56	Terrance Taylor	3		5	5	0.5-3			1	4				
97	Doran Ray Jr.	2		4	4									\Box
9	Jamal Turner	13	2	1	3									
15	Mike Coleman	5	1	2	3									
56	Devan Rogers	12		3	3									
36	Ben Lisk	13	1	1	2									
17	Thomas Cluckey	13	2		2									
	Jeremiah Peters	5		1	1									\neg

2022 TOLEDO STATISTICS CAREER



	SEASON	CAREER	
Rushing Stuart, Jacquez Finn, Dequan Boone, Peny Kelly, Micah Gleason, Tucker Shaw III, Willie Lowe, Jordan Maddox, Devin Culpepper, Judge Zsiros, Thomas TEAM Total Opponents	gp att gain loss net avg td lg avg/g 13 111 694 35 659 5.9 4 48 50.7 11 113 725 117 608 5.4 8 37 55.3 12 110 429 11 418 3.8 3 16 34.8 12 113 425 49 376 3.3 1 24 31.3 8 42 243 58 185 4.4 3 27 23.1 5 19 68 8 60 3.2 1 17 12.0 6 2 37 0 37 18.5 1 29 6.2 12 5 17 5 12 2.4 0 6 1.0 12 1 1 0 1 1.0 0 1 0.1 13 <td>gp att gain loss net avg td lg 33 164 992 42 950 5.8 5 48 31 249 1562 308 1254 5.0 17 70 12 110 429 11 418 3.8 3 16 33 222 1040 72 968 4.4 7 42 11 43 247 58 189 4.4 3 27 6 23 90 8 82 3.6 1 17 10 9 69 3 66 7.3 1 29 43 9 55 7 48 5.3 0 19 25 1 1 0 1 1.0 0 1 17 0 0 0 0 0.0 1 0</td> <td>avg/g 28.8 40.5 34.8 29.3 17.2 13.7 6.6 1.1 0.0 0.0</td>	gp att gain loss net avg td lg 33 164 992 42 950 5.8 5 48 31 249 1562 308 1254 5.0 17 70 12 110 429 11 418 3.8 3 16 33 222 1040 72 968 4.4 7 42 11 43 247 58 189 4.4 3 27 6 23 90 8 82 3.6 1 17 10 9 69 3 66 7.3 1 29 43 9 55 7 48 5.3 0 19 25 1 1 0 1 1.0 0 1 17 0 0 0 0 0.0 1 0	avg/g 28.8 40.5 34.8 29.3 17.2 13.7 6.6 1.1 0.0 0.0
Passing Finn, Dequan Gleason, Tucker TEAM Total Opponents	gp effic comp-att-int pct yds td lg avg/g 11 137.21 172-291-12 59.1 2127 22 69 193.4 8 124.12 56-118-3 47.5 834 8 57 104.2 13 0.00 0-1-0 0.0 0 0 0 0.0 13 133.10 228-410-15 55.6 2961 30 69 227.8 13 110.05 221-408-12 54.2 2411 15 72 185.5	gp effic comp-att-int pct yds td lg 31 141.85 322-554-14 58.1 4284 40 90 11 123.82 61-127-3 48.0 903 8 57	avg/g 138.2 82.1
Receiving Newton, Jerjuan Maddox, Devin Blankumsee, DeMe Turner, Jamal Barkley, Mikel Kelly, Micah Boone, Peny Zsiros, Thomas Stuart, Jacquez Kuhl, Lenny Torres, Anthony Beale, Adam Stephens, Larry Tieide, Ezechiel Vandeross III, J Shaw III, Willie Total Opponents	gp no. yds avg td lg avg/g 13 48 788 16.4 9 43 60.6 12 38 536 14.1 3 57 44.7 10 37 470 12.7 3 41 47.0 13 26 325 12.5 8 69 25.0 11 22 289 13.1 3 39 26.3 12 12 68 5.7 1 20 5.7 12 10 84 8.4 0 28 7.0 13 9 192 21.3 1 50 14.8 13 9 51 5.7 0 11 3.9 13 5 27 5.4 2 8 2.1 13 4 46 11.5 0 23 3.5 13 2 30 15.0 0 </td <td>gp no. yds avg td lg avg/g 34 77 1176 15.3 12 43 34.6 43 107 1405 13.1 13 84 32.7 22 53 635 12.0 4 41 28.9 50 43 524 12.2 9 69 10.5 11 22 289 13.1 3 39 26.3 33 22 136 6.2 1 20 4.1 12 10 84 8.4 0 28 7.0 17 12 236 19.7 1 50 13.9 33 21 150 7.1 0 22 4.5 15 5 27 5.4 2 8 1.8 13 4 46 11.5 0 23 3.5 26 3 34 11.3</td> <td></td>	gp no. yds avg td lg avg/g 34 77 1176 15.3 12 43 34.6 43 107 1405 13.1 13 84 32.7 22 53 635 12.0 4 41 28.9 50 43 524 12.2 9 69 10.5 11 22 289 13.1 3 39 26.3 33 22 136 6.2 1 20 4.1 12 10 84 8.4 0 28 7.0 17 12 236 19.7 1 50 13.9 33 21 150 7.1 0 22 4.5 15 5 27 5.4 2 8 1.8 13 4 46 11.5 0 23 3.5 26 3 34 11.3	
Total Offense Finn,Dequan Gleason,Tucker Stuart,Jacquez Boone,Peny Kelly,Micah Shaw III,Willie Lowe,Jordan Maddox,Devin Culpepper,Judge TEAM Total Opponents	g plays rush pass total avg/g 11 404 608 2127 2735 248.6 8 160 185 834 1019 127.4 13 111 659 0 659 50.7 12 110 418 0 418 34.8 12 113 376 0 376 31.3 5 19 60 0 60 12.0 6 2 37 0 37 6.2 12 5 12 0 12 1.0 12 1 1 0 1 0.1 13 936 2314 2961 5275 405.8 13 909 1878 2411 4289 329.9	g plays rush pass total avg/g 31 803 1254 4284 5538 178.6 11 170 189 903 1092 99.3 33 164 950 0 950 28.8 12 110 418 0 418 34.8 33 222 968 0 968 29.3 6 23 82 0 82 13.7 10 9 66 0 66 6.6 43 9 48 0 48 1.1 25 1 1 0 1 0.0	

2022 TOLEDO STATISTI<mark>CS : CAREE</mark>R



SEASON

CAREER

			1	PAT									P	АТ					
Scoring	td	fg	kick	rush	rcv	pass	dxp	saf	pts	td	fg	kick	rus	sh	rcv	pass	dxp	saf	pts
Cluckey, Thomas	-	11-15	51-51	-	-	-	-	-	84	-	33-47	118-11	9 -		-	-	-	-	217
Newton, Jerjuan	9	-	-	-	-	-	-	-	54	12	-	-	-		-	-	-	-	72
Turner, Jamal	8	-	-	-	-	-	-	-	48	9	-	-	-		-	-	-	-	54
Finn, Dequan	8	-	-	-	-	-	-	-	48	17	-	-	-		-	1-2	-	-	102
Stuart, Jacquez	4	-	-	-	-	-	-	-	24	7	-	-	-		-	-	-	-	42
Boone, Peny	3	-	-	-	-	-	-	-	18	3	-	-	-		-	-	-	-	18
Gleason, Tucker	3	-	-	-	-	-	-	-	18	3	-	-	-		-	-	-	-	18
Barkley, Mikel	3	-	-	-	-	-	-	-	18	3	-	-	-		-	-	-	-	18
Blankumsee, DeMe	3	-	-	-	-	-	-	-	18	4	-	-	-		-	-	-	-	24
Maddox, Devin	3	-	-	-	-	-	-	-	18	13	-	-	0-		-	-	-	-	78
Kelly, Micah	2	-	-	-	-	-	-	-	12	8	-	-	-		-	-	-	-	48
Mitchell, Quinyo	2	-	-	-	-	-	-	-	12	2	-	-	-		-	-	-	-	12
Kuhl, Lenny	2	-	-	-	-	-	-	-	12	2	-	-	-		-	-	-	-	12
Zsiros, Thomas	2	-	-	-	-	-	-	-	12	2	-	-	-		-	-	-	-	12
Pawlak, Luke	-	2-2	3-3	-	-	-	-	-	9	-	2-2	3-3	-		-	-	-	-	9
Shaw III, Willie	1	-	-	-	-	-	-	-	6	1	-	-	-		-	-	-	-	6
Lowe, Jordan	1	10 17	-	-		-	-	-	417	1	-	-	-		-	-	-	-	6
Total		13-17	54-54	1.0	-	-	-	-	417										
Opponents	42	12-15	36-37	1-2	3	3-3	-	-	332										
Punt Returns	no	. yds	avg	td Ig						no.	yds	avq	td	Ι <u>ς</u>	7				
Beale, Adam	26			0 36						31	229	7.4	0	36	<u>1</u>				
Total	26	205	7.9	0 36						51	227	7.7	U	30	,				
Opponents	10			1 14															
Орропопіз	10	, ,,	7.7																
Kick Returns	no	. yds	avg	td Ig						no.	yds	avg	td	Iç	a				
Stuart, Jacquez	14			0 48						41	905	22.1	1	9	7				
Vandeross III, J	3	44	14.7	0 22						3	44	14.7	0	22	2				
Newton, Jerjuan	2	2 17	8.5	0 14						5	74	14.8	0	22	2				
Riven, Jalen	1	0	0.0	0 0						1	0	0.0	0	()				
Bowers, Nasir	1	21	21.0	0 21						1	21	21.0	0	2	1				
Total	21			0 48															
Opponents	49	1035	21.1	0 46															
Interceptions	no			td Ig						no.	yds	avg	td	<u> </u>	1				
Mitchell, Quinyo	5			2 25						5	51	10.2	2	25					
Hook,Maxen	2			0 16						2	16	8.0	0	10					
Bauer, Nate	2			0 0						5	87	17.4	0	4					
Johnson, Desjuan	1		12.0	0 12						1	12	12.0	0	12					
McDonald Jr.,Ch	1			0 0						3	59	19.7	1	32					
Ford, Zachary	1			0 11						3	24	8.0	0	13	3				
Total	12			2 25															
Opponents	15	88	5.9	1 36															
Fumble Returns	no	udo	2)10	td l~						nc	vdc	21/2	+4	1.	,				
Simon, Troy	no.			td lg 0 22						no. 1	yds 22	22.0	td 0	<u>lg</u> 22)				
Total	1			0 22						ı	22	22.0	U	<i></i>	<u>-</u>				
Opponents	5		17.0	1 72															
Opponents	0	00	17.0	1 /2															

022 TOLEDO STATISTICS



SEASON	CAREER

All Purpose	g	rush	rcv	pr	kr	ir	total	avg/g	g		rcv	pr	kr	ir	total	avg/
Stuart, Jacquez	13	659	51	0	259	0	969	74.5	33	950	150	14	905	0	2019	61.
Newton,Jerjuan	13	0	788	0	17	0	805	61.9	34		1176	0	74	0	1250	36
Finn,Dequan	11	608	0	0	0	0	608	55.3	31	1254	-8	0	0	0	1246	40
Maddox, Devin	12	12	536	0	0	0	548	45.7	43	48	1405	263	107	0	1823	42
Boone, Peny	12	418	84	0	0	0	502	41.8	12	418	84	0	0	0	502	41
Blankumsee, De	10	0	470	0	0	0	470	47.0	22	15	635	8	84	0	742	33
Kelly,Micah	12	376	68	0	0	0	444	37.0	33	968	136	0	36	0	1140	34
Turner, Jamal	13	0	325	0	0	0	325	25.0	50		524	0	7	0	531	10
Barkley,Mikel	11	0	289	0	0	0	289	26.3	11	0	289	0	0	0	289	26
Beale, Adam	13	0	30	205	0	0	235	18.1	26	0	34	229	0	0	263	10
Zsiros, Thomas	13	0	192	0	0	0	192	14.8	17		236	0	0	0	236	13
Gleason, Tucker	8	185	0	0	0	0	185	23.1	11	189	0	0	0	0	189	17
Shaw III, Willie	5	60	8	0	0	0	68	13.6	6		23	0	0	0	105	17
Vandeross III,J	11	0	18	0	44	0	62	5.6	11	0	18	0	44	0	62	5
Mitchell, Quinyo	13	0	0	0	0	51	51	3.9	26		0	0	0	51	51	2
Torres, Anthony	13	0	46	0	0	0	46	3.5	13		46	0	0	0	46	3
Lowe, Jordan	6	37	0	0	0	0	37	6.2	10		0	0	0	0	66	6
Kuhl,Lenny	13	0	27	0	0	0	27	2.1	15		27	0	0	0	27	1
,	9	0	23	0	0	0	23	2.6	14		23	0	0	0	23	1
Stephens,Larry Bowers,Nasir	10	0	0	0	21		21	2.0	10		0	0	21	0	21	2
						0										
Hook, Maxen	11	0	0	0	0	16	16	1.5	30		0	35	0	16	51	1
Johnson, Desjuan		0	0	0	0	12	12	0.9	54		0	0	0	12	12	(
Ford, Zachary	13	0	0	0	0	11	11	0.8	44		0	0	13	24	37	(
Tieide, Ezechiel	9	0	6	0	0	0	6	0.7	9		6	0	0	0	6	(
Culpepper, Judge	12	1	0	0	0	0	1	0.1	25		0	0	0	0	1	C
Bauer, Nate	13	0	0	0	0	-3	-3	-0.2	47	0	0	0	0	87	87	1
TEAM	13	-42	0	0	0	0	-42	-3.2								
Total	13	2314	2961	205	341	87	5908	454.5								
Opponents	13	1878	2411	99	1035	88	5511	423.9								
Field Goals			att goo			d			att	good	long	blkd				
Cluckey,Thomas		1	15 1	1 4	5 ()			47	33	50	0				
Pawlak,Luke				2 4	4 ()			2	2	44	0				
Total		1	17 1	3 4	5 (<u> </u>										
Opponents		1	15 1	2 5	0)										
Punting				no.	yds a	vg lo	j blk		no.	yds	avg l	g blk				
Batzke, Jonathon					2440 39				62	2440	39.4 9					
TEAM				3		2.0			02	20	0,11					
Pawlak,Luke				1	19 19				1	19	19.0 19	9 0				
Cluckey, Thomas				1	48 48				34		42.3 64					
Fotal					2513 37				34	1430	72.0	т !				
Opponents					3502 38											
Vialeaffa			d c									1.				
Kickoffs			yds a						no.	yds 15173	avg th					
Cluckey, Thomas			4245 57		2						59.0 10					
Pawlak,Luke		6	353 58	3.8 2					6	353	58.8	2 0				
Total			4598 57													
Opponents		63	3548 56	0.3 28	2											

2022 TOLEDO STATISTICS - CAREER




SEASON CAREER

##	Defensive Leaders	gp	ua	а	total	tfl	sack	int pbu	fr	ff	blk	gp	ua	а	total	tfl	sack	int p	bu	fr	ff b	lk
19	Gant, Dallas	13	50	63	113	6.5		. 5		2		13	50	63	113	6.5			5		2	_
2	Johnson, Dyontae	13	41	62	103	8.0	3.0	. 3	2	1		57	113	154	267	22.5	6.5	1	8	3	2	
25	Hook,Maxen	11	39	34	73	3.0	1.0	2 4				30	78	94	172	6.5	2.0	2	7	1		1
1J	Johnson, Desjuan	13	26	39	65	16.5	5.5	1 .				54	89	122	211	47.0	15.0	1		1	3	
6	Bauer, Nate	13	31	26	57	3.5	1.0	2 4				47	104	73	177	14.0	2.5	5	7			Ξ.
7	Ford, Zachary	13	27	29	56	4.5	2.0	1 6				44	75	74	149	8.0	3.0	3	12	3		
91	Hines, Jamal	13	21	34	55	8.0	6.5	. 6		1		56	122	151	273	45.0	23.0	3	16	3	2	Ξ.
95	Culpepper, Judge	12	12	31	43	4.0	1.0			1		25	24	62	86	8.0	4.0		2		1	
27	Mitchell, Quinyo	13	25	14	39	3.5		5 20				26	53	20	73	5.5	1.0	5	28	1	1	_
13	McDonald Jr., Ch	11	25	13	38	1.0		1 4				24	38	17	55	1.0		3	7			
42	Barrow, Jackson	13	11	18	29	1.5						29	30	42	72	2.5			1			Ξ.
5	Givhan, Nate	10	11	14	25	5.5	4.0					47	47	48	95	15.5	12.0	1	1	1	2	
85	Woliver, Adrian	11	10	15	25	6.0	4.5	. 1	1	1		42	21	29	50	7.0	4.5		1	1	1	_
11	Delancy III, Ron	11	18	4	22	0.0		. 3		1		24	26	7	33	0.0		1	4		1	
98	Alexander, Dariu	13	8	13	21	7.0	1.5	. 3				26	13	29	42	8.0	1.5		5	1		
47	Freeburg, Rourke	10	6	12	18	1.0						10	6	12	18	1.0			Ĭ.			
20	Fuller, Andre	13	10	8	18	1.0	1.0	. 3				13	10	8	18	1.0	1.0		3			
44	Ragin, D'Andre	12	7	8	15	2.0			i			29	16	15	31	5.5	2.0		2			i
35	Holt, Deshawn	12	2	13	15	3.0						12	2	13	15	3.0						
52	Butler, Cavon	6	2	12	14	1.5	1.0					22	6	30	36	2.5	1.0		1			į
12	Smith, Avery	10	5	6	11	2.0						10	5	6	11	2.0		·				
2N	Bowers, Nasir	10	4	6	10	0.0						10	4	6	10	0.0						ij.
26	Mines, Jaylin	12	4	5	9	0.0						16	6	7	13	0.0			1			
29	Turner, Nick	6	5	3	8	0.0	•		ı i	·		6	5	3	8	0.0		·			Ė	Ė
84	Zsiros, Thomas	13	6	2	8	0.0		•		•	•	17	6	2	8	0.0			•			
87	Holley, Eric	7	5	2	7	0.0	•				•	7	5	2	7	0.0	•	•	Ė		i.	Ė
1V	Vandeross III,J	11	4	3	7	0.0	•	•			•	11	4	3	7	0.0	•	•	•			
22	McNeil-Warren, E	13	3	4	7	0.0	•		i	1	•	13	3	4	7	0.0	•	·	Ė		1	Ė
23	Simon, Troy	5	2	4	6	0.5	•	1	1		1	32	17	17	34	1.0	•	•	3	1	'	1
3C		2		6	6	0.5					•	5	1	7	8	2.0	•	•	J	•	·	Ė
56	Taylor, Terrance	4	•	5	5	0.5		1			•	37	44	42	86	22.0	10.0	•	4		4	
59	Poynter, Martez	9	1	4	5	0.5			·			11	1	5	6	0.5	10.0	•				i.
2B	Black, Xavier	1	1	4	5	0.0				•	•	2	1	4	5	0.0			•			
43	Ellis, Sawiaha	12	1	4	5	0.0						16	1	4	5	0.0		•	i			i.
97	Ray Jr., Doran	2		4	4	0.0		•				4		5	5	0.0	•				•	
9	Turner, Jamal	13	2	1	3	0.0						50	3	1	4	0.0		•	i			i.
źR	Rogers, Devan	11		3	3	0.0		•				41	14	42	56	3.0	2.0	•	•			
15	Coleman, Mike	4	1	1	2	0.0						11	6	2	8	0.0	2.0	•	·			i.
36	Lisk, Ben	13	1	1	2	0.0	•			•	•	13	1	1	2	0.0			•		•	
0	Blankumsee, DeMe	10	1	1	2	0.0		•				22	1	1	2	0.0	•				•	1
7K	Cluckey, Thomas	13	2	1	2	0.0		•				44	5	1	6	0.0			•		•	- 1
1	Newton, Jerjuan	13	1		1	0.0		•				34	2		2	0.0						i
88	Stephens, Larry	9	1		1	0.0	•	•		•	•	14	1		1	0.0			•			
71	Sciury, Vinny	12	1		1	0.0				•		24	2		2	0.0		•				i.
28	Gales, Chris	1		1	1	0.0		•		•		3	1	1	2	0.0						
8	Maddox, Devin	12	1	- 1	1	0.0		•				43	4	'	4	0.0			•	·		Ė
46	Peters, Jeremiah	3	1	1	1	0.0					•	43	4	1	1	0.0						
40	Bedingfield, Der	J 1		1	1	0.0						1		1	1	0.0				•		i.
47	Total	13	434	534	968	91	32	12 64	5	8	1	1				0.0						
	Opponents		460			90		15 40			3											
	Орриненка	13	400	400	720	70	24	15 40	10	13	3											



Game #1 Sept. 1 - <u>LIU</u>

Toledo 37, LIU 0



SCORING RECAP

SCORING	<u>1</u>	<u>2</u>	<u>3</u>	4		F
LIU	0	0	0	0	_	0
Toledo	3	17	0	17	_	37

1st Quarter

1:23 TOLEDO - #17 T.Cluckey 43 yd FG, 7-14, 02:29

2nd Quarter

10:01 TOLEDO - #17 T.Cluckey 27 yd FG, 9-35, 04:04 5:22 TOLEDO - #9 J.Turner 69 yd pass from #7 D.Finn (#17 T.Cluckey kick), 2-69,

1:02 TOLEDO - #7 D.Finn 7 yd rush (#17 T.Cluckey kick), 6-50, 01:53

3rd Quarter

No scoring

4th Quarter

13:17 TOLEDO - #17 T.Cluckey 30 yd FG, 11-36, 03:16

10:21 TOLEDO - #1 J.Newton 40 yd pass from #7 D.Finn (#17 T.Cluckey kick), 4-81, 01:04

1:17 TOLEDO - #25 J.Lowe 29 yd rush (#17 T.Cluckey kick), 2-32, 00:35

Attendance: 21,291


- Dequan Finn threw for 216 yards and ran for 64 yards to lead Toledo to a 37-0 victory over Long Island University.
- The Rockets recorded their first shutout since a 45-0 blanking of Murray State in 2019.
- Toledo's defense was virtually impenetrable all night, holding LIU to just 113 yards of total offense. In the first half the Sharks managed just 36 yards on 28 plays.
- Desjuan Johnson led the way with 3.0 tackles for loss, while Jamal Hines added 1.5 TFLs.
- Linebacker Dallas Gant, playing in his first game as a Rocket after transferring from Ohio State, led Toledo with 11 tackles, broke up a pass and forced a fumble.
- Toledo did not score on its first three possessions, but then scored on four of its next five to take a 20-0 lead into the locker room at halftime.

Team Statistics		
Statistic	LIU	TOL
FIRST DOWNS	7	21
Rushing (Net)	45	226
Avg. Per Rush	1.3	4.9
Rushing TDs	0	2
PASSING (Net)	68	211
CompAttInt.	14-26-1	22-29-1
TDs	0	2
TOTAL OFFENSE	113	437
Plays	60	75
Avg. / Play	1.9	5.8
Fumbles - Lost	3-0	0-0
Penalties - Yds.	10-54	9-74
Punts - Yds.	11-413	5-215
Avg. / Punt	37.5	43.0
Punt Returns-YdsTDs	0-0-0	4-34-0
Kickoff: Total - Yds TDs	1-10-0	1-30-0
Kickoff: Avg. / Return	10.0	30.0
INT: Total - Yds TDs	1-0-0	1-11-0
Poss. Time	29:52	30:08
3rd. Down Conv.	3-17	4-15
4th. Down Conversions	0-1	2-3
Red-Zone TDs	0-0	1-4
Sacks: Total - Yds.	1-6	2-11
PAT	0-0	4-4
Field Goals	0-0	3-3



Game #2 Sept. 10 - UMass

Toledo 55, UMass 10



SCORING RECAP

<u>SCORING</u>	<u>1</u>	<u>2</u>	<u>3</u>	<u>4</u>		<u>F</u>
UMass	0	7	0	3	_	10
Toledo	14	14	17	10	_	55

1st Quarter

9:49 TOLEDO - #33 P.Boone 2 yd rush (#17 T.Cluckey kick), 8-41, 03:15 6:01 TOLEDO - #7 D.Finn 21 yd rush (#17 T.Cluckey kick), 6-64, 02:00

2nd Quarter

14:08 TOLEDO - #33 P.Boone 3 yd rush (#17 T.Cluckey kick), 11-64, 04:00 10:54 TOLEDO - #8 D.Maddox 11 yd pass from #7 D.Finn (#17 T.Cluckey kick), 3-40, 01:09

0:07 UMass - #84 I.Holiness 1 yd rush (#91 C.Carson kick), 11-59, 05:29

3rd Quarter

12:53 TOLEDO - #7 D.Finn 15 yd rush (#17 T.Cluckey kick), 6-75, 02:07 10:29 TOLEDO - #21 J.Stuart 26 yd rush (#17 T.Cluckey kick), 2-80, 00:36 5:09 TOLEDO - #17 T.Cluckey 43 yd FG, 4--2, 01:30

4th Quarter

14:46 TOLEDO - #17 T.Cluckey 27 yd FG, 9-70, 04:18 9:03 TOLEDO - #32 W.Shaw III 5 yd rush (#17 T.Cluckey kick), 8-63, 04:00 0:23 UMass - #91 C.Carson 24 yd FG, 19-69, 08:40

Attendance: 20,147


- Dequan Finn threw for a touchdown and ran for two more as Toledo cruised to a 55-10 victory over UMass.
- Finn completed 12-of-26 passes for 177 yards and added a team-best 74 yards rushing to lead the offense.
- Sophomore Peny Boone added a pair of short yardage touchdowns in the first half, helping the Rockets jump out to a 28-0 lead early in the second quarter.
- Toledo's defense was dominant for the second week in a row, holding UMass to just 253 yards of total offense, including just 48 yards through the air.
- Linebacker Dallas Gant, outside linebacker Jamal Hines and linebacker Rourke Freeburg led the Rockets with nine tackles apiece.
- Defensive tackle Desjuan Johnson had six tackles and 1.5 tackles for loss.

Team Statistics		
Statistic	UMASS	TOL
FIRST DOWNS	13	27
Rushing (Net)	205	234
Avg. Per Rush	3.8	6.3
Rushing TDs	1	6
PASSING (Net)	48	177
CompAttInt.	7-17-0	12-26-0
TDs	0	1
TOTAL OFFENSE	253	411
Plays	71	63
Avg. / Play	3.6	6.5
Fumbles - Lost	2-1	2-0
Penalties - Yds.	14-133	4-38
Punts - Yds.	8-270	2-75
Avg. / Punt	33.8	37.5
Punt Returns-YdsTDs	0-0-0	2-16-0
Kickoff: Total - Yds TDs	6-116-0	2-3-0
Kickoff: Avg. / Return	19.3	1.5
INT: Total - Yds TDs	0-0-0	0-0-0
Poss. Time	35:18	24:42
3rd. Down Conv.	7-21	5-11
4th. Down Conversions	3-4	2-2
Red-Zone TDs	1-2	5-6
Sacks: Total - Yds.	1-2	0-0
PAT	1-1	7-7
Field Goals	1-1	2-2



Game #3 Sept. 17 - Ohio State

Ohio State 77, Toledo 21



SCORING RECAP

<u>SCORING</u>	<u>1</u>	<u>2</u>	<u>3</u>	<u>4</u>		F
Toledo	7	7	7	0	-	21
Ohio State	28	14	14	21	-	77

1st Quarter

11:11 OSU - #32 T.Henderson 7 yd rush (#95 N.Ruggles kick), 8-82, 03:45 10:25 TOL - #84 T.Zsiros 50 yd pass from #7 D.Finn (#17 T.Cluckey kick), 4-75, 00:46

7:52 OSU - #18 M.Harrison Jr. 8 yd pass from #7 C.Stroud (#95 N.Ruggles kick), 6-75, 02:33

4:29 OSU - #2 E.Egbuka 3 yd rush (#95 N.Ruggles kick), 5-59, 01:59 0:10 OSU - #4 J.Fleming 5 yd pass from #7 C.Stroud (#95 N.Ruggles kick), 7-71, 02:58

2nd Quarter

10:41 TOL - #7 D.Finn 23 yd rush (#17 T.Cluckey kick), 11-75, 04:29 7:16 OSU - #18 M.Harrison Jr. 7 yd pass from #7 C.Stroud (#95 N.Ruggles kick), 7-75, 03:25

 $0:\!47$ OSU - #4 J.Fleming 11 yd pass from #7 C.Stroud (#95 N.Ruggles kick), 9-89, 04:37

3rd Quarter

13:08 OSU - #34 M.Rossi 1 yd rush (#95 N.Ruggles kick), 4-48, 01:24 10:23 TOL - #1 J.Newton 40 yd pass from #7 D.Finn (#17 T.Cluckey kick), 6-75, 02:45

 $5:\!06$ OSU - #2 E.Egbuka 7 yd pass from #7 C.Stroud (#95 N.Ruggles kick), 4-39, 01:30

4th Quarter

13:49 OSU - #5 D.Hayden 1 yd rush (#95 N.Ruggles kick), 11-68, 04:59 11:45 OSU - #9 J.Ballard 72 yd pass from #6 K.McCord (#95 N.Ruggles kick), 2-74, 00:43

7:08 OSU - #28 T.Caffey 49 yd rush (#95 N.Ruggles kick), 3-45, 01:35

Attendance: 105,398

- Dequan Finn threw for 153 yards and two touchdowns while adding 70 yards and another score on the ground but it wasn't enough as Toledo fell to No. 3 Ohio State.
- Finn threw for a 50-yard touchdown in the first quarter to redshirt freshman Thomas Zsiros to tie the score at 7-7. He later ran for a 23-yard score to cut the Buckeye margin to 28-14 early in the second quarter.
- Finn threw another 40-yard touchdown in the third quarter to trim the Buckeye lead to 49-21 with 10:23 to play in the third quarter.
- Finn's heroics were matched and then some by a dynamic Ohio State offense. The Buckeyes scored on seven straight possessions before being forced to punt midway through the third quarter.
- Toledo's defense was led by Dyontae Johnson (10 tackles) and Maxen Hook (nine tackles).

Team Statistics		
Statistic	TOL	OSU
FIRST DOWNS	13	36
Rushing (Net)	124	281
Avg. Per Rush	3.8	6.4
Rushing TDs	1	5
PASSING (Net)	183	482
CompAttInt.	12-23-1	27-34-0
TDs	2	6
TOTAL OFFENSE	307	763
Plays	56	78
Avg. / Play	5.5	9.8
Fumbles - Lost	1-1	0-0
Penalties - Yds.	4-23	1-5
Punts - Yds.	7-295	1-37
Avg. / Punt	42.1	37.0
Punt Returns-YdsTDs	0-0-0	2-24-0
Kickoff: Total - Yds TDs	0-0-0	1-17-0
Kickoff: Avg. / Return	0.0	17.0
INT: Total - Yds TDs	0-0-0	1-8-0
Poss. Time	24:34	35:26
3rd. Down Conv.	4-13	11-13
4th. Down Conversions	1-2	1-1
Red-Zone TDs	0-0	9-9
Sacks: Total - Yds.	0-0	3-17
PAT	3-3	11-11
Field Goals	0-0	0-0



Game #4 Sept. 24 - San Diego St.

San Diego State 17, Toledo 14



SCORING RECAP

<u>SCORING</u>	<u>1</u>	2	3	4		F
Toledo	0	0	0	14	-	14
San Diego State	0	7	3	7	-	17

1st Quarter

No scoring

2nd Quarter

14:09 SDSU - #15 J.Byrd 43 yd rush (#13 J.Browning kick), 2-80, 00:42

3rd Quarter

0:12 SDSU - #13 J.Browning 50 yd FG, 6-17, 02:49

4th Quarter

7:54 TOL - #9 J.Turner 11 yd pass from #7 D.Finn (#17 T.Cluckey kick), 12-73, 05:06

2:56 TOL - #7 D.Finn 1 yd rush (#17 T.Cluckey kick), 8-93, 03:13 0:41 SDSU - #15 J.Byrd 1 yd rush (#13 J.Browning kick), 9-67, 02:10

Attendance: 27,108


- Toledo's fourth quarter comeback bid fell just short against San Diego State.
- •Toledo trailed 10-0 entering the fourth quarter, but scored two touchdowns in the closing minutes to take a 14-10 lead with 2:56 to play.
- San Diego State put together one final drive, however, and scored the game-winning touchdown with 41 seconds remaining. An interception on their final play squashed any possibility of the Rockets completing the comeback.
- Dequan Finn threw for 240 yards and a touchdown while rushing for 44 yards and one score.
- Wide receivers DeMeer Blankumsee (eight catches, 112 yards) and Devin Maddox (six catches, 43 yards) were Finn's favorite targets.
- Safety Maxen Hook tallied a game-high 10 tackles, including two TFL and one sack.

Team Statistics		
Statistic	TOL	SDSU
FIRST DOWNS	24	14
Rushing (Net)	122	217
Avg. Per Rush	3.6	6.6
Rushing TDs	1	2
PASSING (Net)	254	65
CompAttInt.	22-40-3	13-24-1
TDs	1	0
TOTAL OFFENSE	376	282
Plays	74	57
Avg. / Play	5.1	4.9
Fumbles - Lost	1-1	0-0
Penalties - Yds.	6-53	11-103
Punts - Yds.	6-245	9-364
Avg. / Punt	40.8	37.8
Punt Returns-YdsTDs	2-24-0	2-13-0
Kickoff: Total - Yds TDs	2-35-0	3-76-0
Kickoff: Avg. / Return	17.5	25.3
INT: Total - Yds TDs	0-0-0	1-2-0
Poss. Time	31:47	28:13
3rd. Down Conv.	6-13	1-12
4th. Down Conversions	0-0	0-0
Red-Zone TDs	2-4	1-1
Sacks: Total - Yds.	1-8	2-9
PAT	2-2	2-2
Field Goals	0-1	1-1



Game #5 Oct. 1 - CMU

Toledo 38, Central Michigan 17



SCORING RECAP

<u>SCORING</u>	<u>1</u>	<u>2</u>	3	4		F
Central Michigan	3	0	8	6	-	17
Toledo	3	28	0	7	-	38

1st Quarter

10:04 CMU - #64 M.Meeder 42 yd FG, 10-37, 04:48 6:47 TOLEDO - #17 T.Cluckey 45 yd FG, 8-39, 03:17

2nd Quarter

14:56 TOLEDO - #9 J.Turner 1 yd pass from #7 D.Finn (#17 T.Cluckey kick), 5-55, 01:15

13:24 TOLEDO - #3 M.Kelly 2 yd rush (#17 T.Cluckey kick), 3-7, 00:58 7:16 TOLEDO - #0 D.Blankumsee 11 yd pass from #7 D.Finn (#17 T.Cluckey kick), 9-75, 04:11

1:59 TOLEDO - #21 J.Stuart 4 yd rush (#17 T.Cluckey kick), 7-57, 03:39

3rd Quarter

9:32 CMU - #25 N.Koenigsknecht 47 yd pass from #10 D.Richardson (#25 N.Koenigsknecht pass from #10 D.Richardson), 7-75, 02:48

4th Quarter

12:35 CMU - #83 J.Wilson 18 yd pass from #10 D.Richardson (#64 M.Meeder kick missed), 3-29, 01:07

5:36 TOLEDO - #84 T.Zsiros 0 yd rush (#17 T.Cluckey kick), 3-40, 00:51

Attendance: 22,273

- Dequan Finn threw for 186 yards and two touchdowns and the Rockets' defense forced three turnovers to lead Toledo to a 38-17 victory over Central Michigan on Homecoming.
- Finn threw for a pair of scores in the first half as the Rockets rolled to a 31-3 lead at halftime.
- Toledo's defense snuffed out the Chippewas' rally in the second half, forcing two fumbles and stopping CMU on downs late in the game to help lead UT to the win.
- Toledo outgained CMU, 447-285, and held its opponent to just 33 rushing yards.
- The Rockets rushed for a season-high 261 yards and were led by career-high 112 yards from Jacquez Stuart.
- DeMeer Blankumsee led the receivers with five receptions for 106 yards.
- Linebacker Dallas Gant led Toledo with a career-high 13 tackles, the third time this season he led the team in tackles.

Team Statistics		
Statistic	CMU	TOL
FIRST DOWNS	14	21
Rushing (Net)	33	261
Avg. Per Rush	1.3	5.2
Rushing TDs	0	3
PASSING (Net)	252	186
CompAttInt.	25-46-0	13-23-0
TDs	2	2
TOTAL OFFENSE	285	447
Plays	72	73
Avg. / Play	4.0	6.1
Fumbles - Lost	3-3	3-1
Penalties - Yds.	11-105	10-65
Punts - Yds.	5-232	5-130
Avg. / Punt	46.4	26.0
Punt Returns-YdsTDs		2-6-0
Kickoff: Total - Yds TDs	4-84-0	0-0-0
Kickoff: Avg. / Return	21.0	0.0
INT: Total - Yds TDs	0-0-0	0-0-0
Poss. Time	27:37	32:23
3rd. Down Conv.	7-19	10-20
4th. Down Conversions		0-0
Red-Zone TDs	1-3	4-5
Sacks: Total - Yds.	1-12	4-21
PAT	0-1	5-5
Field Goals	1-1	1-2

THE

Game #6 Oct. 8 - at NIU

Toledo 52, Northern Illinois 32

Toom Statistics



SCORING RECAP

<u>SCORING</u>	<u>1</u>	2	3	4		F
Toledo	21	14	10	7	-	52
Northern Illinois	7	0	0	25	-	32

1st Quarter

11:56 TOL - #1 J.Newton 4 yd pass from #7 D.Finn (#17 T.Cluckey kick), 8-69, 02:59

1st 11:22 TOL - #27 Q.Mitchell 25 yd interception return (#17 T.Cluckey kick), 00:34

1st 04:57 NIU - #5 J.Lynch 15 yd rush (#39 J.Richardson kick), 10-69, 06:18 1st 03:46 TOL - #1 J.Newton 11 yd pass from #7 D.Finn (#17 T.Cluckey kick), 4-73, 01:05

2nd Quarter

 $13:57\, TOL$ - #21 J.Stuart 1 yd rush (#17 T.Cluckey kick), 9-70, 02:45 2nd 03:27 TOL - #27 Q.Mitchell 20 yd interception return (#17 T.Cluckey kick), 00:32

3rd Quarter

07:03 TOL - #17 T.Cluckey 33 yd FG, 8-40, 03:37 3rd 03:45 TOL - #9 J.Turner 15 yd pass from #4 T.Gleason (#17 T.Cluckey kick), 6-60, 01:41

4th Quarter

14:56 NIU - #1 A.Brown 5 yd rush (#83 L.Soraghan pass from #2 E.Hampton), 8-75, 03:49

4th 10:03 NIU - #39 J.Richardson 46 yd FG, 9-22, 04:49

4th 06:20 NIU - #11 M.Travis 3 yd pass from #2 E.Hampton (#60 E.Buss rush failed), 10-52, 03:38

4th 04:02 TOL - #40 L.Kuhl 8 yd pass from #7 D.Finn (#17 T.Cluckey kick), 7-40, 02:16

4th 00:48 NIU - #47 D.Cassens 4 yd pass from #2 E.Hampton (#30 H.Waylee rush), 12-75, 03:08

• Cornerback Quinyon Mitchell grabbed four interceptions, returning two for touchdowns, to lead Toledo to a decisive 52-32 victory over Northern Illinois.

• Mitchell returned two of his three first-half interceptions for touchdowns as Toledo bolted out to a 35-7 lead at the break. He snuffed out a potential NIU touchdown with 16 second left by grabbing his third pick of the half in the NIU end zone on a pass from three-yard line.

• The four interceptions were the first four of Mitchell's career, tied the school record set back in 1950, and was the first time a Rocket had two pick sixes in one game.

• In addition to Mitchell's heroics, Toledo had a dominating performance on offense. Sophomore quarterback Dequan Finn completed 13-of-19 passes for 167 yards and three touchdowns. Sophomore Jerjuan Newton led the receiving corps with five catches for 89 yards and a career-best two touchdowns.


Team Statistics		
Statistic	TOL	NIU
FIRST DOWNS	22	29
Rushing (Net)	159	140
Avg. Per Rush	4.4	3.4
Rushing TDs	1	2
PASSING (Net)	190	284
CompAttInt.	15-21-0	30-49-4
TDs	4	2
TOTAL OFFENSE	349	424
Plays	57	90
Avg. / Play	6.1	4.7
Fumbles - Lost	1-0	1-0
Penalties - Yds.	5-25	5-61
Punts - Yds.	2-82	4-144
Avg. / Punt	41.0	36.0
Punt Returns-YdsTDs	1-0-0	0-0-0
Kickoff: Total - Yds TDs	2-31-0	5-91-0
Kickoff: Avg. / Return	15.5	18.2
INT: Total - Yds TDs	4-45-2	0-0-0
Poss. Time	22:01	37:59
3rd. Down Conv.	3-9	8-17
4th. Down Conversions	2-2	2-2
Red-Zone TDs	6-6	4-5
Sacks: Total - Yds.	2-11	2-12
PAT	7-7	1-1
Field Goals	1-1	1-1

Attendance: 12,682



Game #7 Oct. 15 - vs. Kent State

Toledo 52, Kent State 31



SCORING RECAP

<u>SCORING</u>	<u>1</u>	2	<u>3</u>	4		<u>F</u>
Kent State	21	10	0	0	-	31
Toledo	7	21	10	14	-	52

1st Quarter

12:56 KENTST - #1 M.Cooper 3 yd rush (#60 A.Glass kick), 6-53, 01:51 09:56 KENTST - #19 C.Schlee 12 yd rush (#60 A.Glass kick), 6-76, 01:39 09:40 KENTST - #1 M.Cooper 19 yd rush (#60 A.Glass kick), 1-19, 00:05 07:18 TOLEDO - #7 D.Finn 27 yd rush (#17 T.Cluckey kick), 5-43, 02:14

2nd Quarter

14:56 KENTST - #19 C.Schlee 10 yd rush (#60 A.Glass kick), 7-58, 03:34 2nd 12:34 TOLEDO - #8 D.Maddox 27 yd pass from #7 D.Finn (#17 T.Cluckey kick), 8-75, 02:22

2nd 06:21 TOLEDO - #1 J.Newton 36 yd pass from #7 D.Finn (#17 T.Cluckey kick), 7-85, 03:02

2nd 03:52 TOLEDO - #14 M.Barkley 39 yd pass from #7 D.Finn (#17 T.Cluckey kick), 5-52, 02:04

2nd 00:00 KENTST - #60 A.Glass 20 yd FG, 12-62, 03:48

3rd Quarter

08:43 TOLEDO - #17 T.Cluckey 43 yd FG, 7-20, 02:33 3rd 00:38 TOLEDO - #9 J.Turner 7 yd pass from #7 D.Finn (#17 T.Cluckey kick), 11-80, 04:47

4th Quarter

 $13{:}11\, TOLEDO$ - #1 J.Newton 41 yd pass from #7 D.Finn (#17 T.Cluckey kick), 3-70, 01:17

4th 07:39 TOLEDO - #14 M.Barkley 8 yd pass from #7 D.Finn (#17 T.Cluckey kick), 8-48, 04:26

Attendance: 19,139

- Quarterback Dequan Finn threw a career-best six touchdown passes to four different receivers to rally Toledo from a 21-point deficit and lead the Rockets to a 52-31 victory over Kent State.
- Finn's six TD passes tied a school record that is shared by Bruce Gradkowski (twice, 2003 and 2004) and Logan Woodside (2017). Finn also rushed for a score, which set a Toledo record for seven touchdowns accounted for in one game.
- Toledo's 21-point comeback ties for the third-largest comeback in school history. The largest was a 24-point turnaround in a 32-31 win over Western Carolina in 1975.
- Toledo trailed 21-0 barely five minutes into the game before Finn and the Rockets began their rally. Finn ran for a 27-yard TD in the first quarter, then threw for touchdown passes of 27, 36 and 39 yards in the second quarter to tie the score at 28-28. In the second half, Finn threw for scores of seven, 41 and eight yards. He also ran for 87 yards on 14 attempts.

Team Statistics		
Statistic	KSU	TOL
FIRST DOWNS	23	27
Rushing (Net)	231	227
Avg. Per Rush	5.0	4.6
Rushing TDs	4	1
PASSING (Net)	162	258
CompAttInt.	13-26-1	16-22-0
TDs	0	6
TOTAL OFFENSE	393	490
Plays	72	71
Avg. / Play	5.5	6.9
Fumbles - Lost	1-0	3-1
Penalties - Yds.	6-55	5-35
Punts - Yds.	5-170	3-133
Avg. / Punt	34.0	44.3
Punt Returns-YdsTDs	0-0-0	1-0-0
Kickoff: Total - Yds TDs	7-165-0	4-73-0
Kickoff: Avg. / Return	23.6	18.2
INT: Total - Yds TDs	0-0-0	1-0-0
Poss. Time	26:41	33:19
3rd. Down Conv.	5-14	7-12
4th. Down Conversions	0-1	1-1
Red-Zone TDs	5-7	3-3
Sacks: Total - Yds.	1-11	1-9
PAT	4-4	7-7
Field Goals	1-2	1-1



Game #8 Oct. 22 - at Buffalo

Buffalo 34, Toledo 27



SCORING RECAP

SCORING	<u>1</u>	<u>2</u>	3	4		F
Toledo	7	13	7	0	-	27
Buffalo	0	7	3	24	-	34

1st Quarter

02:14 TOL - #9 J.Turner 26 yd pass from #7 D.Finn (#17 T.Cluckey kick), 6-44, 02:44

2nd Quarter

11:50 TOL - #17 T.Cluckey 39 yd FG, 10-28, 03:42

11:50 BUF - #11 J.Muse 72 yd fumble return (#16 A.McNulty kick), 00:00

11:50 TOL - #7 D.Finn 17 yd rush (#17 T.Cluckey kick), 8-75, 00:00

11:50 TOL - #17 T.Cluckey 23 yd FG, 12-49, 00:00

3rd Quarter

11:31 BUF - #16 A.McNulty 40 yd FG, 6-63, 03:23

06:09 TOL - #7 D.Finn 3 yd rush (#17 T.Cluckey kick), 8-42, 02:38

4th Quarte

13:13 BUF - #15 C.Snyder 5 yd rush (#16 A.McNulty kick), 8-64, 02:17

09:35 BUF - #18 J.Gassett 32 yd pass from #15 C.Snyder (#16 A.McNulty kick),

6-80, 02:10

08:06 BUF - #2 R.Cook 30 yd rush (#16 A.McNulty kick), 4-43, 01:21

00:47 BUF - #16 A.McNulty 42 yd FG, 7-15, 02:27


Attendance: 14,190

- Sophomore quarterback Dequan Finn ran for two touchdowns and threw for another but he was not able to rally Toledo into the end zone in its final drive as the Rockets fell to Buffalo, 34-27, in the battle of the MAC's division leaders.
- Finn completed 25-of-47 passes for 240 yards, and rushed for 66 yards and one score. With time running out and the Rockets trailing by a touchdown, Finn moved the Rockets to the UB 22-yard line for one final play with three seconds left. Finn's desperation pass toward the end zone was intercepted.
- Finn threw for one TD and ran for another as Toledo built a 20-7 halftime lead. Buffalo's only score in the first half came on a 72-yard return on a fumble recovery. The Rockets increased the lead to 27-10 in the third quarter before the tide turned in Buffalo's favor in the final 15 minutes.
- Toledo's defense held Buffalo to just 99 yards in the first half. All three of the Bulls' offensive touchdowns came in the fourth quarter.

Team Statistics		
Statistic	TOL	UB
FIRST DOWNS	22	19
Rushing (Net)	198	153
Avg. Per Rush	5.2	4.0
Rushing TDs	2	2
PASSING (Net)	240	245
CompAttInt.	25-48-4	22-39-0
TDs	1	1
TOTAL OFFENSE	438	398
Plays	86	77
Avg. / Play	5.1	5.2
Fumbles - Lost	2-2	1-1
Penalties - Yds.	5-30	4-35
Punts - Yds.	3-153	4-141
Avg. / Punt	51.0	35.2
Punt Returns-YdsTDs	2-65-0	0-0-0
Kickoff: Total - Yds TDs	2-33-0	4-75-0
Kickoff: Avg. / Return	16.5	18.8
INT: Total - Yds TDs	0-0-0	4-29-0
Poss. Time	32:57	27:03
3rd. Down Conv.	6-18	5-16
4th. Down Conversions	3-5	0-3
Red-Zone TDs	4-4	1-1
Sacks: Total - Yds.	3-27	1-10
PAT	3-3	4-4
Field Goals	2-2	2-3



Toledo 27, Eastern Michigan 24



SCORING RECAP

<u>SCORING</u>	1	<u>2</u>	<u>3</u>	<u>4</u>		<u>F</u>
Toledo	0	10	7	10	-	27
Fastern Michigan	7	10	7	0	_	24

1st Quarter

03:35 EMU - #22 S.Evans 3 yd rush (#35 J.Gomez kick), 11-61, 06:12

2nd Quarter

14:57 TOL - #29 L.Pawlak 27 yd FG, 8-56, 03:38 3-7 2nd 07:51 EMU - #35 J.Gomez 34 yd FG, 11-54, 07:00 2nd 06:12 TOL - #14 M.Barkley 14 yd pass from #4 T.Gleason (#29 L.Pawlak kick), 5-75, 01:39 2nd 00:30 EMU - #22 S.Evans 1 yd rush (#35 J.Gomez kick), 3-5, 01:14

3rd Quarter

11:43 TOL - #1 J.Newton 35 yd pass from #4 T.Gleason (#29 L.Pawlak kick), 7-75, 03:17

03:17 EMU - #22 S.Evans 11 yd rush (#35 J.Gomez kick), 10-65, 04:38

4th Quarter

13:37 TOL - #29 L.Pawlak 44 yd FG, 11-52, 04:35 02:09 TOL - #40 L.Kuhl 1 yd pass from #4 T.Gleason (#29 L.Pawlak kick), 12-74, 04:39

Attendance: 14,270

- Redshirt freshman quarterback Tucker Gleason threw for 238 yards and three touchdowns, including the game-winner late in the fourth quarter, in Toledo's 27-24 win at EMU.
- The victory moves the Rockets to 6-3 and 4-1 in the MAC, strengthening their grip on the West Division and making them bowl eligible for the 13th straight season.
- Toledo trailed 24-17 entering the fourth quarter and grabbed the lead for the first time with 2:09 left in the game. Following an EMU punt with 6:48 remaining, Gleason led the Rockets down the field on a 12-play, 74-yard drive, the biggest being a 36-yard completion to Devin Maddox on fourthand-10. On the next play Gleason hit tight end Lennard Kühl for a one-yard TD pass to put Toledo on top, 27-24.
- The Toledo defense stood tall in the final minutes of the game, stopping Eastern Michigan on downs and forcing a game-winning interception on the final play of the game to seal the win.

Team Statistics		
Statistic	TOL	EMU
FIRST DOWNS	20	17
Rushing (Net)	136	118
Avg. Per Rush	3.9	2.6
Rushing TDs	0	3
PASSING (Net)	238	99
CompAttInt.	15-27-0	13-24-1
TDs	3	0
TOTAL OFFENSE	374	217
Plays	62	69
Avg. / Play	6.0	3.1
Fumbles - Lost	3-2	0-0
Penalties - Yds.	10-105	8-72
Punts - Yds.	3-91	6-240
Avg. / Punt	30.3	40.0
Punt Returns-YdsTDs	4-20-0	0-0-0
Kickoff: Total - Yds TDs	1-21-0	4-94-0
Kickoff: Avg. / Return	21.0	23.5
INT: Total - Yds TDs	0-0-0	4-29-0
Poss. Time	23:53	36:07
3rd. Down Conv.	5-12	7-16
4th. Down Conversions	1-2	1-2
Red-Zone TDs	4-4	4-4
Sacks: Total - Yds.	3-25	1-6
PAT	3-3	3-3
Field Goals	2-2	1-1



Toledo 28, Ball State 21



SCORING RECAP

SCORING	<u>1</u>	<u>2</u>	<u>3</u>	4		F
Ball State	7	7	7	0	-	21
Toledo	7	7	7	7	-	28

1st Quarter

6:50 TOLEDO - #1 J.Newton 8 yd pass from #7 D.Finn (#17 T.Cluckey kick), 12-80, 04:51 0-7

0:20 BALLST - #33 C.Steele 9 yd rush (#14 B.VonGunten kick), 6-52, 02:16 7-7

2nd Quarter

10:09 BALLST - #33 C.Steele 38 yd rush (#14 B.VonGunten kick), 3-47, 01:24

8:51 TOLEDO - #8 D.Maddox 48 yd pass from #7 D.Finn (#17 T.Cluckey kick), 4-75, 01:18 14-14

3rd Quarter

12:32 BALLST - #33 C.Steele 34 yd rush (#14 B.VonGunten kick), 3-66, 00:56 21-14

9:48 TOLEDO - #33 P.Boone 3 yd rush (#17 T.Cluckey kick), 8-75, 02:44 21-21

4th Quarter

4th 01:18 TOLEDO - #9 J.Turner 8 yd pass from #7 D.Finn (#17 T.Cluckey kick), 7-50, 02:06 21-28


Attendance: 14,462

- Dequan Finn threw for three touchdowns, including the game-winner with 1:18 left to lead Toledo to a 28-21 victory.
- Safety Maxen Hook sealed the victory with an interception in the waning seconds of the game.
- The win clinched at least a share of the MAC West Division crown for Toledo.
- Finn, who missed Toledo's most recent game due to an injury, completed 21-of-38 passes for 301 yards. He also threw TD passes to Jerjuan Newton and Devin Maddox in the first half.
- Newton led the Rockets with a career-high seven receptions for 94 yards.
- Micah Kelly paced the running attack with a career-high 85 yards.
- Toledo's defense put in another outstanding performance, holding Ball State to just 281 yards of total offense, including just 94 passing yards.

Team Statistics		
Statistic	BSU	TOL
FIRST DOWNS	16	24
Rushing (Net)	187	136
Avg. Per Rush	4.8	3.2
Rushing TDs	3	1
PASSING (Net)	94	301
CompAttInt.	13-35-1	21-38-1
TDs	0	3
TOTAL OFFENSE	281	437
Plays	74	81
Avg. / Play	3.8	5.4
Fumbles - Lost	0-0	1-0
Penalties - Yds.	6-75	10-105
Punts - Yds.	12-478	10-363
Avg. / Punt	39.8	36.3
Punt Returns-YdsTDs	1-0-0	2-8-0
Kickoff: Total - Yds TDs	2-32-0	1-13-0
Kickoff: Avg. / Return	16.0	13.0
INT: Total - Yds TDs	1-0-0	1-16-0
Poss. Time	29:40	30:20
3rd. Down Conv.	5-20	7-19
4th. Down Conversions	0-1	0-0
Red-Zone TDs	1-1	3-3
Sacks: Total - Yds.	2-18	5-39
PAT	3-3	4-4
Field Goals	0-0	0-1

Game #11 Nov. 15 - BGSU

Bowling Green 42, Toledo 35



SCORING RECAP

SCORING	<u>1</u>	<u>2</u>	<u>3</u>	4		F
Bowling Green	14	7	6	15	-	42
Toledo	0	14	0	21	-	35

1st Quarter

7:41 BGSU - #1 O.Hiliare 25 yd pass from #3 M.McDonald (#93 M.Lawler kick), 4-38, 01:29 7-0

2:50 BGSU - #89 A.Bench 3 yd pass from #3 M.McDonald (#93 M.Lawler kick), 6-68, 03:03 14-0

2nd Quarter

12:00 BGSU - #32 P.Day 0 yd blocked punt return (#93 M.Lawler kick), 01:19 21-0

6:20 TOLEDO - #4 T.Gleason 5 yd rush (#17 T.Cluckey kick), 6-15, 01:52 21-7 1:26 TOLEDO - #3 M.Kelly 4 yd pass from #4 T.Gleason (#17 T.Cluckey kick), 10-64, 03:25 21-14

3rd Quarter

13:37 BGSU - #93 M.Lawler 39 yd FG, 6-59, 01:19 24-14 5:31 BGSU - #93 M.Lawler 35 yd FG, 9-62, 03:54 27-14

4th Quarter

10:23 TOLEDO - #9 J.Turner 2 yd pass from #4 T.Gleason (#17 T.Cluckey kick), 12-69, 04:41 27-21

9:20 BGSU - #1 O.Hiliare 59 yd pass from #3 M.McDonald (#93 M.Lawler kick), 3-66, 00:58 34-21

5:09 TOLEDO - #1 J.Newton 3 yd pass from #4 T.Gleason (#17 T.Cluckey kick), 11-77, 04:06 34-28

0:51 TOLEDO - #4 T.Gleason 1 yd rush (#17 T.Cluckey kick), 8-85, 01:45 34-35 0:09 BGSU - #19 T.Keith 42 yd pass from #3 M.McDonald (#19 T.Keith pass from #3 M.McDonald), 6-72, 00:38 42-35

- Toledo trailed 34-21 with 9:20 remaining, but redshirt freshman quarterback Tucker Gleason rallied his team to a 35-34 lead late in the contest.
- Toledo's jubilation was short-lived, however, as Bowling Green's Matt McDonald hit Ta'ron Keith for a game-winning 42-yard score with nine seconds remaining, giving the Falcons the Battle of I-75 trophy for just the second time in the last 13 meetings between the two rivals.
- Gleason, filling in for an injured Dequan Finn, began the rally by connecting with tight end Jamal Turner to make it a one-score game, 34-28, at the 5:09 mark. Then with 2:36 left in the game, Gleason marched the Rockets down the field on an 85-yard scoring drive that he capped with a one-yard rushing touchdown with 51 seconds left on the clock.
- Gleason completed 22-of-40 passes for 329 yards and three touchdowns while rushing for a career-best 106 yards and two scores.

Team Statistics		
Statistic	BGSU	TOL
FIRST DOWNS	14	24
Rushing (Net)	61	153
Avg. Per Rush	2.3	3.4
Rushing TDs	0	2
PASSING (Net)	395	329
CompAttInt.	20-36-1	22-40-2
TDs	4	3
TOTAL OFFENSE	456	482
Plays	63	85
Avg. / Play	7.2	5.7
Fumbles - Lost	1-0	1-1
Penalties - Yds.	12-110	5-40
Punts - Yds.	7-243	6-177
Avg. / Punt	34.7	29.5
Punt Returns-YdsTDs	1-22-1	1-3-0
Kickoff: Total - Yds TDs	5-112-0	4-57-0
Kickoff: Avg. / Return	22.4	14.2
INT: Total - Yds TDs	2-4-0	1-12-0
Poss. Time	28:09	31:51
3rd. Down Conv.	6-15	6-17
4th. Down Conversions	0-0	4-4
Red-Zone TDs	1-2	5-6
Sacks: Total - Yds.	4-20	3-20
PAT	4-4	5-5
Field Goals	2-2	0-1

Attendance: 20,027



Game #12 Nov. 25 - WMU

Western Michigan 20, Toledo 14



SCORING RECAP

SCORING	1	<u>2</u>	<u>3</u>	4		<u>F</u>
Toledo	0	7	0	7	-	14
Western Michigan	0	10	10	0	_	20

1st Quarter

No scoring

2nd Quarter

11:33 TOL - #4 T.Gleason 2 yd rush (#17 T.Cluckey kick), 6-50, 02:17 7-0 9:16 WMU - #18 K.Lovely 36 yd interception return (#37 P.Domschke kick), 00:13 7-7

0:00 WMU - #37 P.Domschke 33 yd FG, 7-33, 01:03 7-10

3rd Quarter

8:13 WMU - #9 S.Tyler 63 yd rush (#37 P.Domschke kick), 3-69, 01:12 7-17 1:30 WMU - #37 P.Domschke 38 yd FG, 6-37, 01:56 7-20

4th Quarter

5:11 TOL - #0 D.Blankumsee 17 yd pass from #4 T.Gleason (#17 T.Cluckey kick), 4-95, 00:44 14-20

Attendance: 8,645

- The Rockets scored with 5:11 left on a 17-yard touchdown reception by DeMeer Blankumsee to cut WMU's lead to 20-14.
- •Toledo had a chance to take a lead but its final two possessions of the game ended with an interception and an incomplete pass on fourth-and-one.
- Dequan Finn (ankle) sat out most of the game in favor of redshirt freshman Tucker Gleason.
- Gleason completed 13-of-38 passes for 200 yards and one touchdown. Devin Maddox and Mikel Barkley both caught four passes.
- Toledo's defense held WMU to just 188 yards of total offense, including 66 in the first half, and had a season-high 12 tackles for loss and six sacks. The Broncos totaled just eight first downs and were also held to just 2-of-20 on third down.
- •Toledo forced WMU to punt 14 times, one shy of the school record set vs. CMU in 2018. It was the most punts by an opponent in a UT loss.

Team Statistics		
Statistic	TOL	WMU
FIRST DOWNS	16	8
Rushing (Net)	99	134
Avg. Per Rush	3.0	2.9
Rushing TDs	1	1
PASSING (Net)	235	54
CompAttInt.	18-49-2	7-21-1
TDs	1	0
TOTAL OFFENSE	334	188
Plays	82	68
Avg. / Play	4.1	2.8
Fumbles - Lost	2-1	1-0
Penalties - Yds.	5-43	7-60
Punts - Yds.	10-320	14-592
Avg. / Punt	31.7	36.6
Punt Returns-YdsTDs	6-28-0	1-3-0
Kickoff: Total - Yds TDs	1-24-0	2-37-0
Kickoff: Avg. / Return	24.0	18.5
INT: Total - Yds TDs	1-6-0	3-45-1
Poss. Time	27:38	32:22
3rd. Down Conv.	4-18	2-20
4th. Down Conversions	0-3	0-0
Red-Zone TDs	2-2	0-2
Sacks: Total - Yds.	6-30	4-27
PAT	2-2	2-2
Field Goals	0-0	2-2



Game #13 Dec. 4 - MCG vs. Ohio

Toledo 17, Ohio 7



SCORING RECAP

<u>SCORING</u>	<u>1</u>	2	<u>3</u>	4		F
Toledo	7	3	0	7	-	17
Ohio	0	7	0	0	_	7

1st Quarter

11:38 TOL - #21 J.Stuart 29 yd rush (#17 T.Cluckey kick), 8-75, 03:18

2nd Quarter

06:47 OHIO - #22 S.Bangura 2 yd rush (#90 N.Vakos kick), 14-84, 07:14 00:16 TOL - #17 T.Cluckey 44 yd FG, 13-55, 04:38

3rd Quarter

No scoring

4th Quarter

10:36 TOL - #0 D.Blankumsee 16 yd pass from #7 D.Finn (#17 T.Cluckey kick), 16-90, 07:15

Attendance: 15,550

- Holding a 10-7 lead in the fourth quarter, Dequan Finn hit DeMeer Blankumsee for a 16-yard touchdown pass with 10:36 left in the game. Toledo's defense then did its job, holding the Bobcats scoreless on their final three drives.
- Toledo's defense, ranked No. 1 in the MAC much of the season, dominated the Bobcats for most of the game, holding Ohio to the fewest points by any team in MAC Championship Game history. Ohio gained 262 yards of total offense, including just 69 yards in the second half. Dallas Gant led Toledo with 10 tackles and Nate Bauer had an interception.
- Finn was named the game's Offensive MVP, Dyontae Johnson (eight tackles, 0.5 TFL) was Defensive MVP, and Jonathon Batzke (46.5 punting average) was the Special Teams MVP.
- It was Toledo's 12th MAC Championship title overall, and fourth triumph in the MAC Championship Game. It was also Head Coach Jason Candle's second MAC title. His Rockets won the title in 2017, his second year as Toledo's head coach.

Team Statistics		
Statistic	TOL	OHIO
FIRST DOWNS	20	14
Rushing (Net)	236	99
Avg. Per Rush	5.1	3.4
Rushing TDs	1	1
PASSING (Net)	154	163
CompAttInt.	16-25-0	17-31-1
TDs	1	0
TOTAL OFFENSE	390	262
Plays	71	60
Avg. / Play	5.5	4.4
Fumbles - Lost	0-0	0-0
Penalties - Yds.	11-79	2-30
Punts - Yds.	5-234	5-214
Avg. / Punt	46.8	42.8
Punt Returns-YdsTDs	1-20-0	1-0-0
Kickoff: Total - Yds TDs	1-21-0	4-126-0
Kickoff: Avg. / Return	21.0	31.5
INT: Total - Yds TDs	13-0	0-0-0
Poss. Time	33:00	27:00
3rd. Down Conv.	8-16	5-13
4th. Down Conversions	0-2	0-2
Red-Zone TDs	1-2	1-1
Sacks: Total - Yds.	1-7	1-9
PAT	2-2	1-1
Field Goals	1-1	0-1

2022 TOLEDO STARTERS BY GAME



Toledo 2022 Game by Game Starters

OFFENSE

Game	LT	LG	C	RG	RT	TE	QB	RB	WR	WR	WR
LIU	Ateman	Sciury	Major	Rosi	Bergen	Turner	Finn	Kelly	Newton	Zsiros	Blankumsee
UMass	Ateman	Sciury	Major	Rosi	Bergen	Torres	Finn	Kelly	Newton	Zsiros	Blankumsee
at Ohio State	Ateman	Sciury	Major	Dumont	Rosi	Turner	Finn	Kelly	Newton	Maddox	Blankumsee
at San Diego St.	Ateman	Sciury	Major	Dumont	Rosi	Turner	Finn	Kelly	Newton	Zsiros	Blankumsee
Central Michigan	Ateman	Sciury	Rogers	Major	Rosi	Turner	Finn	Stuart	Newton	Maddox	Blankumsee
at Northern Illinois	s Ateman	Sciury	Rogers	Major	Rosi	Turner	Finn	Stuart	Newton	Maddox	Zsiros
Kent State	Berg	Sciury	Rogers	Major	Rosi	Turner	Finn	Kelly	Newton	Maddox	Zsiros
at Buffalo	Berg	Sciury	Rogers	Major	Rosi	Turner	Finn	Stuart	Newton	Maddox	Barkley
at EMU	Berg	Sciury	Rogers	Major	Rosi	Turner	Gleason	Stuart	Newton	Maddox	Barkley
Ball State	Berg	Sciury	Rogers	Major	Rosi	Turner	Finn	Stuart	Newton	Maddox	Barkley
Bowling Green	Berg	Sciury	Rogers	Major	Rosi	Turner	Gleason	Stuart	Newton	Maddox	Barkley
at WMU	Berg	Sciury	Rogers	Major	Rosi	Turner	Finn	Stuart	Newton	Maddox	Zsiros
Ohio (MCG)	Ateman	Sciury	Rogers	Rosi	Berg	Turner	Finn	Stuart	Newton	Maddox	Blankumsee

DEFENSE

Game	OLB	DT	DT	DE	LB	WLB	S	SS	LB or NB	СВ	СВ
LIU	Hines	Culpepper	Butler	De. Johnson	Bolden	Dy. Johnson	Ford	Hook	Gant	Q. Mitchell	Delancy
UMass	Hines	Culpepper	De. Johnson	n Taylor	Gant	Dy. Johnson	Bauer	Hook	Ford	Q. Mitchell	McDonald
at Ohio State	Hines	Culpepper	De. Johnson	n Taylor	Gant	Dy. Johnson	Bauer	Hook	Ford	Q. Mitchell	McDonald
at San Diego St.	Hines	Culpepper	De. Johnson	n Givhan	Gant	Dy. Johnson	Bauer	Hook	Barrow	Q. Mitchell	McDonald
Central Michigan	Hines	Culpepper	De. Johnson	n Givhan	Gant	Dy. Johnson	Bauer	Fuller	Ford	Q. Mitchell	McDonald
at Northern Illinois	Hines	Culpepper	Butler	De. Johnson	Gant	Dy. Johnson	Bauer	Ford	Barrow	Q. Mitchell	McDonald
Kent State	Hines	Culpepper	Alexander	De. Johnson	Gant	Dy. Johnson	Bauer	Ford	McNeil-Warren	Q. Mitchell	Fuller
at Buffalo	Hines	Culpepper	De. Johnson	n Woliver	Gant	Dy. Johnson	Bauer	Hook	Delancy	Q. Mitchell	McDonald
at EMU	Hines	Culpepper	De. Johnson	n Woliver	Gant	Dy. Johnson	Bauer	Hook	Delancy	Q. Mitchell	McDonald
Ball State	Hines	Culpepper	De. Johnson	n Woliver	Gant	Dy. Johnson	Bauer	Hook	Ford	Q. Mitchell	McDonald
Bowling Green	Hines	Culpepper	De. Johnson	n Givhan	Gant	Dy. Johnson	Bauer	Hook	Ford	Q. Mitchell	McDonald
at WMU	Hines	Culpepper	De. Johnson	n Givhan	Gant	Dy. Johnson	Bauer	Hook	Delancy	Q. Mitchell	McDonald
Ohio (MCG)	Hines	Culpepper	De. Johnson	n Givhan	Gant	Dy. Johnson	Bauer	Hook	Barrow	Q. Mitchell	McDonald