

Forrest Hightower

SJSU

Vince Buhagiar

5J5

5

2014 SAN JOSÉ STATE UNIVERSITY FOOTBALL Jabari Carr



Travis Raciti

20

David Peterson

LQ

iJS

RY

2014 SPARTAN SENIORS



20 Esston Al-Uqdah Safety

36 Vince Buhagiar

Linebacker



95 Sean Bacon Defensive End



1 Jabari Carr Wide Receiver



71 Keith Bendixen Offensive Lineman



5 Dasheon Frierson Cornerback



91 Adrian Blake Defensive End



90 Garrett Guanella Defensive End



17 Daniel Bradbury Wide Receiver



12 Forrest Hightower Safety



42 Alvin Jelks Running Back



51 David Peterson Center



14 Blake Jurich Quarterback



3 Travis Raciti Defensive Tackle



25 Akeem King Safety



37 Sam Tomlitz Tight End



9 Sean Linton Cornerback



93 Foloi Vae Defensive Tackle

San José State Football





San José State University heads into 2014 in its second season of Mountain West football; with a win over an unbeaten, Top-20 ranked opponent at the end of 2013; a winning record in conference play; and post-season bowl eligibility for the second consecutive season.

Coach Ron Caragher enters his second season leading a program that has 17 wins in the last two years and 17 returning starters for 2014.

• "We want to continue this success year in and year out... We will have an attitude and a culture here of embracing challenge."

• "It's a journey. It's a process... The best team is the one that transcends challenges."

• "We hope our players take lifelong lessons into the community. Nothing changes the path of a young man more than an education."

• "Football is important, but you have to be ready for the real world."


• "We are open to (players from) all different backgrounds. That's what makes San José State a school of opportunity... San José State has long been a school of opportunity."

San José State University

Founded in 1857, SJSU is the oldest public institution of higher education on the West Coast. Its distinctive character has been forged by its long history, location, and vision - a blend of the old and the new, the traditional and the innovative.

There is an uncompromising commitment to offer access to higher education to all who meet the criteria for admission, yielding a stimulating mix of age groups, cultures, and economic backgrounds for teaching, learning, and research.

Located in the center of San José, the University offers 134 bachelor's and master's degrees and the excitement of a large, metropolitan campus where many cultures meet. Yet, students get personal attention in the setting of the university's seven colleges.





Known for the high quality of its academic programs, its excellent faculty, and its diverse and committed student body, San José State successfully educates students to compete in today's complex, high tech and global economy.

San José State is annually ranked among the top-ten masters-level public universities in the West by U.S. News & World Report's survey of "America's Best Colleges."

San José State is the number-one supplier of education, engineering, computer science and business graduates to Silicon Valley, the world's high tech capital. One of the largest universities in the 23-campus California State University (CSU) system, SJSU attracts students from throughout the United States and 100 countries of the world.

Mountain West





"This is an extraordinary opportunity for San Jose State University, our students, our athletes, our coaches, our alumni and all of supporters.We are not joining the Mountain West simply to compete. We are joining the Mountain West to be champions and build on our current record of success." – San José State University President Mohammad Qayoumi.

Mountain West Football Members

Mountain Division Air Force Boise State Colorado State New Mexico Utah State Wyoming West Division Fresno State Hawai'i Nevada San Diego State San José State UNLV





"Mountain West football is about thinking outside the box. I'm excited to be a part of it." – Head Football Coach Ron Caragher at the 2014 Mountain West Football Media Day

Spartans on National TV





San José State vs. North Dakota Aug. 28, 7:00 p.m. (PDT) ESPN3

> San José State at Auburn Sept. 6, 6:00 p.m. (CDT) ESPN2 or ESPNU

San José State vs. UNLV Oct. 4, TBA ESPN Networks

San José State at Wyoming Oct. 18, TBA ESPN Networks

San José State at Utah State Nov. 21, 6:30 p.m. (PST) ESPN2





San José State vs. Nevada Sept. 27, 12, 7:30 p.m. (PDT)

San José State at Navy Oct. 25, 1:00 p.m. (EDT)

San José State vs. Colorado State Nov. 1, 4:00 p.m. (PDT)

San José State at Fresno State Nov. 8, 7:30 p.m. (PST)

San José State at San Diego State Nov. 29, 12:30 p.m. (PST)



27 national network TV appearances (2006-14)
Coverage from ESPN, ESPN2, ESPNU,
ABC-TV, CBS Sports Network, FSN, Pac-12 Network



ESPN's Rod Gilmore (left) and Joe Tessitore are in the Spartan Stadium TV broadcast booth.





Travis Johnson blocked a Hawai'i field goal and a PAT attempt in the 28-27 win on ESPN in 2011.



Duke Ihenacho is in the middle of his defensive PAT return for two points in the 2011 Hawai'i victory on ESPN.



The 20-14 win over BYU was the first of two back-to-back victories on ESPN2 in 2012.



David Fales passed for six TDs in the 2013 Fresno State win on the CBS Sports Network.



Chandler Jones scored nine touchdowns in nationally-televised games during the 2013 season.

Game Day





















Academic Success



LIZ JARNIGAN

Director/

Student-Athlete Success Services



Associate Athletics Academic Advisor Academic Advisor



KISHA CALBERT IEANINE HALDI



JOSE MACIAS Academic Advisor





JULIE STANSBERRY Academic Advisor



ALEJANDRA LIZARDO Learning Specialist NICK MAZUR Learning Specialist -Football

SANDI HILL Eligibility Coordinator

Student-Athlete Success Services

The mission of Student-Athlete Success Services (SASS) is to provide quality programming aimed at developing well-rounded San Jose State University student-athletes.

Graduation and preparation for life beyond graduation is the ultimate goal.

Specifically, SASS promotes student-athlete academic achievement, personal accountability, and works to ensure that student-athletes understand and comply with NCAA, Mountain West, MPSF and SJSU rules and regulations. In doing so, we prepare our student-athletes for the opportunities their futures hold for them.

SUCCESS

Student Development – SASS promotes student development through the Student-Athlete Advisory Committee (SAAC).

Unique – SASS programming takes into consideration student-athletes' unique issues.

Community - Community involvement and appreciation for diversity is encouraged and promoted.

Compliance – SASS promotes NCAA, conference and University standards for integrity.

Education - SASS consults with and educates about the various departments on campus where student-athletes may obtain support.

Self-sufficiency - Student-athletes should develop self-sufficiency, personal responsibility, and the ability to make informed decisions.

Standards – Graduation is the expected standard for all student-athletes.

San Jose State Football – APR Improvement #1 Nationally

San Jose State ranks first nationally among Football Bowl Subdivision schools for multi-year Academic Progress Rate (APR) scores improvement over the last six reporting years.

2012-13						967
2011-12					963	
2010-11				959		
2009-10			931			
2008-09		910				
2007-08	888					

As measured annually by the NCAA, the APR score provides a real-time look at a team's academic success each semester by tracking the academic progress of each student-athlete. The APR includes eligibility, retention, and graduation in the calculation and provides a clear picture of the academic culture.

Most Improved Football Programs Based on Multi-Year APR Scores (2008-13)

	2007-08 APR	2012-13 APR	Change
1. San Jose State	888	967	+79
2. Temple	891	963	+72
3. UAB	875	943	+68
4. Toledo	908	974	+66
5. South Florida	909	973	+64
6. Utah State	931	988	+57
7. South Carolina	929	980	+51

- San José State's All-Time Academic All-America selections 2012 - Travis Johnson, DE, 2nd team 1982 - Steve Clarkson, QB, honorable mention 1981 - Steve Clarkson, QB, 2nd team 1975 - Tim Toews, OG, 1st team 1967 - Danny Anderson, DB, honorable mention
- 1967 Al Saunders, DB, honorable mention

National Football Foundation Hampshire Honor Society 2013 - Nicholas Kaspar, OG; Jon Meyer, OT

2013 Academic All-Mountain West award winners

Keith Bendixen, OG Osirius Burke, RB Tim Crawley, RB Nate Falo, DL Dasheon Frierson, CB Reuben Hasani, C Arthur Gilbreath, S Nicholas Kaspar, OG

Akeem King, S Sean Linton, CB Jon Meyer, OT David Peterson, C Travis Raciti, DT Evan Sarver, OT Wes Schweitzer, OT Shane Smith, RB



Travis Johnson



TOPR CTITI




Tim Toews












Danny Anderson



Al Saunders

2014 San José State University Dean's Scholars (football)



Vince Buhagiar, LB



Tim Crawley, WR









Dasheon Frierson

Akeem King

Travis Raciti



Sean Linton

Evan Sarver





Jon Meyer

Wes Schweitzer




Nicholas Kaspar

David Peterson

Shane Smith



Spartans in the NFL



James Jones, WR Oakland Raiders 8th NFL season





Dwight Lowery, S Atlanta Falcons 7th NFL season



Marcus Arroyo Tampa Bay Buccaneers 1st NFL season



Christopher Owens, CB Kansas City Chiefs 6th NFL season



Gill Byrd Tampa Bay Buccaneers 11th NFL season




Al Saunders Oakland Raiders assistant coach 32nd NFL season

James Saxon Pittsburgh Steelers assistant coach 15th NFL season

David Diaz-Infante Arizona Cardinals 2nd NFL season






Ina Liaina, RB Green Bay Packers 2nd NFL season



Peyton Thompson, CB Washington Redskins 2nd NFL season



Justin Cole, LB Oakland Raiders 4th NFL season



Duke Ihenacho Denver Broncos 3rd NFL season





David Quessenberry (77), OL Houston Texans 2nd NFL season



Bené Benwikere, CB Carolina Panthers 2014 5th round draft choice



David Fales, QB Chicago Bears 2014 6th round draft choice



Chandler Jones, WR Cleveland Browns free agent



Ryan Otten, TE San Diego Chargers 2nd season



Keith Smith, S Dallas Cowboys free agent

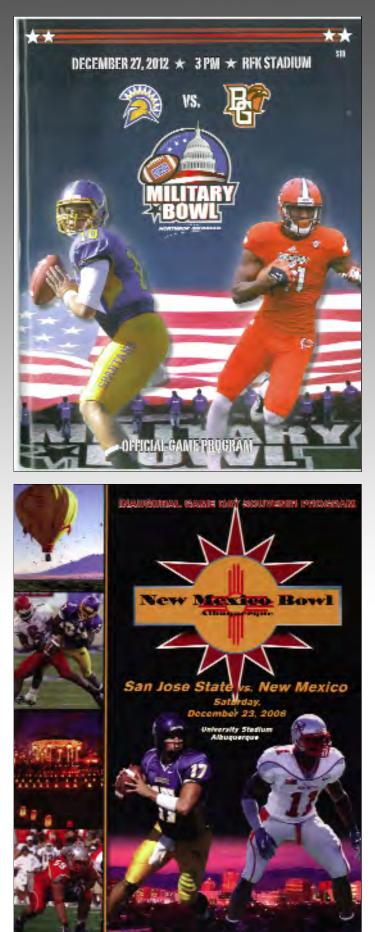
Bowl Success



San José State is 6-3 in post-season bowl games. 2012 Military Bowl San José State 29, Bowling Green, 29-20.



2006 New Mexico Bowl San José State 20, New Mexico 12





David Fales passed for 395 yards and two touchdowns leading San Jose State to victory and earning the 2012 Military Bowl Most Valuable Player award.



1990 California Raisin Bowl San José State 48 Central Michigan 24



1987 California Bowl Eastern Michigan 30 San José State 27



1986 California Bowl San José State 37 Miami (Ohio) 7



1981 California Bowl Toledo 27 San José State 25




1971 Pasadena Bowl Memphis State 28 San José State 9




1949 Raisin Bowl San José State 20 Texas Tech 13



1947 Raisin Bowl San José State 20 Utah State 0




James Jones caught touchdown passes of 36 yards twice to earn the Offensive Most Valuable Player Award in San Jose State's 2006 New Mexico Bowl win.



Linebacker Matt Castelo was named the 2006 New Mexico Bowl Defensive Most Valuable Player. He was in on 18 tackles and forced a fumble.



Tailback Sheldon Canley tied a NCAA bowl-game record with five touchdowns in San Jose State's 1990 California Raisin Bowl win over Central Michigan.



Quarterback Mike Perez led the Spartans to back-to-back California Bowl appearances and was the Most Valuable Player in the Spartans' 1986 win over Miami (Ohio).


Success Stories




Charles "Chuck" Davidson is a 1957 graduate who is a successful Bay Area home builder. He is founder of DKB Homes LLP, the Charles W. Davidson Co., Davidson Homes, DKD Property Mgt., and L&D Construction. His endeavors support the Bay Area economy and local education. Mr. Davidson is an avid fan of Spartan football and generous supporter of the University.



Bob Ladouceur was a defensive back on the 1975 and 1976 teams. As the football head coach of the De La Salle High School in Concord, Calif., his teams won 151 consecutive games between 1992 and 2004. His career is the basis for the movie, "When The Game Stands Tall."



Tony Jackson was a co-captain of the 1970 football team. He retired with the rank of Major General in the United States Marine Corps in 2011.



Dick Vermeil was a quarterback on the 1956 and 1957 teams. He is the only football coach to engineer coaching victories in a Rose Bowl and a Super Bowl.

The Charles W. Davidson College Of Engineering

The vision of the Charles W. Davidson College Of Engineering is to be a learning community that empowers its students to better the world through innovative applications of engineering knowledge and skills.

Students receive an understanding of the social and economic context in which technologies are developed and used in today's competitive global economy. They gain a firm ethical grounding and guidance for their beneficial applications. The applications could be for social benefit, economic advancement, security, or the environmental sustainability of the world. The College is a vibrant community of students, faculty, staff, alumni, and industry professionals through strategic collaborations with Silicon Valley, California, national and global partners.

The Charles W. Davidson College Of Engineering offers the following majors: Aviation and Technology, Chemical and Materials Engineering, Civil and Environmental Engineering, Computer Engineering, Electrical Engineering, General Engineering, Industrial and Systems Engineering, Mechanical and Aerospace Engineering.

Student Life







Student Involvement is the hub of co-curricular life at San Jose State University. Involved students are more satisfied with their college experiences than those who are not. Thousands of students make SJSU more than a commuter school.

At San Jose State, education stretches beyond the classroom. It's the extra-curricular experiences like intercollegiate athletics that students remember for a lifetime and say best prepared them for their future. Make the most of your time by combining a focus on academics and getting involved in other aspects of college life, too. Countless opportunities for involvement at SJSU exist. Student government, service and academic clubs, and social friendship groups are just a few of the outlets for involvement.

Before you know it, you will be exploring new areas of interest - once you join one group, you will quickly find out about others. Student Involvement is located on the first floor of Clark Hall on the main campus.

Success Stories



Connie Lurie is a 1964 graduate whose bachelor's degree is in elementary education and psychology. A prominent Bay Area philanthropist, the former elementary school teacher founded SJSU's Lurie Author-in-Residence Program and the CME (Connect, Motivate and Educate) Society for foster children and initiated Spartans in the Desert.



Justin Paysinger was a center on the 2005-08 teams and one of four captains for the 2008 Spartans. After earning his mater's degree from San José State, Paysinger now is an Assistant Director of Leadership Development for the NCAA .



Peter Ueberroth is a 1959 graduate who majored in business administration. The former San José State water polo star was the President of the United States Olympic Committee and former Commissioner of Major League Baseball.



Gill Byrd is a 1982 graduate. The two-time All-American defensive back was a 1983 firstround draft choice of the San Diego Chargers. After an 11-year NFL playing career, the 2014 season marks his 11th as an assistant coach.

Connie L. Lurie College Of Education

The mission of the Connie L. Lurie College of Education is to prepare educators who have the knowledge, skills and ethics that ensure excellence for all students in a culturally diverse, technologically complex, global community.

The Connie L. Lurie College Of Education offers the following majors: Child and Adolescent Development, Communicative Disorders and Sciences, Counselor Education, Educational Leadership, Elementary Education, Instructional Technology, Secondary Education, Special Education

College Of Business

Centered in the heart of San José and Silicon Valley, the College of Business has served the business educational needs of our community and the global marketplace since 1928.

The College of Business offers the following majors: Accounting and Finance, Management Information Systems, Marketing and Decision Sciences, Organization and Management

The Campus Village






The Campus Village is home to nearly 2,300 students, faculty and staff. Positioned on Tenth Street between San Carlos and San Salvador on the main campus, the Campus Village is a gateway to incredible academic resources and campus activities, the excitement of downtown San José, the opportunities of Silicon Valley, and some of the world's greatest recreational areas.

The Campus Village features apartment and suitestyle living accommodations and a typical college dormitory experience. Campus Village includes recreational and study areas, a full-service computer lab, wireless internet access, an interactive gaming center, laundry facilities, meeting rooms, retail stores and underground parking for 700 vehicles. Fully equipped nearby recreational facilities offer residents space to work out, swim, play basketball, volleyball, ping-pong or pool.


Hassle-free access to the main campus is another asset. Walking to the Student Union or to The Event Center, home for the San Jose State University men's and women's basketball teams, is five minutes or less. Residents also can walk or bicycle to the Dr. Martin Luther King, Jr. Library without crossing any streets.



Success Stories



Bill Walsh was an end on the 1952 and 1953 Spartan teams. He earned both his bachelor's and master's degrees from San Jose State. Walsh stayed intimately involved in football and became one of the game's most successful coaches leading the San Francisco 49ers to three Super Bowl victories in the 1980's. He is the only Spartan who is an inductee into the Pro Football Hall of Fame.



Tommie Smith (front) and John Carlos (back) played professional football after their days at San Jose State. The two world-class sprinters from the 1960's are best known for their actions on the Olympic Games victory stand following Smith's gold-medal performance in 1968. A statue commemorating their historic event is located on the university's main campus.

College Of Applied Sciences & Arts

The College of Applied Sciences & Arts provides both liberal and well-defined professional education at the undergraduate and graduate levels. The College's programs provide the skills and experiences that empower graduates to be exemplary members of a diverse and global community.

The College of Applied Sciences & Arts offers the following majors: Administration of Justice, Aerospace Studies (Air Force ROTC), Health Professions, Health Science, Hospitality, Recreation & Tourism Management, Journalism and Mass Communications, Justice Studies, Kinesiology, Library and Information Science, Military Science (Army ROTC), Nursing, Nutrition and Food Science, Occupational Therapy, Social Work.

College Of Humanities & The Arts


The College of Humanities and The Arts seeks to instill in the student an understanding of human existence that is both tolerant and moral and to nurture an appreciation of human creativity as portrayed and expressed in works of language and literature, visual and performing arts, philosophy and theology, and by engagement in the creation of art and criticism.

The College of Humanities & The Arts offers the following majors: Art and Design, English and Comparative Literature, Foreign Languages, Humanities, Linguistics and Language Development, Music and Dance, Philosophy, Television, Radio, Film and Theatre


Success Stories



David Diaz-Infante (63) was a co-captain of the 1986 Spartans. After playing on two Super Bowl champion teams in a 12-season pro career, he now is an analyst for ESPN and ESPNU college football games and an assistant offensive line coach with the Arizona Cardinals.



Danny Clark was a 1985 all-conference defensive lineman for the Spartans. He went on to star as Nitro in the original American Gladiators television series.



Steve Clarkson was the Spartans' starting quarterback during the 1980 through 1982 seasons. Today, he is the premier evaluator and developer of young quarterbacks nationally and conducts the Steve Clarkson Dreammaker Tour.

College of Social Sciences

The mission of the College of Social Sciences is to educate students in human behavior, in its many past and present cultural forms, in individual, group, national and international contexts, and to empower students as democratic participants in a rapidly changing world. Students develop a solid foundation in the social sciences, and understand how knowledge in the social sciences is acquired and evaluated. Students think analytically about themselves and the world in which they live. They prepare for a wide variety of careers in education, the professions, business, government and social services.

College of Science

The mission of the College of Science is to prepare students for rewarding careers in biological sciences, chemistry, computer science, geology, mathematics, meteorology, and physics; provide core biology, chemistry, mathematics, meteorology, geology and physics courses; enable undergraduates to achieve a well-rounded education by attaining the quantitative, critical thinking, and scientific skills necessary for lifelong learning and informed decision-making on scientific issues; prepare future teachers with the appropriate math and science content; and foster high levels of student learning and faculty development.

Athletic Performance









The Koret Athletic Training Center is located directly north of Spartan Stadium and the Simpkins Stadium Center. San José State student-athletes have advanced their athletic development in the spacious 10,000 square-foot facility. The Koret Athletic Training Center is set up for comprehensive training for all student-athletes utilizing the weight room equipment, FieldTurf, grass fields and sandpit.

SPARTAN STRONG

"Our commitment is aimed at helping every student-athlete achieve their optimal athletic performance." – Gary Uribe, head athletic performance coach

"Philosophy"

• The San José State Athletic Performance Program is movement-based and emphasizes the development of athleticism encompassing speed, agility, explosiveness, power, strength, flexibility, and conditioning while minimizing injury through direct supervision.

• This periodic, year-round program is based on consistency, accountability, progression, effort and competition and covers all facets of athletic performance. All modes of training are emphasized to maximize the student-athlete's genetic potential.







"Approach"

• Our approach is concerted, enthusiastic and provides the student-athlete with a comprehensive performance program to help each individual reach their highest level of competition. The program also develops mental fortitude and increases confidence within the individual, building team unity through a disciplined approach to training.



"Development"

• We develop programs and progressive methodologies that integrate both research and performance technology into our movement based philosophy that provides strategies to identify and reduce injury potential as well as increasing and maintaining optimum performance levels in our elite operating environment.



Schedule/Table of Contents









2013 In Review - 86-99





Coaches & Staff - 3-18

The Spartans - 20-84

-84 2013 In R

2014 Football Schedule				
AUG. 28	NORTH DAKOTA	SPARTAN STADIUM	7:00 p.m.	
	(ESPN3)			
Sept. 6	Auburn	Auburn, Ala.	6:00 p.m.	
	(ESPN2 or ESPNU)			
Sept. 20	Minnesota	Minneapolis, Minn.	TBA	
SEPT. 27		SPARTAN STADIUM	7:30 p.m.	
	(CBS Sports Network)			
OCT. 4	*UNLV (Homecoming)		ТВА	
	(ESPN Family of Netwo			
Oct. 18	*Wyoming	Laramie, Wyo.	TBA	
	(ESPN Family of Networks)			
Oct. 25	Navy	Annapolis, Md.	1:00 p.m.	
	(CBS Sports Network)			
NOV. 1	*COLORADO STATE	SPARTAN STADIUM	4:00 p.m.	
	(CBS Sports Network)			
Nov. 8	*Fresno State	Fresno, Calif.	7:30 p.m.	
	(CBS Sports Network)			
NOV. 15		SPARTAN STADIUM	1:30 p.m.	
Nov. 21	*Utah State	Logan, Utah	7:30 p.m.	
	(ESPN2)			
Nov. 29		San Diego, Calif.	12:30 p.m.	
	(CBS Sports Network)			
Dec. 6	Mountain West	TBA	TBD	
Championship				
* - Mountain West game		local time listed for all games		

Record Book - 102-151

Scores & More - 154-186

Table of Contents

Table of Contents
Fast Facts, Future Opponents
Coaching Staff
Roster Information
The Spartans
2014 Opponents
2013 In Review
Mountain West
San José State Bowl History
All-America, All-Star & All-Coast Players102-106
Conference Honors
Spartans in the Pros
SJSU Sports Hall of Fame
Letterwinners, Team Captains, Ring of Honor122-131
Academic Award Winners
Individual & Team Records
Career & Season Leaders, Top Performances 140-147
Year-by-Year Leaders148-151
Network TV Games & Broadcast Information152
Series Records, Game Scores, Homecoming154-163
Coaching History, First Time, Last Time164-171
Spartan Stadium
San José State University174-175
San José State Athletics
Notes to the Media, Media Directory
Composite Schedule

The 2014 San José State University Football Book is a publication of the school's athletics media relations office. Editorial content by Lawrence Fan, Richard Stern and Dominic Urrutia. Assistance from Amy Villa and Michael Beaubien.

Cover art work and design by Melissa Iaconis. Photography by Terrell Lloyd, Kym Fortino, Ron Fried, Wayne Salvatore, Gerome Wright, Damon Tarver, Steve Hermann, Brian Blank, Wendy Dunn, Richard Stern, Amy Villa, Silicon Valley Sports Entertainment, NFLmedia.com, Arizona Cardinals, Atlanta Falcons (Jimmy Cribbs), Carolina Panthers, Chicago Bears (Bill Smith), Cleveland Browns (Dan Murphy), Dallas Cowboys, Green Bay Packers, Houston Texans, Kansas City Chiefs, Oakland Raiders (Tony Gonzales), Pittsburgh Steelers, San Francisco 49ers (Terrell Lloyd), Tampa Bay Buccaneers (Jason Turner) and Washington Redskins.

All names, nicknames, logos and other indicia referring to San José State University are trademarked and protected by the university. Any unauthorized use is prohibited.

San José State University does not discriminate on the basis of race, color, religion, national origin, sex, sexual orientation, marital status, pregnancy, age, disability, disabled veteran's or Vietnam veteran's status. This policy applies to all San José State University student, faculty and staff programs and activities. Questions regarding this policy should be directed to the Director of the Office of Equal Employment/Affirmative Action, San José State University, (408) 924-1115.

WWW.SJSUSPARTANS.COM is the official website of San José State University athletics





Facebook www.facebook.com/sjsuspartans



Twitter www.twitter.com/sjsuathletics



Instagram www.instagram.com/sjsuspartans



YouTube www.youtube.com/sjsuathletics

www.sjsuspartans.com



Football Fast Facts

ConferenceMountain WestFootball Facility (Capacity)Spartan Stadium (30,456)PresidentMohammad QayoumiDirector of AthleticsGene BleymaierHead Football CoachRon Caragher (UCLA, 1990)Record, Years at School6-6, 1 seasonOverall Record, Years50-28, 7 seasonsOverall Record, Years50-28, 7 seasonsOutatin West Record, Finish.5-3, 3rd tied West DivisionIsaiah Irving, D2013 Season Record6-62013 Mountain West Record, Finish.5-3, 3rd tied West DivisionIsaiah Irving, DOffensive Line Coach/Run Game CoordinatorSeason	termen st Returning
Head Football Coach	er, OT, 6-
Record, Years at School	
Overall Record, Years50-28, 7 seasons2013 Season Record50-78, 7 seasons2013 Mountain West Record, Finish5-3, 3rd tied West Division50 TFL, 2.0Offensive Line Coach/Run Game Coordinator4.0 TFL, 2.0Mate Falo, Dfr, Sasistant Head Coach/Offensive Coordinator/4.0 TFL, 2.0Quarterbacks Coach50.5 TFL, 4.1Mate Falo, Dfr, SeasonSeason Bacon, DiSpecial Teams Coordinator2013 Mountain West Record, SeasonSpecial Teams CoordinatorSeason CoordinatorJimmie Dougherty (Missouri, 2001), 2nd season10.5 TFL, 4.1Defensive Line CoachSeasonJames Jones (Texas Southern, 1998), 2nd season10.5 TFL, 4.1Wide Receivers Coach/Recruiting CoordinatorSimon ConnettJames Jones (Texas Southern, 1998), 2nd season5 tackles fDefensive Coordinator//Linebackers Coach2013 Starters LSustin Lopez,2013 Starters LOutside Linebackers Coach2013 Starters LStack Coach2013 Starters LStack Eas (Menlo College, 2013), 1st seasonChandler JonesGraduate Assistant/DefenseJon Meyer, OT,Matt Peleti (U. of San Diego, 2013), 2nd seasonKeith Smith, LL2013 nations2013 nationMatt Peleti (U. of San Diego, 2013), 2nd seasonSeateke, 55Director of Football OperationsSeason (Texas State, 2008), 3rd seasonMarrison WaidState, 2009), 2nd seasonGraduate Assistant/Offense - Tight Ends Coach2013 nationStackles, 5Stackles, 5Stackles, 5Stackles, 5 <td></td>	
2013 Season RecordIsaiah Irving, E2013 Mountain West Record, Finish5-3, 3rd tied West Division5.0 TFL, 2.0Offensive Line Coach/Run Game CoordinatorTravis Raciti, EQuarterbacks Coach4.0 TFL, 2.0Quarterbacks CoachSeason	n, RB, 5-8
2013 Season Record5.0 TFL, 2.02013 Mountain West Record, Finish5-3, 3rd tied West Division5.0 TFL, 2.02013 Mountain West Record, Finish5-3, 3rd tied West DivisionTravis Raciti, DOffensive Line Coach/Recruiting Coordinator4.0 TFL, 2.0	
2013 Mountain West Record, Finish5-3, 3rd tied West DivisionTony Popovich Travis Raciti, E 4.0 TFL, 2.0Offensive Line Coach/Run Game Coordinator Quarterbacks Coach Quarterbacks Coach4.0 TFL, 2.0Nate Falo, DT, Quarterbacks CoachSpecial Teams CoordinatorSpecial Teams Coordinator 	
Offensive Line Coach/Run Game Coordinator 	
Offensive Line Coach / Run Game Coordinator4.0 TFL, 2.0Assistant Head Coach / Offensive Coordinator / Quarterbacks CoachNate Falo, DT, Sean Bacon, DI Christian TagoSpecial Teams Coordinator	
Keith Carter (UCLA, 2005), 1st seasonNate Falo, DT, Sean Bacon, DI Christian TagoAssistant Head Coach/Offensive Coordinator/ Quarterbacks CoachSean Bacon, DI Christian TagoSpecial Teams CoordinatorDefensive Line CoachJames Jones (Texas Southern, 1998), 2nd seasonTerry Malley (Santa Clara, 1976), 6th seasonWide Receivers Coach/Recruiting CoordinatorSimon Connett	
Assistant Head Coach / Offensive Coordinator / Quarterbacks CoachSean Bacon, DI Christian Tago, 10.5 TFL, 4.0Special Teams CoordinatorDasheon Friers	
Quarterbacks CoachChristian Tago, 10.5 TFL, 4.1Special Teams CoordinatorDefensive Coordinator	
Jimmie Dougherty (Missouri, 2001), 2nd season10.5 TFL, 4.4Special Teams CoordinatorDasheon FriersFred Guidici (San José State, 1989), 3rd seasonDefensive Line CoachDefensive Line CoachJames Jones (Texas Southern, 1998), 2nd seasonForrest HightoWide Receivers Coach/Recruiting Coordinator0.5 tackles f	
Image SectionJimmy Pruitt, GDefensive Line CoachJimmy Pruitt, GWide Receivers Coach / Recruiting CoordinatorSimon ConnettImage Jones (Texas Southern, 1998), 2nd seasonSimon ConnettWide Receivers Coach / Recruiting CoordinatorSimon ConnettImage Jones (Texas Southern, 1998), 2nd seasonSimon ConnettDefensive Coordinator / Linebackers CoachSimon ConnettImage Jones CoachGreg Robinson (Pacific, 1975), 1st seasonRunning Backs CoachAustin Lopez,Image Joe Staab (U. of San Diego, 2009), 1st seasonChandler JonesDefensive Backs CoachSimon ConnettImage Joe Staab (U. of San Diego, 2008), 2nd seasonChandler JonesDefensive Backs CoachSimon ConnettImage Joe Staab (U. of San Diego, 2008), 2nd seasonChandler JonesGraduate Assistant / DefenseJon Meyer, OT,Image Joe Stath (Defense)Jon Meyer, OT,Image Joe Stath (Offense)Sinon Simon CoachImage Joe Stath (Offense)Sinon Simon SimonImage Joe Stath (Offense)Sinon Simon	.0 QB sac
Defensive Line CoachForrest Highto	
James Jones (Texas Southern, 1998), 2nd season0.5 tackles fWide Receivers Coach/Recruiting CoordinatorSimon Connett	
Wide Receivers Coach / Recruiting CoordinatorSimon Connett	
	,
Defensive Coordinator / Linebackers CoachAustin Lopez,Running Backs Coach2013 Starters LOutside Linebackers Coach2013 Starters LOutside Linebackers Coach2013 Starters LChandler JonesChandler JonesDefensive Backs CoachChandler JonesDefensive Backs CoachChandler JonesDefensive Backs CoachNicholas KaspaJon Meyer, OT,Jon Meyer, OT,Image: Mark Sistant / DefenseJon Meyer, OT,Image: Mark Sistant / OffenseTight Ends CoachImage: Mark Sistant / OffenseState, 2008), 3rd seasonDirector of Football OperationsHarrison WaidImage: Mark Sistant Sister Sis	
Greg Robinson (Pacific, 1975), 1st seasonAustin Lopez,Running Backs Coach	101 1055, .
Running Backs Coach 	K 6-0 1
Andrew Rolin (U. of San Diego, 2009), 1st season2013 Starters LOutside Linebackers CoachJoe Staab (U. of San Diego, 2008), 2nd seasonChandler JonesDefensive Backs CoachDonté Williams (Idaho State, 2006), 2nd seasonChandler JonesGraduate Assistant/DefenseMarc Baker (Menlo College, 2013), 1st seasonDavid Fales, QGraduate Assistant/DefenseNeil Parry (San José State, 2009), 3rd seasonDavid Fales, QGraduate Assistant/OffenseNeil Parry (San Diego, 2013), 2nd seasonKeith Smith, LlOraduate Assistant/OffenseMatt Peleti (U. of San Diego, 2013), 2nd seasonKeith Smith, LlDirector of Football OperationsKirk Jones (Metropolitan State, 2009), 2nd seasonHarrison Waid	, 10, 0 0, 1
Outside Linebackers CoachChandler JonesDefensive Backs CoachRyan Jones, OCDonté Williams (Idaho State, 2006), 2nd seasonNicholas KaspaGraduate Assistant/DefenseJon Meyer, OT,Marc Baker (Menlo College, 2013), 1st seasonDavid Fales, QGraduate Assistant/DefenseKyle Nunn, WiMarc Baker (Menlo College, 2013), 1st seasonState, 2009), 3rd seasonGraduate Assistant/OffenseKeith Smith, LlMatt Peleti (U. of San Diego, 2013), 2nd seasonState, 2008), 3rd seasonGraduate Assistant/Offense - Tight Ends CoachState, 2008), 3rd seasonDirector of Football OperationsState, 2009), 2nd seasonCoordinator of Player PersonnelHarrison Waid	Lost
Image: Second second condition of the product of t	
Image: Second state second s	es, WR, 5-
Graduate Assistant/DefenseJon Meyer, OT,	
Marc Baker (Menlo College, 2013), 1st seasonDavid Fales, QGraduate Assistant/DefenseKyle Nunn, WithNeil Parry (San José State, 2009), 3rd seasonKeith Smith, LiGraduate Assistant/Offense2013), 2nd seasonGraduate Assistant/Offense - Tight Ends CoachBené BenwikerEric Thomason (Texas State, 2008), 3rd season55 tackles, 5Director of Football OperationsMatrison WaidCoordinator of Player PersonnelHarrison Waid	
Graduate Assistant/DefenseKyle Nunn, WiNeil Parry (San José State, 2009), 3rd seasonKeith Smith, LiGraduate Assistant/OffenseMatt Peleti (U. of San Diego, 2013), 2nd seasonKeith Smith, LiGraduate Assistant/Offense - Tight Ends CoachBric Thomason (Texas State, 2008), 3rd seasonBené BenwikerDirector of Football OperationsKirk Jones (Metropolitan State, 2009), 2nd seasonHarrison Waid	
Neil Parry (San José State, 2009), 3rd seasonGraduate Assistant/OffenseMatt Peleti (U. of San Diego, 2013), 2nd seasonGraduate Assistant/Offense - Tight Ends CoachEric Thomason (Texas State, 2008), 3rd seasonDirector of Football OperationsKirk Jones (Metropolitan State, 2009), 2nd seasonCoordinator of Player Personnel	
Graduate Assistant/OffenseKeith Smith, Ll 2013 nationMatt Peleti (U. of San Diego, 2013), 2nd seasonSeasonGraduate Assistant/Offense - Tight Ends CoachBené BenwikerEric Thomason (Texas State, 2008), 3rd seasonStackles, 5Director of Football OperationsHarrison WaidCoordinator of Player PersonnelHarrison Waid	/K, 6-2, 20
Matt Peleti (U. of San Diego, 2013), 2nd season2013 nation.Graduate Assistant/Offense - Tight Ends CoachBené BenwikerEric Thomason (Texas State, 2008), 3rd season55 tackles, 5Director of Football OperationsMatrison (Metropolitan State, 2009), 2nd seasonHarrison WaidCoordinator of Player PersonnelKirk Jones (Metropolitan State, 2009), 2nd seasonKirk Jones (Metropolitan State, 2009), 2nd season	B 6-1 20
Graduate Assistant/Offense - Tight Ends CoachBené BenwikerEric Thomason (Texas State, 2008), 3rd season55 tackles, 5Director of Football OperationsKirk Jones (Metropolitan State, 2009), 2nd seasonHarrison WaidCoordinator of Player Personnel	
Eric Thomason (Texas State, 2008), 3rd season55 tackles, 5Director of Football OperationsKirk Jones (Metropolitan State, 2009), 2nd seasonHarrison WaidCoordinator of Player Personnel	
Director of Football Operations Kirk Jones (Metropolitan State, 2009), 2nd season Coordinator of Player Personnel	
Kirk Jones (Metropolitan State, 2009), 2nd season Harrison Waid Coordinator of Player Personnel	,
Coordinator of Player Personnel	d, P, 6-1, 1
Paul Tromblay (IL of San Diago, 2010) and sancon U. Offensive Form	
Defensive Form	mation .

g......17 (5 offense, 11 defense, 1 kicker) Offense 2, 180, SO, 1V, 58 rec., 858 yds., 5 TDs -5, 281, JR, 2V, 13 career starts 5, 296, Grad., 1V, 10 career starts , 235, SO, 1V, 27 rec., 427 yds., 2 TDs 8, 188, SO, 1V, 164 att., 788 yds., 4 TDs Defense 248, SO, 1V, 40 tackles, cks -2, 285, JR, 2V, 15 tackles 290, Grad., 3V, 37 tackles, ks 6, JR, 1V, 10 tackles 244, SR, 3V, 32 tackles, 3.0 TFL, 3.0 QB sacks 2, 229, SO, 1V, 90 tackles, cks 5-10, 177, SR, 1V, 36 tackles, 1 INT, 10 PBU 192, JR, 2V, 52 tackles, 1 INT, 3 PBU 5-10, 182, Grad., 3V, 63 tackles, 1 INT, 3 passes defensed 11, 204, JR, 2V, 45 tackles, 1 INT, 3 passes defensed Kicker 189, JR, 2V, 105 pts., 39-42 PATs, 22-27 FGs Offense 5-9, 173, SR, 79 rec., 1,356 yds., 15 TDs 92, SR, 23 career starts 6-4, 284, SR, 46 career starts '5, Grad, 25 starts 220, SR, 64.1%, 4,189 yds., 33 TDs 209, SR, 36 rec., 505 yds., 5 TDs Defense 229, SR, 1st team All-Mountain West, er for total tackles, 159 tackles 6-0, 192, SR, 1st team All-Mountain West, 11 PBUs Punter 183, 43.4 yds./punt

Offensive Formation	
Defensive Formation	

San José State University future opponents (tentative and subject to change) 2015 2016

Non-conference opponents at Auburn at Oregon State BYU New Hampshire

Mountain West games

Boise State Fresno State New Mexico San Diego State at Air Force at Hawai'i at Nevada at UNLV 2016 <u>Non-conference opponents</u> at Iowa State at Tulsa Utah TBA

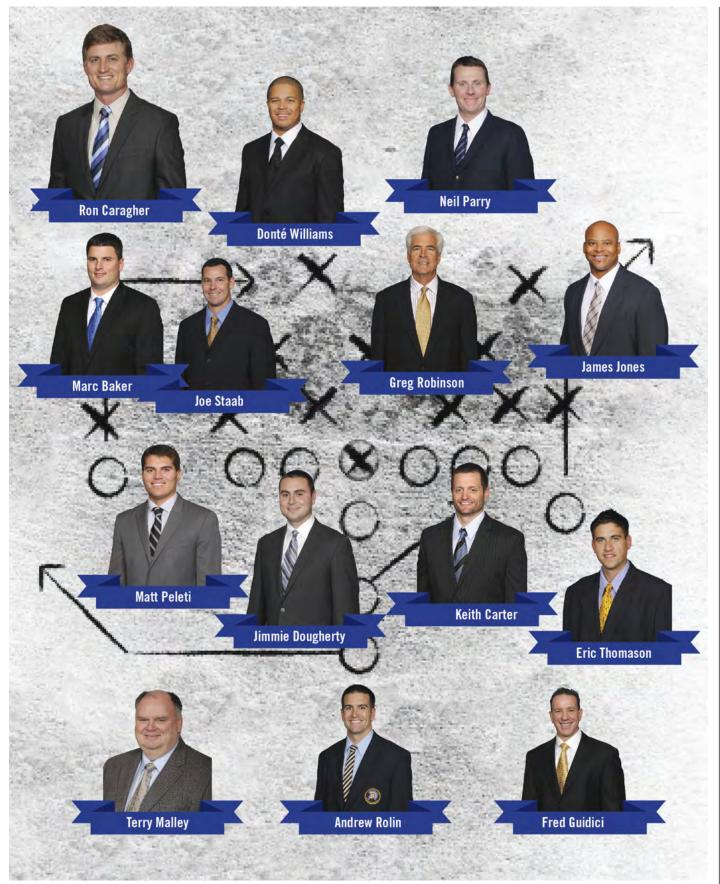
Mountain West games

Air Force Hawai'i Nevada UNLV at Boise State at Fresno State at New Mexico at San Diego State

2014 SAN JOSÉ STATE UNIVERSITY FOOTBALL







www.sjsuspartans.com



RON Caragher

Head Coach





n Caragher accepted the head football coaching position at San José State University in December 2012.

Caragher filled highlight reels in his first season leading the Spartans. For the first time in 21 years covering five predecessors, a first-year San Jose State football head coach produced a .500 or better winning percentage and a winning record in conference play. The Spartans finished 5-3 in

their first season of Mountain West Conference action. In the university's previous two moves into new conferences in 1969/70 and 1996, San Jose State finished no better .500 in the league standings.

San Jose State concluded its season with its first victory over a top-20 team in 13 years when the Spartans outscored #16/#13-Fresno State, 62-52, ending a string of 21 consecutive losses to nationally-ranked opponents.

San José State possessed one of the most balanced and potent offenses nationally en route to a 6-6 overall record that included eight post-season bowl teams. The Spartans set singleseason school records for total offense, most passing yards, most first downs and most field goals, ranked in the top-20 nationally in passing offense and total offense per game and shared the top spot nationally for blocking kicks.



Head coach Ron Caragher celebrates a San Jose State win with his son, Scott, and wife, Wendy.



President Mohammad Qayoumi (left) and Athletics Director Gene Bleymaier welcomed Ron Caragher to San José State University.

San Jose State's academic achievements were noteworthy, too. A program best 16 players earned academic all-conference honors - two more than the previous best of 14 in 2007. Two Spartan seniors were named to the National Football Foundation's Hampshire Honor Society. In the previous six years combined, there was only one San Jose State player honored. And, the program remains third among the seven Football Bowl Subdivision (FBS) in California for its Academic Progress Rate score with an all-time high 967 (out of 1,000) score.

Caragher came to San José State after six seasons at the University of San Diego (USD). The Toreros compiled a 44-22 win-loss record and were the 2007, 2011 and 2012 Pioneer Football League co-champions. Overall in seven seasons, Caragher's head coaching record is 50-28.

Twice, in 2007 and 2011, he was a nominee for the Eddie Robinson Coach of the Year Award established by The Sports Network to recognize the top head coach in the Football Championship Subdivision (FCS). After his third 9-2 win-loss season record at USD, he was named the 2011 Pioneer Football League Coach of the Year.

Talk About Ron Caragher

"Wonderful, wonderful, wonderful guy and coach. I would stop back down there when I was in San Diego. Talked on the phone many times and just through players who were still there at USD... But that's great. Great hire by San José State."– Jim Harbaugh, San Francisco 49ers head coach.

"...He's a coach that has character and integrity and knows the right things to do." – Terry Donahue, former UCLA head coach.

"...He is a man of integrity and a leader who clearly understands what it takes for our program to take the next positive steps on the field, in the classroom and in the community." – Gene Bleymaier, San José State athletics director.

2014 SAN JOSÉ STATE UNIVERSITY FOOTBALL





The Spartans realize that victory is in hand and begin their celebration of the 62-52 win over #16/#13-Fresno State on November 29, 2013.

"Having grown up in the San José area, I understand the rich tradition of Spartan Football - it's lineage of great coaches, terrific teams, and outstanding players," Caragher said when he was introduced as the Spartans' head coach.

San José State is Caragher's fourth university in a coaching career that includes six bowl appearances between 1994 and 2006. The 1990 UCLA graduate got his first taste of college coaching as a graduate assistant at his alma mater in 1994. He was promoted to a full-time assistant's position in 1996. In seven seasons with the Bruins, he coached wide receivers, punters and kickers.

Before accepting the University of San Diego head coaching position, Caragher worked four years as the running backs coach and recruiting coordinator at the University of Kentucky. In 2006, the Wildcats posted an 8-5 record, was invited to a bowl game for the first time in seven years and concluded the season with a Music City Bowl victory - Kentucky's first bowl win since 1984.

Born on January 24, 1967, in nearby Redwood City, Calif., the 47-year old Caragher grew up in San José and nearby Morgan Hill, and graduated from San José's Bellarmine Prep.

A college quarterback, Caragher played on the 1985 through 1989 UCLA teams that won four consecutive bowl games including the 1986 Rose Bowl.

He and his wife, Wendy, have three sons -Josh, Ryan and Scott. Wendy is the San José State women's tennis volunteer assistant coach.


	Ron Caragher year-by-year in coaching				
Year	Team	Assignment	Record	Championship	
2013	San José State	Head Coach	6-6		
2012	U. of San Diego	Head Coach	8-3	Pioneer Football League co-champion	
2011	U. of San Diego	Head Coach	9-2	Pioneer Football League	
2011	0. of Salt Diego	Tiead Coach)-2	co-champion	
2010	U. of San Diego	Head Coach	5-6	-	
2009	U. of San Diego	Head Coach	4-7		
2008	U. of San Diego	Head Coach	9-2		
2007	U. of San Diego	Head Coach	9-2	Pioneer Football League	
				co-champion	
	U. of San Diego		44-22		
	Overall (7 Seaso	ns)	50-28		
2006	Vantualin	Assistant Coach	8-5		
2008	Kentucky Kentucky	Assistant Coach	8-5 3-8		
2005	Kentucky	Assistant Coach	3-8 2-9		
2004		Assistant Coach	2-9 4-8		
2003	Kentucky	Assistant Coach	4-0		
2002	UCLA	Assistant Coach	8-5		
2001	UCLA	Assistant Coach	7-4		
2000	UCLA	Assistant Coach	6-6		
1999	UCLA	Assistant Coach	5-6		
1998	UCLA	Assistant Coach	10-2	Pac-10 champion	
1997	UCLA	Assistant Coach	10-2	Pac-10 co-champion	
1996	UCLA	Assistant Coach	5-6		
1005		C I i i i i			
1995	UCLA	Graduate Assistant			
1994	UCLA	Graduate Assistant	5-6		

Bowl Game Participation

2006 Music City Bowl (coach) 2002 Las Vegas Bowl (coach) 2000 Sun Bowl (coach) 1999 Rose Bowl (coach) 1998 Cotton Bowl (coach) 1995 Aloha Bowl (graduate assistant) 1989 Cotton Bowl (player) 1987 Aloha Bowl (player) 1986 Freedom Bowl (player) 1986 Rose Bowl (player)



Head Coach Ron Caragher and quarterback David Fales collaborated on one of the best offenses in school history in 2013.



San Francisco 49ers' head coach Jim Harbaugh joined Coach Caragher for a 2013 Spartans' spring practice.



KEITH Carter



Offensive Line Coach Running Game Coordinator

eith Carter joined the San Jose State University football coaching staff in February 2014 as the offensive line coach/running game coordinator.

Carter comes to the Spartans after two seasons as the Offensive Quality Control Coach for the Seattle Seahawks. The Seahawks qualified for the National Football Conference playoffs each season he was there. Seattle advanced to the Division Round in 2012 and won Super Bowl XLVIII in February 2014.

The new San Jose State assistant coach teams again with Head Coach Ron Caragher at the University of San Diego (USD). The two worked together during the 2009 through 2011 seasons. He was the tight ends coach in 2009 and the offensive line coach in 2010 and 2011 with the Toreros. USD won a share of the Pioneer League championship in 2011.

The 2005 UCLA graduate began his coaching career at his alma mater as an undergraduate assistant. The Bruins finished the season winning the Sun Bowl and were ranked 13th in the final Associated Press poll.



Carter next coached the tight ends and managed the football team's academic responsibilities at Wagner College in 2006. Linebacker Bryan Brand was named a 2006 ESPN The Magazine Academic All-District I award winner. Brand is the most recent and one of only two Wagner players to earn the University Division recognition in the 21st century.

Carter returned to the West Coast in 2007 when he named the offensive line coach at the University of Redlands. In his two seasons there, the Bulldogs produced a combined 15-4 winloss record. Redlands won the 2007 Southern California Intercollegiate Athletic Conference title.

Keith Carter facts

Born: July 2, 1982 in Dowlington, Pa. 2014 San José State University offensive line coach/ running game coordinator

2012-13 Seattle Seahawks quality control coach - offense 2011 University of San Diego offensive line coach/ running game coordinator

2010 University of San Diego offensive line coach 2009 University of San Diego tight ends coach 2007-08 University of Redlands offensive line coach 2006 Wagner College tight ends coach 2005 UCLA undergraduate assistant coach



An honor roll student at UCLA, he majored in sociology. Carter went on to earn a master's degree in secondary education from Wagner in 2007.

As a college player, Carter was a tight end, H-back and fullback on the 2001 through 2004 Bruins teams. During his college career, the Bruins played in three bowl games and won the 2002 Las Vegas Bowl over the University of New Mexico.

As a freshman, he was the recipient of the Scout Team Player of the Year Award at the team's annual post-season awards ceremony. Following his senior season, he received the Bruins' Jerry Long "Heart" Award for perseverance and the athletics department C.H.A.M.P.S. Most Inspirational Player award.

The Dowlington, Pa., native is a grandson of Pro Football Hall of Fame member Gino Marchetti, a legendary defensive end for the Baltimore Colts in the 1950's and 1960's.

He and his wife, Kristin and reside in Campbell.

Post-Season Participation

- 2013 Super Bowl XLVIII champion (coach)
- 2012 NFC Playoffs (coach)
- 2005 Sun Bowl (undergraduate assistant coach)
- 2004 Pioneer Pure Vision Las Vegas Bowl (player)
- 2003 Silicon Valley Football Classic (player)
- 2002 SEGA Sports Las Vegas Bowl (player)



JIMMIE Dougherty



Assistant Head Coach Offensive Coordinator Quarterbacks Coach

immie Dougherty joined the San José State University football coaching staff in January 2013 as the Spartans' offensive coordinator and quarterbacks coach. He adds the title of assistant head coach for the 2014 season.

Dougherty was the mastermind behind one of the top offenses in the Football Bowl Subdivision (FBS) in 2013. Nationally, the Spartans were sixth in passing offense (355.9 yards/game), 15th in total offense (493.2 yards/game) and averaged 32.4 points per game while tackling a schedule that included eight bowl teams.

San José State's offense set 10 single-season team school records and its players had a hand in tying or establishing more than 35 new individual single-game, season and career University football standards. In his creative and tactical multidimension offense, nine players caught 10 or more passes for the season, four led the team in rushing in at least one game and 11 offensive players scored a touchdown.

Dougherty worked directly with David Fales, one of college's football's top quarterbacks, to produce a passing game that gained more than 4,000 yards for the second season in a row. Dougherty's overall accomplishments were noticed nationally as a 2013 nominee for the Broyles Award honoring the top assistant coach in the NCAA Division I FBS football.

He came to San José State after spending the 2009 through 2012 seasons coaching wide receivers at the University of Washington. In his last three seasons with the Huskies, Washington participated in the 2010 Holiday, 2011 Alamo and 2012 Maaco Las Vegas Bowls. For 2012, Dougherty added the title of passing game coordinator. Quarterback Keith Price threw 54 of his UW career-record 75 touchdown passes while Dougherty was on the Huskies staff. Wide receiver Jermaine Kearse completed his second season with the Seattle Seahawks in 2013 after finishing his UW career second in receptions (180), receiving yards (2,871) and touchdown catches (29).

The Spartans' offensive coordinator is reunited with San José State head coach Ron Caragher. The two worked together in 2007 and 2008 at the University of San Diego. In all, Dougherty coached five seasons with the Toreros - the first three with current San Francisco 49ers head coach Jim Harbaugh. Dougherty's players included San Francisco 49ers quarterback Josh Johnson, who completed his sixth National Football League season in 2013.

A quarterback at the University of Missouri during the 1997 through 2001 seasons, Dougherty began his coaching career at Illinois Wesleyan College in 2002 and was there two seasons coaching defensive backs.

The 2001 Missouri graduate majored in interdisciplinary studies. Dougherty earned his master's degree in sports management from Illinois State University in 2004.

He and his wife, Harper, two daughters, Collins and Ellie.

Jimmie Dougherty facts

Born: September 9, 1978 in Peoria, Ill. 2014 San José State University assistant head coach offensive coordinator/quarterbacks coach

- 2013 San José State University offensive coordinator/ quarterbacks coach
- 2012 University of Washington wide receivers coach/ passing game coordinator
- 2009-11 University of Washington wide receivers coach
- 2008 University of San Diego offensive coordinator/ quarterbacks coach
- 2007 University of San Diego passing game coordinator/ quarterbacks coach
- 2006 University of San Diego quarterbacks coach
- 2005 University of San Diego tight ends coach
- 2004 University of San Diego wide receivers coach
- 2002-03 Illinois Wesleyan University secondary coach

Bowl Game Participation

- 2012 Maaco Bowl Las Vegas (coach)
- 2011 Alamo Bowl (coach)
- 2010 Holiday Bowl (coach)
- 1998 Insight.com Bowl (player)
- 1997 Plymouth Holiday Bowl (player)



They Played for Coach Dougherty

David Fales, QB - 2014 Chicago Bears, 6th round draft pick Devin Aguilar, WR - 2012 Tennessee Titans free agent Jermaine Kearse, WR - Seattle Seahawks, 2 NFL seasons Josh Johnson, QB - San Francisco 49ers, 6 NFL seasons Mike Gasperson, WR - Played one NFL season



FRED GUIDIC



Special Teams Coordinator

red Guidici is in his third season as a member of the San José State University football coaching staff. In 2014, he will coordinate all of the Spartans' special teams units. In his first two seasons, the Spartans were special on special teams in a multitude of ways. At the end of the 2013 season, San José State shared the national lead with North Texas and Air Force blocking seven opponent's kick scoring tries. Three of them came in the San Diego State game alone. For the first time in school history, the Spartans recorded back-to-back seasons of at least 100 kick-scoring points with 105 in 2013 following up on the school-record 108 in 2012. Punter Harrison Waid finished his four-year career as the University's career leader in yards per punt. And, San José State executed its first onside kick attempt in two years and the results produced an eventual touchdown in the school's 62-52 victory over #16-Fresno State. The win was the Spartans' first over a top-20 ranked opponent since the 2000 season.

Guidici joined the San José State University staff in March 2012 as the special teams coordinator and running backs coach. The Spartans produced effective special teams in many respects setting a single-season school record for kick-scoring points, producing the program's highest percentage of field goals made in a season, scoring points on punt defense and tying the San José State season record for kickoffs returned for a touchdown. He also coached the Spartans' first 1,000-yard rusher in six seasons, De'Leon Eskridge, and mentored two of his senior running backs to National Football League free agent opportunities.

A long-time Bay Area resident, Guidici returned to his alma mater after a 16-year career at Menlo College in nearby Atherton, Calif., with three seasons as the Oaks' head coach. The 2011 Menlo squad was the school's first in eight years to post a .500 or better win-loss record.

The 1989 San José State graduate has more than 20 years of professional and college coaching experience. He coached at Santa Clara University for three seasons (1990-92), Stanford University for two seasons (1993-94) and at Menlo College (1996-2011). Guidici worked with current San José State wide receivers coach Terry Malley at Santa Clara and the late Bill Walsh as a defensive assistant coach.

They played for Coach Guidici

Chandler Jones, WR – 2014 Cleveland Browns free agent Ina Liaina, RB - 2014 Green Bay Packers free agent De'Leon Eskridge, RB - 2013 Jacksonville Jaguars free agent Sam Hernandez, L - San José Sabercats (ARENA) Arena Football League Hall of Fame member Nate Jackson, WR - Played six NFL seasons Al Noga, L - San José Sabercats (ARENA) Played 10 professional seasons Guidici spent the 1995 season with the Oakland Raiders as the defensive quality control coach. He moved on to the San José SaberCats of the Arena Football League in 1996 and coached the team's offensive and defensive lines and assisted with special teams coaching in his three seasons.

Fred Guidici facts

Born on November 8, 1964 in Omaha, Neb. 2013-14 San José State University special teams coordinator 2012 San José State University special teams coordinator/

- running backs coach 2009-11 Menlo College head coach
- 1999-2008 Menlo College assistant coach,

recruiting coordinator, director of football operations 1996-98 San José SaberCats (ARENA) line coach,

assistant special teams coach 1995 Oakland Raiders defensive quality control 1993-94 Stanford University defensive assistant 1990-92 Santa Clara University assistant coach 1984-89 Blackford High (San José) assistant coach



Post-Season Participation 2012 Military Bowl 1997 Arena Football League playoffs



2014 SAN JOSÉ STATE UNIVERSITY FOOTBALL



JAMES Jones



Defensive Line Coach

ames Jones brings three decades of coaching experience to San José State as the Spartans defensive line coach.

Jones joined the staff in January 2013, after serving as the defensive line coach and special teams coordinator at the University of Northern Colorado in 2011 and 2012.

Jones also coached at Dartmouth (2005, 2008-10), Kentucky State (2007), Kansas State (2006), Prairie View A&M (2004), Texas Southern (1996 as a student assistant, 2003), Wagner (2000-02), Cornell (1999), Morehouse (1998) and Bowling Green (1997 as a graduate assistant).



Besides coaching defensive linemen, Jones was a defensive coordinator at Prairie View A&M and Wagner and a special teams coordinator at Northern Colorado, Kentucky State and Cornell.

Jones completed National Football League coaching internships with the Tampa Bay Buccaneers in 2005 and the Seattle Seahawks in 2010.

The 1998 graduate of Texas Southern University majored in biology and has a master's degree in education from Wagner College. As a player, he was a starting defensive tackle for Texas Southern during the 1992 through 1995 seasons. He has published articles "Defensive Line Winning Edge" in the *American Football Coaches Association Technical Manual 2009* and "A Defensive Code of Divine Guidance/Football's New Testament For Pass Rush" and the *American Football Monthly*.

He and his wife, Shondrela, have two sons, James IV and Weslyn, and a daughter, Jzunie.

James Jones facts

Born: May 11, 1973 in Cleveland, Ohio 2013-14 San José State University defensive line coach 2011-12 University of Northern Colorado defensive line coach/special teams coordinator 2009-10 Dartmouth College defensive line coach 2010 Seattle Seahawks Minority Internship program 2008 Dartmouth College tight ends coach 2007 Kentucky State University defensive line coach 2006 Kansas State University tight ends coach/ assistant special teams coach 2005 Dartmouth College defensive line coach 2005 Tampa Bay Buccaneers Minority Internship program 2004 Prairie View A&M University defensive coordinator/defensive line coach 2003 Texas Southern University defensive line coach 2002 Wagner College defensive line coach 2001 Wagner College defensive coordinator 2000 Wagner College special teams coordinator/ defensive line coach 1999 Cornell University special teams coordinator/ outside linebackers coach 1998 Morehouse College defensive line coach 1997 Bowling Green University graduate assistant 1996 Texas Southern University student assistant



They played for Coach Jones

Jeron Mastrud, TE - 2014 Chicago Bears, 4 NFL seasons Yamon Figurs, Return Specialist - Played 6 pro seasons Anthony Gargiulo, DE - Played 1 CFL season Charles Bay, DT - 2011 USA Football team member



TERRY Malley

Wide Receivers Coach Recruiting Coordinator



Terry Malley is in his sixth season on the San José State University coaching staff. In 2014, he returns to coaching the wide receivers and continues as the team's recruiting coordinator. He previously coached the quarterbacks, running backs and tight ends in his first five seasons.

Malley specializes in nur-

turing young players into meaningful contributors. To date, his Spartans earned four all-conference honors, two freshman honorable mention All-America honors and set 14 school single-season and career records. Chandler Jones and Noel Grigsby, two of his wide receivers in 2011 and 2012, signed NFL free agent contracts in May 2014. Billy Freeman, the returning starter at tight end, was an honorable mention All-Mountain West choice as a freshman a year ago.

Malley came to the Spartans after spending 14 seasons with the San José SaberCats where he was regarded as one of the keenest offensive minds in Arena Football League history. In his nine seasons as the team's offensive coordinator, San José won three Arena Football League championships, led the league in scoring four times and was second four other seasons.

With 35 years of coaching experience, Malley's coaching roots are in the Bay Area. Two-year stints at San José's Leland High (1976-77) and Moreau High in Hayward (1978-79) preceded five seasons (1980-84) as an assistant coach for legendary coach Pat Malley, his dad, at Santa Clara University, his alma mater. Terry was named head coach in 1985 and led the Broncos to a 47-39-1 win-loss record over eight seasons. Six of his eight teams were nationally-ranked among NCAA Division II schools.

Malley coached 27 all-conference players including longtime National Football League pros Brent Jones, a standout tight end for the San Francisco 49ers, and two-time Pro Bowl punter Bryan Barker. He was the Western Football Conference Coach of the Year in 1985, his first season, directing Santa Clara to an 8-2-1 record and a conference championship.

His first experience in professional football came in 1994 when he was named the Director of Football Operations for the SaberCats, an Arena Football League expansion franchise. Malley added the duties of General Manager in 1995. In 1999, he returned to the field as the offensive coordinator and retained his general manager responsibilities through 2006.

As a player, Malley was a quarterback, team captain and four-year letterwinner for Santa Clara during the 1972 through 1975 seasons. The 1976 Santa Clara University graduate majored in business management. He and his wife, Leslie, have three children – Christina and sons, Patrick and Ryan.

Terry Malley facts

Born: August 6, 1954, in Killeen, Texas

- 2014 San José State University wide receivers coach/ recruiting coordinator
- 2013 San José State University tight ends coach/ recruiting coordinator
- 2011-12 San José State University wide receivers coach/ recruiting coordinator
- 2010 San José State University running backs coach/ recruiting coordinator
- 2009 San José State University assistant head coach for offense/quarterbacks coach
- 1999-2008 San José Sabercats offensive coordinator/ assistant head coach

1995-2006 San José Sabercats general manager 1985-92 Santa Clara University head coach

1980-84 Santa Clara University assistant coach

1985 Western Football Conference Coach of the Year

They played for Coach Malley

Chandler Jones, WR – Cleveland Browns 2014 free agent Noel Grigsby, WR – Oakland Raiders 2014 free agent Bryan Barker, P – Played 16 NFL seasons Rashied Davis, WR (San José State) – Played 10 pro seasons Mark Grieb, QB – Played 13 ARENA seasons Brent Jones, TE – Played 11 NFL seasons Scott Rislov, QB (San José State) – Played four pro seasons Omarr Smith, CB (San José State) – Played nine pro seasons Barry Wagner, WR – Played 16 pro seasons Rodney Wright, WR – Played seven total pro seasons

Post-Season Participation

2012 Military Bowl (coach) 2008 ArenaBowl XXII (coach) 2007 ArenaBowl XXI (coach) 2004 ArenaBowl XVIII (coach) 2002 ArenaBowl XVI (coach) 1980 NCAA Division II championship tournament (coach)



Terry and Leslie Malley

Greg Robinson facts

Born: October 9, 1951 in Los Angeles, Calif.

2004 U. of Texas co-defensive coordinator 2001-03 Kansas City Chiefs defensive coordinator

1989 UCLA offensive coordinator

1982-88 UCLA defensive line coach

1995-2000 Denver Broncos defensive coordinator 1994 New York Jets defensive coordinator 1990-93 New York Jets defensive line coach

2013 U. of Texas defensive coordinator 2009-10 U. of Michigan defensive coordinator 2005-08 Syracuse University head coach

GREG Robinson

Defensive Coordinator Linebackers Coach



two-time Super Bowl winner, Greg Robinson was appointed San Jose State University's defensive coordinator and linebackers coach in February 2014.

Robinson brings five decades of National Football League (NFL) and NCAA Division I coaching experience to the Spartans. He was the Denver Broncos defensive coordinator (1995-2000) when the Broncos won Super Bowls XXXII and XXXIII in 1998 and 1999, respectively. He also was the defensive coordinator for

the New York Jets (1994) and the Kansas City Chiefs (2001-03).

The new San Jose State defensive coordinator coordinated defenses for the University of Texas (2004 & 2013) and the University of Michigan (2009 & 2010). The 2004 Texas team won the 2005 Rose Bowl and 2010 Michigan team played in the 2011 Gator Bowl.

Born on October 9, 1951, the Los Angeles native began his coaching career in 1975 at the University of the Pacific. In his early coaching years, he also worked at Cal State Fullerton (1977-79), North Carolina State (1980-81) and UCLA (1982-89). At UCLA, he was the defensive line coach (1982-88) and offensive coordinator (1989) when Caragher was a Bruins quarterback during the 1985 through 1989 seasons.

Overall, Robinson is a coach of 16 teams to play in a bowl game or advance to the NFL playoffs. During the 2005 through the 2008 seasons, he was the head coach at Syracuse University.

Robinson is a 1975 graduate of the University of the Pacific. He played linebacker and tight end for the 1972 through 1974 Tigers teams and was the recipient of the team's Most Inspirational Player Award as a senior.

He and his wife, Laura, are the parents of three adult children – Dominic, Lindsay and Leslie.





1980-81 North Carolina State linebackers coach 1977-79 Cal State Fullerton assistant coach 1975-76 University of the Pacific assistant coach

Post-Season Coaching Participation

2013 Alamo Bowl 1986 Freedom Bowl champion 2010 Gator Bowl 1985 Rose Bowl champion 1984 Fiesta Bowl champion 2004 Rose Bowl champion 2003 AFC Playoffs 1983 Rose Bowl champion 2000 AFC Playoffs 1982 Rose Bowl champion 1998 Super Bowl XXXIII champion 1997 Super Bowl XXXII champion 1996 AFC Playoffs 1991 AFC Playoffs 1988 Cotton Bowl champion 1987 Aloha Bowl champion

They played for Coach Robinson

Derrick Johnson, LB – Kansas City Chiefs, 9 NFL seasons
Steve Atwater, S - Played 11 NFL seasons, NFL 1990's All-Decade Team, 8 Pro Bowls
Tyrone Braxton, S - Played 13 NFL seasons, 1 Pro Bowl
Darrien Gordon, CB - Played 10 NFL seasons, 2 Pro Bowls
Jeff Lageman, DE - Played 10 NFL seasons, 1 Pro Bowl
Mike Lodish, DT - Played 11 NFL seasons, 1st NFL player to play in six Super Bowls
Bill Romanowski, LB - Played 16 NFL seasons, 4 Super Bowl championships
Neil Smith, DE - Played 13 NFL seasons, 6 Pro Bowls
Keith Traylor, DT - Played 16 NFL seasons, 3 Super Bowl championships



ANDREV Rolin



Running Backs Coach

ndrew Rolin joined the San Jose State University football coaching staff in July 2013 as the running backs coach. A graduate assistant for the 2013 season, he was promoted to an assistant coaching position in March 2014.

In his first season with San Jose State, the Spartans set single season school records for total offense yardage (5,919) and average yards per game (493.2). San Jose State was 15th nationally in total offense with its most diversified and effective ground game since 2006. By season's end, five players started at least one game as a running back. Few would forecast at the start of the season that the Spartans would rely heavily on any freshmen running backs, but it was four freshmen that handled the bulk of the load. In 2013, four different Spartans led the team in single-game rushing.

Redshirt freshman Jarrod Lawson, the team's leading rusher despite only rushing 10 times in the first four games, was named a CollegeFootballNews.com honorable mention Freshman All-American. Lawson's 788 rushing yards were a San Jose State freshman single season record and eighth best among all 2013 Football Bowl Subdivision (FBS) freshmen.

Lawson and two more freshmen Thomas Tucker, a converted defensive back, and Tim Crawley, capable of playing either running back or wide receiver, became the first trio of San Jose State running backs with 20 or more receptions each in a season since 1979.

Rolin came to the Spartans after spending 2012 as a graduate assistant at the University of Washington. He worked with the offensive coaching staff and in season primarily with a tight ends group that featured John Mackey Award finalist Austin Seferian-Jenkins. Rolin also helped guide a running backs crew that included Bishop Sankey, fourth nationally in rushing in 2013 with 1,870 yards and 20 TDs.



Andrew Rolin facts

Born: XXXX in Bakersfield, Calif. 2014 San José State University running backs coach 2013 San José State University graduate assistant/ running backs coach

2012 University of Washington graduate assistant 2009-11 University of San Diego running backs coach



The 2009 University of San Diego graduate majored in business administration. He began his coaching career that same year at his alma mater. Rolin coached the team's running backs for three seasons. In that time, three Torero running backs received All-Pioneer League post-season honors.

As a player, the Bakersfield, Calif., native was a quarterback on the 2005 through 2008 USD teams that won three conference championships and had a 40-6 win-loss record.

Rolin spent a portion of the 2014 summer as a guest coach in the New Era All-Star Game in Japan.

He and his wife, Jessica, a two-time All-West Coast Conference volleyball setter, reside in Campbell, Calif.



They played for Coach Rolin Austin Seferian-Jenkins, TE – Tampa Bay Buccaneers 2014 2nd round draft choice Erskine Sankey, RB - Tennessee Titans 2014 2nd round draft choice

2014 SAN JOSÉ STATE UNIVERSITY FOOTBALL

Coaching Staff



JOE Staab



Outside Linebackers Coach

oe Staab joined the San José State University football coaching staff in January 2013 as the safeties coach. In 2014, he will be coaching the outside linebackers.

Staab came to the Spartans after four seasons with Ron Caragher at the University of San Diego. He coached the safeties and was the recruiting coordinator his last three seasons (2010-12). In his first season, he assisted coaching the defensive backs and special teams. At USD, his players received five Pioneer Football League all-conference and two all-academic awards.



Besides his on-the-field responsibilities, Staab also serves as the program's academic liaison. Last season, 16 San Jose State players were named Academic All-Mountain West tying a school record for most football players honored in one season. Two Spartans were named to the National Football Foundation's Hampshire Honor Society and another was named a Mountain West Conference Scholar-Athlete. An unprecedented nine members of the 2014 San José State team are enrolled in graduate school.

The 2008 University of San Diego graduate majored in business administration and played his college career for the Toreros with Caragher (2006-08) and Harbaugh (2004-05) as his head coaches. He was named the Toreros' Special Teams Player of the Year as a senior in 2008.

A second-generation college football player, his dad, Joe Staab, was a letterwinning defensive lineman on the 1978 C.W. Post Long Island University team that was in the midst of 16 consecutive seasons of .500 or better win-loss records.

Joe Staab facts

Born: March 11, 1986 in El Cajon, Calif. 2014 San José State University outside linebackers coach 2013 San José State University safeties coach 2009-12 University of San Diego safeties coach/ recruiting coordinator



They played for Coach Staab Gabe Derricks, CB – Atlanta Falcons 2010 free agent Robbie Beathard, DB - 2013 Capital One Academic All-America Troy McClelland, DB - 2012 Capital One Academic

All-District 8





DONTÉ WILLIAMS

Defensive Backs Coach



onté Williams joined the San José State University football staff in January 2013 as the cornerbacks coach. In January 2014, he was promoted to defensive backs coach with responsibilities for the entire secondary.



In his first season with the Spartans in 2013, he coached Bené Benwikere to first-team All-Mountain West honors. Benwikere went on to play in the East-West Shrine Game and was selected by the Carolina Panthers in the NFL Draft's fifth round. Dasheon Frierson, a returning starter opposite Benwikere, set a single-game school record with five passes defended in the Hawai'i win.

His impact on the program extends into the daily recruitment of future San José State players. He was recognized by 247 Sports.com as the Mountain West Conference's "Recruiter of the Year" and was listed as the runner-up by Scout.com for the same honor.

Williams came to the Spartans after two seasons as a graduate assistant at the University of Washington working with cornerbacks and linebackers. He was at University of Nevada as an assistant linebacker coach in 2010.

Williams began his coaching career in 2007 as an assistant coach at Los Angeles Harbor College. He also worked one season each at El Camino College (2008) and Mt. San Antonio College (2009).

In 2012, Williams completed a summer coaching internship with the Seattle Seahawks. Prior to the start of the Spartans' 2014 camp, he was a guest coach in the New Era All-Star Game in Japan.

The 2006 Idaho State University graduate played college football at Syracuse in 2003 and Idaho State in 2004 and 2005. Professionally, Williams played two seasons in Arena Football League 2 (AF2) for the Rio Grande Valley Dorados (2007) and Arkansas Twisters (2008). He was a first-team all-league player and a defensive team captain in each of his two seasons.



Donté Williams facts

Born: September 1, 1982 in Los Angeles, Calif. 2014 San José State University defensive backs coach 2013 San José State University cornerbacks coach 2011-12 University of Washington graduate assistant 2010 University of Nevada assistant linebackers coach 2009 Mount San Antonio College secondary coach 2008 El Camino College secondary coach 2007 Los Angeles Harbor College secondary coach

Post-Season Participation

- 2012 Maaco Bowl Las Vegas (coach)
- 2011 Alamo Bowl (coach)
- 2010 Kraft Fight Hunger Bowl (coach)
- 2009 California Community College championship (coach)
- 2008 Arena Football League 2
- National Conference playoffs (player) 2007 Arena Football League 2
 - National Conference playoffs (player)



They played for Coach Williams

Bené Benwikere, CB – 2014 Carolina Panthers 5th round draft pick

Mike Harris, DB – Jacksonville Jaguars, 2 NFL seasons James-Michael Johnson, LB – Kansas City Chiefs, 2 NFL seasons

Brandon Marshall, LB – Denver Broncos, 2 NFL seasons Dontay Moch, DE – Cincinnati Bengals, 3 NFL seasons Desmond Trufant, CB – Atlanta Falcons, 1 NFL season

Coaching Staff





Graduate Assistant Defense

arc Baker is in his first season as a San José State University graduate assistant. In 2014, he will work with the defensive linemen.

Baker is in his second season with the Spartans after serving as a volunteer in 2013. He had responsibilities connected with football operations and the defensive unit's players and coaches.

His college football career began at the College of San Mateo in 2009. As a freshman, Baker was a member of the 2009 College of San Mateo team that advanced to the California Community College state championship for the only time in school history. As a sophomore, he was a second-team All-Coast Conference offensive lineman and a recipient of the team's 2010 Bulldog Award as the player who best represented the program in all areas.

Baker then played two seasons at Menlo College. He was named the team's Offensive Academic Player of the Year in 2011 playing for current San José State special teams coordinator Fred Guidici, who was Menlo's head coach. As a senior, Baker was named a team captain, was the team's "Most Inspirational Offensive Player of the Year" award winner and earned a NAIA Daktronics Scholar-Athlete Award.

A business management major with a concentration in sports management at Menlo College, he graduated in 2013 with cum laude honors. His professional experiences include working the 2013 SAP Open men's tennis tournament in San Jose as the Players' Lounge & Hotel Assistant.

Baker is pursuing a master's degree in kinesiology with a sports management concentration at San José State.

Did You Know?

Bill Walsh (San Francisco), Dick Vermeil (Philadelphia, St, Louis, Kansas City) and Al Saunders (San Diego) are San José State graduates who became National Football League (NFL) head coaches.

Dom Capers (Carolina, Houston), Herman Edwards (New York Jets, Kansas City), Dennis Erickson (Seattle, San Francisco) and John Mackovic (Kansas City) are former San José State assistant football coaches who went on to NFL head coaching jobs. Marty Feldman, another Spartan assistant coach, was the Oakland Raiders' head coach when the team belonged to the American Football League.

Mike Martz (St. Louis) was a one-time San José State graduate assistant who became a NFL head coach.

Former San José State head coaches Dudley DeGroot (Washington) and Darryl Rogers (Detroit) later took NFL head coaching positions.



eil Parry, one of the most inspirational football players of his generation, is in his third season as a San José State University as a graduate assistant working with the defense.

Parry has seven seasons of high school and college coaching experience. He began his career in 2007 as the defensive coordinator at Sobrato High School in Morgan Hill, Calif. After four seasons, he was a graduate assistant at UC Davis in 2011.

The Sonora, Calif., native enrolled at San José State in 1999 as a non-scholarship defensive back. His playing career was interrupted in 2000 when he suffered a compound fracture of his right leg in the October 14 game against UTEP. Nine days later, the leg was amputated 18 centimeters below the knee. More than 25 surgeries and nearly three years later, he returned as a special teams player on September 18, 2003 against Nevada.

Parry finished the 2003 season playing in eight games and was named a team captain for the second time in his career. He is only one of five San José State players to be named or elected a team captain more than once. Parry's final college football game was in the 2004 East-West Shrine All-Star Game.

As a student, he was greeted personally by United States Presidents Bill Clinton in 2000 and George W. Bush in 2003.

His comeback story earned him a 2004 ESPY nomination. Parry was the recipient of the 2003 Disney Spirit Award at the annual ESPN College Football Awards Show. Other awards include the Gene Autry Courage in Sports Award from the Tempe (Ariz.) Sports Authority, the first Most Inspirational Award from the New Orleans Bowl, an Arete Award for Courage in Sports, a Jim Valvano Don't Ever Give Up Award from the V Foundation and a Most Inspirational Athlete of the Year Award from the Philadelphia Sportswriters and Broadcasters Association.

He and his wife, Rougeyar, are the parents of three children, Leonidas, Klanoosh and Valentina.



(Left to right): Neil Parry, Jason White, Eli Manning, Larry Fitzgerald and Chris Perry at the 2003 College Football Awards Show.



Football Staff





Graduate Assistant Offense

> att Peleti is in his first season as a San Jose State University graduate assistant. In 2014, he will work with the offensive linemen.

Peleti is in his second season with the Spartans after finishing 2013 as the assistant video coordinator. He began the season as a staff volunteer working with the offensive unit's coaches and players.

As a player, the Laguna Hills, Calif., native was a center on the 2009 through 2012 Torero teams coached by Ron Caragher. In his senior year, Peleti was a 2012 first-team All-Pioneer League selection and was named the team's Offensive Most Valuable Player at the end of the season.

An honors student at the University of San Diego, he majored in finance and graduated with magna cum laude honors in 2013. He was named to the 2011 and 2012 Football Championship Subdivision (FCS) Athletics Directors Association Academic All-Star Teams presented by KP Sports and the National Football Foundation's Hampshire Honor Society. Peleti also was a four-time All-Pioneer League Honor Roll student-athlete and a three-time University fo San Diego Presidential Scholar-Athlete.



ric Thomason is in his fourth season with the San José
 State University athletics program. In 2014, he will be
 coaching the tight ends.

Thomason first came to San José State in 2011 and served as a student assistant in the football office. In 2012, he was a graduate assistant for athletics equipment services. Last season, he was a graduate assistant working primarily with the offensive line and the offensive coaching staff.

The 2008 graduate of Texas State University majored in mass communications – print journalism. While at Texas State, he was a sports reporter for with the River City Tribune in Marble Falls, Texas.



ary Uribe joined the San José State University athletics staff in February 2013 as the department's Athletic Performance Coach.

Uribe brings more than 10 years working with NCAA Division I student-athletes and athletics programs to the Spartans. His experiences include working in the Southeastern Conference (SEC), the Pac-12, the Western Athletic Conference (WAC) and the Big Sky.

The 1996 graduate of University of La Verne majored in health services management. He earned a master's degree in physical education from Azusa Pacific University in 2005.



Uribe began his professional career in 2002 as an assistant strength and conditioning coach at the University of Southern California. In his four years with the Trojans and in his role working with the football team, USC participated in one Rose Bowl and two Orange Bowls and were the 2003 and 2004 national champions.

He was named the Director of Speed, Strength and Conditioning at Sacramento State in 2006 and with a staff of four was responsible for 20 intercollegiate teams. The Hornets won eight conference championships in five different sports in his three years.

Uribe spent two years at New Mexico State University as the Football Speed, Strength and Conditioning Coach, a year at UCLA as an Assistant Athletic Performance Coach and one year at Auburn as an Assistant Football Strength and Conditioning Coach. While at Auburn, he also served as the football team's Director of Nutrition.

He is certified as a USA Weightlifting Sports Performance Coach Level 1 and is a member of the National Strength and Conditioning Association (NSCA).

Football Staff





rik Jones was named San José State University's director of football operations in January 2013.

Jones joined the Spartans after spending the 2009 through 2012 seasons as the director of football administration at the University of Colorado. With the Buffaloes, he was involved in all aspects connected with recruiting, was the team's academic and ticket office liaison, and organized and marketed summer football camps

The 2009 graduate of Metropolitan State College majored in human performance and sport.



aul Tremblay joined the San José State football staff in 2013 as the student support assistant and was promoted to coordinator of player personnel in 2014. Tremblay provides support in the areas of recruiting and football operations for current and future Spartans.

He came to San José State with new Spartans' head coach Ron Caragher after spending the 2012 season at the University of San Diego as one of the Toreros' administrative assistants. His duties included serving as the team's social media liaison, video coordinator and assisting the defensive coaching staff on a daily basis.

As a player, Tremblay was a defensive lineman for the University of San Diego during the 2006 through 2010 seasons. He was an honorable mention All-Pioneer League selection as a junior and team captain of the 2010 Toreros squad.

The La Jolla, Calif., native is a 2010 University of San Diego graduate who majored in business administration.



H isashi Imura was named the football athletic trainer for San José State University in July 2008. He is responsible for the injury prevention, assessment and rehabilitation of the entire team; manages physician, chiropractic and orthopedic care for the student-athletes and coordinates the team's billing and insurance claims. Imura also manages a student intern program for future athletic trainers in a real-world environment.

He has worked as an athletic trainer in the high school, community college, university and professional sports settings



since 2003. His affiliation with San José State football started in 2004 as a student athletic trainer. Before accepting his current position at San José State, he worked at the University of California in 2007 and was assigned the sports of football and women's gymnastics. He also worked for the Oakland Raiders during the 2004 and 2005 summers and was an intern athletic trainer during the 2006 National Football League season.

Imura has two bachelor's

degrees (UCLA, history, 2000, and San José State, kinesiology, 2005) and earned his master's degree in kinesiology from San José State in 2009. He is certified by the National Athletic Trainers Association (NATA) and the American Heart Association in CPR/AED. Imura's physical assessments follow the tenets of Functional Movement Screen, a program that seeks to improve athletic performance and resistance to injury.



Football Staff

NICK Mazur

Learning Specialist



N ick Mazur was appointed the learning specialist for the San José State football program in the spring of 2013. He originally joined the University's athletics program

in August 2011 as a department learning specialist. Mazur has more than 10 years of university, community college and high school experience mentoring, tutoring and enhancing the academic success of students and student-athletes. He came to San José State after serving as the Dean of Student Services at Alameda Beauty College in Alameda, Calif.

The 2004 University of California graduate double majored in political science and African American Studies and was the class valedictorian. In 2007, he earned a master's degree in African Diaspora Studies from his alma mater.

Mazur was a sprinter and hurdler for the 2001 through 2004 California men's track and field team. He earned Pac-10 Conference all-academic honors in each of his four years and was a two-time recipient of the Golden Bears' Brutus Hamilton Academic Award given to the top male track and field athlete.



harlie McMillan was appointed San José State University's equipment manager for football in August 2012. His responsibilities include managing the team's equipment budget, all equipment set-ups and apparel fittings for players and coaches practices and game-day activities, travel logistics, supervising a staff of employees and maintaining a detailed inventory of all items connected with the program.

McMillan came to San José State after one year as the Head Equipment Manager at Fordham University where he serviced a 20-sport, 500 student-athlete NCAA Division I program.

The graduate of Wagner College was a member of the 2005 through 2008 Seahawks football teams. He majored in sociology and earned his bachelor's degree in 2009. McMillan was awarded a master's degree in education from his alma mater in 2011.

He began his career in equipment services at Wagner in 2009. As the Head Football Equipment Manager, he serviced 130 student-athletes and a coaching staff for two seasons.

McMillan holds memberships in the American Equipment Managers Association and the American Football Coaches Association.



oug Osumi, who has 21 years of experience in college and professional video production, is in his tenth season as the football team's video coordinator.

Osumi came to the Spartans in 2005 after serving five seasons as the video director/producer for the University of California athletics department. Besides his work at Cal, Osumi has worked for the San Francisco 49ers as a video assistant during mini-camps and training camps.

The 1992 graduate of California State University, Chico, began his career in athletics as an assistant football coach at Chico (Calif.) High School in 1990. He moved on to a similar position at Marin Catholic High School in 1991.

His first foray into video production was in 1992 when he was appointed an assistant football coach at San Francisco State University. Three seasons later, he returned to Chico State in 1995 as an assistant coach and video coordinator.

Osumi earned his master's degree from Chico State in 1996 and went on to become video coordinator at the University of Hawai'i for the 1997 and 1998 school years.



Anh-Dao

Nguyen-Church

Administrative

Assistant



Taylor Johnson Athletic Performance



Mike Nicolini Athletic Performance



Greg Segrove Athletic Performance



Laura Alexander Athletic Training

MEET THE SPARTANS

SJSU



Team Rosters

	. Name	Pos.	Ht.	Wt.	Class	Hometown/Previous Schools	Numerical
67	Nico Aimonetti	OT	6-5	257	FR	Los Gatos, Calif./Los Gatos HS	Roster
20	*Esston Al-Uqdah	S	6-0	190	SR	Los Angeles, Calif./Los Angeles	1 Jabari Carr, WR
						Harbor College, Crenshaw HS	2 Tim Crawley, WR/RB
95	***Sean Bacon	DE	6-3	244	SR	Inglewood, Calif./Serra HS	3 Travis Raciti, DT
24	*Dominic Barnes	S	5-11	175	SO	San José, Calif./Pioneer HS	3 Thomas Tucker, RB
78	Oscar Barron	OT	6-4	289	SO	Buena Park, Calif./Buena Park HS	4 Christian Tago, LB
71	**Keith Bendixen	OG	6-4	291	SR	Santa Maria, Calif./St. Joséph HS	5 Dasheon Frierson, CB
43	Mikal Berry	DE	6-6	221	FR	San Bernardino, Calif./San Gorgonio HS	5 Tyler Winston, WR
56	Doug Blacksill	С	6-5	275	JR	Bakersfield, Calif./Liberty HS	6 Joe Gray, QB
91	*Adrian Blake	DE	6-3	255	SR	Miami, Fla./San José City College,	6 Cleveland Wallace, III,
						McArthur HS	CB
17	**Daniel Bradbury	WR	6-1	189	SR	Los Angeles, Calif./Beverly Hills HS	7 Tyler Ervin, RB/WR
36	***Vince Buhagiar	LB	6-4	252	Grad	Concord, Calif./Clayton Valley HS	7 David Williams, S
22	*Osirius Burke	RB	5-9	209	SO	Lancaster, Calif./Quartz Hill HS	8 Jimmy Pruitt, CB
1	***Jabari Carr	WR	6-0	187	Grad		8 Malik Watson, QB
1	Jaban Can	VVIX	0-0	107	Giau	Academy, Oak Grove HS	9 Sean Linton, CB
38	Michael Carrizosa	PK/P	5-10	235	FR	Salinas, Calif./Palma HS	9 Ian Fieber, QB
55		OG					10 Maurice McKnight, CB
	*David Catalano		6-4	294	JR	Tucson, Ariz./Canyon Del Oro HS	11 Jared Leaf, LB
21	Andre Chachere	CB	6-0	175	FR	Fresno, Calif./Clovis West HS	12 Austin Lopez, PK 12 Forrest Hightower, S
31	Richard Cole	Р	5-11	175	FR	Cerritos, Calif./St. John Bosco HS	13 Mitch Ravizza, QB
28	**Simon Connette	S	5-11	204	JR	Corona, Calif./Santiago HS	14 Blake Jurich, QB
20	Thai Cottrell	WR	5-7	170	FR	Oceanside, Calif./Oceanside HS	15 Tyler Winston, WR
2	*Tim Crawley	WR/RB	5-7	169	SO	Santa Clara, Calif./Bellarmine Prep	16 Miles Milner, CB
41	Chris Dadson	RB	5-11	245	SO	Vallejo, Calif./Benicia HS	16 Tre Hartley, WR
88	Stephan Daniels	WR	6-2	185	SO	Modesto, Calif./Enochs HS	17 Daniel Bradbury, WR
50	Nick Diaz	OG	6-3	293	SO	Downey, Calif./St. John Bosco HS,	18 Billy Freeman, TE
						Bear Creek HS	20 Esston Al-Uqdah, S
46	**Ryan DiSalvo	LS	6-4	244	JR	Hollister, Calif./San Benito HS	20 Thai Cottrell, WR
7	**Tyler Ervin	RB/WR	5-10	178	JR	Colton, Calif. / Colton HS	21 Jarrod Lawson, RB
57	*Nate Falo	DT	6-1	283	JR	Sacramento, Calif./Inderkum HS	21 Andre Chachere, CB
9	Ian Fieber	QB	6-2	190	FR	Mission Viejo, Calif./Mission Viejo HS	22 Osirius Burke, RB
18	*Billy Freeman	TE	6-3	238	SO	Mesa, Ariz./Red Mountain HS	22 Hector Roach, LB
5	*Dasheon Frierson	СВ	5-10	177	SR	Fresno, Calif./Fresno City College,	23 Ray Lomas, IV, RB
						Edison HS	24 Dominic Barnes, S
99	Chris Gonzalez	DT	6-3	258	FR	Los Angeles, Calif./Salesian HS	25 Akeem King, S
6	Joe Gray	QB	6-2	201	JR	Inglewood, Calif./Dorsey HS	26 Vincent Miles, Jr., S
90	Garrett Guanella	DE	6-5	235	SR	Santa Rosa, Calif./Santa Rosa	27 Brandon Monroe, RB
						Junior College, Cardinal Newman HS	28 Simon Connette, S 29 William Ossai, LB
16	Tre Hartley	WR	6-0	180	FR	Milpitas, Calif./Milpitas HS	30 Khalil Rashaad-Brown,
48	Limihai Hifo	RB	5-11	225	FR	Romoland, Calif./Heritage HS	S
12	***Forrest Hightowe		5-10	182	Grad	Concord, Calif./Concord HS	31 Richard Cole, P
86	Christian Hill	DT	6-4	258	JR	Fresno, Calif./Sanger HS	32 Chad Miller, S
89	Justin Holmes	WR	6-2	185	FR	Roseville, Calif./Oakmont HS	33 Brad Kuh, LB
53	*Isaiah Irving	LB	6-3	248	SO	Vacaville, Calif./Cypress Creek HS	34 Stephen Rogers, RB
42	*Alvin Jelks	RB	6-1	240	SR	Salinas, Calif./Hartnell College, Salinas HS	36 Vince Buhagiar, LB
						8	37 Sam Tomlitz, TE
14 01	*Blake Jurich	QB	6-4 5 11	234	Grad	Santa Cruz, Calif./Scotts Valley HS	38 Michael Carrizosa, PK
81	Chris Kearney	WR	5-11	188	JR	Laguna Niguel, Calif./Dana Hills HS	39 Zach Steinberg, P
25	**Akeem King	S	6-3	204	Grad	Nipomo, Calif. / Nipomo HS	41 Chris Dadson, RB
62	Jeremiah Kolone	OG	6-3	290	FR	Fallbrook, Calif. / Fallbrook HS	42 Alvin Jelks, RB
33	*Brad Kuh	LB	6-2	222	SO	San José, Calif./Bellarmine Prep	42 Alex Manigo, LB
21	Jarrod Lawson	RB	5-8	188	SO	San José, Calif. / Valley Christian HS	43 Mikal Berry, DE
11	Jared Leaf	LB	6-2	235	JR	Martinez, Calif./U. of Hawaii,	45 Lemaki Musika, DE
						Alhambra HS	46 Ryan DiSalvo, LS 47 Retired number
50	Rueben LeaSau	LB	6-2	205	FR	La Mesa, Calif./Helix HS	47 Retired number 48 Limihai Hifo, RB
9	*Sean Linton	CB	6-1	198	Grad	La Mesa, Calif./Helix HS	TO LIMITALI MO, KD

Team Rosters



No.	Name	Pos.	Ht.	Wt.	Class	Hometown/Previous Schools	49 Shane Smith, RB
34	Ray Lomas, IV	RB	5-8	179	FR	Modesto, Calif./Central Catholic HS	50 Nick Diaz, OG
12	**Austin Lopez	РК	6-0	187	JR	Euless, Texas/Trinity HS	50 Rueben LeaSau, LB
96	**Cedric Lousi	DE	6-3	252	JR	Fremont, Calif. / Washington HS	51 David Peterson, C
42	Alex Manigo	LB	6-0	225	SO	San José, Calif./U. of San Diego,	51 Owen Roberts, DT 52 Retired number
						Bellarmine Prep	53 Isaiah Irving, LB
10	Maurice McKnight	CB	6-0	175	FR	San Bernardino, Calif./Arroyo Grande HS	54 Charles Nelson, C
26	Vincenté Miles, Jr.	S	6-1	205	JR	East Palo Alto, Calif./U. of Arizona,	55 Moses Saucedo, LB
						St. Francis HS	55 David Catalano, OG
32	Chad Miller	S	6-0	160	FR	Vallejo, Calif./Bethel HS	56 Doug Blacksill, C
63	Travis Miller	DT	6-4	295	FR	Simi Valley, Calif./Simi Valley HS	57 Nate Falo, NT
16	Miles Milner	CB	5-11	173	SO	San Marcos, Calif./Mission Hills HS	58 Retired number
27	Brandon Monroe	RB	6-1	207	FR	Loomis, Calif./Del Oro HS	59 Matt Spadaro, OT
45	Lemaki Musika	DE	6-1	262	SO	Milpitas, Calif./Milpitas HS	60 Michael Talafus, OG
54	Charles Nelson	С	6-3	285	FR	San José, Calif. / Valley Christian HS	62 Jeremiah Kolone, OG 63 Travis Miller, DT
64	Nick Oreglia	DT	6-4	254	SO	San José, Calif./Willow Glen HS	64 Nick Oreglia, DT
29	William Ossai	LB	6-2	200	FR	San José, Calif./Oak Grove HS	65 A.J. Samataua, OG
86	K.C. Pearce	WR	6-3	181	JR	Visalia, Calif./Redwood HS	67 Nico Aimonetti, OT
51	*David Peterson	С	6-5	297	Grad	Redlands, Calif./Redlands East Valley HS	68 Keoni Taylor, C
98	**Tony Popovich	DE	6-2	285	JR	Kentfield, Calif./Marin Catholic HS	69 James Tilton, OT
8	**Jimmy Pruitt	CB	6-0	192	JR	San Diego, Calif./Helix HS	70 Fernando Villanueva,
3	***Travis Raciti	DT	6-5	290	Grad	Pleasant Hill, Calif./College Park HS	OT
30	Khalil Rashaad-Brown		6-0	190	FR	Carson, Calif. / Narbonne HS	71 Keith Bendixen, OG
13	Mitch Ravizza	QB	5-10	185	SO	San José, Calif./Willow Glen HS	72 Wes Schweitzer, OT 75 Nate Velichko, OT
22	*Hector Roach	LB	6-1	223	JR	Stockton, Calif./Edison HS	76 Kyle Wright, OT
51	Owen Roberts	DT	6-2	270	FR	Los Angeles, Calif./Narbonne HS	77 Evan Sarver, OT
34	Steven Rogers	RB	5-10	200	FR	Elk Grove, Calif./Franklin HS	78 Oscar Barron, OT
65	A.J. Samataua	OG	6-3	295	FR	Fair Oaks, Calif./Del Campo HS	80 Andrew Vollert, TE
77	*Evan Sarver	OT	6-5	290	SO	Queen Creek, Ariz./Basha HS	81 Chris Kearney, WR
55 72	*Moses Saucedo	LB	6-0	225	JR	Los Angeles, Calif./Garfield HS	82 Jourdan Soares, WR
72	**Wes Schweitzer	OT	6-5	281	JR	Scottsdale, Ariz./Chaparral HS	83 Jordan Thiel, TE
49 82	*Shane Smith	RB	6-2	231	SO	Los Gatos, Calif./Los Gatos HS	86 K.C. Pearce, WR
82 50	Jourdan Soares	WR OT	6-1	167 250	FR FR	Gilroy, Calif./Gilroy HS	86 Christian Hill, DT 87 Hansell Wilson, WR
59 39	Matt Spadaro Zach Steinberg	P	6-5 6-1	250 193	FR	Thousand Oaks, Calif./Thousand Oaks HS Sammamish, Wash./Eastlake HS	88 Stephan Daniels, WR
	Keenan Sykes	DT	6-3	252	SO	Fontana, Calif./Summit HS	89 Justin Holmes, WR
92 4	*Christian Tago	LB	6-3 6-2	232	SO	Palmdale, Calif./Highland HS	90 Garrett Guanella, DE
4 60	Michael Talafus	OG	6-3	273	SO	Rancho Santa Margarita, Calif./	91 Adrian Blake, DE
00	Witchael Talatus	00	0-5	215	50	Trabuco Hills HS	92 Keenan Sykes, DT
94	*Eugene Taylor	DE	6-4	236	SO	San José, Calif./Oak Grove HS	93 Foloi Vae, DT
68	Keoni Taylor	C	6-3	288	FR	Bakersfield, Calif./Garces HS	94 Eugene Taylor, DE
83	*Jordan Thiel	TE	6-5	231	SO	Simi Valley, Calif. / Simi Valley HS	95 Sean Bacon, DE 96 Cedric Lousi, DE
69	James Tilton	OT	6-3	271	FR	Mountain View, Calif./Mountain View HS	97 Victor Vernon, DT
37	**Sam Tomlitz	TE	6-3	240	SR	San José, Calif./ Archbishop Mitty HS	98 Tony Popovich, DE
3	Thomas Tucker	RB	5-10	177	SO	Long Beach, Calif./Poly HS	99 Chris Gonzalez, DT
93	**Foloi Vae	DT	6-3	286	SR	Stockton, Calif./Edison HS, Pittsburg HS	
75	Nate Velichko	OT	6-7	267	FR	Foster City, Calif./King's Academy	
97	Victor Vernon	DT	6-3	270	JR	Chicago, Ill./De Anza College,	
					,	Providence Catholic HS, St. Rita HS	
70	*Fernando Villanueva	OT	6-7	307	SO	San José, Calif./Independence HS	
80	Andrew Vollert	ΤE	6-5	221	FR	San Francisco, Calif./St. Ignatius HS	
6	Cleveland Wallace, III		5-11	175	SO	San José, Calif./U. of Washington,	
						Oak Grove HS	
8	Malik Watson	QB	6-3	220	JR	San José, Calif./Contra Costa College,	
						Pittsburg HS	



Roster Information/Pronunciation Guide

No	. Name	Pos.	Ht.	Wt.	Class	Hometown/Previous Schools
7	David Williams	S	6-0	175	FR	Los Angeles, Calif./Dorsey HS
87	**Hansell Wilson	WR	5-10	175	JR	El Cajon, Calif./Valhalla HS
15	Tyler Winston	WR	6-2	180	SO	Antelope, Calif. / Antelope HS
76	Kyle Wright	OT	6-7	300	JR	Alta Loma, Calif. / Chaffey College, Los Osos HS

* - Letters earned

HEAD COACH: Ron Caragher

ASSISTANT COACHES: Keith Carter, Jimmie Dougherty, Fred Guidici, James Jones, Terry Malley, Greg Robinson, Andrew Rolin, Joe Staab, Donté Williams

GRADUATE ASSISTANTS: Marc Baker, Neil Parry, Matt Peleti, Eric Thomason

Pronunciation Guide

	ee-coe Am-on-net-tee ESS-done Al-uck-dah
	BAH-rone
Mikal Berry	Mick-kell Bear-rhee
	BOO-hah-GEE-ear
Osirius Burke	Oh-sigh-rus Burke
Jabari Carr	
	KEH-tah-LA-know
	Kah-net
	Dee-as
Nate Falo	FAL-oh
Dasheon FriersonE	Day-shawn Fry-ur-son
Garrett Guanella	Gwah-nell-ah
Blake Jurich	JUR-rich
Chris Kearney	Kurr-knee
Akeem King	AH-keem King
Jeremiah Kolone	Ka-low-knee
Brad Kuh	Коо
	Low-muss
Cedric Lousi	Low-see
Lemaki Musika Lah-	mah-key Moo-see-Kah
WIlliam Ossai	Oh-sigh
Travis Raciti	RAH-see-tee
-	Sah-mah-tah-oo-ah
	Eh-van Czar-vurr
	SAW-see-dough
Christian Tago	Tah-go
	Key-oh-knee Taylor
Jordan Thiel	Teal
	TAL-ah-foose
	FAH-low-ee Vye
	Voh-lert
	Mu-leek Watson
	Hand-sell
	Jew-dee-shee
Coach Joe Staab	Stab

Returning Letterwinners (44) Esston Al-Uqdah, S Sean Bacon, DE Dominic Barnes, S Keith Bendixen, OG Adrian Blake, DE Daniel Bradbury, WR Vince Buhagiar, LB Osirius Burke, RB Jabari Carr, WR David Catalano, OG Simon Connette, S Tim Crawley, WR/RB Ryan DiSalvo, LS Tyler Ervin, RB/WR Nate Falo, DT Billy Freeman, TE Dasheon Frierson, CB Forrest Hightower, S Isaiah Irving, LB Blake Jurich, QB Akeem King, S Brad Kuh, LB Jarrod Lawson, RB Sean Linton, CB Austin Lopez, PK Cedric Lousi, DE David Peterson, C Tony Popovich, DT Jimmy Pruitt, CB Travis Raciti, DT Hector Roach, LB Evan Sarver, OT Moses Saucedo, LB Wes Schweitzer, OT

Shane Smith, RB Christian Tago, LB Eugene Taylor, DE Jordan Thiel, TE Sam Tomlitz, TE Thomas Tucker, RB Foloi Vae, DT Fernando Villaneuva, OT Hansell Wilson, WR Tyler Winston, WR

Squad Members (15)

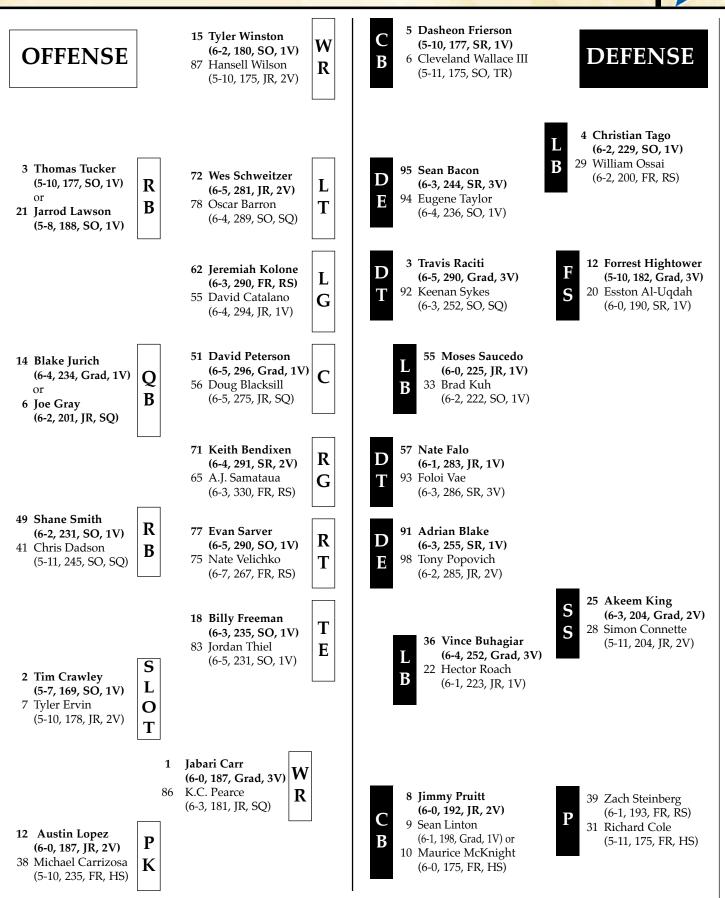
Oscar Barron, OT Doug Blacksill, OG Chris Dadson, RB Nick Diaz, OG Joe Gray, QB Garrett Guanella, DE Christian Hill, DT Alvin Jelks, RB Chris Kearney, WR Miles Milner, DB Lemaki Musika, DE Nick Oreglia, DT K.C. Pearce, WR Keenan Sykes, DT Michael Talafus, OG

Returning Redshirts (16)

Nico Aimonetti, OT Mikal Berry, DE Chris Gonzalez, DT Jeremiah Kolone, OG Jared Leaf, LB Ray Lomas IV, RB Travis Miller, DT Brandon Monroe, RB William Ossai, LB A.J. Samataua, OG Jourdan Soares, WR Zach Steinberg, P Keoni Taylor, C James Tilton, OT Nate Velichko, OT Andrew Vollert, TE

Newcomers (25) Michael Carrizosa, PK/P Andre Chachere, CB Richard Cole, P Thai Cottrell, WR Stephan Daniels, WR Ian Fieber, OB Tre Hartley, WR Limihai Hifo, RB Justin Holmes, WR Rueben LeaSau, LB Alex Manigo, LB Maurice McKnight, CB Vincenté Miles, Jr., S Chad Miller, S Charles Nelson, C Khalil Rashaad-Brown, S Mitch Ravizza, QB Owen Roberts, DT Steven Rogers, RB Matt Spadaro, OT Victor Vernon, DT Cleveland Wallace, III, CB Malik Watson, OB David Williams, S Kyle Wright, OT

Opening Fall Depth Chart





Personnel By Position

Wide Receivers

Jabari Carr, 6-0, 187, Grad., 3V Tyler Winston, 6-2, 180, SO, 1V Hansell Wilson, 5-10, 175, JR, 2V Tim Crawley, 5-7, 169, SO, 1V Daniel Bradbury, 6-1, 187, SR, 2V Chris Kearney, 5-11, 188, JR, SQ K.C. Pearce, 6-3, 181, JR, SQ Jourdan Soares, 6-1, 167, FR, RS

Newcomers

Thai Cottrell, 5-7, 170, FR, HS Tre Hartley, 6-0, 180, FR, HS Justin Holmes, 6-2, 185, FR, HS Stephan Daniels, 6-2, 185, SO, HS

Tight Ends

Billy Freeman, 6-3, 238, SO, 1V Jordan Thiel, 6-5, 231, SO, 1V Sam Tomlitz, 6-3, 240, SR, 2V Andrew Vollert, 6-5, 221, FR, RS

Offensive Line

Wes Schweitzer (T), 6-5, 281, JR, 2V Keith Bendixen (G), 6-4, 291, SR, 2V David Peterson (C), 6-5, 296, Grad., 1V Evan Sarver (T), 6-5, 290, SO, 1V David Catalano (G), 6-4, 294, JR, 1V Fernando Villanueva (T), 6-7, 298, SO, 1V Doug Blacksill (C), 6-5, 275, JR, SQ Oscar Barron (T), 6-4, 289, SO, SQ Nick Diaz (G), 6-3, 293, SO, SQ Michael Talafus (G), 6-3, 260, SO, SQ Nico Aimonetti (T), 6-5, 257, FR, RS Jeremiah Kolone (G), 6-3, 290, FR, RS A.J. Samataua (G), 6-3, 295, FR, RS Keoni Taylor (C), 6-3, 288, FR, RS James Tilton (T), 6-3, 285, FR, RS Nate Velichko (T), 6-7, 267, FR, RS

Newcomers Kyle Wright (T), 6-7, 300, JR, JC Charles Nelson (C), 6-4, 285, FR, HS Matt Spadaro (T), 6-5, 250, FR, HS

Quarterbacks Blake Jurich, 6-4, 234, Grad., 1V Joe Gray, 6-2, 201, JR, SQ

Newcomers Malik Watson, 6-3, 220, JR, JC Ian Fieber, 6-2, 190, FR, HS Mitch Ravizza, 5-10, 190, SO, HS

Running Backs

Jarrod Lawson, 5-8, 188, SO, 1V Thomas Tucker, 5-10, 177, SO, 1V Shane Smith, 6-2, 231, SO, 1V Tyler Ervin, 5-10, 178, JR, 2V Alvin Jelks, 6-1, 205, SR, 1V Osirius Burke, 5-9, 209, SO, 1V Chris Dadson, 5-11, 245, SO, SQ Ray Lomas, IV, 5-8, 180, FR, RS Brandon Monroe, 6-1, 207, FR, RS

Newcomers Limihai Hifo, 5-11, 225, FR, HS Steven Rogers, 5-10, 200, FR, HS

Defensive Ends

Sean Bacon, 6-3, 244, SR, 3V Adrian Blake, 6-3, 255, SR, 1V Cedric Lousi, 6-3, 252, JR, 2V Eugene Taylor, 6-4, 236, SO, 1V Tony Popovich, 6-2, 285, JR, 2V Garrett Guanella, 6-5, 235, SR, SQ Lemaki Musika, 6-1, 262, SO, SQ Mikal Berry, 6-6, 221, FR, RS

Defensive Tackles

Travis Raciti, 6-5, 290, Grad., 3V Nate Falo, 6-1, 283, JR, 1V Foloi Vae, 6-3, 286, SR, 3V Keenan Sykes, 6-3, 252, SO, SQ Christian Hill, 6-4, 258, JR, SQ Nick Oreglia, 6-4, 254, SO, SQ Chris Gonzalez, 6-3, 258, FR, RS Travis Miller, 6-4, 294, FR, RS Newcomers Victor Vernon, 6-3, 270, JR, JC Owen Roberts, 6-2, 270, FR, HS

Linebackers

Vince Buhagiar, 6-4, 252, Grad., 3V Christian Tago, 6-2, 229, SO, 1V Isaiah Irving, 6-3, 248, SO, 1V Hector Roach, 6-1, 223, JR, 1V Moses Saucedo, 6-0, 225, JR, 1V Brad Kuh, 6-2, 222, SO, 1V Jared Leaf, 6-2, 235, JR, TR William Ossai, 6-2, 200, FR, RS

Newcomers Rueben LeaSau, 6-2, 205, FR, HS Alex Manigo, 6-0, 225, SO, TR

Cornerbacks

Jimmy Pruitt, 6-0, 192, JR, 2V Dasheon Frierson, 5-10, 177, SR, 1V Sean Linton, 6-1, 198, Grad., 1V Miles Milner, 5-11, 176, SO, SQ


Newcomers

Maurice McKnight, 6-0, 175, FR, HS Cleveland Wallace, III, 5-11, 175, SO, TR Andre Chachere, 6-0, 175, FR, HS

Safeties

Forrest Hightower, 5-10, 182, Grad., 3V Akeem King, 6-3, 204, Grad., 2V Simon Connette, 5-11, 204, JR, 2V Esston Al-Uqdah, 6-0, 190, SR, 1V Dominic Barnes, 5-11, 175, FR, 1V

Newcomers Vincenté Miles, Jr., 6-1, 205, JR, TR Chad Miller, 6-0, 160, FR, HS Khalil Rashaad-Brown, 6-0, 190, FR, HS David Williams, 6-0, 175, FR, HS



Travis Raciti, DT Three-year starter

Specialists

Ryan DiSalvo (LS), 6-4, 244, JR, 2V Daniel Bradbury (H), 6-1, 189, JR, 1V Austin Lopez (K), 6-0, 187, JR, 2V Zach Steinberg (P), 6-1, 193, FR, RS Newcomers Michael Carrizosa (PK), 5-10, 235, FR, HS Richard Cole (P), 5-11, 175, FR, HS















Top Row: #20 Esston Al-Uqdah #95 Sean Bacon #71 Keith Bendixen #91 Adrian Blake

Second Row: #17 Daniel Bradbury #36 Vince Buhagiar #1 Jabari Carr #5 Dahseon Frierson

Third Row: #90 Garrett Guanella #12 Forrest Hightower #42 Alvin Jelks #14 Blake Jurich Fourth Row: #25 Akeem King #9 Sean Linton #51 David Peterson #3 Travis Raciti

Bottom Row: #37 Sam Tomlitz #93 Foloi Vae

www.sjsuspartans.com





Safety | 6-0 | 190 | SR | 1V Communication Studies Major Los Angeles, Calif.

Game-by-Game in 2013								
Opponent	Solo	Assist	INT					
Sacramento St.		DNP						
Stanford		DNP						
Minnesota	1	0						
Utah State		DNP						
Hawai'i	2	0						
Colorado State		DNP						
Wyoming		DNP						
UNLV	1	0						
San Diego State	3	0						
Nevada	0	1						
Navy	-	-						
Fresno State	-	-						

AT SAN JOSÉ STATE: In his second season with the Spartans... Competing for playing time at a safety position... Signed a National Letter-of-Intent in March 2013.

2013: Saw action in seven games, most of them in the second half of the season... Was a reserve safety and spe-

cial teams player... Credited with eight tackles... Had a seasonhigh three tackles against San Diego State (11/9)... Also had two tackles in the Hawai'i win (10/5). **COMMUNITY COLLEGE:** Played two seasons at Los Angeles Harbor College (Coach Brett Peabody)... A 2012 second-team All-Central Conference selection... Led his team with four interceptions and was credited with 47 tackles as a sophomore.

HIGH SCHOOL: Lettered in football (Coach Robert Garrett) and track and field at Crenshaw High in Los Angeles... Played outside linebacker, safety and fullback... 65 tackles and 4.0 tackles for loss as a senior... A first-team all-city and All-Coliseum League choice... Concluded his high school career playing in the 2012 Inner City Classic All-Star Game... Was a long jumper and ran the 400 and 800 for the track and field team... 2011 league champion in the long jump with a 21-feet-8.5 leap.

MORE ON ESSTON: A communication studies major... Says his last name means" family" in Arabic... Would like to pursue a college football coaching career... The Los Angeles, Calif., native was born on October 18, 1993.

AI-UQDAH's CAREER DEFENSIVE STATISTICSYEARGUTAT TOTALTFL/YDS.SKFFFRDEF2013...JR77180.0/00000





95 BACON

Defensive End | 6-3 | 244 | SR | 3V Communication Studies Major Inglewood, Calif.

Game-by-Game in 2013									
Opponent	Solo	Assist	SK						
Sacramento St.	2	1							
Stanford	2	0							
Minnesota	1	2							
Utah State	1	3							
Hawai'i	2	0							
Colorado State	-	-							
Wyoming	2	0							
UNLV	3	0	1.0						
San Diego Stat	e 1	1	1.0						
Nevada	4	1							
Navy	2	1	1.0						
Fresno State	0	3							

Game-by-Game in 2012 Tackles						
• •			TEL			
Opponent	Solo	Assist	TFL			
Stanford	-	-				
UC Davis	-	-				
Colorado Stat		-				
San Diego Sta	ite -	-				
Navy		DNP				
Utah State	_	DNP				
UTSA	0	2				
Texas State		DNP				
Idaho	1	1				
New Mexico	St. 4	1	1.0			
BYU	-	-				
Louisiana Tec	h	DNP				
Bowling Gree	en	DNP				
<u> </u>						
Game-		me in 20	11			
	Tacl	kles				
Opponent			11 TFL			
Opponent Stanford	Tacl	kles				
Opponent Stanford UCLA	Tacl	kles				
Opponent Stanford UCLA Nevada	Tacl Solo - -	kles				
Opponent Stanford UCLA Nevada New Mexico	Tacl Solo - - St	kles Asst. - - -				
Opponent Stanford UCLA Nevada New Mexico Colorado Stat	Tacl Solo - - St	kles Asst. - - - DNP				
Opponent Stanford UCLA Nevada New Mexico Stat Colorado Stat BYU	Tacl Solo - - St	kles Asst. - - - DNP DNP	TFL 			
Opponent Stanford UCLA Nevada New Mexico 1 Colorado Stat BYU Hawai'i	Tacl Solo - - St te	kles Asst. - - - DNP				
Opponent Stanford UCLA Nevada New Mexico 3 Colorado Stat BYU Hawai'i Louisiana Tecc	Tacl Solo - - St te	kles Asst. - - - DNP DNP	TFL 			
Opponent Stanford UCLA Nevada New Mexico S Colorado Stat BYU Hawai'i Louisiana Teo Idaho	Tacl Solo - - St te	kles Asst. - - - DNP DNP	TFL 			
Opponent Stanford UCLA Nevada New Mexico 3 Colorado Stat BYU Hawai'i Louisiana Tecc	Tacl Solo - - St te	kles Asst. - - - DNP DNP	TFL 			
Opponent Stanford UCLA Nevada New Mexico S Colorado Stat BYU Hawai'i Louisiana Teo Idaho	Tacl Solo - - St te	kles Asst. - - DNP DNP 0 - -	TFL 			
Opponent Stanford UCLA Nevada New Mexico S Colorado Stat BYU Hawai'i Louisiana Teo Idaho Utah State	Tacl Solo - - St te	kles Asst. - - DNP DNP 0 - - DNP	TFL 			



AT SAN JOSÉ STATE: In his fifth season with the Spartans... A returning starter at a defensive end spot... The team's most experienced defensive end based on number of games played... Tops the opening fall depth chart at a defensive end position... Played in 27 games with seven starting calls in his first three seasons... Heads into the 2014 season with a singlegame best five tackles twice.

2013: Had his most productive season at the major college level... First season he was a starter... Appeared in all 12 games and was in the starting lineup seven times... Started the final five games of the season as an outside linebacker... Third on the team with 3.0 guarterback sacks... Was credited with a quarterback sack in the UNLV victory (11/2) and against San Diego State (11/9) and Navy (11/22)... Had at least one tackle in 11 of the team's 12 games... Matched his singlegame high of five tackles in the Nevada contest (11/16)... One fumble recovery was in the San Diego State game and resulted in a Spartan touchdown.

2012: Played in eight games as a reserve defensive end ... Credited with nine tackles and a tackle for loss... Career-high

five tackles which included a tackle for loss in the New Mexico State win (11/10)... Had a pair of tackles in the UTSA (10/20) and Idaho (11/3) victories.

2011: Played in seven games as a reserve defensive end and on special teams...First tackle of his major college career was for a 3-yard loss in the Hawai'i victory (10/14).

2010: Completed the season as a redshirt.

HIGH SCHOOL: A 2009 CalHiSports first-team all-state selection...The 2009 Del Rey League Defensive Lineman of the Year and a first-team All-C.I.F. selection for Division III state champion Serra High of Gardena, Calif. (Coach Scott Altenberg)...130 total tackles, 17.0 quarterback sacks and a fumble recovery in 2009...Credited with 55 tackles, 3.0 quarterback sacks and a fumble recovery as a junior...Three-sport letterwinner was a middle blocker in volleyball team and a sprinter on the track team.

MORE ON SEAN: A communications studies major...Bacon did not take up the game of football until he was 15-years old... Credits his dad, Vincent Bacon, for encouraging him to take up the game... The native of Inglewood, Calif., was born on May 18, 1992.



BACON'S CAREER DEFENSIVE STATISTICS										
YEAR	G	UT	AT '	TOTAL	TFL/YDS.	SK	FR	DEF		
2010Redsh	irt									
2011FR	7	1	0	1	1.0/3	0	0	0		
2012SO	8	5	4	9	1.0/1	0	0	0		
<u>2013JR</u>	12	<u>20</u>	12	<u>32</u>	3.0/31	3	1	1		
CAREER	27	26	16	42	5.0/35	3	1	1		





Offensive Guard | 6-4 | 291 | SR | 2V Kinesiology Major Santa Maria, Calif.



AT SAN JOSÉ STATE: In his fifth season with the Spartans ... Tops the opening fall depth chart at left guard... Capable of playing several positions in the offensive line... Played in 18

games going into the 2014 season... Serves as a team representative on the San José State University Student-Athlete Advisory Committee... Named to the 2013 Academic All-Mountain West team.

2013: Appeared in nine games as a reserve offensive lineman... Most of his playing time was at left guard... Also saw action as a blocker during kick-scoring attempts. 2012: Missed the season due to injury.

2011: Earned his first letter award as a reserve offensive lineman... Saw action in nine of 12 games as a back-up at a tackle position and as a blocker on kick-scoring tries.

2010: Completed a redshirt season.

HIGH SCHOOL: An offensive tackle and defensive end for St. Joseph High in Santa Maria, Calif. (Coach Mike Hartman) ... Team advanced to the 2009 C.I.F. Division III Southern California championship... A 2009 first-team All-C.I.F. Southern Section honoree and the Most Valuable Lineman of the Los Padres League... Second-team all-league offensive lineman as a junior... Three-sport letter winner was a starter on basketball team and threw the shot put and discus in track and field.

MORE ON KEITH: A kinesiology major... Hopes to pursue a career as a chiropractor... Was president of the St. Joseph High chapter of the Fellowship of Christian Athletes... Enjoys the music of The Grouch, Zion-I, Jay Z and Kanye West... The Santa Maria, Calif., native was born on April 6, 1992.







Defensive Tackle | 6-3 | 255 | SR | 1V Sociology Major Miami, Fla.



Game-by-Game in 2013								
Opponent	Solo	Assist	SK					
Sacramento St.		DNP						
Stanford		DNP						
Minnesota	-	-						
Utah State	-	-						
Hawai'i	1	0						
Colorado State	1	0						
Wyoming		DNP						
UNLV	1	0	1.0					
San Diego State		DNP						
Nevada		DNP						
Navy		DNP						
Fresno State	-	-						

AT SAN JOSÉ STATE: In his second season with the Spartans... Tops the opening fall depth chart at a defensive end position... Signed a National Letter-of-Intent with the Spartans in December 2012.

2013: Saw action in six games as a reserve defensive tack-le... Credited with three tack-

les for the season... Contributed a solo stop in the Hawai'i (10/5), Colorado State (10/12) and UNLV (11/2) victories... Registered his first major college sack in the UNLV triumph. **COMMUNITY COLLEGE:** A two-time All-Coast Conference defensive end for San José City College (Coach Carlton Conner)... Credited with 106 total tackles and 21.5 tackles for loss in his two seasons... Third on the team with 63 tackles, second with 11.5 tackles for loss and the team leader with 4.5 quarter-back sacks in 2012.

HIGH SCHOOL: Lettered in football (Coach Mike Zarra) at McArthur High in Hollywood, Fla.

MORE ON ADRIAN: A sociology major... The native of Kingston, Jamaica, was born on January 21, 1992.

BLAKE'S CAREER DEFENSIVE STATISTICS										
YEAR	G	UT	AT	TOTAL	TFL/YDS.	SK	FF	FR	DEF	
2013JR	6	3	0	3	1.0/3	1	0	0	0	









Wide Receiver | 6-1 | 187 | SR | 2V Communication Studies Major Los Angeles, Calif.

AT SAN JOSÉ STATE: In his fifth season with the Spartans ... First joined the team in 2010... Heads into 2014 as the team's number-one holder for kick-scoring tries for the third consecutive season... Spartans have scored 213 kick-scoring points since he took over the holding chores... Also a wide receiver hopeful.

2013: First San José State holder to become a part of two seasons with 100 or more kick-scoring points... Spartans scored 105 points and was 61-of-67 for all attempts... Holder for the new school single-season record of 22 converted field goal attempts.. Also saw action as a reserve wide receiver... His one reception for the season came in the Utah State game (9/27).

2012: Was the holder for the most prolific kick-scoring unit in San José State history... Spartans scored 108 points and was 72-of-76 for all attempts... Also saw action as a reserve wide receiver... Had receptions in the UTSA (10/20) and New Mexico State (11/10) victories.

2011: Did not see any game action.

2010: Finished the season as a redshirt.

HIGH SCHOOL: Lettered in football (Coach Carter Paysinger) and track and field at Beverly Hills (Calif.) High...An all-league receiver who caught 42 passes for 775 yards his junior and senior seasons...Hurdler for his track and field team... 2009 Ocean League 300 meter hurdle champion.

MORE ON DANIEL: A communication studies major... The Los Angeles native was born on March 25, 1992.

BRADBURY'S CAREER RECEIVING STATISTICS										
YEAR	G	NO.	YDS.	AVG.	TD	LG				
2010Redshirt										
2011FR	0	0	0	0.0						
2012SO	13	2	15	7.5	0	9				
2013JR	<u>12</u>	1	<u>8</u>	8.0	<u>0</u>	<u>8</u>				
CAREER	25	3	23	7.7	0	9				




The Seniors



36 VINCE

Linebacker | 6-4 | 252 | GRAD | 3V **B.A. Psychology** Concord, Calif.



2012 1st Team All-WAC

2010 3rd Team Freshman All-America

2010, 2011 & 2012 Academic All-WAC

2011, 2012, 2013 & 2014 San José State Scholar-Athlete

Game-by-Game in 2012								
Tackles								
Opponent	Solo	Assist						
Stanford	3	1						
UC Davis	0	1						
Colorado State	2	0						
San Diego State	4	2						
Navy	0	0						
Utah State	5	3						
UTSA	8	3						
Texas State	2	2						
Idaho	4	1						
New Mexico State	5	1						
BYU	3	4						
Louisiana Tech	5	3						
Bowling Green	3	2						
Game-by-Ga	me in 2	2011						
Tack	les							
Opponent	Solo	Assist						
Stanford	4	6						
UCLA	0	5						
Nevada	1	1						
New Mexico State	1	1						

UCLIII	0	0
Nevada	1	1
New Mexico State	1	1
Colorado State	0	1
Brigham Young	-	-
Hawai'i	2	1
Louisiana Tech	3	5
Idaho	3	1
Utah State	1	0
Navy	3	3
Fresno State	4	4

AT SAN JOSÉ STATE: Fifth season with the Spartans... 38 games played with 29 career starts... Six games with 10 or more tackles... One of four freshmen from the 2010 recruiting class to receive Freshman All-American recognition... Became a linebacker after the team's first 2010 preseason scrimmage... Three-time Academic All-WAC and four-time San José State University Scholar-Athlete honoree... Last name is pronounced BOO-hah-zure.

2013: Missed the season due to a preseason injury ... Named to the Rotary Lombardi Award Preseason Watch List.

2012: First-team All-Western Athletic Conference linebacker... Started in all 13 games... Second on the Spartans in tackles with 89... Three games with 10 or more tackles including a season-high 11 in wins over Colorado State (9/15), San Diego State (9/22) and Louisiana Tech (11/24)... Fourth on the team with 9.5 tackles for loss... Had a tackle for loss in each of the first five games of the season and eight overall... Single-game career best 3.0 tackles for loss in the San Diego State victory.

2011: Played in 12 games and was a starter three times... Shared the middle linebacker position the entire season ... Had at least one tackle in 11 of the 12 games... A season-high 10 stops in the opener at Stanford (9/3)... One of four Spartans with a team-high two fumble recoveries... Best game may have been in the 27-24 Navy

win (11/19) when he was credited with six tackles, his first career assisted quarterback sack and a fumble recovery.

Game-by-Game in 2010 Tackles										
Opponent Solo Assist										
Alabama	3	6								
Wisconsin	5	4								
Southern Utah	0	2								
Utah	1	9								
UC Davis	4	5								
Nevada	4	1								
Boise State	4	2								
Fresno State	3	6								
New Mexico State	1	7								
Utah State	6	5								
Hawai'i	-	-								
Louisiana Tech	2	0								
Idaho	3	6								

2010: Phil Steele third-team Freshman All-America selection ...Fifth nationally among freshmen tacklers with 89... One of six Spartans to start in all 13 games... First true freshman in six years to start at a linebacker spot for San José State... First first-time freshman linebacker to start in a season opener for the Spartans... Second on the team and ninth in the WAC in tackles... Team's leading tackler against nationallyranked opponents Alabama (9/4),

Wisconsin (9/11) and Utah (9/25)... Season-high 11 tackles against Utah State (11/13)... 10 tackles at Utah (9/25).

HIGH SCHOOL: A 2009 CalHiSports.com first-team all-state selection at Clayton Valley High (Coach Herc Pardi) in Concord, Calif... The school's career leader in touchdowns (38) and total points scored (238)... 2009 Co-Most Valuable Player of the Diablo Valley League rushed for 1,011 yards and scored 16 touchdowns, caught 16 passes for four more TDs, second on his team in total tackles with 92 and had two interceptions as a senior... 2009 second-team All-Metro linebacker choice by the San Francisco Chronicle and Contra Costa Times Cream of the Crop pick... Played in the 2009 Sacramento vs. East Bay All-Star game ... Named to the Bay Area News Group's East Bay Athletes of the Year list ... A shot put and discus thrower in track and field.

MORE ON VINCE: Pursuing a master's degree in psychology... Graduated in December 2013 as a psychology major... Interested in a career in psychiatry... Played rugby since the eighth grade for the LaMorinda Club team based in Moraga, Calif. ... One of his cousins is 2004 Olympic gold medalist Joey Hansen, who rowed for the United States 8-man boat... The native of Concord, Calif., was born on February 25, 1992.



BUHA	٩ĠI	AR'S	CA	REER D	EFENSIVE	STA	TIS	гісs	
YEAR	G	UT	AT	TOTAL	TFL/YDS.	SK	FF	FR	DEF
2010FR	13	36	53	89	2.0/2	0.0	1	0	2
2011SO	12	22	28	50	2.5/8	0.5	0	2	1
2012JR	<u>13</u>	<u>47</u>	<u>42</u>	<u>89</u>	<u>9.5/26</u>	<u>3.0</u>	1	1	1
CAREER	38	105	123	228	14.0/36	3.5	2	3	4







Wide Receiver | 6-0 | 187 | GRAD | 3V B.A. Behavioral Sciences San José, Calif.

2011 Freshman All-America Honorable Mention

Game-by-Game in 2013										
Receiving										
Opponent	No.	Yds.	TD							
Sacramento St.	2	12	0							
Stanford	8	36	0							
Minnesota	7	55	0							
Utah State	6	47	0							
Hawai'i	Ŭ	DNP	Ŭ							
Colorado State		DNP								
Wyoming	_	-								
UNLV										
San Diego State										
Nevada	-	-								
	-	-	0							
Navy Engage Chata	1	-								
Fresno State	1	17	0							
Game-by-	Cam	in 2012								
	ceivin									
Opponent	No.	Yds.	TD							
Stanford	1 NO. 6	33	0							
UC Davis	3	30	0							
	8		2							
Colorado State	8 5	108	2							
San Diego State		73								
Utah State	7 2	51	0							
UTSA	_	49	0							
Texas State	3	39	0							
Idaho	6	82	1							
New Mexico State		-	-							
BYU	8	42	0							
Louisiana Tech	7	82	1							
Bowling Green	7	50	0							
	~									
Game-by-										
	ceivin No.		TD							
- I I	1 NO. 3	Yds.	TD							
Stanford		78	0							
UCLA	3	19	0							
Nevada	1	17	0							
New Mexico State		12	0							
Colorado State	6	81	1							
Brigham Young	-	-	-							
Hawai'i	1	37	0							
Louisiana Tech	4	40	0							
Idaho	-	-	-							
Utah State	4	88	1							
Navy	3	25	1							
Fresno State	5	79	1							



AT SAN JOSÉ STATE: Fourth season with the Spartans... 34 games played and with 21 starts in his first three seasons... 16th on the school's list for career receptions (120)... Single-game best of eight catches three during his career... Was nominated for the 2014 AFCA Good Works Team.

2013: Most of his playing time came during the first month of the season when he caught 23 of his total of 25 receptions... Fifth on the team in receptions... Matched a single-game personal best with eight catches at Stanford (9/7)... Missed the Hawai'i and Colorado State games due to an injury in the Utah State contest (9/27).. Finished the season with a catch against Navy (11/22) and in the win over #16-Fresno State (11/29)... Became the 24th San José State player in history to catch at least 100 passes in a career during the Stanford game... Was in the starting lineup in three of the first four games.

2012: Second on the team and fourth in the Western Athletic Conference with 62 receptions... Posted his first 100plus yards and multiple touchdown reception game of his career with eight catches for 108 yards and two TDs in the Colorado State victory (9/15)... Was one of three

Spartans that day with at least 100 yards in pass receiving... Matched his single-game career best of eight receptions in the BYU win (11/24)... Scored the fourth-quarter insurance touchdown in the Louisiana Tech win on a 26-yard play... Missed the Navy game due to an injury. **2011:** Freshman All-America honorable mention honors from CollegeFootballNews.com... A starter in 10 of 12 games... Team leader in average yards per catch at 14.4... Fourth on the team with 33 receptions and second in receiving TDs with four...Caught the 38-yard game-winning, fourth-quarter touch-down pass in the Colorado State triumph (10/1)... Hauled in the go-ahead fourth-quarter touchdown pass of 13 yards in the Navy win (11/19)... Also had TD catches in the Fresno State win (11/26) and at Utah State (11/12)... Season-high six receptions at Colorado State... His 64-yard pass play at Stanford (9/3) matched the longest by a Spartan in 2011...Had five games (Stanford, Colorado State, Hawai'i, Utah State, Fresno State) with a reception of 30 yards or more.

HIGH SCHOOL: A 2008 second-team all-state selection by CalHiSports.com as a senior at Oak Grove High in San José, Calif. (Coach Ed Buller)... Came up with 17 interceptions in his three varsity seasons... Named the best wide receiver in the Mount Hamilton League, first-team All-Central Coast Section and second-team All-NorCal as a senior... Played in the 2009 Charlie Wedemeyer All-Star Classic.

MORE ON JABARI: Earned his bachelor's degree majoring in behavioral studies in May 2014... Pursuing a master's degree in interdisciplinary studies... Interested in a career helping youngsters... His twin, Omari Carr, was a running back at San José City College in 2010... Jabari is 22 minutes younger than his twin... Second set of twin boys in the Carr family... Jabari's name in Swahili means, "brave and courageous" ... Spent the 2009 football season enrolled at the Hargrave Military Academy in Chatham, Va. ... The native of San José was born on September 21, 1990.



CARR'S CAREER RECEIVING STATISTICS									
YEAR	G	NO.	YDS.	AVG.	TD	LG			
2011FR	12	33	476	14.4	4	64			
2012SO	12	62	639	10.3	4	45			
2013JR	<u>10</u>	<u>25</u>	<u>173</u>	<u>6.9</u>	<u>0</u>	<u>18</u>			
CAREER	34	120	1,288	10.7	8	64			





Cornerback | 5-10 | 177 | SR | 1V Communication Studies Major Fresno, Calif.

2013 Academic All-Mountain West

Game-by-Game in 2013										
Opponent Solo Assist DEF										
Sacramento St.	2	0	0							
Stanford	-	-								
Minnesota	1	1								
Utah State	3	0	1							
Hawai'i	7	1	4							
Colorado State	3	2								
Wyoming	0	1	1							
UNLV	0	0	3							
San Diego State	4	0								
Nevada	3	1								
Navy	2	1								
Fresno State	3	1								

Hawai'i victory with eight tackles, his first major college interception and the five pass break-ups... Key contributor in the UNLV win (11/2) with three pass break-ups... His second-half



AT SAN JOSÉ STATE: In his third season with the Spartans... A returning starter at cornerback... First joined the team for 2012 Fall drills... Candidate for punt return duties and other special teams assignments.

2013: Appeared in all 12 games and started eight of the final nine games... Second on the team in pass breakups with 10... Set a single-game school record with five break-ups in the Hawai'i (10/5)... Had his most active game of the season in the

fumble recovery led to a touchdown in the triumph over Wyoming (10/26)... Finished the season with 36 tackles... Had at least one tackle in 10 of the 12 games. **2012:** Completed a redshirt season.

COMMUNITY COLLEGE: 2011 first-team Region I all-state defensive back for Fresno City College (Coach Tony Caviglia)... Led his team with 57 tackles, 15 passes defensed and five interceptions... Was second among 2011 California Community College players averaging 16.1 yards per punt return... 28 tackles, two pass interceptions and four pass break-ups as a freshman.

HIGH SCHOOL: Lettered in football (Coach Tim McDonald), baseball and track and field at Edison High in Fresno, Calif. ... A first-team all-league player his senior season... Named the Most Valuable Player of the 2010 Fresno City/County All-Star Game... A pitcher, outfielder, third baseman and shortstop during his high school career... A sprinter on the track and field team.

MORE ON DASHEON: A sociology major... The native of Fresno, Calif., was born on October 7, 1992.

FRIERSON'S CAREER DEFENSIVE STATISTICS									
YEAR	G	UT	AT T	OTAL	TFL/YDS.	FR	INT	DEF	
2012Reds	shirt								
2013JR	12	28	8	36	3.0/14	1	1	9	







Defensive End | 6-5 | 235 | SR | SQ Communication Studies Major Santa Rosa, Calif.



Game-by-Game in 2013								
Opponent	Solo	Assist	SK					
Sacramento St.	1	3						
Stanford		DNP						
Minnesota	-	-						
Utah State	2	0						
Hawai'i		DNP						
Colorado State		DNP						
Wyoming		DNP						
UNLV	1	2						
San Diego State		DNP						
Nevada		DNP						
Navy		DNP						
Fresno State		DNP						

AT SAN JOSÉ STATE: In his second season with the Spartans... Competing for playing time at a defensive end position... First joined the program for 2013 spring practice.

2013: Played in four games as a reserve outside linebacker... Saw most of his action in the first month of the season...

Finished with nine tackles... Had his season high of four tackles in the Sacramento State season-opening victory (8/29)... Chipped in with three tackles in the win at UNLV (11/2).

COMMUNITY COLLEGE: A 2012 first team Region I all-state and two-time All-NorCal Conference selection for Santa Rosa College (Coach Keith Simons)... 30.0 tackles for loss, 9.0 quarterback sacks and 11 pass break-ups in his two seasons... Tenth in the state in 2012 with 18.0 tackles for loss... Led his team with 85 total tackles and had a pair of fumble recoveries as a sophomore.

HIGH SCHOOL: Graduate of Cardinal Newman High (Coach Paul Cronin)... First-team all-league honors his junior and senior seasons.

MORE ON GARRETT: A business management major... Enjoys outdoor activities and snowboarding, in particular.... The Santa Rosa, Calif., native was born on March 10, 1993.

GUANELLA'S CAREER DEFENSIVE STATISTICS									
YEAR	G	UT	AT	TOTAL	TFL/YDS	FR	INT	DEF	
2013JR	4	4	5	9	0.0/0	0	0	1	



The Seniors



12 FORREST HIGHTOWER

Safety | 5-10 | 182 | GRAD | 3V B.A. – Communication Studies Concord, Calif.

Game-by-C	Game i	n 2013
Opponent	Solo	Assist
Sacramento St.	1	0
Stanford	2	2
Minnesota	1	2
Utah State	3	3
Hawai'i	7	2
Colorado State	2	2
Wyoming	3	3
UNLV	0	2
San Diego State	4	3
Nevada	11	2
Navy	-	-
Fresno State	6	2
Game-by-0		in 2012
	kles	
Opponent	Solo	Assist
Stanford	-	-
UC Davis	-	-
Colorado State	1	0
San Diego State	-	-
Utah State	0	1
UTSA	2	1
Texas State	-	-
Idaho	1	0
New Mexico St.	1	2
BYU	0	1
Louisiana Tech	-	-
Bowling Green	-	-



AT SAN JOSÉ STATE: In his fifth season with the Spartans... A returning starter at a safety position... Played in 35 games with seven starts... Has seen action at safety, cornerback, a nickel back in passing situations and as a kickoff returner.

2013: Played in all 12 games primarily at a safety position ... A starter for the first time as a Spartan and was in the starting lineup for seven games ... Third on the team in tackles with 63... Topped all players in the secondary for number of tackles... Was credited with a tackle in 11 out of 12 games... Single-game career best 13 stops against Nevada (11/16)... His 11 unassisted tackles in the Nevada game were the Spartans' individual single-game high for the season... Also was in on nine stops at Hawai'i (10/5) and eight in the win over #16-

Fresno State... His one interception led to the fourth-quarter, game-clinching touchdown drive at UNLV (11/2).

2012: Played in 12 games... Saw action on special teams and as a reserve defensive back particularly in passing situations... Credited with 10 tackles on the season... Matched his season-best three tackles and had his first career interception in the New Mexico State win (11/10)... Established himself as a kickoff return threat at the end of the season... Averaged 30.0 yards per return and had a season-long 47-yard return in the Louisiana Tech win (11/24)... With his interception, averaged 32.0 yards per return every time he touched the football.

2011: Played in 11 games... Saw action on special teams, as a reserve cornerback and as a nickel back in passing situations... Had an assisted tackle versus Nevada (9/17) and at Colorado State (10/1).

2010: Completed a redshirt season.

HIGH SCHOOL: Lettered in football (Coach Brian Hamilton) and basketball at Concord (Calif.) High...A CalHiSports.com second-team all-state defensive back his senior season...Named to the *Contra Costa Times* Cream of the Crop listing as one of the 20 best players in the East Bay... *San Francisco Chronicle* honorable

mention All-Metro team and an All-Diablo Valley League pick... All-purpose back rushed for 865 yards for a 7.5 yards per carry average, 26 receptions for 290 yards and five touchdowns, and an 89-yard kickoff return for a touchdown... As a junior, he rushed 130 times for 1,273 yards and 16 touchdowns... A guard on the boys' basketball team.

MORE ON FORREST: A May 2014 graduate who majored in communication studies... One of three 2010 freshmen named to the *Bay Area News Group's* East Bay Prep Athletes of the Year...The native of Oakland, Calif., was born on March 15, 1992.



HIGHTOWER'S CAREER STATISTICS												
DEFENSIVE												
YEAR	G	UT	AT	TOTAL	TFL/YDS.	SK	INT	DEF				
2010Red	shirt											
2011FR	11	0	2	2	0.0/0	0	0	0				
2012SO	12	5	5	10	0.0/0	0	1	0				
2013JR	<u>12</u>	<u>40</u>	<u>23</u>	<u>63</u>	0.5/0	0	1	4				
CAREER	35	45	30	75	0.5/0	0	2	4				
		K	ICK	OFF RET	URNS							
YEAR		1	NO.	YDS.	AVG.	TL)	LG				
2012SO			6	180	30.0		0	47				
2013JR			1	<u>21</u>	21.0	(0	21				
CAREER			7	201	28.7	(0	47				







Running Back | 6-1 | 190 | SR | SQ Communication Studies Major Salinas, Calif.

AT SAN JOSÉ STATE: In his second season with the Spartans... A running back who joined the team for the first time in 2013 Spring practice.

2013: Played in four games as a reserve running back and a special teams player... All of his offensive production for the season came in the Utah State game (9/27) with two rushes for 11 yards and one pass reception.

COMMUNITY COLLEGE: Gained 2,552 yards, averaged 6.13 yards per carry and rushed for 28 touchdowns at Hartnell College (Coach Matt Collins) in two seasons... First-team all-conference running back as a sophomore... Second in the state in rushing (1,641 yards) and rushing touchdowns (18)... Tied for the 2011 lead in the state for total touchdowns scored (21).

HIGH SCHOOL: Lettered in football (Coach Steve Goodbody) and track and field at Salinas (Calif.) High... Rushed for 1,063 yards and 14 touchdowns as a senior.

MORE ON ALVIN: A justice studies major... Third person in his family named Alvin Jelks... The Salinas, Calif., native was born on December 19, 1991.

Some Notable San José State Living Alumni Student-Athletes

Ben Nighthorse Campbell (judo) - former U.S. Senator (Rep. - Colorado) John Carlos (track) – 1968 Olympic Games 200-meter dash bronze medal winner Dr. Harry Edwards (track & basketball) - world-renowned sports sociologist Lee Evans (track) - 1968 Olympic Games 400-meter dash and 4x400 meter relay gold medal winner Pat Hughes (basketball) - Chicago Cubs radio broadcaster Juli Inkster (golf) – LPGA Hall of Fame member Retired Major General Anthony Jackson (football) - One-time Commanding General, U.S. Marine Corps Installations West **Roger Maltbie** (golf) – NBC TV Sports golf commentator Tommie Smith (track) - 1968 Olympic Games 200-meter dash gold medal winner Peter Ueberroth (water polo & swimming) - Former Major League Baseball commissioner and Past President of the U.S. **Olympic Committee** Dick Vermeil (football) - head coach of the 1999 St. Louis Rams Super Bowl XXXIV winning team



JELKS' CAREER STATISTICS RUSHING										
YEAR C	S NO.	YDS.	AVG.	TD	LG					
2013JR	4 2	11	5.5	0	6					
	RE	ECEIVIN	G							
YEAR	NO.	YDS.	AVG.	TD	LG					
2013JR	1	4	4.0	0	4					

The Seniors





Quarterback | 6-4 | 234 | GRAD | 1V B.A. Communication Studies Santa Cruz, Calif.

Game-by-Game in 2013 Passing								
Opponent PC-PA-PI Yds. TD								
Sacramento State	DNP							
Stanford	0-1-0	0	0					
Minnesota	DNP							
Utah State	3-4-1	22	0					
Hawai'i		-	-					
Colorado State		-	-					
Wyoming	DNP							
UNLV	DNP							
San Diego State	DNP							
Nevada	0-1-0	0	0					
Navy	DNP							
Fresno State	DNP							

Game-by-Game in 2012 Passing									
Opponent PC-PA-PI Yds. TD									
Stanford									
UC Davis	1-2-0	10	1						
Colorado State	1-1-0	16	0						
San Diego State	1-1-0	30	0						
Navy	1-1-0	4	0						
Utah State	0-1-0	0	0						
UTSA									
Texas State									
Idaho									
New Mexico State	1-5-0	6	0						
BYU									
Louisiana Tech									
Bowling Green									
Game-by-Game in 2011									
Passing Opponent PC-PA-PI Yds. TD									
Opponent UCLA	1-3-1		TD 0						
UCLA	1-0-1	4	0						



AT SAN IOSÉ STATE: In his fifth season with the Spartans... Vying for the number-one quarterback job when preseason practice begins... Two seasons as the number-two quarterback ... Playing experience in 18 games... First San José State quarterback in 20 years with rushing touchdowns in backto-back games in 2012... His three career rushing touchdowns matches the second most among returning 2014 Spartans... Signed a National Letter-of-Intent in February 2010.

2013: Appeared in five games as the back-up quarterback... Threw passes in three of those contests completing 50 percent of his passes for the season... Was 3-of-4 with an interception for 22 yards in the Utah State game (9/27)... Threw an incomplete pass against Stanford (9/7) and Nevada (11/15)... Running

threat who gained two first downs in his eight carries for the season.



	Game-by-Game in 2013 Rushing						
Opponent	No.	5 Yds.	TD				
Sacramento State	110.	DNP	10				
Stanford	1	0	0				
Minnesota	1	DNP	Ŭ				
Utah State	1	13	0				
Hawai'i	2	15	0				
Colorado State	2	-3	0				
Wyoming		DNP					
UNLV		DNP					
San Diego State		DNP					
Nevada	2	-13	0				
Navy		DNP					
Fresno State		DNP					
Game-by-Game in 2012							
R	ushin	g					
Opponent	No.	Yds.	TD				
Stanford	6	32	1				
UC Davis	1	11	1				
Colorado State	7	16	0				
San Diego State	5	21	0				
Navy	2	9	0				
Utah State	6	18	0				
UTSA	3	17	1				
Texas State	3	10	0				
Idaho	1	0	0				
New Mexico State		31	0				
BYU	2	3	0				
Louisiana Tech	2	6	0				
Bowling Green							
Come ha	Com						
Game-by-Game in 2011 Rushing							
Opponent	No.	5 Yds.	TD				
UCLA	3	22	0				
	0		0				

2012: Played in 12 games as the number-two quarterback... Ran for three touchdowns and passed for one... Second on the team in rushing TDs and third in rushing with 174 yards... Had TD runs of 10 yards at UTSA (10/20), 11 against UC Davis (9/8) and 3 vs. Stanford (8/31)... Team's leading rusher in the Stanford game with 32 yards on six carries... Touchdown pass of 10 yards against UC Davis.

2011: Only game appearance was at UCLA (9/10)... Played in the second half and completed 1-of-3 passes for 4 yards with an interception... Gained 22 yards on three carries.

2010: Spent the season as a redshirt.

HIGH SCHOOL: Lettered in football (Coach Louie Walters) and basketball at Scotts Valley (Calif.) High...

The 2009 Santa Cruz Coast Athletic League Offensive Player of the Year... Passed for 2,360 yards and 20 touchdowns, rushed for five scores and caught two touchdown passes as a senior... Played on the gold medal winning team in the 2008 Down Under Bowl high school all-star series in Australia.

MORE ON BLAKE: A May 2014 graduate majoring in communication studies... Plans to begin a master's program in interdisciplinary studies... Enjoys surfing... Favorite surfing location is Pleasure Point Beach in Santa Cruz... His dad, Jerry Jurich, was a quarterback on the 1976 University of Oregon team... An uncle, Cal Allen, was a halfback on the 1969 University of Washington team... The Santa Cruz, Calif., native was born on December 29, 1991.

JURICH'S CAREER STATISTICS								
			PASSIN	IG				
YEAR	G	ATT.	COMP.	INT	Pct.	YDS.	TD	
2010Reds	hirt							
2011FR	1	3	1	1	33.3	4	0	
2012SO	12	11	5	0	45.5	66	1	
2013JR	<u>5</u>	<u>6</u>	<u>3</u>	<u>1</u>	<u>50.0</u>	<u>22</u>	<u>0</u>	
CAREER	18	20	9	2	45.0	92	1	
			DUCIU					
			RUSHI		_			
YEAR	NO.		YDS.	AVC	J .	TD	LG	
2011FR	3		22	7.3	i	0	14	
2012SO	43		174	4.0	1	3	19	
2013JR	<u>8</u>		<u>12</u>	1.5		<u>0</u>	<u>13</u>	
CAREER	54		208	3.9		3	19	





Safety | 6-3 | 204 | GRAD | 2V B.S. Business Marketing Nipomo, Calif.



2013 Academic All-Mountain West

2012 Academic All-WAC

2011, 2012 & 2013 San José State University Scholar-Athlete

AT SAN JOSÉ STATE: Fifth season with the Spartans... Originally signed as a wide receiver hopeful but moved to the defensive side of the ball in 2011... Listed on the 2014 preseason depth chart as a safety ... Has 21 games of playing experience... Increased his playing time in each of the last three seasons... Named to the 2013 Academic All-Mountain and 2012 Academic All-WAC teams... A three-time San José State University Scholar-Athlete... One of 10 Spartans honored in 2012 on National Student-Athlete Day by the

National Consortium for Academics & Sports.

2013: Saw action in 11 games as a reserve defensive back and special teams player... His playing time with the defense increased as the season progressed... Was credited with a season-high three tackles in each of the last three games... All tackles in the final three games came on pass plays... Both of his two pass break-ups came in the 62-52 win over #16-ranked Fresno State (11/29).

Game-by-Game in 2013						
Opponent	Solo	Assist				
Sacramento St.		DNP				
Stanford	-	-				
Minnesota	1	0				
Utah State	0	1				
Hawai'i	1	0				
Colorado State	-	-				
Wyoming	1	1				
UNLV	-	-				
San Diego State	1	0				
Nevada	3	0				
Navy	1	2				
Fresno State	3	0				

2012: Played in eight regular season games primarily as a special teams player... Was not credited with any tackles.

2011: Appeared in the final two games of the season as a special teams player.

2010: Spent the season as a red-shirt.

HIGH SCHOOL: Lettered in football (Coach Russ Edwards), track and field and basketball at Nipomo (Calif.) High... A full-back, wide receiver and tight end on offense and a cornerback and linebacker on defense... As a senior, averaged 29.0 yards per catch and scored four times, credited with 30 tackles and intercepted two passes... A 2009 second-team Los Padres League pick and a second-team all-county choice as an all-purpose player... A sprinter and jumper for the track and field team... Set the school record in the 100-meter dash with a 10.74 clocking... Won the league title and placed seventh in the triple jump at the 2009 C.I.F. Southern Section Division III final.

MORE ON AKEEM: Graduated in May 2014 majoring in business marketing... Pursuing his M.B.A. ... The native of Visalia, Calif., was born on August 29, 1992.

KING'S CAREER STATISTICS									
YEAR	G	UT	AT	TOTAL	TFL/YDS	SK	FR	DEF	
2010Redsl	hirt								
2011FR	2	0	0	0	0.0/0	0.0	0	0	
2012SO	8	0	0	0	0.0/0	0.0	0	0	
2013JR	<u>11</u>	11	4	<u>15</u>	0.0/0	0.0	<u>0</u>	2	
CAREER	21	11	4	15	0.0/0	0.0	0	2	




The Seniors



9 SEAN LINTON

Cornerback | 6-1 | 198 | GRAD | 1V B.A. Communication Studies La Mesa, Calif.



			_				
Game-by-Game in 2013							
Opponent	Solo	Assist					
Sacramento St.	1	2					
Stanford	1	1					
Minnesota		DNP					
Utah State	1	1					
Hawai'i	-	-					
Colorado State	-	-					
Wyoming	-	-					
UNLV		DNP					
San Diego State		DNP					
Nevada		DNP					
Navy		DNP					
Fresno State		DNP					

AT SAN JOSÉ STATE: Fifth season with the Spartans... Played in 15 games heading into the 2014 season... A cornerback candidate... Spent his first three seasons as a wide receiver hopeful... Moved to cornerback during 2013 spring practice... Signed with the program in February 2010... A 2013 Academic All-Mountain West award recipient.

2013: Began the season as a reserve cornerback... Came up with his first major college interception in the Sacramento State season-opening win

(8/29)... Credited with all seven of his tackles for the season in the first four games... Had a season-high three tackles in the Sacramento State game... Was in on two tackles each at Stanford (9/7) and Utah State (9/27).

2012: Appeared in seven games as a reserve wide receiver and special teams defender... First major college reception was in the UTSA win (10/20)... Did not record any special teams tackles.

2011: A special teams player in each of the last two games... Was not in on any tackles.

2010: Spent the season as a redshirt.

HIGH SCHOOL: Caught 34 passes for 565 yards and four touchdowns for Helix High (Coach Troy Starr) in La Mesa, Calif. ... A 2009 second-team All-Grossmont League South pick... Named to the 2009 AIGA All-Star team... Received honorable mention All-East County honors as a junior.

MORE ON SEAN: A May 2014 graduate majoring in communication studies... Plans to pursue either a M.B.A. or a master's degree in counseling education... Lists Money Talks, The Wood and Rush as three of his favorite movies... Likes the music of Lil Wayne, Jay Z and Currency... Named to the 2009 *San Diego Union-Tribune* All-Academic team... Sean was born in Rochester, N.Y., on February 16, 1992.

LINTON'S CAREER STATISTICS RECEIVING								
YEAR	G	NO.	YDS.	AVG.	TD	LG		
2010Redshirt								
2011FR	2	0	0					
2012SO	7	<u>1</u>	<u>4</u>	<u>4.0</u>	<u>0</u>	<u>4</u>		
CAREER	9	1	4	4.0	0	4		
DEFENSIVE STATISTICS								
NEAD					61 ()			
	GU	I AI I	OTAL	TFL/YDS.	SK	INT DEF		
2013JR	6	3 4	7	0.0/0	0	1 0		







Center | 6-5 | 297 | GRAD | 1V B.A. Psychology Redlands, Calif.

2014 Rimington Trophy Watch List

2013 Academic All-Mountain West

2013 San José State Scholar-Athlete AT SAN JOSÉ STATE: In his fifth season with the Spartans... Returning starter at center... Played in 17 games and started 10 times in his first three active seasons... A candidate for the 2014 Rimington Trophy honoring the nation's best center... A 2013 Academic All-Mountain West and San José State University Scholar-Athlete... One of 10 Spartans honored in 2012 on National Student-Athlete Day by the National Consortium for Academics & Sports. **2013:** Moved into the starting lineup at center the third game of the season and remained a starter the rest of the season... Team averaged 530.1 yards of total offense and 147.1 yards rushing per game with him in the lineup... Spartans rushed for only 88.5 yards per game until he became a starter... Offense produced five 400-plus yard passing games once he took over the center duties.

2012: Appeared in five games as the number-two center.

2011: Did not see any game action.

2010: Completed the season as a redshirt.

HIGH SCHOOL: A 2009 CalHi Sports second-team all-state pick for Redlands (Calif.) East Valley High (Coach Kurt Bruich)... #14 nationally on *espn.com* as a center prospect... A first-team All-C.I.F. and an all-area choice by the *San Bernardino Sun*.

MORE ON DAVID: A May 2014 graduate majoring in psychology... Is enrolled in the San José State counseling education master's degree program... The native of Fontana, Calif., was born on March 30, 1992.



The Seniors





Defensive Tackle | 6-5 | 290 | GRAD | 3V B.A. Communication Studies Pleasant Hill, Calif.

2012 CollegeFootball News.com Sophomore All-America

2012 1st Team All-WAC

Yahoo!Sports 2011 WAC Defensive Freshman of the Year

Game-by-Game in 2013 Tackles							
Opponent	Solo	Assist	TFL				
Sacramento State	e 1	1					
Stanford	2	1					
Minnesota	1	3					
Utah State	6	1	3.0				
Hawai'i	4	0					
Colorado State	2	2					
Wyoming	2	2					
UNLV	-	-					
San Diego State	4	0					
Nevada	3	1	1.0				
Navy	2	1					
Fresno State	3	1					

Game-by-Game in 2012									
	Tackles								
Opponent	Solo	Assist	TFL						
Stanford	0	3	0.5						
UC Davis	3	0	1.0						
Colorado State	3	1	2.0						
San Diego State	4	0	2.0						
Navy	2	0							
Utah State	2	1							
UTSA	1	2	1.0						
Texas State	2	1	1.0						
Idaho	4	2	1.5						
New Mexico Sta	te 1	4							
BYU	2	3	1.0						
Louisiana Tech	2	4	2.0						
Bowling Green	1	4	1.0						



AT SAN JOSÉ STATE: Fifth season with the Spartans... Returning starter as a defensive tackle... 37 games played with 33 starts... Signed with San José State in February 2010 as a tight end/defensive end prospect... Three-time academic all-conference honoree... Last name is pronounced - RAH-see-tee.

2013: Started in 11 of 12 games... Led the team's down linemen with 37 tackles, 2.0 quarterback sacks and 4.0 tackles for loss ... Had a single-game personal best 3.0 tackles for loss and matched his tops in tackles with seven vs. Utah State (9/27)... Also had a tackle for loss at Nevada (11/16)... Led the Spartans with two of the team's seven blocked kicks... Got his hand on PATs in the Wyoming (10/26) and San Diego State games (11/2)... Began the season on the Rotary Lombardi Trophy and Bednarik Award watch lists.

2012: First-team All-WAC selection... A first-team CollegeFootballNews.com's sophomore All-America choice... Started all 13 games... Credited with 52 tackles, 13.0 tackles for loss and 8.5 quarterback sacks... 35th ranked nationally, second in the WAC and second

on the team in quarterback sacks... Second in the WAC in tackles for loss... One of three San José State defensive linemen with 10.0 or more tackles for loss... Had a tackle for loss in 10 of 13 games including a season-best 2.0 in wins over Colorado State (9/15), San Diego State (9/22) and Louisiana Tech (11/24)... Credited with at least 0.5 sacks in eight of 13 contests... Seasonhigh six tackles in the Idaho (11/3) and Louisiana Tech (11/24) victories... Recovered a fumble in the UTSA win (10/20).

2013 Academic All-Mountain West

2011 & 2012 Academic All-WAC

2012 & 2013 San José State Scholar-Athlete

Game-by-Game in 2011 Tackles							
Opponent	Solo	Assist	TFL				
Stanford	1	1					
UCLA	2	0					
Nevada	1	6	0.5				
New Mexico Stat	te 0	2					
Colorado State	2	1	2.0				
Brigham Young	2	0					
Hawai'i	1	0	1.0				
Louisiana Tech	1	3					
Idaho	-	-					
Utah State	2	0					
Navy	-	-					
Fresno State	1	0					

2011: Played in 12 games and started nine times... The WAC's Defensive Freshman of the Year by Yahoo!Sports... Credited with 26 tackles, 3.5 tackles for loss and a guarterback sack ... Season-high seven tackles (one solo, six assisted) against Nevada (9/17)... Three games with a tackle for loss including 2.0 in the Colorado State win (10/1)... Shared the team lead with two fumble recoveries... His recoveries resulted in a field goal at Utah State (11/12) and a go-ahead touchdown in the Fresno State win (11/26).

2010: A redshirt season.

HIGH SCHOOL: A 2009 CalHiSports.com secondteam all-state pick for College Park High (Coach Bill Kepler) in Pleasant Hill, Calif. ... Played fullback, tight end,

middle linebacker, defensive end, defensive tackle and was the team's long snapper... Also named a 2009 second-team All-Metro selection and the Co-Most Valuable Player of the Diablo Valley League... Was a first-team all-league defensive lineman and a second-team tight end in 2008... Also lettered in basketball.

MORE ON TRAVIS: A 2014 graduate who majored in communication studies... His dad, David Raciti, was a defensive lineman for Cal Poly in 1986... The native of Antioch, Calif., was born on May 21, 1992.



RACITI'S CAREER DEFENSIVE STATISTICS								
YEAR	G	UT	AT	TOTAL	TFL/YDS	SK	FR	DEF
2010Reds	hirt							
2011FR	12	13	13	26	3.5/15	1.0	2	0
2012SO	13	27	25	52	13.0/45	8.5	1	4
2013JR	12	<u>22</u>	15	<u>37</u>	4.0/9	2.0	0	<u>0</u>
CAREER	37	62	53	115	20.5/69	11.5	3	4







Tight End | 6-3 | 240 | SR | 2V Communication Studies Major San José, Calif.

AT SAN JOSÉ STATE: In his fifth season at San José State... Has played in 244 games heading into 2014... Competing for playing time as a tight end... Most of his playing experience to date is as a special teams contributor.

2013: Played in 11 of 12 games... Most of his game action was as a wing man on kick-scoring tries... San José State scored 105 kick-scoring points - the second season in a row the team exceeded 100.

2012: Only game appearance of the season was in the New Mexico State victory (11/10).


2011: Played in all 12 games... Was used as an extra tight end and on various special teams.... No pass receptions... Had one unassisted stop in the Navy win (11/19) as a special teams defender.

2010: Completed a redshirt season.

HIGH SCHOOL: Lettered in football (Coach Matt Haniger) and lacrosse at Archbishop Mitty High in San José... A 2009 first-team All-West Catholic Athletic League defensive lineman... Named his lacrosse team's Defensive Player of the Year.

MORE ON SAM: A communication studies major... The San José native was born on September 23, 1991.

TOMLITZ'S CAREER DEFENSIVE STATISTICS								
YEAR	G	UT	AT 1	ΓΟΤΑL	TFL/YDS	SK	FR	DEF
2010Reds	shirt							
2011FR	12	0	1	1	0.0/0	0	0	0
2012SO	1	0	0	0	0.0/0	0	0	0
2013JR	11	0	0	<u>0</u>	0.0/0	0	<u>0</u>	<u>0</u>
CAREER	24	0	1	1	0.0/0	0	0	0



The Seniors



93 FOLOI



Defensive Tackle | 6-3 | 286 | SR | 3V Communication Studies Major Stockton, Calif.

Game-by-Game in 2013 Tackles							
Opponent		Assist	TFL				
Sacramento Stat		2	1.0				
		_	1.0				
Stanford	0	1					
Minnesota	1	1					
Utah State	2	2					
Hawai'i	2	0	1.0				
Colorado State	-	-					
Wyoming	1	1					
UNLV	-	-					
San Diego State	1	4	1.0				
Nevada	1	0					
Navy	0	2					
Fresno State	-	-					

Game-by-Game in 2012 Tackles						
Opponent	Solo	Assist	TFL			
Stanford	0	1				
UC Davis	1	1				
Colorado State	-	-				
San Diego State	1	0				
Navy	-	-				
Utah State	0	1				
UTSA	-	-				
Texas State	-	-				
New Mexico Sta	ite -	-				
BYU	-	-				
Louisiana Tech	-	-				
Bowling Green	0	2	0.5			
Game-b	y-Gam Tackles	e in 2010 s				
Opponent	Solo					
		Assist	TFL			
Alabama	-	Assist -	TFL 			
Alabama Wisconsin	- 1	Assist - 2	1.0			
	- 1 -	-				
Wisconsin	- 1 - 1	-				
Wisconsin Southern Utah	-	2	1.0			
Wisconsin Southern Utah Utah	-	2	1.0			
Wisconsin Southern Utah Utah UC Davis	- 1 -	- 2 - 4 -	1.0 1.0			
Wisconsin Southern Utah Utah UC Davis Nevada	- 1 - 1	- 2 - 4 - 1	1.0 1.0			
Wisconsin Southern Utah Utah UC Davis Nevada Boise State	1 1 0 0 2	- 2 - 4 - 1 1	1.0 1.0			
Wisconsin Southern Utah Utah UC Davis Nevada Boise State Fresno State	- 1 - 1 0 0 2 2	- 2 - 4 - 1 1 1	1.0 1.0			
Wisconsin Southern Utah Utah UC Davis Nevada Boise State Fresno State NMSU	1 1 0 0 2	- 2 - 4 - 1 1 1 1 1	1.0 1.0			

AT SAN JOSÉ STATE: Fifth season with the Spartans... A defensive tackle candidate... 35 games played and six starting assignments in his first three seasons... Began his career in 2010 as a defensive end... Pronounces his name FAH-low-ee Vye.

2013: Played in 12 games and started five times... Credited with 22 tackles, one shy of his 2010 freshman total... Was in on a least one play in nine of the 12 games... Season high five stops in the San Diego State game (11/9)... Also credited with one of his three tackles for loss vs. San Diego State... Opened the season with a quarterback sack against Sacramento State (8/29)... Recovered a fumble in the Stanford game (9/7).

2012: Played in 12 games and was a starter in the Military Bowl victory over Bowling Green (12/27)... Also saw some action on special teams... Season-high 2.0 tackles in the UC Davis (9/8) and Bowling Green victories... Had one of the Spartans' four interceptions against UC Davis.

2011: Completed a redshirt season.

2010: Earned his first varsity letter... Played in 11 games all as a reserve in his freshman season... Had at least one tackle in eight of the 11 games he played... First major college sack and forced fumble at #11-Wisconsin (9/11)... Season-high six tackles (4 solo, 2 assisted) including 1.5 tackles for loss at Idaho (12/4)... Five stops (1 solo, 4 assisted) including a tackle for loss at #13-Utah (9/25).

HIGH SCHOOL: Lettered in football (Coach Andre Horace) and track and field at Edison High in Stockton, Calif. ... Was named Edison's 2010 Athlete of the Year...The Stockton Record's 2009 first-team all-area selection at tight end... 14 receptions for 183 yards and three touchdowns... Credited with 47 tackles and four quarterback sacks as a defensive end his senior season... Attended Pittsburg (Calif.) High his sophomore and junior seasons and lettered in football (Coach Victor Galli) and track and field... Was a first-team all-league offensive lineman as a junior.

MORE ON FOLOI: A communication studies major... The Redwood City, Calif., native was born on March 13, 1992.



VAE'S CAREER DEFENSIVE STATISTICS

YEAR	G	UT	AT	TOTAL	TFL/YDS	SK
2010FR	11	11	12	23	4.5/24	1.5
2011Reds	hirt					
2012SO	12	2	5	7	0.5/2	0.0
2013JR	12	<u>9</u>	<u>13</u>	<u>22</u>	3.0/5	1.0
CAREER	35	22	30	52	8.0/31	2.5
YEAR		FF	FR	INT	DEF	
2010FR		1	0	0	0	
2010FR 2011Reds	hirt	1	0		0	
	hirt	1 0	0		0	
2011Reds	hirt	-	0	0	0	
2011Reds 2012SO	hirt	-	Ū.	0	0	







Offensive Tackle | 6-5 | 257 | FR | RS Business Administration Major Los Gatos, Calif.

AT SAN JOSÉ STATE: In his second season with the Spartans... Opens fall drills as an offensive tackle prospect... Also had practice time at tight end during spring practice... Signed a National Letter-of-Intent in February 2013.


2013: Completed a redshirt season.

HIGH SCHOOL: A 2012 MaxPreps Division II second-team allstate lineman for Los Gatos (Calif.) High (Coach Butch Cattolico)... Also was a *San Francisco Chronicle* second-team All-Metro, a first-team All-Central Coast Section (CCS) and firstteam all-league choice in 2012... A first-team all-league and honorable mention All-CCS pick as a junior... Concluded his high school football career playing in the 2013 Literacy Classic All-Star Game in San José... Two-sport letterwinner competed in the shot put and discus for the track and field team.

MORE ON NICO: Considering a major in business marketing or kinesiology... A second-generation Spartan football player... Dad, John Aimonetti, was a 1986 U.P.I. second-team All-West Coast offensive tackle as a senior for the Spartans... Steve Aimonetti, an uncle, was an offensive lineman at Stanford in the early 1980's... The Los Gatos, Calif., native was born on September 27, 1995.



Safety | 5-11 | 175 | SO | 1V Major — Undeclared San José, Calif.



Game-by-Game in 2013						
Opponent	Solo	Assist				
Sacramento St.	-	-				
Stanford		DNP				
Minnesota	-	-				
Utah State		DNP				
Hawai'i	1	0				
Colorado State	-	-				
Wyoming	-	-				
UNLV	-	-				
San Diego State	2	0				
Nevada		DNP				
Navy	-	-				
Fresno State	3	0				

AT SAN JOSÉ STATE: In his second season with the Spartans... First joined the program for 2013 preseason drills... Competing for playing time as a safety... Changed his number from 26 to 24 for the 2014 season.

2013: Appeared in nine games as a special teams player... Credited with six tackles... Had a season-high three unassisted tackles in the win over #16-Fresno State (11/29)... Also credited with two

stops against San Diego State (11/9) and a tackle in the Hawai'i victory (10/5).

HIGH SCHOOL: Lettered in football (Coach Eric Perry), basketball and track a field at Pioneer High in San José... Led his team with in interceptions his junior and senior seasons... Four interceptions and 16 pass break-ups in 2012... Three interceptions and three pass break-ups in 2011... Named the 2012 Mount Hamilton League Co-Most Outstanding Offensive Player of the Year... Rushed for 1,008 yards, averaged 9.8 yards per carry and scored 15 touchdowns... Also caught 17 passes for 240 yards and four TDs as a senior... Named the Mount Hamilton League's Most Outstanding Utility Player as a junior... Concluded his career playing in the 2013 Charlie Wedemeyer High School All-Star Game in San José.

MORE ON DOMINIC: Is undecided on an academic major... The Las Vegas, Nev., native was born on March 27, 1995.



 BARNES' CAREER DEFENSIVE STATISTICS

 YEAR
 G
 UT
 AT TOTAL
 TFL/YDS
 SK
 FR
 DEF

 2013...FR
 9
 6
 0
 6
 0.0/0
 0
 0
 0



AT SAN JOSÉ STATE: In his third season with the Spartans... Competing for playing time at left tackle... An offensive line hopeful that first joined the team for 2012 Fall practice... Was the youngest player on the 2012 Spartan squad.

2013: Saw action in the Wyoming (10/26) and UNLV (11/2) games as an extra tight end in running situations.

The Spartans



2012: Completed the season as a "redshirt."

HIGH SCHOOL: A two-time first-team All-Freeway League selection...A three-sport letterwinner at Buena Park (Calif.) High (Coaches Anthony White, Rob Ryan) that played offensive and defensive line during his high school career... Competed in wrestling as a freshman and a sophomore...Threw the shot put and discus for the track and field team.

MORE ON OSCAR: A political science major...Has an interest in attending law school...The native of Garden Grove, Calif., was born on November 10, 1994.





AT SAN JOSÉ STATE: In his second season with the Spartans... Was moved from tight end to defensive end for 2014 spring practice... Joined the program for the first time when 2013 fall drills began... Just his third year of organized football.

2013: Finished the season as a redshirt... Spent all his practice time as a tight end prospect.

HIGH SCHOOL: Lettered in football (Coach Ron Gueringer), basketball and track and field at San Gorgonio High in San Bernardino, Calif. ... First played football in his senior season... His team's Defensive Player of the Year twice in basketball... His 71 blocked shots are a single-season school record... Had a single-game career best 10 blocks against Miller High on December 10, 2012... A high jumper, long jumper and triple jumper in track and field.

MORE ON MIKAL: First name is pronounced Mah-kell... Plans to major in health science... Wants to become a plastic surgeon... The native of Birmingham, Ala., was born on March 30, 1994.

56 BLACKSILI

Center | 6-5 | 275 | JR | SQ Communication Studies Major Bakersfield, Calif.



AT SAN JOSÉ STATE: In his fourth season with the Spartans... Listed as a center for the start of 2014 preseason drills... Capable of playing any of the line positions... Played in six games heading into 2014... Successfully collaborated with world-renowned eating champion Joey Chestnut and teammate Christian Hill on a pizza consumption challenge in a class activity during the 2012 winter term.

2013: Played in the Utah State and Nevada games in a reserve capacity... Was credited with an assisted tackle on a San José State turnover.

2012: Saw action in four games as a reserve offensive guard.

2011: Finished a redshirt season.

HIGH SCHOOL: Excelled as a center at Liberty High (Coach Tony Mills) in Bakersfield, Calif.... Rated the #29 center nationally in ESPN.com's 2011 Class rankings... Most Valuable Player among offensive linemen at the 2010 National Underclassman Combine (NUC) in Sacramento and the Most Valuable Player at the 2010 NUC event in Los Angeles.

MORE ON DOUG: A justice studies major... Is interested in a career as a highway patrol officer... Enjoys trapshooting and fishing... Best catch was a 24-inch, 7.25-pound rainbow trout as a 10-year-old... Competed in high school forensics competitions... Dad, John Blacksill, was a center on the 1981 and 1982 Fresno State football teams... The Bakersfield, Calif., native was born on February 8, 1993.





22 OSIRIUS BURKE

Running Back | 5-9 | 209 | S0 | 1V Communication Studies Major Lancaster, Calif.



Game-by-Game in 2013 Rushing					
Opponent	No.	Yds.	TD		
Sacramento State	5	DNP			
Stanford	1	2	0		
Minnesota	1	(-4)	0		
Utah State	5	14	0		
Hawai'i		DNP			
Colorado State		DNP			
Wyoming	-	-			
UNLV	-	-			
San Diego State	-	-			
Nevada	-	-			
Navy	-	-			
Fresno State	-	-			



AT SAN JOSÉ STATE: In his second season with the Spartans... Joined the program for 2013 spring practice... Competing for playing time at running back... Made a case for more playing time during Spring practice... Had nine carries for 33 yards and a touchdown and shared game high honors with three receptions for 24 yards in the 2014 Spring Game.

2013: Played in nine games as a special teams player and a reserve running back... All of his carries took place the first month of the season... Averaged 1.7 per carry...

Busiest game as a running back was the Utah State game with five carries for 14 yards... Had two carries during San José State's only touchdown drive of the game... Was in on a special teams tackle in the win over #16-Fresno State (11/29).

HIGH SCHOOL: Lettered in football (Coach Pat Degnan) and track and field at Quartz Hill High in Lancaster, Calif. ... Tremendous last two seasons as a running back gaining 3,550 yards, averaging 8.2 yards per carry and scoring 53 touch-downs... A 2,001-yard rusher as a senior with an 8.7 per carry average and 29 touchdowns... A two-time All-C.I.F. Southern Section Northern Division honoree... Played linebacker on defense and accumulated 169 tackles and 28.0 tackles for loss in his junior and senior seasons.

MORE ON OSIRIUS: A mechanical engineering major... Goes by Osirius, but given first name is King... The native of Mission Hills, Calif., was born on September 15, 1995.

BURKE'S CAREER STATISTICS RUSHING							
YEAR	NO.	YDS.	AVG.	TD	LG		
2013FR	7	12	1.7	0	5		
YEAR 2013FR		EFENSIVE ST AT TOTAL 0 1		SK FR 0 0	DEF 0		





AT SAN JOSÉ STATE: In his first season with the Spartans... Begins 2014 fall camp competing for any of the kicking jobs... First joined the team for 2014 spring practice... Averaged 46.7 yards per punt in the Spring Game.

HIGH SCHOOL: Lettered in football (Coach Jeff Carnazzo) and soccer at Palma High in Salinas, Calif.

MORE ON MICHAEL: A justice studies major... A member of the Pi Kappa Phi fraternity... Would like to follow in the footsteps of his mom and dad and become a second generation police officer... Enjoys relaxing by a swimming pool... The Salinas, Calif., native was born on June 6, 1991.

Did You Know?

The largest crowd	s to watch a Sa	n José State footb	all game.
DATE	OPPONENT	ATTENDANCE	SCORE
October 12, 2002	Ohio State	104,892	50-7 (L)
September 4, 2010	Alabama	101,821	48-3 (L)
August 30, 2003	Florida	90,011	65-3 (L)
September 5, 2009	USC	84,325	56-3 (L)
September 6, 2008	Nebraska	84,146	35-12 (L)
September 7, 1991	Florida	83,067	59-21 (L)
September 11, 2010	Wisconsin	78,469	27-14 (L)
September 2, 2000	Nebraska	77,728	49-13 (L)
September 4, 1999	LSU	76,753	29-21 (L)
September 22, 1984	Stanford	70,426	28-27 (L)
September 7, 2002	Washington	70,147	34-10 (L)
November 16, 1996	Washington	70,063	53-10 (L)
Note: Attendance fig	gures are annou	inced totals.	





Offensive Guard | 6-4 | 294 | JR | 1V Business Management Major Tuscon, Ariz.

2012 Academic
All-WAC

2012 & 2013 San José State University Scholar-Athlete

Game-by-Game in 2012 Tackles						
Opponent	Solo	Assist	TFL			
Stanford	0	1				
UC Davis	3	0	3.0			
Colorado State	-	-				
San Diego Stat	е -	-				
UTSA	-	-				
Texas State	-	-				
Idaho	1	0				
New Mexico S	t. 0	1				
Bowling Green	ı 2	1	1.0			
0						

AT SAN JOSÉ STATE: Fourth season with the Spartans... An offensive guard hopeful... One of 10 Spartans honored in 2012 on National Student-Athlete Day by the National Consortium for Academics & Sports... Named to the 2012 Academic All-Western Athletic Conference team... A San José State Scholar-Athlete ... One of two recipients of the USMC Leadership Award given at the 2014 San José State University vear-end SAMMY Awards for charismatic leadership in community service activities.

2013: Moved to the offensive line for the 2013 season... Did not see any game action due to injuries.

2012: Played in nine games, all as a reserve... Credited with nine tackles and 4.0 tackles for loss... Had a tackle in five of the nine games he played... 3.0 tackles for loss in the UC Davis win (9/8) – the second best individual total by a Spartan during the season... Picked up his first major college quarterback sack against UC Davis... Three stops and a tackle for loss in the Military Bowl win over Bowling Green (12/27).

2011: Completed a redshirt season.

HIGH SCHOOL: Lettered in football (Coach Dusty Peace), wrestling and track and field at Canyon Del Oro High in Tucson, Ariz... The 2010 Class 4A-I Co-Player of the Year... A first-team all-league lineman who played both offense and defense... Twotime all-league honoree also was an honorable mention all-state defensive lineman as a junior... Outstanding high school wrestler who set school records with 33 pinfalls as a sophomore and fastest pinfall in 10 seconds... At the 2010 Salpointe Invitational, he pinned five opponents in a cumulative time of 5:48... Third in the state Class 4A-I in 2010 and fifth in 2009 competing as a heavyweight... Threw the shot put and discus in track and field.

MORE ON DAVID: A business management major... Very interested in religious studies...Wants to become a pastor... Enjoys acting...Played Uncle Hobart adapted from the book, Ramona Quimby Age 8...The Tucson, Ariz., native was born on August 14, 1992.

CATALANO'S CAREER DEFENSIVE STATISTICS								
YEAR	G	UT	AT 1	TOTAL	TFL/YDS.	SK	INT	DEF
2011Redshi	rt							
2012FR	9	6	3	9	4.0/4	1	0	0
2013SO	0	-	-	-	/-	-	-	-

The Spartans



AT SAN JOSÉ STATE: In his first season with the Spartans... Signed a National Letter-of-Intent in February 2014... Joins the program for the first time when 2014 preseason drills begin... Competing for playing time at a cornerback position.

HIGH SCHOOL: Lettered in football (Coach Mike Parsons) and basketball at Clovis (Calif.) West High... A two-time, first-team All-Tri-River Athletic Conference defensive back... Named his team's Defensive Most Valuable Player as a senior.

MORE ON ANDRE: Plans to major in communication studies... Enjoys watching action and sports movies... *The Lion King, Glory Road* and *Scarface* are three of his favorites... Derrick Chachere, his dad, played seven seasons in the Arena Football League include five with the local San José SaberCats. The Fresno, Calif., native was born on February 10, 1996.



Safety | 5-11 | 193 | JR | 2V Kinesiology Major Corona, Calif.

Game-by-Game in 2013								
Opponent	Solo	Assist						
Sacramento St.	7	3						
Stanford	6	3						
Minnesota	4	0						
Utah State	2	2						
Hawai'i	5	0						
Colorado State	1	1						
Wyoming	-	-						
UNLV	-	-						
San Diego State	0	1						
Nevada	-	-						
Navy	6	4						
Fresno State	-	-						

AT SAN JOSÉ STATE: In his third season with the Spartans... 25 games played and six starts heading into the 2014 season... A returning starter in the defensive secondary and experienced special teams defender... Signed a National Letter-of-Intent in December 2010.

2013: Played in all 12 games and was a starter six times... Seventh on the team in total tackles with 45... Only defensive back on the team with 10 or more tackles in more



The Seniors

Game-by-Game in 2012											
Tackles											
Opponent S	olo	Assist									
Stanford	-	-									
UC Davis	0	1									
Colorado State	-	-									
San Diego State	2	0									
Navy	0	1									
Utah State	0	1									
UTSA	-	-									
Texas State	-	-									
Idaho	-	-									
New Mexico St.	-	-									
BYU	-	-									
Louisiana Tech	0	1									

than one game... Opened the season with his career high 10 stops in the 24-0 win over Sacramento State (8/29)... Matched that number in the Navy overtime contest (11/22)... Best game of the season may have been in the Hawai'i victory (10/5) with five tackles, one pass break-up, a fumble recovery and his first major college interception... One of six Spartans to block an opponent's kick-scoring attempt... Blocked a PAT try at Minnesota (9/21).

2012: Played in all 13 games... Mainly used on special teams and was a reserve safety... Was in on a tackle in six games... Had a season-high two solo tackles in the San Diego State victory (9/22).

2011: Completed a redshirt season.

HIGH SCHOOL: Three-year letterwinner at Santiago High (Coach Jeff Steinberg) in Corona, Calif. ... A two-time Big 8 League safety... Team captain in 2010 and first-team all-league pick... 64 tackles and three pass interceptions as a senior... Second-team all-league choice with 93 tackles as a junior... Invited to play in the Big 8 League's 2011 all-star football game.

MORE ON SIMON: A kinesiology major... Interested in an athletic training career... Brother, Brandon Connette, is a quarterback at Fresno State after playing three seasons at Duke... The native of Atlanta, Ga., was born on March 14, 1993.



CONNETTE'S CAREER DEFENSIVE STATISTICS											
YEAR	G	UT	AT	TOTAL	TFL/YDS.	FR	INT	DEF			
2011Redshirt											
2012FR	13	2	4	6	0.0/0	0	0	0			
2013SO	<u>12</u>	<u>31</u>	<u>14</u>	<u>45</u>	2.5/8	1	1	3			
CAREER	25	33	18	51	2.5/8	1	1	3			
CAREER						1	1	3			



AT SAN JOSÉ STATE: In his first season with the Spartans... Signed a National Letter-of-Intent in February 2014... Slated for action as a wide receiver when 2014 preseason drills begin.

HIGH SCHOOL: Lettered in football (Coach John Carroll) and track and field at Oceanside (Calif.) High... One of the most productive offensive players in 2012 and 2013 in San Diego County... Averaged 1,492 all-purpose yards per season and 7.0 yards per rushing attempt... Caught 115 passes for 1,458 yards and 15 touchdowns... Also averaged 33.8 yards per kickoff return and 16.6 on each punt return... One of six finalists for the 2013 Silver Pigskin Award emblematic of the top high school football player in San Diego County... The Most Valuable Player of the Avocado League, a first-team All-C.I.F. San Diego Section choice and his team's Most Valuable Player as a senior... A *CalHiSports.com* third-team all-state underclassman pick, All-C.I.F. San Diego Section, all-county and all-league choice as a junior.

A sprinter and long jumper on the track and field team... Tied for sixth in the 100-meter dash at the 2013 C.I.F. San Diego Section meet with a wind-aided 10.98 time.

MORE ON THAI: Has not declared a major... Enjoys watching movie comedies and lists Will Farrell among his favorite actors... The native of Encinitas, Calif., was born on October 25, 1995.



Mountain West Scholar-Athlete

2013 Academic All-Mountain West

> 2014 San José State University Dean's Scholar

AT SAN JOSÉ STATE: In his third season with the Spartans ... Tops the opening fall depth chart at the slot receiver position... Versatile Spartan capable of playing several roles on offense... In the mix for either the punt or kickoff return duties... A 2014 San José State University Dean's Scholar... A 2014 Mountain West Scholar-Athlete and 2013 Academic All-Mountain West award winner.

R	

Game-by-Game in 2013											
Rushing											
Opponent	No.	Yds.	TD								
Sacramento St.	-	-									
Stanford	4	18	0								
Minnesota	4	18	0								
Utah State	-	-									
Hawai'i	21	93	0								
Colorado State	7	22	0								
Wyoming	5	27	1								
UNLV	5	27	0								
San Diego State	3	8	0								
Nevada	2	6	0								
Navy	-	-									
Fresno State	-	-									
Game-by-Game in 2013											
R	eceivin	g									
R			TD								
R Opponent Sacramento St.	eceivin No. -	g Yds.									
R Opponent Sacramento St. Stanford	eceivin No. - 2	g Yds. - 7	0								
R Opponent Sacramento St. Stanford Minnesota	eceivin No. - 2 2	g Yds. - 7 37	0 0								
R Opponent Sacramento St. Stanford Minnesota Utah State	eceivin No. - 2 2 3	g Yds. - 7	0 0 0								
R Opponent Sacramento St. Stanford Minnesota Utah State Hawai'i	eceivin No. 2 2 3 1	g Yds. 7 37 40 (-5)	0 0 0 0								
R Opponent Sacramento St. Stanford Minnesota Utah State Hawai'i Colorado State	eceivin No. 2 2 3 1 2	9 Yds. 7 37 40 (-5) 8	0 0 0 0 0 0								
R Opponent Sacramento St. Stanford Minnesota Utah State Hawai'i	eceivin No. 2 2 3 1	g Yds. 7 37 40 (-5)	0 0 0 0								
R Opponent Sacramento St. Stanford Minnesota Utah State Hawai'i Colorado State	eceivin No. 2 2 3 1 2 3 -	9 Yds. 7 37 40 (-5) 8	0 0 0 0 0 0								
Opponent Sacramento St. Stanford Minnesota Utah State Hawai'i Colorado State Wyoming UNLV San Diego State	eceivin No. 2 2 3 1 2 3 - 3 3	9 Yds. 7 37 40 (-5) 8	0 0 0 0 0 0 0 0 								
R Opponent Sacramento St. Stanford Minnesota Utah State Hawai'i Colorado State Wyoming UNLV	eceivin No. 2 2 3 1 2 3 - 3 3 3 3	g Yds. 7 37 40 (-5) 8 24 -	0 0 0 0 0 0								
R Opponent Sacramento St. Stanford Minnesota Utah State Hawai'i Colorado State Wyoming UNLV San Diego State Nevada Navy	eceivin No. 2 2 3 1 2 3 - 3 3	yds. 7 37 40 (-5) 8 24 - 26	0 0 0 0 0 0 0 0 								
R Opponent Sacramento St. Stanford Minnesota Utah State Hawai'i Colorado State Wyoming UNLV San Diego State Nevada	eceivin No. 2 2 3 1 2 3 - 3 3 3 3	yds. 7 37 40 (-5) 8 24 - 26 15	 0 0 0 0 0 0 0 2 0								

2013: All-purpose player that was fourth on the team in rushing and sixth in pass receiving... Was the Spartans' leading rusher with 93 yards on 21 carries in the Hawai'i win (10/5) when San José State re-tooled its running attack... One-third of three freshmen that rushed for more than 200 yards (45 carries for 230 yards) for just the second time in school history... Scored his one rushing touchdown of the season on a 9-yard run in the Wyoming victory (10/26)... One of eight Spartans and one of three running backs to catch at least 20 passes... Caught at least one pass in 10 of 12 games... Had a season-high three receptions four times... Caught touchdown passes of 13 and 12 yards against San Diego State (11/2)... Took

over the punt return duties midway through the season and averaged 5.4 yards per return... Led the team with 21 kickoff returns... Season-long 45-yard kickoff return was the game's first play in the triumph at Hawai'i.

2012: Completed the season as a redshirt.

HIGH SCHOOL: Lettered in football (Coach Mike Janda) and track and field at Bellarmine Prep in San José... A two-time first-team All-West Catholic Athletic League, 2011 first-team All-Central Coast Section and 2011 second-team *San Francisco Chronicle* All-Metro pick... Rushed for 2,053 yards and 25 touch-downs and averaged 7.3 yards carry in three seasons... 10 interceptions and 95 tackles in his final two seasons as a defensive back...A sprinter on the track and field team.

MORE ON TIM: A business management information systems major... The native of Macon, Ga., was born on March 11, 1994.



		R	USHING	3		
YEAR	G	NO.	YDS.	AVG.	TD	LG
2012Redsl	nirt					
2013FR	12	51	219	4.3	1	18
		RI	ECEIVIN	IG		
YEAR		NO.	YDS.	AVG.	TD	LG
2013FR		22	197	9.0	2	30
		PUN	T RETU	RNS		
YEAR		NO.	YDS.	AVG.	TD	LG
2013FR		5	27	5.4	0	11
		KIC	K RETU	RNS		
YEAR		NO.	YDS.	AVG.	TD	LG
2013FR		21	391	18.6	0	45
				TISTICS		
			TOTAL	TFL/YDS		R DEF
2013FR	12	1 0	1	0.0/0	0 0	0
	OUD	0			-	
	UNK	3				

The Spartans

CRAWLEY'S CAREER STATISTICS



AT SAN JOSÉ STATE: In his third season with the Spartans... A running back candidate... Had some 2013 practice as a linebacker before settling into a running back role... First joined the program in 2012.

2013: Was one of the team's two fullbacks... Did not see any game action.

2012: A redshirt season.

HIGH SCHOOL: Lettered in football (Coach Craig Holden) at Benicia (Calif.) High... Two-time first-team All-Solano County Athletic Conference and All-Solano County selection... Played running back and linebacker his 2011 senior season... Team's leading tackler with 99 stops, 2.0 quarterback sacks, and a fumble recovery for a touchdown... Averaged 4.5 yards per carry rushing for 113 yards and one touchdown... Caught 38 passes for 359 yards and five scores... As a junior, led his team with 7.0 quarterback sacks... Second on the 2010 team in pass receiving with 27 catches for 308 yards and three touchdowns.

MORE ON CHRIS: A computer engineering major... Would like to work for a Silicon Valley engineering firm... Enjoys playing the drums... The native of Vallejo, Calif., was born on December 4, 1993.







Wide Receiver | 6-2 | 185 | SO | HS Major — Undeclared Modesto, Calif.

AT SAN JOSÉ STATE: In his first season with the Spartans... A wide receiver prospect... First joined the program for 2014 spring practice.

HIGH SCHOOL: Lettered in football (Coach James Stacy) and track and field at Enochs High in Modesto, Calif. ... Led his team in receiving as a senior with 22 receptions for 351 yards and shared team-high honors with two touchdowns... Was a 100 and 200 meter sprinter on the track and field team.

MORE ON STEPHAN: Has not declared a major... Leaning towards electrical engineering... A second generation San José State student-athlete... His dad, Rod Daniels, was an outfielder on the 1980 and 1981 Spartan baseball teams... The Modesto, Calif., native was born on October 25, 1994.



AT SAN JOSÉ STATE: In his third season with the Spartans... First joined the Spartans for 2012 Spring practice... Competing for playing time as an offensive guard.

2013: No game action.

2012: Was a reserve offensive guard in the UC Davis win (9/8)... Missed the remainder of the season due to injury.

HIGH SCHOOL: A two-time, first-team All-Trinity League selection for St. John Bosco High in Bellflower, Calif. (Coach Jason Negro)... Played the left tackle position as a junior and senior... Named his team's Offensive Lineman of the Year for 2009 and 2010... Was a nose guard on defense.

MORE ON NICK: A communication studies major... Enjoys the music of Wiz Khalifa, Snoop Dogg, Mac Miller, Drake and J Cole... His older brother, Charlie Diaz, was an offensive lineman at the University of Saint Mary in Leavenworth, Kansas... The native of Bellflower, Calif., was born on July 16, 1992.



AT SAN JOSÉ STATE: In his third season with the Spartans ... The Spartans' long snapper the last two seasons... 249 for 249 "true" snaps since taking over the role... First joined the team for 2012 Fall preseason drills... Also capable of playing tight end.

2013: Handled all long snapping chores... Initiated San José State's second consecutive season scoring more than 100 kickscoring points with his 67 combined PAT and field goal snaps... the Spartans' single-season scoring kick scoring record of 108 points and a 43.4 team punting average... Tacked on two special teams tackles in punt coverage for the second year in a row.

2012: Earned all of the long snapping chores by the start of the season... Anchored the Spartans' single-season scoring kick scoring record of 108 points and a 41.1 team punting average... Was in on two special teams tackles in punt coverage.

HIGH SCHOOL: Lettered in football (Coach Chris Cameron) and basketball at Hollister (Calif.) High...Was a tight end, defensive end, linebacker, and long snapper during his high school career... A first-team all-league defensive end with 71 tackles and six quarterback sacks his senior season... Averaged 19.2 yards per catch in 2011... Contributed to his team's first Tri-County Athletic League championship since 2005 in his final season... A second-team all-league linebacker as a junior.

MORE ON RYAN: Has not declared a major... The native of Santa Cruz, Calif., was born on January 20, 1994.



DISALVO'S CAREER DEFENSIVE STATISTICS									
YEAR	G	UT	AT	TOTAL	TFL/YDS	FF	FR	DEF	
2012FR	13	1	1	2	0.0/0	0	0	0	
2013SO	<u>12</u>	1	1	2	0.0/0	0	<u>0</u>	<u>0</u>	
CAREER	25	2	2	4	0.0/0	0	0	0	






Running Back, Wide Receiver 5-10 | 178 | JR | 2V Communication Studies Major Colton, Calif.

2012 2nd Team All-WAC

Game-by-Game in 2013 Rushing							
Opponent	No.	Yds.	TD				
Sacramento State		2	0				
Sucramento State	-	-	U				
R	eceiviı	ıg					
Opponent	No.	Yds.	TD				
Sacramento State	-	-					
Game-by	-Game	e in 2012					
	ushing						
Opponent	No.	Yds.	TD				
Stanford	2	-7	0				
UC Davis	10	55	0				
Colorado State	5	37	1				
San Diego State	3	5	0				
Navy	11	56	0				
Utah State	3	12	0				
UTSA	6	23	0				
Texas State	2	37	0				
Bowling Green	3	-13	0				
	eceivir		-				
Opponent	No.	Yds.	TD				
Stanford	1	1	0				
UC Davis	2	26	0				
Colorado State	-	-					
San Diego State	-	-					
Navy	3	6	0				
Utah State	1	8	0				
UTSA	1	36	1				
Texas State	-	-					
Bowling Green	2	49	0				
Kick	off Re	hirne					
Opponent	No.	Yds.	TD				
Stanford	2	32	0				
UC Davis	3	89	0				
Colorado State	4	68	0				
San Diego State	5	167	1				
0	5	107	1				
Navy Utah State	2	50					
UTSA	2 4	50 155	1				
	4	155	1				
Texas State	-	-					
Bowling Green	2	38	0				



AT SAN IOSÉ STATE: Fourth season with the Spartans ... Listed as a slot receiver on the opening fall depth chart...In the mix for kickoff return duties, too... 22 games played in his first three seasons... San José State career record holder for kickoff returns for a touchdown (3)... Shares the school singleseason record for kickoff returns for a TD (2)... Begins 2013 on the San José State career lists third for kickoff return average (25.4), eighth in kickoff return vardage (1,271) and ninth for number of returns (50)... Has major college playing experience as a cornerback... One of 10 Spartans honored in 2012 on National Student-Athlete Day by the National Consortium for Academics & Sports.

2013: Saw action only in the season-opening win vs. Sacramento State (8/29)... Had two carries for two yards before leaving the game with an injury... Missed the remainder of the season... Was named to the 2013 Paul Hornung and College Football Performance Awards Preseason Watch Lists.

2012: A second-team All-WAC choice as a kickoff return specialist... Tied the

San José State single-season record with kickoff returns for touchdowns at San Diego State (9/22) and UTSA (10/20)... UTSA TD return also gave him the Spartans' career record... Named the WAC Special Teams Player of the Week after the San Diego State win with 167 yards in kickoff returns and a 33.4 yard average... Tied for fourth on the team with four total touchdowns... Rushed for a score in the Colorado State win (9/15) and caught a 36-yard scoring pass in the UTSA triumph... Had a career best 56 yards on 11 carries in the win at Navy (9/29)... Second on the team in rushing with 205 yards... Career best 56

Game-by-Game in 2011 Rushing						
Opponent	No.	Yds.	TD			
Brigham Young	9	40	10			
Hawai'i	8	30	C			
Louisiana Tech	-	-	-			
Idaho	8	30	1			
Utah State	3	6	C			
Navy	-	-	-			
Fresno State	-	-	-			
P	eceivir					
Opponent	No.	Yds.	TD			
Brigham Young	1	1 us . 9	10			
Hawai'i	1	2	C			
Louisiana Tech	-	2	C C			
Idaho	1	6	C			
Utah State	-	-	c.			
Navy	_	_				
Fresno State	-	-	-			
	((P					
	off Ref		-			
Opponent	No.	Yds.	TD			
Brigham Young	6	134	C			
Hawai'i	4	56	C			
Louisiana Tech	5	88	0			
Idaho	4	126	C			
Utah State	4	168	1			
Navy	4	81	0			
Fresno State	1	19	C			

yards on 11 carries in the Navy win... Career long 32yard run in the Texas State triumph (10/27).

2011: Played in all 12 games... A running back, defensive back, special teams player and excelled as a kickoff return specialist... Settled in as a running back and kickoff returner the sixth game of the season... Finished with a 24.0 yard kickoff return average ... Was 51st nationally and fourth in the WAC ... First Spartan since 2005 to return a kickoff for a touchdown with his 95-yard return at Utah State (11/12)... His 672 kickoff return yards are the ninth best single-season Spartan total... Third on the team in rushing with 107 yards... A season-high 40 yards on nine

carries in his running back debut against Brigham Young (10/8)... First major college TD was an 11-yard run vs. Idaho (11/5)... Credited with five tackles and three pass receptions.

HIGH SCHOOL: A two-time, first-team, all-purpose, All-C.I.F. back from Colton (Calif.) High (Coaches Richard Bray and Harold Strauss)... An All-C.I.F. defensive back as a junior after compiling an astounding 24 pass break-ups and two interceptions... Credited with three interceptions his senior season...A 2010 All-C.I.F. running back who rushed for 2,848 yards, averaged 7.3 yards carry and scored 26 touchdowns in two seasons ... Return specialist who averaged 11.5 yards per punt return and 25.6 yards per kickoff return... Played in the 2011 San Bernardino County All-Star Game in Corona, Calif.

MORE ON TYLER: A communication studies major... A skilled barber...Estimates he has a base of 10 to 15 clients... Also enjoys dancing and states the Cat Daddy is favorite dance routine... The native of San Bernardino, Calif., was born on October 7, 1993.





ERVIN'S CAREER STATISTICS RUSHING								
YEAR	G	NO.	YDS.	AVG.	TD	LG		
2011FR	12	29	107	3.7	1	19		
2012SO	9	45	205	4.5	1	32		
2013Redshi	rt <u>1</u>	2	<u>2</u>	<u>1.0</u>	<u>0</u>	<u>2</u>		
CAREER	22	76	314	4.1	2	32		
		RE	CEIVIN	G				
YEAR		NO.	YDS.	AVG.	TD	LG		
2011FR		3	17	5.7	0	9		
2012SO		10	126	12.6	1	36TD		
2013JR		0	0		-			
CAREER		13	143	11.0	1	36TD		
			FF RETU					
YEAR		NO.	YDS.		TD	LG		
2011FR		28	672	24.0	1	95TD		
2012SO		<u>22</u>	<u>599</u>		<u>2</u>	<u>97TD</u>		
CAREER		50	1,271	25.4	3	97TD		
	_							
VELD	-		VE STAT		<u></u>			
YEAR				TFL/YDS.				
2011FR	12	4 1	5	0.0/0	0	0 0		

57 MATE



Defensive Tackle | 6-1 | 286 | JR | 1V Art Major Sacramento, Calif.

2013 Academic All-Mountain West

Game-by-Game in 2013 Tackles								
Opponent	Solo	Assist	TFL					
Sacramento Stat	e -	-						
Stanford	-	-						
Minnesota	1	1						
Utah State	0	5						
Hawai'i	-	-						
Colorado State	0	1						
Wyoming	-	-						
UNLV	-	-						
San Diego State	0	2						
Nevada	-	-						
Navy	-	-						
Fresno State	-	-						

Diego State game 911/9).

2012: No game action during the season.

2011: Completed a redshirt season.

AT SAN JOSÉ STATE: In his fourth season with the Spartans... A returning starter at a defensive tackle position... Signed a National Letter-of-Intent in February 2011.

2013: Had a breakthrough season... Played in all 12 games and started eight of the final nine contests... Credited with 10 tackles for the season... Had a season-high five assisted tackles against Utah State (9/27)... One of six Spartans to block an opponent kick-scoring try with his PAT block in the San

HIGH SCHOOL: Two-way lineman for Inderkum High in Sacramento, Calif., (Coach Terry Stark)... Helped his team post a 34-5 win-loss record in his three seasons... A three-time *Sacramento Bee* All-Metro selection as an offensive lineman, a 2009 CalHiSports second-team all-state offensive lineman and the 2010 Tri-County League Most Valuable Defensive Lineman... Played in the 2010 East Bay vs. Sacramento and the 2011 Optimist All-Star Football Games in Sacramento.

MORE ON NATE: An art major... Had water color exhibitions on display in the University's art building during the 2013 fall semester... Enjoys designing tattoos and would like to become a tattoo artist... The native of Honolulu, Hawaii was born on November 11, 1993.



FALO'S CAREER DEFENSIVE STATISTICS									
YEAR	G	UT	AT	TOTAL	TFL/YDS.	SK	INT	DEF	
2011Redshir	t								
2012FR	0	-	-		/	-	-	-	
2013SO	12	1	9	10	0.0/0	0	0	0	



AT SAN JOSÉ STATE: In his first season with the Spartans ... A quarterback prospect... Signed his National Letter-of-Intent in February 2014... Pronounces his name Fee-burr.

HIGH SCHOOL: Helped Mission Viejo (Calif.) High (Coach Bob Johnson) to a 22-2 win-loss record and two C.I.F. Southern Section second round playoff appearances as a starting quarterback... Completed 60.9 percent (314-of-515) of his passes with 19 interceptions for 5,394 yards and 49 touchdowns in two seasons... The 2013 South Coast League Most Valuable Player... A two-time, first-team all-league choice also was a third-team allstate underclassman pick by CalHiSports.com... A second-team all-county selection as a junior.



MORE ON IAN: Plans to major in business administration... Would like to pursue an executive career in the entertainment industry... Enjoys camping and movie comedies... Lists Andy Sandberg and Will Farrell among his favorite motion picture comedians... Participated in the Cupcakes for the Fight program that raises donations to local hospitals through the sale of cupcakes... Has an uncle, Sean Fieber, who was a member of the 1986 University of Notre Dame men's soccer team... The native of Harbor City, Calif., was born on December 28, 1995.



Tight End | 6-3 | 238 | SO | 1V Business Management Major Mesa, Ariz.



2014 John Mackey Award Watch List

2013 Honorable Mention All-Mountain West

2013 College Football News All-Freshman Team Honorable Mention

Game-by-Game in 2013 Receiving								
Opponent	No.	Yds.	TD					
Sacramento St.	1	3	0					
Stanford	2	30	0					
Minnesota	2	81	0					
Utah State	1	2	0					
Hawai'i	2	41	1					
Colorado State	3	28	0					
Wyoming	6	119	0					
UNLV	1	7	0					
San Diego State	1	32	0					
Nevada	5	53	1					
Navy	2	13	0					
Fresno State	1	18	0					

AT SAN JOSÉ STATE: In his third season with the Spartans... Returning starter at tight end and tops the opening fall depth chart at that position... Signed with the Spartans in February 2012... First joined the team for 2012 preseason drills... Could serve as a long snapper if needed... Named to the 2014 John Mackey Award Watch List.

2013: Earned the number-one tight end job and became one of the most consistent receiving threats on the team... Honorable Mention All-Mountain West and College Football News All-Freshman Team Honorable Mention tight end... One of two Spartans to catch a pass in every game... Fourth on the Spartans with 27 receptions and second with his 15.8 yards per catch average... Had six receptions of 30 or more yards... Most productive game of the season was his six receptions for 119

yards in the Wyoming win (10/26)... Became the first San José State freshman tight end to gain more than 100 yards in pass receiving in a game... Led all listed FBS freshman tight ends in receiving yards per game... one of 13 listed FBS tight ends with 400 or more receiving yards and at least a 15.0 yards per catch average... The first San José State tight end to throw a touchdown with his 30-yard strike in the UNLV win (11/2)... Completed both of his pass attempts during the season including a 30-yarder to wide receiver Tyler Winston in the victory over #16-Fresno State (11/29)... Was the first San José State tight end to throw a pass since November 8, 1975.

2012: Completed a redshirt season.

HIGH SCHOOL: An ESPN.com 3-star tight end for two seasons at Red Mountain High in Mesa, Ariz. (Coach Ron Wisniewski)... Caught 67 passes for 785 yards and nine touchdowns in 2010 and 2011... A two-time first-team all-region and a second-team all-state pick as a tight end and a second-team all-state choice as a special teams player during his high school career... Began his varsity high school career as a quarterback on the Brophy Prep in Phoenix, Ariz.

MORE ON BILLY: A business management major... Enjoys playing ping-pong, golf, and dirt biking... Learned to play the piano... Sister, Alyssa Freeman, played 52 games and made two starts for the Arizona State University women's soccer team during the 2009 through 2012 seasons... The native of Scottsdale, Ariz., was born on September 10, 1993.



FREEMAN'S CAREER STATISTICS RECEIVING								
YEAR	G	NO.	YDS.	AVO	G .	TD	LG	
2012Redshirt								
2013FR	12	27	427	15	.8	2	47	
PASSING								
YEAR	Α	TT. CC	OMP.	INT	Pct.	YDS.	TD	
2013FR		2	2	0	100.0	60	1	







Defensive Tackle | 6-3 | 258 | FR | RS Business Accounting Major Los Angeles, Calif.

AT SAN JOSÉ STATE: In his second season with the Spartans... Competing for playing time as a defensive tackle... Signed with the program in February 2013.

2013: Completed a redshirt season.

HIGH SCHOOL: The 2012 Santa Fe League Defensive Player of the Year for Salesian High in Los Angeles (Coach Roddy Hiatt)... A two-time All-C.I.F. football selection.... Credited with 68 tackles, three forced fumbles, and a blocked punt in 2012... An All-Pioneer League and an All-C.I.F. choice and received his team's Academic Scholar Award as a junior at Torrance (Calif.) High... A shot put and discus thrower for the Torrance High track and field team... A 2012 C.I.F. Southern Section Division II finalist in the shot put.

MORE ON CHRIS: A business accounting major... Chris was born on July 3, 1995.



Quarterback | 6-2 | 201 | JR | SQ Communication Studies Major Inglewood, Calif.



Game-by-Game in 2012								
Passing								
Opponent	PC-PA-PI	Yds.	TD					
UC Davis								
UTSA	1-1-0	4	0					
New Mexico State	2-3-0	19	0					

AT SAN JOSÉ STATE: In his fourth season with the Spartans... First joined the team in 2011... Competing for the quarterback job when 2014 preseason drills begin...

Completed 17-of-20 passes for 192 yards and directed the offense to five scoring drives in the 2014 Spring Game.

2013: Completed a redshirt season.

2012: Was the team's number-three quarterback... Played in the second half of the UC Davis (9/8), UTSA (10/20) and New Mexico State (11/10) victories... Was 3-of-4 passing for 23 yards... Completed his first major college pass in the UTSA win.

2011: Did not see any game action.

HIGH SCHOOL: Rated #49 quarterback nationally by *www.espn.com...* Listed as the 12th best quarterback in the West

and a three-star prospect by Scout.com... A two-time All-C.I.F. selection at Dorsey High in Los Angeles (Coach Paul Knox)... Team was 19-6 during his two seasons as a starter... Passed for 5,022 yards and 49 touchdowns... 2010 first-team All-C.I.F. pick and Coliseum League Most Valuable Player... Second team All-C.I.F. choice and a first-team all-league selection as a junior.

MORE ON JOE: A communication studies major... Attended Inglewood (Calif.) High as a freshman and sophomore and was a quarterback there... Lettered in basketball, too, at Inglewood High... Says his favorite quarterbacks are Joe Montana and Drew Brees... The Los Angeles native was born on May 25, 1993.



	GI	RAY'S CAI	REER ST. ASSING	ATISTIC	S	
YEAR	ATT.	COMP.	INT	Pct.	YDS.	TD
2011FR	-	-	-		-	-
2012SO	4	3	0	75.0	23	0
2013Reds	hirt					
		RU	JSHING			
YEAR	NO.	YD	S.	AVG.	TD	LG
2012SO	1		7	7.0	0	7

Did You Know?

San José State's 13 NCAA Football Statistical Champions Team 2013 Team –Blocked Kicks (Tied for 1st) 2011 Team – Fumbles Recovered (Tied for 1st) 1987 Team – Passing Offense 1096 Team – Tatel Offense

1986 Team – Total Offense 1986 Team – Passing Offense 1939 Team – Total Defense 1939 Team – Rushing Defense

Individual

2013 Total Tackles - Keith Smith, LB 2008 Tackles for Loss - Jarron Gilbert, DT 2002 Kickoff Returns - Charles Pauley, WR 1986 Total Offense - Mike Perez, QB 1961 Passing - Chon Gallegos, QB 1956 Receiving - Art Powell, E

HIGH SCHOOL: Lettered in football and track and field at son... A second-team all-league selection and received his team's

MORE ON CHRISTIAN: A communication studies major... Interested in a career with the Secret Service... Participated with

2011: Completed a redshirt season.

Running Back | 5-11 | 225 | FR | HS Major - Undeclared

Romoland, Calif. AT SAN JOSÉ STATE: In his first season with the Spartans... Will compete for playing time at a running back position when 2014 preseason drills begin... Signed a National Letter-of-Intent

in February 2014... Last name is pronounced High-foe. HIGH SCHOOL: A productive running back for Heritage High in Romoland, Calif. (Coach Kraig Broach)... Rushed for 2,103 yards on 204 carries and scored 21 touchdowns... Ranked 26th in rushing among California high school players as a senior... Added 17 pass receptions for 242 yards and one TD in 2013... Played linebacker on defense and was credited with 140 tackles, four pass interceptions and recovered four fumbles... Named the Most Valuable Player for the 2014 Empire All-Star Classic in

Corona, Calif., after rushing for 134 yards on 20 carries... A twosport letterwinner who was a sprinter on the track and field team.

MORE ON LIMIHAI: Has not declared major... The native of Maui, Hawaii, was born on January 20, 1996.

Defensive Tackle | 6-4 | 258 | JR | SQ **Communication Studies Major** Fresno, Calif.

86 CHRISTIAN

AT SAN JOSÉ STATE: In his fourth season with the Spartans... A defensive tackle prospect in 2014.

2013: Made his first appearance in a college game playing as a reserve defensive lineman in the win over #16-Fresno State (11/29)... Was credited with an assisted tackle in the victory.

2012: Did not see any game action.

Sanger (Calif.) High... Credited with five sacks his senior sea-Most Improved Player award... Was a sprinter on the Sanger High track and field team... Began his high school career at Edison High in Fresno, Calif. (Coach Tim McDonald).

teammate Doug Blacksill in a January 2012 pizza-eating event with world championship eater Joey Chestnut... The Fresno, Calif., native was born on February 23, 1993.



0

1

0 1

YEAR

2013...SO

2011...Redshirt 2012...FR



HILL'S CAREER DEFENSIVE STATISTICS

1

G UT AT TOTAL TFL/YDS. SK INT DEF

0.0/0

0

0

0

55





16 TRE Wide Receiver | 6-0 | 180 | FR | HS

AT SAN JOSÉ STATE: In his first season with the Spartans...

HIGH SCHOOL: Explosive pass receiver for Milpitas (Calif.)

High School (Coach Kelly King)... Caught 111 passes for 2,382 yards and 24 touchdowns and intercepted 14 passes in three varsity seasons... Hauled in 57 passes for 1,369 yards and 16 touch-

downs averaging 24.0 yards per catch as a senior... Ranked fifth in the state for those players with 1,000 or more yards in pass

receiving... A CalHiSports.com third-team selection, named to the San Francisco Chronicle's All-Metro and the All-Mercury News

Division Outstanding Wide Receiver... a 2012 CalHiSports.com

MORE ON TRE: Has not declared major... The Redwood City,

teams and the Santa Clara Valley Athletics League DeAnza

first-team all-state underclassman after tying for third in the

Competing for playing time in the wide receiver rotation...

Signed a National Letter-of-Intent in February 2014.

Major - Undeclared

state with nine interceptions.

Calif., native was born on May 3, 1996.

Milpitas, Calif.





Wide Receiver | 6-2 | 185 | FR | HS Major — Undeclared Roseville, Calif.

AT SAN JOSÉ STATE: In his first season with the Spartans... Will compete for playing time in the wide receiver rotation when 2014 preseason drills begin... Signed a National Letter-of-Intent in February 2014.

HIGH SCHOOL: A prolific pass catcher for Oakmont High in Roseville, Calif. (Coach Tim Moore)... 120 receptions for 1,891 yards and 25 touchdowns in three seasons... Caught 55 passes for 822 yards and 10 TDs as a senior... Named the Capital Valley Conference All-Purpose Player of the Year, a first-team All-Sac Joaquin Section pick and a Sacramento Bee honorable mention All-Metro team choice... Concluded his high school career receiving the Most Valuable Player award in the 2013 DB Guru Veterans Bowl in Fresno, Calif. ... Also lettered in basketball and was a hurdler and jumper on the track and field team.

MORE ON JUSTIN: Plans to major in business administration... Is a cousin of San Francisco 49ers wide receiver Brandon Lloyd... Enjoys the work of actor/comedians Kevin Hart, Jamie Foxx and Martin Lawrence... Lists *The Lion King* and *Fast & Furious* as two of his favorite movies... The native of Sacramento, Calif., was born on June 12, 1996.





Linebacker | 6-3 | 248 | S0 | 1V Communication Studies Major Vacaville, Calif.

Game-b	Game-by-Game in 2013 Tackles							
Opponent	Solo	Assist	TFL					
Sacramento Stat	е -	-						
Stanford		DNP						
Minnesota	1	0						
Utah State	1	6						
Hawai'i	2	2						
Colorado State	1	1						
Wyoming	7	3	2.0					
UNLV	2	1						
San Diego State	1	2						
Nevada	2	0						
Navy	3	1	2.0					
Fresno State	3	1	1.0					

AT SAN JOSÉ STATE: In his second season with the Spartans... First joined the team for 2013 spring practice... A returning starter at an outside linebacker position... Saw action as a defensive end during 2014 spring practice... Tentatively slated to begin 2014 preseason drills as at a linebacker position.

2013: Played in 11 games and

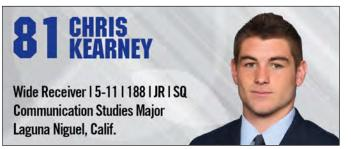
started nine times... Moved into the starting lineup for the Minnesota game and started eight of the final nine contests... Eighth on the team in total tackles and third on the squad with 5.0 tackles for loss... Had season-highs of 10 tackles and 2.0 tackles for loss in the Wyoming win (10/26)... Matched his 2.0 tackles for loss in the Navy game (11/22)... One of three Spartans with two or more games of 2.0 tackles for loss... Was credited with quarterback sacks in the Wyoming and Navy games.

HIGH SCHOOL: Lettered in football (Coach Greg McCaig) and wrestling at Cypress Creek High in Houston, Texas... Was a defensive end his three varsity seasons... Qualified for the Texas Region III high school wrestling tournament as a junior and advanced to the state championship tournament as a senior.

MORE ON ISAIAH: A communication studies major... A nephew of former San José State defensive tackle and 1995 cocaptain Howard Butler and LaDonna Irving, a four-year women's basketball letterwinner for the Spartans... The native of Oakland, Calif., was born on June 9, 1994.



IRVING'S CAREER DEFENSIVE STATISTICSYEARGUTAT TOTALTFL/YDS.SKINTDEF2013...FR112317405.0/232.000



AT SAN JOSÉ STATE: In his fourth season with the Spartans... First joined the team in 2011... Competing for a spot in the wide receiver rotation... Had two receptions for 38 yards in the 2014 Spring Game... A capable special teams defender.

2013: Did not see any game action.



2012: Saw action in nine games mainly as a special teams contributor... Was credited with five tackles... Scored a touchdown when he recovered a mishandled punt in the end zone in the 52-24 win at UTSA (10/20)... Had his season-high of two tackles in the same game.

2011: Completed a redshirt season.

HIGH SCHOOL: Lettered in football (Coach Brent Melbon) and volleyball at Dana Hills High in Dana Point, Calif....A two-time all-league and All-Orange County player...126 career receptions and led his team in receiving as a junior and a senior...61 receptions for 750 yards and seven touchdowns in 2010...Team scoring leader with 15 total touchdowns... 65 catches for 699 yards and seven scores as a junior...Also was the team's punter...Was a setter on the boys' volleyball team.

MORE ON CHRIS: A communication studies major... The Seattle, Wash., native was born on July 21, 1992.



	KEARN	EY'	S CA	ARE	ER DE	FENSIVE STA	TIS	ГICS	
Y	EAR	G	UT	AT	TOTA	L TFL/YDS.	FR	Yds.	TD
2	011Redshirt								
2	012FR	9	3	2	5	0.0/0	1	0	1
2	013SO	0	-	-	-	/-	-	-	-





 Fallbrook, Calif.

 AT SAN JOSÉ STATE: In his second season with the Spartans...

Tops the opening preseason depth chart at left guard... Signed with San José State in February 2012... Joined the team for the first time prior to 2013 spring practice.

2013: Completed a redshirt season.

HIGH SCHOOL: A 2011 second-team All-C.I.F. Division I offensive line selection as a senior at Fallbrook (Calif.) High (Coach

Joe Silvey)... Played all of the offensive line positions and was a defensive tackle during his high school career... Was a three-time All-Avocado East League selection and a two-time first-team All-North County choice.

MORE ON JEREMIAH: A justice studies major... Would like to become a Marine or enlist in the Army... Came to the United States in 1998 when the family relocated to Hawai'i prior to settling in the San Diego area... The native of Pago Pago, American Samoa was born on October 23, 1994.



AT SAN JOSÉ STATE: In his third season with the Spartans... Joined the Spartans for the first time for 2012 preseason drills... Competing for playing time at a linebacker position.

2013: Played in nine games primarily as a special teams player... Was not in on any tackles.

2012: Completed a redshirt season.

HIGH SCHOOL: A 2011 honorable mention All-Central Coast Section choice for Bellarmine Prep (Coach Mike Janda) in San José... Helped his team win 32 games in his three varsity seasons... Team captain for a squad that played for the California Division I state championship... Credited with 91 tackles and four quarterback sacks in 2011.

MORE ON BRAD: Has not declared a major... Would like to pursue a sports marketing career... His grandfather, Richard Kuh, played tackle for the 1949 national champion Notre Dame and the 1951 national champion Michigan State football teams... The San José native was born on November 7, 1993.

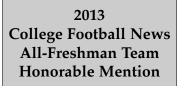


www.sjsuspartans.com





Running Back | 5-8 | 188 | SO | 1V Communication Studies Major San José, Calif.



	/-Game aushing	e in 2013	
Opponent	No.	Yds.	TD
Sacramento St.	4	5	0
Stanford		DNP	
Minnesota	-	-	
Utah State	6	29	0
Hawai'i	12	89	1
Colorado State	18	98	1
Wyoming	25	128	0
UNLV	28	187	1
San Diego State	17	78	0
Nevada	14	32	0
Navy	26	98	1
Fresno State	14	44	0
Game-by	-Game	e in 2013	
R	ocoivin	a	
	eceivin No		TD
Opponent	eceivin No. -	g Yds.	TD
			TD
Opponent Sacramento St.		Yds.	TD
Opponent Sacramento St. Stanford Minnesota		Yds.	TD
Opponent Sacramento St. Stanford		Yds.	TD
Opponent Sacramento St. Stanford Minnesota Utah State		Yds.	TD 1
Opponent Sacramento St. Stanford Minnesota Utah State Hawai'i Colorado State	No. - - -	Yds. - DNP - -	
Opponent Sacramento St. Stanford Minnesota Utah State Hawai'i	No. - - -	Yds. - DNP - -	
Opponent Sacramento St. Stanford Minnesota Utah State Hawai'i Colorado State Wyoming	No. - - 3 -	Yds. DNP - - 104	 1
Opponent Sacramento St. Stanford Minnesota Utah State Hawai'i Colorado State Wyoming UNLV	No. - - 3 - 2	Yds. DNP - - 104 - 6	
Opponent Sacramento St. Stanford Minnesota Utah State Hawai'i Colorado State Wyoming UNLV San Diego State	No. - - 3 - 2 3	Yds. DNP - - 104 - 6 22	 1 0 0



AT SAN JOSÉ STATE: In his second season with the Spartans... First joined the team in the fall of 2012 as a non-scholarship player... Placed on scholarship beginning with the 2014 spring semester... A returning starter at a running back position... Had nine carries for 28 yards and a touchdown in the 2014 Spring Game.

2013: Played in 11 games and was the starter in six of the last seven contests... Earned College Football News All-Freshman Team honorable mention recognition... Led the team in rushing with a school single-season freshman record of 788 yards and four rushing touchdowns... After just four carries the first three games, gave a hint of what was to come gaining 29 yards on six carries against Utah State (9/27)... Became part of a trio of freshman running backs in the revamped ground attack beginning with the Hawai'i win (10/5)... Chipped in with

89 yards and a touchdown as he, Tim Crawley and Thomas Tucker became the second freshman threesome in school history to rush for at least 200 yards in a game with 45 carries for 230 yards at Hawai'i... Lawson, Crawley and Tucker would do it a second time in the UNLV victory (11/2) combining for 308 yards and two rushing touchdowns as Lawson notched his season high and San José State single-game freshman record of 187 yards on 28 carries and a touchdown... The UNLV game followed a 25-carry, 128-yard performance in the Wyoming triumph (10/26) making him the first San José State freshman with back-to-back 100 yard rushing games... One of four Spartan freshmen with at least one 100-yard receiving game during the season with three receptions for 104 yards and a touchdown in the Colorado State win (10/12)... His 83-yard touchdown catch and run at Colorado State was the team's longest from scrimmage in 2013... Finished the season as one eight Spartans with 20 or more receptions catching 20 passes for 223 yards.

2012: Completed a redshirt season.

HIGH SCHOOL: A football (Coach Mike Machado), soccer and track and field letterwinner at Valley Christian High in San José... Rushed for 2,043 yards on 224 carries for 24 touchdowns as a junior and senior... Had 165 attempts for 1,548 yards and 18 TDs as a senior... Was a linebacker on defense credited with 111 tackles in 2011... Named a 2011 National Christian School Athletic Association All-American, MaxPreps Division III first-team all-state linebacker, *San Francisco Chronicle* second-team All-Metro running back and his league's Utility Player of the Year as a senior... A first-team all-league and honorable mention All-Central Coast Section linebacker as a junior... Was named his school's 2012 Athlete of the Year... A forward on the soccer team and a sprinter in track and field.

MORE ON JARROD: A communication studies major... Would like to become a FBI agent... The San José native was born on September 12, 1994.



-	LAWSON'S CAREER STATISTICS RUSHING									
YEAR	G	NO.	YDS.	-	TD	LG				
2012Redshin	rt									
2013FR	11	164	788	4.8	4	39				
		RE	CEIVIN	G						
YEAR		NO.	YDS.	AVG.	TD	LG				
2012Redshin	t									
2013FR		20	223	11.1	1	83TD				
		DEFENSI	VE STA	FISTICS						
YEAR	G	UT AT T	OTAL	TFL/YDS.	SK IN	T DEF				
2013FR	11	1 1	2	0.0/0	0 () 0				







Linebacker | 6-2 | 238 | JR | TR Communication Studies Major Martinez, Calif.

AT SAN JOSÉ STATE: In his second season with the Spartans... Transfer from the University of Hawai'i... First joined the team for 2013 spring practice... Was listed at the top of the depth chart at a linebacker position following 2014 spring practice... Was the only victim suffering second and third-degree burns in an April 23, 2014 late-night, off-campus apartment fire... Was hospitalized for 40 days.

2013: Did not see any game action as a transfer from a four-year university... One of three recipients of the Outstanding Scout Team Award at the team's annual post-season awards banquet.

UNIVERSITY OF HAWAI'I: A member of the 2011 and 2012 Warrior squads... Played in 12 games in 2012 as a running back and special teams player... Contributed five tackles and forced a fumble on special teams play... A redshirt season in 2011.

HIGH SCHOOL: Lettered in football (Coaches Alan Horn and Dave Silveira) and track and field at Alhambra High in Martinez, Calif. ... Rushed for 1,381 yards and 19 touchdowns in just eight games as a senior... Named to the *Contra Costa Times'* Cream of the Crop Top-20, was an honorable mention All-Metro running back by the *San Francisco Chronicle* and his school's 2010 Male Athlete of the Fall Semester... Also was a two-time, firstteam all-league linebacker.

MORE ON JARED: A communication studies major... Performed as the male lead in the San José State University Theatre Arts production of "Tigers Be Still" by Kim Rosenstock... Patrick Stoudemire, a cousin, played for the Portland Thunder of the Arena Football League in 2014 ... His sister, Nicole, was a sprinter on the Southern Oregon University women's track and field team.... Jerry Santos, an uncle, is an award-winning singer for the Hawaiian band, Olomana... The native of Martinez, Calif., was born on July 8, 1993.



LEAF'S CAREER STATISTICS RECEIVING											
YEAR	G	NO.	YDS.	AVG.	ΤI)	LG				
2011Redshirt											
2012FR	12	1	5	5.0		0	5				
2013Transfer											
		(101/0									
	ŀ	KICKC	OFF RET								
YEAR		NO.	YDS.	AVG.	TI)	LG				
2012FR		1	13	13.0		0	13				
				TISTICS							
YEAR	UT	AT T	OTAL	TFL/YDS.	FF	INT	DEF				
2012FR	4	4 1	5	0.0/0	1	0	0				



AT SAN JOSÉ STATE: In his first season with the Spartans... Signed a National Letter-of-Intent in February 2014... Competing for playing time at a linebacker position.

HIGH SCHOOL: Lettered in football (Coach Troy Starr) at Helix High in LaMesa, Calif. ... A first-team All-Grossmont Hills League linebacker during his high school career... Was a tight end on offense... Concluded his high school career playing in the All-American Polynesian Bowl in Tustin, Calif.

MORE ON RUEBEN: Plans to major in kinesiology... Is interested in becoming an athletic trainer... Two of his sisters, Diana and Mele, played college basketball... Diana LeaSau was a member of the Cal State Dominguez Hills basketball program during the 2007 through 2009 seasons... Mele LeaSau was a post player for the 2010 and 2011 Houston Baptist University teams... Family tree includes former Stanford University tight end Levine Toilolo... The native of National City, Calif., was born on June 25, 1996.

Did You Know?

Sports Illustrated named the 1986 San José State-Fresno State game as its Game of the Year. The two teams combined for 1,072 yards of total offense and eight touchdown passes.

The Spartans led, 24-0 in the second quarter, but trailed #19ranked Fresno State, 41-31, with 1:15 left in the game. San José State scored a touchdown with 0:42 remaining, recovered an onside kick and scored the game-winning touchdown three plays later at 0:18 for a 45-41 victory.

www.sjsuspartans.com







Running Back | 5-8 | 179 | FR | RS Kinesiology Major Modesto, Calif.

AT SAN JOSÉ STATE: In his second season with the Spartans... Joined the team for the first time for 2013 fall preseason drills began... A running back candidate... Scored a touchdown in the 2014 Spring Game.

2013: Finished the season as a redshirt... One of three recipients of the Outstanding Scout Team award at the Spartans annual post-season awards team banquet.

HIGH SCHOOL: Lettered in football (Coach Roger Canepa) and wrestling at Modesto (Calif.) Central Catholic High... One of the top rushers in Northern California in 2012... Rushed for 2,084 yards and 34 touchdowns on 235 carries as a senior... The 2012 Most Outstanding Offensive Player of the Western Athletic Conference... A 2012 All-Sac-Joaquin Section selection and helped his team win the C.I.F. Division IV state championship... His running backs coach at Modesto Central Catholic was former San José State star Deoncé Whitaker, the Spartans' career rushing leader... 3rd at 160 lbs. at the 2013 California State High School Wrestling Championships... 5th at 145 lbs. at the 2012 California State High School Wrestling Championships.

MORE ON RAY IV: A kinesiology major... Would like to become a physical therapist... The native of Cedar Rapids, Iowa was born on October 17, 1994.

12 AUSTIN LOPEZ

Placekicker | 6-0 | 187 | JR | 2V Business Finance Major Euless, Texas



AT SAN JOSÉ STATE: Third season with the Spartans... Two-time second-team allconference placekicker... Second San José State player in school history to be named a Freshman All-America by the Football Writers Association of America (FWAA)... Tied the Football Bowl Subdivision (FBS) record for most consecutive field goals made at the start of a career with 23... Shares

2014 Lou Groza College Placekicker Award Watch List

2013 2nd Team All-Mountain West

2013 College Football News All-Sophomore Team Honorable Mention

2012 FWAA Freshman All-America

2012 Lou Groza Collegiate Placekicker Award semifinalist

2012 2nd Team All-WAC

	y-Game in	
	k Scoring	,
Opponent	XP-XPA	FGs
Stanford	2-2	(38)
UC Davis	6-6	(25)
Colorado State	4-5	(26,30)
San Diego State	5-5	(43)
Navy	-	(29, 19, 32, 43)
Utah State	3-3	(25, 26)
UTSA	7-7	(25)
Texas State	4-4	(20)
Idaho	6-6	-
New Mexico St.	5-6	(36)
BYU	2-3	-
Louisiana Tech	7-7	(45)
Bowling Green	3-3	(36, 27)
(#) - field goal m	ade	

the fifth longest FBS consecutive converted field goals streak at 23... Holds seven and shares six San José State kick-scoring records... Singleseason school record holder for kick scoring points in a season... Shares the San José State single-game record of four field goals in a game and most 50-plus yard field goals in a season and a career (2)... 88.6 percent accuracy rate (39-of-44) for field goals heading into 2014... Is ranked on the San José State career lists third in scoring (210 points) and tied for second in field goals made (39) heading into the 2014 season... Won the placekicking job during 2012 fall camp... Signed with the program in February 2012... Can serve as a punter if needed... Named to the Lou Groza Collegiate Placekicker (2013 and 2014) and College Football Performance Awards Watch Lists (2013).

2013: Second-team All-Mountain West... Became the first San José State player to score 100 or more points in a season twice in a career with his 105 points... Fourth nationally in field goals made per game (1.8/game)... 39th nationally and second in the Mountain West in field goal accuracy (81.5 percent)... 22nd nationally and second in the Mountain West in points scored per game...

Made his first six field goal attempts of the season to tie the FBS record of 23 consecutive field goals to start a career before missing a 42-yard try against Utah State (9/27)... Tied the school record for more 50 yard field goals in a season and a career with a 50-yarder at Hawai'i (10/5) and a career-best 51-yard threepointer at Nevada... Converted 22-of-27 field goal attempts including 8-of-10 from 40 or more yards... Tied a San José State record for most field goals of 40 or more yards in a game with kicks of 47, 44 and 50 at Nevada (11/16)... Had a streak of 40 consecutive PATs covering the end of the 2012 season into the 11th game of 2013.

2012: Named to the FWAA Freshman All-America team... Second-team All-WAC... Lou Groza Collegiate Placekicker Award semifinalist... One of two FBS kickers to make all his field goal tries in 2012 with 17-of-17... 105 points are the most scored by a San José State kicker in a season... First freshman and sec-



ond player in school history to score at least 100 points in a season... Point total ties for the fourth most points scored by a Football Bowl Subdivision freshman kicker in 2012... 51st nationally in scoring with 8.08 points per game average and tied for 36th nationally in field goals made per game... Second in the WAC in kick scoring points per game... Tied the San José State single-game record with four field goals in the Navy victory... A season long 45-yard field goal in the Louisiana Tech win (11/24)... Took over the punting chores in the Military Bowl victory (12/27) and averaged 40.0 yards per punt.

HIGH SCHOOL: A 2011 first-team District 6-5A selection for Trinity High in Euless, Texas (Coach Steve Lineweaver)... Converted 55-of-60 PAT tries and 8-of-11 field goals... Kicked a season-long 49-yard field goal... Made his only game-winning opportunity - a 37-yard field goal in overtime against Heritage of Colleyville (9/23/11) for a 38-35 victory...Two-sport letterwinner who set a school record with 19 goals in soccer as a junior.

MORE ON AUSTIN: A business finance major... First started focusing on football in 2009 when he enrolled in a kicking camp run by former Washington Redskins kicker Scott Blanton... The native of Newport Beach, Calif., was born on July 20, 1994.



	LOP	EZ'S CA	REER S	STATIS	ΓICS			
		FIE	LD GO	ALS				
	01-19	20-2	93	0-39	40-	49		50+
2012FR	1-1	8-8		5-5	3-	3		0-0
2013SO	<u>1-1</u>	5-7		6-7	8-1	10		<u>2-2</u>
CAREER	2-2	13-1	51	1-12	11-	13		2-2
		S	CORIN	G				
YEAR	X	P-XPA]	FG-FGA	1	Р	TS.	
2012FR	ĩ	54-57		17-17			105	
2013SO	3	39-40		<u>22-27</u>			105	
CAREER	9	93-97		39-44			210	
		P	UNTIN	G				
YEAR	NO.	YDS.	AVG.	LG	TB	F	С	I20
2012FR	5	200	40.0	59	1		1	0
	Γ	DEFENS	IVE STA	TISTIC	CS			
YEAR	Gι	T AT T	OTAL	TFL/Y	DS. S	SK	FF	FR
2012FR	13	0 1	1	0.0/	0	0	0	0

96 CEDRIC

Defensive End | 6-3 | 252 | JR | 2V Psychology Major Fremont, Calif.

Game-l	by-Ga Tackl	me in 20 les	11
Opponent	Solo	Assist	TFL
Stanford	2	1	
UCLA	0	3	
Nevada	0	2	
NMSU	0	2	0.5
Colorado State	e 1	0	
BYU	1	0	
Hawai'i	-	-	
Louisiana Tec	h 2	0	
Idaho	0	1	
Utah State	0	1	
Navy	0	2	
Fresno State	0	2	
Game-		me in 20	010
	Tackl		
Opponent		Assist	TFL
Alabama	0	0	
Wisconsin	0	1	
Southern Utal		0	
Utah	0	3	1.0
UC Davis	1	1	1.0
NT 1	-	- 1	
Nevada	3	1	
Boise State	1	0	
Boise State Fresno State	1 1	0	
Boise State Fresno State NMSU	1 1 0	0 2 4	
Boise State Fresno State	1 1	0	 1.0

Louisiana Tech

Idaho



AT SAN JOSÉ STATE: Third season with the Spartans... Played in 25 games with 11 starting calls in 2010 and 2011... Returns to the team after serving his church mission in five different cities in Texas... Signed with San José State in February 2010... LOW-see is the pronunciation of his last name.

2011: Played in 12 contests and was a starter the first two games of the season... Credited with 20 tackles for the season and a fumble recovery in the Hawai'i win (10/14)... Had a season high three assisted tackles in the UCLA game (9/10)... Was in on a tackle for loss in the New Mexico State win (9/24).

2010: One of six in the 2010 freshman signing class to start for the Spartans... Played in all 13 games... First start was in the

Southern Utah win (9/18) and started the next eight games... 26 tackles, 2.5 tackles for loss and 1.5 quarterback sacks... Was in on at least one tackle in 11 of the 13 games he played... Season-high four stops in the Nevada (10/9) and New Mexico State (10/30) games... First career quarterback sack against UC Davis (10/2) and added an assisted sack at Idaho (12/4).

0.5

HIGH SCHOOL: A football (Coach Ken Wittmer), basketball and volleyball letterwinner at Washington High in Fremont, Calif. ...Named to the *Contra Costa Times*' 2010 Cream of the Crop list for the top-20 high seniors in the East Bay... Two-time firstteam All-Mission Valley League defensive end and a first-team tight end as a junior... A three-year starter on the boys' volleyball team... First-team all-league outside hitter and his team's Most Valuable Player in 2009.

MORE ON CEDRIC: A psychology major... Enjoys long boarding and likes to play the piano... A cousin of former University of Minnesota quarterback Moses Alipate... Of Tongan descent who is a distant nephew of Queen Halaevalu Mata'aho... Came to the United States at age seven... Played rugby at an early age... Cedric was born in Auckland, New Zealand, on September 25, 1992.





LOU	JSI'S	CAR	EEF	R DEFEN	SIVE STAT	ISTI	CS	
YEAR	G	UT	AT	TOTAL	TFL/YDS.	SK	FF	FR
2010FR	13	10	16	26	2.5/11	1.5	1	0
2011SO	12	6	14	20	0.5/1	0.0	0	1
CAREER	25	16	30	46	3.0/12	1.5	1	1





Linebacker | 6-2 | 225 | SO | TR Business Mgmt. Information Systems Major San José, Calif.

AT SAN JOSÉ STATE: In his first season with the Spartans...A transfer from the University of San Diego... Competing for playing time at a linebacker position... Was in on two tackles and came up with an intercepted fumble in the 2014 Spring Game.

UNIVERSITY OF SAN DIEGO: Played in eight games in 2013... Was credited with seven tackles... Redshirted the 2012 season.

HIGH SCHOOL: Lettered in football (Coach Mike Janda) at Bellarmine Prep in San José, Calif.... A two-time West Catholic Athletic League honoree... A 2011 *San Francisco Chronicle* All-Metro honorable mention selection and second-team All-Central Coast Section pick by the *San José Mercury News* as a tight end.

MORE ON ALEX: A business management information systems major... Previously served as a Special Olympics volunteer... The native of Saratoga, Calif., was born on July 29, 1993.

Did You Know?

The following San José State players were named a Most Valuable Player in a bowl game:

2006 - Matt Castelo, LB, New Mexico Bowl Defensive MVP 2006 - James Jones, WR, New Mexico Bowl Offensive MVP 1990 - Sheldon Canley, RB, California Raisin Bowl MVP 1986 - Mike Perez, QB, California Bowl MVP



Cornerback | 6-0 | 175 | FR | HS Communication Studies Major San Bernardino, Calif.

AT SAN JOSÉ STATE: In his first season with the Spartans... Competing for playing time as a cornerback... Signed a National Letter-of-Intent in December 2013.

HIGH SCHOOL: A football (Coach Tony DiThomas), track and field and basketball letterwinner at Arroyo Grande High in San Bernardino, Calif... An All-San Andreas League selection his junior and senior seasons at both positions and an All-C.I.F. pick as a defensive back as a senior...Concluded his high school football career with an interception for the South team in the 2013 DB Guru Veterans Bowl in Fresno, Calif... Was a hurdler and a high jumper in track and field.

MORE ON MAURICE: A communication studies major... A cousin of former San José State University defensive back Damon Ogburn, Jr.... The native of San Bernardino, Calif., was born on March 2, 1996.



AT SAN JOSÉ STATE: In his first season with the Spartans... A transfer from the University of Arizona... Competing for playing time at a safety position.


UNIVERSITY OF ARIZONA: Played the 2012 season for the Wildcats... Appeared in 13 games and started the final four games of the season including the Gildan New Mexico Bowl win over Nevada (12/15)... Credited with 28 tackles for the season all coming in the final six games... Had a season-high nine stops and an assisted tackle for loss in the Utah win (11/17)... Was in on five tackles against Nevada... First major college fumble recovery led to an Arizona touchdown in the middle of the Wildcats' 26-point rally in the 39-36 win over USC (10/27).

HIGH SCHOOL: Lettered in football (Coach Nick Navarro) and basketball at St. Francis High School in Mountain View, Calif. ... Credited with 64 tackles and two interceptions as a senior.

MORE ABOUT VINCENTE: A communication studies major... One of his cousins is 2014 Green Bay Packers draft choice Davante Adams... The San José native was born on February 9, 1993.



MILES' CAREER DEFENSIVE STATISTICSYEARGUTAT TOTALTFL/YDS.FRINTDEF2012...FR131612280.5/1100



AT SAN JOSÉ STATE: In his first season with the Spartans... A candidate for playing time at safety when he reports for preseason drills.

HIGH SCHOOL: A safety and a quarterback at Bethel High in Vallejo, Calif. (Coach Jeff Turner)... A two-time, first team All Solano County Athletic League and all-area selection... Also lettered in track and field... A sprinter who finished third and fourth, respectively, in the 200 meters at the 2013 and 2014 Solano County Athletic League Outdoor Track and Field Championships... Was a 2013 Bethel High Scholar-Athlete.

MORE ON CHAD: A kinesiology major... Interested in pursuing an athletic training concentration... The native of Reno, Nev., was born on December 6, 1995.



AT SAN JOSÉ STATE: In his second season with the Spartans... Signed a National Letter-of-Intent in February 2013... A defensive line candidate... First joined the team for 2013 fall drills.

2013: Completed a redshirt season.

HIGH SCHOOL: Lettered in football (Coach Ryan Taggert), basketball and track and field at Simi Valley (Calif.) High... Credited with 138 tackles and 12 quarterback sacks in his two varsity seasons... A 2012 first-team All-Ventura County and a two-time All-Miramonte League selection... Concluded his career playing in the 2012 Cal State all-star game in Visalia, Calif., and the 2013 Plays and Grades all-star game in Westlake Village, Calif. ... Was a shot put and discus thrower on the track and field team as a freshman and a sophomore.

MORE ON TRAVIS: A kinesiology major... The native of Oxnard, Calif., was born on July 7, 1995.





Cornerback | 5-11 | 173 | SO | SQ Communication Studies Major San Marcos, Calif.

AT SAN JOSÉ STATE: In his third season with the Spartans... Competing for playing time at a cornerback spot... First joined the team for 2012 preseason drills after signing with the program in February 2012.

2013: Did not have any game action.

2012: Completed a redshirt season.

HIGH SCHOOL: A 2011 second-team All-C.I.F. selection for Mission Hills High in San Marcos, Calif. (Coach Chris Hauser)... Also named his team's Defensive Player of the Year and was a first-team All-North County League choice as a senior... Played in the 2012 California Prep All-Star game matching top players from San Diego and Los Angeles counties... Two-sport athlete also was a sprinter on the track and field team.

MORE ON MILES: Communication studies major... Lists Menace To Society, Scarface and Pulp Fiction among his favorite movies... The native of La Mesa, Calif., was born on January 15, 1994.



AT SAN JOSÉ STATE: In his second season with the Spartans... Signed a National Letter-of-Intent in February 2013... A running back hopeful in 2014 with freshman status.

2013: Began preseason drills as a two-way prospect, but settled into a safety role quickly... Played in the first two games of the season as a safety and special teams contributor... Was credited with a tackle in the Sacramento State win (8/29)... Did not play the remainder of the season due to an injury.

HIGH SCHOOL: Two-time CalHiSports all-state player for Del Oro High in Loomis, Calif. (Coach Casey Taylor)... Rushed for 3,456 yards and 42 touchdowns in three seasons... Gained 1,545 yards as a senior and 1,662 yards as a junior... Averaged 17.9 yards a reception and caught four touchdown passes... A defensive back credited with 11.0 tackles for loss and 6.0 quarterback sacks his junior season and returned two interceptions for touchdowns as a senior... Senior honors include CalHiSports first-team



all-state multi-purpose back, second-team all-state and first-team All-NorCal running back by MaxPreps.com, the 2012 *Sacramento Bee* Player of the Year and the Most Valuable Player of the Sierra Foothill League for the second time... A CalHiSports.com all-state underclass running back and a *Sacramento Bee* All-Metro selection... Scored two touchdowns in the December 2012 Optimist All-Star Game in Loomis, Calif. ... The U.S. Player of the Game in 2013 International Bowl in Austin, Texas as a member of Team USA Under-18 squad... Rushed for 238 yards on 32 carries and scored three touchdowns in the USA's 29-14 win over Canada... Two-sport letterwinner was a sprinter and long jumper in track and field.

MORE ON BRANDON: A kinesiology major... Interested in a high school teaching and/or football coaching career... The native of Northridge, Calif., was born on March 10, 1995.



MONROE'S CAREER DEFENSIVE STATISTICSYEARGUTAT TOTALTFL/YDS.SKINTDEF2013...Redshirt21010.0/000

45 LEMAKI MUSIKA



Defensive End | 6-1 | 262 | SO | SQ Communication Studies Major Milpitas, Calif.

AT SAN JOSÉ STATE: In his third season with the Spartans... Heads into the 2014 preseason drills as a defensive end candidate... First joined the team for 2012 Spring practice.

2013: Played in the final two games of the season as a reserve defensive lineman... Was not credited with any tackles.

2012: Finished the season as a redshirt... Entertained hotel guests playing the piano during the week of the Military Bowl.

HIGH SCHOOL: A *San José Mercury News* two-time first-team All-Central Coast Section selection... Credited with 150 tackles, 4.0 quarterback sacks and 3 pass interceptions in his senior season for Milpitas (Calif.) High (Coach Kelly King)... The 2010 De Anza League Defensive Player of the Year and a *San Francisco Chronicle* All-Metro honorable mention honoree... A second-team All-Metro pick and shared the De Anza League Junior of the Year Award... Played in the 2011 Charlie Wedemeyer All-Star Game in San José... Three-sport letterwinner also played one season of basketball and was a shot put and discus thrower on the track and field team.

MORE ON LEMAKI: A communication studies major... Older brother, Siua Musika, was a starting defensive tackle at the University of Idaho during the 2004 through 2007 seasons... Sister, Louisa Musika, was a two-time NCAA Division II All-America discus thrower for the San Francisco State track and field teams from 2009 through 2012... Can play the guitar, piano, drums, ukulele and bass... Performs in the 10-member Assembly of God church band, Remnant, which has toured California... The native of Riverside, Calif., was born on August 15, 1993.



MUSIKA'S CAREER DEFENSIVE STATISTICSYEARGUTAT TOTALTFL/YDS.SKINTDEF2012...Redshirt2000.0/000



AT SAN JOSÉ STATE: In his first season with the Spartans... Signed a National Letter-of-Intent in February 2014... Slated for duty at center when he joins the team for 2014 fall drills.

HIGH SCHOOL: A 2013 CalHiSports.com third-team all-state selection for Valley Christian High in San José, Calif. (Coach Mike Machado)... Also named the 2013 West Catholic Athletic League Most Valuable Offensive Lineman, *San Francisco Chronicle* first-team All-Metro and *San José Mercury News* first-team All-Central Coast Section honoree as a senior... Began his high school career playing center as a sophomore before moving to left tackle his junior season.



MORE ON CHARLES: Plans to major in justice studies... Interested in pursuing a law enforcement career with the F.B.I. or the U.S. marshals... Enjoys camping, fishing and duck hunting... The San José native was born on November 19, 1995.



AT SAN JOSÉ STATE: Third season with the Spartans... First joined the team for 2012 preseason drills... Originally an offensive line candidate... Moved to the defensive line during 2013 Spring practice.

2013: Did not see any game action.

2012: Completed the season as a redshirt.

HIGH SCHOOL: Lettered in football (Coach Oscar Caballero) at Willow Glen High in San José... Was a second-team Blossom Valley Athletic League lineman during his high school career.

MORE ON NICK: Has not declared a major... Interested in becoming a firefighter or working for the Highway Patrol... Enjoys water skiing... Played for the Bellarmine Rugby Club of San José... The San José native was born on February 24, 1994.



AT SAN JOSÉ STATE: In his second season with the Spartans... First joined the team for 2013 fall preseason practice... Competing for playing time as a linebacker.

2013: Completed a redshirt season.

HIGH SCHOOL: Lettered in football (Coach Jay Braun) at Oak Grove High in San José... Led the team averaging 8.6 tackles per game and 0.6 sacks per contest as a senior... Also was a member of the basketball and track and field teams.

MORE ON WILLIAM: A liberal studies major... Would like to become a police detective... His older brother, Onyeka Ossai, was a linebacker on the 2001, 2002 and 2003 San José State football teams... The native of San José, Calif., was born on August 14, 1995.





Wide Receiver | 6-3 | 181 | JR | SQ Communication Studies Major Visalia, Calif.

AT SAN JOSÉ STATE: In his fourth season with the Spartans... Played in four games his first two active seasons... A wide receiver hopeful.

2013: Saw action in the Colorado State (10/12) and Fresno State (11/29) contests as a reserve wide receiver... Finished the season without a pass reception.

2012: Appeared in the UC Davis (9/8) and San Diego State (9/22) games... No receptions during the season.

2011: Completed a redshirt season.

HIGH SCHOOL: Lettered in football (Coach John Yabasile), basketball and track and field for Redwood High in Visalia, Calif. ... A two-time, first-team all-league and all-county selection... Caught 72 passes for 1,733 yards and 17 touchdowns his final two varsity seasons... Also played free safety and was his team's kickoff return specialist as a senior... Concluded his high school career playing in the Tulare County All-Star Game.

MORE ON K.C.: A communication studies major... A nephew of one-time San José State linebacker Landon Shaver... The native of Visalia, Calif., was born on November 3, 1992.

98 TONY POPOVICH

Defensive End | 6-2 | 285 | JR | 2V Communication Studies Major Kentfield, Calif.

Game-by	/-Gam	ne in 2013	3
	Fackle	s	
Opponent	Solo	Assist	TFL
Sacramento State	2	2	
Stanford	1	1	
Minnesota	0	3	
Utah State	0	2	
Hawai'i	2	0	
Colorado State	1	0	
Wyoming	0	1	
UNLV		DNP	
San Diego State		DNP	
Nevada		DNP	
Navy		DNP	
Fresno State		DNP	

AT SAN JOSÉ STATE: In his fourth season with the Spartans... 19 games played and six starts heading into the 2014 season... One of 11 returning starters on the defensive side of the ball... Slated for duty as a defensive end... One of 10 Spartans honored in 2012 on National Student-Athlete Day by the National Consortium for Academics & Sports... Signed in February 2011.



Game-by	/-Gam	e in 2012	2	
1	Fackle	s		
Opponent	Solo	Assist	TFL	
Stanford	-	-		
UC Davis	0	1		
Colorado State	-	-		
San Diego State	-	-		
Navy	1	0	1.0	
UTSA	0	1		
Texas State	-	-		
Idaho	-	-		
New Mexico Stat	e 0	1		
BYU	-	-		
Louisiana Tech	-	-		
Bowling Green	-	-		

2013: Played in the first seven games and was a starting defensive tackle in six of those contests... Missed the final five games due to an injury... Was in on 15 tackles with at least one stop in each game played... Had a seasonhigh four tackles and a blocked field goal try in the season-opening Sacramento State win. (8/29).

2012: Played in 12 games as a reserve defensive end and special teams contributor... Credited with four tackles, a quarterback sack and a fumble recovery... Was in on a tackle in the UC Davis (9/8), Navy (9/29), UTSA (10/22) and New Mexico State (11/10) victories... His one quarterback sack came at Navy... Primarily a punt protector on special teams... Fumble recovery after a San José State punt led to a field goal in the 38-34 win over San Diego State (9/22).

2011: Completed a redshirt season.

HIGH SCHOOL: A two-time CalHiSports.com first-team allstate selection for small-sized schools for Marin Catholic High in Kentfield, Calif. (Coaches Mazi Moayed and Ken Peralta) ... Credited with 81 tackles, 15 tackles for loss, 15 quarterback sacks, three forced fumbles and two fumble recoveries in 2010... Named the 2010 Marin County League Lineman of the Year, the *Marin Independent Journal* Defensive Player of the Year and was a *San Francisco Chronicle* All-Metro first-team selection... Secondteam All-Metro honors as a junior.

MORE ABOUT TONY: A communication studies major... Interested in a career as a police officer... Enjoys the music of Hank Williams... The native of Upland, Calif., was born on September 23, 1992.



POPOVICH'S CAREER DEFENSIVE STATISTICS								
YEAR	G	UT	AT 1	TOTAL	TFL/YDS.	SK	FF	FR
2011Redsh	irt							
2012FR	12	1	3	4	1.0/9	1	0	1
2013SO	<u>7</u>	<u>6</u>	<u>9</u>	<u>15</u>	0.0/0	<u>0</u>	<u>0</u>	0
CAREER	19	7	12	19	1.0/9	1	0	1

8 JIMMY PRUITT

Cornerback | 6-0 | 194 | JR | 2V Communication Studies Major San Diego, Calif.



Game-by-Game in 2013 Tackles									
Opponent Solo Assist INT									
Sacramento State	e 2	0							
Stanford	3	3							
Minnesota	2	3							
Utah State	3	2							
Hawai'i	3	0							
Colorado State	1	4	1						
Wyoming	2	1							
UNLV	2	1							
San Diego State	1	3							
Nevada	4	5							
Navy	0	2							
Fresno State	3	2							
Game-by-Game in 2012									
Tackles									
			<u> </u>						
Opponent		s	INT						
Opponent Stanford	Tackle	s							
Opponent	Tackle Solo	s Assist							
Opponent Stanford	Tackles Solo 1	s Assist 0							
Opponent Stanford UC Davis Colorado State San Diego State	Tackles Solo 1 3 3 1	s Assist 0 1							
Opponent Stanford UC Davis Colorado State	Tackles Solo 1 3 3 1 2	s Assist 0 1 1							
Opponent Stanford UC Davis Colorado State San Diego State Utah State UTSA	Tackles Solo 1 3 3 1 2 5	s Assist 0 1 1 0 0 0 0							
Opponent Stanford UC Davis Colorado State San Diego State Utah State UTSA Texas State	Tackles Solo 1 3 3 1 2 5 1	Assist 0 1 1 0 0							
Opponent Stanford UC Davis Colorado State San Diego State Utah State UTSA	Tackles Solo 1 3 1 2 5 1 2 2	s Assist 0 1 1 0 0 0 0							
Opponent Stanford UC Davis Colorado State San Diego State Utah State UTSA Texas State	Tackle: Solo 1 3 1 2 5 1 2 5 1 2 2 te 7	s Assist 0 1 1 0 0 0 0 1							
Opponent Stanford UC Davis Colorado State San Diego State Utah State UTSA Texas State Idaho New Mexico Sta BYU	Tackle: Solo 1 3 1 2 5 1 2 5 1 2 5 1 2 5 5 5	s Assist 0 1 1 0 0 0 0 1 1							
Opponent Stanford UC Davis Colorado State San Diego State Utah State UTSA Texas State Idaho New Mexico Sta	Tackles Solo 1 3 1 2 5 1 2 5 1 2 2 te 7 5 2	s Assist 0 1 1 0 0 0 1 1 1 1							
Opponent Stanford UC Davis Colorado State San Diego State Utah State UTSA Texas State Idaho New Mexico Sta BYU	Tackle: Solo 1 3 1 2 5 1 2 5 1 2 5 1 2 5 5 5	s Assist 0 1 1 0 0 0 0 1 1 1 1 1	INT 						

AT SAN JOSÉ STATE: In his third season with the Spartans... Tops the opening fall depth chart at a cornerback position... Returning starter in the defensive secondary... A starter as a cornerback in 2012 and a safety in 2013... 24 games played with 15 starting assignments... Only player on the team with at least one tackle in 20 or more consecutive games played... Signed with the program in February 2012.

2013: Moved from cornerback to safety... Appeared in 12 games and started 11 times... Sixth on the team with 52 tackles... Notched his career high of nine tackles at Nevada (11/16)... One interception of the season prevented a possible touchdown and preceded a second-half gametying touchdown drive in the

Colorado State win (10/12)... Was in on an assisted tackle for loss came in the UNLV win (11/2).

2012: Played in 12 games and started four times... A cornerback who increased his playing time as the season evolved... Three of his four starts occurred in the final four games... 41 tackles including a season-high eight in the New Mexico State victory (11/10)... Led the team with 12 pass break ups... His one interception of the season saved a possible touchdown in the BYU victory (11/17)... Tied for second on the team and 42nd nationally with three forced fumbles... Third in the WAC and was the San José State team leader in passes defensed (1.00/game).

HIGH SCHOOL: A two-time first-team All-C.I.F. San Diego Section Division II, first-team All-Grossmont Hills League and All-East County player for Helix High of San Diego, Calif.



(Coach Troy Starr)... Intercepted five passes in each of the last two seasons... Returned three of these 10 interceptions for touchdowns... As a wide receiver, 60 career receptions for 993 yards and 16 touchdowns in two varsity seasons.

MORE ABOUT JIMMY: A communication studies major... Enjoys the music of Tiga, E-40 and Lil Wayne... The native of San Diego, Calif., was born on November 28, 1992.



PRU	TT'S	CA	REE	R DEFEN	SIVE STAT	IST	CS	
YEAR	G	UT	AT	TOTAL	TFL/YDS.	SK	INT	DEF
2012FR	12	34	7	41	2.0/4	0.0	1	11
2013SO	<u>12</u>	<u>26</u>	<u>26</u>	<u>52</u>	0.5/1	0.0	1	3
CAREER	24	60	33	93	2.5/5	0.0	2	14



AT SAN JOSÉ STATE: In his first season with the Spartans... Signed a National Letter-of-Intent in February 2014... Begins his college career competing for playing time at a safety position.

HIGH SCHOOL: A 2013 second-team Los Angeles all-city choice from Narbonne High in Harbor City, Calif. (Coach Manuel Douglas)... Credited with 80 tackles, 3.0 quarterback sacks, two forced fumbles and five interceptions in his senior season... 51 tackles, two interceptions and three pass break-ups as a junior... A 2012 second-team Daily Breeze all-area and second-team All-Marine League pick... Played in the January 2014 B2G West Coast Bowl in Redondo Beach, Calif.

MORE ABOUT KHALIL: Has not declared major... Donald Brown, his dad, was a cornerback for the University of Oregon during the 1982, 1983, 1985 and 1986 seasons... The native of Corona, Calif., was born on December 6, 1995.





Quarterback | 5-10 | 185 | SO | HS Communication Studies Major San José, Calif.

AT SAN JOSÉ STATE: In his first season with the Spartan football team... Listed as a quarterback... Attempting to be the first San José State athlete in 17 years to play football and baseball in the same academic year... Played on the 2013 and 2014 San José State baseball teams... Was an outfielder and designated hitter.

HIGH SCHOOL: A football (Coach Oscar Caballero) and baseball letterwinner at Willow Glen High in San José... Completed 60.6 percent of his passes for 2,111 yards and 19 touchdowns and ran for 692 yards and nine touchdowns in 10 games as a senior in 2011... Also shared the placekicking duties converting 13-of-20... A first-team all-league and second All-*Mercury News* Central Coast Section honoree... Batted .324 as a junior and .394 as a senior on the baseball team...

MORE ABOUT MITCH: A communication studies major... Is interested in a firefighting career... Enjoys playing golf... The native of San José, Calif., was born on January 4, 1994.

22 HECTOR ROACH

Linebacker | 6-1 | 222 | JR | 1V Communication Studies Major Stockton, Calif.

Game-by-Ga	ame in	2013
Opponent	Solo	Assist
Sacramento St.	0	1
Stanford	-	-
Minnesota	DNP	
Utah State	DNP	
Hawai'i	DNP	
Colorado State	-	-
Wyoming	-	-
UNLV	DNP	
San Diego State	DNP	
Nevada	DNP	
Navy	7	4
Fresno State	-	-

AT SAN JOSÉ STATE: In his third season as a linebacker with the Spartans... Signed with the program in February 2011... Played in 16 games with three starts heading into the 2014 season.

2013: Saw action in six games and was a starter against Navy (11/21)... Had a single-game career high of 11 tackles and a tackle for loss against Navy... Had 12 tackles for the season.

2012: Played in 10 games and credited with seven tackles... A starting linebacker in the Idaho (11/3) and BYU (11/17) wins... A pass interception in the UC Davis victory... Season-high three stops in the BYU triumph.

HIGH SCHOOL: Played two seasons (Coach Andre Horace) at Edison High in Stockton, Calif... Credited with 53 tackles and



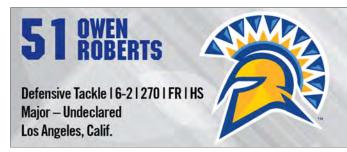
Game-by-Game in 2012 Tackles							
Opponent	Solo	Assist					
UC Davis	-	-					
Colorado State	-	-					
San Diego State	-	-					
Utah State	0	1					
UTSA	-	-					
Texas State	-	-					
Idaho	0	1					
BYU	0	3					
Louisiana Tech	0	2					

two fumble recoveries his senior season.

MORE ABOUT HECTOR: A communication studies major... Hector was born on April 26, 1993.



ROACH'S CAREER DEFENSIVE STATISTICS								
YEAR	G	UT	AT	TOTAL	TFL/YDS	SK	INT	DEF
2012FR	10	0	7	7	0.0/0	0	1	0
2013SO	6	7	5	<u>12</u>	1.0/1	0	<u>0</u>	<u>0</u>
CAREER	16	7	12	19	1.0/1	0	1	0



AT SAN JOSÉ STATE: In his first season with the Spartans... Signed a National Letter-of-Intent in February 2014... Competing for a position in the defensive line.

HIGH SCHOOL: Lettered in football (Coach Manuel Douglas) and basketball at Narbonne High in Harbor City, Calif. ... The 2013 Los Angeles all-city selection and the Marine League Lineman of the Year... Credited with a team-best 15.0 tackles for loss, 12.0 quarterback sacks and six forced fumbles as a senior... Was an offensive guard primarily his junior season and received second-team all-league honors... Played in the 2014 B2G West Coast Bowl in Redondo Beach, Calif.

MORE ON OWEN: Considering majoring in communication studies... Interested in becoming a sports broadcaster... Likes the broadcast work of Michael Irvin and Warren Sapp... The native of Los Angeles was born on January 19, 1996.



Running Back | 5-10 | 200 | FR | HS Business Mgmt. Information Systems Major Elk Grove, Calif.

AT SAN JOSÉ STATE: In his first season with the Spartans... First joined the team for 2014 spring practice... Competing for a playing time at running back... Gained 12 yards on three carries in the 2014 Spring Game.

HIGH SCHOOL: Lettered in football (Coach Mike Johnson) at Franklin High in Elk Grove, Calif. ... Rushed 115 times for 652 yards and eight touchdowns and was in on 49 tackles and 5.0 quarterback sacks his senior season helping his team to a 12-1 win-loss record... Gained 213 yards and rushed for four touchdowns as a junior... Second on the team in rushing as a sophomore gaining 513 yards, averaging 7.5 yards a carry and scoring five times.

MORE ON STEVEN: A business management information systems major... The Sacramento, Calif., native was born on January 19, 1996.



AT SAN JOSÉ STATE: In his second season with the Spartans... Massive lineman signed a National Letter-of-Intent in February 2013... Competing for playing time at right guard.

2013: Completed a redshirt season.

HIGH SCHOOL: Lettered in football (Coach Mike Dimino) and track and field at Del Campo High in Fair Oaks, Calif. ... MaxPreps.com's Capital Valley League Offensive Lineman of the Year and a *Sacramento Bee* first-team All-Metro selection in 2012 helping his team to an undefeated league record... Also was an all-league honoree as a junior... Completed his high school career playing in the 2012 Optimist All-Star Football Game in Loomis, Calif. ... A shot put and discus thrower for the track and field team as a sophomore and a junior... His league's discus champion in 2012.

MORE ON A.J.: A psychology major... Would like to become a forensics psychologist.... The native of Long Beach, Calif., was born on September 28, 1994.





77 EVAN SARVER

Offensive Tackle | 6-5 | 290 | SO | 1V Mechanical Engineering Major Queen Creek, Ariz.



2013 San José State

Scholar-Athlete

AT SAN JOSÉ STATE: Third season with the Spartans... Begins 2014 fall drills topping the depth chart at right tackle... Capable of playing either tackle position... A 2013 San José State Scholar-Athlete and an Academic All-Mountain West honoree... Signed with the program in February 2012.

2013: A reserve offensive tackle that played in all 12 games... Played in

the offensive line during kick-scoring opportunities.

2012: Completed the season as a redshirt.

HIGH SCHOOL: A left tackle for the Basha High of Chandler, Ariz., team (Coach Bernie Busken) that won nine games each of his two varsity seasons... A 2011 Big 25 team selection by the Arizona Football Coaches Association... A team captain as a senior, he was a second-team all-region choice as a junior.

MORE ON EVAN: A mechanical engineering major... Interested in a career that deals in alternative and/or renewable energy... A two-year member of the National Society of High School Scholars... The native of Mesa, Ariz., was born on November 27, 1993.



Did You Know?

On November 12, 1955, San José State played at Washington State before an official paid attendance of 1. Due to a snow storm in the Pullman, Wash., area, game officials decided to let all spectators in for free. One person insisted on paying for his admission. The game ended in a 13-13 tie.

55 Moses Saucedo

Linebacker | 6-0 | 225 | JR | 1V Communication Studies Major Los Angeles, Calif.

Game-by-Game in 2013 Tackles							
			TEI				
Opponent		Assist	TFL				
Sacramento State	e 2	6	1.0				
Stanford	1	1					
Minnesota	1	1					
Utah State	-	-					
Hawai'i	1	0					
Colorado State	-	-					
Wyoming	0	1					
UNLV	0	1					
San Diego State	2	1					
Nevada	5	0					
Navy	-	-					
Fresno State	-	-					



AT SAN JOSÉ STATE: Third season with the Spartans... Tops the opening fall depth chart at a linebacker position... His five tackles in the 2014 Spring Game was third best by all defensive players.

2013: Played in all 12 games and was a starter four times... Started the first two games of the season and the San Diego State (11/2) and Nevada (11/9) contests... Credited

with a season-high eight tackles his only tackle for loss for the year in the season-opening win over Sacramento State (8/29)... Was in on his season-best five unassisted tackles at Nevada (11/16)... Also saw action on special teams.

2012: Did not see any game action.

2011: Completed a redshirt season.

HIGH SCHOOL: A two-time first-team Los Angeles all-city player at Garfield High (Coach Lorenzo Hernandez) in Los Angeles, Calif. ... Credited with 39.5 quarterback sacks and 10 forced fumbles in his three varsity seasons... The 2010 Los Angeles City Section Defensive Lineman of the Year after recording 19 quarterback sacks and 92 tackles his senior season... Was named the Eastern League Defensive Player of the Year for 2009 after getting credit for 84 tackles, 12.5 quarterback sacks, five forced fumbles and a fumble recovery.

MORE ON MOSES: A communication studies major... Enjoys playing fantasy football... The Los Angeles native was born on July 26, 1993.





SAUCEDO'S CAREER DEFENSIVE STATISTICS								
YEAR	G	UT	AT T	TOTAL	TFL/YDS	SK	FR	DEF
2011Redsł	nirt							
2012FR	0	-	-	-	/-	-	-	-
2013SO	12	12	11	23	1.0/2	0.0	0	0

72 WES SCHWEITZER



Offensive Tackle | 6-5 | 281 | JR | 2V Chemistry Major Scottsdale, Ariz.



2012 Academic All-WAC

2012 & 2013 San José State Scholar-Athlete

AT SAN JOSÉ STATE: Fourth season with the Spartans... Returning starter at left tackle... 19 games played with 13 starting assignments heading into 2014... Has experience playing left and right tackle... One of 10 San José State football players honored in 2012 on National Student-Athlete Day by the National Consortium for Academics & Sports... A twotime academic all-conference honoree... A two-time San José State University Scholar-Athlete.

2013: One of three offensive linemen to play and start all 12

games... Key member of an offensive line that helped set a school record 493.2 yards of total offense per game... Provided consistent pass protection that allowed one sack every 23.6 pass attempts - an improvement of 5.6 more passes between sacks compared to 2012... Run blocking helped the team average 0.5 yards more per rush compared to the previous season.

2012: Played in seven games and was a starter at left tackle for the Colorado State victory (9/22)... Named the team's Scholar-Athlete at the team's annual awards banquet.

2011: Completed a redshirt season.

HIGH SCHOOL: A versatile offensive lineman at Chaparral High in Scottsdale, Ariz. (Coach Charlie Ragle)... Teams posted a combined 27-1 win-loss record in 2009 and 2010 Class 5A2 competition... As a senior, was an all-state selection by multiple outlets and was a first team all-city and all-region player... Twosport letterwinner advanced to the 2010 Arizona state wrestling championships competing in the 189-pound division.

MORE ON WES: A chemistry major with a goal of being a premed student... Served two summer internships at San José State studying the effects of atmospheric chemistry... The native of Scottsdale, Ariz., was born on September 11, 1993.



43 SMITH Running Back | 6-2 | 231 | SO | 1V Business Finance Major

Los Gatos, Calif.

AT SAN JOSÉ STATE: In his third season with the Spartans... Found a home as a running back in 2013 and is a returning

2013 Academic All-Mountain West 2013 San José State Scholar-Athlete

Game-by-Game in 2013							
F	Rushing	5					
Opponent	No.	Yds.	TD				
Sacramento St.	-	-					
Stanford	-	-					
Minnesota	1	4	0				
Utah State	1	0	0				
Hawai'i	1	-1	0				
Colorado State	-	-					
Wyoming	1	1	0				
UNLV	-	-					
San Diego State	-	-					
Nevada	-	-					
Navy	-	-					
Fresno State	-	-					

starter at one of the two positions... Was moved from linebacker to running back following 2013 spring practice... First joined the team for 2012 preseason drills... A 2013 Academic All-Mountain West honoree and a 2012-13 San José State Scholar-Athlete.

2013: Earned the number-one fullback role during preseason drills... Played in all 12 games... Officially a starter three times... Effective blocker for a ground game with each of the four backs averaging over 4.0 yards per carry... Carried the ball four times for four vards... Caught five passes for 49 yards and a touchdown ... Scored a touchdown or gained a first down in five of the nine times he caught the ball ... Rushed for first downs at Minnesota and

hauled in passes that became first downs at Stanford, Colorado State and Nevada... Scored in the Wyoming win (10/26) on a 3-yard reception... Had a season-high two catches in the Colorado State victory (10/5)... Also credited four tackles for the season on turnovers and special teams play.



Game-by-Game in 2013 Receiving								
Opponent	No.	Yds.	TD					
Sacramento St.	-	-						
Stanford	1	7	0					
Minnesota	-	-						
Utah State	-	-						
Hawai'i	-	-						
Colorado State	2	19	0					
Wyoming	1	3	1					
UNLV	-	-						
San Diego State	-	-						
Nevada	1	20	0					
Navy	-	-						
Fresno State	-	-						

2012: Completed the season as a redshirt.

HIGH SCHOOL: A 2011 CalHiSports.com first-team all-state choice for Los Gatos (Calif.) High (Coach Butch Cattolico)... Credited with 152 tackles and three forced fumbles for the California Division II champions... Also rushed for 312 yards and five TDs on 48 carries... A San Francisco Chronicle first-team

All-Metro and a first-team All-Central Coast Section pick... The 2010 Most Valuable Defensive Player of the DeAnza League and a second-team All-Central Coast Section choice.

MORE ON SHANE: A business finance major... The native of Santa Clara, Calif., was born on August 21, 1993.



SMITH'S CAREER STATISTICS RUSHING							
YEAR	G	NO.	YDS.	AVG.	TL)	LG
2012Redsh	irt						
2013FR	12	4	4	1.0	(0	4
		R	ECEIVIN	IG			
YEAR		NO.	YDS.	AVG.	TL)	LG
2013FR		5	49	9.8		1	20
		DEFENS	SIVE STA	TISTICS			
YEAR	G	UT AT	TOTAL	TFL/YDS.	SK	INT	DEF
2013FR	12	2 2	4	0.0/0	0	0	0

Did You Know?

Among the youngest players to start in a San José State football game:

- Heshimu Colar, CB, 17 years, 11 months, 2 days on September 17, 1988
- Abdul-Salam Noah, DT, 17 years, 11 months, 27 days on September 14, 1996
- Adonis Davis, DT, 18 years, 1 day on October 28, 2006
- Chris Feesago, OG, 18 years, 21 days on September 5, 1998
 John Booker, OG, 18 years, 1 month, 21 days on November
- 13, 2004



AT SAN JOSÉ STATE: In his first season with the Spartans... First joined the team for 2013 spring practice... Had two catches for 18 yards in the 2014 Spring Game... Challenging for playing time in the wide receiver rotation.

2013: Completed a redshirt season.

HIGH SCHOOL: Lettered in football (Coach Steve Lo) and track and field at Gilroy (Calif.) High School... Caught 76 passes for 1,477 yards and 15 touchdowns as a senior in 2011... A jumper and a sprinter on the track and field team... Raced in the 100, 200, long jump, 4x100 relay and 4x400 relay at the California state track and field championships... Career best times of 10.66 in the 100 and 21.64 in the 200 meters... Named the *San José Mercury News*' 2011 Track and Field Boys' Athlete of the Year.

MORE ON JOURDAN: Has not declared a major... The San José native was born on April 10, 1994.



AT SAN JOSÉ STATE: In his first season with the Spartans... Expected to compete for playing time at right tackle when he joins the team for 2014 preseason drills... Signed a National Letter-of-Intent in February 2014.

HIGH SCHOOL: A two-time All-Marmonte League West selection for Thousand Oaks (Calif.) High (Coach Mike Leibin)... honorable mention accolades as a junior... Concluded his high school career playing in the Ventura County All-Star Game in Moorpark, Calif. ... Also lettered in lacrosse as a freshman.

MORE ON MATT: Has plans to major in computer engineering... Is interested in pursuing a career working in Silicon Valley.... Built his own personal computer... Enjoys playing street hockey and fishing... Was a youth football official in the Thousand Oaks area... Blink-182, Hands Like Houses and Sum 41 are three of his favorite bands... The Thousand Oaks native was born on October 19, 1995.







Punter | 6-1 | 193 | FR | RS Engineering Major Sammamish, Wash.


AT SAN JOSÉ STATE: In his second season with the Spartans... First joined the program for 2013 preseason drills... Competing for the punting position.

2013: Completed a redshirt season.

HIGH SCHOOL: A punter and placekicker for two seasons at Eastlake High in Sammamish, Wash. (Coaches Pat Parnell, Gene Dales)... Honorable mention 4A Kingco punter... Averaged close to 42 yards a punt and was 3-of-4 kicking field goals... Credited with 14 touchbacks as the team's kickoff specialist in 2012.

MORE ON ZACH: An engineering major... A second-generation college kicker... His dad, Larry Steinberg, was a four-year letterwinner (1986-89) and the number-one placekicker at Kent State from 1986 through 1988... Dad's marks (69-of-72 PAT's and 17-of-36 FG's) still rank him fourth for PAT's converted and seventh for FG's made in a career, respectively, at the school... The Cincinnati, Ohio native was born on February 28, 1995.





Defensive Tackle | 6-3 | 252 | S0 | SQ Business Administration Major Fontana, Calif.

Game-by-Game in 2013									
Opponent	Solo	Assist							
Sacramento St.	DNP								
Stanford	DNP								
Minnesota	DNP								
Utah State	DNP								
Hawai'i	DNP								
Colorado State	DNP								
Wyoming	3	1							
UNLV	-	-							
San Diego State	-	-							
Nevada	DNP								
Navy	DNP								
Fresno State	-	-							

AT SAN JOSÉ STATE: In his second season with the Spartans... A candidate for playing time as a defensive tackle... Signed a National Letter-of-Intent in February 2013.

2013: Played as a reserve defensive lineman in four conference games all in the second half of the season... Had his season total of four tackles all in the Wyoming win (10/26).

HIGH SCHOOL: A football (Coach

Cesar Villalobos), basketball and track and field letterwinner at Summit High in Fontana, Calif. ... Versatile football player who saw action as a defensive end, tight end and offensive tackle during his three varsity seasons... A three-time All-Sunkist League choice ... Second-team All-San Bernardino County choice as a senior... All-C.I.F. honoree as a junior... Concluded his high school career playing in the 2013 Inland Empire All-Star Game in Corona, Calif.

MORE ON KEENAN: A business administration major... The native of Fontana, Calif., was born on July 6, 1995.

SYKES' CAREER DEFENSIVE STATISTICS								
YEAR	G	UT	AT	TOTAL	TFL/YDS	SK	FR	DEF
2013FR	4	3	1	4	0.0/0	0	0	0



Linebacker | 6-1 | 229 | SO | 1V Justice Studies Major Palmdale, Calif.

2013 College Football News All-Freshman Team Honorable Mention

> 2013 San José State Scholar-Athlete

Game-by-Game in 2013 Tackles											
Opponent	Solo	Assist	TFL								
Sacramento Stat	е	DNP									
Stanford	4	5									
Minnesota	3	7									
Utah State	1	7									
Hawai'i	8	0	2.0								
Colorado State	10	2	2.0								
Wyoming	3	1									
UNLV	5	7	2.0								
San Diego State	4	3	1.5								
Nevada	3	1									
Navy	3	5	1.0								
Fresno State	5	3	2.0								

AT SAN JOSÉ STATE: In his third season with the Spartans... A returning starter that tops the opening fall depth chart at a linebacker position... Signed with San José State in February 2012 as a quarterback/linebacker hopeful... Rated a three-star prospect by Scout.com and ESPN.com... A 2012-13 San José State Scholar-Athlete.

2013: Played in 11 games and started eight times... A *College Football News* All-Freshman Team honorable mention linebacker...Second on the team in tackles with 90... Recorded his season-high 12 tackles in the Colorado State (10/12) and UNLV (11/2) victories... Three double-figure tackle games for the season starting with 10 at Minnesota (9/21)... Topped the Spartans

and was 10th in the Mountain West with 10.5 tackles for loss... 9.5 of his tackles for loss came during conference action... Had four games with a season-high 2.0 tackles for loss starting with the Hawai'i win (10/5)... Achieved the same feat in the Colorado State, UNLV and Fresno State (11/29) victories... Shared the team lead with 4.0 quarterback sacks... Added an interception in the Hawai'i win.... One of six Spartans to block a PAT or field goal try with the team's final block of the season against #16-Fresno State.

2012: Completed a redshirt season... Saw early practice action at quarterback before moving to linebacker for the rest of the year.



HIGH SCHOOL: All-purpose player who played five different positions for Highland High in Palmdale, Calif. (Coaches Troy Jackson, Randy Black)... Completed 295 of 504 passes for 4,758 vards and 47 touchdowns as a guarterback... Scored 24 touchdowns on 212 carries in three varsity seasons... Team's Most Valuable Player, the Golden League Most Valuable Player, a firstteam All-C.I.F. Division II, and a CalHi Sports fourth-team allstate all-purpose player as a senior... Was his team's Offensive Most Valuable Player, team captain and a first-team all-league and all-valley selection as a junior... The Most Valuable Player in the 2012 Los Angeles Daily News All-Star Game ... Also was an outside hitter on the boys' volleyball team.

MORE ON CHRISTIAN: A justice studies major... Is a second cousin of teammate Jeremiah Kolone... Long range goals of becoming a high school football coach and possibly going to law school... Enjoys bowling... The native of Harbor City, Calif., was born on January 15, 1994.



TAGO'S CAREER DEFENSIVE STATISTICS										
YEAR	G	UT	AT '	TOTAL	TFL/YDS	SK	INT	DEF		
2012Redsl	nirt									
2013FR	11	49	41	90	10.5/39	4.0	1	0		

60 MICH

Offensive Guard | 6-3 | 273 | SO | SQ

2013 San José State Scholar-Athlete

Justice Studies Major

AT SAN JOSÉ STATE: In his third season with the Spartans... An offensive line prospect that first joined the team for 2012 preseason camp... A 2012-13 San José State Scholar-Athlete.

2013: Did not see any game action.

Rancho Santa Margarita, Calif.

2012: Completed the season as a redshirt.

HIGH SCHOOL: Lettered in football (Coach Scott Orloff) and track and field at Trabuco Hills High in Mission Viejo, Calif. Played offensive tackle and defensive end... A second-team allleague offensive lineman as a senior... Helped his team to a 12-2 win-loss record and a South Coast League championship as a sophomore... Invited to play in the 2012 North-South Orange County Prep All-Star Charity Game... Was a shot put and discus thrower on the track and field team.

MORE ON MICHAEL: A justice studies major... Wants to be a police officer... The native of Mission Viejo, Calif., was born on March 31, 1994.

Defensive End | 6-3 | 236 | SO | 1V Speech Communication Major San José, Calif.

Game-by-Game in 2013											
Tackles											
Opponent	Solo	Assist	TFL								
Sacramento Stat	e 2	3	2.0								
Stanford	1	2									
Minnesota	2	6	1.0								
Utah State	-	-									
Hawai'i	1	0									
Colorado State	1	3	1.0								
Wyoming	0	2									
UNLV	1	1									
San Diego State	-	-									
Nevada	0	1									
Navy	-	-									
Fresno State	-	-									

AT SAN JOSÉ STATE: In his third season with the Spartans... Signed with San José State in February 2012... Competing for playing time as a defensive end.

2013: Played in all 12 games and started seven times as an outside linebacker... Credited with 26 tackles, shared the team lead with 4.0 guarterback sacks and tied for fourth on the team with 4.0 tackles

for loss... Had all of his tackles for loss in the first six games of the season... 2.0 of his 4.0 sacks came in the Sacramento State win (8/29)... Had a season-best eight tackles at Minnesota (9/21).

2012: Finished the season as a redshirt.

HIGH SCHOOL: Lettered in football (Coach Jay Braun) at Oak Grove High in San José, Calif.... Played tight end and defensive end... A first-team all-league and a second-team All-Central Coast Section choice as a junior after making 69 tackles and coming up with 10 quarterback sacks.

MORE ON EUGENE: Has not declared a major... Would like to become a middle school teacher... Dad, Woody Taylor, was a defensive back on the 1974 and 1975 San José State football teams... Brother, Kellen Taylor, was a wide receiver for the 2003 University of Oregon team... The San José native was born on March 21, 1994.

www.sjsuspartans.com





TAYLOR'S CAREER DEFENSIVE STATISTICSYEARGUTAT TOTALTFL/YDSSKFRDEF2012...Redshirt2013...FR12818264.0/144.000





Center | 6-3 | 288 | FR | RS Biology Major Bakersfield, Calif.

AT SAN JOSÉ STATE: In his second season with the Spartans... Signed a National Letter-of-Intent in February 2013... Competing for playing time at center.

2013: Finished a redshirt season.

HIGH SCHOOL: A two-time, first-team all-league and first team all-area lineman for the Garces Memorial High (Coach Jim Maples) in Bakersfield, Calif. ... Team that won the 2012 C.I.F. Central Section Division II championship... Two-sport letterwinner was a shot put and discus thrower in track and field.

MORE ON KEONI: Plans to be a pre-med student... Wants to be a child pediatrician... His uncle, Chad Kahale, was an offensive lineman for the 2001 through 2004 University of Hawaii football teams... Enjoys playing paintball and reading... Favorite book is Ender's Game by Orson Scott Card.... The native of Honolulu, Hawaii, was born on March 10, 1995.

Did You Know?

San José State's first bowl game was a New Year's Day contest against Utah State. The two teams met on January 1, 1947, in the second Raisin Bowl, held in Pasadena, Calif.

All-time, the Spartans have a 6-3 record in bowl games following its 2012 Military Bowl win.

Active Bowl Winning Streaks

- 6 Florida State, Mississippi
- 4 Texas Tech
- 3 San José State, South Florida, Michigan State, UCF, Oregon, Syracuse, Louisiana Lafayette

83 JORDAN THIEL

Tight End | 6-4 | 231 | SO | 1V Communication Studies Major Simi Valley, Calif.

2013 San José State Scholar-Athlete **AT SAN JOSÉ STATE:** Third season with the Spartans...Signed with the program in February 2012... A tight end prospect... A 2013 San José State University Scholar-Athlete.

2013: Played in the final nine games of the season as a reserve tight end and on special teams... Caught his first pass at the major college level in the Wyoming victory (10/26).

2012: Completed the season as a redshirt.

HIGH SCHOOL: A two-time All-Marmonte League pick for Simi Valley (Calif.) High (Coaches Ryan Taggart, Lance Martin)... Caught 44 passes for 513 yards and five touchdowns in 2011... A team captain, named his team's Most Outstanding Offensive Player and was a second-team all-league choice as a senior... Hauled in 25 passes for 297 yards and scored three times as a junior... Played in the 2012 *Los Angeles Daily News* All-Star Game.

MORE ON JORDAN: A communication studies major... A threeyear member of the National Society of High School Scholars... Enjoys wakeboarding... Austin Thiel, his brother, was a pitcher for Cal State Monterey Bay during the 2009 through 2012 seasons... Norm Thiel, his grandfather, played football at Oregon State from 1954 through 1956... The Santa Barbara, Calif., native was born on May 5, 1994.



THIEL'S CAREER RECEIVING STATISTICS									
YEAR	G	NO.	YDS.	AVG.	TD	LG			
2012Redshirt									
2013FR	9	1	17	17.0	0	17			






AT SAN JOSÉ STATE: In his second season with the Spartans... First joined the team for 2013 preseason practice... Competing for playing time at an offensive tackle position.

2013: Finished the season as a redshirt.

HIGH SCHOOL: An offensive and defensive lineman for Mountain View (Calif.) High (Coach Toure Carter)... Credited with 40 tackles and two pass break-ups as a defensive tackle in his senior season... Shared the kickoff responsibilities in 2012, too... Was an all-league selection on both sides of the ball throughout his high school career... Concluded his career playing in the 2013 North-South All-Star Literacy Classic in San Jose.

MORE ON JAMES: An economics major... Interested in a middle school teaching career... The San Jose native was born on October 22, 1994.



Running Back | 5-10 | 177 | SO | 1V Kinesiology Major Long Beach, Calif.

Game-by-Game in 2013 Rushing										
Opponent	Opponent No. Yds. TD									
Sacramento St.		DNP								
Stanford		DNP								
Minnesota		DNP								
Utah State		DNP								
Hawai'i	12	48	0							
Colorado State	5	10	0							
Wyoming	5	11	0							
UNLV	8	94	1							
San Diego State	1	-1	0							
Nevada	7	49	0							
Navy	11	62	1							
Fresno State	17	65	1							

AT SAN JOSÉ STATE: In his second season with the Spartans... Signed a National Letter-of-Intent in February 2013... Begins fall drills competing for the top spot at a running back position.

2013: Became a factor in the team's offense the last eight games of the season... Originally was on his way for a redshirt year as a defensive back... Made his season debut

in the Hawai'i win (10/5) with 12 carries for 48 yards... Onethird of the Spartans' reliance on the small freshman back to balance a potent passing attack... Finished as the number-two rusher with 338 yards and three touchdowns... His 5.1 yards per carry average led the Spartans and is the best average by a San Jose State player with at least 60 attempts since the 2007 season... Was the Spartans' leading rusher in the Fresno State win (11/29) with 65 yards and a touchdown on 17 carries... Season best was

Game-by-Game in 2013 Receiving											
Opponent	No.	TD									
Sacramento St.		DNP									
Stanford		DNP									
Minnesota		DNP									
Utah State		DNP									
Hawai'i	-	-	-								
Colorado State	3	18	0								
Wyoming	2	2	0								
UNLV	-	-	-								
San Diego State	1	3	0								
Nevada	3	49	0								
Navy	9	107	1								
Fresno State	5	53	0								

94 yards and a touchdown on only eight rushes in the UNLV victory (11/2)... Scored his other rushing touchdown in the triple-overtime loss to Navy (11/21) as one-half of two six-pointers on the night... Added a season-high nine catches for 107 yards and a touchdown... His 23 receptions for the season was tops among Spartan running backs... Also took over the kickoff return duties for the

final two games of the season... His 20.9 average for seven returns was best on the team.

HIGH SCHOOL: Two-sport letterwinner at Poly High in Long Beach, Calif. (Coach Raul Lara)... A wide receiver and defensive back during his high school career... Honorable mention All-C.I.F. and second-team All-Moore League pick as a senior... 33 receptions for 391 yards and three touchdowns for the 2012 Moore League champions that advanced to the C.I.F. Division I championship game... A second-team all-league pick as a junior.

MORE ON THOMAS: A kinesiology major... Dad, Kenneth Tucker, earned a letter as a defensive back on the 1987 UNLV football team... Enjoys listening to the music of Dom Kennedy, Curren\$y, and Kendrick Lamar... Contemplating a career as a firefighter... The Long Beach native was born on June 6, 1995.



TUCKER'S CAREER STATISTICS RUSHING											
YEAR	G	NO.	YDS.	AVG.	TD	LG					
2013FR	8	66	338	5.1	4	39TD					
RECEIVING YEAR NO. YDS. AVG. TD LG											
2013FR		23	232	10.1	1	28					
2013FK		25	232	10.1	1	20					
KICKOFF RETURNS											
YEAR		NO.	YDS.	AVG.	TD	LG					
2013FR		7	146	20.9	0	30					





Offensive Tackle | 6-7 | 267 | FR | RS **Kinesiology Major** Foster City, Calif.

AT SAN JOSÉ STATE: In his second season with the Spartans... Challenging for playing time at offensive right tackle... Signed a National Letter-of-Intent in February 2013... Last name is pronounced Vah-litch-ko.

2013: Completed a redshirt season.

HIGH SCHOOL: A 2012 CalHiSports first-team All-State small schools offensive tackle for King's Academy in Sunnyvale, Calif. (Coach William Gittens)... Led his team in tackles with 85 and was credited with three fumble recoveries... Was his team's Most Valuable Player, a first-team All-Central Coast Section choice and the Ocean League Offensive Lineman of the Year.

MORE ON NATE: A kinesiology major with an emphasis in athletic training... Would like to become a high school athletic trainer... Enjoys serving as a performing arts audio-visual technician... Was the technician for the King's Academy performance of "Where's Charley?" in the spring 2013... The native of Redwood City, Calif., was born on May 24, 1995.



AT SAN JOSÉ STATE: In his first season with the Spartans... Signed a National Letter-of-Intent in February 2013... Begins his San Jose State career in 2014 Fall preseason drills competing for playing time as a defensive end.

COMMUNITY COLLEGE: A two-year starter at De Anza College (Coach Dan Atencio)... Ranked as the #23 top California Community College prospect by 247Sports.com and #6 among defensive linemen in its February 2014 composite rankings... Credited with 19.0 tackles for loss and 7.0 sacks in his two seasons at the community college level. He began his college football career at Indiana State University in 2011 and redshirted the season.

HIGH SCHOOL: Lettered in football (Coach Mark Coglianese) and wrestling at Providence Catholic High in New Lenox, Ill. ... Lettered in wrestling at St. Rita High in Chicago ... Reached the championship match of the 2007 Illinois Elementary School Association state meet in the 155-pound weight class at age 14.

MORE ON VICTOR: Plans to major in accounting... Began his college football career at Indiana State University in 2011 and redshirted the season... Allie Vernon, his sister, completed four seasons on the Santa Clara University women's soccer team in 2013 and was the 2009 West Coast Conference Co-Freshman of the Year... The Chicago native was born on September 20, 1992.



AT SAN JOSÉ STATE: Third season with the Spartans... Competing for playing time at offensive right tackle... Returned to the offensive side of the ball for the 2014 season after a season at defensive tackle... Became a Spartan during the February 2012 signing period.

2013: Saw action in 11 games mostly on special teams... Was part of a kick-blocking unit that tied for first nationally accumulating seven blocked PATs and field goals attempts... Credited with a first-quarter field goal block in the San Diego State game (11/9)... A reserve defensive tackle who was in on an assisted tackle at Minnesota (9/21) and two stops against Utah State (9/27).

2012: Completed a redshirt season.

HIGH SCHOOL: A three-star prospect according to rivals.com, espn.com and scout.com from Independence High in San José (Coach Norman Brown)... A two-time first-team All-Central Coast Section and league Offensive Lineman of the Year... Concluded his high school career playing in the 2011 Cal State All-Star Football Game in Fresno, Calif... A three-sport letterwinner also lettered in basketball and track ... Threw the shot put and the discus.

MORE ON FERNANDO: A communication studies major... Enjoys photography...The San José native was born on February 7, 1994.





VILLANUEVA'S CAREER DEFENSIVE STATISTICS									
YEAR	G	UT	AT T	OTAL	TFL/YDS	SK	FR	DEF	
2012Reds	hirt								
2013FR	11	1	2	3	0.0/0	0	0	0	





Tight End | 6-5 | 221 | FR | RS Communication Studies Major San Mateo, Calif.

AT SAN JOSÉ STATE: In his second season with the Spartans... First joined the squad for 2013 preseason drills... Competing for playing time as a tight end.

2013: Played in the opening game of the season against Sacramento State (8/29)... His 29-yard reception was the Spartans' longest of the game... Was injured on the pass reception and did not play the rest of the season.

HIGH SCHOOL: Lettered in football (Coach John Regalia), basketball and baseball at St. Ignatius College Prep in San Francisco... 2012 West Catholic Athletic League Most Valuable Wide Receiver... First-team All-NorCal Preps, All-Central Coast Section *San Francisco Chronicle* All-Metro honorable mention choice... Led his team in 2012 with 47 receptions for 761 yards and 13 touchdowns in the regular season... 25 receptions for 372 yards and two touchdowns as a junior.

MORE ON ANDREW: A communication studies major... Lists the Oakland Raiders as his favorite football team... The San Mateo, Calif., native was born on March 15, 1995.

VOLLERT'S CAREER RECEIVING STATISTICS									
YEAR	G	NO.	YDS.	AVG.	TD	LG			
2013Redshirt	1	1	29	29.0	0	29			



AT SAN JOSÉ STATE: In his first season with the Spartans... A transfer from the University of Washington... Competing for playing time as a cornerback.

AT U. OF WASHINGTON: Played in nine regular season games in 2013 as a fifth defensive back and special teams player... Credited with nine tackles for the season with a season-high

three in the Oregon State win... First major college pass interception came in the Idaho State victory... Redshirted the 2012 season and was the recipient of the Brian Stapp Special Teams Scout Squad Most Valuable Player at the Huskies' annual post-season awards banquet.

HIGH SCHOOL: A football (Coach Jay Braun) and track and field letterwinner at San Jose's Oak Grove High... A two-time CalHiSports.com all-state selection that played cornerback and wide receiver... Rated as high as the #42 cornerback prospect nationally and the #84 overall prospect in California by rivals.com as a senior... Credited with 12 interceptions and 130 total tackles in three seasons... Rushed 134 times for 1,177 yards and 10 touchdowns and caught 75 passes for 1,389 yards and 17 TDs. Overall, he scored 32 touchdowns for Oak Grove High... An all-state, Blossom Valley Athletic League (BVAL) Mount Hamilton Division Co-Defensive Player of the Year as a senior and the Division's Sophomore of the Year in 2009... Concluded his career playing in the 2011 Cal State All-Star Game in Visalia, Calif. ... Was a sprinter and a jumper in track and field.

MORE ON CLEVELAND: An anthropology major... The native of Mountain View, Calif., was born on January 24, 1994.



AT SAN JOSÉ STATE: In his first season with the Spartans... Signed a National Letter-of-Intent in January 2014... Competing for the starting quarterback job.

COMMUNITY COLLEGE: A 2013 Region III all-state selection from Contra Costa College (Coach Alonzo Carter)... Ranked 17th in the state in passing completing 56.5 percent of his passes for 2,623 yards and 16 touchdowns in 2013... 230 completions were seventh best among 2013 California Community College signal callers... Played in six games as a reserve quarterback in 2012.

HIGH SCHOOL: Lettered in football (Coach Victor Galli) and baseball at Pittsburg (Calif.) High... Completed 183-of-344 passes with 15 interceptions for 3,020 yards and 24 touchdowns as a junior and a senior... An honorable mention all-league choice as a junior and a first-team All-Bay Valley Athletic League pick as a senior....Played in the 2011 Cal State all-star football game... Was a pitcher and an outfielder on the baseball team.

MORE ON MALIK: A theater arts major... Lists Al Pacino, Robert DeNiro, Denzel Washington and Bradley Cooper as his favorite actors... An uncle, Marlin Brown, was a letterwinning defensive end on the 1987 through 1989 Washington State football teams...Enjoys listening to jazz, gospel and rhythm and blues music, playing billiards and paintball and dirt bike riding... The native of Honolulu, Hawaii was born on October 4, 1993.





Safety | 6-0 | 175 | FR | HS Major — Undeclared Los Angeles, Calif.



AT SAN JOSÉ STATE: In his first season with the Spartans... Signed a National Letter-of-Intent in February 2014... Begins his college career competing for playing time as a safety.

HIGH SCHOOL: A 2013 first-team all-city and All-*Los Angeles Wave* defensive back for Dorsey High in Los Angeles (Coach Paul Knox)... Credited with 60 tackles and three pass interceptions in his senior season... Excelled as a wide receiver... Caught 42 passes for 614 yards and seven touchdowns in 2012... Played in the December 2013 DB Guru Veterans Bowl in Fresno, Calif., and the January 2014 B2G West Coast Bowl in Redondo Beach, Calif. ... Two-sport letterwinner was a 400-meter runner and long jumper in track and field.

MORE ON DAVID: Is undecided on an academic major... Enjoys participating in local charitable activities... Rapper DJ Quik is one of his uncles... One of his cousins is Sebastian LaRue, a defensive back in the Washington State football program... The Los Angeles native was born on June 8, 1996.



Wide Receiver | 5-10 | 175 | JR | 2V Business Human Resource Mgmt. Major El Cajon, Calif.

Game-by-Game in 2013 Receiving										
Opponent No. Yds. TD										
Sacramento St.	-	-	-							
Stanford	-	-	-							
Minnesota	-	-	-							
Utah State	1	6	0							
Hawai'i	1	5	0							
Colorado State	-	-	-							
Wyoming	-	-	-							
UNLV	-	-	-							
San Diego State	-	-	-							
Nevada	1	56	0							
Navy	-	-	-							
Fresno State	-	-	-							

AT SAN JOSÉ STATE: In his third season with the Spartans... First joined the team during 2012 spring practice... Explosive player competing for playing time in the wide receiver rotation.

2013: Appeared in all 12 games as a special teams contributor and reserve wide receiver... Contributed a special teams tackle in four dif-

ferent games... Caught three passes all in conference action including his career-long of 56 yards against Nevada (11/16).

Game-by-Game in 2012													
Receiving													
Opponent	No.	Yds.	TD										
UC Davis	-	-											
Colorado State	-	-											
San Diego State	-	-											
Utah State	-	-											
UTSA	-	-											
Texas State	-	-											
Idaho	-	-											
New Mexico State	e 1	10	C										
BYU	-	-											
Louisiana Tech	1	42	1										
Bowling Green	-	-											
0													

2012: Played in 10 games primarily as a special teams defender... Occasionally used as a wide receiver... Biggest play of the season was a 42-yard TD reception in the Louisiana Tech win (11/24)... Also caught a pass in the New Mexico State victory (11/10)... Made a special teams tackle in the Louisiana Tech game.

HIGH SCHOOL: Lettered in football (Coach Steve Sutton) and track and field... Intercepted two passes each his junior and senior seasons... 57 tackles, an interception and a forced fumble as a sophomore.... Was a sprinter and long jumper in track and field... The 2010 Grossmont League champion in the 100 and 200 meters... Competed in the 2011 California High School Track and Field Championships in the 100, 200 and long jump.

MORE ON HANSELL: A business human resource management major. The native of Limon, Costa Rica, was born on January 19, 1993.



WILSON'S CAREER STATISTICS							
RECEIVING							
YEAR	G	NO.	YDS.	AVG.	TD	LG	
2012FR	10	2	52	26.0	1	42TD	
2013SO	<u>12</u>	<u>3</u>	<u>67</u>	<u>22.3</u>	<u>0</u>	<u>56</u>	
CAREER	22	5	119	23.8	1	56	
		R	USHING	3			
YEAR	G	NO.	YDS.	AVG.	TD	LG	
2013SO		1	20	20.0	0	20	
DEFENSIVE STATISTICS							
YEAR	G U	Г АТ Т	OTAL	TFL/YDS.	SK 1	FF FR	
2012FR	10	2 0	2	0.0/0	0	0 0	
2013SO	<u>12</u>	<u>2</u> <u>2</u>	<u>4</u>	0.0/0	<u>0</u>	<u>0 0</u>	
CAREER		<u>4</u> 2	6	0.0/0	0	$\overline{0}$ $\overline{0}$	



15 WINSTON

Wide Receiver | 6-2 | 180 | SO | 1V Justice Studies Major Antelope, Calif.

2013 Mountain West Freshman of the Year

Phil Steele Freshman All-America 3rd Team

Athlon Magazines Freshman All-America 3rd Team

College Football News All-Freshman Team Honorable Mention

Game-by-Game in 2013 Receiving					
Opponent	No.	Yds.	TD		
Sacramento St.		DNP			
Stanford		DNP			
Minnesota	-	-	-		
Utah State	1	25	0		
Hawai'i	6	159	1		
Colorado State	8	151	1		
Wyoming	9	171	1		
UNLV	4	54	0		
San Diego State	5	23	0		
Nevada	5	25	0		
Navy	10	86	1		
Fresno State	10	164	1		



AT SAN JOSÉ STATE: In his first season with the Spartans... Signed a National Letter-of-Intent in February 2013... Begins his college career competing for a spot in the wide receiver rotation.

2013: The 2013 Mountain West Freshman of the Year... Named to the Phil Steele, Athlon and CollegeFootball News.com Freshman All-America teams... Originally was ticketed for a redshirt season focusing on being a defensive back... Redshirt projection eliminated and a switch to offense took place early in the season ... Did not have any game action until late in the third game of the season at Minnesota (9/21)... First major college reception came the following week against Utah State (9/27) - a 25-yard play that made ESPN's Plays of the Day ... Exploded on to the scene the following week at Hawai'i (10/5) with six catches for 159 yards and a touchdown in his first major college start... Finished the season second on the team with 58

receptions for 858 yards and five touchdowns... Had four 100plus yard receiving games with a season-best 171 yards on nine catches in the Wyoming win (10/26)... Spartans won each game in which he had 100 or more receiving yards... Was third nationally among freshmen in total receiving yards... Had the best yards per catch average (14.8) of any Football Bowl Subdivision (FBS) freshman with 50 or more catches for the season... One of two FBS freshmen with two games of 10 or more receptions and the only one to do it in back-to-back games... Finished the season with 10 receptions against Navy (11/22) and 10 for 164 and a touchdown in the win over #16-Fresno State (11/29)... 858 receiving yards is a San Jose State freshman record.

HIGH SCHOOL: A two-time Capital League Player of the Year who averaged 13.0 yards for the 155 times he touched the ball on offense as a junior and a senior for Antelope (Calif.) High (Coach

Matt Ray)... Was the League's Offensive Player of the Year and a *Sacramento Bee* first-team All-Metro honoree as a senior... 57 receptions for 876 yards and 13 touchdowns on offense and 43 tackles and three pass interceptions as a defensive back in 2012... 2011 Capital League Defensive Player of the Year... 39 tackles, six interceptions and four pass break ups as a cornerback... Also lettered in basketball and in baseball as a centerfielder.

MORE ON TYLER: A justice studies major... Would like to pursue a law enforcement career... Says his favorite actor is Gerard Butler... The native of Antelope, Calif., was born on March 6, 1995.



WINSTON'S CAREER RECEIVING STATISTICSYEARGNO.YDS.AVG.TDLG2013...FR105885814.8562TD



AT SAN JOSE STATE: In his first season with the Spartans... Signed a National Letter-of-Intent in December 2013... Competing for playing time as an offensive tackle.

AT CHAFFEY COLLEGE: A 2013 Region V all-state selection and a first-team Mountain Conference American Division choice from Chaffey College (Coach Rob Hadaway)... Played the tackle position as a sophomore and split time between center and guard as a freshman.

HIGH SCHOOL: A graduate of Los Osos High (Coach Tom Martinez)... Was a wiry, 6-foot, 210-pounder who grew close to his present frame by his senior year.

MORE ON KYLE: A history major... Enjoys bass fishing and skeet and target shooting ... His uncle, Michael Snow, was Georgia Tech's punter during the 1984 and 1985 seasons... The native of Pomona, Calif., was born on May 14, 1993.



Game 1 vs. North Dakota

Aug. 28 Spartan Stadium 7:00 p.m. PDT ESPN3

Location: Grand Forks, N.D. Colors: Kelly Green & White Conference: Big Sky Stadium: Alerus Center (12,283, FieldTurf) 2013 Record: 3-8, 2-6 Big Sky

Head Coach: Bubba Schweigert (Jamestown, 1985) Record at School: 0-0, 1st season Career Record: 21-20, 4 seasons Office Phone: 707-777-3176

Athletics Director: Brian Faison Office: 701-777-2234 Football SID: Ryan Powell

Office: 701-777-2986 Cell: 701-2135921 Press Box: 701-792-1501 Email: ryan.powell@athletics.und.edu

Website: www.UNDsports.com

North Dakota vs. SJSU: First Meeting

2014 Schedule

Aug. 28 at San José State Robert Morris at Missouri State Sept. 13 Stony Brook Sept. 20 Sept. 27 at Montana State Montana Portland State at Southern Utah at Eastern Washington Weber State Nov. 15 Northern Arizona

Sept. 6

Oct. 4

Oct. 11

Oct. 25

Nov. 1

Nov. 8

Aug. 30

Sept. 6

Sept. 18

Sept. 27

Oct. 4

Oct. 11

Oct. 25

Nov. 1

Nov. 8

Nov. 15

Nov. 22

Nov. 29

Nov. 22 at Northern Colorado

2014 Schedule

Arkansas

LSU

San José State

at Kansas State

Louisiana Tech

South Carolina

at Ole Miss

Texas A&M

at Georgia

at Alabama

Samford

at Mississippi State

Game 2 at Auburn

Sept. 6 **Jordan-Hare** Stadium 6:00 p.m. CDT ESPN2 or ESPNU Location: Auburn, Ala. Colors: Burnt Orange & Navy Blue Conference: Southeastern Stadium: Iordan-Hare Stadium (87,451, Natural grass) 2013 Record: 12-2, 7-1 SEC

Head Coach: Gus Malzahn (Henderson State, 1990) Record at School: 12-2, 1 season Career Record: 21-5, 2 seasons Office Phone: 334-844-9890

Ouick Facts Athletics Director: Jay Jacobs

Ouick Facts

Quick Facts

Office: 334-844-9891 Football SID: Shelly Poe Office: 334-844-9703 Cell: 334-707-4910 Press Box: 334-844-0856 Email: slp0019@auburn.edu

Website: www.AuburnTigers.com

Auburn vs. SJSU: First Meeting

2014 Schedule

Game 3 at Minnesota

Sept. 20 **TCF Bank Stadium** TBA

Location: Minneapolis, Minn. Colors: Maroon & Gold Conference: Big Ten Stadium: TCF Bank Stadium (50.805, FieldTurf) 2013 Record: 8-5, 4-4 Big Ten

Head Coach: Jerry Kill (Southwestern College, 1983) Record at School: 17-21, 3 seasons Career record: 144-94, 20 seasons Office Phone: 612-624-6004

Location: Reno, Nev.

Colors: Navy Blue & Silver

Conference: Mountain West

Stadium: Mackay Stadium

(30,000, FieldTurf)

2013 Record: 4-8, 3-5 MW

Head Coach: Brian Polian

(John Carroll, 1997)

Career record: 4-8, 1 season

Office Phone: 775-784-4438

Record at School: 4-8, 1 season

Office: 612-624-4497 Football SID: Paul Rovnak Office: 612-625-9379 Cell: 651-592-5741 Press Box: 612-626-6076 Email: psrovnak@umn.edu

Athletics Director: Norwood Teague

Website: www.GopherSports.com

Minnesota vs. SJSU: 2-1 series scores on page 163 Aug. 28 Eastern Illinois Sept. 6 Middle Tennessee State Sept. 13 at TCU Sept. 20 San Iosé State at Michigan Sept. 27 Northwestern Oct. 11 Oct. 18 Purdue Oct. 25 at Illinois Nov. 8 Iowa Ohio State Nov. 15 Nov. 22 at Nebraska Nov. 29 at Wisconsin

Game 4 vs. Nevada

Sept. 27 **Spartan Stadium** 7:30 p.m. PDT **CBS Sports** Network

Quick Facts

Athletics Director: Doug Knuth Office: 775-682-6970

SID: Chad Hartley Office: 775-682-6982 Cell: 775-229-5513 Press Box: 775-784-6845 Email: hartleyc@unr.edu

Website: www.NevadaWolfPack.com

Nevada vs. SJSU: 17-8-2 series scores on page 163 Aug. 30 Southern Utah Sept. 5 Washington State Sept. 13 at Arizona Sept. 27 at San José State Boise State Oct. 4 Colorado State Oct. 11 Oct. 18 at BYU Oct. 25 at Hawai'i San Diego State Nov. 1 Nov. 15 at Air Force Nov. 22 Fresno State Nov. 29 at UNLV

2014 Schedule



2014 **Opponents**



Game 5 vs. UNLV

Oct. 4 Spartan Stadium TBA **ESPN** Family of Networks

Location: Las Vegas, Nev. Colors: Scarlet & Gray Conference: Mountain West Stadium: Sam Boyd Stadium (36,800, FieldTurf)

2013 Record: 7-6, 5-3 MW

Head Coach: Bobby Hauck (Montana, 1988) Record at School: 13-38, 4 seasons Career record: 93-55. 11 seasons Office Phone: 702-895-3400

Athletics Director: Tina Kunzer-Murphy Office: 702-895-4729 Football SID: Mark Wallington

Office: 702-895-4472 Cell: 702-528-6291 Press Box: 702-895-1248 Email: mark.wallington@unlv.edu

Website: www.UNLVRebels.com

UNLV vs. SISU: 5-12-1 series scores on page 163

Quick Facts

Ouick Facts

Aug. 29 at Arizona Northern Colorado Sept. 6 Sept. 12 Northern Illinois Sept. 27 at San Diego State Oct. 4 at San José State³ Oct. 11 Fresno State Oct. 25 at Utah State New Mexico Nov. 1 Nov. 8 Air Force Nov. 15 at BYU at Hawai'i Nov. 22 Nov. 29 Nevada

Aug. 30

Aug. 30

Sept. 6

Sept. 13

Sept. 20

Sept. 27

Oct. 4

Oct. 11

Oct. 25

Nov. 15

Nov. 28

Dec. 13

Nov. 1

2014 Schedule

Game 6 at Wyoming

Oct. 18 War Memorial Stadium TBA **ESPN** Family of **Networks**

Game 7 at Navy

Oct. 25

Navy-Marine

Corps Memorial

Stadium

1:00 p.m. (EDT)

CBS Sports

Network

Game 8 vs. Colorado State

Location: Laramie, Wyo. Colors: Brown & Gold Conference: Mountain West Stadium: War Memorial Stadium (29.181, FieldTurf)

2013 Record: 5-7, 3-5 MW

Head Coach: Craig Bohl (Nebraska, 1982) Record at School: 0-0, 1st season Career record: 104-32, 11 seasons Office Phone: 307-766-3155

Athletics Director: Tom Burman Office: 307-766-2292

SID: Tim Harkins Office: 307-766-2256 Cell: 307-760-7847 Press Box: 307-766-2222 Email: tharkins@uwyo.edu

Website: www.GoWyo.com

Wyoming vs. SJSU: 6-2

series scores on page 163

Quick Facts

Athletics Director: Chet Gladchuk Office: 410-293-2700

SID: Scott Strasemeier Office: 410-293-8775 Cell: 410-336-9023 Press Box: 410-268-1489 Email: sstrasem@usna.edu

Website: www.navysports.com

series scores on page 163

Sept. 6 Air Force* Sept. 13 at Oregon Sept. 20 Florida Atlantic Sept. 27 at Michigan State Oct. 11 at Hawai'i Oct. 18 San José State Oct. 25 at Colorado State Nov. 1 at Fresno State Nov. 7 Utah State Nov. 22 Boise State Nov. 29 at New Mexico 2014 Schedule

Ohio State

at Temple

Rutgers

VMI

Army

at Texas State

at Air Force

San José State

Georgia Southern

at South Alabama

Notre Dame

Western Kentucky

2014 Schedule

Montana

Location: Annapolis, Md. Colors: Navy Blue & Gold Conference: Independent Stadium: Navy-Marine Corps Memorial Stadium (34,000, FieldTurf) Head Coach: Ken Niumatalolo

Navy vs. SJSU: 1-2

Quick Facts

2014 Schedule

Nov. 1 Spartan Stadium 4:00 p.m. PDT **CBS Sports** Network

Location: Fort Collins, Colo. Colors: Forest Green & Gold Conference: Mountain West Stadium: Hughes Stadium (32,500, FieldTurf) 2013 Record: 8-6, 5-3 MW

Record at School: 49-30, 6 seasons

Career record: 49-30, 6 seasons

Office Phone: 410-293-2700

2013 Record: 9-4

(Hawai'i, 1989)

Head Coach: Jim McElwain (Eastern Washington, 1984) Record at School: 12-14, 2 seasons Career record: 12-14, 2 seasons Office Phone: 970-491-6131

Athletics Director: Jack Graham Office: 970-491-3350

SID: Paul Kirk Office: 970-491-4672 Cell: 970-988-3482 Press Box: 970-491-8100 Email: paul.kirk@colostate.edu

Website: www.csurams.com

Colorado State vs. SISU: 3-4 series scores on page 163





www.sjsuspartans.com



Game 9 at Fresno State

Nov. 8 **Bulldog Stadium** 7:30 p.m. PST **CBS** Sports Network

Location: Fresno, Calif. Colors: Red & Blue Conference: Mountain West Stadium: Bulldog Stadium (41.031, FieldTurf)

2013 Record: 11-2, 7-1 MW

Head Coach: Tim DeRuyter (Air Force, 1985) Record at School: 20-6, 2 seasons Career record: 20-6, 2 seasons Office Phone: 559-278-3015

Athletics Director: Thomas Boeh Office: 559-278-3178

Quick Facts

Football SID: Jason Clay Office: 559-278-6577 Cell: 559-287-3304 Press Box: 559-278-5951 Email: jaclay@csufresno.edu

Website: www.GoBulldogs.com

Fresno State vs. SJSU: 38-35-3 series scores on page 163

2014 Schedule

at USC Aug. 30 Sept. 6 at Utah Sept. 13 Nebraska Southern Utah Sept. 20 Sept. 27 at New Mexico Oct. 3 San Diego State Oct. 11 at UNLV at Boise State Oct. 17 Nov. 1 Wyoming San José State Nov. 8 Nov. 22 at Nevada Nov. 29 Hawai'i

2014 Schedule

Washington

Oregon State

at Colorado

at Rice Wyoming

Nevada

UNIV

Utah State

Northern Iowa

at San Diego State

at Colorado State

at San José State

at Fresno State

Aug. 30

Sept. 6

Sept. 13

Sept. 20

Oct. 4

Oct. 11

Oct. 18

Oct. 25

Nov. 1

Nov. 8

Nov. 15

Nov 22

Nov 29

Sept. 6

Oct. 3

Oct. 11

Oct. 18

Oct. 25

Nov. 1

Nov. 7

Game 10 vs. Hawai'i

Game 11 at Utah State

Nov. 15 **Spartan Stadium** 1:30 p.m. PST Oceanic **Time-Warner** Cable

Location: Honolulu, Hawai'i Colors: Green, Black, White & Silver Conference: Mountain West Stadium: Aloha Stadium (50.000, Field Turf)

2013 Record: 1-11, 0-8 MW

Head Coach: Norm Chow (Utah, 1968) Record at School: 4-20, 2 seasons Career record: 4-20, 2 seasons Office Phone: 808-956-6508

Athletics Director: Ben Jay Office: 808-956-7301

Ouick Facts

SID: Derek Inouchi Office: 808-956-7523 Cell: 808-375-6819 Press Box: 808-486-1800 Email: inouchi@hawaii.edu

Website: www.HawaiiAthletics.com

Hawaii vs. SISU: 17-18-1 series scores on page 163

Quick Facts

Nov. 21 **Romney Stadium** 7:30 p.m. MST ESPN2

CBS Sports

Network

Location: Logan, Utah Colors: Navy Blue, White & Pewter Grey Conference: Mountain West Stadium: Romney Stadium (25.767, FieldTurf)

2013 Record: 9-5, 7-1 MW

Head Coach: Matt Wells (Utah State, 1996) Record at School: 9-5, 1 season Career record: 9-5, 1 season Office Phone: 435-797-1870

Athletics Director: Scott Barnes Office: 435-797-2060 SID: Doug Hoffman Office: 435-797-2066 Cell: 435-213-0318 Press Box: 435-797-1686 Email: doug.hoffman@usu.edu

Website: www.UtahStateAggies.com

Utah State vs. SJSU: 15-20-1 series scores on page 163

2014 Schedule Aug. 31 at Tennessee Idaho State Sept. 13 Wake Forest Sept. 20 at Arkansas State at BYU Air Force at Colorado State UNLV at Hawai'i at Wyoming

Nov. 15 New Mexico Nov. 21 San José State at Boise State Nov. 29

2014 Schedule

Nov. 29 **Oualcomm** Stadium 12:30 p.m. PST

Game 12 at San Diego State

Location: San Diego, Calif. Colors: Scarlet & Black Conference: Mountain West Stadium: Qualcomm Stadium (54,000, Natural grass) 2013 Record: 8-5, 6-2 MW

Head Coach: Rocky Long (New Mexico, 1974) Record at School: 25-14, 3 seasons Career Record: 90-83, 14 seasons Office Phone: 619-594-6769

Athletics Director: Jim Sterk Office: 619-594-6357

SID: Mike May Office: 619-594-3023 Cell: 619-957-8372 Press Box: 619-281-0405 Email: mmay@mail.sjsu.edu

Website: www.goaztecs.com

SDSU vs. SJSU: 18-17-2 series scores on page 163 Aug. 30 Northern Arizona at North Carolina Sept. 6 Sept. 20 at Oregon State Sept. 27 UNLV at Fresno State Oct. 3 Oct. 10 at New Mexico Oct. 18 Hawai'i Nov. 1 at Nevada Nov. 8 Idaho Nov. 15 at Boise State Nov. 21 Air Force San José State Nov. 29



Quick Facts

2013 IN REVIEW

JSU

SPARTANS



San José State vs. Sacramento State Spartan Stadium, San José, Calif. August 29, 2013

SCORE BY QUARTERS Sacramento State (0-1) San José State (1-0)	1 0 3	2 0 14	3 0 7	4 0 0	TOTAL 0 24
SCORING SUMMARYQTR./TIMESJSU-A. Lopez, 37-yd. field goal1/8:57SJSU-C. Jones, 31-yd. pass from D. Fales (A. Lopez kick)2/12:43SJSU-N. Grigsby 15-yd. pass from D. Fales (A. Lopez kick)2/0:26					SAC-SJSU 0-3 0-10 0-17
SJSU-J. Simpson, 55-yd. run (A. I	.opez ki	ck)		6/8:09	0-24
TEAM STATISTICS First Downs				SAC	SJSU 15
Rushes-Yards					29-142
Passing Yards					225
Passes			2	3-40-2	16-32-0
Total Offense				278	367
Average Per Play				. 3.5	6.0
Punts-Average			5	5-46.8	6-41.5
Fumbles-Lost					0-0
Penalties-Yards				8-45	3-20
Punt Returns-Yards					2-16
Kickoff Returns-Yards					0-0-0
Possession Time				36:08	23:52

INDIVIDUAL STATISTICS

Rushing

Sacramento State: E. Graham, 18-49; G. Safron 15-19; D. Coleman 6-18. San José State: J. Simpson, 21-135; C. Jones, 1-6; J. Lawson, 4-5, T. Ervin, 2-2; D. Fales 1-(-6).

Passing

Sacramento State: G. Safron 23-40-2-192. San José State: D. Fales 16-32-0-225.

Receiving

Sacramento State: M. Norrise, 4-35; E. Graham, 4-32; B. Robertson, 4-31; S. Harrison, 3-35; D. Carter, 3-27; D. Maciel, 2-11; S. Sander, 1-12; N. Agudi, 1-6; D. Coleman, 1-3.

San José State: C. Jones, 8-130; N. Grigsby, 4-51; J. Carr, 2-12; A. Vollert, 1-29; B. Freeman, 1-3.

San José State at #5 Stanford Stanford Stadium, Stanford, Calif. September 7, 2013

SCORE BY QUARTERS San José State (1-1)	1 3	2 3	3 7	4 0	TOTAL 13	
Stanford (1-0)	7	10	10	7	34	
SCORING SUMMARY			QT	R./TIME	SJSU-STAN	ſ
STAN-D. Cajuste, 40-yd. pass from K. Hogan (J. Williamson kick)						
			1	/10:12	0-7	
SJSU-A. Lopez, 30-yd. field	1	/3:26	3-7			
STAN-T. Gaffney, 16-yd. run	2	/ 12:33	3-14			
STAN-J. Williamson, 40-yd. field goal				/8:54	3-17	
SJSU-A. Lopez, 22-yd. field goal				/3:43	6-17	
STAN-J. Williamson, 48-yd. field goal			3	/ 10:17	6-20	
STAN-T. Montgomery, 17-yd. pass from K. Hogan (J. Williamson kick)						
	-	-	3	/5:34	6-27	
SJSU-N. Grigsby, 13-yd. pass from D. Fales (A. Lopez kick)						
			3	/2:10	13-27	
STAN-T. Gaffney, 2-yd. run (J. Williamson kick)			4	/ 11:08	13-34	
TEAMOTATICTICC					CTAN	
TEAM STATISTICS First Downs				SJSU	STAN	
					25	
Rushes-Yards				/.)))	41-197	

1115t DOW10		20
Rushes-Yards	23-35	41-197
Passing Yards	216	207
Passes.	29-44-1	17-27-0
Total Offense	251	404
Average Per Play	3.7	5.9
Punts-Average	3-34.3	0-0
Fumbles-Lost	0-0	1-1
Penalties-Yards	6-57	2-25
Punt Returns-Yards	0-0-0	0-0-0
Kickoff Returns-Yards	3-57	1-36
Possession Time	27:51	32:09

INDIVIDUAL STATISTICS

Rushing San José State: J. Simpson, 11-43; T. Crawley, 4-18; O. Burke, 1-2; B. Jurich, 1-0; D. Fales 6-(-28).

Stanford: T. Gaffney, 20-104; A. Wilkerson, 9-65; K. Hogan, 3-17; R. Wright, 2-9; T. Montgomery, 1-4; D. Lloyd, 2-2; B. Sanders, 1-2; K. Young, 1-(-2), Team 2-(-4).

Passing

San José State: D. Fales, 29-43-1-216; B. Jurich, 0-1-0-0. Stanford: K. Hogan, 17-27-0-207.

Receiving

San José Štate: J. Carr, 8-36; N. Grigsby, 6-55; C. Jones, 5-43; K. Nunn, 3-22; B. Freeman, 2-30; J. Simpson, 2-16; T. Crawley, 2-7; S. Smith, 1-7. Stanford: T. Montgomery, 4-81; D. Cajuste, 3-62; T. Gaffney, 2-20; A. Wilkerson, 2-14; K. Whitfield, 2-14; L. Kaumatule, 1-5; J. Trojan, 1-4; C. Hopkins, 1-4; R. Hewitt, 1-3.



Jason Simpson's 55-yard touchdown run capped the scoring in San José State's 24-0 shutout win over Sacramento State.



Noel Grigsby caught a touchdown pass against Stanford for the second consecutive season.



San José State at Minnesota TCF Bank Stadium, Minneapolis, Minn. September 21, 2013

SCORE BY QUARTERS	1	2	3	4	TOTAL
San José State (1-2)	0	17	0	7	24
Minnesota (4-0)	7	13	9	14	43
SCORING SUMMARY			~	R./TIME	SJSU-MINN
MINN-M. Leidner, 10-yd. run (C.	. Hawth	orne kick)		1/4:56	0-7
SJSU-A. Lopez, 30-yd. field goal			2	/14:26	3-7
MINN-M. Leidner, 1-yd. run (C.	3-13				
SJSU-C. Jones, 76-yd. pass from E	D. Fales	(A. Lopez	kick)	2/6:52	10-13
MINN-D. Cobb, 1-yd. run (C. Ha	wthorn	e kick)	2	2/3:07	10-20
SJSU-C. Jones, 32-yd. pass from E	D. Fales	(A. Lopez	kick)	2/1:08	17-20
MINN-M. Leidner, 1-yd. run (C.	Hawtho	orne kick b	locked)		
-			3	/11:59	17-26
MINN-C. Hawthorne, 22-yd. field	d goal			3/6:11	17-29
MINN-M. Leidner, 1-yd. run (C. 1	Hawtho	orne kick)	4	/14:52	17-36
MINN-D. Cobb, 1-yd. run (C. Ha	wthorn	e kick)	4	4/7:53	17-43
SJSU-C. Jones, 28-yd. pass from E). Fales	(A. Lopez	kick)	4/5:37	24-43
		-			
TEAM STATISTICS				SJSU	MINN
First Downs				. 16	25
Rushes-Yards				17-47	67-353
Passing Yards				. 439	71
Passes			2	2-35-2	5-12-0
Total Offense				. 486	424
Average Per Play				. 9.3	5.4
Punts-Average					3-42.0

Iotal Offense	424
Average Per Play	5.4
Punts-Average	3-42.0
Fumbles-Lost	0-0
Penalties-Yards	3-40
Punt Returns-Yards1-1	2-13
Kickoff Returns-Yards	2-21
Possession Time	41:02

INDIVIDUAL STATISTICS

Rushing

San José State: J. Simpson, 11-29; T. Crawley, 4-18; S. Smith, 1-4; O. Burke, 1-(-4). Minnesota: M. Leidner, 24-151; D. Cobb, 25-125; R. Williams, 15-60; K. Maye, 2-19; Team 1-(-2).

Passing

San José State: D. Fales, 22-35-2-439. Minnesota: M. Leidner, 5-12-0-71.

Receiving

San José State: C. Jones, 7-197; J. Carr, 7-55; K. Nunn, 3-69; B. Freeman 2-81; T. Crawley, 2-37; J. Simpson, 1-0. Minnesota: K. Maye, 2-39; D. Engle, 2-10; I. Fruechte, 1-22.



Chandler Jones scored all three San José State touchdowns against Minnesota.

San José State vs. Utah State Spartan Stadium, San José, Calif. September 27, 2013

SCORE BY QUARTERS	1	2	3	4	TOTAL
Utah State (3-2)	14 3	9 3	14	3	40
San José State (1-3, 0-1 MW)	3	3	6	0	12
SCORING SUMMARY			~	R./TIME	SJSU-USU
USU-D. Tialavea, 3-yd. pass fro	m C. Keet	on (N. D			
				/11:36	7-0
SJSU-A. Lopez, 31-yd. field goa				1/8:01	7-3
USU-K. Andersen, 5-yd. pass fr	om C. Kee	eton (N.			
				1/3:09	14-3
USU-N. Diaz, 24-yd. field goal				/12:32	17-3
USU-N. Diaz, 45-yd. field goal			2	2/7:59	20-3
SJSU-A. Lopez, 26-yd. field goa	1		2	2/5:48	20-6
USU-N. Diaz, 24-yd. field goal				2/2:45	23-6
USU-B. Swindall, 17-yd. pass fr	om C. Kee	eton (N.	Diaz kic	k)	
			3	3/6:12	30-6
SJSU-J. Simpson, 1-yd. run (D. 1	Fales pass	failed)	3	3/3:02	30-12
USU-C. Keeton, 9-yd. run (N. D)iaz kick)		3	3/0:15	37-12
USU-N. Diaz, 21-yd. field goal			4	4/5:23	40-12
TEAM STATISTICS				USU	SJSU
First Downs				. 32	28
Rushes-Yards			!	50-253	35-101
Passing Yards				. 267	336
Passes			3	80-43-0	28-52-3
Total Offense				. 520	437
Average Per Play				. 5.6	5.0
Punts-Average				6-34.3	6-35.7
Fumbles-Lost				. 1-0	2-1
Penalties-Yards				9-95	11-108
Punt Returns-Yards				. 2-8	0-0
Kickoff Returns-Yards				2-54	6-96
Possession Time				36:36	23:24

INDIVIDUAL STATISTICS

Rushing Utah State: J. Martino, 17-120; C Keeton, 12-52; R. Marshall, 10-37; J. Hill, 9-30; B. Natson, 1-14; K Williams, 1-0.

San José State: J. Simpson, 15-48; J. Lawson, 6-29; O. Burke, 5-14; B. Jurich, 1-13; A. Jelks, 2-11; D. Fales, 3-9; C. Jones, 1-1, S. Smith, 1-0; Team 1-(-24).

Passing

Utah State: C. Keeton, 29-42-0-260; C. Harrison, 1-1-0-7. San José State: D. Fales, 25-48-2-314; B. Jurich, 3-4-1-22. Receiving

Utah State: T. Reynolds, 8-77; B. Swindall, 5-79; B. Natson, 5-34; T. Van Leeuwen, 4-30; D. Tialavea, 3-12; K. Andersen, 2-9; R. Butler, 1-14; L. Gunderson, 1-7; J. DeMartino, 1-5.

San José State: C. Jones, 7-115; J. Carr, 6-47; K. Nunn, 5-85; T. Crawley, 3-40; J. Simpson, 2-4; T. Winston, 1-25; D. Bradbury, 1-8; H. Wilson, 1-6; A. Jelks, 1-4; B. Freeman, 1-2.



With 20 tackles in Utah State game, Keith Smith (31) is the first FBS player to record consecutive games with 20 or more tackles since 1998.

www.sjsuspartans.com



San José State at Hawai'i Aloha Stadium, Honolulu, Hawai'i October 5, 2013

SCORE BY QUARTERS	1	2	3	4	TOTAL
San José State (2-3, 1-1 MW)	10	17	7	3	37
Hawai'i (0-5, 0-3 MW)	14	0	7	6	27
SCORING SUMMARY			от	R./TIME	SISU-UH
SJSU-A. Lopez, 44-yd. field goa	1		~	/13:34	3-0
UH-C. Gant, 9-yd. run (T. Hadd				1/5:53	3-7
UH-V. Haynes, 8-yd. pass from		der (T. H	adden k	ick)	
				1/3:18	3-14
SJSU-C. Jones, 61-yd. pass from					10-14
SJSU-B. Freeman, 35-yd. pass fr	om D. Fal	les (A. Lo			
				/13:36	17-14
SJSU-A. Lopez, 51-yd. field goa				/10:25	20-14
SJSU-J. Lawson, 39-yd. run (A. 1				2/1:39	27-14
SJSU-T. Winston, 27-yd. pass fro					34-14
UH-B. Stutzmann, 28-yd. pass f	rom S. Sc	hroeder (24.24
	1			3/2:22	34-21
SJSU-A. Lopez, 37-yd. field goa UH-C. Gant, 50-yd. pass from S		(C. Cl-		/ 12:21	37-21
UH-C. Galit, 50-yd. pass from 5	. schroeu	er (5. 5ch		4/7:51	37-27
				±/7.31	37-27
TEAM STATISTICS				SJSU	UH
First Downs				. 23	22
Rushes-Yards			!	55-216	33-87
Passing Yards				. 318	386
Passes			1	6-35-2	29-53-3
Total Offense					473
Average Per Play					5.5
Punts-Average					9-42.2
Fumbles-Lost					4-1
Penalties-Yards					6-54
Punt Returns-Yards					5-65
Kickoff Returns-Yards					6-156
Possession Time		• • • • • • • • •		30:24	23:36

INDIVIDUAL STATISTICS

Rushing

San José State: T. Crawley, 21-93; J. Lawson, 12-89; T. Tucker, 12-48; B. Jurich, 2-15; S. Smith, 1-(-1); D. Fales, 4-(-6); Team, 3-(-22).

Hawai'i: S. Lakalaka, 16-77; I Woolsey, 3-18; C. Gant, 2-10; D. Saint Juste, 4-2; S. Schroeder, 8-(-20).

Passing

San José State: D. Fales, 16-35-2-318. Hawai'i: S. Schroeder, 28-50-3-342; I. Woolsey, 1-3-0-44.

Receiving

San José State: T. Winston, 6-159; C. Jones, 4-95; B. Freeman, 2-41; K. Nunn, 2-23: H. Wilson, 1-5; T. Crawley, 1-(-5). Hawai'i: V. Haynes, 6-128; S. Harding, 5-77; C. Gant, 4-73; B. Stutzman, 4-51;

C. Evans, 2-19; S. Anguay, 2-13; D. Saint Juste, 2-7; H. Moleni, 1-6; D. King, 1-6; M. Kemp, 1-6; S. Lakalaka, 1-0.



Tim Crawley sparked a San Jose State ground game that churned out 216 yards in the Hawai'i win.

San José State at Colorado State Hughes Stadium, Fort Collins, Colo. October 12, 2013

SCORE BY QUARTERS San José State (3-3, 2-1 MW)	1 3	2 14	3 7	4 10	TOTAL
Colorado State (2-4, 0-1 MW)	7	17	0	3	27
SCORING SUMMARY			~	R./TIME	CSU-SJSU
SJSU-A. Lopez, 26-yd. field goal		/7		/10:25	3-0
CSU-C. Gillmore, 15-yd. pass from	m G. Gr	ayson (J. 1		kick) 1/7:18	3-7
CICLUL Language 92 and many form	D E.I.	- (A T		.,	3-7 10-7
SJSU-J. Lawson, 83-yd. pass from CSU-J. Roberts, 27-yd. field goal	D. Fale	s (A. Lop		2/13:16	10-7
CSU-K. Cartwright, 50-yd. pass f	rom C	Crowon ($\frac{10-10}{2/2:30}$
10-17	Iom G.	Giayson	J. Kobel	IS KICK)	2/2.30
SJSU-C. Jones 77,-yd. pass from I	D. Fales	(A. Lopez	kick) 2	2/1:53	17-17
CSU-K. Cartwright, 35-yd. pass f	rom G.	Grayson (J. Rober	ts kick)	
			2	2/1:02	17-24
SJSU-J. Lawson, 18-yd. run (A. Le	opez kic	k)	3	3/4:55	24-24
SJSU-A. Lopez, 18-yd. field goal			4	/12:30	27-24
CSU-J. Roberts, 47-yd. field goal				/10:59	27-27
SJSU-T. Winston, 62-yd. pass from	n D. Fal	es (A. Lop	oez kick)	
			4	1/5:36	34-27
TEAM STATISTICS				SISU	CSU
First Downs				. 27	20
Rushes-Yards			4	45-177	27-137
Passing Yards				. 431	310
Passes			2	8-35-1	19-34-2
Total Offense				. 608	447
Average Per Play				. 7.6	7.3
Punts-Average				3-43.7	4-41.5

INDIVIDUAL STATISTICS

Rushing

San José State: J. Lawson, 18-98; D. Fales, 9-33; T. Crawley, 7-22; H. Wilson, 1-20; T. Tucker, 5-10; B. Jurich, 2-(-3), Team 3-(-3).

0-0 2-10

0-0

2-58 23:04

Colorado State: K. Bibbs, 12-69; D. Alexander, 5-41; C. Nwoke, 5-20; G. Grayson, 5-7.

 Punts-Average
 3-43.7

 Fumbles-Lost
 2-1

Passing

San José State: D. Fales, 28-35-1-431. Colorado State: G. Grayson, 19-34-2-310.

Receiving

San José State: T. Winston, 8-151; C. Jones, 5-96; J. Lawson, 3-104; B. Freeman, 3-28; T. Tucker, 3-18; S. Smith, 2-19; T. Crawley, 2-8. Colorado State: C. Gillmore, 5-76; C. Lovett, 4-49; K. Cartwright, 3-91; J. Hansley, 2-18; R. Higgins, 2-7; T. Coffman, 1-55; D. Alexander, 1-7; C. Nwoke 1-7.



Tyler Winston caught eight passes for 151 yards and scored the gamewinning touchdown in the fourth quarter.

2014 SAN JOSÉ STATE UNIVERSITY FOOTBALL



San José State vs. Wyoming Spartan Stadium, San José, Calif. October 26, 2013

SCORE BY QUARTERS Wyoming (4-4) San José State (4-3, 3-1 MW)	1 16 0	2 7 14	3 7 22	4 14 15	TOTAL 44 51
SCORING SUMMARY WYO-S. Williams, 43-yd. field gr WYO-R. Herron, 93-yd. pass fro.		th (S. Wi	~	T R./TIME 1/10:04 ick)	WYO-SJSU 3-0
,,,,,,,,,,,,,,,,,,,,,,,,,,,,,,,,,,,,,,,				1/7:07	10-0
WYO-T. Easton, 1-yd. run (S. Wi				1/2:49	16-0
SJSU-C. Jones, 76-yd. pass from WYO-J. Maulhardt, 14-yd. pass f			William	s kick)	16-7
				2/9:04	23-7
SJSU-C. Jones, 8-yd. pass from E WYO-B. Miller, 8-yd. pass from T				2/1:07 :)	23-14
			:	3/14:36	30-14
SJSU-T. Winston, 60-yd. pass fro	m D. Fale	es (A. Lo			
				3/13:17	30-21
SJSU-T. Crawley, 9-yd. run (A. L				3/11:56	30-28
SJSU-S. Smith, 3-yd. pass from E					30-36
WYO-S. Wick, 15-yd. run (S. Wil				4/11:47	37-36
SJSU-C. Jones, 30-yd. pass from	D. Fales	(I. Craw			07.44
MNOT Frater 1 and mus (C ME	11: 1.:	-1-)		4/9:28	37-44 44-44
WYO-T. Easton, 1-yd. run (S. Wi		CK)		4/5:17 4/0:08	44-44 44-51
SJSU-D. Fales, 1-yd. run (A. Lop	ez kick)			4/0:08	44-51
TEAM STATISTICS				WYO	SJSU
First Downs					28
Rushes-Yards					44-160
Passing Yards					482
Passes.					27-37-0 642
Total Offense					642 7.9
Average Per Play					7.9 6-41.7
Fumbles-Lost					2-1
Penalties-Yards					2-25
Punt Returns-Yards					2-8
Kickoff Returns-Yards					4-91
Possession Time				24:02	35:58

INDIVIDUAL STATISTICS

Rushing

Wyoming: S. Wick, 17-234; B. Miller, 13-82; T. Easton, 4-12; R. Herron, 1-8;
Team, 1-(-1); B. Smith, 7-(-3).
San José State: J. Lawson, 25-128; T. Crawley, 5-27; T. Tucker, 5-11; S. Smith, 1-1;
C. Jones, 1-1; D. Fales, 7-(-8).
Passing
Wyoming: B. Smith, 22-34-1-267.
San José State: D. Fales, 27-37-0-482.
Receiving
Wyoming: R. Herron, 5-154; B. Miller, 5-18; J. Maulhardt, 3-29; T. Gentry, 3-15; S.
Wick, 3-11; D. Rufran, 2-16; J. Claiborne, 1-24.

San José State: T. Winston, 9-171; B. Freeman, 6-129; C. Jones, 4-129; T. Crawley, 3-24; T. Tucker, 2-2; J. Thiel, 1-17; K. Nunn, 1-17; S. Smith 1-3.



Tight end Billy Freeman had a big night with six receptions for 129 yards in the win over Wyoming.

San José State at UNLV Sam Boyd Stadium, Las Vegas, Nev. November 2, 2013

SCORE BY QUARTERS	1	2	3	4	TOTAL
San José State (5-3, 4-1 MW)		10	0	10	34
UNLV (5-4)	0	3	14	7	24
SCORING SUMMARY				R./TIME	SJSU-UNLV
SJSU-C. Jones, 13-yd. pass from					7-0
SJSU-K. Nunn, 30-yd. pass fror	n B. Freen	nan (A. L			
				/4:21	14-0
UNLV-N. Kohorst, 20-yd. field				/13:10	14-3
SJSU-J. Lawson, 31-yd. run (A.		k)		2/4:29	21-3
SJSU-A. Lopez, 20-yd. field goa				/00:20	24-3
UNLV-M. Sullivan, 19-yd. pass	from C. H	Ierring (l	N. Kohoi	st kick)	
			3	/12:35	24-10
UNLV-C. Herring, 1-yd. run (N	I. Kohorst	kick)	3	3/0:17	24-17
SJSU-T. Tucker, 37-yd. run (A. 1	Lopez kick	s)	4	/10:49	31-17
UNLV-M. Mataele, 16-yd. pass	from C. H	lerring (N	N. Kohor	st kick)	
			4	4/8:00	31-24
SJSU-A. Lopez, 44-yd. field goa	al		4	1/2:56	34-24
TEAM STATISTICS				SJSU	UNLV
First Downs				. 26	25
Rushes-Yards			4	5-312	27-86
Passing Yards				. 180	265
Passes			1	6-31-2	26-49-2
Total Offense				. 492	351
Average Per Play				. 6.5	4.6
Punts-Average					4-44.5
Fumbles-Lost				. 0-0	0-0
Penalties-Yards				6-52	2-13
Punt Returns-Yards				. 1-2	0-0
Kickoff Returns-Yards				2-37	3-53
Possession Time				33:35	26:25

INDIVIDUAL STATISTICS

Rushing San José State: J. Lawson, 28-187; T. Tucker, 8-94; T. Crawley, 5-27; D. Fales, 3-6; Team, 1-(-2).

UNLV: C. Herring, 14-55; T. Cornett, 12-24; S. Murray-Lawrence, 1-7.

Passing

San José State: D. Fales, 15-30-2-150; B. Freeman, 1-1-0-30. UNLV: C. Herring, 26-49-2-265.

Receiving

San José State: C. Jones, 7-72; T. Winston, 4-54; K. Nunn, 2-41; J. Lawson, 2-6; B. Freeman, 1-7.

UNLV: D. Davis, 8-79; M. Mataele, 6-89; M. Sullivan, 6-74; T. Barnhill, 3-15; T. Cornett, 2-0; S. Murray-Lawrence, 1-8.



Jarrod Lawson rushed for a season-high 187 yards in the UNLV win.



San José State vs. San Diego State Spartan Stadium, San José, Calif. November 9, 2013

SCORE BY QUARTERS San Diego State (5-4)	1 0	2 12	3 0	4 22	TOTAL 34
San José State (5-4, 4-2 MW)	10	10	3	7	30
SCORING SUMMARY				R./TIME	SDSU-SJSU
SJSU-A. Lopez, 43-yd. field goal SJSU-T. Crawley, 13-yd. pass fro		es (A. Lo		/7:49	0-3
-,,,,,,,,,,,				/4:47	0-10
SDSU-A. Muema, 2-yd. run (S. 1	McMorro	w kick bl	ocked) 2	/14:11	6-10
SJSU-A. Lopez, 27-yd. field goal	l		2	2/7:06	6-13
SJSU-C. Jones, 40-yd. pass from	D. Fales	(A. Lopez	z kick) 2	2/3:25	6-20
SDSU-C. Lockett, 14-yd. pass fro	om Q. Ka	ehler (W.	Feer kic	k blocked	.)
			2	2/0:41	12-20
SJSU-A. Lopez, 46-yd. field goal	l		3	8/8:06	12-23
SDSU-D. Pumphrey, 34-yd. run	(Q. Kaeh	ler pass t	o D. Der	iso)	
			4	/13:55	20-23
SJSU-T. Crawley, 12-yd. pass fro					20-30
SDSU-A. Roberts, 1-yd. pass fro	m Q. Kae	ehler (S. N	AcMorro	w kick)	
			4	4/7:32	27-30
SDSU-A. Muema, 12-yd. run (S.	McMorr	ow kick)	4	4/3:32	34-30
TEAM STATISTICS				SDSU	SJSU
First Downs					21
Rushes-Yards					25-81
Passing Yards					301
Passes					27-48-2
Total Offense					382
Average Per Play					5.2
Punts-Average					4-38.2
Fumbles-Lost					0-0
Penalties-Yards					4-22
Punt Returns-Yards					0-0
Kickoff Returns-Yards					6-95
Possession Time				28:40	31:20

INDIVIDUAL STATISTICS

Rushing

San Diego State: A. Muema, 21-113; D. Pumphrey, 10-78; Team, 1-(-3), Q. Kaehler, 2-(-14).

San José State: J. Lawson, 17-78; T. Crawley, 3-8; C. Jones, 1-(-1); T. Tucker, 1-(-1); D. Fales 3-(-3).

Passing

San Diego State: Q. Kaehler, 18-31-1-235. San José State: D. Fales, 27-48-2-301.

Receiving

San Diego State: C. Lockett, 6-90; E. Ruffin, 3-25; T. Vizzi, 2-64; C. Young, 2-16;
A. Roberts, 2-11; D. Pumphrey, 1-18; A. Muema, 1-7; D. Denso, 1-4.
San José State: C. Jones, 11-155; T. Winston, 5-23; K. Nunn, 3-40; T. Crawley, 3-26;
J. Lawson, 3-22; B. Freeman, 1-32; T. Tucker, 1-3.

San José State at Nevada Mackay Stadium, Reno, Nev. November 16, 2013

SCORE BY QUARTERS	1	2	3	4	TOTAL
San José State (5-5, 4-3 MW)	10	6	0	0	16
Nevada (4-7)	7	14	14	3	38
SCORING SUMMARY				R./TIME	SJSU-NEV
NEV-K. Brock, 2-yd. run (B. Zu				/10:42	0-7
SJSU-A. Lopez, 47-yd. field goa				1/7:19	3-7
SJSU-B. Freeman, 5-yd. pass fro	om D. Fale	es (A. Loj			
				1/1:20	10-7
NEV-K. Brock, 1-yd. run (B. Zu				/ 11:35	10-14
SJSU-A. Lopez, 44-yd. field goa	1		2	2/7:22	13-14
NEV-B. Wimberly, 2-yd. pass fro	om C. Faj	ardo (B. 2	Zuzo kic	k)	
			2	2/3:32	13-21
SJSU-A. Lopez, 50-yd. field goal			2	2/0:00	16-21
NEV-D. Jackson, 39-yd. run (B.	Zuzo kicl	k)	3	3/7:02	16-28
NEV-C. Fajardo, 17-yd. run (B.	Zuzo kick	<)	3	3/3:08	16-35
NEV-B. Zuzo, 44-yd. field goal			4	4/6:34	16-38
TEAM STATISTICS				SJSU	NEV
First Downs				. 21	25
Rushes-Yards				30-58	51-311
Passing Yards				. 326	171
Passes.			2	28-45-0	20-27-0
Total Offense				. 384	482
Average Per Play				. 5.1	6.2
Punts-Average					4-51.2
Fumbles-Lost					1-1
Penalties-Yards				3-25	5-40
Punt Returns-Yards				. 1-0	3-39
Kickoff Returns-Yards				6-98	1-39
Possession Time				29:18	30:42

INDIVIDUAL STATISTICS

Rushing San José State: T. Tucker, 7-49; J. Lawson, 14-32; J. Simpson, 1-7; T. Crawley, 2-6; B. Jurich, 2-(-13); D. Fales, 4-(-23).

Nevada: C. Fajardo, 14-104; K. Brock, 17-85; D. Jackson, 11-80; R. Turner, 1-35; N. Lytle, 4-8; C. Solomon, 1-3; Team, 1-(-4).

Passing

San José State: D. Fales, 28-43-0-326; B. Jurich, 0-1-0-0; Team, 0-1-0-0. Nevada: C. Fajardo, 20-27-0-171.

Receiving

San José State: C. Jones, 6-77; B. Freeman, 5-53; T. Winston, 5-25; J. Lawson, 4-31; T. Tucker, 3-49; T. Crawley, 3-15; H. Wilson, 1-56; S. Smith, 1-20. Nevada: B. Wimberly, 11-93; R. Turner, 3-38; K. Brock, 3-26; H. Henderson, 3-14.



Bené Benwikere tied a school record with his fourth consecutive game intercepting a pass in the San Diego State contest.



Austin Lopez kicked field goals of 47, 44 and 50 yards at Nevada.

2014 SAN JOSÉ STATE UNIVERSITY FOOTBALL



San José State vs. Navy Spartan Stadium, San José, Calif. November 22, 2013

SCORE BY QUARTERS Navy (7-4) San José State (5-6)	1 0 3	2 10 13	3 14 6	4 14 16	10T 7 7	20T 7 7		5 58
SCORING SUMMARY SJSU-A. Lopez, 41-yd. fiel SJSU-T. Tucker, 25-yd. pas		IE N	0-3					
NAVY-K. Reynolds, 12-yd SJSU-J. Lawson, 2-yd. run NAVY-N. Sloan, 37-yd. fit NAVY-K. Reynolds, 3-yd. NAVY-D. Staten, 3-yd. pa	2/14:27 2/9:17 2/5:21 2/3:05 3/10:56 ick)		0-9 7-9 7-16 10-16 17-16 3/4:58					
24-16 SJSU-C. Jones, 23-yd. pass 24-22 SJSU-T. Winston, 4-yd. pa NAVY-K. Reynolds, 38-yd	ss fro	m D. Fa	les (D.	Fales	rush)			3/2:06 24-30 31-30
NAVY-K. Reynolds, 20-yd SJSU-K. Nunn, 2-yd. pass SJSU-K. Nunn, 10-yd. pas NAVY-K. Reynolds, 25-yd	. run from s fron . run	(N. Sloa D. Fale n D. Fal (N. Sloa	an kick s (C. Jo es (A. I an kick) nes p Lopez	ass)	4/2:38 4/0:00 1OT 1OT		38-30 38-38 38-45 45-45
NAVY-K. Reynolds, 7-yd. SJSU-T. Tucker, 5-yd. run NAVY-K. Reynolds, 25-yd	(A. Lo					20T 20T 30T		52-45 52-52 58-52
TEAM STATISTICS First Downs. Rushes-Yards. Passing Yards Passes. Total Offense Average Per Play Punts-Average Fumbles-Lost Penalties-Yards Punt Returns-Yards Kickoff Returns-Yards Possession Time						62-432 46 478 7.0 1-38.0 1-0 1-15 1-24 4-98		SJSU 32 39-160 440 42-56-1 600 6.3 1-52.0 1-1 4-51 0-0 5-109 30:37

INDIVIDUAL STATISTICS

Rushing

Navy: K. Reynolds, 36-240; G. Whiteside, 5-43; D. Staten, 4-39; D. Sander, s 6-36; Q Singleton, 6-31; D. Brown, 2-26; M. Thomas, 2-15.

San José State: J. Lawson 26-98; T. Tucker 11-62; D. Fales 2-0.

Passing

Navy: K. Reynolds 4-6-0-46. San José State: D. Fales 42-56-1-440.

Receiving

Navy: C. Bolena, 1-19; D. Brown, 1-14; M. Aiken, 1-10; D. Staten, 1-3. San José State: T. Winston, 10-86; T. Tucker, 9-107; C. Jones, 7-101; J. Lawson, 7-56; K. Nunn, 5-41; B. Freeman, 2-13; T. Crawley, 1-30; J. Carr, 1-6.



Thomas Tucker caught a touchdown pass and rushed for another against Navy.

San José State vs. #16-Fresno State Spartan Stadium, San José, Calif. November 29, 2013

SCORE BY QUARTERS	1	2	3	4	TOTAL
Fresno State (10-1, 7-1 MW)	27	14	3	8	52
San José State (6-6, 5-3 MW)	21	21	10	10	62
SCORING SUMMARY			ОТ	R./TIME	FS-SISU
SJSU-K. Nunn, 31-yd. pass from	n D. Fales	(A Long			0-7
FS-J. Harper, 27-yd. pass from l					07
10 j. Haipei, 27 ya. puss nom	J. Curr (C	. meoun		/12:05	6-7
SJSU-C. Jones, 19-yd. pass from	D Fales	(A Lope			6-14
FS-D. Adams, 23-yd. pass from					13-14
FS-D. Adams, 4-yd. pass from I					20-14
SJSU-K. Nunn, 75-yd. pass from					20-21
FS-D. Adams, 32-yd. pass from					27-21
SJSU-C. Jones, 38-yd. pass from					27-28
FS-J. Johnson, 5-yd. pass from I					34-28
SJSU-T. Winston, 16-yd. pass fr					34-35
FS-I. Burse, 21-yd. pass from D	. Carr (C.	McGuire	kick)	2/1:43	41-35
SJSU-C. Jones, 19-yd. pass from	D. Fales	(A. Lope	z kick) 2	/00:18	41-42
SJSU-T. Tucker, 7-yd. run (A. L	opez kick)) .	3	3/9:14	41-49
FS-C. McGuire, 42-yd. field goa	d		3	3/4:48	44-49
SJSU-A. Lopez, 45-yd. field goa	ıl		3	3/2:49	44-52
SJSU-D. Fales, 1-yd. run (A. Lo	pez kick)		4	/11:48	44-59
SJSU-A. Lopez, 37-yd. field goa				4/4:46	44-62
FS-J. Quezada, 1-yd. run (I. Bu	se pass)		4	4/2:03	52-62
				50	61611
TEAM STATISTICS				FS	SJSU
First Downs.					36
Rushes-Yards					45-159
Passing Yards					577 38-46-0
Passes Total Offense					38-46-0 736
					736 8.1
Average Per Play					0.1 1-56.0
Punts-Average Fumbles-Lost					2-2
Penalties-Yards					5-45
Punt Returns-Yards					0-0
Kickoff Returns-Yards					2-37
raction returns ratus				0 101	207

INDIVIDUAL STATISTICS

Rushing

Fresno State: J. Quezada, 7-50; M. Waller, 5-45; D. Carr, 4-32.

San José State: T. Tucker, 17-65; J. Lawson, 14-44; D. Fales, 6-33; J. Simpson, 5-15, C. Jones, 1-5, Team, 2-(-3).

Passing

Fresno State: D. Carr, 38-50-1-519; Team, 0-1-0-0.

San José State: D. Fales, 37-45-0-547; B. Freeman, 1-1-0-30.

Receiving

Fresno State: D. Adams, 13-264; I. Burse, 10-96; J. Quezada, 5-39; J. Johnson, 4-36; M. Waller, 3-20; G. Watson, 2-37; J. Harper, 1-27.

San José State: T. Winston, 10-164; K. Nunn, 10-160; C. Jones, 8-146; T. Tucker, 5-53; T. Crawley, 2-15; B. Freeman, 1-18; J. Carr, 1-17; J. Lawson, 1-4.



David Fales was the National Offensive Player of the Week for leading the Spartans to the win over #16-Fresno State.



RECORD: ALL GAMES CONFERENCE		E RALL 6-6 5-3	HO 3-3 2-2	-0	AWAY 3-3-0 3-1-0	NEUTI 0-0 0-0	RAL
NON-CONFERI		1-3	1-1		0-2-0	0-0	
DATE 8/29/13 9/7/13 9/21/13 9/27/13 10/5/13 10/12/13 10/26/13 11/2/13 11/9/13 11/16/13 11/22/13	at #5-Stand at Minneso *UTAH ST *at Hawai' *at Colorae *WYOMIN *at UNLV	ENTO STA ford Dta ATE i do State NG GO STATE		SCOR 24-0 (W 34-13 (I 43-24 (I 40-12 (I 37-27 (V 34-27 (V 51-44 (V 34-24 (V 34-30 (I 38-16 (I 38-16 (I 38-52 (L-3	√) L) L) V) V) V) V) L) L)	ATTENI 13,13 50,42 45,64 10,53 27,14 26,02 16,12 15,83 17,93 20,73 16,87	6 4 7 3 6 2 3 7 2 7 7
11/29/13 * – Mountain We		NO STATE nce game		62-52 (V	V)	23,57	4
TEAM STATIST SCORING Points Per Ga FIRST DOWNS Rushing Passing Penalty RUSHING YARI Yards gained Yards lost rus Rushing Atte Average Per I Average Per I NT RETURNS KICK RETURN PUNT RETURN INT RETURNS KICK RETURN PUNT RETURN INT RETURNS KICK GETURN PUNT RETURN INT RETURNS KICK OFFS-Yard Average Per I Net kick aver TIME OF POSSI 3RD-DOWN Co 3rd-Down Pc SACKS BY-Yard MISC YARDS TOUCHDOWNS FIELD GOALS-, ON-SIDE KICKS RED-ZONE SCO	ume DAGE rushing shing mpts Rush Game AAGE int. Pass Catch Game SE Play Game S: #-Yards AVERAGE (AVERAGE (AVERAGE (AVERAGE (AVERAGE Came Sister Sister Siste	me (35-	32 2 1 1 1 16 199 2 42 335 599 9 6 499 44.8 10 12 18 42 499 44.8 10 12 18 42 499 44.8 10 12 18 42 499 44.8 10 12 18 42 44.8 10 12 18 42 44.8 10 12 18 42 44.8 10 12 18 42 44.8 10 12 18 42 44.8 10 12 18 42 44.8 10 12 18 42 44.8 10 12 18 16/-5 60 300 82/1 18- 18- 16/-62 18- 18	$\begin{array}{l} 89\\ 2.4\\ 95\\ 0.72\\ 18\\ 43\\ 932\\ 3.8\\ 7.3\\ 12\\ 7.1\\ 14\\ 3.6\\ 3.5\\ 932\\ 3.8\\ 7.3\\ 12\\ 7.1\\ 14\\ 3.6\\ 5.9\\ 3.1\\ 152\\ 58\\ 5.2\\ 1.8\\ 61\\ 82\\ 4.4\\ 10\\ 1.7\\ 68\\ 89\\ \%\\ 62\\ \%\\ 99\\ 0\\ 46\\ 7.1\\ 10\\ 1.7\\ 68\\ 89\\ \%\\ 62\\ \%\\ 99\\ 0\\ 46\\ 7.1\\ 10\\ 1.7\\ 68\\ 89\\ \%\\ 62\\ \%\\ 99\\ 0\\ 46\\ 7.1\\ 10\\ 1.7\\ 68\\ 89\\ \%\\ 62\\ \%\\ 99\\ 0\\ 46\\ 7.1\\ 10\\ 1.7\\ 68\\ 89\\ \%\\ 62\\ \%\\ 99\\ 0\\ 46\\ 7.1\\ 10\\ 1.7\\ 68\\ 89\\ \%\\ 62\\ \%\\ 99\\ 0\\ 46\\ 7.1\\ 10\\ 1.7\\ 68\\ 89\\ \%\\ 62\\ \%\\ 99\\ 0\\ 46\\ 7.1\\ 10\\ 1.7\\ 68\\ 89\\ \%\\ 62\\ \%\\ 99\\ 0\\ 46\\ 7.1\\ 10\\ 1.7\\ 68\\ 89\\ \%\\ 62\\ \%\\ 99\\ 0\\ 46\\ 7.1\\ 10\\ 1.7\\ 68\\ 89\\ \%\\ 62\\ \%\\ 99\\ 0\\ 46\\ 7.1\\ 10\\ 1.7\\ 68\\ 89\\ \%\\ 62\\ \%\\ 99\\ 0\\ 46\\ 7.1\\ 10\\ 1.7\\ 68\\ 89\\ \%\\ 62\\ \%\\ 99\\ 0\\ 46\\ 7.1\\ 10\\ 1.7\\ 68\\ 89\\ \%\\ 62\\ \%\\ 99\\ 0\\ 46\\ 7.1\\ 10\\ 1.7\\ 68\\ 9\\ \%\\ 99\\ 0\\ 46\\ 7.1\\ 10\\ 1.7\\ 68\\ 9\\ \%\\ 99\\ 0\\ 46\\ 7.1\\ 10\\ 1.7\\ 68\\ 9\\ \%\\ 99\\ 0\\ 46\\ 7.1\\ 10\\ 1.7\\ 68\\ 9\\ \%\\ 99\\ 0\\ 46\\ 7.1\\ 10\\ 1.7\\ 68\\ 9\\ \%\\ 99\\ 0\\ 46\\ 7.1\\ 10\\ 1.7\\ 10\\ 10\\ 1.7\\ 10\\ 10\\ 10\\ 10\\ 10\\ 10\\ 10\\ 10\\ 10\\ 10$			1 1 1 3 3 3 7 5 0 5 1 2 6 9 6 2 2 7 7 6 1 8 1 2 7 8 3 2 9 1 5 6 0 3 6 6 0 4 7 2 3 % 9 % 5 6 5 2 1 %
PAT-ATTEMPTS ATTENDANCE		(39-	40) 98 98,1			(45-51) 889 185,81	
Games / Avg Per		6	6/16,3			6/30,96	
SCORE BY QU San José State Opponents		1st 2n 80 14 99 10	2	3rd 75 92	4th 78 101	OT 14 20	Total 389 421

TUCKER, Thomas 8SIMPSON, Jason 12CRAWLEY, Tim 12WILSON, Hansell 12BURKE, Osirius 9JURICH, Blake 5JONES, Chandler 12JELKS, Alvin 4FALES, David 12SMITH, Shane 12ERVIN, Tyler 1TEAM 6San José State 12	Att Gain 164 809 66 358 64 287 51 239 1 20 7 16 8 288 5 13 2 11 48 155 4 5 2 2 10 0 432 1943 491 2780 5 Eff.	21 20 10 20 0 4 16 1 0 148 1 0 54 295 1	Net Avg. 788 4.8 338 5.1 277 4.3 20 20.0 12 1.7 12 1.5 12 2.4 11 5.5 7 0.1 4 1.0 2 1.0 -54 -5.4 648 3.8 575 5.2 Pct. Yds	TD LG 4 39 3 37 2 55 1 18 0 20 0 5 0 13 0 6 0 6 0 4 0 2 0 0 12 55TD 29 67	Avg/G 71.6 42.2 23.1 18.2 1.7 1.3 2.4 1.0 2.8 0.6 0.3 2.0 -9.0 137.3 214.6 G Avg/G
FALES, David 12	153.34	312-487-13	64.1 4189	9 33 83	3 349.1
JURICH, Blake 5 FREEMAN, Billy 12		3-6-1 2-2-0	50.0 22 100.0 60		
TEAM 6 San José State 12		0-1-0			0.0
Opponents 12		317-496-14 251-407-12	63.9 427: 61.7 2930		
RECEIVING GI		Yds	Avg. TI	0	Avg/G
JONES, Chandler 12 WINSTON, Tyler 10		1356 858	17.2 1 14.8 1	5 77 5 62	113.0 85.8
NUNN, Kyle 12		505		5 75	42.1
FREEMAN, Billy 12		427		2 47	35.6
CARR, Jabari 10 TUCKER, Thomas 8		173 232		0 18 1 28	17.3 29.0
CRAWLEY, Tim 12		197		2 30	16.4
LAWSON ,Jarrod 11		223		1 83	20.3
GRIGSBY, Noel 2 SMITH, Shane 12		106 49		2 26 1 20	53.0 4.1
SIMPSON, Jason 12	5	20) 11	1.7
WILSON, Hansell 12		67 20) 56	5.6
VOLLERT, Andrew 1 THIEL, Jordan 9		29 17		0 29 0 17	29.0 1.9
BRADBURY, Daniel 12		8		0 8	0.7
JELKS, Alvin 4		4) 4	1.0
San José State 12 Opponents 12		4271 2936	13.5 34 11.7 20		355.9 244.7
INTERCEPTIONS BENWIKERE, Bene TAGO, Christian HIGHTOWER, Forrest FRIERSON, Dasheon PRUITT, Jimmy LINTON, Sean SMITH, Keith CONNETTE, Simon San José State Opponents	No. 5 1 1 1 1 1 1 1 1 2 12		Avg 6.6 21.0 4.0 0.0 0.0 0.0 0.0 0.0 4.8 3.1	TD 0 0 0 0 0 0 0 0 0 0 0 0 0 0	LG 33 21 4 0 0 0 0 0 0 33 16
PUNT RETURNS	No.		Avg	TD	LG
CRAWLEY, Tim OGBURN, Jr., Damon	5 2		5.4 4.0	0 0	11 7
GRIGSBY, Noel	2	16	8.0	0	22
BENWIKERE, Bene San José State	1 10		1.0 5.2	0 0	1 22
San José State Opponents	10		5.2 9.9	0	22
KICK RETURNS	No.	Yds	Avg	TD	LG
CRAWLEY, Tim	21		18.6	0	45
OGBURN, Jr., Damon TUCKER, Thomas	15 7		17.1 20.9	0 0	25 30
HIGHTOWER, Forrest			20.9	0	21
San José State	44		18.5	0	45 54
Opponents	40 N		22.2	0	54
FUMBLE RETURNS San José State	No. 0		Avg 0.0	TD 0	LG
Opponents	0	0	0.0	0	

2014 SAN JOSÉ STATE UNIVERSITY FOOTBALL

TOTAL OFFENSE	G	Plays	Rush	Pass	Total	Avg./G		
FALES, David	12	535	7	4189	4196	349.7		
LAWSON, Jarrod	11	164	788	0	788	71.6		
TUCKER, Thomas	8	66	338	0	338	42.2		
SIMPSON, Jason	12	64	277	0	277	23.1		
CRAWLEY, Tim	12	51	219	Ő	219	18.2		
FREEMAN, Billy	12	2	0	60	60	5.0		
JURICH, Blake	5	14	12	22	34	6.8		
WILSON, Hansell	12	1	20	0	20	1.7		
JONES, Chandler	12	5	12	õ	12	1.0		
BURKE, Osirius	9	7	12	0	12	1.3		
JELKS, Alvin	4	2	11	0	11	2.8		
SMITH, Shane	12	4	4	õ	4	0.3		
ERVIN, Tyler	1	2	2	0	2	2.0		
TEAM	6	11	-54	0	-54	-9.0		
San José State	12	928	1648	4271	5919	493.2		
Opponents	12	898	2575	2936	5511	459.2		
Opponents	12	0,0	2575	2,50	5511	437.2		
ALL-PURPOSE								
RUNNING	G	Rush	Rec	PR	KOR	IR	Total	Avg./G
JONES, Chandler	12	12	1356	0	0	0	1368	114.0
LAWSON, Jarrod	11	788	223	0	0	0	1011	91.9
WINSTON, Tyler	10	0	858	0	0	0	858	85.8
CRAWLEY, Tim	10	219	197	27	391	0	834	69.5
TUCKER, Thomas	8	338	232	0	146	0	716	89.5
NUNN, Kyle	12	0	232 505	0	140	0	505	42.1
FREEMAN, Billy	12	0	427	0	0	0	427	35.6
SIMPSON, Jason	12	277	20	0	0	0	297	24.8
OGBURN, Jr., Damon	12	0	20	8	256	0	264	24.0
CARR, Jabari	10	0	173	0	230	0	173	17.3
GRIGSBY, Noel	2	0	175	16	0	0	122	61.0
WILSON, Hansell	12	20	67	0	0	0	87	7.2
SMITH, Shane	12	4	49	0	0	0	53	4.4
BENWIKERE, Bené	12	4	49	1	0	33	34	4.4 3.1
VOLLERT, Andrew	1	0	29	0	0	0	29	29.0
HIGHTOWER, Forrest	12	0	0	0	21	4	29	29.0
TAGO, Christian	12	0	0	0	0	4 21	23	1.9
THIEL, Jordan	9	0	17	0	0	0	17	1.9
JELKS, Alvin	4	11	4	0	0	0	17	3.8
BURKE, Osirius	9	11	4	0	0	0	13	1.3
JURICH,Blake	5	12	0	0	0	0	12	2.4
BRADBURY, Daniel	12	12	8	0	0	0	8	0.7
FALES, David	12	7	0	0	0	0	7	0.7
	12	2	0	0	0	0	2	2.0
ERVIN, Tyler TEAM	6	-54	0	0	0	0	-54	-9.0
San José State	12	-54 1648	4271	52	814	58	-34 6843	-9.0 570.2
,	12	2575	4271 2936	52 168	814 887	58 43	6609	570.2 550.8
Opponents	12	2375	2936	109	887	43	0009	550.8

PUNTING	No.	Yds	Avg.	LG	ТВ	FC	I20	50+	Blkd	
WAID, Harrison	48	2082	43.4	65	6	9	12	12	0	
San José State	48	2082	43.4	65	6	9	12	12	0	
Opponents	48	2043	42.6	66	2	16	18	10	0	

					PATs				
SCORING	TD	FGs	Kick	Rush	Rec	Pass	DXP	Saf I	oints
LOPEZ, Austin	-	22-27	39-40	-	-	-	-	-	105
JONES, Chandler	15	-	-	-	1	-	-	-	92
WINSTON, Tyler	5	-	-	-	-	-	-	-	30
LAWSON ,Jarrod	5	-	-	-	-	-	-	-	30
NUNN, Kyle	5	-	-	-	-	-	-	-	30
TUCKER, Thomas	4	-	-	-	-	-	-	-	24
CRAWLEY, Tim	3	-	-	2-2	-	-	-	-	22
FALES, David	2	-	-	1-1	-	1-3	-	-	14
FREEMAN, Billy	2	-	-	-	-	-	-	-	12
SIMPSON, Jason	2	-	-	-	-	-	-	-	12
GRIGSBY, Noel	2	-	-	-	-	-	-	-	12
SMITH, Shane	1	-	-	-	-	-	-	-	6
IRVING, Isaiah	-	-	-	-	-	-	-	-	0
San José State	46	22-27	39-40	3-3	1	1-3	-	-	389
Opponents	55	14-22	45-51	-	2	2-3	-	-	421





David Fales



Chandler Jones



Jarrod Lawson



Austin Lopez



FIELD							
GOALS	FGM-FGA	Pct	0-19	20-29	30-39	40-49	50-99
LOPEZ,Austin	22-27	81.5	1-1	5-7	6-7	8-10	2-2
FG SEQUENCE		San José State		OPPONENTS			
Sacramento State	2	(37)		46,45			
Stanford		(30),(22)		(40),52,(48)			
Minnesota		(30)		51,(22)			
Utah State		(31),(26),42		(24),(45),(24),(21)			
Hawai`i		(44),(51),(37),24		27			
Colorado State		(26),(18)		(27),(47)			
Wyoming		21		(43)			
UNLV		(20),(44)		(20),45			
San Diego State		(43),(27),(46),38		35,38			
Nevada		(47),(44),(50)		(44)			
Navy		(41),46 (37)			
Fresno State		(45),(37)		(42)			

Numbers in (parentheses) indicate field goal was made.

KICKOFFS	No.	Yds	Avg	ТВ	OB	Retn	Net	YdLn
WAID, Harrison	75	4510	$60.\bar{1}$	32	2			
San José State	75	4510	60.1	32	2	22.2	37.6	27
Opponents	77	4650	60.4	25	3	18.5	41.7	23

					DEFEN	SIVE STAT						_	
			kles			-Sacks-	Pass De			-Fumbles-			Blkd
_	GP	Solo	Assist	Total	TFL/Yds	No-Yds	Int-Yds	BrUp	QBH	Rcv-Yds	FF	Kick	Safety
31 SMITH, Keith	12	78	81	159	8.0-19		1-0	1	1	•	2		
4 TAGO, Christian	11	49	41	90	10.5-39	4.0-22	1-21					1	
12 HIGHTOWER, Forrest	12	40	23	63	0.5-1		1-4	3	1		1		
6 OGBURN, Jr., Damon	11	42	19	61				4					
21 BENWIKERE,Bene	11	38	17	55	2.0-11	1.0-6	5-33	11	1	1-0			
8 PRUITT, Jimmy	12	26	26	52	0.5-1		1-0	3					
28 CONNETTE, Simon	12	31	14	45	2.5-8		1-0	3		1-0		1	
53 IRVING,Isaiah	11	23	17	40	5.0-23	2.0-14		U	2		•	-	•
3 RACITI, Travis	12	22	15	37	4.0-9	2.0-7		•	-		•	2	•
5 FRIERSON, Dasheon	12	28	8	36	3.0-14		1-0	9	•	1-0	•	2	•
·	12	20	12	32	3.0-14	3.0-31		1	5	1-0	•	•	•
95 BACON,Sean							-	1			•	•	•
94 TAYLOR, Eugene	12	8	18	26	4.0-14	4.0-14	•	•	1	•	•	•	•
55 SAUCEDO, Moses	12	12	11	23	1.0-2	•		•	•	. •	•	•	
93 VAE,Foloi	12	9	13	22	3.0-5	1.0-2		•		1-0	•		
98 POPOVICH, Tony	7	6	9	15								1	
25 KING,Akeem	11	11	4	15				2					
29 HILL,Chris	7	7	5	12									
22 ROACH,Hector	6	7	5	12	1.0-1								
57 FALO,Nate	12	1	9	10								1	
90 GUANELLA, Garrett	4	4	5	9				1					
97 LARCEVAL, Anthony	9	6	3	9		•	•	-	1	·	•	•	•
20 AL-UQDAH, Esston	7	7	1	8			•	•	1	•	•	•	•
9 LINTON,Sean	6	3	4	7	•	•	1-0	•	•	•	•	•	•
,	0 10			6			1-0		•	•	•	•	•
26 BARNES,Dominic		6			•	·	•	•	•	•	•	•	•
49 SMITH,Shane	12	2	2	4	•	•	•	•	·	•	•	•	·
87 WILSON, Hansell	12	2	2	4					:	•	•		
66 SYKES,Keenan	4	3	1	4	•			•	1	•	•		
89 JONES, Chandler	12	3	1	4									
70 VILLANUEVA, Fernando		1	2	3								1	
10 WAID, Harrison	12	2	1	3									
48 KITTRELL,Niko	4	1	2	3									
91 BLAKE,Adrian	6	3		3	1.0-3	1.0-3			1				
4H HARPER,Ryan	4	2		2									
40 LAWSON, Jarrod	11	1	1	2		-	-	-	-	-		-	-
19 NUNN,Kyle	12	2		2	•	•	•	•	•	•	•	•	•
46 DiSALVO,Ryan	12	1	1	2		•	•	•	•	•	•	•	•
33 KUH,Brad	9	-	1	1	•	•	•	•	•	•	•	•	•
,	2	•	1	1		•	•	•	•	•	•	•	•
56 BLACKSILL,Doug	2		1				•	•	•	•	•		•
22 BURKE, Osirius	-	1	•	1	•	•	•	•	•	•	•	•	•
32 SIMPSON, Jason	12	1	•	1	•		•	•	•	•	•		•
27 MONROE,Brandon	2	1		1			•	•	-	•	•		•
38 GILBREATH, Arthur	10		1	1									
61 PAL,Amar	12		1	1				•					
2 CRAWLEY,Tim	12	1		1								-	
15 WINSTON, Tyler	10		1	1									
35 GOFORTH, Ryan	6	1		1									
86 HILL,Christian	1		1	1									
44 ZIZZO,Tony	7	1		1	÷	÷	-					•	•
San José State	12	513	379	892	49-181	18-99	12-58	39	14	5-0	3	7	
Opponents	12	505	428	933	68-263	21-155	12-38	38	14	8-0	9	1	•
OFFonents	14	505	740	200	00-205	21-100	11-10	50	14	0-0	,	1	•

2014 SAN JOSÉ STATE UNIVERSITY FOOTBALL

Blk 1

Lg 51



SAN JOSÉ STATE GAME HIGHS Oct. 5)

01111, je	.01	o mile officie mono
Rushes	55	at Hawai`i (Oct. 5)
Yards Rushing	312	at UNLV (Nov. 2)
Yards Per Rush	6.9	at UNLV (Nov. 2)
TD Rushes	2	four times
Pass attempts	56	vs.Navy (Nov. 22)
Pass completions	42	vs.Navy (Nov. 22)
Yards Passing	577	vs. Fresno State (Nov. 29)
Yards Per Pass	13.0	vs Wyoming (Oct. 26)
TD Passes	6	vs. Fresno State (Nov. 29)
Total Plays	95	vs.Navy (Nov. 22)
Total Offense	736	vs. Fresno State (Nov. 29)
Yards Per Play	9.3	at Minnesota (Sept. 21)
Points	62	vs. Fresno State (Nov. 29)
Sacks By	3	three times
First Downs	36	vs. Fresno State (Nov. 29)
Penalties	11	vs. Utah State (Sept. 27)
Penalty Yards	108	vs. Utah State (Sept. 27)
Turnovers	4	vs. Utah State (Sept. 27)
Interceptions By	3	at Hawai'i (Oct. 5)
Punts	7	at Hawai'i (Oct. 5)
Punting Avg	56.0	vs. Fresno State (Nov. 29)
Long Punt	65	at Minnesota (Sept. 21)
	65	vs. Utah State (Sept. 27)
Punts inside 20	2	five times
Long Punt Return	22	vs. Sacramento State (Aug. 29)

Yards Rushing 43 7

Yards Per Rush	7
TD Rushes	
Pass attempts	5
Pass completions	3
Yards Passing	51
Yards Per Pass	10
TD Passes	
Total Plays	ç
Total Offense	64
Yards Per Play	9
Points	5
Sacks By	
First Downs	3
Penalties	
Penalty Yards	ç
Turnovers	
Interceptions By	
Punts	
Punting Avg.	51
Long Punt	6
Punts inside 20	
Long Punt Return	2

Rushes

· · · -	
67	Minnesota (Sept. 21)
432	Navy (Nov. 22)
7.9	Fresno State (Nov. 29)
7	Navy (Nov. 22)
53	Hawai`i (Oct. 5)
38	Fresno State (Nov. 29)
519	Fresno State (Nov. 29)
10.2	Fresno State (Nov. 29)
6	Fresno State (Nov. 29)
93	Utah State (Sept. 27)
646	Fresno State (Nov. 29)
9.6	Fresno State (Nov. 29)
58	Navy (Nov. 22)
5	Nevada (Nov. 16)
32	Utah State (Sept. 27)
9	Utah State (Sept. 27)
97	Fresno State (Nov. 29)
4	Hawai'i (Oct. 5)
3	Utah State (Sept. 27)
9	Hawai'i (Oct. 5)
51.2	New Mexico State (Nov. 10)
66	Fresno State (Nov. 29)
3	Utah State (Sept. 27)
24	Navy (Nov. 22)

OPPONENT GAME HIGHS

Bené Benwikere



Christian Tago



Tyler Winston



Keith Smith

SAN JOSÉ STATE INDIVIDUAL GAME HIGHS + TINIT V/ (NI

INDI	110	
Rushes	28	Jarrod Lawson at UNLV (Nov. 2)
Yards Rushing	187	Jarrod Lawson at UNLV (Nov. 2)
TD Rushes	1	12 times by five different players
Long Rush	55	Jason Simpson vs Sacramento State
		(Aug 29)
Pass attempts	56	David Fales, vs. Navy (Nov. 22)
Pass completions	42	David Fales vs Navy (Nov 22)
Yards Passing	547	David Fales, vs. Fresno State (Nov. 29)
TD Passes	6	David Fales, vs. Fresno State (Nov. 29)
Long Pass	83	David Fales, at Colorado State
		(Oct. 12)
Receptions	11	Chandler Jones vs. San Diego State
		(Nov. 9)
Yards Receiving	197	Chandler Jones at Minnesota
		(Sept. 21)
TD Receptions	3	Chandler Jones, three times
Field Goals	3	Austin Lopez, three times
Long Field Goal	51	Austin Lopez, at Hawai'i (Oct. 5)
Punts	7	Harrison Waid, at Hawai'i (Oct. 5)
Punting Avg.	56.0	Harrison Waid, vs. Fresno State
		(Nov. 29)
Long Punt	65	Harrison Waid, twice
Punts Inside 20	2	Harrison Waid, five times
Long Punt Return	22	Noel Grigsby, vs. Sacramento State
		(Aug. 29)
Long Kickoff Retu	rn 45	Tim Crawley, at Hawai'i (Oct. 5)
Tackles	21	Keith Smith, at Minnesota (Sept. 21)
Sacks	2.0	Eugene Taylor, vs. Sacramento State
		(Aug. 29)
	2.0	Travis Raciti, vs. Utah State (Oct. 27)
Tackles for Loss	3.0	Travis Raciti, vs. Utah State (Oct. 27)
Interceptions	1	Seven different players
-		

OPPONENT INDIVIDUAL GAME HIGHS

Rushes	36	Keenan Reynolds, Navy (Nov 22)
Yards Rushing	240	Keenan Reynolds, Navy (Nov 22)
TD Rushes	7	Keenan Reynolds, Navy (Nov 22)
Long Rush	67	Shawn Wick, Wyoming (Oct. 26)
Pass attempts	50	Derek Carr, Fresno State (Nov. 29)
		Sean Schroeder, Hawai'i (Oct. 25)
Pass completions	38	Derek Carr, Fresno State (Nov. 29)
Yards Passing	519	Derek Carr, Fresno State (Nov. 29)
TD Passes	6	Derek Carr, Fresno State (Nov. 29)
Long Pass	93	Brett Smith, Wyoming (Oct. 26)
Receptions	13	Davante Adams, Fresno State
		(Nov. 29)
Yards Receiving	264	Davante Adams, Fresno State
		(Nov. 29)
TD Receptions	3	Davante Adams, Fresno State
		(Nov. 29)
Long Reception	93	Robert Herron, Wyoming (Oct. 26)
Field Goals	4	Nick Diaz, Utah State (Sept. 27)
Long Field Goal	48	Josh Williamson, Stanford (Sept. 7)
Punts	9	Ruben Guzman, Hawaii (Oct. 5)
Punting Avg.	51.2	Chase Tenpenny, Nevada (Nov 16)
Long Punt	66	Garret Swanson, Fresno State
		(Nov. 29)
Long Punt Return	24	Shauan Lynch, Navy (Nov. 22)
Long Kickoff Retu	rn 54	Bub Poueu-Luna, Hawaii (Oct. 5)
	54	Glover-Wright, Utah State (Sept. 27)
Tackles	18	D.J. Sargenti, Navy (Nov. 22)
	18	Cody Peterson, Navy (Nov. 22)
Sacks	2.0	Brock Hekking, Nevada (Nov. 16)
	2.0	Corey James, Colorado State
		(Oct. 12)
	2.0	Trent Murphy, Stanford (Sept. 7)
Tackles For Loss	3.0	Sonny Puletai, Wyoming (Oct. 26)
Interceptions	1	14 players



2013 Conference & National Honors

Keith Bendixen, OG Academic All-Mountain West

Bene Benwikere, CB First-team All-Mountain West

Jim Thorpe Award, Bronco Nagurski Trophy, Chuck Bednarik Award, College Football Performance Awards Watch Lists

Vince Buhagiar, LB Rotary Lombardi Award Watch List

Osirius Burke, RB Academic All-Mountain West

Tim Crawley, RB Academic All-Mountain West

Mountain West Scholar-Athlete

Jimmie Dougherty, Offensive Coordinator/ Quarterbacks Coach Broyles Award nominee

Tyler Ervin, RB Paul Hornung Award, College Football Performance Awards Watch Lists



David Fales is the second San José State player in school history to be named a Walter Camp National Football Foundation Player of the Week.

David Fales, QB Second-team All-Mountain West

Walter Camp National Football Foundation - National Offensive Player of the Week (11/30)

ESPN.com 5-Star Player of the Week (12/2)

CBSSports.com Offensive Player of the Week (12/2)

College Football Performance Awards -National Performer of the Week (11/30)

Senior Bowl National Senior of the Week (12/2)

The Kickoff National Offensive Player of the Week (12/2)

Manning Award Star of the Week (10/12, 10/26, 12/2)

Davey O'Brien Quarterback of the Week honorable mention (10/26)

College Football Performance Awards -National Offensive Player of the Week (10/26)

College Football Performance Awards -Quarterback Performer of the Week (10/26, 11/30)

College Football Performance Awards -Honorable mention Quarterback Performer of the Week (10/12)

Mountain West Offensive Player of the Week (10/12, 10/26, 11/30)

Manning Award, Johnny Unitas Golden Arm Award, Maxwell Award, Davey O'Brien National Quarterback of the Year Award, College Football Performance Awards Watch Lists

Nate Falo, DL Academic All-Mountain West

Billy Freeman, TE Honorable mention All-Mountain West

CollegeFootballNews.com All-Freshman team honorable mention

College Football Performance Awards -Honorable mention Tight End of the Week (9/21), (10/5), (10/26)

Dasheon Frierson, CB Academic All-Mountain West

Arthur Gilbreath, S Academic All-Mountain West

Noel Grigsby, WR Biletnikoff Award, College Football Performance Awards Watch Lists **Reuben Hasani, C** Academic All-Mountain West

Chandler Jones, WR First-team All-Mountain West



Chandler Jones was nominated for the Burlsworth trophy and was a SI.com honorable mention All-America.

SI.com honorable mention All-America

Burlesworth Trophy nominee

College Football Performance Awards -National Wide Receiver Performer of the Week (9/21)

College Football Performance Awards -Honorable mention Wide Receiver Performer of the Week (10/26, 11/30)

Biletnikoff Award Watch List

Ryan Jones, OG Honorable mention All-Mountain West

Nicholas Kaspar, OG Second-team All-Mountain West

Academic All-Mountain West

National Football Foundation Hampshire Honor Society honoree

Rotary Lombardi Award Watch List

Akeem King, S Academic All-Mountain West

Anthony Larceval, DT Discover Orange Bowl-Football Writers Association of America (FWAA) Courage Award winner

2013 Conference & National Honors





Anthony Larceval became the second San Jose State player to receive the Discover Orange Bowl - FWAA Courage Award.

Jarrod Lawson, RB CollegeFootballNews.com All-Freshman team honorable mention

College Football Performance Awards -Honorable mention All-Purpose Performer of the Week (10/12)

Sean Linton, CB Academic All-Mountain West

Austin Lopez, PK Second-team All-Mountain West

Mountain West Special Teams Player of the Week (11/2, 11/30)

College Football Performance Awards -Honorable mention Placekicker of the Week (10/12)

College Football Performance Awards -Honorable mention Specialist of the Week (10/26)

Lou Groza Collegiate Placekicking Award, College Football Performance Awards Watch Lists

Jon Meyer, OT Academic All-Mountain West

National Football Foundation's Hampshire Honor Society honoree

Kyle Nunn, WR College Football Performance Awards -Honorable mention Wide Receiver Performer of the Week (11/30)

David Peterson, C Academic All-Mountain West **Travis Raciti, DT** Academic All-Mountain West Rotary Lombardi Award, Chuck Bednarik Award Watch Lists

Evan Sarver, OT Academic All-Mountain West

Wes Schweitzer, OT Academic All-Mountain West

Keith Smith, LB First-team All-Mountain West

Rotary Lombardi Award, Chuck Bednarik Award, College Football Performance Awards Watch Lists



Keith Smith was the 2013 national leader in total tackles.

Shane Smith, RB Academic All-Mountain West

Christian Tago, LB CollegeFootballNews.com All-Freshman team honorable mention

Harrison Waid, P College Football Performance Awards -Honorable mention Punter of the Week (9/15, 10/27)

Ray Guy Award, College Football Performance Awards Watch Lists

Tyler Winston, WR Mountain West "Freshman of the Year"

PhilSteele.com Second-team Freshman All-America

Athlon Third-team Freshman All-America

CollegeFootballNews.com All-Freshman team honorable mention College Football Performance Awards -Honorable mention Wide Receiver Performer of the Week (10/26)

NCAA STATISTICS Team

Scoring Offense - 44th Total Öffense - 15th Rushing Offense - 97th Passing Offense - 6th Passing Efficiency - 17th Kickoff Returns - 113th Net Punting - 51st Scoring Defense - 103rd Total Defense - 103rd Rushing Defense - 102nd Passing Defense - 86th Passing Efficiency Defense - 91st Punt Returns - 102nd Turnover Margin - 94th tied Passes Intercepted - 69th Fumbles Recovered - 113th Fewest Fumbles Lost - 36th Turnovers Gained - 103rd Fewest Yards Penalized - 64th Sacks - 6th tied Sacks Allowed - 66th tied

Individuals (Top-50)

Passing Efficiency - David Fales, 19th Total Offense - David Fales, 4th Passing Yards - David Fales, 5th Completions Per Game - David Fales, 7th Passing Yards Per Completion -David Fales, 26th Completion Percentage -David Fales, 28th Passing TDs - David Fales, 9th tied Points Responsible For -David Fales, 16th Receptions - Chandler Jones, 24th tied Tyler Winston, 42nd Receiving Yards - Chandler Jones, 10th Receiving Yards Per Game -Chandler Jones, 6th Tyler Winston, 31st Receiving TDs - Chandler Jones, 3rd tied Punting - Harrison Waid, 22nd Field Goals Per Game - Austin Lopez, 4th Field Goal Percentage -Austin Lopez, 39th Scoring - Austin Lopez, 22nd Passes Defended -Bené Benwikere, 6th tied Interceptions - Bené Benwikere, 17th tied Total Tackles - Keith Smith, 1st Solo Tackles - Keith Smith, 7th



2013 Starting Lineups

Sacramento State	Stanford	Minnesota	Utah State	Hawai'i	Colorado State	Wyoming	UNLV	San Diego State	Nevada	Navy	Fresno State
						Offense					
Nunn	Carr	Carr	Carr	Winston	Winston	Winston	Winston	Winston	Winston	Winston	Winston
WR	WR	WR	WR	WR	WR	WR	WR	WR	WR	WR	WR
Schweitzer	Schweitzer	Schweitzer	Schweitzer	Schweitzer	Schweitzer	Schweitzer	Schweitzer	Schweitzer	Schweitzer	Schweitzer	Schweitzer
OT	OT	OT	OT	OT	OT	OT	OT	OT	OT	OT	OT
R. Jones	R. Jones	R. Jones	R. Jones	R. Jones	Hasani	Hasani	R. Jones				
OG	OG	OG	OG	OG	OG	OG	OG	OG	OG	OG	OG
Kaspar	Kaspar	Peterson	Peterson	Peterson	Peterson	Peterson	Peterson	Peterson	Peterson	Peterson	Peterson
C	C	C	C	C	C	C	C	C	C	C	C
Hasani	Hasani	Kaspar	Kaspar	Kaspar	Kaspar	Kaspar	Kaspar	Kaspar	Kaspar	Kaspar	Kaspar
OG	OG	OG	OG	OG	OG	OG	OG	OG	OG	OG	OG
Meyer	Meyer	Meyer	Meyer	Meyer	Meyer	Meyer	Meyer	Meyer	Meyer	Meyer	Meyer
OT	OT	OT	OT	OT	OT	OT	OT	OT	OT	OT	OT
Freeman	Freeman	Freeman	Freeman	Freeman	Nunn	Freeman	Freeman	Freeman	Freeman	Freeman	Freeman
TE	TE	TE	TE	TE	WR	TE	TE	TE	TE	TE	TE
Fales	Fales	Fales	Fales	Fales	Fales	Fales	Fales	Fales	Fales	Fales	Fales
QB	QB	QB	QB	QB	QB	QB	QB	QB	QB	QB	QB
Vollert	Nunn	Simpson	Simpson	Crawley	Crawley	S. Smith	Lawson	Lawson	S. Smith	S. Smith	Lawson
TE	WR	RB	RB	RB	RB	RB	RB	RB	RB	RB	RB
Ervin	C. Jones	C. Jones	C. Jones	C. Jones	Lawson	Lawson	C. Jones	C. Jones	Lawson	Lawson	C. Jones
RB	WR	WR	WR	WR	RB	RB	WR	WR	RB	RB	WR
Grigsby	Grigsby	Nunn	Nunn	Nunn	C. Jones	C. Jones	Nunn	Nunn	C. Jones	C. Jones	Nunn
WR	WR	WR	WR	WR	WR	WR	WR	WR	WR	WR	WR

						Defense					
E. Taylor	E. Taylor	E. Taylor	E. Taylor	E. Taylor	E. Taylor	Irving	Irving	Irving	E. Taylor	Irving	Irving
OLB	OLB	OLB	OLB	OLB	OLB	OLB	OLB	OLB	OLB	OLB	OLB
Raciti	Raciti	Raciti	Raciti	Kittrell	Raciti						
DT	DT	DT	DT	DT	DT	DT	DT	DT	DT	DT	DT
Popovich	Larceval	Larceval	Larceval	Falo	Falo	Falo	Falo	Falo	Falo	Vae	Falo
DT	NT	NT	NT	DT	NT						
Bacon	Popovich	Popovich	Popovich	Popovich	Popovich	Vae	Vae	Vae	Vae	Bacon	Vae
OLB	DT	DT	DT	OLB	DT						
Saucedo	Bacon	Irving	Irving	Irving	Irving	Benwikere	Bacon	Bacon	Bacon	Roach	Bacon
LB	OLB	OLB	OLB	OLB	OLB	CB	OLB	OLB	OLB	LB	OLB
K. Smith	K. Smith	K. Smith	K. Smith	K. Smith	K. Smith	K. Smith	K. Smith	K. Smith	K. Smith	K. Smith	K. Smith
LB	LB	LB	LB	LB	LB	LB	LB	LB	LB	LB	LB
Hill	Tago	Saucedo	Saucedo	Tago	Ogburn, Jr.						
CB	LB	LB	LB	LB	CB						
Benwikere	Saucedo	Benwikere	Benwikere	Frierson	Benwikere	Ogburn, Jr.	Ogburn, Jr.	Benwikere	Benwikere	Benwikere	Benwikere
CB	LB	CB	CB	CB	CB	CB	CB	CB	CB	CB	CB
Pruitt	Benwikere	Ogburn, Jr.	Ogburn, Jr.	Ogburn, Jr.	Ogburn, Jr.	Frierson	Frierson	Frierson	Frierson	Frierson	Frierson
CB	CB	CB	CB	CB	CB	CB	CB	CB	CB	CB	CB
Connette	Connette	Pruitt	Pruitt	Pruitt	Pruitt	Pruitt	Pruitt	Pruitt	Pruitt	Pruitt	Pruitt
S	S	S	S	S	S	S	S	S	S	S	S
Hightower	Ogburn, Jr.	Connette	Connette	Connette	Hightower	Hightower	Hightower	Hightower	Hightower	Connette	Hightower
S	S	S	S	S	S	S	S	S	S	S	S

2014 SAN JOSÉ STATE UNIVERSITY FOOTBALL

Mountain West





From its inception in 1999, the Mountain West has been committed to excellence in intercollegiate athletics, while promoting the academic missions of its member institutions. Progressive in its approach, the MW continues to cultivate opportunities for student-athletes to compete at the highest level, while fostering academic achievement and sportsmanship. Now in its 16th year, the MW has been assertive in its involvement with the NCAA governance structure and has taken a leadership role in the overall administration of intercollegiate athletics.

The Mountain West has marked several achievements over its first 15 years of existence, most notably becoming the first to establish a sports television network dedicated solely to an intercollegiate athletic conference (The Mtn.). The Mountain West also was the first to experiment with the coaches' challenge in the college football instant replay system, and was the first non-automaticqualifying BCS conference to participate in four BCS bowl games, winning three. In 2011-12, the Mountain West was among the first conferences to implement a league-wide state-of-the-art basketball instant replay system.

Additionally, the Mountain West was the first conference to have a member institution with No. 1 overall picks in both the NFL and NBA drafts in the same year (Utah's Alex Smith and Andrew Bogut, respectively in 2005). With UNLV's Anthony Bennett claiming the No. 1 pick in the 2013 NBA Draft, the Mountain West is one of three conferences to have multiple No. 1 NBA draft selections since 2000. Also, with San Diego State's Stephen Strasburg earning the No. 1 pick in the 2009 MLB Draft, the Mountain West is one of two conferences to have the No. 1 selection in each of the NFL, NBA and MLB drafts since the MW was founded in 1999.



The pending changes in the NCAA governance structure set the table for another Conference first, when two members of the MW Student-Athlete Advisory Committee (SAAC) were included in the June 2014 meeting of the Mountain West Board of Directors. New Mexico track and field athlete Kendall Spencer, the national chair of the 2014-15 NCAA Division I Student-Athlete Advisory Committee, and Air Force Academy volleyball player Emma Dridge joined the BOD members in this historic meeting to advance the discussion on student-athlete involvement in the NCAA and MW governance structure.



Craig Thompson Commissioner

The Mountain West is noted for its geographic diversity. Some of the most beautiful terrain and landscapes in the nation can be found within Mountain West boundaries, including the majestic Rocky Mountain range,

which borders five MW institutions (Air Force, Boise State, Colorado State, New Mexico and Utah State). The high plains of Wyoming (elevation 7,220 feet – the highest Division I campus in the nation) contrast with the desert cities of Las Vegas and Reno, home to UNLV and Nevada, respectively, while Fresno State, San Diego State and San José State add a West coast influence with their locations in Central, Southern and Northern California. The inclusion of the Hawai'i football program extends the Mountain West footprint to the beautiful islands in the Pacific Ocean.

2014 Mountain West Football Bowl Affiliations



December 20, 2014 Mountain West vs. Sun Belt





December 20, 2014 Mountain West vs. MAC



December 23, 2014 Mountain West vs. Navy/MAC



December 20, 2014 Mountain West vs. Pac-12



December 24, 2014 Mountain West vs. C-USA



Mountain West

2013 STANDINGS

Mountain Division MW GAMES				AL	L GA	MES
	W	L	Pct.	W	L	Pct.
Utah State	7	1	.875	9	5	.643
Boise State	6	2	.750	8	5	.615
Colorado State	5	3	.625	8	6	.571
Wyoming	3	5	.375	5	7	.417
New Mexico	1	7	.125	3	9	.250
Air Force	0	8	.000	2	10	.167
M . D' ' '						
West Division	Μ	W GA	MES	AL	L GA	MES
West Division	W W	W GA L	MES Pct.	AL W	L GAI L	MES Pct.
Fresno State						
	W	L	Pct.	W	L	Pct.
Fresno State	W 7	L 1	Pct. .875	W 11	L 2	Pct. .846
Fresno State San Diego State	W 7 6	L 1 2	Pct. .875 .750	W 11 8	L 2 5	Pct. .846 .615
Fresno State San Diego State UNLV	W 7 6 5	L 1 2 3	Pct. .875 .750 .625	W 11 8 7	L 2 5 6	Pct. .846 .615 .538

2013 Bowl Results

Gildan New Mexico Bowl Colorado State 48, Washington State 45

Famous Idaho Potato Bowl San Diego State 49, Buffalo 24



Royal Purple Las Vegas Bowl #25-USC 45, #20-Fresno State 20

Sheraton Hawai'i Bowl Oregon State 38, Boise State 23

San Diego Credit Union Poinsettia Bowl Utah State 21, #23-Northern Illinois 14

Heart of Dallas Bowl North Texas 36, UNLV 14

Mountain West Football Champions

- BYU, Colorado State, Utah 1999
- 2000 Colorado State
- 2001 BYU 2002 Colorado State
- 2003 Utah
- 2004 Utah
- 2005 TCU
- 2006 BYU
- 2007 BYU
- 2008 Utah
- 2009 TCU
- 2010 TCU
- 2011 TCU
- 2012 Boise State, Fresno State, San Diego State
- 2013 Fresno State

2013 PLAYERS OF THE WEEK

Offense

9/3	Derek Carr, Fresno State, QB
9/9	Kasey Carrier, New Mexico, RB
9/16	Caleb Herring, UNLV, QB
9/23	Brett Smith, Wyoming, QB
9/30	Devante Davis, UNLV, WR
10/7	Davante Adams, Fresno State, WR
10/14	David Fales, San José State, QB
10/21	Davante Adams, Fresno State, WR
10/28	David Fales, San José State, QB
11/4	Anthony LaCoste, Air Force, RB
11/11	Kapri Bibbs, Colorado State, RB
11/18	Kapri Bibbs, Colorado State, RB
11/25	Derek Carr, Fresno State, QB
12/1	David Fales, San José State, QB

Defense

	2 cremot
9/3	Marqueston Huff, Wyoming, DB
9/9	Eddie Yarbrough, Wyoming, DE
9/16	Demarcus Lawrence, Boise State, DE
9/23	Brock Hekking, Nevada, DE
9/30	Shaquil Barrett, Colorado State, LB
10/7	Brett Bowers, New Mexico, DE
10/14	Brett Bowers, New Mexico, DE
10/21	Demarcus Lawrence, Boise State, DE
10/28	Ejiro Ederaine, Fresno State, OLB
11/4	Kyler Fackrell, Utah State, DE
11/11	Nevin Lawson, Utah State, CB
11/18	Jonathan McNeal, Nevada, LB
11/25	J.J. Whitaker, San Diego State, DB
12/1	Nick Vigil, Utah State, LB

Special Teams

- 9/3 Colin McGuire, Fresno State, K
- 9/9 Isaiah Burse, Fresno State, PR
- 9/16 Shaquil Barrett, Colorado State, LB
- 9/23 Logan Yunker, UNLV, P
- 9/30 Logan Yunker, UNLV, P
- Joel Alesi, San Diego State, P 10/7
- 10/14Nolan Kohorst, UNLV, P
- 10/21Bruce Natson, Utah State, PR
- 10/28Marcel Jensen, Fresno State, TE
- 11/4 Austin Lopez, San José State, PK 11/11 Jared Roberts, Colorado State, K
- 11/18Chase Tenpenny, Nevada, P
- 11/25Tim Vizzi, San Diego State, PR 12/1
- Austin Lopez, San José State, PK

Academic All-Mountain West Spartans

- Keith Bendixen, OG Osirius Burke, RB Tim Crawley, RB Nate Falo, DL Dasheon Frierson, DB Reuben Hasani, C Arthur Gilbreath, S Nicholas Kaspar, OG
- Akeem King, S Sean Linton, CB Jon Meyer, OT David Peterson, C Travis Raciti, DL Evan Sarver, OT Wes Schweitzer, OT Shane Smith, RB

2014 SAN JOSÉ STATE UNIVERSITY FOOTBALL





2013 All-Mountain West Football First Team

000

Offense			
QB	David Carr	Fresno State	SR
WR	Davante Adams	Fresno State	SO
WR	Chandler Jones	San José State	SR
RB	Jay Ajayi	Boise State	SO
RB	Kapri Bibbs	Colorado State	SO
TE	Crockett Gilmore	Colorado State	SR
OL	Charles Leno, Jr.	Boise State	SR
OL	Weston Richburg	Colorado State	SR
OL	Austin Wentworth	Fresno State	SR
OL	Joel Bitonio	Nevada	SR
OL	Tyler Larsen	Utah State	SR
PK	Jared Roberts	Colorado State	JR
PR/KR	Carlos Wiggins	New Mexico	SO
Defense			
DL	Demarcus Lawrence	Boise State	JR
DL	Ricky Tjong-A-Tjoe	Boise State	SR
DL	Brock Hekking	Nevada	JR
DL	Eddie Yarbrough	Wyoming	SO
LB	Shaquil Barrett	Colorado State	SR
LB	Keith Smith	San José State	SR
		own jobe owne	on
LB	Jake Doughty	Utah State	SR
LB DB	Jake Doughty Derron Smith		-
		Utah State	SR
DB	Derron Smith	Utah State Fresno State	SR JR
DB DB	Derron Smith Nat Behre	Utah State Fresno State Utah State	SR JR SR
DB DB DB	Derron Smith Nat Behre Bené Benwikere	Utah State Fresno State Utah State San José State	SR JR SR SR

Offensive Player of the Year: Derek Carr, QB, Fresno State Defensive Player of the Year: Shaquil Barrett, LB, Colorado State Special Teams Player of the Year: Carlos Wiggins, New Mexico **Freshman of the Year: Tyler Winston, San José State** Coach of the Year: Matt Wells, Utah State

2013 All-Mountain West Football Second Team

Offense			
QB	David Fales	San José State	SR
WR	Devante Davis	UNLV	JR
WR	Josh Harper	Fresno State	JR
RB	Tim Cornett	UNLV	SR
RB	Kasey Carrier	New Mexico	SR
TE	Marcel Jensen	Fresno State	SR
OL	Matt Paradis	Boise State	SR
OL	Ty Sambrailo	Colorado State	JR
OL	Bryce Quigley	San Diego State	SR
OL	Nicholas Kaspar	San José State	SR
OL	Vrett Boyko	UNLV	JR
РК	Austin Lopez	San José State	SO
PR/KR	Isaiah Burse	Fresno State	SR
Defense			
DL	Tyeler Davison	Fresno State	JR
DL	Beau Yap	Hawai'i	JR
DL	B.J. Larsen	Utah State	JR
DL	Al Pataili'i	Utah State	SR
LB	Ejiro Ederaine	Fresno State	SO
LB	Kyler Fackrell	Utah State	SO
LB	Zach Vigil	Utah State	JR
DB	Donte Deayon	Boise State	SO
DB	Jeremy Ioane	Boise State	JR
DB	Shaq Bell	Colorado State	SR
DB	Marqueston Huff	Wyoming	SR
Р	Chase Tenpenny	Nevada	SR



2013 All-Mountain West Football Honorable Mention

Air Force: Will Conant, Jr., PK; Michael Husar, Sr., OL.

Boise State: Dan Goodale, Jr., PK; Matt Miller, Jr., WR; Shane Williams-Rhodes, So., WR/PR/KR.

Colorado State: Kivon Cartwright, Jr., TE; Max Morgan, Jr., LB.

Fresno State: Isaiah Burse, Sr., WR; L.J.Jones, Sr., DB; Karl Mickelsen, Jr., LB; Nikko Motta, Sr., DL; Garrett Swanson, So., P; Cody Wichmann, Jr., OL.

Hawai'i: Ben Clarke, So., OL; Brenden Daley, Sr., LB; Clark Evans, Sr., TE; Scott Harding, Jr., P; John Hardy-Tuliau, Sr., DB; Art Laurel, Sr., LB; Siasau Matagiese, Sr., DL; Ne'Quan Phillips, So., DB.

Nevada: Charles Garrett, Jr., DB; Brandon Wimberly, Sr., WR.

New Mexico: Dallas Bollema, Sr., LB; Brett Bowers, Jr., DL; LaMar Bratton, Jr., OL; Dillon Farrell, Sr., OL; Darryl Johnson, Sr., OL.

San Diego State: Colin Lockett, Sr., PR/KR; Adam Muema, Jr., RB; Terry Poole, Jr., OL; Ezell Ruffin, Jr., WR; Nick Tenhaeff, Sr., LB; J.J. Whittaker, Jr., DB.

San José State:Billy Freeman, Fr., TE; Ryan Jones, Sr., OL.

UNLV: Frank Crawford, Sr., DB; Mark Garrick, Sr., DL; Cameron Jefferson, Jr., OL; Tani Maka, Sr., LB; Marcus Sullivan, Jr., PR/KR; Peni Vea, So., DB; Robert Waterman, Jr., OL.

Utah State: Maurice Alexander, Sr., DB; Joey DeMartino, Sr., RB; Nick Diaz, Jr., PK; Jamie Markosian, Sr., OL; Bruce Natson, So., PR/KR; Eric Schultz, Sr., OL; Brian Suite, Jr., DB.

Wyoming: Robert Herron, Sr., WR; Brett Smith, Jr., QB; Jordan Stanton, Jr., LB.



San José State Bowl History



1981 California Bowl Toledo 27 San José State 25



1986 California Bowl San José State 37 Miami (Ohio) 7



1987 California Bowl Eastern Michigan 30 San José State 27




1990 California Raisin Bowl San José State 48 Central Michigan 24

2014-15 College Football Bowl Schedule



2006 New Mexico Bowl San José State 20 New Mexico 12




2012 Military Bowl San José State 29 Bowling Green 20



1971 Pasadena Bowl Memphis State 28 San José State 9



1949 Raisin Bowl San José State 20 Texas Tech 13



1947 Raisin Bowl San José State 20 Utah State 0

		ive and Subject to Ch		
Bowl Game	Date/Time (ET)	Site	0	Network
Russell Athletic	TBA	Orlando, Fla.	ACC vs. Big 12	TBA
Franklin American Mortgage Music City	TBA	Nashville, Tenn.	ACC/Big Ten vs. SEC	TBA
Duck Commander Independer	nce TBA	Shreveport, La.	ACC vs. SEC	TBA
AutoZone Liberty	TBA	Mempĥis, Tenn.	Big 12 vs. SEC	TBA
R&L Carriers New Orleans	Dec. 20 /11:00 a.m.	New Orleans, La.	Mountain West vs. Sun Be	lt ESPN
Gildan New Mexico	Dec. 20 /2:20 p.m.	Albuquerque, N.M.	Mountain West vs. C-USA	ESPN
Royal Purple Las Vegas	Dec. 20 /3:30 p.m.	Las Vegas, Nev.	Mountain West vs. Pac-12	ABC
amous Idaho Potato	Dec. 20 /5:45 p.m.	Boise, Idaho	Mountain West vs. MAC	ESPN
Raycom Media Camellia	Dec. 20 / 9:15 p.m.	Montgomery, Ala.	MAC vs. Sun Belt	ESPN
loca Raton	Dec. 23/6:00 p.m.	Boca Raton, Fla.	C-USA vs. MAC	ESPN
San Diego Co. Credit Unior	Dec. 23 /9:30 p.m.	San Diego, Calif.	Mountain West vs. Navy/N	1AC
Poinsettia	14	4.	-	ESPN
⁄liami Beach	Dec. 23/TBA	Miami, Fla.	BYU vs. AAC	TBA
Bahamas	Dec. 24/12:00 p.m.	Nassau, Bahamas	C-USA vs. MAC	ESPN
lawai'i	Dec. 24/8:00 p.m.	Honolulu, Hawaii	Mountain West vs. C-USA	ESPN
Heart of Dallas	Dec. 26/1:00 p.m.	Dallas, Texas	Big Ten vs. C-USA	ESPN
Bitcoin St. Petersburg	Dec. 26/8:00 p.m.	St. Petersburg, Fla.	AČC vs. AAC	ESPN
Ailitary	Dec. 27/1:00 p.m.	Annapolis, Md.	ACC vs. AAC	ESPN
Hyundai Sun	Dec. 27/2:00 p.m.	El Paso, Texas	ACC vs. Pac-12	CBS
National University Holiday	Dec. 27/8:00 p.m.	San Diego, Calif.	Big Ten vs. Pac-12	ESPN
New Era Pinstripe	Dec. 27/TBA	Bronx, N.Y.	ACC vs. Big Ten	ESPN
AdvoCare V100 Texas	Dec. 29/9:00 p.m.	Houston, Texas	Big 12 vs. SEC	ESPN
elk	Dec. 30/6:45 p.m.	Charlotte, N.C.	ACC vs. SEC	ESPN
San Francisco	Dec. 30/10:00 p.m.	Santa Clara, Calif.	Big Ten vs. Pac-12	ESPN
Detroit	Dec. 30/6:00 p.m.	Detroit, Mich.	Big Ten vs. MAC	ESPN
Fiesta	Dec. 31/5:00 p.m.	Glendale, Ariz.	A-L vs. Go5	ESPN
Drange	Dec. 31/ 8:30 p.m.	Miami Gardens, Fla.	ACC/A-L vs. B1G/SEC/ND	ESPN
Chick-fil-A Peach	Dec. 31 / TBA	Atlanta, Ga.	A-L/Go5 vs. A-L/Go5	ESPN
AT&T Cotton Classic	Jan. 1 / 1:00 p.m.	Arlington, Texas	A-L vs. Go5	ESPN
Capital One	Jan. 1 / 1:00 p.m.	Orlando, Fla.	ACC/Big Ten vs. SEC	ABC
Dutback	Jan. 1 / 1:00 p.m.	Tampa, Fla.	Big Ten vs. SEC	ESPN2
Rose Bowl Game	Jan. 1 / 4:30 p.m.	Pasadena, Calif.	Playoff Semifinal Game	ESPN
Allstate Sugar Bowl	Jan. 1 / 8:30 p.m.	New Orleans, La.	Playoff Semifinal Game	ESPN
ockheed Martin Armed Forces	Jan. 2/12:00 p.m.	Fort Worth, Texas	Army vs. AAC	TBA
/alero Alamo	Jan. 2 /6:45 p.m.	San Antonio, Texas	Big 12 vs. Pac-12	ESPN
/alley of the Sun	Jan. 2 /9:00 p.m.	Tempe, Ariz.	Big 12 vs. Pac-12	TBA
	Jan. 2 / 9.00 p.m.			
TaxSlayer.com	Jan. 2 / TBA	Jacksonville, Fla.	ACC/Big Ten vs. SEC	ESPN2
FaxSlayer.com 3irmingham				ESPN2 /ESPN2
TaxSlayer.com	Jan. 2 / TBA Jan. 4 / 1:00 p.m. Jan. 4/ 9:00 p.m.	Jacksonville, Fla.		

2014 SAN JOSÉ STATE UNIVERSITY FOOTBALL

RECORD BOOK

SPARTANS





Lloyd Thomas, E 1938 A.P. 1st team




Leroy Zimmerman, FB 1939 A.P. 1st team



Dave Chaney, LB 1970 Honorable Mention 1971 A.P. 1st team



Charles Pauley, Returns 2003 collegefootballnews.com 1st team 2003 A.P. 3rd team



Dwight Lowery, CB 2006 AFCA 1st team 2006 FWAA 1st team 2006 A.P. 3rd team 2007 AFCA 1st team

HONORABLE MENTION ALL-AMERICAS (A-E)

John Aimonetti, OT, 1986 Johnny Allen, E, 1939 Lynn Aplanalp, QB, 1952 Stacey Bailey, WR, 1980 Mike Barnard, OT, 1987 Keith Birlem, QB, 1938 Bill Brown, LB, 1971 Bob Bronzan, T, 1939 Gill Byrd, CB, 1980 & 1982 Jim Cadile, T, 1960 Jim Carter, OG, 1987 K.C. Clark, CB, 1986 Sherman Cocroft, S, 1983 Kenny Cook, G, 1939 Greg Cox, S, 1987 David Diaz-Infante, OG, 1986 Oscar Donahue, E, 1961 Nathan DuPree, TB, 1992 Dick Erler, G, 1960 Kevin Evans, WR, 1989 David Fales, QB, 2012 Wilson Faumuina, DT, 1975 Tracy Franz, TE, 1980



Louie Wright, CB 1974 A.P. 2nd team



Frank Manumaleuga, LB 1977 Honorable Mention 1978 A.P. 3rd team



Ken Thomas, DB 1979 Honorable Mention 1981 NEA 2nd team



E**ric Richardson, WR** 1983 NEA 2nd team



Guy Liggins, WR 1986 Honorable Mention 1987 U.P.I. 2nd team



Sheldon Canley, TB 1989 Honorable Mention 1990 A.P. 3rd team



Brian Roche, TE 1995 A.P. 2nd team



Deoncé Whitaker, TB 2000 TSN 3rd team



Travis Johnson 2012 cbssports.com 3rd team



HONORABLE MENTION ALL-AMERICAS (F-Z)

Chon Gallegos, QB, 1961 Jeff Garcia, QB, 1992 Max Hooper, OT, 1980 & 1981 Kenny Jackson, TB, 1986 Johnny Johnson, Jr., TB, 1988 Chandler Jones, WR, 2013 Mike Jones, QB, 1960 Rick Kane, TB, 1975 Mike Katolin, OG, 1980 Tim Kearse, WR, 1981 & 1982 Barry Kidney, LB, 1987 Ed Luther, QB, 1978 & 1979 Lafo Malauulu, WR, 1986 Ralph Martini, QB, 1990 Lyneil Mayo, DE, 1990 Terry McDonald, DE, 1984 Steve McEnroe, DT, 1981 & 1982 Walt McPherson, FB, 1938 Morris Manoogian, HB, 1939 Chris Moyneur, TE, 1972 Mark Nichols, WR, 1979 Ryan Otten, TE, 2011 & 2012 Yepi Pauu, LB, 1987 Mike Perez, QB, 1986 & 1987 Travis Peterson, OG, 1992 Don Presley, G, 1939 Henry Ramelli, OT, 1983 Harry Russell, HB, 1949 Larry Sandson, NG, 1987 James Saxon, TB, 1987 Gerald Small, CB, 1976 & 1977 Tim Stejskal, C, 1986 Carl Sullivan, TE, 1984 Jay Taylor, CB, 1987 Bob Titchenal, C, 1939 Truck Tornell, T, 1939 Dave Wasick, DT, 1974 Gerald Willhite, TB, 1981 & 1982 Frank Witherspoon, S, 1984 Jack Wool, FB, 1930 Herm Zetterquist, HB, 1939



Gerald Small, CB Honorable Mention 1976, 1977



Ed Luther, QB Honorable Mention 1978, 1979



Gill Byrd, CB Honorable Mention 1980, 1982



Max Hooper, OT Honorable Mention 1980, 1981



Gerald Willhite, TB Honorable Mention 1980, 1981




Tim Kearse, WR Honorable Mention 1981, 1982



Steve McEnroe, DT Honorable Mention 1981, 1982



Mike Perez, QB Honorable Mention 1986, 1987



Ryan Otten, TE Honorable Mention 2011, 2012



Freshman All-Americas



Tyler Winston, WR 2013 - Phil Steele magazines 3rd team 2013 - Athlon 3rd team 2013 - College Football News honorable mention



Billy Freeman, TE 2013 - College Football News honorable mention



Jarrod Lawson, RB 2013 - College Football News honorable mention



Christian Tago, LB 2013 - College Football News honorable mention



Austin Lopez, PK 2012 - Football Writers Association of America College Football News 2nd team



Keith Smith, LB 2010 - Football Writers Association of America College Football News 2nd team Phil Steele magazines 3rd team



Jabari Carr, WR 2011 - College Football News honorable mention



Harrison Waid, P 2010 - Phil Steele magazines 2nd team



Joe Nedney, PK 1991 - Football News 3rd team



Vince Buhagiar, LB 2010 - Phil Steele magazines 3rd team



Justin Cole, DE 2006 - TSN honorable mention





Jared Strubeck, PK 2005 - TSN honorable mention



Vic Rakhshani, TE 1976 - Football News 1st team



All-Star Game Selections



FAST-W	EST SHRINE GAME
1935	Bud Hubbard, E
1940	Leroy Zimmerman, FB
1949	Bob Pifferini, C
1954	Tom Louderback, OT
1956	Bob Bronzan, Assoc. Coach
1961	Mack Burton, HB
	Oscar Donahue, WR
1965	Charlie Harraway, FB
1967	Danny Holman, QB
1971	Dave Chaney, LB
1972	Cody Jones, DT
1974	Dave Wasick, LB
	Louie Wright, DB
1975	Carl Ekern, LB
	Kim Bokamper, DE
1976	Wilson Faumuina, DT
	Rick Kane, RB
1977	Gerald Small, DB
1979	Jewerl Thomas, RB
1981	Mark Nichols, WR
1982	Jack Elway, Asst. Coach
1702	Gerald Willhite, HB
1983	Jack Elway, Head Coach
1905	
	Gill Byrd, CB
	Steve Clarkson, QB
1004	Tim Kearse, WR
1984	Eric Richardson, WR
1987	John Aimonetti, OT
1988	Claude Gilbert, Asst. Coach
	Kenny Jackson, TB
	Guy Liggins, WR
	Mike Perez, QB
1991	Terry Shea, Asst. Coach
	Sheldon Canley, TB
	Lyneil Mayo, LB
1993	Nick Trammer, C
1994	John Ralston, Asst. Coach
	Jeff Garcia, QB
1995	Dan Godfrey, LB
1996	Brian Roche, TE
1999	David Loverne, OT
2002	Deonce Whitaker, TB
	Chris Fe'esago, OG
2003	Tim Provost, OT
2004	Joséph Hayes, OG
-001	Neil Parry, Special Teams
	Scott Rislov, QB
2005	Eddie Brown, DT
2003	Dwight Lowery, CB
2008	Jarron Gilbert, DL
2012	Duke Ihenacho, S Travia Johnson, DE
2013	Travis Johnson, DE
2014	Bené Benwikere, CB
	Chandler Jones, WR

SENIOR BOWL

1971	Dave Chaney, LB

1972 Cody Jones, DT

1974	Dave Wasick, DE
	Louie Wright, CB
1975	Kim Bokamper, DE
1976	Wilson Faumuina, DT
1977	Gerald Small, DB
1980	Jewerl Thomas, HB
1981	Mark Nichols, WR
2009	Coye Francies, CB
2010	Justin Cole, LB
2013	Travis Johnson, DE
	Ryan Otten, TE
	David Quessenberry, OT
2014	David Fales, QB
MEDA	L OF HONOR ALL-STAR GAME
2014	Keith Smith, LB
2011	Refut Officit, ED
BLUE-	GRAY CLASSIC
1975	
	Kim Bokamper, DE
1982	Jack Elway, Head Coach
	Gill Byrd, CB
100-	Steve Clarkson, QB
1987	Guy Liggins, WR
	Mike Perez, QB
	James Saxon, TB
1988	Jay Taylor, CB
1990	Sheldon Canley, TB
	Ralph Martini, QB
1991	Matt Veatch, QB
2003	Scott Rislov, QB
CASIN	NO DEL SOL ALL-STAR GAME
2012	Matt Faulkner, QB
	Mohamed Marah, RB
2013	Ina Liaina, RB
	James Orth, DB
	Ronnie Yell, DB
	Romite Ten, DD
нш а	BOWL
1965	Charlie Harraway, FB
1978	Frank Manumaleuga, LB
1989	Jay Taylor, CB
1992	Peni Iosefa, OT
1996	Brian Roche, TE
1999	David Loverne, OT
2001	Josh Parry, LB
2004	Fitz Hill, Asst. Coach
	Gerald Jones, DB
	Kendrick Starling, WR
2005	William Obeng, OT
2006	Dick Tomey, Asst. Coach
	Trestin George, DB
	Kinji Green, DL
	Rufus Skillern, WR
	Ezekiel Staples, LB

Ezekiel Staples, LB 2008 Waylon Prather, P

JAPAN	BOWL
1985	Vyn Goodmon, LB
1986	Claude Gilbert, Asst. Coach
1987	K.C. Clark, CB
1988	Kenny Jackson, TB
	Guy Liggins, WR
	Mike Perez, QB
1991	Ralph Martini, QB
COLLEG	GE ALL-STAR GAME
1955	Tom Louderback, OT
1975	Louie Wright, CB
	Dave Wasick, DT
1976	Kim Bokamper, DE
OLYMP	IA GOLD BOWL
1982	Gerald Willhite, HB
KING A	LL-STAR CLASSIC
1990	George Muraoka, DT
PARAD	ISE BOWL
2002	Jarmar Julien, TB
	Jelani Hawkins, OT
	Patrick Battle, FB
2003	Luke La Herran, LB
	Charles Pauley, WR
LAS VE	GAS ALL-STAR CLASSIC
2004	Courtney Anderson, TE
INTA-IU	JICE CLASSIC
2007	Dick Tomey, Head Coach
	John Broussard, WR
	Matt Cantu, OT
	James Jones, WR
	Freddy McCutcheon, DL
	Christopher Vedder, S
TEXAS	vs. THE NATION
2008	Adam Tafralis OB

2008	Adam Tafralis, QB
	John Booker, OL
	Matt Castelo, LB
	Demetrius Jones, LB
2009	Yonus Davis, RB
	Christopher Owens, CB
	David Richmond, WR
2010	Kevin Jurovich, WR

DIXIE GRIDIRON CLASSIC

2011 Jordan La Secla, QB Ailao Eliapo, OL Isaac Leatiota, OL



All-Star MVPs/All-Coast Selections



Matt Veatch, QB 1991 Blue-Gray Classic Outstanding Offensive Player



Deoncé Whitaker, TB 2002 East-West Shrine Game Outstanding Offensive Player



Scott Rislov, QB 2003 Blue-Gray Classic Most Outstanding Offensive Player



Matt Faulkner, QB 2011 Casino del Sol All-Star Game Most Valuable Player

Jeff Garcia, QB 1994 East-West Shrine Game Outstanding Offensive Player



Jarmar Julien, TB 2002 Paradise Bowl Most Valuable Offensive Player



Gerald Jones, S 2004 Hula Bowl Outstanding Defensive Player

GLENN "POP" WARNER AWARD

(Recognizes the top senior football player on the West Coast; awarded by the Palo Club) 1961 – Chon Gallegos, QB 1987 – Mike Perez, QB

"OFFENSIVE PLAYER OF THE YEAR"

(Named by United Press International) 1986 – Mike Perez, QB

ALL-COAST FIRST TEAM

- 1939 Leroy Zimmerman, B
 1949 Harry Russell, HB Gene Menges, QB
 1960 Johnny Johnson, Sr., FB
 1961 Oscar Donahue, E
 1962 Johnny Johnson, Sr., FB
 1970 Dave Chaney, LB
- 1971 Dave Chaney, LB
- 1977 Gerald Small, CB
- 1981 Gerald Willhite, TB
- 1982 Gill Byrd, CB
- 1984 Terry McDonald, LB
 1986 K.C. Clark, CB
 David Diaz-Infante, OG
 Guy Liggins, WR
 Mike Perez, QB
 1997 Conducting MP
- 1987 Guy Liggins, WR Yepi Pauu, LB
- 1988 Kevin Evans, WR Johnny Johnson, TB

ALL-COAST SECOND TEAM


- 1952 Lynn Aplanalp, QB
- 1961 Chon Gallegos, QB
- 1963 Larry Hansen, T
- 1977 Frank Manumaleuga, LB
- 1980 Gerald Willhite, TB
- 1981 Gill Byrd, CB 1983 Eric Richardson, V
- 1983 Eric Richardson, WR 1986 John Aimonetti, OT
 - John Aimonetti, OT Kenny Jackson, TB Yepi Pauu, LB Wayne Woodard, DT
 Kenny Jackson, TB
- 1987 Kenny Jackson, TB Mike Perez, QB James Saxon, FB

ALL-COAST THIRD TEAM 1955 Mel Powell, E


ALL-COAST HONORABLE MENTION

- 1939 John Allen, E Bob Bronzan, T Ken Cook, G Aubrey Minter, B Bob Titchenal, C Deward Tornell, T
 1949 Harley Dow, T Billy Wilson, E
 1960 Jim Cadile, T
 1971 Bill Brown, LB
- 1973 Dave Wasick, DE
- 1974 Carl Ekern, LB
- 1976 Gerald Small, CB
- 1978 Steve Hines, CB Ed Luther, QB
- 1979 Ed Luther, QB
- 1979 Ed Luther, QB 1982 Steve Clarkson, QB
 - Tim Kearse, WR

(Note: All-coast players selected by Associated Press and United Press International.)




Chon Gallegos, QB 1961 Pop Warner Award winner



Mike Perez, QB 1987 Pop Warner Award winner

Conference Players of the Year






Dave Wasick, DT 1974 PCAA Defensive Player of the Year



Carl Ekern, LB 1974 PCAA Defensive Player of the Year



Steve DeBerg, QB 1976 PCAA Offensive Player of the Year




Frank Manumaleuga, LB 1978 PCAA Defensive Player of the Year




Ed Luther 1979 PCAA Offensive Player of the Year



Gerald Willhite 1980 & 1981 PCAA Offensive Player of the Year



Mike Perez 1986 PCAA & 1987 Big West Offensive Player of the Year



Sheldon Canley 1990 Big West Offensive Player of the Year



Lyneil Mayo 1990 Big West Offensive Player of the Year



Jarron Gilbert 2008 WAC Co-Defensive Player of the Year



Travis Johnson 2012 WAC Defensive Player of the Year



Tyler Winston 2013 Mountain West Freshman of the Year



1st Team All-Conference Selections

OFFENSE

OFFENSE
Jim Accinelli, C 1984
John Aimonetti, OT 1986
Stacey Bailey, WR 1980, 1981
Mike Barnard, OT 1987
John Blain, OT
Lawrence Brice, RB
Bryce Burnett, TE
Sheldon Canley, TB 1989, 1990
Jim Carter, OG
Steve Clarkson, QB 1981, 1982
Steve DeBerg, QB 1976
David Diaz-Infante, OG 1986
Rick Dozier, OT 1979
Nathan DuPree, TB 1992
Kevin Evans, WR
Chris Fe'esago, OT 2000, 2001
Tracy Franz, TE
Anthony Gallegos, OG 1990
Jeff Garcia, QB
Charles Gardner, OT 1971
Noel Grigsby, WR
Det Linds OT
Pat Hinds, OT
Max Hooper, OT 1980, 1981 Peni Iosefa, OT 1990, 1991
Peni losefa, OI 1990, 1991
Kenny Jackson, TB 1986, 1987
Johnny Johnson, Jr., TB 1988
Chandler Jones, WR 2013
Rick Kane, RB 1975, 1976
Nicholas Kaspar, OG 2012
Mike Katolin, OG 1980
Tim Kearse, WR-KR 1981, 1982
Paul Kessler, C 1976
Craig Kimball, QB 1974
Dale Knott, RB 1970
Guy Liggins, WR
Larry Lloyd, RB 1973
David Loverne, OT
Ed Luther, QB
Ike McBee, WR 1973, 1974
Gary Maddocks, WR 1975, 1976
Lafo Molouulu WP 1090
Lafo Malauulu, WR
Pat Markey, C
Gil Martinez, C
Ralph Martini, QB 1990
Chris Moyneur, TE 1972
Oliver Newell, WR 1997
Mark Nichols, WR 1979

Ryan Otten, TE 2011, 2012 Charles Pauley, WR 2002 Mike Perez, QB 1986, 1987 Travis Peterson, OG 1992 David Quessenberry, OT 2012 Vic Rahkshani, TE 1976 Henry Ramelli, OT 1983 Tony Rice, OT 1977 Eric Richardson, WR 1983 Brian Roche, TE 1995 Jim Ruiz, OT 1973 James Saxon, FB 1987 Tim Stejskal, C 1983 Jewerl Thomas, RB 1979 Tim Toews, G 1976
Tim Toews, G 1976
Bryan Watje, TE 2005 Deoncé Whitaker, TB 2000 Gerald Willhite, TB 1980, 1981 Brian Woods, C 1990

DEFENSE

Bené Benwikere, CB 2012, 2013	
Bob Bleisch, DL	
Kim Bokamper, DT	
Raymond Bowles, OLB 1991	
Vince Buhagiar, LB	
Gill Byrd, CB 1980, 1982	
Matt Castelo, LB	
Dave Chaney, LB 1970, 1971	
K.C. Clark, CB	
Sherman Cocroft, S	
Heshimu Colar, S 1991	
Greg Cox, ROV	
Nick DeLong, DL	
Carl Ekern, LB 1973, 1974,1975	
Wilson Faumuina, DE 1974, 1975, 1976	
Tony Ficklin, DE 2004	
Fred Ford, DT 1976	
Jarron Gilbert, DT 2008	
Randy Gill, LB	
Dan Godfrey, LB 1993, 1994	
Steve Hieber, LB	
Duke Ihenacho, LB, S 2008, 2009, 2011	
Clay Jackson, DB 1973	
Travis Johnson, DE 2011, 2012	
Cody Jones, DT	

Barry Kidney, LB
Dwight Lowery, CB
Glen McClaran, DB 1981
Terry McDonald, DE 1984
Steve McEnroe, DT 1981, 1982
John McMillen, DT
Frank Manumaleuga, LB 1977, 1978
Bob Matheny, LB 1982
Lyneil Mayo, LB 1989, 1990
George Muraoka, DT
Bob Overly, DE
Christopher Owens, CB 2008
Voni Paulu I B 1087
Yepi Pauu, LB
James Richburg, DB
James Kichburg, DD
Rayford Roberson, LB
Larry Sandson, NG
Gerald Small, DB 1975, 1976, 1977
Keith Smith, LB 2012, 2013
Jay Taylor, CB 1987
Ken Thomas, CB 1979,1981
Cheyenne Tuufuli, LB 1981
Simon Vaoifi, DT 1991
Anthony Washington, ROV 1992
Dave Wasick, DT 1973, 1974
Lyle West, S 1997, 1998
Cully Williamson, DB 1978
Frank Witherspoon, S 1984
Louie Wright, CB 1974
Larry Zajonc, LB

KICKERS

Jim Hughes, P	1989
Tim Morgan, P	1999
Joe Nedney, PK	1992
Waylon Prather, P	2006

NOTE: Prior to 1970, San José State participated as an independent at the major college level. SJSU belonged to the Pacific Coast Athletic Association from 1970 through 1986, the Big West Conference from 1987 through 1995 and the Western Athletic Conference from 1996 through 2012. San José State joined the Mountain West Conference in 2013.

2nd Team All-Conference Selections



OFFENSE

OFFENSE	
Courtney Anderson, TE 2003	
Stacey Bailey, WR 1979	
Maceo Barbosa, TB 1991	
George Beadell, C 1977	/
Bobby Blackmon, WR 1991	
John Booker, OT	
Sean Brewer, TE 2000	
Matt Cantu, OT	
Kevin Cole, TB 1977, 1978	
Ron Collins, OT 1975	
Otis Cooper, WR	
John Cotti, OT	
Steve Dahl, WR	
Yonus Davis, TB 2005, 2006, 2008	
Yonus Davis, TB 2005, 2006, 2008	
Ara Derderian, OT	
Jeremy Dominguez, OG 2000	
Gary Dudley, WR	
Ailao Eliapo, OL	
Dave Ellis, QB	
De'Leon Eskridge, RB 2012	
Kevin Evans, WR 1989	
David Fales, QB 2012, 2013	
Chris Fe'esago, OG 1999	
Mervyn Fernandez, WR 1981	
Tracy Franz, TE 1981	
Mark Fredrick, OG 1988	,
Anthony Gallegos, OG 1989	
Jeff Garcia, QB 1991	
Noel Grigsby, WR 2011	
Joséph Hayes, OT 2003	
Windrell Hayes, WR 1996	
Chris Hill, OG	
Pat Hinds, OT 1989	
Max Hooper, OT 1978, 1979	
Mike Hopkins, WR 1973	
Bob Hughes, OT	
Chad Hymel, OG 1990	
Bobby Johnson, TB 1982, 1983	
Chandler Jones, WR 2012	
James Jones, WR 2006	
Steve Joyce, WR 1977	,
Jarmar Julien, TB	
Kevin Jurovich, WR 2007, 2009	
Nicholas Kaspar, OG 2013	
Art Kelley, OT	
Craig Kimball, QB 1973	
Bill Klump, TE	
Dale Knott, RB 1972 Tom Larson, OG 1982	
Ed Luther, QB	
Manu Mulitano, OG	
Oliver Newell, WR	
Mark Nichols, WR	
Rick Parma, WR	
Jeff Petkevicius, C	
Roger Profitt, QB 1975	
Tim Provost, OT	
Steven Pulley, WR 1999	

David Quessenberry, OT
Jerry Reese, WR
David Richmond, WR
Tony Rice, OT 1976 Brian Roche, TE 1994
Brandon Rutley, RB 2011
Rich Sarlatte, TE
Edell Shepherd, WR
Tony Smith, WR
Joel Tautuaa, OG
Don Teague, C
Tim Toews, OG 1975
Nick Trammer, C
LaMons Walker, C 2003
Jimmy Walsh, FB
Deoncé Whitaker, TB
Tuati Wooden, WR

DEFENSE

Emanuel Armstrong, LB 1971, 1973 Bill Benjamin, OLB
Justin Cole, LB 2008, 2009
Charles DeJurnett, DE
Paul Franklin, CB 1989, 1990
Jarron Gilbert, DL 2007
Joe Glaspie, DB 1976
Trestin George, DB 2005
Vyn Goodmon, LB 1984
Dee Grayer, CB 1992
Jessie Green, NG 1982
Kinji Green, DL
Brodie Greer, DB 1970
Steve Hines, CB 1978
Carl Ihenacho, DE 2008, 2009
Troy Jensen, S 1993
Cody Jones, DT 1971
Gerald Jones, S 2002, 2003
Seymour Jones, DE 1972
Bernard Justiniani, DL1979
Damon Keeve, LB 1981
Anthony Larceval, DT

Willie Lewis, DB. 1971, 1972 Beto Lomax, S. 1995 Sam Kennedy, LB. 1986 Marty Lyon, DT 1992 Jacob Malae, LB 1996 Derrick Martin, DB 1979 Mike Maurer, LB 1982 Terry McDonald, LB 1983 Dave Moss, LB 1988, 1989
George Muraoka, DT 1988
Willie Nevels, NG
Kevin O'Connell, NG 1992
Christopher Owens, CB 2007
Josh Parry, LB
Mike Powers, DT 1990
Dwayne Price, DB
Ryan Rasnick, S 1987, 1989 James Richburg, DB 1977
James Richburg, DB 1977
Rayford Roberson, LB 1977, 1978
Mike Scialabba, OLB 1990
Jim Singleton, LB 1992
Freddie Smith, CB 1991
Keith Smith, LB 2010, 2011
Jay Taylor, CB 1988
Eddie Thomas, CB 1990
Vance Topps, LB 1975
Rod Traylor, DT 1980
David Tuitupou, DE 2012
Cheyenne Tuufuli, LB 1979
Christopher Vedder, S 2006
Alex Wallace, CB 2000
Anthony Washington, S 1991
Joe Washington, DE 1970
Armahn Williams, NG 1983
Wayne Woodard, DT 1986
Bryan Yeager, DT 2000

KICKERS

Mike Berg, PK 1981
Tom Diehl, P
Joe Furlow, PK 1995
Randy Johnson, PK 1977
Austin Lopez, PK 2012, 2013
Joe Nedney, PK 1991, 1994
Sergio Olivarez, PK 1986
Jared Strubeck, PK 2006
Philip Zavala, P 2009

SPECIAL TEAMS

Larry Barnes 1970, 1971
Sheldon Canley, KOR 1990
Heshimu Colar, PR 1990
Tyler Ervin, KOR
Brian Lundy 1995
Charles Pauley 2002
Harrison Waid, P 2010
Deoncé Whitaker 1998



(NFL, CFL, USFL, AFL, AAFC, Arena Football, Arena Football 2, NFL Europe, UFL)

Dave Albright, LB 1985 – Memphis (USFL), 1986-91 – Saskatchewan (CFL) Steve Alexakos, OL (18 NFL games) 1970 – Denver, 1971 – New York Giants Chris Alexander, LB 1991 – Frankfurt (WLAF), 1994-95 – Albany (ARENA) Courtney Anderson, TE (43 NFL games) 2004-06 – Oakland 2007 – Detroit, Atlanta

E

Martin Baccaglio, OL (14 NFL games) 1968 - San Diego (AFL), 1968-70 - Cincinnati Stacey Bailey, WR (91 NFL games) 1982-90 – Atlanta Jerome Bearden, DB 1983 - Oakland (USFL) Bill Benjamin, OLB (2 NFL games) 1987 – Indianapolis Keith Birlem, QB (9 NFL games) 1939 - Washington, 1939 - Chicago Cardinals John Blain, OL 1977-87 - British Columbia (CFL) John Blake, OL 1978-80 - British Columbia (CFL) Marshall Blount, DE 2004 - Central Valley (ARENA2), 2009 - Iowa (ARENA2)

1977-85 – Miami John Booker, OL 2009 - Spokane (ARENA2) 2010-12 – Arizona (ARENA) Damon Bowers, WR 1999 - New Engand (ARENA), 2000-01 - Houston (ARENA), 2002 - Orlando (ARENA) Trevor Bowles, OL 1984-86 - Montreal (CFL) 1987-91 - Edmonton (CFL) Kevin Bowman, WR (3 NFL games) 1987 - British Columbia (CFL) 1987 – Philadelphia Sean Brewer, TE (10 NFL games) 2002 - Cincinnati, 2003 - Atlanta Jamall Broussard, WR (8 NFL games) 2004 - Carolina 2005 – Cincinnati (practice squad) 2006 – Cologne (NFL Europe) 2006 – Houston (practice squad) 2007 - Toronto (CFL) 2008 – Philadelphia, San José (ARENA) John Broussard, WR (8 NFL games) 2007 - Jacksonville 2008 - Chicago (practice squad) Norman Brown, OLB 1996 - Minnesota (ARENA), 1997-98 New Jersey (ARENA) Bryce Burnett, TE 1996-97 - Barcelona (WLAF) Marcel Burrough, OL 2009 - Florida (ARENA2) Mack Burton, WR 1962-66 - British Columbia (CFL)


Kim Bokamper, DE (127 NFL games)



John Blain, OT 11 CFL seasons British Columbia 1977-87


1983 & 1985 All-CFL selection

British Columbia Lions' 50th season All-Time Dream Team



Kim Bokamper, DE 1st round draft pick 19th selection in 1976 Miami 1977-85 Pro Bowl Selection 1979

Miami Dolphins Walk of Fame



Gill Byrd, CB 1st round draft pick 22nd selection in 1983

10 NFL seasonsSan Diego1983-922 Pro Bowl selections

San Diego Chargers Hall of Fame

Assistant coach			
St. Louis Rams	2003-05		
Chicago	2006-12		
Tampa Bay	2014		



Jim Cadile, OL 11 NFL seasons Chicago 1962-72

Spartan Facts:

171 Spartans have played pro football

15 have played in 10 or more seasons Howard Butler, DT 1996-2002 – San José (ARENA) Gill Byrd, CB (149 NFL games) 1983-92 – San Diego

Jim Cadile, OL (128 NFL games) 1962-72 - Chicago Reggie Candler, L 2005-06 – Bakersfield (ARENA2) Matt Castelo, LB/RB 2011 - San José (ARENA) Sheldon Canley, TB (1 NFL game) 1991-92 - San Francisco, 1992 - New York Jets, 1994 - Baltimore (CFL) John Carlos, WR 1971 - Montreal (CFL), 1972 - Toronto (CFL) Danny Clark, DE (1 NFL game) 1987 – Los Angeles Rams K.C. Clark, DB (26 NFL games) 1987-88, 90-91 - Denver, 1990 – British Columbia (CFL), Steve Clarkson, OB 1983 - Saskatchewan (CFL) Charles Clinton, CB (2 NFL games) 1987 - Houston Sherman Cocroft, S (67 NFL games) 1985-87 - Kansas City, 1988 - Buffalo, 1989 – Tampa Bay Dan Colchico, DE (78 NFL games) 1960-64, 67 - San Francisco, 1969 - New Orleans Floyd Collier 1948 – San Francisco (AAFC) Justin Cole, DE/OLB (20 NFL games) 2010-11 - Kansas City 2011-12 - St. Louis



Greg Cox, S (55 NFL games) 1988, 90-91 – San Francisco, 1989 – New York Giants, 1995 – San José (ARENA) Harold Crisler, E (53 NFL games) 1948-49 – Washington, 1950 – Baltimore (AAFC) Wardell Crutchfield, DB 2000 – Iowa (ARENA) Clarence Cunningham, WR 2007-08 – Stockton (ARENA2)

D

Ken Daniel, CB (32 NFL games) 1983-84 - Oakland (USFL), 1984 - New York Giants, 1986-87 - Indianapolis Rashied Davis, WR (102 NFL games) 2003-05 - San José (ARENA) 2005-10 - Chicago 2011 - Detroit Yonus Davis, RB 2010 – British Columbia (CFL) Steve DeBerg, QB (207 NFL games) 1977-80 - San Francisco, 1981-83 - Denver, 1984-87, 92-93 - Tampa Bay (NFL), 1988-91 - Kansas City, 1993 - Miami, 1998 - Atlanta Charles DeJurnett, DT (118 NFL games) 1974-75 - Southern California (WFL), 1976-80 - San Diego, 1982-86 – Los Angeles Rams David Diaz-Infante, OG (69 NFL games) 1987 - San Diego, 1991-92 - Frankfurt (WLAF), 1993-94 - Sacramento (CFL), 1996-98, 2000, 01 - Denver, 1999 - Philadelphia, 2001 - Las Vegas (XFL)

Steve DeBerg, QB

1977-80

1981-83

1984-87

1988-91

1992-93

1993

1998


17 NFL seasons


San Francisco Denver Tampa Bay (NFL) Kansas City Tampa Bay Miami Atlanta

Coaching

New York Giants 1995-96 Indiana (ARENA) 2004 Tampa Bay (ARENA) 2004

> Spartan Stadium Ring of Honor





Rashied Davis, WR/CB

seasons
2003-05
2005-10
2011



David Diaz-Infante, G 12 professional seasons

San Diego	1987
Frankfurt (WLAF)	1991-92
Sacramento (CFL)	1993-94
Denver 1996-98, 2	000, 2001
Philadelphia	1999
Las Vegas (XFL)	2001

Charles DeJurnett, DL 11 NFL seasons

Southern California (WFL) 1974-75 San Diego 1976-80 Los Angeles Rams 1982-86

Spartans in the Pros



www.sjsuspartans.com



Jeremy Dominguez, L 2002 – Fresno (ARENA2) Oscar Donahue, WR (13 NFL games) 1962 – Minnesota Leon Donohue, OL (84 NFL games) 1962-64 – San Francisco, 1965-67 – Dallas Harley Dow, K (12 NFL games) 1950 – San Francisco

Ε

Ailao Eliapo, L 2011 – San José (ARENA) 2012 – Jacksonville (ARENA) Carl Ekern, LB (151 NFL games) 1976-88 – Los Angeles Rams

F

Wilson Faumuina, DT (74 NFL games) 1977-82 - Atlanta Mervyn Fernandez, WR (86 NFL games) 1982-86 – British Columbia (CFL), 1987-92 - Los Angeles Raiders, 1994 – British Columbia (CFL) Tony Ficklin, DE 2007 - Green Bay (ARENA2), 2008 - Kansas City (ARENA), New York (ARENA) 2011 - Chicago (ARENA) Cove Francies, CB (23 NFL games) 2009-10 - Cleveland 2010 - Las Vegas (UFL) 2011 - Seattle (practice squad) 2012 - Oakland Paul Franklin, CB 1995-96 - Orlando (ARENA), 1997 - New York City (ARENA) Tracy Franz, TE (3 NFL games) 1984-85 - Oakland (USFL), 1987 – San Francisco

G

Chon Gallegos, QB 1962 – Oakland (AFL) Jeff Garcia, QB (125 NFL games) 1994-98 - Calgary (CFL), 1999-03 - San Francisco, 2004 - Cleveland, 2005 - Detroit, 2006 - Philadelphia, 2007-08 - Tampa Bay, 2009 – Philadelphia, 2010 – Omaha (UFL) 2011 - Houston Trestin George, DB 2007-08 - San José (ARENA), 2009 – British Columbia (CFL), 2011 – San José (ARENA) Jarron Gilbert, DL (5 NFL games) 2009 - Chicago

2010 – New York Jets 2011 – Buffalo (practice squad) Randy Gill, LB (8 NFL games) 1978 – St. Louis, Tampa Bay Mace Gouldsby, DT 1990 – Edmonton (CFL) Dee Grayer, CB 1997 – Milwaukee (ARENA), 1998 – Portland (ARENA)

Η

Charlie Hardy, E 1960-62 - Oakland (AFL) Charley Harraway, FB (110 NFL games) 1966-68 - Cleveland, 1969-73 - Washington Brian Hawkins, DB 1983 - Saskatchewan (CFL) Marcus Helfman, TE 2004 - Scottish Claymores (NFL-Europe), 2005 – Rhein Fire (NFL-Europe) Fred Heron, DE (79 NFL games) 1966-72 – St. Louis Pat Hinds, OT 1991-92 - Calgary (CFL), 1993 - Toronto (CFL) James Hodgins, FB (78 NFL games) 1999-2002 - St. Louis Rams, 2003 - Arizona, 2004 - Arizona (injured reserve), 2005 - Arizona, 2006 - New York Jets Domingo Holmes, CB 2008 – Stockton (ARENA2) Michael Hooper, WR 2008 - Stockton (ARENA2) Bud Hubbard, E (10 NFL games) 1935 - Brooklyn Eric Hurt, DB (4 NFL games) 1980 - Cleveland, Dallas

I

Carl Ihenacho, LB 2011 – Oakland (practice squad) **Duke Ihenacho, S (17 NFL games)** 2012-13 – Denver

Cass Jackson, DB 1964 – Ottawa (CFL) Bobby Johnson, TB 1986 – Saskatchewan (CFL) Johnny Johnson, TB (72 NFL games) 1990-92 – Phoenix, 1993-94 – New York Jets Marv Johnson, HB (40 NFL games) 1951-52 – Los Angeles, 1952-53 – Green Bay Cody Jones, DT (110 NFL games) 1974-78, 80-82 – Los Angeles Rams



Carl Ekern, LB 13 NFL seasons Los Angeles Rams 1976-88 All Pro, Pro Bowl Selection 1986



Wilson Faumuina, DT 1st round draft pick 20th selection in 1977 Atlanta 1977-82



Mervyn Fernandez, WR 12 professional seasons British Columbia (CFL) 1982-86 Los Angeles Raiders 1987-92 British Columbia (CFL) 1994 1985 CFL Most Outstanding Player



James Jones, WR (104 NFL games) 2007-13 – Green Bay Jarmar Julien, TB (2 NFL games) 2002 – Kansas City Kevin Jurovich, WR 2010 – San Francisco (practice squad)

K Rick Kane, TB (125 NFL games) 1977-83 – Detroit, 1984 – Washington, 1985 – Detroit

Mike Katolin, OL (3 NFL games) 1983 – Boston (USFL), 1984 – Oklahoma (USFL), 1985 – Arizona (USFL), 1987 – Cleveland Tim Kearse, WR (3 NFL games) 1983 – British Columbia (CFL), 1987 – Detroit, Indianapolis, 1988 – Saskatchewan (CFL) Sam Kennedy, LB (3 NFL games) 1988 – San Francisco

L

Isaac Leatiota, L 2012 - San José (ARENA) 2013 - San Antonio (ARENA) Tom Louderback, OL (24 NFL games) 1958-59 - Philadelphia, 1960-61 - Oakland (AFL), 1962 – Buffalo (AFL) David Loverne, OG (64 NFL games) 2000-01 - New York Jets, 2002 - Washington, 2003 - St. Louis, 2004 - Detroit, 2005 - Detroit (injured reserve) Dwight Lowery, CB (68 NFL games) 2008-10 - New York Jets 2011-13 - Jacksonville Ed Luther, QB (61 NFL games) 1980-84 – San Diego, 1985 – Jacksonville (USFL), 1986 - Indianapolis Ken Lutz, QB 1991 - Columbus (ARENA), 1992 - San Antonio (ARENA) Ray Lychak, OL 1966-68 - Montreal (CFL), 1969 – Edmonton (CFL), 1970-71 – British Columbia (CFL), 1972-73 – Winnipeg (CFL)

Μ

Curtice Macfarlane, L 1998-99, 2001 - San José (ARENA), 2003 - Ottawa (CFL) Frank Manumaleuna, LB (35 NFL games) 1979-81 - Kansas City, 1983-84 - Oakland (USFL), 1985 - Portland (USFL) Derrick Martin, DB (3 NFL games) 1980 - Hamilton (CFL), 1983-85 - Oakland (USFL), 1987 – San Francisco Ralph Martini, QB 1992 - Sacramento (WLAF) Lyneil Mayo, OLB 1991, 1992 - British Columbia (CFL), 1992 – Frankfurt (WLAF) Keith McDonald, WR (9 NFL games) 1987 - Houston, 1989 - Detroit Searcy Miles 1954-56 - San Francisco Frank Minnini, HB (36 NFL games) 1947-49 - Chicago, 1949 – Pittsburgh

]

Kenny Nash, WR (1 NFL game) 1987 – Kansas City Joe Nedney, PK (176 NFL games) 1995 - Oakland (practice squad), 1995-96 - Miami, 1997-99 - Arizona, 1999 - Baltimore, 1999 - Oakland, 2000 - Denver, 2000 - Carolina, 2001-03 - Tennessee, 2004 - Tennessee (injured reserve), 2005-10 - San Francisco Mark Nichols, WR (76 NFL games) 1981-87 - Detroit Kaiser Noa, LB 1993 - Miami (ARENA) Abdul-Salam Noah, DT 2001 - San Francisco (XFL), 2004-05 - New Orleans (ARENA), 2006 - Georgia (ARENA) Ray Norton, HB (9 NFL games) 1960-61 - San Francisco

0

William Obeng, OL 2005 – Oakland (practice squad),

Joe Nedney, PK 15 NFL seasons

Miami	1995-96	Oakland	1995, 1999	Tennessee	2001-04
Arizona	1997 - 99	Denver	2000	San Francisco	2005-10
Baltimore	1999	Carolina	2000		



Jeff Garcia, QB **17 professional seasons** 1997 CFL West Division Most Outstanding Player

Pro Bowl Selections 2001, 2002, 2003, 2007

Spartan Stadium Ring of Honor



Johnny Johnson, TB Phoenix 1990-92 New York Jets 1993-94 1990 NFL Rookie of the Year



www.sjsuspartans.com



2006 - Cologne (NFL Europe), 2007-08 – San José (ARENÂ) Ron Ockimey, S 2002-03 - British Columbia (CFL), 2005-06 - Winnipeg (CFL) Dwayne O'Steen, CB (77 NFL games) 1978-79 - Los Angeles, 1980-81 - Oakland, 1982 - Baltimore, 1983 – Tampa Bay (NFL), 1983-84 – Green Bay Ryan Otten, TE 2013 - San Diego (practice squad) Bob Overly, LB 1983 - Oakland (USFL) Christopher Owens, CB (72 NFL games) 2009-12 - Atlanta 2013 - Cleveland 2013 - Miami

Р

Khalil Paden, WR 2014 - Orlando (ARENA) Josh Parry, FB (37 NFL games) 2002 - Frankfurt (NFL-Europe), 2004-05 – Philadelphia Eagles, 2006 - Seattle Charles Pauley, WR 2004, 2006 - San José (ARENA), 2005 - Chicago (ARENA), 2007 – Philaelphia (ARENA), 2008 - Georgia (ARENA) Yepi Pauu, LB 1988 – Los Angeles (ARENA), 1991-92 - Frankfurt (WLAF) Mike Perez, QB 1991 - Frankfurt (WLAF), 1991 - New York Giants, 1992 - Frankfurt (WLAF), 1994-97 - Albany (ARENA), 1998 - New York City (ARENA), 1999 – New England (ARENA) Philip Perry, FB/LB 2005-06 – Memphis (ARENA2) Bill Peterson, OL (56 NFL games) 1968-72 - Cincinnati, 1975 - Kansas City Tom Petithomme, FB 1995-96 - San José (ARENA), 1998 – Iowa (ARENA), 1999 – San José (ARENA) Bob Pifferini, OL (12 NFL games) 1949 - Detroit Art Powell, E (13 NFL games)

1957 – Montreal (CFL), 1959 – Philadelphia, 1960-62 – New York (AFL), 1963-66 – Oakland (AFL), 1967 – Buffalo (AFL), 1968 – Minnesota Tim Provost, OL 2003 – New England (practice squad)

Q

David Quessenberry, OL 2013 – Houston (injured reserve)

R

Larnell Ransom, DL 2008 - Central Valley (ARENA2) Phil Rebboah, PK 1984 - Los Angeles Raiders, 1985-86 – San Diego Jerry Reese, WR (5 NFL games) 1995, 96 - San José (ARENA), 1995 - San Antonio (CFL), 1997 - Buffalo, 1998 - Scotland (NFL-Europe), 1999-2004 - San José (ARENA) Eric Richardson, WR (30 NFL games) 1985-86 - Buffalo Scott Rislov, QB 2005 – Nashville (ARENA), 2006 - Central Valley (ARENA2), 2007-08 - San José (ARENA) Walt Roberts, HB (83 NFL games) 1964-66 - Cleveland, 1967 - New Orleans, 1969-70 - Washington Brian Roche, TE (23 NFL games) 1996-97 - San Diego, 1998 - Kansas City, 2001 – San Francisco (XFL) Brandon Rutley, RB 2012 - Hamilton (CFL), 2014 - Montreal (CFL)

S

S.T. Saffold, WR (14 NFL games) 1968 - Cincinnati James Saxon, FB (111 NFL games) 1988-91 - Kansas City, 1992-94 - Miami, 1995 – Philadelphia Travis Seaton, B 2004 - Philadelphia (ARENA), 2007 - Stockton (ARENA2), 2008-09 - Oklahoma City (ARENA2) Edell Shepherd, WR (25 NFL games) 2002 - Chicago (practice squad), 2003 - Scotland (NFL Europe), 2003, 2005 - Tampa Bay, 2004 – Tampa Bay (injured reserve), 2006 - Houston, 2007 – Detroit (practice squad), 2008 – Denver (injured reserve) Ricky Siglar, OL (100 NFL games) 1990 - San Francisco, 1993-96, 98 - Kansas City, 1997-98 - New Orleans,

1998 - Carolina



Mark Nichols, WR 1st round draft pick 15th selection in 1981 Detroit 1981-87



Jerry Reese, WR 10 professional seasons

San José (ARENA)	1995
San Antonio (CFL)	1995
San José (ARENA)	1996
Buffalo	1997
Scotland (NFL-Europe)	1998
San José (ARENA) 1999	-2004

Spartan Facts:

6 Pro Bowl players

1 NFL Rookie of the Year Gerald Small, CB (104 NFL games) 1978-83 - Miami, 1984 - Atlanta Omarr Smith, CB 2001-02, 04-08 - San José (ARENA), 2003 – Tampa Bay (ARENA) Tommie Smith, WR (2 NFL games) 1969 – Cincinnati Kendrick Starling, WR (8 NFL games) 2004 - Houston, 2005 - New Orleans (practice squad), 2006 - Rhein (NFL Europe), 2007 - Edmonton (CFL) Carl Sullivan, TE (3 NFL games) 1984-85 - Oakland (USFL), 1987 - Green Bay John Sutro, OL (5 NFL games) 1962 - San Francisco Bob Sykes, FB (3 NFL games) 1952 - Washington

Т

Adam Tafralis, QB 2008-10 - Hamilton (CFL) Drew Taylor, WR 1978-79 - British Columbia (CFL), 1980 - Hamilton (CFL), 1981 - Toronto (CFL), 1982 - Montreal (CFL) Eddie Taylor, CB 1991-92 - Winnipeg (CFL), 1993 - British Columbia (CFL) Jay Taylor, CB (79 NFL games) 1989-92 - Phoenix, 1993-95 - Kansas City Tony Teresa, QB (1 NFL game) 1956-57 – British Columbia (CFL), 1958 - San Francisco, 1960 - Oakland (AFL) Eddie Thomas, CB 1991-92 - Edmonton (CFL), 1994 - Toronto (CFL), 1995, 1997 - British Columbia (CFL), 1999 - Winnipeg (CFL) Jewerl Thomas, TB (56 NFL games) 1981-82 - Los Angeles Rams, 1983 - Kansas City, 1984 – San Diego Ken Thomas, DB (14 NFL games) 1983 - Kansas City Gary Thompson, S (24 NFL games) 1983-84 – Buffalo Peyton Thompson, CB 2012 - Atlanta (practice squad) Tyson Thompson, TB (30 NFL games) 2005-07 – Dallas Bob Titchenal, OL (30 NFL games) 1940-42 - Washington, 1946 - San Francisco (AAFC) 1947 - Los Angeles (AAFC)

Mel Tom, DE (113 NFL games) 1967-73 – Philadelphia, 1973-75 – Chicago John Travis, HB (6 NFL games) 1966 – San Diego

U

Mitch Ucovich (10 NFL games) 1944 – Washington, 1945 – Chicago Cardinals 1949 – Baltimore (AAFC)

V

Andres Vargas, L 2014 – Los Angeles (ARENA) Chris Vedder, B 2010 – San José (ARENA)

W

Alex Wallace, DB 2002 - British Columbia (CFL), 2005-06 - Bakersfield (ARENA2), 2007 - New Orleans (ARENA) 2007 – Tampa Bay (ARENA) Jimmy Walsh, FB (4 NFL games) 1980 – Seattle Dave Wasick, DT 1975 - Kansas City, 1976 - New York Jets Lyle West, S (51 NFL games) 1999-2000 - New York Giants, 2002-03 - Kansas City Deoncé Whitaker, TB 2002 - British Columbia (CFL), 2003 - Montreal (CFL) Gerald Willhite, TB (78 NFL games) 1982-88 - Denver Billy Wilson, E (100 NFL games) 1951-60 - San Francisco Louie Wright, CB (167 NFL games) 1975-86 - Denver


Y

Ronnie Yell, CB 2014 – British Columbia (CFL)

Ζ

Blair Zerr, FB 1992-93 – Calgary (CFL) Leroy Zimmerman, FB (84 NFL games) 1940-42 – Washington, 1942, 1943-46 – Philadelphia, 1943 – Pittsburgh, 1947 – Detroit, 1948 – Boston

Active players in boldfaced type



Spartans in the Pros

Gerald Willhite, TB 1st round draft pick 21st selection in 1982 Denver 1982-88 All-AFC Selection 1986 Spartan Stadium Ring of Honor



Billy Wilson, WR 10 NFL seasons San Francisco 1951-60

> Pro Bowl & All-Pro Selection 1954, 1955, 1956, 1957, 1958, 1959


Bay Area Sports Hall of Fame






Louie Wright, CB 1st round draft pick 17th selection in 1975 12 NFL seasons Denver 1975-86 Named to the 1970's NFL All-Decade Team **Pro Bowl Selections** 1977, 1978, 1979, 1983, 1985 All-NFL Selections 1978, 1979, 1983, 1984, 1985 **All-AFC Selections** 1977, 1978, 1979, 1981, 1984, 1985 **Denver Broncos Ring of Fame**

> Spartan Stadium Ring of Honor



Dwight Lowery, CB Atlanta Falcons




James Jones, WR Green Bay Packers



Duke Ihenacho, S Denver Broncos



Justin Cole, LB Oakland Raiders



Christopher Owens, DB Kansas City Chiefs



David Quessenberry, OL Houston Texans



Peyton Thompson, DB Washington Redskins

2014 SAN JOSÉ STATE UNIVERSITY FOOTBALL





Ina Liaina, RB Green Bay Packers



Ryan Otten, TE San Diego Chargers



Bené Benwikere, CB Carolina Panthers 2014 5th round pick



Chandler Jones, WR Cleveland Browns 2014 free agent



David Fales, QB Chicago Bears 2014 6th round pick

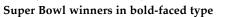


Keith Smith, S Dallas Cowboys 2014 free agent





Super Bowl Spartans		
XII (1/15/78)	Louie Wright, Denver Broncos	
XIV (1/20/80)	Carl Ekern, Los Angeles Rams	
	Cody Jones, Los Angeles Rams	
XV (1/25/81)	Dwayne O'Steen, Oakland Raiders	
	Dick Vermeil,	
	Philadelphia Eagles head coach	
	Chuck Clausen,	
	Philadelphia Eagles asst. coach	
XVI (1/24/82)	Bill Walsh, San Francisco 49ers	
	head coach	
XVII (1/30/83)	Kim Bokamper, Miami Dolphins	
	Gerald Small, Miami Dolphins	
XIX (1/20/85)	Bill Walsh, San Francisco 49ers	
	head coach	
	Kim Bokamper, Miami Dolphins	
XXI (1/25/87)	Gerald Willhite, Denver Broncos	
	Louie Wright, Denver Broncos	
XXII (1/31/88)	Gerald Willhite, Denver Broncos	
	K.C. Clark, Denver Broncos	
XXIII (1/22/89)	Bill Walsh, San Francisco 49ers	
	head coach	
	Sam Kennedy, San Francisco 49ers	
XXIV (1/28/90)	Greg Cox, San Francisco 49ers	
XXV (1/27/91)	Greg Cox, New York Giants	
XXXII (1/25/98)	David Diaz-Infante, Denver Broncos	
XXXIII (1/31/99)	David Diaz-Infante, Denver Broncos	
NO 100 (1 / 00 / 00)	Steve DeBerg, Atlanta Falcons	
XXXIV (1/30/00)	Dick Vermeil, St. Louis Rams	
	head coach	
	Al Saunders, St. Louis Rams	
	assistant coach	
XXXXX (1 / 20 / 01)	James Hodgins, St. Louis Rams	
XXXV (1/28/01)	Lyle West, New York Giants	
XXXVI (1/27/02)	James Hodgins, St. Louis Rams	
XXXIX $(2/6/05)$	Josh Parry, Philadelphia Eagles Gill Byrd, Chicago Bears	
XLI (2/4/07)	assistant coach	
	Rashied Davis, Chicago Bears	
XLV (2/6/11)	James Jones, Green Bay Packers	
XLV (2/6/11) XLVIII (2/2/14)	Duke Ihenacho, Denver Broncos	
(2/2/14)		



Spartan Fact:

San José State is one of five schools with two alums who coached Super Bowl-winning teams.

Dayton (Chuck Noll & Jon Gruden) - 5 San José State (Bill Walsh & Dick Vermeil) - 4 Arkansas (Jimmy Johnson & Barry Switzer) - 3 Eastern Illinois (Mike Shanahan & Jay Payton) - 3 Pacific (Tom Flores & Pete Carroll) - 3

The late Bill Walsh (left) coached the San Francisco 49ers to three Super Bowl victories. Dick Vermeil (right) coached the 1999 St. Louis Rams to victory in Super Bowl XXXIV.

www.sjsuspartans.com



San José State football players in the National Football League draft (1940-2013), American Football League draft (1960-66)

Player Bené Benwikere, CB David Fales, QB David Quessenberry, OT Jarron Gilbert, DT Christopher Owens, CB Coye Francies, CB Dwight Lowery, CB James Jones, WR John Broussard, WR Courtney Anderson, TE Tim Provost, OT Sean Brewer, TE

David Loverne, OT Lyle West, S Brian Roche, TE Sheldon Canley, TB Johnny Johnson, TB Tony Jeffery, WR

Jay Taylor, CB James Saxon, TB Mike Perez, OB Tony Smith, WR Eric Richardson, WR Bobby Johnson, TB Gill Byrd, CB Ken Thomas, S Brian Hawkins, S Mervyn Fernandez, WR Tim Kearse, WR Gerald Willhite, TB Stacey Bailey, WR Mark Nichols, WR Jewerl Thomas, RB Ed Luther, OB

Frank Manumaleuga, LB Gerald Small, CB Randy Gill, LB Wilson Faumuina, DT Rick Kane, TB Jim LeJay, WR Steve DeBerg, QB John Blain, T Kim Bokamper, DE Carl Ekern, LB Darryl Jenkins, RB Louie Wright, CB Dave Wasick, DT Ike McBee, WR Emmanuel Armstrong, LB Charles DeJurnett, DL Cody Jones, DT Dave Chaney, LB Eric Dahl, WR John Carlos, WR

Team Carolina Panthers Chicago Bears Houston Texans Chicago Bears Atlanta Falcons Cleveland Browns New York Jets Green Bay Packers Jacksonville Jaguars Oakland Raiders Miami Dolphins Cincinnati Bengals

New York Jets New York Giants San Diego Chargers San Francisco 49ers Phoenix Cardinals Kansas City Chiefs

Phoenix Cardinals Kansas City Chiefs New York Giants New York Jets **Buffalo Bills** Kansas City Chiefs San Diego Chargers Kansas City Chiefs Denver Broncos **Oakland Raiders** San Diego Chargers Denver Broncos Atlanta Falcons Detroit Lions Los Angeles Rams San Diego Chargers

Kansas City Chiefs Miami Dolphins St. Louis Cardinals Atlanta Falcons Detroit Lions St. Louis Cardinals Dallas Cowboys New Orleans Saints Miami Dolphins Los Angeles Rams San Francisco 49ers Denver Broncos Kansas City Chiefs San Diego Chargers Green Bay Packers San Diego Chargers Los Angeles Rams Kansas City Chiefs New England Patriots Philadelphia Eagles

Yr./Rnd. (Selection) 2014/5th round (148) 2014/6th round (183) 2013/6th round (176) 2009/3rd round (68) 2009/3rd round (90) 2009/6th round (191) 2008/4th round (113) 2007/3rd round (78) 2007/7th round (229) 2004/7th round (245) 2003/6th round (206) 2001/3rd round (66)

1999/3rd round (90) 1999/6th round (189) 1996/3rd round (81) 1991/7th round (193) 1990/7th round (169) 1990/12th round (318)

1989/6th round (150) 1988/6th round (139) 1988/7th round (175) 1985/5th round (134) 1984/2nd round (41) 1984/11th round (285) 1983/1st round (22) 1983/6th round (173) 1983/9th round (228) 1983/10th round (277) 1983/11th round (303) 1982/1st round (21) 1982/3rd round (63) 1981/1st round (16) 1980/3rd round (58) 1980/4th round (101)

1979/4th round (85) 1978/4th round (93) 1978/10th round (265) 1977/1st round (20) 1977/3rd round (69) 1977/10th round (270) 1977/10th round (275) 1977/11th round (285) 1976/1st round (19) 1976/5th round (128) 1976/17th round (473) 1975/1st round (17) 1975/6th round (139) 1975/11th round (284) 1974/13th round (324) 1974/17th round (418) 1973/5th round (129) 1972/14th round (360) 1972/16th round (400) 1970/15th round (371) Mountain West Fact: NFL first-round draft choices by schools:

San Diego State – 8 San José State – 6 Colorado State – 5 Fresno State – 5 Boise State – 4 Utah State – 4 Utah State – 4 Nevada – 3 Wyoming – 3 New Mexico – 2 Hawai'i – 1 UNLV – 0 Air Force – 0

Spartan Fact:

The San Francisco 49ers have drafted the most San José State players – 11.

Spartan Fact:

Round selections in NFL drafts

1st round - 6 2nd round - 1 3rd round - 11 4th round - 7 5th round - 8 6th round - 13 7th round - 6 8th round - 1 9th round - 4 10th round - 6



Walt Shockley, FB Steve Alexakos, OG Spitzer, DE Danny Holman, QB Roy Hall, OT Walt Blackledge, WR Tommie Smith, WR Eric Watts, CB Martin Baccaglio, T Fred Heron, DE Mel Tom, DE

S.T. Saffold, WR

Charlie Harraway, FB John Travis, FB Dave Johnson, HB Bob Bonds, HB

Brent Berry, OT

Jim Cadile, OL

Mack Burton, WR

John Sutro, OL

Oscar Donahue, WR

Leon Donohue, G

Clair Appledoom, E Mike Jones, QB

Ray Norton, HB

Ken McNeece, OL

Dan Colchico, E Art Powell, E Hal Boutte, E Bill Atkins, T Bob Reinhart, QB Jack Adams, T Clarence Wessman, E Jim Hughes, G Joe Ulm, FB Tom Louderback, G Matt Vujevich, B Charlie Allen, T George Porter, T Stan Wacholz, E Keith Carpenter, T Harley Dow, T Harry Russell, B Billy Wilson, E Junior Morgan, E Bob Pifferini, C Frank Minini, FB Bob Ward, B Deward Tornell, T Morris Buckingham, C Leroy Zimmerman, B

St. Louis Cardinals 1969/5th round (108) New England Patriots 1969/9th round (209)Mike Detroit Lions 1968/6th round (148) Pittsburgh Steelers 1968/8th round (201) 1968/16th round (410) Atlanta Falcons **Baltimore Colts** 1968/16th round (432) Los Angeles Rams 1967/9th round (226) Detroit Lions 1967/12th round (297) San Diego Chargers 1967/15th round (355) Green Bay Packers 1966/3rd round (45) Philadelphia Eagles 1966/6th round (89) Oakland Raiders (AFL) 1966/9th round (RS) San Francisco 49ers San Diego Chargers (AFL) **Cleveland Browns** San Diego Chargers (AFL) 1966/18th round (162) Baltimore Colts St. Louis Cardinals Kansas City Chiefs (AFL) Los Angeles Rams Oakland Raiders (AFL) Chicago Bears Oakland Raiders (AFL) Chicago Bears San Diego Chargers (AFL) 1962/4th round (32) Green Bay Packers Oakland Raiders (AFL) Green Bay Packers Oakland Raiders (AFL) San Francisco 49ers Oakland Raiders (AFL) Oakland Raiders (AFL) Pittsburgh Steelers Oakland Raiders (AFL) San Francisco 49ers Denver Broncos (AFL) Denver Broncos (AFL) San Francisco 49ers

Philadelphia Eagles Detroit Lions Los Angeles Rams Cleveland Browns Philadelphia Eagles San Francisco 49ers **Cleveland Browns** Philadelphia Eagles Washington Redskins New York Giants Los Angeles Rams Philadelphia Eagles San Francisco 49ers San Francisco 49ers San Francisco 49ers Pittsburgh Steelers San Francisco 49ers Los Angeles Rams Detroit Lions Chicago Bears Washington Redskins Washington Redskins Washington Redskins Washington Redskins

1966/15th round (222) 1966/9th round future 1966/18th round (273) 1965/4th round (56) 1965/5th round (68) 1965/13th round 1965/13th round (177) 1965/10th round (RS) 1962/4th round (49) 1962/22nd round (169) 1962/5th round (57) 1962/6th round (79) 1962/20th round (153) 1962/6th round (84) 1962/12th round (94) 1961/9th round (118) 1962/29th round (225) 1961/27th round 1961/20th round (271) 1960/21st round 1960/4th round (46) 1960/1st selections 1960/1st selections 1959/7th round (78) 1959/11th round (123) 1958/12th round (145) 1958/25th round (296) 1957/10th round (114) 1956/21st round (246) 1956/22nd round (256) 1956/24th round (289) 1956/30th round (246) 1955/10th round (111) 1955/24th round (284) 1954/5th round (57) 1953/12th round (142) 1953/18th round (212) 1951/26th round (306) 1950/11th round (141) 1950/15th round (190) 1950/22nd round (283) 1950/28th round (363) 1949/15th round (142)

1947/2nd round (23)

1946/18th round (189)

1941/14th round (130)

1941/15th round (140)

1940/5th round (58)

Spartan Fact:

Player selection in a NFL draft

> Top 50 – 12 51-100 - 21 101 - 150 - 21151 - 200 - 12

Spartan Fact:

Three times, 1983, 1977 and 1966, five San José State players were selected in a NFL draft.

Spartan Fact:

Player selection by position in a NFL draft

End, Wide Receiver – 25 Offensive Line – 21 **Running Backs – 20 Defensive Backs – 12 Defensive Line – 9** Ouarterbacks – 7 Linebackers – 5 **Tight Ends – 3**





Coaching in the Pros

Marcus Arroyo 2014 – Tampa Bay Tom Bass

1964-67 – San Diego (AFL), 1968-70 – Cincinnati, 1976-81 – Tampa Bay, 1982-85 – San Diego

Ken Blue 1970 – St. Louis

Bob Bronzan 1958 – Philadelphia

Gill Byrd 2003-05 – St. Louis, 2006-12 – Chicago, 2014 – Tampa Bay

Jim Cadile 1984 – Denver (USFL)

K.C. Clark 1991-92 – Frankfurt (WLAF)

Chuck Clausen 1976-85 – Philadelphia, 1986-89 – Atlanta

Dan Colchico 1967 – San Francisco

Max Coley 1977 – San Diego, 1978 – Los Angeles

Steve DeBerg 1995-96 – New York Giants, 2004 – Indiana (ARENA), 2004 – Tampa Bay (ARENA)

David Diaz-Infante 2013-14 – Arizona

Claude Gilbert 1991-92 – Frankfurt (WLAF)

Fred Guidici 1995 – Oakland

Terrell Jones 2000-04 – San Francisco, 2005 – Tampa Bay

Tim Kearse 2001-06 – Saskatchewan (CFL), 2007 – Montreal (CFL) 2010 – Calgary (CFL) Abdul-Salam Noah 2012 – Arizona (ARENA) Lou Patrone 2008 – San José (ARENA) Al Saunders 1982-88 – San Diego, 1989-98 – Kansas City, 1999-2000 – St. Louis, 2001-05 – Kansas City, 2006-07 – Washington, 2008 – St. Louis 2009-10 – Baltimore (consultant) 2011-14 – Oakland

James Saxon 2000 – Buffalo, 2001-07 – Kansas City, 2008-10 – Miami, 2011-13 – Minnesota 2014 – Pittsburgh

Omarr Smith 2009 – Arkansas (ARENA2), 2010-13 – Arizona (ARENA) 2014 – San José (ARENA)

Scott Swartz 2004 – San Francisco

Dick Vermeil 1969, 71-73 – Los Angeles, 1976-82 – Philadelphia, 1997-99 – St. Louis, 2001-05 – Kansas City

Dick Voris 1954 – Los Angeles, 1961-62 – Green Bay, 1963-67 – San Francisco, 1968-71 – St. Louis, 1972 – Detroit,

1973 – Baltimore

Bill Walsh 1966 – Oakland (AFL), 1968-75 – Cincinnati, 1976 – San Diego, 1979-88 – San Francisco

Jimmy Walsh 1997 – Arizona (ARENA), 1998 – San José (ARENA)

Billy Wilson 1961-62, 64-67, 80 – San Francisco



Marcus Arroyo Tampa Bay Bucs



Gill Byrd Tampa Bay Bucs



David Diaz-Infante Arizona Cardinals



Al Saunders Oakland Raiders



James Saxon Pittsburgh Steelers

SJSU Sports Hall of Fame



-A-	1000 11
Allen, Johnny – E	1939-41
Amaral, Bob – E	1950-52
Aplanalp, Lynn – QB	1951-52
Argilla, Luke – HB	1935-36
Augina, Luke Tib	1755 50
_	
-B-	
Bailey, Stacey – WR	1978-81
Beck, Harry – FB	1949-50
Birlem, Keith – QB	1936-38
Bokamper, Kim – DE	1974-75
Bronzan, Bob – T	
	1937-39
Burton, Mack – HB	1959-61
Byrd, Gill – CB	1979-82
-C-	
Cadile, Jim – E	1959-61
Canley, Sheldon – TB	1988-90
Carmody, Doan – G	1936-39
Cementina, Al – CB	1948-50
Chagonjian, Archie – HB	1949-51
Chaney, Dave – LB	1969-71
	1979-82
Clarkson, Steve – QB	
Cocroft, Sherman – S	1982-83
Colchico, Dan – E	1957-58
Collins, Bart – G	1931-34
Cook, Ken – G	1938-40
cooky helt 'S	1700 10
-D-	
DeBerg, Steve – QB	1975-76
DeGroot, Dudley –	
Head Coach	1932-39
DeJurnett, Charles – DT	1972-73
Diaz-Infante, David – OG	1982-86
Donahue, Oscar – WR	1959-61
Donohue, Leon – T	1960-61
Dow, Harley – G	1936-38
Dubose, Glenn – G	1935-36
-Е-	
	10-0
Ekern, Carl – LB	1972-75
Elway, Jack – Head Coach	1979-83
Estes, Fred – HB	1898
- F -	
	1046 40
Faulk, Jack – T	1946-49
Faumuina, Wilson – DT	1973-76
-G-	
Gallegos, Chon – QB	1959-61
Gilbert, Claude – Coach	1981-89
Glibert, Claude Coach	1)01 0)
-H-	
Hardy, Charles – E	1953-54
Harraway, Charlie – FB	1963-65
Hawley, Hal	1925-27
Heston, Willie – HB	1900
Hiram, Roy – HB	1953-54
1 man, $NOy = 1$ m	1700-04

Holman, Danny – QB	1966-67
Hooper, Max – OT	1978-81
Hubbard, Bill – HB	1925-27
Head Coach	1946-49
Hubbard, Bud – E	1932-34
Hughes, Chuck – QB	1947-48
-	
т	
-J-	
Jackson, Cass – HB	1961-63
Johnson, Johnny – FB	1960-62
Jones, Cody – DT	1971-72
-K-	
	10
Kane, Rick – TB	1975-76
Kearse, Tim – WR	1980-82
Kimball, Craig – QB	1972-74
Kimura, Lincoln – Trainer	1950-62
Ŧ	
-L-	
Ladouceur, Bob – DB	1975-76
Laws, Aubrey – FB	1925-28
Lewis, Bill – FB	1934-37
Liggins, Guy – WR	1986-87
Linn, Woody – QB/K	1948-49
Louderback, Tom – LB	1953-54
Luther, Ed – QB	1976-79
Lutilei, Lu QD	177077
-M-	
Manoogian, Morris – HB	1937-39
Manumaleuga, Frank – LB	1977-78
N . T II	
Marcucci, Lelio – T	1942
Marcucci, Lelio – T	1942
Matthews, Larry – HB	1942 1951-53
Matthews, Larry – HB	
Matthews, Larry – HB McPherson, Walt – FB	1951-53 1936-38
Matthews, Larry – HB McPherson, Walt – FB Mendonsa, Gibby – HB	1951-53 1936-38 1949-51
Matthews, Larry – HB McPherson, Walt – FB Mendonsa, Gibby – HB Menges, Gene – QB	1951-53 1936-38
Matthews, Larry – HB McPherson, Walt – FB Mendonsa, Gibby – HB Menges, Gene – QB	1951-53 1936-38 1949-51
Matthews, Larry – HB McPherson, Walt – FB Mendonsa, Gibby – HB Menges, Gene – QB Minter, Aubrey – HB	1951-53 1936-38 1949-51 1948-50 1939-41
Matthews, Larry – HB McPherson, Walt – FB Mendonsa, Gibby – HB Menges, Gene – QB	1951-53 1936-38 1949-51 1948-50
Matthews, Larry – HB McPherson, Walt – FB Mendonsa, Gibby – HB Menges, Gene – QB Minter, Aubrey – HB	1951-53 1936-38 1949-51 1948-50 1939-41
Matthews, Larry – HB McPherson, Walt – FB Mendonsa, Gibby – HB Menges, Gene – QB Minter, Aubrey – HB	1951-53 1936-38 1949-51 1948-50 1939-41
Matthews, Larry – HB McPherson, Walt – FB Mendonsa, Gibby – HB Menges, Gene – QB Minter, Aubrey – HB Morgan, Junior – E – N –	1951-53 1936-38 1949-51 1948-50 1939-41 1947-49
Matthews, Larry – HB McPherson, Walt – FB Mendonsa, Gibby – HB Menges, Gene – QB Minter, Aubrey – HB Morgan, Junior – E – N – Nedney, Joe – K	1951-53 1936-38 1949-51 1948-50 1939-41 1947-49 1991-94
Matthews, Larry – HB McPherson, Walt – FB Mendonsa, Gibby – HB Menges, Gene – QB Minter, Aubrey – HB Morgan, Junior – E – N – Nedney, Joe – K Nichols, Mark – WR	1951-53 1936-38 1949-51 1948-50 1939-41 1947-49
Matthews, Larry – HB McPherson, Walt – FB Mendonsa, Gibby – HB Menges, Gene – QB Minter, Aubrey – HB Morgan, Junior – E – N – Nedney, Joe – K Nichols, Mark – WR	1951-53 1936-38 1949-51 1948-50 1939-41 1947-49 1991-94 1979-80
Matthews, Larry – HB McPherson, Walt – FB Mendonsa, Gibby – HB Menges, Gene – QB Minter, Aubrey – HB Morgan, Junior – E – N – Nedney, Joe – K	1951-53 1936-38 1949-51 1948-50 1939-41 1947-49 1991-94
Matthews, Larry – HB McPherson, Walt – FB Mendonsa, Gibby – HB Menges, Gene – QB Minter, Aubrey – HB Morgan, Junior – E –N– Nedney, Joe – K Nichols, Mark – WR Nygren, Bud – E	1951-53 1936-38 1949-51 1948-50 1939-41 1947-49 1991-94 1979-80
Matthews, Larry – HB McPherson, Walt – FB Mendonsa, Gibby – HB Menges, Gene – QB Minter, Aubrey – HB Morgan, Junior – E – N – Nedney, Joe – K Nichols, Mark – WR	1951-53 1936-38 1949-51 1948-50 1939-41 1947-49 1991-94 1979-80
Matthews, Larry – HB McPherson, Walt – FB Mendonsa, Gibby – HB Menges, Gene – QB Minter, Aubrey – HB Morgan, Junior – E –N– Nedney, Joe – K Nichols, Mark – WR Nygren, Bud – E –O–	1951-53 1936-38 1949-51 1948-50 1939-41 1947-49 1991-94 1979-80 1940
Matthews, Larry – HB McPherson, Walt – FB Mendonsa, Gibby – HB Menges, Gene – QB Minter, Aubrey – HB Morgan, Junior – E –N– Nedney, Joe – K Nichols, Mark – WR Nygren, Bud – E	1951-53 1936-38 1949-51 1948-50 1939-41 1947-49 1991-94 1979-80
Matthews, Larry – HB McPherson, Walt – FB Mendonsa, Gibby – HB Menges, Gene – QB Minter, Aubrey – HB Morgan, Junior – E – N– Nedney, Joe – K Nichols, Mark – WR Nygren, Bud – E – O– Overhouse, Ray – E	1951-53 1936-38 1949-51 1948-50 1939-41 1947-49 1991-94 1979-80 1940
Matthews, Larry – HB McPherson, Walt – FB Mendonsa, Gibby – HB Menges, Gene – QB Minter, Aubrey – HB Morgan, Junior – E –N– Nedney, Joe – K Nichols, Mark – WR Nygren, Bud – E –O–	1951-53 1936-38 1949-51 1948-50 1939-41 1947-49 1991-94 1979-80 1940
Matthews, Larry – HB McPherson, Walt – FB Mendonsa, Gibby – HB Menges, Gene – QB Minter, Aubrey – HB Morgan, Junior – E – N– Nedney, Joe – K Nichols, Mark – WR Nygren, Bud – E – O– Overhouse, Ray – E – P–	1951-53 1936-38 1949-51 1948-50 1939-41 1947-49 1991-94 1979-80 1940
Matthews, Larry – HB McPherson, Walt – FB Mendonsa, Gibby – HB Menges, Gene – QB Minter, Aubrey – HB Morgan, Junior – E – N– Nedney, Joe – K Nichols, Mark – WR Nygren, Bud – E – O– Overhouse, Ray – E – P– Peregoy, Carlton – FB	1951-53 1936-38 1949-51 1948-50 1939-41 1947-49 1991-94 1979-80 1940 1946-47 1937-39
Matthews, Larry – HB McPherson, Walt – FB Mendonsa, Gibby – HB Menges, Gene – QB Minter, Aubrey – HB Morgan, Junior – E – N– Nedney, Joe – K Nichols, Mark – WR Nygren, Bud – E – O– Overhouse, Ray – E – P – Peregoy, Carlton – FB Perez, Mike – QB	1951-53 1936-38 1949-51 1948-50 1939-41 1947-49 1991-94 1979-80 1940 1946-47 1937-39 1986-87
Matthews, Larry – HB McPherson, Walt – FB Mendonsa, Gibby – HB Menges, Gene – QB Minter, Aubrey – HB Morgan, Junior – E – N– Nedney, Joe – K Nichols, Mark – WR Nygren, Bud – E – O– Overhouse, Ray – E – P– Peregoy, Carlton – FB	1951-53 1936-38 1949-51 1948-50 1939-41 1947-49 1991-94 1979-80 1940 1946-47 1937-39
Matthews, Larry – HB McPherson, Walt – FB Mendonsa, Gibby – HB Menges, Gene – QB Minter, Aubrey – HB Morgan, Junior – E – N – Nedney, Joe – K Nichols, Mark – WR Nygren, Bud – E – O – Overhouse, Ray – E – P – Peregoy, Carlton – FB Perez, Mike – QB Pifferini, Bob – C	1951-53 1936-38 1949-51 1948-50 1939-41 1947-49 1991-94 1979-80 1940 1946-47 1937-39 1986-87 1946-47
Matthews, Larry – HB McPherson, Walt – FB Mendonsa, Gibby – HB Menges, Gene – QB Minter, Aubrey – HB Morgan, Junior – E – N– Nedney, Joe – K Nichols, Mark – WR Nygren, Bud – E – O– Overhouse, Ray – E – P – Peregoy, Carlton – FB Perez, Mike – QB	1951-53 1936-38 1949-51 1948-50 1939-41 1947-49 1991-94 1979-80 1940 1946-47 1937-39 1986-87
Matthews, Larry – HB McPherson, Walt – FB Mendonsa, Gibby – HB Menges, Gene – QB Minter, Aubrey – HB Morgan, Junior – E – N – Nedney, Joe – K Nichols, Mark – WR Nygren, Bud – E – O – Overhouse, Ray – E – P – Peregoy, Carlton – FB Perez, Mike – QB Pifferini, Bob – C	1951-53 1936-38 1949-51 1948-50 1939-41 1947-49 1991-94 1979-80 1940 1946-47 1937-39 1986-87 1946-47
Matthews, Larry – HB McPherson, Walt – FB Mendonsa, Gibby – HB Menges, Gene – QB Minter, Aubrey – HB Morgan, Junior – E – N – Nedney, Joe – K Nichols, Mark – WR Nygren, Bud – E – O – Overhouse, Ray – E – P – Peregoy, Carlton – FB Perez, Mike – QB Pifferini, Bob – C	1951-53 1936-38 1949-51 1948-50 1939-41 1947-49 1991-94 1979-80 1940 1946-47 1937-39 1986-87 1946-47
Matthews, Larry – HB McPherson, Walt – FB Mendonsa, Gibby – HB Menges, Gene – QB Minter, Aubrey – HB Morgan, Junior – E – N – Nedney, Joe – K Nichols, Mark – WR Nygren, Bud – E – O – Overhouse, Ray – E – P – Peregoy, Carlton – FB Perez, Mike – QB Pifferini, Bob – C Powell, Art – E	1951-53 1936-38 1949-51 1948-50 1939-41 1947-49 1991-94 1979-80 1940 1946-47 1937-39 1986-87 1946-47 1956
Matthews, Larry – HB McPherson, Walt – FB Mendonsa, Gibby – HB Menges, Gene – QB Minter, Aubrey – HB Morgan, Junior – E –N– Nedney, Joe – K Nichols, Mark – WR Nygren, Bud – E –O– Overhouse, Ray – E –P– Peregoy, Carlton – FB Perez, Mike – QB Pifferini, Bob – C Powell, Art – E –R– Regli, Jess	1951-53 1936-38 1949-51 1948-50 1939-41 1947-49 1991-94 1979-80 1940 1946-47 1937-39 1986-87 1946-47 1956
Matthews, Larry – HB McPherson, Walt – FB Mendonsa, Gibby – HB Menges, Gene – QB Minter, Aubrey – HB Morgan, Junior – E –N– Nedney, Joe – K Nichols, Mark – WR Nygren, Bud – E –O– Overhouse, Ray – E –P– Peregoy, Carlton – FB Perez, Mike – QB Pifferini, Bob – C Powell, Art – E –R– Regli, Jess Rishwain, Joe – QB	1951-53 1936-38 1949-51 1948-50 1939-41 1947-49 1991-94 1979-80 1940 1946-47 1937-39 1986-87 1946-47 1956
Matthews, Larry – HB McPherson, Walt – FB Mendonsa, Gibby – HB Menges, Gene – QB Minter, Aubrey – HB Morgan, Junior – E –N– Nedney, Joe – K Nichols, Mark – WR Nygren, Bud – E –O– Overhouse, Ray – E –P– Peregoy, Carlton – FB Perez, Mike – QB Pifferini, Bob – C Powell, Art – E –R– Regli, Jess Rishwain, Joe – QB	1951-53 1936-38 1949-51 1948-50 1939-41 1947-49 1991-94 1979-80 1940 1946-47 1937-39 1986-87 1946-47 1956
Matthews, Larry – HB McPherson, Walt – FB Mendonsa, Gibby – HB Menges, Gene – QB Minter, Aubrey – HB Morgan, Junior – E –N– Nedney, Joe – K Nichols, Mark – WR Nygren, Bud – E –O– Overhouse, Ray – E –P– Peregoy, Carlton – FB Perez, Mike – QB Pifferini, Bob – C Powell, Art – E –R– Regli, Jess Rishwain, Joe – QB Roberts, Walt – HB	1951-53 1936-38 1949-51 1948-50 1939-41 1947-49 1991-94 1979-80 1940 1946-47 1937-39 1986-87 1946-47 1956 1946-47 1956
Matthews, Larry – HB McPherson, Walt – FB Mendonsa, Gibby – HB Menges, Gene – QB Minter, Aubrey – HB Morgan, Junior – E –N– Nedney, Joe – K Nichols, Mark – WR Nygren, Bud – E –O– Overhouse, Ray – E –P– Peregoy, Carlton – FB Perez, Mike – QB Pifferini, Bob – C Powell, Art – E –R– Regli, Jess Rishwain, Joe – QB Roberts, Walt – HB Robinson, Bert – K	1951-53 1936-38 1949-51 1948-50 1939-41 1947-49 1991-94 1979-80 1940 1946-47 1937-39 1986-87 1946-47 1956 1924-27 1938-40 1961-63 941, 43, 46
Matthews, Larry – HB McPherson, Walt – FB Mendonsa, Gibby – HB Menges, Gene – QB Minter, Aubrey – HB Morgan, Junior – E –N– Nedney, Joe – K Nichols, Mark – WR Nygren, Bud – E –O– Overhouse, Ray – E –P– Peregoy, Carlton – FB Perez, Mike – QB Pifferini, Bob – C Powell, Art – E –R– Regli, Jess Rishwain, Joe – QB Roberts, Walt – HB	1951-53 1936-38 1949-51 1948-50 1939-41 1947-49 1991-94 1979-80 1940 1946-47 1937-39 1986-87 1946-47 1956 1946-47 1956

Rogers, Darryl –	
Head Coach	1973-75
Russell, Harry – HB	1947-49
-	
-S-	
Sarkisian, Jack – QB	1938-40
Sarkislari, Jack – QD	1966-68
Saunders, Al – CB	
Shehtanian, Dee – HB	1932-34
Simoni, Dario – T	1932-34
Small, Gerald – CB	1974-77
Steele, Willie – HB	1942
Stults, Dick – FB	1951-52
Stuits, Dick – I D	1751-52
_	
-T-	
Teresa, Tony – QB	1954-55
Terry, George – E	1939-41, 46
Thomas, Lloyd – E	1936-38
Titchenal, Bob – C	1937-39
Inchenal, Bob – C	1937-39
-U-	
Ulm, Joe – FB	1953, 55
, ,	,
-V-	
•	
Vermeil, Dick – QB	1956-57
Voris, Dick – C	1947-48
-W-	
Wacholz, Stan – E	1950-52
Walsh, Bill – E	1953-54
Wasick, Dave – DT	1972-74
Wiedenhofer, Hans – G	1941-42, 46
Willhite, Gerald – TB	1980-81
Wilson, Billy – E	1948-50
Womack, Wayne – DT	1972
Wool, Jack – FB	1929-32
Wright, Louie – CB	1973-74
-Z-	
Zetterquist, Herm – HB	1937-39
Zimmerman, Leroy – FB	1938-39
Zimmerman, Leroy 1D	1,00,07
-	
-Teams-	
1939	
1986	
-Legends	_
Bronzan, B	
McPherson, V	
Vermeil, Di	ck
Walsh, Bil	



Letterwinners

- AAA -


Abbott, Vincent - DE (2008, 10, 11, 12) Abernethy, John - C (1967, 68, 70) Abernethy, Raymond - (1935) Abrew, Alli - OB (1993, 94) Accinelli, Jim - C (1983, 84) Acres, Stan - (1922, 23, 27) Ackemann, Walter - H (1955, 66) Acuna, Ron-Jon - LB (1998, 99) Adams, Charlie - FB (1992, 93, 95) Adams, Jack - T (1951, 54, 55) Adams, Willie - DB (2000, 01) Agu, K.J. - S (1997, 98) Aimonetti, John - OT (1982, 83, 84, 86) Ainuu, Tuli - LB (1982, 83) Al-Uqdah, Esston - S (2013) Alaimo, Dave - L (1966) Alario, Ed - H, F (1955) Albright, Dave - LB (1982, 83) Alcantara, Bill - LB (1987, 88) Alexakos, Steve - OG (1967, 68) Alexander, Chris - LB (1986, 87) Alexander, Chuck - E (1955, 56) Alexander, Larry - DL (1980, 81) Alexander, Leroy - RB (1978) Allen, Art - (1947, 48, 49) Allen, Brian - TE (1977) Allen, Dee - (1941) Allen, Doug - QB (1984, 85) Allen, Ethan - TE/LB (2001) Allen, Johnny - B (1939, 40) Allen, Marvin - DL (1987) Alley, Tim - TE (1970, 71) Alpers, Rick - C (1969, 70, 71) Alvernik, Jens - PK (2011) Amaral, Bob - E, F (1950, 51, 52) Amiwero, Ben - S (1999) Amori, Joe - (1928) Anastasia, John - H, G (1951, 52) Anderson, Courtney - TE (2002, 03) Anderson, Danny - CB (1966, 67, 68) Anderson, Don - T, G (1962, 63) Anderson, Lawrence - (1929) Andrews, Jerell - F (1967) Andrews, Ted - (1940) Angelidakis, Pete - OG (1977, 78) Anooshian, Barney - (1946) Apisaloma, Hans - G (1960) Aplanalp, Lynn - QB (1951, 52) Appledoorn, Clarion - E (1958, 59, 60) Archer, Dave - OT (1967) Arends, Bob - E (1953, 54) Argilla, Luke - (1935, 36) Arjo, Raymond - (1932, 33, 34) Armstrong, Emanual - LB (1972, 73, 74)Arnold, C.J. - DB (2001, 02) Arnold, Steve - G (1964, 65) Arrington, Justin - G (2002, 03) Arroyo, Marcus - QB (1998, 2000, 01, 02) Atkins, Bill - T, G (1957, 58) Atteberry, Les - C (1958, 59,60) Avery, Marquis - WR (2009) Avila, Michael - WR (2008, 09, 11) Avres, Stan - (1927) Azevedo, Alfred - (1933, 34, 35)

Baccaglio, Martin - T (1965, 66) Bacci, Art - OG (1980) Bach, Bob - H (1959) Bacon, Sean - DE (2011, 12, 13) Badgley, Gene - E (1960) Bailey, Kenneth - (1940, 41) Bailey, Stacey - WR (1978, 79, 80, 81) Bailey, Waking - WR (1997, 98, 99, 2000) Baird, Bill - G (1963) Baker, Jeff - (1966) Baker, Mark - OG (1983, 84) Baldwin, Don - (1934, 35) Ball, Andrew - G, C (2000) Ball, Darwin - F (1965) Bandov, Boris - PK (1972) Banks, Rodney - TE (1987) Baracchi, Charles - (1932, 33, 34) Barbosa, Maceo - TB (1990, 91) Barnard, Brian - LB (1967, 69) Barnard, Mike - OT (1984, 85, 86, 87) Barnes, Dominic - CB (2013) Barnes, Larry - TE (1969, 70, 71) Barr, Dave - (1933, 34) Barrass, Lloyd - (1927) Barrera, George - G (1956) Barrett, Willard - CB (1981) Barrington, Joe - F, H (1955, 56) Bass, Bob - T, G (1960, 61, 62) Bass, Tom - G (1955) Bates, Doug - T (1960) Batinich, Bruce - CB (1973, 74) Battle, Patrick - LB, TB (1999, 2000, 01) Baughman, Bob - H (1962) Bayati, Ahmad - PK (1968) Beadell, George - C (1976, 77) Beams, Mike - DT (2001, 02) Bearden, Jerome - CB (1979, 80) Beasley, Bill - H (1954, 55) Beasley, Stan - H (1954, 55) Beatty, Jim - (1926) Beauchman, Jalal - WR (2006, 07, 09.10) Beazell, Dick - C (1961) Beck, Harry - F (1949, 50) Becker, Henry - (1933, 34) Beecroft, Al - (1926) Begnal, Ken - OG (1989) Belikoff, George - C (1970, 71) Belnap, Ray - (1940) Beloud, Paul - H (1956) Belz, Joe - G (1898, 99, 1900) Bender, Mike - C (1989, 90) Bendixen, Keith - OL (2011, 13) Benjamin, Bill - LB (1977, 78, 79, 80) Benner, George - (1923) Bennett, Fred - (1932, 33, 34) Benton, Webster - (1926) Benwikere, Bene - S, CB (2010, 11, 12, 13) Berault, Jim - E (1951) Berg, Mike - PK (1979, 80, 81, 82) Bergen, John - T (1951, 57) Berglund, Randy - OG (1974, 75) Berry, Brent - T (1963, 65)

- BBB -

Berry, Ken - QB (1963, 64, 65) Berry, Robert - (1937, 38) Berry, Robley - (1926) Biddle, David - (1933) Bienick, John - RB (1984) Biglen, Jack - T (1952, 53) Bill, Ed - T (1953) Bilotti, Richard - T (1968) Bird, Ed - DT (1984, 86) Birlem, Keith - QB (1936, 37, 38) Bishop, Gilbert - (1934, 35) Bitner, Bob - C (1978, 79, 80) Black, Bobby - H,F (1966, 68) Blackburn, Pat - LB (1976) Blackledge, Walt - OE (1966, 67) Blackmon, Bobby - WR (1990, 91) Blackshear, Ed - CB (1987) Blackwell, Charles - (1942, 46, 47) Blain, John - OT (1973, 74, 75, 76) Blake, Adrian - DL (2013) Blake, John - OT (1974, 75, 76, 77) Blakes, David - WR (1990, 91) Blanco, Fred - F. H (1957, 58) Bleisch, Bob - NG (1989, 90) Blount, Marshall - DE (1999, 2000) Blue, Ken - (1946, 47) Blumenfeld, Jeff - G (1964, 65) Bockus, Doug - QB (1963, 64) Bodkin, Steve - C (1981, 82) Bohan, George - OG (1981, 82) Bokamper, Kim - LB (1974, 75) Bondelie, Dick - G (1949, 50, 51) Bondietti, Vico - (1947, 48, 49) Bonds, Bob - H, F, E (1961, 63, 64) Bonds. Mike - LB (1976) Bonnett, Wally - C (1993) Bonetto, Jerry - F (1963, 64, 65) Bonillas, Dave - QB (1960, 61, 62) Bonner, R.B. - CB (1994, 96) Booker, John - OL (2004, 05, 06, 07) Booth, Rick - LB (1974, 75) Boschetti, Hugo - (1935) Boucke, Robert - (1937) Boutte, Hal - E (1956) Bowen, David - PK (1990) Bowen, David - DB (2004, 05, 06) Bowers, Damon - WR (1996) Bowers, Ennis - NG (1977) Bowles, Raymond - OLB (1991, 92) Bowles, Trevor - OT (1980, 82, 83) Bowman, Bill - (1959) Bowman, Kevin - WR (1983, 84) Boyd, John - C, L (1965, 66) Boyer, Herb - G (1956, 57) Boyer, Kevin - CB (1999, 2000) Bradarich, Bob - OG (1971, 72) Bradbury, Daniel - WR (2012, 13) Bradford, Charley - H (1958) Bradford, Steve - RB (1979, 80) Brandi, Ed - S (1967, 68) Braziel, Ben - LB (1978) Brennan, Steve - OE (1967) Brewer, Sean - TE (1998, 99, 2000) Brice, Lawrence - RB (1970, 71) Bronzan, Bob - T (1937, 38, 39) Brooks, Walter Jr. - WR (1990, 91) Broussard, Jamall - WR (2002, 03)

Broussard, John - WR (2003, 04, 05, 06) Brown, Alvin - H (1953, 54) Brown, Bill - LB (1970, 71, 72) Brown, David - TE (1976) Brown, Joe - (1925, 27) Brown, Eddie - DT (2003, 04) Brown, John - (1941) Brown, Keenan - TE (2010, 11, 12) Brown, LaVerne - (1927) Brown, LaVerne - LB (1977, 78) Brown, Norman - LB (1987, 88) Brown, Tony - PK (1984, 85) Browne, Tom - DB (1967) Brubaker, Jack - F, DE (1966, 67) Bruce, Steve - RB (1974, 75, 76) Bruggeman, Greg - DT (1990, 91) Bruning, Leo - (1935) Bicholz, Eric - LB (2008, 09) Buck, John - G (1965) Buck, Wayne - H (1950) Buckingham, Don - E (1964) Buckingham, Morris - (1938, 39, 40) Buehler, Merle - (1932) Buffa, Hal - (1937, 38, 39) Buford, Sam - WR (1966) Buhagiar, Vince - LB (2010, 11, 12) Bullian, Clive - H (1955) Bullock, James - F (1965) Burchfield, Beryl - (1922) Burk, Kenneth - F (1965) Burke, Ken - LB (1977) Burke, Osirius - RB (2013) Burnett, Bryce - TE (1990) Burnham, Charles - LB (1989, 90) Burns, Dexter - CB (1993) Burns, Everett - S (1986, 87) Burns, Tanner - S (2008, 09) Burnside, James - DL (1987) Burrough, Marcel - OG (2005, 06) Burton, Mack - H (1959, 60, 61) Bush, Pat - S (1994, 95) Busick, Bob - LB (1972) Buss, Paul - (1929, 30, 31) Butler, Dewayne - CB (1980) Butler, Howard - DT (1992, 93, 94, 95) Butler, Merle - E (1958) Byrd, Gill - CB (1979, 80, 81, 82) - CCC -Cadena, Al - G (1951) Cadile, Jim - E, T (1959, 60, 61) Cadile, Jim - E, G (1962, 63, 64) Cadreau, Shawn - S (1985, 86) Cage, Todd - WR (1985, 86) Cain, Jason - TE (2005, 06) Calcagno, Doug - S, LB (1990, 91) Callier, James T. - FB (2004, 05, 06, 07) Callier, James, Jr. - RB (2006) Calloway, Curt - (1973) Camilleri, Russ - E, G (1955, 57) Campbell, Robert - (1946) Campos, George - C, TE (2000, 01) Cancimilla, Kyle - TE (2004) Candler, Reggie - OL, TE (2002) Canley, Sheldon - TB (1989, 90) Cannell, George - (1934, 35) Canon, Rommel - WR (1996) Cantu, Matt - C, T (2003, 04, 05, 06)



Danny Clark was "Nitro" on the TV show, "American Gladiators."

Cardin, Randy - DE, K (1967) Cardinalli, Sal - T (1951, 52, 53) Carlhart, Jack - C (1951, 52) Carlson, Clint - QB (2000, 01) Carlson, Jon - QB (1983, 85) Carlton, R. - (1925, 26) Carmen, Ken - T (1966) Carmichael, A. - (1925, 26) Carmichael, Jake - (1922, 23) Carmichael, Keith - (1930, 31) Carmichael, Pierce - (1922, 23) Carmody, Doan - G (1938, 39) Carpenter, Arthur - (1937, 38) Carpenter, Chad - DT (1991, 92) Carpenter, Keith - C (1949, 50, 51) Carpenter, Lester - (1934, 35, 36) Carr, Frank - (1898, 99, 1900) Carr, Jabari - WR (2011, 12, 13) Carr, Jeff - PK (2003, 04) Carr, Michael - P (2000, 01, 02) Carsten, Chester - (1941) Carter, Albert - (1898, 99, 1900) Carter, Andre - RB (1982) Carter, Austin - CB (2007, 08, 09) Carter, Bill - G (1964) Carter, Jim - OG (1985, 86, 87) Carter, Rand - QB (1962, 63) Carter, Stuart - (1941, 42) Cartwright, Vern - (1942) Casaborne, Rich - F (1964) Case, Bob - (1942) Casey, Bill - QB (1966) Cash, Bill - G (1953) Catalano, David - DT (2012) Castellano, Ishmel - T (1955) Castelo, Matt - LB (2004, 05, 06, 07) Castillo, Ronnie - OG, C (2006, 07, 08, 09) Castro, Richie - OG (1997, 98) Catanese, Paul - OB (1978) Cavaretta, Robert - NG (1984, 85) Cementina, Al - H (1948, 49, 50) Centilli, Greg - QB (1988, 90) Chagonjian, Archie - H (1949, 50, 51) Chaid, Dave - E (1960, 61) Chamness, Hank - C (1959, 60, 61) Chaney, Dave - LB (1969, 70, 71) Chapman, Al - H, F (1956, 57) Chapman, Mark - RB (1977, 78) Chapple, Jason - P (1996, 1997) Charles, Mike - RB (1979)

Charlton, Gary - WR (1990, 91) Chasuk, Al - (1946) Chattleton, Desmond - WR (1983, 84) Chattman, Dimitrous - S (2006, 07, 08) Cheadle, Dan - LB (1985) Cheim, Robert - (1946, 47, 49) Childs, Derrick - OLB (1992) Christensen, Kevin - RB (1987, 88) Christensen, Michael - G (1965) Christensen, Ron - DL (1971) Cimoli, Mike - (1984) Claiborne, Robert - WR (1974, 75, 76, 77) Clanton Dick - G (1961) Clark, Danny - DL (1984, 85) Clark, Jeff - TE (2006, 08) Clark, K.C. - CB (1983, 84, 85, 86) Clarke, Bruce - (1947) Clarke, Chris - LB (1990, 91) Clarkson, Steve - QB (1979, 80, 81, 82) Claxton, Steven - CB (2007) Clay, Richard - (1929. 30, 31) Clement, Buell - (1939) Clement, Darrel - F (1954, 55) Clifton, Phil - G (1959, 61) Climons, Edwin - CB (1985, 86) Clinton, Charles - CB (1982, 83, 84) Coan, Andy - WR (1989) Coats, David - OLB, DE (1997, 98, 2000, 01) Cobarruvias, Bobby - FB (1984, 85) Cobbs, George - F (1956) Cobey, Tom - OG (1973, 74, 75) Cocroft, Sherman - S (1982, 83) Coffey, John - CB (1987) Colar, Heshimu - S (1988, 89, 90, 91) Colchico, Dan - E (1957, 58, 59) Cole, Justin - DE, LB (2006, 07, 08, 09) Coleman, Chester - WR (2003, 04, 06) Colletto, Jerry - H (1962, 63) Collins, Bart - G (1931, 32, 33) Collins, Dante - RB (2006, 07) Collins, John - OG (1987, 88) Collins, Kelvin - S (1984) Collins, Larry - CB (2004) Collins, Owen - (1937, 38) Collins, Ron - OT (1974, 75) Colombero, John - F (1957, 58) Comesana, Luis - PK (1983, 84) Compton, Maurice - F (1964) Compton, Stu - E (1950) Condos, Connie - C (1955) Conley, Al - E (1957, 58) Conner, Dave - OG (1976, 78, 79) Connette, Simon - S (2012, 13) Contreras, Bruno - C (1998, 99, 2000, 01) Cook, Charles - (1941, 42) Cook, Ken - (1938, 39, 40) Cook, Melvin - DB (2000, 01, 02, 03) Coolidge, Jack - G (1955, 56) Cooper, Henry - LB (1968) Cooper, Jermain - CB (2000, 01) Cooper, Ken - S (1968) Cooper, Otis - RB (1970, 71) Cope, Tyler, PK - (2009)

Corbella, Theodore - (1933, 34)

Letterwinners



Cordero, Phil - H (1958) Cornell, Bruce - T (1960) Coronado, Ken - T (1954, 55) Correa, Sonny - E (1955) Costello, Howard - (1938, 39, 40) Cotti, John - OT (1993) Coughran, Eric - OLB (1996, 97) Courtney, James - WR (1988) Courtright, Neil - G (1958) Covey, Robert - (1949) Covington, Phil - DL (1969, 70, 71) Cox, Greg - S (1986, 87) Cox, Hadley - (1930) Cox, Jamonte - LB (2002, 03, 04) Cox, Lee - (1929, 30) Cox, Noah - NG (1987) Cox, Steve - E (1965, 66) Cox, Will - (1927) Craft, Chris - LB (1997, 98) Craft, Derek - LB (2001) Cragin, Gary - TE (1975, 76) Cragin, Larry - TE (1977, 78) Craig, Jim - C (1955, 56) Crawford, Jack - T (1953, 54) Crawford, Stephen - WR (1984, 85) Crawley, Tim - RB (2013) Creighton, Robert - (1946) Cressel, Kalvin - DT (2006, 07, 08, 09) Crippen, Mark - DT (1967) Crister, Porter - (1927) Cristofani, Dick - G (1957, 58) Criswell, Dave - RB (1982, 83) Crivello, John - WR (1966, 67, 68) Crone, William - T (1965) Crooks, Brennan - QB (1999, 2000) Cross, Chris - DL (1984, 85) Cross, Stan - H, F (1963, 64) Crowder, Khari - LB (1992, 93, 94, 95) Crumley, Bill - RB (1974, 75) Crutchfield, Wardell - CB (1994, 96, 97) Cruz, Dave - DL (1980, 81) Cuffe, Tom - C (1950, 51) Culver, Max - (1946) Cunningham, Clarence - TB, DB (2001, 02, 05) Cunningham, Jeff - P (1973, 74, 75, 76) Cureton, Edward - (1922) Curland, Mike - DL (1980, 81) Cushman, Bob - QB (1967) Cuterry, Oneal - H (1958, 59) Cuthberson, Alex - T (1898, 99, 1900) - DDD -Daehler, Ralph - T, E (1952, 53) Dahl, Eric - WR (1970, 71) Dahl, John - (1942) Daily, Bruce - (1934, 35, 36) Dake, Nelson - H (1959) Dakes, John - T (1958) Dambacher, Don - (1949) Daniel, Ken - CB (1980, 81) Daniels, Harry - C (1995, 96, 97, 98) Daniels, Larry - H (1966, 67) Danser, Chris - OL (2005) Darone, Vince - G (1963) David, James - (1929) Davis, Adonis - DT (2006, 07, 08, 09)

Davis, Bob - E (1963, 64, 65) Davis, Jim - G (1954, 55) Davis, Jimmy - OLB (1991) Davis, Joe - T (1951) Davis, Kelvin - OT (1986) Davis, Les - G (1961, 62) Davis, Rashied - WR, CB (2000, 01) Davis, Ray - CB (1984) Davis, Yonus - TB (2003, 05, 06, 08) Dawson, Larry - DT (2000, 01) Dawson, Sam - F, H (1953, 57, 58) Dean, Alvin - LB (2000, 01) Dean, Carl - QB (1995, 96) Dean, Mark - DL (1985, 86) DeBerg, Steve - OB (1975, 76) De Bisschop, Marshall - (1946) DeFraga, Harold - (1929, 30, 31) Dehoney, Charley - OG (2001, 02) DeJurnett, Charles - DT (1972, 73) De la Flor, Raul - PK (1990) Delano, Cameron - LB (1996, 97, 98) DeLaRue, Ed - S (1971, 72) Del Buono, George - E (1951) Delgadillo, Fred - H (1954) Delgado, Ken - OT (1982, 83) Delgado, Mike - RB (1981, 83) Dellinger, Dave - F (1952) DeLong, Nick - NG (1975, 78) DeMarcus, Andy - OT (1984) DeMonner, Ron - E (1962, 63) Demos, Pete - H (1963) Denevi, Pete - (1946, 47, 48) Dennis, Jim - OG (1981, 82, 83) Derderian, Ara - OL (1988, 89) DeSalvo, Carl - G (1949, 50) DeSelle, Melvin - (1934) Devlin, Tod - (1983, 84) Diaz-Infante, David - OG (1983, 85, 86) DiCiccio, Orland - H (1950, 51) Diehl, Tom - P (1984, 85, 86, 87) DiSalvo, Ryan - LS (2012, 13) Ditch, James - LB (1996, 97, 98, 99) Dieu, Joe - (1929, 30) Dixon, Dick - G, LB (1965, 66, 67) Doherty, Dan - PK (1986, 87) Dole, Dave - NG (1980, 81) Dominguez, Jeremy - OG (1999, 2000) Donahue, Oscar - E (1959, 60, 61) Donaldson, Jack - (1947, 48, 49) Donis, Randy - OT (1967) Donnelly, Bill - (1940, 41) Donohue, Leon - E, T (1958, 61) Doslak, Tom - (1961, 62) Doss, Larry - H (1960, 62) Dougherty, David - TE (1991) Dow, Harley - T (1947, 48, 49) Doyle, David - WR (1994, 96) Dozier, Ricky - OT (1978, 79) Drexel, Robert - (1937) Driver, Brandon - CB (2010, 11) Dubose, Glenn - (1935, 36, 37) Dudley, Gary - WR (1975, 76) DuFour, Steve - E (1951, 52) Dunasky, Al - E (1953) Dunbar, Frank - G (1964) Duncan, Phil - S (1971, 72) Dunivant, Bob - E (1955, 56, 57)



DuPree, Nathan - TB (1992, 93)

Letterwinners

Duran, Jerry - LB (1976, 77) Durbin, Dan - NG (1975, 76) - EEE -Earl, Ron - C (1957, 58) Earnshaw, Matt - OT (1993) Ebey, George - (1926) Eden, Hugh - LB (1979) Eden, Myles - OB (2007, 08) Edmonson, Boots - G (1951) Edwards, Jerry - CB (1977, 78) Edwards, K. - (1925) Edwards, Shonte - LB (1998) Edwards, Tom - F (1955) Edwards, Walt - DL (1970, 71, 72) Ekern, Carl - LB (1972, 73, 74, 75) Elam, William - (1947) Elder, Charles - E (1961, 62) Elia. Joe - (1931) Eliapo, Ailao - OG (2007, 08, 09, 10) Elias, Manuel - T (1957, 58) Elledge, Brian - LB, TE (2005, 07, 08) Ellerbe, Shon - TB (1991, 94) Elliot, Bill - C (1959) Ellis, Butch - WR (1969, 70, 71) Ellis, Dave - QB (1971) Ellis, George - OT (1974) Ellis, Jim - E (1963) Elston, George - H (1951) Elzey, David - LB (1994, 95) Embury, George - (1932) Emerson, Herbert - (1929, 30) Engel, Fred - G (1963) Engel, Herb - F (1962, 63, 64) Engle, Paul - DL (1968, 69) Ennis, Chuck - T (1957, 58, 59) Erdelatz, Eddie - F (1960) Erickson, Darin - QB (1980) Erler, Richard - G (1958, 59, 60) Ervin, Tyler - RB (2011, 12) Eskridge, De'Leon - RB (2012) Escobar, Anthony - (1926, 27, 29) Estes, Fred - (1898) Evans, Brent - QB (1992, 94) Evans, Bruce - C (1977, 78) Evans, David - T (1965) Evans, Jason - DL (1996) Evans, Jason - S (2006) Evans, Kent - H (1962) Evans, Kevin - WR (1988, 89) Evans, Lee - OG (1967) Evans, Oliver - (1929) Evans, Robert - RB (1971, 72, 73) - FFF -Faamausili, Al - DL (1998) Fagundes, Frank - OT (1967, 68, 69) Fales, David - QB (2012, 13) Faletoi, Alten - OG (1991) Falo, Nate - DT (2013) Fanner, Dave - H, F (1953, 54) Farrier, Dempsey - C (1951) Farwell, Heath - LB (2000) Fasavalu, Josh - LB (2012) Fasciano, Chris - (1949) Faulconer, Garrett - OG (2009) Faulk, Jack - T (1946, 47, 48, 49) Faulkner, Matt - QB (2010, 11)

Faumuina, Wilson - DL (1973, 74, 75, 76) Faust, Scott - OG (1977, 78) Fe'esago, Chris - OL (1998, 99, 2000, 01) Ferguson, James - CB (1973, 74, 75) Ferguson, Lamar - TB (2001, 02, 04, 05) Fernandez, Mervyn - WR (1981) Ferreira, Joe - (1937) Ferryman, Jim - LB (1967, 68, 69) Ferryman, Pat - DT (1968) Festejo, Pompey - S, LB (2007, 08, 09, 11) Fields, Arby - RB (1979) Ficklin, Tony - LB, DE (2002, 03, 04) Filice, Sam - (1931, 32) Fink, Ed - OG (1973, 74, 75) Fiorentino, Joe - F (1957) Firstbrook, Walt - T (1961, 62, 63) Fiscalini, Rob, III - S (2012) Fischer, Jay - OG, C (1968, 69) Fisher, Craig - NG (1973, 74) Fitzgerald, Charles - E (1950, 51) Fitzpatrick, Rodney - LB (1987, 88) Fitzsimmons, Mike - DL (1983, 84) Flattley, Merle - E (1953, 54) Fleeger, Dick - C (1953) Flemons, Mike - LB (1968, 69) Flores, Anthony - DT (2004, 05) Flowers, Wesley - LB (1990) Floyd, Michael - RB (1981, 82) Flynn, Kyle - WR (2007, 08) Flynn, Sean - QB (2008) Foote, George - (1942) Ford, Fred - NG (1975, 76) Ford, Kerry - LB (1981, 82) Foreman, Brent - G (1966) Foreman, Brian - OLB (1999, 2000, 01, 02) Forrest, Adonis - DT (2002) Forrest, Lloyd - LB (1986, 88) Forrest, Mark - LB (1989, 90) Forster, Dick - E (1954) Fortino, Mike - OG (1991, 92) Foster, Cargill - (1930) Fowler, Don - (1928, 29) Fox, Bob - T (1951) Fracisco, Pat - F (1955) Francies, Coye - CB (2008) Francis, Dick - G (1952) Francis, Jim - (1932, 33) Franklin, Elliot - CB (1990, 91, 92, 93) Franklin, Paul - CB (1989, 90) Franz, Tracy - TE (1978, 79, 80, 81) Frasch, Phil - CB (1986, 87) Frasco, Bob - QB (1983, 84) Frazer, Hugh - (1898) Frederiksen, Dick - F (1955) Fredrick, Mark - OG (1987, 88) Freeman, Billy - TE (2013) Freeman, David - RB (2010) French, Chris - OG (1996) French, Jacob - RB (2006, 07) Frierson, Dasheon - CB (2013) Fuimaono, Mulu - DL (1988, 89) Furlow, Joe - PK (1995, 96)

- GGG -Gable, John - S (1980) Gaines, Randy - CB (1970, 71) Gaines, Travelle - TB (2001) Galas, Stan - G (1953, 54) Galbreath, Marcus - S (1994) Gallagher, Bill - T (1950) Gallegos, Anthony - OG (1987, 88, 89, 90) Gallegos, Chon - QB (1960, 61) Galloni, Peter - E (1955, 56) Galvin, Jack - (1941) Garbisch, Rich - QB (1961) Garcia, Jeff - QB (1991, 92, 93) Garcia, Pablo - DT (2008, 09, 10, 11) Garcia, Rudy - G (1956) Gardiner, Eli - T, G (1954, 55) Gardner, Charles - OG (1971, 72) Gardner, Mike - OG (1992, 93) Garza, Oscar - OG (1996, 97) Gaul, Rick - H (1964, 65, 66) Gayden, Rashad - LB (2010) George, Trestin - CB, TB (2002, 03, 04, 05) Gerakos, Dick - H (1954) Gereb, Fred - C (1966) Germany, Alex - DB (2008, 09, 10, 11) Gerrans, Art - OT (1986, 87) Ghysels, Al - WR (1970) Gibbons, Joe - T (1961, 62) Gibson, Woodrow - (1942) Gieck, Bill - LB (1970, 71) Giesen, David - OG (2005, 06, 07) Gilbert, Aaron - DT (2006, 07, 08) Gilbert, Claude - F (1957, 58) Gilbert, Jarron - DL (2005, 06, 07, 08) Gilbreath, Arthur - S (2013) Gilcrest, Stacey - CB (1984, 85) Giles, Mike - DL (1971, 72) Gill, Mike - RB (1973) Gill, Randy - LB (1976, 77) Gillan, Monte - TE (1981) Gilliam, Nick - PK (2000, 01, 02) Gillespie, Jim - H (1950) Gilliam, Rollie - QB (1957) Gillingham, Chuck - T (1964) Glaspie, Joe - S (1975, 76) Glass, George - S (1979) Glatzhofer, Craig - S (1989, 90) Glover, Earl - (1930, 31) Godfrey, Dan - LB (1993, 94) Godinez, Bobby - S (2004, 05) Goforth, Ryan - LB (2013) Goldberg, Adam - WR (1983) Goldberg, Gene - (1951) Goldsborough, Bill - H (1962) Gomez, José - OG (1998, 99) Gonzalez, Ryno - LB (2006, 07, 09) Goodell, Earl - (1930, 31) Goodmon, Vyn - LB (1983, 84) Goodrich, Joe - G (1960) Gordon, Jeff - OT (2002, 03) Goss, Bob - C (1963, 64) Gouldsby, Mace - NG (1985, 86) Graham, Frank - (1923) Granger, Todd - CB (1988) Grant, Bobby - LB (1981, 82)

Grattan, Jeff - OG (2012) Gratton, Tony - DT (1993) Grauss, Brett - LB (1981, 83, 84, 85) Grauss, Bryan - LB (1981, 83, 84, 85) Gray, Don - LB (1972, 73) Grayer, Dee - CB (1991, 92, 93, 94) Grayson, Ronald - G (1965) Greco, Don - H (1955, 56) Green, Anthony - LB (1978) Green, Jessie - NG (1981, 82) Green, Kinji - DT (2002, 03, 04, 05) Green, Ron - G (1953) Green, Shawn - WR (1997, 98, 99) Greeney, Jeff - LB (1990, 91) Greer, Brodie - S (1969, 70, 71) Greer, Marguis - OL (1991) Gregory, Robert - DT (1993) Grice, Lester - CB (1991, 92) Griffin, Anthony - TE (1994) Griffith, James - (1930) Grigsby, Noel - WR (2010, 11, 12) Grodotzke, Nick - LB (2010) Grosso, Jim - DL (1969, 70) Grootegoed, John - OG (1994, 95) Grutman, Mike - OT (1967) Guidry, Al - RB (2005, 06) Gulliford, Casey - NG (1979, 80) Gustus, Jason - DT (2003) Guthrie, Stefen - NG (1987, 88) Guzman, Ben - H (1956)



Willie Heston is a member of the College Football Hall of Fame.

- HHH -

Hadley, Harold - OG (1983, 84) Hague, Jim - C (1952, 53, 54, 55) Hall, Amil - WR (1985) Hall, Roy - T (1964, 65, 66, 67) Hall, Tom - C (1952) Halladay, Bruce - G (1949, 50, 51, 52) Halsey, Tuck - H, QB (1955, 56) Hamber, John - T (1952, 53) Hamilton, Jerrayl - CB (2007) Hamilton, Jerry - QB (1951, 52) Hamilton, Paul - S (1990, 91, 93) Hamilton, Robert - F (1952) Hamilton, Bob - H, F (1965, 66, 67) Hamlow, Fred - (1937) Hammer, John - DL, OL (1998, 99, 2000) Hammill, Bob - (1939, 40, 41) Haniger, Dan - LB (1978) Hansen, Larry - T (1962, 63)

Hansen, Svend - (1939, 40) Harbison, Rich - TE (1984, 85, 86, 87) Harbin, Kareeb - OLB (1992, 93) Harder, Donald - (1930) Hardiman, Harry - (1932, 33, 34) Harding, Dick - G (1948, 49, 50) Hardisty, Allen - (1941, 46) Hardy, Charles - E (1953, 54) Hardy, Jerrell - CB (2003, 04) Harkins, Bob - H (1963) Harp, George - QB (1998) Harper, Johnny - CB (1994, 95) Harper, Ryan - S (2012) Harper, Steve - E (1950) Harrah, Roy - G (1957, 58, 59) Harraway, Charley - F (1963, 64, 65) Harris, Al - CB (1970, 72) Harris, Jonathan - S (2007) Harrison, Bill - T (1963, 64) Harrison, Josh - WR (2008, 09, 10, 11) Hart, Steve - OG (1978, 79) Harvey, Sean - WR (1984, 85) Hasani, Reuben - C (2010, 12, 13) Hatling, Paul - E (1965) Hatzenpiller, Phil - H (1951) Hawkins, Brian -S (1979, 81, 82) Hawkins, Eric - RB (1985, 87, 88) Hawkins, James - LB (1974, 75, 76) Hawkins, Jelani - OT (2000, 01) Hawley, Hal - (1925, 26, 27, 28) Hawley, Verde - (1926, 27, 29) Hawthorne, Donnell - RB (1983, 84) Hayes, Ashanti - DB (1996) Hayes, Ed - G (1951) Hayes, Joséph - OG (2000, 01, 02, 03) Hayes, Windrell - WR (1995, 96) Haygood, Edward - E (1958) Haynes, Hank - S (1978) Hearn, George - (1940, 42) Hebert, Tom - OG (1972) Helm, Doug - (1922, 23) Heilmann, John - OT (1988, 89) Helfman, Marcus - TE (2002) Hemby, Carl - LB (1979) Henderson, Ted - (1930, 31) Hendricks, Marshall - CB (2003) Henning, Richard - (1935) Henry, Al - (1925) Henry, Pierre - DL (1977) Hensill, Jack - (1928) Herdman, Ralph - (1923) Heron, Fred - T (1963, 64, 65) Herzing, Scott - OT (1995, 96) Heston, Willie - FB (1898, 99, 1900) Heydeman, John - OT (1967, 68) Heydeman, Mike - OT (1975) Hibbard, Orv - G (1965) Hicke, Bruce - G (1965, 66, 67) Hickethier, Bob - T (1954, 55) Hicks, Joe - P (1970, 71, 72) Hieber, Steve - LB (1989, 90) Hifner, Jerry - C (1957) Hightower, Forrest - CB (2011, 12, 13) Hill, Chris - OL (1992, 93, 94, 95) Hill, Chris - CB (2010, 12) Hill, Maurice - WR (1973, 74, 75) Hill, Myron - LB (1967)

Hill, Robert - WR (1973, 74, 75) Hilton, Jack - (1936, 37, 38) Hinds, Pat - OT (1989, 90) Hines, Dave - (1942) Hines, John - (1933) Hines, Steve - CB (1976, 77, 78, 79) Hiram, Pat - H (1953, 54) Hiram, Roy - H (1952, 54) Hitchcock, Bob - C (1949, 50) Hixon, Norman - C (1963) Hobbs, Danny - S (1976, 77) Hodges, Shawn - WR (1987, 88) Hodgins, James - FB (1995, 96, 98) Holland, Bill - E, T (1962, 63, 64) Holliday, Tim - FB (1994) Hollinger, Jim - LB (1984, 85) Holman, Danny - QB (1966, 67) Holman, Wayne - E (1961) Holmes, Danny - RB (1988, 89) Holmes, Domingo - CB (2006) Hooker, Doug - WR (1988, 89) Hooper, Max - OT (1978, 79, 80, 81) Hooper, Michael - WR (2007) Hopkins, Mike - WR (1972, 73, 74) Horn, Ralf - OT (1976, 77) Hornbeck, Melvin - (1933) Hornbuckle, Howard -(1927, 28, 29, 30) Hostek, Terry - DB (1967, 68) Houlihan, Max - QB (1949, 50) Houston, Larry - DL (1973, 74) Howard, Ryan - DT (2012) Howell, Steve - H (1962) Hubbard, Wesley "Bud" -(1930, 31, 32, 33) Hubbard, Wilbur "Bill" -(1925, 26, 27, 28) Hubbell, Dick - (1939, 40)

Huck, Rick - DL (1988, 89) Hudson, Herb - (1935, 36, 38) Hughes, Bob - E (1951) Hughes, Bob - OT (1969, 70) Hughes, Chuck - (1947, 48) Hughes, Jim - P (1988, 89) Hughes, Lindsay - C (1965, 66) Hughes, Ted - DL (1983) Humphrey, Eric - RB (1978, 79) Hunsaker, Larry - E (1964) Hunsucker, Dominique - S, RB (2006, 07, 09, 10) Hunt, Larey - T (1959, 60) Hunter, Eb - E, T (1965, 66) Hunter-Ellis, Dirk - S (1982) Hurbert, Elgin - (1925) Hurlburt, Dave - H (1958, 59) Hurt, Eric - CB (1978, 79) Huse, Ed - TE (1983, 84, 85) Hutcherson, Mike - DL (1986, 87) Hymel, Chad - OG (1989, 90) - III -Ibarra, Ernest - T (1958) Iglesias, Chris - WR (1983, 84)

Thenacho, Carl - DE (2006, 07, 08, 09) Ihenacho, Duke - S (2007, 08, 09, 11) Ingram, Damarcus - TB (2002, 03) Iosefa, Peni - OT (1990, 91) Irving, Isaiah - OLB (2013)

Letterwinners

Israel, Kevin - OG (2002, 03) Island, Cameron - RB (2006, 07) Izokovic, Grant - LS (2005, 06, 07) - III -Jablonski, Scott - LB (1991) Jackson, Byron - WR (1990, 91) Jackson, Cass - H (1963) Jackson, Clay - S (1972, 73, 74) Jackson, Donnell - OT (1972, 73) Jackson, Jim - (1946, 47) Jackson, Kenny - RB (1986, 87) Jackson, Lloyd - (1934, 35) Jackson, L.T. - OT (1977, 78) Jackson, Tim - S (1987, 88) Jackson, Tony - DE (1968, 69, 70) Jackson, Tony - LB (1989) Jackson, Trae - S, LB (2004, 05, 06) Jae, Norman - (1946, 47) James, Bill - OT (1978, 79, 81) James, Justin - DE (2002, 03, 04, 05) James, Tom - OT (1997, 98) James, Mike - LB (1983)



Darrell Jenkins works as a NFL official. He is an umpire who wears #76.

James, Rick - S (1973, 74, 75) Jameson, Don - T (1957) Jeffery, Tony - WR (1988, 89) Jenkins, Darrell - RB (1973, 74, 75) Jenkins, Wayne - C (1971, 72, 73) Jennings, Will - (1933) Jensen, Don - G (1961) Jensen, Jeff - LB (1978) Jensen, Troy - S (1990, 91, 92, 93) Johnson, Anwar - CB (1998, 99) Johnson, Bobby - RB (1982, 83) Johnson, Charles - (1938, 39) Johnson, Clarence - TE (1986) Johnson, Cleve - WR (2004) Johnson, Dan - TE (1970, 71) Johnson, Dave - E, H (1962, 63, 64) Johnson, Doug - NG (1973, 74) Johnson, E. - (1924, 25, 26, 27) Johnson, Erle - (1946) Johnson, Floyd - S, LB (1995, 97, 98, 99) Johnson, James - RB (1977) Johnson, Jim - QB (1954, 55) Johnson, Johnny, Sr. - FB (1961, 62) Johnson, Johnny, Jr. - WR, RB (1987, 88) Johnson, Kim - S (1984, 85)

Johnson, Larry - WR (1976, 77) Johnson, Marvin - (1948, 49) Johnson, Melvin - DT (2004) Johnson, Ralph - (1935) Johnson, Ralph - CB (2008, 11) Johnson, Randy - PK (1977, 78) Johnson, Reuben - OT (1993) Johnson, Richard - DL (1987, 88) Johnson, Russell - S (1987) Johnson, Steve - RB (1985) Johnson, Travis - DE (2009, 10, 11, 12) Johnston, Anton - DL (1980) Jones, Aaron - TE (1992, 93, 94) Jones, Chandler - WR (2010, 11, 12, 13) Jones, Cody - DL (1987, 88) Jones, Cory - OL, DL (1994, 96) Jones, Damaja - S, LB (2004, 05, 06) Jones, Darren - S (1994) Jones, Demetrius - LB (2003, 04, 06, 07) Jones, Gerald - S (2002, 03) Jones, James - WR (2003, 04, 05, 06) Jones, Mike - QB (1957, 58, 59) Jones, Robert - S (1994) Jones, Ron - G (1959) Jones, Ryan - OG (2012, 13) Jones, Seymour - DL (1970, 71, 72) Jones, Travis - LB (2006, 07, 08, 09) Jordan, Mike - QB (1988, 89) Jordan, Ricky - WR (1991, 92) Joyce, Steve - WR (1976, 77) Julien, Jarmar - DB, TB (1999, 2000, 01) Juliano, Joe - (1946, 47, 48) Jung, Eugene - (1929, 1930) Jurich, Blake - QB (2012) Jurovich, Kevin - S, WR (2005, 07, 09) Justiniani, Bernard - DL

(1976, 77, 78, 79) - KKK -

Kaaihue, Charley - C, G (1953, 56) Kahahawai, Joe - T (1953) Kahn, Carl - E (1963) Kajioka, Jim - T (1951, 54) Kakuuchi, Jack - (1946, 47) Kalas, C. - (1927, 28, 29, 30) Kane, Bob - QB (1961, 62) Kane, Rick - RB (1975, 76) Kaplan, Rudy - E (1953) Kapphahn, Steve - DL (1998, 99) Karp, Jeff - DE (1993, 94) Kasparovitch, Gene - (1941) Kaspar, Nicholas - OG (2010, 11, 12, 13) Kasteler, Chris - QB (1997, 98, 99) Katolin, Mike - OG (1977, 78, 79, 80) Kaumeheiwa, Al - H (1962) Kazarian, William - (1931, 32) Keanaaina, Keala - LB (1993) Kearns, Lloyd - H (1965) Kearse, Tim - WR (1980, 81, 82) Keeley, Warner - (1929, 30, 31) Keene, George - (1947, 48, 49) Keeve, Damon - LB (1980, 81) Keith, Stan - G (1956, 57) Keli, Marcus - DT (2008) Keller, Bob - F (1955, 56, 57) Kelley, Clarence - S (1967, 68) Kelley, George - (1935)



Letterwinners

Kellogg, Harry - E (1963, 64, 65) Kells, Coleman - OT (1976, 77) Kelly, Art - (1971, 72, 73) Kemp, Rod - WR (1977) Kendall, Shon - DL (1996, 97) Kendrick, Kenneth - (1925) Kennedy, Sam - LB (1984, 86) Kerr, Larry - LB (1972, 73, 74) Kessler, Paul - C (1975, 76) Kidd, Lewis - S (1968) Kidney, Barry - LB (1986, 87) Kilbourne, Dave - H (1959) Kimball, Craig - QB (1972, 73, 74) Kimmich, Chip - DE (2001, 02) King, Akeem - S (2012, 13) King, Art - RB (1980, 81, 82, 83) King, John - CB (1985, 86) Kirk, Jim - PK (1988, 89) Kirtman, Michael - WR (1978, 79) Kline, Terry - FL (1968) Kluewer, Francis - C (1950) Klump, Bill - TE (1986, 87) Knapp, Brandon - TE (1996, 97, 98) Knoop, Keith - DL (1984) Knott, Dale - RB (1971, 72, 73) Knox, David - LB (1986, 87, 88) Knupper, Herman - (1942) Kohlman, Pat - RB (1976) Kolesnikow, Paul - S (1976) Koloto, Fred - OT (2007, 09, 10, 11) Konye, John - TE, OT (2007, 08, 09, 10) Koustas, Carlos - CB (1999, 2000, 02) Krebs, Bill - G (1961) Kretschmar, Tom - CB (1975, 76) Kroll, Bob - C (1964) Kroplin, Mike - H (1962) Krumm, Gene - G (1955) Kuester, Loren - E (1955) Kuh, Brad - LB (2013) Kulusich, John - LB (1978, 79, 80) Kupau, Sam - LB (1994, 95, 96, 97) - LLL -La Herran, Luke - LB (1998, 99, 2000, 01) La Secla, Jordan - QB (2009, 10) Lachapelle, Rich - QB (1964, 65) Ladouceur, Bob - CB (1975, 76) Lambert, Brandon - LB (2000, 01) Lampkins, Everett - LB (1989, 90) Lance, Jason - TE (2005) Lane, Eric - LB (1980, 81) Lang, Leighton - LB (1990, 92, 93, 94) Lankas, John - E (1948, 50) Lanphear, Byron - (1936) Lanyon, M. - (1926) Lapka, Shane - DT (2005, 06) Laramie, Austin - T (1955, 56) Larceval, Anthony - DT (2010, 11, 12, 13)Larson, Tom - OG (1981, 82) Lassiter, Jimmie - WR (1970, 71, 72) Laughlin, Horace - (1932, 33, 34, 35) Laughlin, Sean - P (1984, 85) Lavagnino, Charles (1937, 38, 39) Lavender, Ricky - DB (2001) Lavine, Al - G (1967, 68) Lawless, Harold - (1925)



Bob Ladouceur's De La Salle

High School football teams won 151 consecutive games between 1992 and 2004.

Laws, Awbrey - (1925, 26, 27, 28) Lawson, Chris - CB (1998, 99) Lawson, Jarrod - RB (2013) Lax, Chester - RB (1969) Lazniizat, J. - (1929) Le Blanc, Casey - WR (1998, 99, 2000, 01) Leal, John - G (1955) Leatiota, Isaac - OG (2007, 08, 09, 10) Lecuyer, Bruce - NG (1969, 70, 71, 72) Leddy, Dan - T (1951) Lee, Bob - G (1966) Lee, Emmett - QB (1958, 59) Lehman, Bill - LB (1985, 86) LeJay, Jim - WR (1975, 76) Lentz, Fred - (1937) Leo, John - (1933) Lercari, Jack - (1941, 48) Lerette, Chad - OL (2004) Leslie, Robert - (1935) Lester, Larry - DL (1968, 69) Lester, Ray - (1939) Levin, Edgar R. - (1928, 29, 30) Lewis, Anthony - OLB (1992, 93, 94) Lewis, Bernie - WR (2005, 06) Lewis, Bill - FB (1935, 36, 37, 38) Lewis, Calvin - CB (1970, 71) Lewis, Dorae - CB (1999, 2000) Lewis, Hardy - WR (1976, 77, 78) Lewis, Robert - WR (1988) Lewis, Roy - CB (2003) Lewis, Willie - S (1971, 72) Liaina, Ina - RB (2008, 10, 11, 12) Libarle, Don - C (1962) Liberal, Dan - C (1961) Liebengood, Kelly - ROV, LB (1989, 90, 91) Liggins, Guy - WR (1986, 87) Light, Bob - G (1944, 45) Lightsy, Steve - OG (2008, 09) Lincoln, Cecil - (1961, 62) Lindsay, Fred - (1940, 41, 48) Lindsev, Donald - TB (1991, 92, 93, 94) Linen, Aaron - DT (1992, 93) Linn, Woody - (1948, 49) Linton, Sean - WR, CB (2012, 13) Lippi, Ivan - QB (1969, 1970) Liranzo, Mike - LB (2001, 02, 03, 04) Little, Bruce - H (1954)

Liua, Ulisese - DE (2005) Lobsinger, Phil - NG (1991) Locy, Tony - QB (1986, 87) Logan, Roland - C (1955, 56) Logan, Sean - LB (1985, 86) Lomax Beto - CB.S. (1992, 93, 94, 95) Lompa, Victor - (1933) Lomu, David - DE (2006, 07) Longo, Chuck - F (1955) Lopes, Merv - E (1953, 54) Lopez, Austin, PK (2012, 13) Lorentzen, Paul - E (1959, 60) Lorius, Travis - TE (2012, 13) Lott, Mark - S (1978) Louderback, Jerry - G (1959) Louderback, Tom - G (1953, 54) Lousi, Cedric - DE (2010, 11) Love, Maurice - CB (1998) Loverne, David - OG (1996, 97, 98) Lowery, Dwight - CB (2006, 07) Lowry, Mike - G (1963, 64) Loyd, Dick - H (1955, 57, 58) Lucky, Jason - WR (1992, 93) Ludy, Jerry - T, G (1962, 63) Luehs, Rudy - OE (1967) Lundy, Brian - WR (1992, 93, 95) Luther, Ed - QB (1976, 77, 78, 79) Lutz, Ken - OB (1987, 88) Lychak, Ray - T (1963, 64, 65) Lyon, Curt - LB (1984, 85) Lvon, Marty - DT (1991, 92) Lyons, Clarence - S (1978) - McMcMc -McAlvain, Bruce - OT (1984, 85) McBee, Ike - WR (1972, 73, 74) McBride, Ron - G,C (1960, 61, 62) McCallum, Kirk - LB (1979, 80) McChesney, Doug - H (1958, 59) McClaran, Glen - S (1980, 81) McClatchy, Jedd - T (1964) McClendon, Melvin - DB (1996) McClintic, Ray - (1923) McCloud, Willie - WR (1986, 87) McCluskey, Jim - F (1955) McConnell, Gray - (1940, 41, 42) McCoy, Jim - (1939) McCreath, Doug - OG (1986, 87) McCredie, Gary - S (1979, 80) McCutcheon, Freddy - DT (2005, 06) McDade, Marcus - CB (1984, 85) McDermott, Frank - C (1957) McDonald, Keith - WR (1983, 84) McDonald, Terry - LB (1983, 84) McElwee, Bob - E (1967) McEnroe, Steve - DL (1981, 82) McFarland, George - E (1962) McFarlin, Kariem - CB (1998) McGrath, Bill - E, G (1960, 61) McGriff, Bradis - OT (2006, 08) McGuire, Jim - S (1966) McHale, Ryan - DE (2008) McIntyre, John C. - (1929, 30) McKean, Marv - QB (1956, 57) McKeay, Robert - (1927, 28, 29, 30) McKnight, Skyler - DB (2002, 03) MacLachlan, George - (1933) McLaughlin, Pat - LB (1975, 76)

McMahan, Don - OG (1968, 69) McMichael, Travis - QB (1971, 72, 73)McMillen, John - E (1966) McMillen, John - DE (1970,71) McNamara, Sean - DE (2003, 04) McNeece, Ken - T (1958, 59) McPherson, Walt - F (1936, 37, 38) McSweeney, Zack - PK (1997) - MMM -Maas, Clifford - G (1955) Machutes, Tony - E, T (1961, 62, 63) Macfarlane, Curtice - OL (1994, 95, 96, 97) Mackey, John - C (1953) Maddocks, Gary - WR (1973, 74, 75, 76) Maher, Colin - S, WR (2007, 08, 09) Mahler, Jim - H (1955) Makela, Tim - LB (1979, 81, 82, 83) Maki, Ron - OT (1982, 83) Malae, Jacob - LB (1994, 95, 96) Malauulu, Lafo - WR (1985, 86) Mancine, Chuck - C (1951) Mandemaker, Robert - (1946, 47) Mangini, Fred - (1947, 48, 49) Manning, Mark - C (2005) Manning, Syd - E (1952) Manns, Adrian - WR (1988, 89) Manoogian, Morris - T (1937, 38, 39) Manoukian, Dirk - NG (1983, 85) Manu, Vea - FB (1988) Manumaleuga, Frank - LB (1977, 78) Manzanares, Gustavo - CB (2009) Marah, Mohamed - RB, DE (2007, 08, 11) March, Louis - (1922) Marchi, Val - (1946, 47) Marchini, Nick - DL, TE (2005, 06, 07) Marciel, Bob - C (1957) Marelich, Joe - (1940) Markey, Pat - C (1974, 75) Marrero, David - S (2007) Marshall, Tom - NG (1983, 84) Martin, Carwell - (1899, 1900) Martin, Derrick - CB (1978, 79) Martin, Elgin - T (1948, 49, 50) Martin, Jack - (1935, 36) Martin, James - H (1965) Martin, Lance - TB (2001, 02, 03, 04) Martini, Ralph - QB (1989, 90) Martinez, Gil - C (1977, 78) Martinson, Jeff - LB (1984) Martisius, Sam - TE (2001) Marvin, Hobart - QB (1954, 55) Mason, Al - CB (1972, 73) Massengale, Glenn - WR (1967, 68, 69) Mastelotto, Pete - OG (1977, 78) Mateialona, Bill - DL (2000) Matheny, Bob - LB (1982, 83) Mathews, Ralph - (1899, 1900) Mathewson, Tim - DL (1998, 99, 2000, 01) Matsuda, Ken - H (1956, 57) Matthews, Al - H (1950, 51) Matthews, Larry - H (1951, 52, 53) Mauga, Daniel - DL (1998, 99)

Maurer, Mike - LB (1982, 83) May, Bob - (1938) Mayer, Ed - C, G (1952, 53) Mayo, Lyneil - LB (1989, 90) Meeks, Carlos - HB (1995, 96, 97, 98) Meese, William - (1898, 99, 1900) Mehas, Pete - T (1959) Melin, Mike - T (1961) Mendonsa, Gibby - H (1949, 50, 51) Menges, Gene - QB (1948, 49, 50) Mercer, Dave - FL (1966) Meredith, Mike - RB (1985) Merlini, Larry - RB (1968, 69) Mesenbrink, MIke - G (1967) Metheany, Brad - C (1972, 73, 74) Meyer, Jim - E (1968) Meyer, Jon - OT (2012, 13) Meyer, Walter - (1942) Meyers, Ralph - (1933, 34) Michaelis, Kevin - DL, TE (1998, 99, 2000, 01) Michalski, Zach - LB (1996, 97) Michel, Eric - DT (1993, 95) Michell, Tom - T (1956, 57) Mikacich, Jerry - C (1952) Miles, Brandon - DL, FB (2000, 01, 02)Miley, Richard - F, G (1958, 59) Milholland, Eldon - WR (1966, 67, 68) Millarke, Paul - F (1959) Miller, Bob - QB (1963) Miller, Ed - T (1948, 49, 50) Miller, Jim - QB (1976, 77) Miller, Kevin - LB (1995) Miller, Max - TE (2012) Miller, Mike - F (1962) Miller, Robbie - OT (1991) Miller, Theron - (1993, 94) Milsap, Carlos - NG (1982, 83) Minini, Frank - FB (1941, 46) Minklein, Bob - OT (1972) Minter, Aubrey - E (1939, 40, 41) Miranda, Casey - WR (2003, 04) Mitchell, Carl - G (1960) Mitchell, Edwin - (1925) Mitchell, Jason - DL (1996, 97) Moeaki, Andrew - DT (2010, 11) Moffatt, Keith - C (1992, 93) Mohamed, Jim - DL (1997) Mohakian, C. - (1925, 26, 28) Montero, Bill - H (1955, 56) Montgomery, Dennis - RB (1972) Montoya, Dennis - E (1961) Moon, Marvin - WR (1985, 86) Moore, Anthony - (1987, 88) Moore, Bob - G (1957) Moore, Booker - WR (1984, 85) Moore, Jim - E (1956, 57) Moore, Phil - OG (1981, 82) Moore, Robert - (1930, 31) Moore, Rodger - (1929, 30, 31, 32) Moore, Steve - LB (1989) Moore, Thurmond - RB (1976, 77) Moran, Alfonso - LB (1997, 98) Moreno, Jon - OT (2008) Morgan, Junior - E (1947, 48, 49) Morgan, Tim - P (1998, 99)

Mornhinweg, Brad - WR (1990) Morning, Talmadge - LB (1983, 84) Morriss, Frank - F (1950, 51) Morrow, George - G (1954) Morton, Darian - TB (1999, 2000) Mosiman, Harold - (1938) Moss, Dave - LB (1988, 89) Moten, Terry - WR (1974) Moulton, Jim - T (1950) Moulton, Joe - T (1950) Mountain, John - FB (1992, 93) Mowreader, Dale - G (1965) Moyneur, Chris - TE (1972, 73, 74) Muaava, Derek - LB (2011, 12) Muldowney, Joe - T (1952, 53) Muldrow, Lamon - RB (2009, 10) Mulitalo, Manu - OG (1985, 86) Mumma, Steve - C (1961, 62, 63) Munson, Russ - QB (1966, 67, 68) Murakami, Wayne - OT (1968, 69) Muraoka, George - DL (1988, 89) Murphy, Bill - T (1960) Murphy, John - WR (1983, 84, 85) Myers, Tommy - G (1961, 62, 63) Myhre, Lee - P (1992, 93) - NNN -Nash, Kenny - WR (1985, 86) Nash, Steve - DE (2001, 02) Nakagawa, James - T (1954) Nava, Edgar - DT (1999, 2000) Neadeau, Roger - OG (1999) Nears, Kenny - WR (1999, 2000) Nedney, Joe - PK (1991, 92, 93, 94) Neel, Sean - DT (1989, 90, 91, 92) Negrey, Eric - P (1990) Nelson, John - LB (2004) Nelson, Lewis - RB (1974, 75, 76) Nerell, Karl - (1931) Netoff, Bob - T (1964) Nevels, Willie - NG (1977, 78) Newell, Oliver - WR (1997, 98) Newsome, Cullen - DB (2011, 12) Newsome, Devin - DB, WR (2007, 08, 09, 10) Newton, J.L. - S (1982, 83) Ngatikaura, Manu - S (2009) Ngatuvai, Moa - OG (2007, 11) Nicholas, Bill - TE (1981, 82) Nichols, Mark - WR (1979, 80) Nielsen, Bart - OG (1978, 79, 80, 81) Nigos, Joe - DE (2008) Niko, Maomao - OG (1978, 79, 80, 81) Nikolas, Nick - C (1957) Noa, Kaiser - LB (1988) Noah, Abdul-Salam - DL (1996, 97, 98, 99) Nomura, Babe - (1946, 47) Norton, Ray - H (1959) Norwood, Rick - OG (1979, 80) Novella, Amadeo - OL (2004 05) Nunez, Brian - DB (2002, 03, 04, 05) Nunn, Kyle - WR (2010, 11, 12, 13) Nygren, Bud - (1940) - 000 -Obeng, William - OT (2003, 04) Oberg, Bobby - H (1950) O'Brien, Dick - H (1950)

Letterwinners



O'Carroll, Sean - OG (1979, 80) Ockimey, Ron - OLB (1999, 2000) Ocon, Albert - OL (1994) O'Connell, Kevin - NG (1991, 92) O'Connor, Dick - E (1955) O'Dell, Dan - QB (1994, 95, 96, 97) Office, Ken - LB (1983) Ogburn, Damon, Jr. - CB (2010, 11, 12, 13) Okumu, Paul - LB (2002, 03) Oleson, Dell - H (1962) Olivarez, Sergio - PK (1986, 87) Olive, Dick - T (1955, 56) Oliver, David - (1925) Olson, Eric - OG (2003) O'Meara, Steve - (1947) O'Neal, Kyler - LB (2008) O'Neill, Dick - F, H (1953, 54) O'Neill, Leon - E (1953, 54, 55) O'Neill, Wade - LB, RB (2008, 10) Orr, Clarence - E, G (1950, 51, 52) Orth, Jacob - OG (2010) Orth, James - S (2009, 10, 11, 12) Ortiz, Javier - TB (1994, 95, 96) Osbourne, Bob - H (1950, 51, 52) Ossai, Onyeka - LB (2001, 02, 03) O'Steen, Dwayne - CB (1976, 77) O'Toole, Mike - OG (1973, 74) Otten, Ryan - TE (2009, 10, 11, 12) Ouimet, Harold - (1923) Overhouse, Ray - (1946, 47) Overly, Bob - LB (1980, 81) Overstreet, Jack - QB (1980, 81, 82) Owens, Christopher - CB (2005, 06, 07, 08) Owens, John - H, F (1963, 64, 65) - PPP -Paden, Khalil - WR (2008, 09) Pafford, Ed - T (1967, 68) Pal, Amar - OT (2011, 12, 13) Palmer, Dick - (1898, 1900) Palmer, Neil - RB (1980) Pangborn, Frank - G (1964) Papalii, Sam - RB (1979) Parham, Gus - DL (1977, 78) Paris, Joe - F (1959) Parise, Steve - DL (1980, 81) Parish, Van - H, E (1956, 57) Parker, Dennis - H (1963, 64, 65) Parker, Ronald - H (1965) Parks, Bob - F (1964) Parlasca, Bob - H (1966) Parma, Rick - WR (1977, 78, 79, 80) Parry, Josh - LB (1997, 98, 99, 2000) Parry, Neil - S (1999, 2000, 03) Parton, William - (1946, 47, 48) Partridge, Bryce - P (2001, 03) Pascoe, Mike - G (1963) Paterson, Bob - H (1963, 64) Patrone, Lou - S (1982, 84) Paugh, Randy - WR (1995) Pauley, Charles - WR (2001, 02) Pauu, Yepi - LB (1986, 87) Paviso, John - (1925, 26, 27) Paxton, Jim - LB (1968) Payne, Gabe - WR (1997, 98) Payne, John - E (1967)

Paysinger, Justin - C (2005, 06, 08) Payton, Freddie - CB (1985, 86) Peach, Charles - (1934, 35, 36) Peasley, Dick - E (1963) Pena, Ray - E (1960, 61) Pendleton, Jason - PK (1989) Peregov, Carlton - B (1937, 38, 39) Perez, Mike - QB (1986, 87) Perez, Tom - G (1953) Perich, Jerry - E (1951) Perkins, Don - QB (1967, 68) Perkins, John - C (1954, 55) Perren, Vernon - (1926) Perry, Jerald - DL (1994, 95, 96) Perry, Patrick - TB (2005, 06, 09) Perry, Philip - DE (2002, 03) Perry, William - (1942, 46, 47) Persson, Jeff - FB (1997, 98) Peterson, Bill - C (1964, 65, 66) Peterson, David - C (2013) Peterson, Don - DB (1966, 67) Peterson, Gustave - (1931, 32) Peterson, Jon - T (1951, 52, 53, 54) Peterson, Marty - DL (1997) Peterson, Travis - OG (1991, 92) Petithomme, Tom - TE (1992, 93) Petkevicius, Jeff - C (1980, 81, 82, 83) Pharr, Conral - T (1967, 68) Phillips, Don - E (1955) Phillips, Greg - LB (1992, 93, 94, 95) Phillips, Russ - E (1951, 52) Phillips, Wayne - FB (1998) Pierce, Beau - QB (2002, 03, 04) Pierce, Benny - QB (1953, 54) Pierce, Conral - T (1967, 68) Pieri, E.E. - (1927, 28, 29, 30) Pifferini, Bob - C (1946, 47, 48) Pifferini, Roc - TE (1988, 90) Piirto, Jim - G (1955) Pineda, Rafael - LB (2004) Pinkston, Roy - (1926, 27) Pinky, Leon - TE (2003) Pitts, Paul - CB (1993) Plake, Ken - WR (1967, 68) Platt, Peter - O, G (1992, 93) Pleasant, Bobby - TB (1979, 80) Ploger, Ron - PK (1973, 74) Podesto, Ray - QB (1959) Pohahau, Anthony - LB (2010) Polk, Eric - CB (1995, 96, 97) Polk, Mark - CB (1997) Pollard, Harvel - H (1956, 57) Pond, Wallace - (1931) Popovich, Tony - DL (2012, 13) Pors, Don - (1934) Portal, DeWitt - (1928, 29) Porter, Autrey - H (1966) Porter, Bruce - DL (1970, 71) Porter, George - G,T (1950, 51, 52) Porter, Jack - (1942) Porter, Jim - T (1963) Porter, Prentis - T (1956, 57) Powell, Art - H (1956) Powell, Josh - DB (2002, 04, 05) Powell, Mel - E (1955, 56) Powers, Mike - DL (1987, 88, 89, 90) Powers, Neil - RB (1967, 68, 69)



Letterwinners

Powers, Tom - G (1953, 54, 55) Pover, Howard - T. G (1958, 59) Poznekoff, Ray - E (1949, 50, 51) Prager, Dan - TE (1973, 74, 75) Prater, Chris - PK (1995, 96) Prather, Ben - C (1956) Prather, Waylon - P (2004, 05, 06, 07) Pressley, Don - (1937, 38, 39, 40) Price, Dwayne - CB (1972, 73, 74) Price, Warren - (1937, 38) Pridemore, Gene - G (1964) Proctor, Bernard - WR (1978) Proffitt, Roger - QB (1973, 74, 75) Provan, Howard - (1922) Provost, Tim - OT (1999, 2000, 01, 02) Pruitt, Jimmy - CB (2012, 13) Pugh, Billy - DL (1978) Pukini, John - DL (1987, 88) Pulley, Steven - WR (1998, 99) Pulu, Jerome - DT (2006, 07) Pura, Francis - (1933, 34, 35) Purcell, Rex - (1939, 40) Purvis, Tim - LB (1984) Pye, Thomas - (1922, 23) - 000 -Ouarles, Eric - DE (1993, 94, 95, 96) Quessenberry, David - OT (2009, 10, 11, 12) Quintero, Tony - OLB (1997, 98, 99) - RRR -Raby, Jim - T (1961) Raciti, Travis - DT (2011, 12, 13) Rahming, Bill - H (1954, 55) Rakhshani, Vic - TE (1976) Ramelli, Henry - OT (1983, 84) Rance, Zack - S (1999, 2000, 02, 03) Ranney, Todd - OT (1991, 92) Ransom, Katia - TB (1994) Ransom, Larnell - DL (2002, 03, 04) Rapose, Joe - (1935) Rasnick, Rick - C (1979, 80) Rasnick, Ryan - S (1986, 87, 88, 89) Ratliff, Roger - TB (1998, 99) Ratto, Frank - P (1977, 78, 79, 80) Rebboah, Phillippe - PK (1982, 83) Redman, Ronald - (1935) Redmond, Jake - DB (1996) Reed, Bob - E (1900) Reed, Kyle - QB (2008, 09) Reed, Robbie - C (2008, 09, 11) Reed, Sam - (1927) Reed, Will - ROV (1989) Reeder, Kevin - LB (1983) Reese, Charles - (1922) Reese, Chris - LB (2005, 06) Reese, Jerry - WR (1991, 92, 93, 94) Resse, Scott - S (1992, 93) Reeves, George - (1948, 49) Reginato, Joe - (1938, 39) Regli, Jess - (1924, 25, 27) Reinhart, Robert - QB (1953, 56) Reis, Jim - WR (1986, 87) Reupenny, Miller - DL (1994, 95) Revnolds, Patrick - H (1965) Rhodes, John - (1965) Rhyne, Bill - (1941, 46) Rice, Tony - OT (1976, 77)

Rice, Larry - QB (1951, 52, 53) Richardson, Damurius - DT (2000, 01)Richardson, Donald - DB (2003, 04, 05, 06) Richardson, Eric - WR (1982, 82) Richburg, James - S (1977, 78) Richmond, David - WR (2007, 08) Riddle, Bob - (1940) Rigg, Oscar - TB, LB (2002, 03) Rigmaiden, Ken - OT (1972, 73, 74) Riley, E. - (1932) Riley, James - H (1956, 57) Riley, Willie - RB (1967, 68) Ring, Billy - S (2008, 09) Rippentrop, Kevan - TE (1979, 80, 82) Rishwain, Joe - (1938, 39, 40) Rislov, Scott - QB (2002, 03) Rivera, Carlos - OL (1993, 94) Roach, Hector - LB (2013) Roach, Stephen - LB (1996, 97) Roberson, Rayford - LB (1975, 76, 77, 78) Roberts, Frank - (1942) Roberts, Kenny - WR (1986, 87) Roberts, Walter - H (1961, 62, 63) Robinson, Al - ROV (1991, 92) Robinson, Bert - (1941, 42, 46) Robinson, Frank - RB (1983, 84) Robinson, Jarrett - DB (1995, 96) Robinson, Joe - OG (1987, 88) Robinson, Lamont - FB (2003, 04) Robinson, Randy - RB (1987) Robinson, Victor - (1942) Robinson, Walt - RB (1973, 74, 75, 76) Rocchi, Gene - (1936, 37, 38) Rocha, Greg - E (1962) Roche, Brian - TE (1993, 94, 95) Rockholt, Kent - F (1958, 59) Rodriguez, Alex - DL (1994) Rodriguez, Lou - PK (1975, 76) Rodriguez, Ray - DT/TE/RB (2009, 10, 11, 12)Roe, Mark - OT (1996) Roe, Matt - OT (1996) Roebuck, Bob - T (1951) Rogers, Chuck - T,G (1964, 65, 66) Rogers, Dale - QB (2003, 04) Rogers, Jesse - TE (1999, 2000) Rose, Don - (1967) Rose, George - T, G (1954, 55) Rosenburg, Bruce - WR (1968, 69) Ross, Dan - LB (1976, 77) Ross, Jim - G (1964) Ross, Joe - T (1976, 77) Rowley, James - DL (1978, 79) Rozar, John - LB (1983) Ruhle, Eric - WR (1998)

Ruiz, James - OT (1972)

Russell, Ed - T (1968)

Rupp, Hugh - DL (1978, 79)

Ruse, Jerry - C (1953, 54, 55)

Ryan, Andrew - S (2007, 08)

Ryles, Richard - RB (1983, 84)

Ryan, Tom - T (1955, 56)

Russell, Harry - (1946, 47, 48, 49)

Rutley, Brandon - RB (2008, 09, 10, 11)

- SSS -

Saffold, S.T. - FL (1966) Salvadalena, Eddie - G (1951, 52) Samperio, David - OT (1991) Sanchez, Kenny - S (1998, 99, 2000) Sanchez - Corea, Tony - LB (1983, 84) Sanders, Deene - F (1962) Sanders, Herschel - T (1960) Sanders, Norman - (1935, 36, 37) Sandholdt, Karl - (1932, 33) Sandson, Larry - NG (1986, 87) Sanford, Will - F (1955) Sanger, Nick - T (1955, 56, 57) Santini, Rafael - LB (1985) Santos, Jason - OL (1997, 98) Sarkisian, Jack - (1939, 40) Sarlatte, Rich - TE (1989, 90, 91, 92) Sarver, Evan - OT (2013) Satterfield, Gary - WR (1985, 86) Saucedo, Moses - LB (2013) Saunders, Al - S, CB (1966, 67, 68) Saunders, Fred - (1933) Savage, Dan - LB (1987, 88, 89, 90) Saxe, Alfred - (1923) Saxon, James - RB (1986, 87) Scarbrough, Donte - HB (1996, 97, 98, 99) Scattini, Gene - OB (1964) Schell, Wendell - T (1962) Schemmel, William - (1946, 47, 48) Schmid, Jason - OB (1988) Schreiber, Paul - H, E (1959, 61) Schweiger, Jeff - LB (1977, 78, 79, 80) Schweiger, Jeff - DE (2008) Schweitzer, Wes - OT (2012, 13) Scialabba, Mike - LB (1987, 88, 89, 90) Scicli, Charles - LB (2009, 10) Scott, Dave - DL (1971, 72) Scott, Gerald - DL (1978, 79) Scott, Ronnie - TB (1992) Scrivner, Mike - RB (1967, 68, 69) Seaton, Travis - DB (1997, 98, 99, 2000) Sekoch, Hank - G (1954, 55, 56) Sensenbaugh, Dean - QB (1949, 50) Serpa, Bob - WR (1969) Serrano, Mario - NG (1988) Session, Michael - OG (1984, 85) Severance, Dan - OT (1979, 80, 81, 82) Severino, Al - T (1954, 55, 57) Seymour, Richard - TE (1984) Shackelford, Villaurel - RB (1978) Shanley, Bob - G (1968) Sharp, Jibri - OT, RB (2006) Shaver, Landon - LB (1991, 92, 93) Shaw, Gary - H (1955) Shepherd, Edell - WR (2000, 01) Sherrod, Samson - LB (1995, 97, 98, 99) Shetanian, Dee - (1932, 33, 34) Shinn, Bill - LB (1966) Shittu, Elijah - CB (2010) Shockley, Walt - RB (1967, 68) Shove, Dick - (1942) Shuirman, Jay - E (1960) Silberstein, David - PK (1997, 98) Siegwart, Ed - LB (1977, 78) Silva, Fred - (1947, 48, 49)

Silveria, Al - (1929, 30) Silveria, Robert - (1929, 30) Simoni, Dario - (1934) Simione, Joe - OG (1992, 93) Simpson, Jason - RB (2011, 12, 13) Simpson, Maurice - S (1993, 94) Simmons, Gavin - DT (1995) Simone, Ryan - OL (2006) Sims, Bob - OT (1977, 78) Sims, Greg - WR (1974, 75) Singleton, Jim - LB (1992, 93) Skillern, Rufus - WR (2002, 03, 04, 05) Slaton, Frank - RB (1967, 68, 69) Sloan, Rick - QB (1982) Small, Gerald - CB (1974, 75, 76, 77) Smally, Roy - RB (1981, 82) Smith, Bob - QB (1953) Smith, Freddie - CB (1988, 89, 90, 91) Smith, Gabe - WR (1989, 90) Smith, Greg - RB (1980) Smith, Hank - H (1955) Smith, Jack - (1939) Smith, John - (1948, 49) Smith, John - LB (2005, 08) Smith, Joshua - DT (2002) Smith, Keith - LB (2010, 11, 12, 13) Smith, Liam - DE (2007, 08, 09) Smith Merwin - E (1958) Smith, Michael - LB (2000, 01, 02, 03) Smith, Omarr - CB (1995, 96, 97, 98) Smith PL - (1927) Smith, Shane - RB (2013) Smith, Spencer - DL (1988, 89, 90, 91) Smith, Tony - WR (1982, 84) Smylie, George - LB (1989, 90) Snell, Mike - OL (1994, 95) Snickles, Pat - G (1966) Snyder, Jean - G (1951) Sobrero, Craig - QB (1966) Solari, Gion - S (1997) Sonnickson, G. - (1928) Soong, Clarence - G (1955) Soong, Mel - H (1954, 55) Sophia, Dean - (1946, 47, 48) Sorba, John - G (1965) Sotelo, Tom - DT (1992, 93, 94, 95) Soto, Ed - H (1963) Souza, Frank - (1935) Spalding, Charles - (1933, 34) Sparks, Aylett - (1925, 26, 27) Sparks, Napoleon - TE (1977, 78) Spikes, Doug - PK (1988) Spilholtz, Ron - T (1957) Spitzer, Mike - E, T (1964, 66, 67) Staley, Hugh - (1938, 39) Stanger, Kendall - (1940, 41) Stansfield, John - (1947) Staples, Ezekiel - FB, LB (2002, 03, 04, 05) Staples, Osmar - OT (2003, 04) Starling, Kendrick - WR (2002, 03) Stark, L. - (1926) Starks, Demitris - LB (2000) St. Denis, Joe - T (1951) Stein, Mel - (1947, 48, 49) Stejskal, Tim - C (1985, 86) Stephen, Jim - OG (1971, 72)

Stephenson, Bill - G (1955) Stern, Tom - (1953) Steunenberg, Grant - LB (1990, 91, 92) Stevens, Bryan - OG (1985) Stewart, Donald - RB (1985, 86, 87) Stewart, Floyd - (1931) Stewart, Jim - G (1957) Stewart, Marv - RB (1974, 75) Stivers, Jerry - G, C (1959, 60) Stockdale, E. James - (1934, 35) Stoddard, H. - (1928) Stokes, Herman - H (1953, 54) Stone, Robert - (1935, 36) Stonebarger, Larry - CB (1969, 70) Stonebraker, Joel - T,G (1967, 68) Stoner, Dick - (1926) Storaasli, Braden - LB (2007, 08, 09) Stonich, Tom - C (1966) Storey, Chuck - (1947) Strathy, Tom - T (1951) Stratton, Jack - (1927, 28, 29) Strauss, Kurt - OT (1995) Strode, Chris - WR (1980) Strubeck, Jared - PK (2005, 06, 07, 08) Stubblefield, Mike - FB (1977) Stubbs, Donny - S (1983) Stults, Dick - F (1951, 52) Sullivan, Carl - TE (1982, 83) Sumers, Dale - G (1951, 52, 53) Sundquist, Arthur - (1927) Sutro, John - T, G (1959, 60, 61) Sutton, Chris - WR (1980, 81) Swall, Scott - OT (1986, 87, 88) Swartzell, Bernard - (1934, 35) Swisher, Jason - LB (2007) Sykes, Bob - F (1950, 51) - TTT -Tafoya, Bob - E (1951) Tafralis, Adam - QB (2004, 05, 06, 07) Tago, Christian - LB (2013) Takasaka, J. - (1927) Taketa, Hash - G (1952) Talianko, Travis - S (2012) Tallant, Stan - C (1957, 58) Tana, Shibun - F (1964) Tardieu, Jim - NG (1974, 75, 76) Tandy, Chris - DE (1999, 2000) Tarver, Damon - OT (1987, 89, 89, 90) Tatley, Richard - G, T (1963, 64) Tatum, Keith - RB (1984, 85) Tautuaa, Joel - OG (2000, 01) Tautuaa, Salofi - OT (1992, 93, 94, 95) Taylor, Andrew - DL (1973) Taylor, Doulglas - (1932) Taylor, Eddie - CB (1989) Taylor, Eugene - OLB (2013) Taylor, Evan - S (2010, 11) Taylor, Jay - CB (1987, 88) Taylor, Jerry - F (1953) Taylor, John - G, LB (1966, 67) Taylor, Judson - (1934) Taylor, Ken - F (1961) Taylor, Ken - WR (1981, 82) Taylor, Teddy - NG (1985) Taylor, Woody - CB (1974)

Teague, Don - C (1985, 87) Teague, Eugene - RB (1972) Teames, Bob - OG (1970, 71) Teames, Jim - OG (1970, 71) Teasley, Randy - LB (1980, 81) Templeton, Dick - E (1956, 57) Teresa, Tony - QB (1954, 55) Terry, George - (1939, 40, 46) Thibodeaux, Donald - CB (1992) Thiel, Jordan - TE (2013) Thomas, Blair - QB (1975) Thomas, Charles - CB (1989, 90) Thomas, Cortez - TE (1985, 86) Thomas, Dick - T (1953) Thomas, Eddie - CB (1989, 90) Thomas, Jewerl - RB (1978, 79) Thomas, Ken - S (1979, 80, 81, 82) Thomas, Lloyd - (1936, 37, 38)



Dick Vermeil is the only football coach to win a Rose Bowl and a Super Bowl championship.

Thomas, Lowell - LB (1978) Thomas, Rodney - C (1962) Thomas, Shawn - CB (1988, 89, 90) Thompsen, Bill - E (1957) Thompson, Ben - RB (2011) Thompson, Courtlin - S (2010) Thompson, Larry - S (2000, 01) Thompson, Melvin - DB (2002) Thompson, Paul - (1922, 23, 24, 25) Thompson, Peyton - CB (2008, 09, 10, 11)

Thompson, Ray - OT (1970, 71) Thompson, Tyson - TB (2004) Thornburg, Ron - RB (1981, 82) Thorne, Frank - (1929) Thornton, Mario - WR (1979, 80, 81) Tillman, Terrence - DB (2001, 02, 03) Timo, Nathaniel - OG (2008, 09) Ting, Dick - T (1953) Tisby, Dexter - WR (1978) Titchenal, Bob - C (1937, 38, 39) Titchenal, Dave - QB (1937, 38, 39) Toccagino, Giovanni - TE (1996) Toensfeldt, John - OT (2003, 04, 05) Toews, Tim - OG (1974, 75, 76) Togisala, Don - FB (1988, 89) Tognetti, Paul - (1941) Tom, Mel - LB (1965, 66) Tomlitz, Sam - TE (2011, 13) Tompkins, Mike - E (1966, 67)

Letterwinners

Toomes, Rakine - CB (2004, 06)

Torres, A. - (1927)

Topps, Vance - LB (1974, 75, 76, 77)

Tornell, Deward - T (1938, 39, 40)

Townsend, Jamie - RB (1967, 68)

Traina, Buddy - H (1949, 50)

Trammer, Nick - OG, C

Travis, John - H (1964, 65)

Triplett, Bob - CB (1976)

Tucker, Mark - TE (1980)

Tucker, Thomas - RB (2013)

10.11)

Tuitupou, David - DE (2011, 12)

Tuitupou, Peter - TE (2011, 12)

Turner, Merlin - LB (1978, 79)

Tuufuli, Duke - OT (1977, 78)

Ucovich, Mitchell - (1937, 38)

Urbalejo, Tony - OT (1988)

Urenda, Paul - OG (1979, 80)

Tyler, Kevin - WR (1980, 81, 82)

- UUU -

- VVV -

Vae, Foloi - DE, DT (2010, 12, 13)

Vaita, Reno - OG (1972, 73, 74)

Valencia, Avelino - TE (2009, 10)

Vallercamp, Vern - G (1949, 50, 51)

Valdez, Joe - FB (1956, 57)

Van Druten, Arthur - (1922)

Vanderhoff, Keith - PK (1984)

VanderWende, Jim - G (1957)

Vandygrift, Scott - OT (1999)

Vaoifi, Simon - DT (1990, 91)

Vargas, Andres - OT (2009, 10, 11)

Vasquez, Billy - E , LB (1966, 68)

Vedder, Christopher - DB (2005)

Villanueva, Fernando - OT (2013)

Veatch, Matt - QB (1989, 91)

Venuta, Vic - DL (1977, 78)

Vernes, Jim - LB (1968, 69)

Vickery, Lloyd - G (1953)

Viola, Amedeo - LB (1998)

Volmer, Dick - QB (1956, 57)

Volmer, Phil - OT (1968, 69)

Vujevich, Matt - F (1951, 54)

Voris, Dick - (1947, 48)

Voorhees, Clyde - (1935, 36, 37)

Vermeil, Dick - QB (1956, 57)

Vaughn, Elonte - WR (1999, 2000)

Varelans, Paul - OT (1989)

Vargas, Chip - TB (1990)

Tuliau, Evile - DE (1993)

Turpin, Brian - DT (1994)

Tuua, Buick - DT (2004)

Tuufuli, Cheyenne - LB

(1978, 79, 80, 81)

Ulm. Ioe - F (1953, 55)

Uyeda, Tom - H (1957)

Tura, Harry - F (1962)

Traylor, Rod - DL (1979, 80)

Tribble, Ron - S (1969, 70, 71)

Truong, An - WR (1999, 2000)

Trujillo, Bobby - F, H (1965, 66, 67)

Tsarofski, Dimitri - DT (1982, 83)

Tucker, James - RB (1976, 77, 78, 79)

Tuipulotu, Tiuke - S, LB (2008, 09,

Tucker, Dwight - WR (1967, 68)

(1989, 90, 91, 92)



Wacholz, Stan - QB, H, E (1950, 51, 52) Wadood, Ghalee - CB (1997, 98) Wadsworth, Don - T (1953, 54) Wagner, George - (1940) Waid, Harrison - K, P (2010, 11, 12, 13) Walden, Juan - WR (2001, 02) Walker, Bill - H (1950, 52, 53) Walker, Gary - CB (1979, 80) Walker, LaMons - OL, TE (2000, 01, 02, 03)



The late Bill Walsh is a member of the Pro Football Hall of Fame.

Walker, Randy - RB (1983, 84, 85, 86) Walker, Tony - S (1983, 84) Wallace, Alex - CB (2000, 01) Wallace, Marlin - DB (1973, 74) Walsh, Bill - E (1952, 53) Walsh, Jimmy - RB (1978, 79) Walsh, Mike - T (1961) Walsh, Patrick - HB (1993, 94, 95, 96) Walters, Brad - NG (1978) Ward, Ben - F (1964) Ward, Bob - (1942) Warner, Arthur - WR (1972) Warner, William - E (1965) Warren, Tenny - E (1967) Washington, Anthony - S (1990, 91, 92) Washington, DePorres - DL (1976, 77) Washingon, LeCarter - DL (1982) Washington, Marcus - LB (1994) Washington, Quincy - DB (2002) Wasick, Dave - DL (1972, 73, 74) Wasnick, Dan - H (1958) Watje, Bryan - TE (2004, 05) Watson, Bob - (1942) Watson, Burt - (1933, 34, 35) Watson, Ja'Rodd - DT (2010, 11) Watson, Milton - (1923) Watson, Ron - E (1958, 59) Wattenbarger, Lloyd - (1935, 36, 37) Wattenburger, Walter - (1928, 29) Watts, Al - T, C (1954, 55) Watts, Eric - F (1966) Watts, Richard - G (1965) Watts, Rich - LB (1966, 67, 68) Webb, Paul - H (1955) Webber, Richard - G (1963) Webster, Jim - G, QB (1965, 66)



Letterwinners

Webster, Stan - WR (1978, 79) Weiland, Roger - OB (1958) Weirath, Frank - RB (1968, 69) Welch, Mike - T (1962) Weldon, Larry - S (1983, 84, 85, 86) Wells, Mike - OT (1968, 69) Wells, Scott - WR (1987, 88) Wells, Tim - LB (1986, 87) Welton, Phil - T (1961) Wenberg, Ed - (1939, 40, 41) Wessman, Clarence - E (1953, 54, 55) West, Lyle - S (1997, 98) Wetsel, William - (1932, 33, 34) Whaley, Tom - G (1951) Wharton, Mickey - C (1968, 69) Wheat, Floyd - (1942) Wheelehan, Jim - T (1948, 49, 50) Whitaker, Deoncé - TB (1998, 1999, 2000, 01) Whitaker, Jerry - (1934) White, Richard - (1926) White, William - (1926, 27) Whitehurst, Todd - P (1991) Wiedenhoffer, Hans - (1941, 42, 46) Wight, Jerold - DL (1976, 77) Wigley, Matt - C (2008, 09) Will, Jay - E (1967) Willard, Rand - RB (1977, 78) Willhite, Gerald - RB (1980, 81) Williams, Armahn - NG (1982, 83, 84)

Williams, Dawaine - WR (1992, 94, 95) Williams, Gary - LB (1972, 73, 74) Williams, Jacobbi - WR (1993, 94) Williams, Michael - LB (1991) Williams, Ray - CB (1982, 83) Williams, Terrance - WR (1984, 85) Williams, Terrance - WR (2007, 08) Williams, Willie - H (1961, 62) Williamson, Cully - S (1977, 78) Williamson, Hugh - PK (1978, 79, 80) Williamson, Josh - TE (2004) Willis, Chris - S (1993, 94) Wills, Art - H (1955) Willis, Justin - DT (2006, 07) Wilson, Billy - E (1948, 49, 50) Wilson, Chip - TE (1978) Wilson, Eric - DB, LB (2003, 04, 05) Wilson, Hansell - WR (2012, 13) Wilson, Jack - (1932, 34) Wilson, James - (1935, 39, 40) Wilson, Jeff - DL (1971, 72) Wilson, Jess - (1936) Wilson, Solomon - DB (1999) Wince, Craig - OG (1981) Wing, Robert - (1935, 36) Winston, Tyler - WR (2013) Winter, Herb - (1926) Wirtz, Wilbur - (1922) Wisch, Jason - C (1987, 88) Wiseman, Merlyn - T (1950)

Wiser, Loren - G (1967) Witherspoon, Frank - S (1983, 84) Witzelberger, Jack - E (1951) Woffington, John - (1940) Wolfe, Delos - (1932, 33) Wolfsmith, Dave - E (1966) Woodard, Wayne - DL (1983, 84, 85, 86) Woodburn, Ken - LB (1979, 80, 81, 82) Wooden, Trevis - LB (1996, 97) Wooden, Tuati - WR (2000, 01, 02, 03) Woods, Brian - C (1989, 90) Woods, Mark - QB (1968, 69) Woods, Nate - LB (1986) Woodward, Jack - T, G (1960, 61) Wool, Jack - (1929, 30, 31, 32) Wool, Robert - (1931, 33) Wool, Wilbur - (1940, 41, 42) Woolsey, David - F (1965) Woolverton, Ron - QB (1956, 57) Wren, Ronaldo - (1930, 31, 33, 34) Wright, Henry Jr. - WR (1992) Wright, Jim - T (1958) Wright, Louie - CB (1973, 74) Wu, Charlie - (1989, 91) Wucinich, Jeff - OLB (1998, 99) Wulfing, Howard - (1932, 33) Wylie, Dennis - S (1976, 77, 78) - YYY -

Yagi, Tom - C (1951, 52, 53, 54)

Team Captains (1899 - 2013)

Ron-Jon Acuna - 1999 Jack Adams - 1955 John Aimonetti - 1986 Bob Amaral - 1952 Emannuel Armstrong - 1973 Maceo Barbosa - 1991 Mike Barnard - 1987 Patrick Battle - 2001 George Beadell - 1977 Bill Benjamin - 1980 John Blain - 1976 John Booker - 2007 Sean Brewer - 2000 Beryl Burchfield - 1921 Howard Butler - 1995 Gill Byrd - 1982 Sheldon Canley - 1990 Matt Cantu - 2006 Sal Cardinalli - 1953 Tiny Carlton - 1926 Lester Carpenter - 1936 Matt Castelo - 2007 Archie Chagonjian - 1951 Dave Chaney - 1971 K C Clark - 1986 Chris Clarke - 1991 Steve Clarkson - 1982 Heshimu Colar - 1991 Justin Cole - 2009 Ron Collins - 1975 Ken Cook, 1940 Otis Cooper - 1971 Eric Coughran - 1997 Tom Cuffe - 1951

Clarence Cunningham -2005 Carl Dean - 1996 David Diaz-Infante - 1986 Harley Dow - 1949 Glenn "Pop" DuBose - 1937 Carl Ekern - 1975 Dave Ellis - 1971 Fred Estes - 1898 David Fales - 2013 Jack Faulk - 1949 Matt Faulkner - 2011 Chris Fe'esago - 2001 Pompey Festejo - 2011 Bob Frasco - 1984 Joe Furlow - 1996 Jeff Garcia - 1993 Claude Gilbert - 1958 Iarron Gilbert - 2008 Randy Gill - 1977 Dan Godfrey - 1994 Vyn Goodmon - 1984 Kinji Green - 2005 Noel Grigsby - 2012, 2013 Bob Hamill - 1941 Jerrell Hardy - 2004 James Hawkins - 1976 Joséph Hayes - 2003 Ralph Herman - 1923 Steve Hieber - 1990 Chris Hill - 1995 James Hodgins - 1998 Jim Hollinger - 1985 Doug Hooker - 1989

Max Hooper - 1981 Howard Hornbuckle -1929, 1930 Bud Hubbard -1932, 1933 Carl Ihenacho - 2009 Duke Ihenacho - 2011 Clay Jackson - 1974 Kenny Jackson - 1987 Tony Jackson - 1970 Richard Johnson - 1988 Travis Johnson - 2012 Damaja Jones - 2006 Gerald Jones - 2003 Ryan Jones - 2013 Travis Jones - 2009 Charlie Kaaihue - 1956 Nicholas Kaspar - 2013 Chris Kasteler - 1999 Barry Kidney - 1987 Craig Kimball - 1974 Chip Kimmich - 2002 Dale Knott - 1973 Paul Kolesnikow - 1976 Fred Koloto - 2011 Luke LaHerran - 2002 Horace Laughlin - 1935 Awbrey Laws - 1927, 1928 Casey Le Blanc - 2000, 2001 Ivan Lippi - 1970 Tom Louderback - 1954 David Loverne - 1998 Ed Luther - 1979 Ken Lutz - 1988 Louis Marsh - 1922

Derrick Martin - 1979 Lance Martin - 2004 Gil Martinez - 1978 Bob Matheny - 1982 Larry Matthews - 1953 Mike Maurer - 1983 Bruce McAlvain - 1985 Glen McClaran - 1981 Terry McDonald - 1984 Sean McNamara - 2004 Walt McPherson - 1938 W.E. Meese - 1900 Gibby Mendonsa - 1951 George Muraoka - 1989 Brian Nunez - 2005 Dan O'Dell - 1997 Paul Okumu - 2003 Ryan Otten - 2012 Christopher Owens - 2008 Josh Parry - 2000 Neil Parry - 2000, 2003 Billy Parton - 1948 Justin Paysinger - 2008 Charles Pauley - 2002 Patrick Perry - 2009 Waylon Prather - 2007 Mike Perez - 1987 Philip Perry - 2003 Jeff Petkevicius - 1983 Bob Pifferini - 1947 George Porter - 1952 Ron Proffitt - 1975 Tim Provost - 2002 Eric Ouarles - 1996

Yamasaki, Herb - G (1957, 58, 59, 60) Yeager, Bryan - DL (1999, 2000) Yell, Ronnie - CB (2009, 10, 11, 12) Yeyna, Chuck - H (1958, 59) York, Mel - T (1951) Yost, Fred - T (1950) Young, Bob - C (1962) Young, Ray - (1960) - ZZZ -Zachary, Ralph - E (1953) Zajonc, Larry - LB (1973, 74) Zanotto, Al - DL (1976) Zavala, Philip - P (2008, 09) Zeising, Dave - OT (1989, 90, 91, 92) Zentner, Jeff - OG (1988) Zermino, Ralph - DL (1973, 74, 75) Zerr, Blair - RB (1990, 91) Zetterquist, Herman - H (1937, 38, 39) Zimmerman, Dick - E (1951) Zimmerman, Fred - (1922, 23) Zimmerman, Leroy - F (1937, 38, 39) Zizzo, Tony - LB (2012, 13) Zorn, Ben - LS (2010, 11)

Additions or corrections can be emailed to Lawrence Fan, San José State University, Athletics Media Relations Director, at lawrence.fan@sjsu.edu.

> David Quessenberry - 2012 Travis Raciti - 2013 Rick Rasnick - 1980 James Richburg - 1977 Scott Rislov - 2003 Rayford Roberson - 1978 Dale Rogers - 2004 Ed Siegwart - 1978 Dario "Si" Simoni - 1934 Jim Singleton - 1993 Rufus Skillern - 2005 Keith Smith - 2013 Ezekiel Staples - 2005 Scott Swall - 1988 Jay Taylor - 1988 George Terry - 1946 Larry Thompson - 2001 Adam Tafralis - 2007 Paul Thompson - 1924, 1925 Bob Titchenal - 1939 Nick Trammer - 1992 LaMons Walker - 2003 Patrick Walsh - 1994 Anthony Washington - 1992 Ed Wenberg - 1940 Lyle West - 1998 Deonce Whitaker - 2001 Wayne Woodard - 1986 Tuati Wooden - 2003 Jack Wool - 1931 Wilbur Wool - 1942 Jeff Wucinich - 1999

Spartan Stadium Ring Of Honor





Louie Wright (left) was the first Spartan chosen in the first round of a NFL draft.



Bill Walsh (right) won post-season games at the college level and in the NFL.



Steve DeBerg (right) was a NFL quarterback for 17 seasons.



Star quarterback Jeff Garcia (left) joined the Ring of Honor in 2001.



Gerald Willhite (right) was one of the nation's best all-purpose tailbacks in the 1980s.



Dick Vermeil coached the Philadelphia Eagles and the St. Louis Rams to the Super Bowl.



Bob Bronzan is the only known coach to have coached two Super Bowl-winning coaches – Bill Walsh and Dick Vermeil.



Jack Elway was the first coach to lead the Spartans to wins over Stanford and California in the same season.



John Ralston is a member of the College Football Hall of Fame.



Claude Gilbert (left) is the only football player to earn a varsity letter, and serve San José State as team captain, assistant coach and head coach.

Honorees

Bob Bronzan (1937-39 player, 1946-49 asst. coach, 1950-56 head coach, 1961-71 athletics director)

Steve DeBerg, QB (1975-76)

Coach Jack Elway (1979-83)

Jeff Garcia, QB (1991-93)

Claude Gilbert (1957-58 player, 1958 team captain, 1981-83 asst. coach, 1984-89 head coach)

Coach John Ralston (1993-96)

Dick Vermeil, QB (1956-57)

Bill Walsh, E (1952-53)

Pop Warner 1939-40 advisory coach

Gerald Willhite, TB (1980-81)

Louie Wright, CB (1974-75)



Academic Award Winners

Academic All-America selections

- 1967 Al Saunders, DB, honorable mention
- 1967 Danny Anderson, DB, honorable mention
- 1975 Tim Toews, OG, first team
- 1981 Steve Clarkson, QB, second team
- 1982 Steve Clarkson, QB, honorable mention
- 2004 Kinji Green, DT, All-District VIII team
- 2005 Kinji Green, DT, All-District VIII team
- 2012 Travis Johnson, DL, second team



Tim Toews



Steve Clarkson



Travis Johnson

National Football Foundation Hampshire Honor Society

2012 - Travis Johnson

2013 - Nicholas Kaspar, Jon Meyer

1991 - Paul Franklin, CB

Academic all-conference selections

(1987-1996 – Big West Conference) Top male student-athlete

1987 - Wayne Woodard, DT

1994 - John Cotti, OT

1996 - Carl Dean, QB

(1996-2012 - Western Athletic Conference)

Austin Carter, CB

2007

1996 Carl Dean, QB Joe Furlow, PK

1997 James Ditch, DE Josh Parry, LB Jason Santos, OG

1999 Josh Parry, LB Tim Provost, OT

2000 Josh Parry, LB Tuati Wooden, WR

2001 Tuati Wooden, WR

2002 Kinji Green, DT Scott Rislov, QB

2003 Jeff Carr, PK Kinji Green, DT Zack Rance, S Jeff Carr, PK Kinji Green, DT Ezekiel Staples, LB John Booker, OG James T. Callier, FB Matt Castelo, LB

Scott Rislov, QB

2004

Ezekiel Staples, LB

2005 David Giesen, OG Bobby Godinez, S Kinji Green, DT Ezekiel Staples, LB Chris Reese, LB

Jared Strubeck, PK 2006 Jason Cain, TE Dante Collins, RB David Giesen, OG Aaron Gilbert, DT Grant Izokovic, LS Travis Jones, LB Nick Marchini, TE Chris Reese, LB Dante Collins, RB Myles Eden, QB David Giesen, OG Aaron Gilbert, DT Carl Ihenacho, DE Travis Jones, LB Mohamed Marah, RB Nick Marchini, TE Devin Newsome, CB Liam Smith, DE Braden Storaasli, LB Terrance Williams, WR Justin Willis, DT

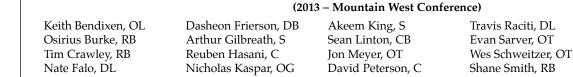
2008 Eric Bucholz, LB Austin Carter, CB Myles Eden, QB Pablo Garcia, DT Aaron Gilbert, DT Ralph Johnson, CB Travis Jones, LB Mohamed Marah, DE Justin Paysinger, C Liam Smith, DE Braden Storaasli, LB 2009 Eric Bucholz, LB Tyler Cope, PK Carl Ihenacho, DE Travis Johnson, DE Travis Jones, LB Fred Koloto, OT Manu Ngatikaura, S James Orth, S Ryan Otten, TE Patrick Perry, RB Ray Rodriguez, DT/TE Liam Smith, DE Braden Storaasli, LB

Matt Wigley, LS

2010 Vince Buhagiar, LB Matt Faulkner, QB Pablo Garcia, DT Travis Johnson, DE Nicholas Kaspar, OG Jacob Orth, OG Keith Smith, LB

2011 Vince Buhagiar, LB Matt Faulkner, QB Pompey Festejo, LB Pablo Garcia, DT Josh Harrison, WR Travis Johnson, DE Nicholas Kaspar, OG Mohamed Marah, DE Travis Raciti, DT Robbie Reed, C Ben Thompson, RB Peter Tuitupou, TE Ben Zorn, LS

2012 Vince Buhagiar, LB David Catalano, DL Jeff Grattan, OG Reuben Hasani, C Travis Johnson, DL Nicholas Kaspar, OG Akeem King, S Jon Meyer, OT Travis Raciti, DL Wes Schweitzer, OT Peter Tuitupou, TE



132

GAMES PLAYED

Career:

53, by Dominique Hunsucker (2006-10)

RUSHING MOST ATTEMPTS

Game:

43 (286 yards), by Nathan DuPree at UNLV, (10-31-92),

43 (253 yards), by Sheldon Canley at UNLV, (9-22-90).

Season:

- 296 (1,248 yards), by Sheldon Canley (1990). Career:
- 602 (3,515 yards), by Deoncé Whitaker (1998-01).

AVERAGE ATTEMPTS PER GAME

Season:

- 26.9 (296 in 11 games), by Sheldon Canley (1990). Career:
- 24.1 (530 in 22 games), by Gerald Willhite (1980-81).

MOST RUSHING YARDS GAINED

Game:

- 286 (43 attempts), by Nathan DuPree at UNLV, (10-31-92).
- Game, Freshman: 187 (28 attempts), by Jarrod Lawson
- at UNLV, (11-02-13). Game, Opponent:
- 300 (23 attempts), by LaDainian Tomlinson, TCU, (10-9-99).

Bowl Game:

- 164 (23 attempts), by Sheldon Canley vs. Central Michigan (California Raisin Bowl - 12-8-90). Season:
- 1,577 (224 attempts), by Deoncé Whitaker (2000). Season, Freshman:
- 788 (164 attempts), by Jarrod Lawson (2013). Career:

3,515 (602 attempts), by Deoncé Whitaker (1998-99-00-01).

MOST RUSHING YARDS BY A QUARTERBACK

Game:

- 117 (8 attempts), by Doug Allen at Fresno State, (10-12-85).
- Season:
- 359 (119 attempts), by Jeff Garcia (1993).
- Career:

729 (259 attempts), by Jeff Garcia, (1991-92-93).

MOST GAMES GAINING 100 YARDS RUSHING Season:

8, by Deoncé Whitaker (2000).

Career:

15, by Deoncé Whitaker (1998-99-2000-01).

MOST CONSECUTIVE GAMES GAINING 100 YARDS RUSHING

5, by Deoncé Whitaker (Oct. 14, Oct. 21, Oct. 28, Nov. 4, Nov. 18, 2000).

MOST GAMES GAINING 200 YARDS RUSHING Season:

www.sjsuspartans.com

3, by Deoncé Whitaker (2000).

Career:

4, by Deoncé Whitaker (1998-99-2000-01).

MOST CONSECUTIVE GAMES GAINING 200 YARDS RUSHING

2, by Kevin Cole (Nov. 18, Dec. 2, 1978).

AVERAGE YARDS GAINED PER GAME Season:

157.7 (1,577 yards in 10 games), by Deoncé Whitaker (2000).

Career:

107.5 (2,364 yards in 22 games), by Gerald Willhite (1980-81).

AVERAGE YARDS PER ATTEMPT

Game: (Minimum of 10 attempts) 19.6 (196 yards on 10 attempts), by Lamar Ferguson vs. Tulsa, (10-27-01).

- (Minimum of 20 attempts)
- 12.1 (254 yards on 21 attempts), by Deoncé Whitaker at Stanford, (9-9-00).
 - (Minimum of 30 attempts)
- 8.2 (278 yards on 34 attempts), by Deoncé Whitaker at Hawai'i, (10-28-00).
- Season: (Minimum of 80 attempts), 7.24 (688 yards on 89 attempts), by Harry Russell (1949).

(Minimum of 100 attempts) 6.97 (830 yards on 119 attempts), by Harry Beck (1950).

(Minimum of 200 attempts) 7.04 (1,577 yards on 224 attempts), by Deoncé Whitaker (2000).

Career: (Minimum of 300 attempts) 5.83 (3,515 yards on 602 attempts), by Deoncé Whitaker (1998-99-00-01).

MOST TOUCHDOWNS SCORED BY RUSHING Game:

- 4, by Lamar Ferguson, at Illinois (9-21-02),
 4, by Jarmar Julien, vs. Tulsa, (10-27-01), at Nevada, (10-28-00),
- 4, by Deoncé Whitaker, vs. UTEP, (10-14-00), vs. Saint Mary's, (9-18-99),
- 4, by Nathan DuPree, at Pacific, (11-14-92),
- 4, by Johnny Johnson, Jr.,
- at New Mexico State (9-3-88),
- 4, by Joe Ulm, at Brigham Young, (9-25-53),4, by Dick Stults, vs. Brigham Young, (11-7-52).
- Game, Opponent:
- 7, by Keenan Reynolds, Navy (11-21-13). Season:
- 15, by Deoncé Whitaker (2000),
- 15, by Johnny Johnson, Jr. (1988).
- Career:
- 33, by Deoncé Whitaker (1998-99-00-01).

MOST GAMES RUSHING FOR A TOUCHDOWN Season:

- 10, by Kenny Jackson (1987).
- Career:
- 21, by Deoncé Whitaker (1998-99-2000-01).

MOST CONSECUTIVE GAMES RUSHING FOR A TOUCHDOWN

Season:

Individual Records

- 5, by Brandon Rutley (2011),
- 5, by Deoncé Whitaker, (2000),
- 5, by Deoncé Whitaker (1998),
- 5, by Sheldon Canley (1989),
- 5, by Johnny Johnson, Jr. (1988).

MOST TOUCHDOWNS SCORED RUSHING BY A QUARTERBACK:

Game:

- 3, by Kyle Reed, vs. San Diego State (9-13-08), 3, by Bob Frasco, vs. Southwestern Louisiana (11-26-83).
- Game, Opponent:
- 7, by Keenan Reynolds, Navy (11-21-13).
- Season:
 - 7, by Jeff Garcia (1992),
 - 7, by Roger Proffitt (1975).
 - Career:
 - 15, by Jeff Garcia (1991-92-93).

RUSHING FOR 1,000 YARDS & 50 RECEPTIONS IN A SEASON

- 1,219 rushing & 62 receptions by Johnny Johnson, Jr. (1988),
- 1,135 rushing & 52 receptions by Kenny Jackson (1986),
- 1,193 rushing & 72 receptions by Gerald Willhite (1981),
- 1,210 rushing & 55 receptions by Gerald Willhite (1980).

PASSING

66 (28 completions), by Scott Rislov

75 (44 completions), by Colt Brennan,

62 (43 completions), by Steve Clarkson

vs. Toledo, (California Bowl - 12-19-81).

1,118 (600 completions), by Ed Luther

HIGHEST PERCENTAGE OF PASS

487 (312 completions), by David Fales (2013).

(Minimum of 15 attempts)

88.5 (23 of 26), by Kyle Reed vs. Stanford,

81.8 (36 of 44), by Scott Rislov at Ohio State

87.5 (14 of 16), by Adam Tafralis vs. Stanford,

(Minimum of 25 attempts)

(Minimum of 35 attempts)

(Minimum of 45 attempts) 82.2 (37 of 45), by David Fales vs. Fresno State

133

MOST ATTEMPTS

Game, Opponent:

Bowl Game:

Season:

Career:

Game:

at Stanford (9-6-03).

Hawai'i (10-12-07).

(1976-77-78-79).

COMPLETIONS

(9-9-06).

(9-20-08)

(10-12-02).

(11-29-13).

Game:



Individual Records

Game, Opponent: 87.5 (21 of 24), by Riley Nelson, Utah State (10-14-06).Bowl Game: 76.7 (33 of 43), by David Fales vs. Bowling Green (Military Bowl - 12-27-12). Season: 72.5 (327 of 451), by David Fales (2012). Career: 68.1 (639 of 938), by David Fales (2012-13). COMPLETING 80 PERCENT OR MORE OF ONE'S PASSES IN A GAME Season: 3, by Adam Tafralis (2006). Career: 4 (3 in 2006, 1 in 2007), by Adam Tafralis (2004-05-06-07). COMPLETING 60 PERCENT OR MORE OF ONE'S PASSES IN A SEASON Career: 2 (2012, 2013) by David Fales (2012-13), 2 (2006, 2007), by Adam Tafralis (2004-05-06-07) MOST PASSES COMPLETED Game: 42 (56 attempts), by David Fales vs. Navy (11-22-13). Game, Opponent: 44 (75 attempts), by Colt Brennan, Hawai'i (10-12-07). Bowl Game: 43 (62 attempts), by Steve Clarkson vs. Toledo (California Bowl - 12-19-81). Season: 327 (451 attempts), by David Fales (2012). Career:

639 (938 attempts), by David Fales (2012-13).

MOST PASSES COMPLETED CONSECUTIVELY Game:

15 (first 15 attempts of the game), by Kyle Reed vs. Stanford, (9-20-08).

MOST YARDS GAINED PASSING

Game:

547 (37 of 45), by David Fales vs. Fresno State (11-29-13).

Game, Opponent: 560 (32 of 44), by Bryant Moniz, Hawai'i (11-20-10).

Bowl Game: 467 (43 of 62), by Steve Clarkson

vs. Toledo (California Bowl, 12-19-81).

Season:

4,193 (327 of 451), by David Fales (2012). Career:

8,382 (639 of 938) by David Fales (2012-13)

MOST GAMES PASSING FOR 300 or MORE YARDS

Season: 9, by David Fales (2013). Career: 16, by David Fales (2012-13).

MOST GAMES PASSING FOR 400 or MORE YARDS

Season: 5, by David Fales (2013). Career: 6, by David Fales (2012-13). **MOST CONSECUTIVE GAMES PASSING FOR** 400 or MORE YARDS 2, by David Fales (Oct. 12 & Oct. 26, 2013), 2, by David Fales (Nov. 22 & Nov. 29, 2013). **MOST PASSING TOUCHDOWNS** Game: 7, by Scott Rislov at UTEP (11-8-03). Game, Opponent: 5, by Ryan Dinwiddie, Boise State (10-24-03), 5, by Luke McCown, Louisiana Tech (10-6-01).

Bowl Game:
3, by Steve Clarkson vs. Toledo (California Raisin Bowl - 12-19-81),
3, by Mike Perez vs. Miami (Ohio) (California Bowl - 12-13-86),
3, by Adam Tafralis vs. New Mexico (New Mexico Bowl - 12-23-06).

Season:

33, by David Fales (2013)

33, by David Fales (2012). Career:

66, by David fales (2012-13).

LONGEST PASSING TOUCHDOWN

95 yards, by Matt Veatch to Byron Jackson at Minnesota, (9-14-91).

LONGEST PASSING TOUCHDOWN BY A NON-QUARTERBACK

84 yards, by wide receiver Tim Kearse to Tony Smith at Stanford, (9-18-82).

MOST INTERCEPTIONS THROWN Game:

6, by Ivan Lippi vs. Fresno State, (11-21-70),
6, by Pat Casey vs. New Mexico, (11-1-69),
6, by Ken Berry at Fresno State, (11-20-65).
Bowl Game:
5, by Steve Clarkson vs. Toledo,
(California Bowl - 12-19-81).
Season:
24, by Steve Clarkson (1981),
24, by Craig Kimball (1972).
Career:
57, by Craig Kimball (1972-73-74).

FEWEST INTERCEPTIONS THROWN
Season:

(Minimum of 100 attempts)

1 (1 in 124 attempts), by Bob Frasco (1983). (Minimum of 400 attempts) 5 (5 in 437 attempts), by Scott Rislov (2003). Career: (Minimum of 500 attempts) 12 (12 in 511 attempts), by Bob Frasco (1983-84). (Minimum of 750 attempts)

19 (19 in 886 attempts), by Scott Rislov (2002-03).

PASSING EFFICIENCY

Game: (Minimum of 15 attempts) 298.02, by Marcus Arroyo vs. Nevada (11-10-01). Bowl Game: (Minimum of 15 attempts) 213.63, by Adam Tafralis vs. New Mexico (New Mexico Bowl - 12-23-06). Season: (Minimum of 15 attempts per

game played)

170.76, by David Fales (2012). Career: (Minimum of 300 passing attempts) 161.7, by David Fales (2012-13).

TOTAL OFFENSE

MOST PLAYS

Game: 67 (1 rushing, 66 passing) by Scott Rislov at Stanford, (9-6-03).

Bowl Game

68 (6 rushing, 62 passing), by Steve Clarkson vs. Toledo, (California Bowl - 12-19-81).

Season:

535 (48 rushing, 487 passing), by David Fales (2013).

Career:

1,405 (518 rushing, 887 passing), by Jeff Garcia (1991-92-93).

MOST YARDS GAINED

Game:

580 (33 rushing, 547 passing), by David Fales vs. Fresno State, (11-29-13).

Bowl Game:

464 (minus-3 rushing, 467 passing), by Steve

Clarkson vs. Toledo, (California Bowl - 12-19-81). Season:

4,196 (7 rushing, 4,189 passing), by David Fales (2013).

Career:

8,250 (minus-132 rushing, 8,382 passing), by David Fales (2012-13).

AVERAGE YARDS PER GAME

Season:

349.7 (4,196 yards in 12 games), by David Fales (2013).

Career:

330.0 (8,250 yards in 25 games), by David Fales (2012-13).

AVERAGE YARDS GAINED PER PLAY

Game: (Minimum of 20 plays) 19.6 (333 yards on 21 plays), by Dale Rogers vs. Rice, (10-2-04).

- Season: (Minimum of 1,000 yards)
- 8.2 (4,054 on 493 plays), by David Fales (2012). Career: (Minimum of 4,000 yards & 600 plays)

8.1 (8,250 yards on 1,018 plays), by David Fales (2012-13).

MOST TOUCHDOWNS SCORED AND RESPONSIBLE FOR

Game:

7 (passed for 7), by Scott Rislov at UTEP, (11-8-03), 7 (scored 1 and passed for 6), by David Fales, vs.

Fresno State, (11-29-13).

Season:

35 (scored 2 and passed for 33), by David Fales (2013).



Career:

68 (scored 12 and passed for 56), by Steve Clarkson (1979-80-81-82), 68 (scored 2 and passed for 66), by David Fales (2012-13).

PASS RECEIVING

MOST RECEPTIONS

Game:

- 15 (179 yards), by Tuati Wooden, vs. Tulsa (11-22-03), 15 (255 yards), by Steven Pulley, at Stanford
- (10-2-99), 15 (203 yards), by Guy Liggins, vs. Fresno State, (10-4-86).

Game, Opponent:

- 16 (133 yards), by Paul Dombrowski, New Mexico State (11-19-05).
- Bowl Game:

18 (124 yards), by Gerald Willhite vs. Toledo, (12-19-81).

Season:

89 (886 yards) by Noel Grigsby (2011).

Career:

248 (3,087 yards) by Chandler Jones (2010-13).

MOST CONSECUTIVE GAMES WITH A RECEPTION

Career:

36 (40 games played), by Noel Grigsby (2010-13).

MOST CONSECUTIVE GAMES WITH 10 or MORE RECEPTIONS

Season:

- 2, Tyler Winston (2013),
- 2, Noel Grigsby (2011),
- 2, Kevin Jurovich (2007).

MOST GAMES WITH 10 or MORE RECEPTIONS Season:

4, Kevin Jurovich (2007).

Career:

5, Kevin Jurovich (2006-07-08-09).

MOST SEASONS WITH 50 or MORE RECEPTIONS

4, Chandler Jones (54 in 2010, 61 in 2011, 54 in 2012, 79 in 2013).

MOST SEASONS WITH 60 or MORE RECEPTIONS

- 2, Chander Jones (61 in 2011, 79 in 2013),
- 2, Noel Grigsby (89 in 2011, 82 in 2012),
- 2, Kevin Jurovich (85 in 2007, 60 in 2009),
- 2, Guy Liggins (72 in 1986, 77 in 1987).

MOST YARDS RECEIVING

Game:

- 269 (9 receptions), by Edell Shepherd vs. Nevada, (11-10-01).
- Game, Freshman:
 - 185 (7 receptions), by Noel Grigsby vs. Utah State, (11-13-10).

Game, Opponent:

326 (12 receptions), by Nate Burleson, Nevada, (11-10-01).

www.sjsuspartans.com

Bowl Game:

152 (9 receptions), by Mervyn Fernandez vs. Toledo, (California Raisin Bowl, 12-19-81). Season:

1,500 (82 receptions), by Edell Shepherd (2001). Career:

3,121 (237 receptions), by Noel Grigsby (2010-11-12-13).

MOST YARDS RECEIVING BY A TIGHT END Game:

120 (6 receptions), by Ryan Otten vs. Louisiana Tech, (11-27-11).

Game, Freshman:

119 (6 receptions), by Billy Freeman at Colorado State, (10-12-13).

Season:

739 (52 receptions), by Ryan Otten (2011). Career:

1,760 (126 receptions), by Ryan Otten (2009-10-11-12).

MOST 100-YARD RECEIVING GAMES

- Season:
 - 7, by Chandler Jones (2013), 7, by Edell Shepherd, (2001).
- Career:

11, by Noel Grigsby (2010-11-12-13).

MOST CONSECUTIVE 100-YARD RECEIVING GAMES

Season:

- 3, by Tyler Winston (2013),
- 3, by Noel Grigsby (2012),
- 3, by Kevin Jurovich (2007, 2009),
- 3, by Edell Shepherd, (2001),
- 3, by Guy Liggins (1987).

MOST TOUCHDOWNS RECEIVING

- Game:
 - 3, by Chandler Jones,
 - vs. Fresno State, (11-29-13), vs. Wyoming, (10-26-13),
 - vs. Minnesota, (9-21-13).
 - 3, by Jalal Beauchman, vs. Louisiana Tech, (11-27-10),
 - 3, by James Jones, at Washington, (9-2-06),
 - 3, by Courtney Anderson, at UTEP, (11-8-03),
 - 3, by Edell Shepherd, vs. Nevada, (11-10-01),
 - 3, by Oliver Newell,
 - at UNLV, (11-22-97), vs. Hawai'i (11-15-97),
 - vs. Colorado State (10-11-97),
 - 3, by Tony Smith at California, (9-29-84),
 - 3, by Ken Taylor vs. Santa Clara, (11-16-82),
 - 3, by Tim Kearse at Stanford, (9-18-82),
- 3, by Stacey Bailey at Fresno State, (10-3-81),
- 3, by Mervyn Fernandez at Fresno State (10-3-81),
- 3, by Gerald Willhite at California, (9-26-81),
- 3, by Mark Nichols at CS Long Beach, (10-27-79),
- 3, by Rick Parma at Pacific, (11-11-78).
- Game, Opponent:
 - 3, by Jeb Putzier, Boise State (11-17-01),
 - 3, by Ryan Dennard, Arizona State (9-29-01),
 - 3, by Alex Van Dyke, Nevada (11-18-95).
- Bowl Game:

3, by Mervyn Fernandez vs. Toledo, (12-19-81).

Season:

- 15, by Chandler Jones (2013).
- Career: 29, by Chandler Jones (2010-13).

MOST CONSECUTIVE GAMES WITH A

TOUCHDOWN RECEPTION

5, by Chandler Jones (2013).

ALL-PURPOSE RUNNING

Game: 355 (80 rushing, 201 receiving, 10 punt returns, 64 kickoff returns), by Charles Pauley, vs. Nevada, (11-10-01).

243 (164 rushing, 44 receiving, 35 kickoff returns),

2,513 (1,201 rushing, 353 receiving, 959 kickoff

5,596 (3,515 rushing, 225 receiving, 1,856 all

SCORING

18, by Deoncé Whitaker, vs. Saint Mary's (9-18-99,

30 (5 touchdowns), by Deoncé Whitaker, vs. Saint

42 (7 touchdowns), by Keenan Reynolds, Navy

Fernandez, vs. Toledo (California Bowl, 12-19-81).

238, by Jared Strubeck (61 in 2005, 63 in 2006, 52 in

20 (3 touchdowns, 1 2-pt. PAT), by Mervyn

MOST SEASONS SCORING 100 OR MORE

2, by Austin Lopez (105 in 2012, 205 in 2013).

5, by Deoncé Whitaker vs. Saint Mary's (9-18-99).

135

116, by Johnny Johnson, Jr. (1988).

MOST TOUCHDOWNS SCORED

19, by Johnny Johnson, Jr. (1988).

36, by Deoncé Whitaker (1998-99-00-01).

returns), by Deoncé Whitaker (1998-01).

by Sheldon Canley vs. Central Michigan,

(California Raisin Bowl, 12-8-90).

returns), by Sheldon Canley (1989).

MOST POINTS SCORED

(10-28-00, 4th quarter),

(11-6-99, 4th quarter),

1st quarter).

Quarter, Opponent:

(11-21-13, overtime)

Mary's (9-18-99).

2007, 62 in 2008).

Game, Opponent:

11-21-13).

Bowl Game:

Season.

Career:

POINTS

Game:

Season

Career:

18, by Jarmar Julien, at Nevada

18, by Keenan Reynolds, Navy

18, by Casey Le Blanc, vs. Hawai'i

Bowl Game:

Season:

Career:

Ouarter:

Game[.]



Individual Records

MOST WAYS TO SCORE A TOUCHDOWN Game:

3 (rushing, receiving, fumble return), by Chandler Jones (10-14-11).

Career:

5 (rushing, receiving, kickoff return, interception return, punt return), by Trestin George (eight TD's in 2002-03-04-05),

5 (rushing, receiving, kickoff return, interception return, punt return), by Walt Roberts (13 TD's in 1961-62-63).

MOST FIELD GOALS MADE

Game:

4, by Austin Lopez at Navy (9-22-12), 4, by Jens Alvernik (11-12-11). Game, Opponent:

5, by Dene Garner, Utah State (9-21-85), 5, by Rafael Septien, Louisiana-Lafayette (11-22-74).

Season:

22 (22 of 27), by Austin Lopez (2013). Career:

43 (43 of 72), by Jared Strubeck (2005-06-07-08).

MOST CONSECUTIVE FIELD GOALS MADE Game:

4, by Austin Lopez at Navy (9-22-12), 4, by Jens Alvernik at Utah State (11-12-11). Season:

17, by Austin Lopez (2012).

Career:

23, by Austin Lopez (17 in 2012, 6 in 2013).

MOST CONSECUTIVE FIELD GOALS MADE AT THE START OF A CAREER

23, by Austin Lopez (17 in 2012, 6 in 2013).

BEST FIELD GOAL PERCENTAGE

Game:

100.0 % (4 of 4), by Austin Lopez at Navy (9-22-12).

Season: 100.0%, (17 of 17), by Austin Lopez (2012).

LONGEST FIELD GOAL MADE

Game:

60 yards by Joe Nedney at Wyoming, (10-3-92).

MOST FIELD GOALS MADE 50 OR MORE YARDS

Game:

1, by several, last by Austin Lopez, 50 yards, at Nevada (11-16-13).

Season:

2, by Austin Lopez (2013),

2, by Tony Brown (1985).

Career:

2, by Austin Lopez (2012-13), 2, by Tony Brown (1984-85).

MOST FIELD GOALS MADE 40 OR MORE YARDS

Game:

136

3, by Austin Lopez, 47 yards, 1st quarter, 44 yards, 2nd quarter & 50 yards, 2nd quarter, at Nevada (11-16-13).

Season:

10 (10-of-12), by Austin Lopez (2013).

Career:

15 (15-of-29), by Jared Strubeck (2005-06-07-08).

MOST KICKING PAT'S

Game: 10 (10 of 10), Jeff Carr vs. Rice (10-2-04). Game, Opponent: 10 (10 of 10), Tyler Jones, Boise State (10-24-03). Season: 54 (54 of 57), by Austin Lopez (2012). Career: 139 (139 of 153), by Mike Berg (1979-80-81-82).

MOST CONSECUTIVE KICKING PAT'S

Game: 10 (10 of 10), Jeff Carr vs. Rice (10-2-04). Game, Opponent: 10 (10 of 10), Tyler Jones, Boise State (10-24-03). Season: 40 (40 of 40) by Jeff Carr (2004). Career: 52 (12 in 2003, 40 in 2004), by Jeff Carr (2003-04).

BEST PAT PERCENTAGE

Game: 100.0 %, (10 of 10), by Jeff Carr vs. Rice (10-2-04). Season:

100.0%, (40 of 40) by Jeff Carr (2004), 100.0%, (33 of 33) by David Silberstein (1998), 100.0%, (28 of 28) by David Bowen (1990).

MOST KICK SCORING POINTS

Game:

16 (3 FG's, 7 PAT's), by Joe Nedney vs. Pacific, (10-19-91). Season:

105, by Austin Lopez (2013), 105, by Austin Lopez (2012).

Career:

238, by Jared Strubeck (2005-06-07-08).

MOST 2-POINT PAT'S

Game:

2, by Tim Crawley, vs. Wyoming (10-26-13),

- 2, by Walt Roberts, vs. Pacific (11-30-63),
- 2, by Ken Berry, at Fresno State (11-16-63),
- 2, by Bob Bonds, at Fresno State (11-16-63).

PUNTING

MOST PUNTS Game:

17 (630 yards), by Jim Vernes at Wyoming, (10-25-69).

Season:

82 (3,105 yards), by Joe Hicks (1972).

Career:

249 (9,669 yards), by Jeff Cunningham (1973-74-75-76).

MOST PUNTING YARDS

Game:

630 yards (17 punts), by Jim Vernes at Wyoming, (10-25-69).

Season: 3,105 yards (82 punts), by Joe Hicks (1972).

Career:

9,747 yards (243 punts), by Waylon Prather (2004-05-06-07).

AVERAGE YARDS PER PUNT

Game: (Minimum of 5) 58.6 (341 yards on 5 punts), by Harrison Waid at Colorado State, (10-1-11).

Season: (Minimum of 40) 44.0 (2,510 yards on 57 punts), by Tim Morgan

(1999). Career: (Minimum of 80) 43.1 (9,485 yards on 220 punts), by Harrison Waid (2010-11-12-13)

LONGEST PUNT

80 yards, by Leroy Zimmerman vs. UC Santa Barbara, (10-14-38).

MOST PUNTS 60 OR MORE YARDS

Game: 3 (71, 74, 72), by Joe Furlow at Air Force, (8-31-96).

Season: 7, by Joe Furlow (1996).

PUNT RETURNS

MOST PUNT RETURNS

Game:

9 (45 yards), by Scott Wells vs. UNLV (10-15-88). Season:

46 (265 yards), by Scott Wells (1988). Career:

83 (493 yards), by K.C. Clark (1983-84-85-86). MOST PUNT RETURN YARDAGE

Game:

150 (7 returns) by Omarr Smith at UTEP, (10-18-97). Season:

366 yards (37 returns) by Heshimu Colar (1990). Career:

575 (60 returns) by Jimmie Lassiter (1970-71-72).

MOST PUNTS RETURNED FOR A TOUCHDOWN

Game:

1, by several, last by Dwight Lowery vs. Hawai'i, (10-12-07).

LONGEST PUNT RETURN FOR A TOUCHDOWN

KICKOFF RETURNS

9 (149 yards), by Sheldon Canley at Miami (Fla.),

51 (1,214 yards), by Deoncé Whitaker (1998).

82 (1,800 yards), by Brandon Rutley (2008-09-10-

91 yards by Jerry Colletto at Oregon, (11-2-63).

Season:

1, last by Dwight Lowery (2007).

2, by Omarr Smith (1997-98),

MOST KICKOFF RETURNS

2, by Jimmie Lassiter (1970-72).

Career:

Game:

Season

Career:

11).

2014 SAN JOSÉ STATE UNIVERSITY FOOTBALL

(10-14-89).

Individual Records



MOST KICKOFF RETURN YARDAGE Game[.]

205 yards (5 returns), by James Reed vs. Wyoming (10-5-96).

Season:

1,214 yards (51 returns), by Deoncé Whitaker (1998).

Career:

1,837 yards (74 returns), by Deoncé Whitaker (1998-99-00-01).

MOST KICKOFF RETURNS FOR A TOUCH-DOWN

Season.

2, by Tyler Ervin (2012),

2, by Charles Pauley (2002),

2, by Jimmie Lassiter (1970).

Career

3, by Tyler Ervin (2011-12).

LONGEST KICKOFF RETURN FOR A TOUCH-DOWN

102 yards by Jimmie Lassiter at California, (9-25-71), 100 yards by Tim Kearse vs. CS Long Beach, (10-16-82),

100 yards by Bob Triplett at California, (10-2-76).

INTERCEPTION RETURNS

MOST PASS INTERCEPTIONS

Game.

- 3, by Bené Benwikere
- vs. Louisiana Tech (11-24-12),
- 3, by Dwight Lowery vs. Cal Poly (9-23-06),
- 3, by Josh Powell vs. Idaho (11-26-05),
- 3, by Gerald Jones at Stanford (9-14-02),
- 3, by Omarr Smith vs. Hawai'i (11-15-97),
- 3, by Troy Jensen vs. Louisiana Tech, (10-23-93),

3, by Don Dambacher vs. Mexico (9-10-49).

- Game, Opponent:
- 3, by Nate Kvamme, Colorado State (10-11-97). Season:
- 9, by Dwight Lowery (2006).

Career:

- 14, by Bené Benwikere (2010-11-12-13),
- 14, by Gerald Jones (2002-03),
- 14, by Sherman Cocroft (1982-83),
- 14, by Ken Thomas (1979-80-81-82).

MOST CONSECUTIVE GAMES WITH AN INTERCEPTION

- 4, by Bené Benwikere (2013),
- 4, James Orth (2011),
- 4, Dwight Lowery (2006),
- 4, Gerald Jones (2002),
- 4, Sherman Cocroft (1983).

MOST INTERCEPTION YARDAGE

Game:

- 99, by Gerald Jones vs. Nevada, (9-18-03). Game, Opponent:
- 178, by Tommy Williams, Cal State Fullerton (1988).

Season:

178, by Gerald Jones (6 interceptions) (2003).

www.sjsuspartans.com

Career:

391 (14 interceptions), by Ken Thomas (1979-80-81-82).

MOST INTERCEPTIONS RETURNED FOR A TOUCHDOWN

Game:

1, by many, last by Bené Benwikere, vs. Idaho, (11-3-12).

Game, Opponent:

- 2, by Nate Kvamme, Colorado State (10-11-97), 2, by Tommy Williams, Cal State Fullerton (11-12-
- 88).
- Season:
- 3, by Ken Thomas (1979).
- Career:
 - 5, by Ken Thomas (1979-80-81-82).

MOST CONSECUTIVE GAMES RETURNING AN INTERCEPTION FOR A TOUCHDOWN Games:

- 2, by Duke Ihenacho (2008),
- 2, by Jay Taylor (1987),
- 2, by Ken Thomas (1979).

DEFENSE

MOST TOTAL TACKLES

Game:

- 27 (15 primary & 12 assists) by Frank Manumaleuga at Colorado (9-23-78). Game, Opponent:
- 23 (9 unassisted, 14 assisted) by Del Lyles, Utah State (9-28-91).
- Bowl Game:
 - 18 (11 primary & 7 assists) by Matt Castelo vs. New Mexico (New Mexico Bowl, 12-23-06), 18 (12 primary & 6 assists) by Yepi Pauu vs. Eastern Michigan (California Bowl, 12-12-87), 18 (14 primary & 4 assists) by Dave Chaney vs. Memphis State (Pasadena Bowl, 12-18-71).
- Season:

232 (107 primary & 125 assists) by Randy Gill (1977).

Career:

527 (297 primary & 230 assists) by Dave Chaney (1969-70-71).

CONSECUTIVE GAMES WITH 20 OR MORE TACKLES (Since 2000)

2, by Keith Smith (21 at Minnesota, 9-21-13, 20 vs. Utah State, 9-27-13).

MOST PRIMARY TACKLES

Game.

- 21, by Dave Chaney vs. Fresno State, (11-21-70). Game, Opponent:
- 15, by Donnell Porter, UNLV, (10-31-92). Season:
- 125, by Dave Chaney (1970).
- Career:
- 297, by Dave Chaney (1969-70-71).

MOST ASSISTED TACKLES

- Game:
 - 18, by Ezekiel Staples vs. Rice (10-2-04), 18, by Randy Gill at California (10-1-77).
- Game, Opponent:

16, Chris Tsangaris, Long Beach State (9-21-91).

Season

- 125, by Randy Gill (1977).
- Career:
- 242, by Keith Smith (2010-11-12-13).

MOST TACKLES FOR LOSS

24.5, by Bob Overly (1981).

MOST QUARTERBACK SACKS

17.0, by Bob Overly (1981).

MOST FORCED FUMBLES

7, by Philip Perry (2002).

MOST FUMBLES RECOVERED

11, by Carl Ekern (1972-75).

LONGEST FUMBLE RETURN

23, by Omarr Smith (1997).

44, by Omarr Smith (1995-96-97-98).

5, by Rayford Roberson (1976).

11, by Rayford Roberson (1975-78),

95, by Troy Jensen, at Stanford (9-26-92)

MOST PASSES DEFENSED (Interceptions + Passes

5, by Dasheon Frierson, at Hawai'i (10-5-13).

4, by Kevin Millhouse, Hawai'i (11-3-01),

4, by Lawson, Long Beach State (10-13-90).

137

Game:

Season.

Career:

Game:

Season:

Career:

Game:

Bowl Game:

Season:

Season:

Career:

Broken Up)

Game, Opponent:

Game:

Season

Career:

Game, Opponent:

- 6.0, by Travis Johnson, vs. UC Davis (9-7-12), 6.0, by Carl Ihenacho, at New Mexico State (10-18-08)
- 6.0, by Bob Overly, vs. UNLV (9-5-81). Game, Opponent:

5.0, by Dontay Moch, Nevada (10-9-10),

49.0, by Travis Johnson (2009-10-11-12).

4.0, by Travis Johnson, vs. UC Davis (9-7-12),

4.0, by Raymond Bowles, vs. UNLV (11-2-91),

5.0, by Danilo Robinson, Utah State (9-30-95).

4.0, by Travis Johnson, vs. Idaho (11-5-11),

4.0, by Lyneil Mayo, at Stanford (9-30-89).

32.0, by Travis Johnson (2009-10-11-12).

2, by Carl Ihenacho, vs. UC Davis (8-30-08),

2, by Philip Perry, at Washington (9-07-02).

2, by Matt Castelo (New Mexico Bowl, 12-23-06).

2, by Philip Perry, at Hawai'i (11-02-02),

5.0, by Willie Howard, Stanford (10-2-99).



Team Records

WINS

MOST WINS 13 (1939). Season:

MOST CONSECUTIVE WINS

Season:	13 (1939).
Two seasons:	13 (12-4-37 through 11-27-38),
	13 (9-23-40 through 9-26-41).

MOST HOME WINS 10 (1939). Season:

MOST ROAD WINS Season: 7 (7 wins, 0 losses), (1940).

MOST CONSECUTIVE HOME WINS

10 (1939). Season: Two seasons: 16 (9-23-38 through 11-30-39).

MOST CONSECUTIVE ROAD WINS

Season: 7 (1940) Multiple seasons: 11 (9-24-39 through 10-24-41).

RUSHING

MOST ATTEMPTS	
Game:	71, vs. Santa Clara (10-7-50).
Opp., game:	81, by Rice (10-16-99).
Season:	509 (1971).
Opp., season:	606 (1998).

MOST YARDS GAINED RUSHING

Game:	487, vs. UC Santa Barbara
	(10-21-49).
Opp., game:	570, by Rice (10-2-04).
Season:	2,478 (1952).
Opp., season:	3,110 (1998), (2009).

AVERAGE RUSHING YARDS GAINED PER GAME

Season: 275.4 (1952). Opp., season: 259.2 (1998, 2009).

AVERAGE YARDS GAINED PER ATTEMPT

Game:	11.3 (464 yards on 41 attempts),
	vs. Tulsa (10-27-01).
Opp., game:	9.0 (559 yards on 62 attempts),
	by Washington (11-16-96).
Season:	5.6 (1952).
Opp., season:	6.1 (2009).

MOST RUSHING TOUCHDOWNS

Game:	13, vs. Mexico (9-10-49).
Opp., game:	8, by Nevada (11-8-09),
	8, by Boise State (11-13-04),
	8, by Rice (10-2-04).
Season:	41 (1952).
Opp., season:	45 (2005).

PASSING MOST PASSES ATTEMPTED

MODI TABBEB ATTEMITED	
Game:	67, at Stanford (9-6-03).
Opp., game:	75, by Hawai'i (10-12-07).
Bowl game:	63, vs. Toledo (12-19-81).
Season:	496 (2013).
Opp., season:	475 (2002).

MOST PASSES COMPLETED

42, vs. Navy (11-22-13). Game: 44, by Hawai'i (10-12-07). Opp., game: Bowl game: 43, vs. Toledo (12-19-81). 336 (2012). Season:

MOST PASSING YARDS

Game:	577, vs. Fresno State (11-29-13).
Opp., game:	565, by Nevada (11-10-01).
Season:	4,325 (2012).
Opp., season:	3,906 (2002).

AVERAGE PASSING YARDS GAINED PER GAME

Season: 355.9 (2013). Opp., season: 300.5 (2002).

MOST PASSING TOUCHDOWNS

Game:	7, at UTEP (11-8-03),
	7, at Fresno State (10-3-81).
Opp., game:	5, by Fresno State (11-20-99).
Season:	35, (2012, 2013).
Opp., season:	32, (2002).

HIGHEST PERCENTAGE OF PASSES

COMPLETED (Minimum of 20 pass attempts)	
Game:	88.5 (23 of 26), at Stanford (9-20-08).
Opp., game:	83.3 (20 of 24), by California
	(9-7-96).
Season:	71.8 (336 of 468), (2012).
Opp., season:	62.9 (256 of 407), (2005).

MOST PASSES HAD INTERCEPTED

Game:	6, vs. Fresno State (11-21-70),
	6, vs. New Mexico (11-1-69),
	6, at Fresno State (11-20-65).
Season:	30 (1969).
Opp., season:	33 (1949).

FEWEST PASSES HAD INTERCEPTED

Season:	6 (2003).
Opp., season:	6 (1999), (1962), (1956).

TOTAL OFFENSE MOST DI AVS

MOSTFLATS	
Game:	106, at CS Long Beach (10-27-79).
Opp., game:	101, by Hawai'i (10-12-07),
	101, by California (10-6-90).
Season:	974 (1978).
Opp., season:	993 (2002).

MOST YARDS GAINED

Game:	849, vs. Nevada (11-10-01).	
Opp., game:	791, by Nevada (11-10-01).	
Season:	5,919 (2013).	
Opp., season:	6,414 (2002).	

AVERAGE YARDS GAINED PER PLAY

Game:	10.7, at Pacific (11-13-76).
Opp., game:	9.3, by Nevada (11-10-01)
Season:	7.6 (1986).
Opp., season:	6.9 (1996, 2001).

AVERAGE YARDS GAINED PER GAME Se

Season:	493.2 (2013).
Opp., season:	500.8 (2001).

FIRST DOWNS MOST EIDST DOWNS

MOST FIRST DOWNS		
Game:	36, vs. Fresno State (11-29-13).	
Opp., game:	35, by Colorado (9-11-99).	
Season:	295 (2013, 12 games).	
Opp., season:	320 (2002, 13 games).	

FEWEST FIRST DOWNS

Game:	4, at Arizona State (9-15-84).
Opp., game:	4, by UNLV (11-19-88).

SCORING

MOST POINTS	SCORED	
Quarter:	35 (second quarter), at UTEP	
	(11-8-03).	
Opp., quarter:	35 (first quarter), by Baylor	
	(9-10-94).	
Half:	48 (1st half, 13-35), at UTEP	
	(11-8-03).	
Opp., half:	49 (1st half, 35-14), by Baylor	
	(9-10-94).	
Overtime:	14, vs. Navy (11-22-13).	
Overtime, Oppo	nent:	
	20, by Navy (11-22-13).	
Game:	70, vs. Rice (10-2-04),	
	103, vs. Mexico (9-10-49).	
Opp., game:	79, by Stanford Frosh (1923),	
	77, by Boise State (10-24-03).	
Two Consecutiv	e Games:	
	114 - 62, vs. Fresno State (11-29-13)	
	& 52, vs. Navy (11-22-13).	
Two Consecutiv	e Games, Opponent:	
	110 - 52, by Fresno State (11-29-13)	
	& 58, by Navy (11-22-13).	
	103, vs. Mexico (9-10-49).	
Season:	452 (2012, 13 games),	
	457* (1949, 12 games).	
Opp., season:	469 (2005, 11 games).	
MOST TOUCH	DOWNS SCOPED	

MOST TOUCHDOWNS SCORED

Game:	10, vs. Rice (10-2-04),
	10, at UTEP (11-8-03),
	16, vs. Mexico (9-10-49).
Opp., game:	10, by Boise State (10-24-03),
	10, by Stanford (9-21-68).
Season:	57 (17 rushing, 35 passing,
	2 kickoff return, 2 fumble returns,
	1 interception return) (2012),
	71* (1949).
Opp., season:	65 (2005).

* - includes a 103-0 win over the University of Mexico

MOST TOUCHDOWNS SCORED BY RUSHING AND PASSING S

Season:	52 (2012).
Opp., season:	62 (2005).

HIGHEST SCORING TIE

Game:	48-48, vs. Utah State (9-10-79)
-------	---------------------------------

LOWEST SCORING TIE

Game:

0-0, 10 times, last at Fresno State
(11-14-41).

ONE-SIDED WIN		
Game:	59-0, vs. College of Idaho (9-20-37).	
ONE-SIDED I	LOSS	
Game:	79-0, by Stanford Frosh (1923).	
COME-FROM	-BEHIND WIN	
Game:	70-63 (trailed 34-7 in the second	
	quarter), vs. Rice (10-2-04).	
MOST POINT	'S SCORED BY TWO TEAMS	
Quarter:	61 (fourth quarter - San José State 34,	
	Hawai'i 27), (11-5-99).	
Half:	83 (first half - San José State 42,	
	Fresno State 41), (11-29-13).	
Game:	133 (San José State 70, Rice 63),	
	(10-2-04).	
FEWEST POIN	NTS ALLOWED	
Season:	29 (1939).	
FEWEST TOU	CHDOWNS ALLOWED	
Season:	3 (1939).	
MOST SHUT	OUTS	
Season:	8 (1939).	
MOST CONSI	ECUTIVE GAMES SCORING	
	135 (9-23-72 through 9-8-84).	
KICK SCORING		
MOST FIELD	GOALS MADE	
Game:	4, at Navy, (9-29-12)	
	4, at Utah State (11-11-11).	
Opp., game:	5, at Utah State (9-21-85).	
Season:	22 (2013).	
MOST KICKI	NO DATIO	
Game:	10, vs. Rice (10-2-04).	

Game:	10, vs. Rice (10-2-04).
Opp., game:	10, by Boise State (10-24-03)
Season:	54 (2012).
Opp., season:	58 (2005).

CONSECUTIVE KICKING PAT'S

10, vs. Rice (10-2-04).
10, by Boise State (10-24-03).
40, (40 for 40), 2005.
58, (12 for 12, 40 for 40, 6 for 6),
2003-05,
58, (2 for 2, 33 for 33, 23 for 23),
1997-99.

MOST KICK SCORING POINTS

MOST KICK SCOKING POINTS		
Game:	16, vs. Pacific (10-19-91).	
Season:	108 (2012).	

PUNTING

WIOSTTUNIS	
Game:	17 (630 yards), at Wyoming
	(10-25-69).
Season:	85 (3,228 yards), (1972).
Opp., season:	92 (3,677 yards), (1981).

FEWEST PUNTS

MOST PUNTS

Game:	1, last at Fresno State (11-23-01).
Opp., game:	0, last by Brigham Young (10-8-11).

Season:	34 (1,444 yards), (1960).	
Opp., season:	33 (1,356 yards), (2001).	
MOST PUNTING YARDS		
Game:	630 yards (17 punts), at Wyoming	
	(10-25-69).	
Season:	3,233 (78 punts), (1971).	
ΚΙΟΚΟΕΕ ΡΕΤΙΙΡΝΙς		

KICKOFF RETURNS

MOST KICKOFF RETURNS 14 (200 1 \ -+ DVII (11 OF (7

Game:	14 (200 yards) at BYU (11-25-67).
Season:	70 (1,479 yards), (2010).

MOST KICKOFF RETURN YARDAGE

Game:	253 (7 returns) at San Diego State
	(9-22-12).
Opp., game:	208 (5 returns) by UTEP (10-16-01).
Season:	1,479 (70 returns), (2010).

PUNT RETURNS

MOST PUN	I RETURNS
Game:	8 (57 yards) vs. Utah State
	(10-11-86).
Season:	52 (293 yards), (1988).

MOST PUNT RETURN YARDAGE

Game:	150 (7 returns) at UTEP, (10-18-97).
Season:	445 (51 returns), (1990).

DEFENSE

FEWEST YARDS ALLOWED			
Game:	Minus-11 vs. Mexico (12-4-48),		
	5, vs. Texas A&I (9-18-39).		
Opp., game:	39, by Wyoming (10-25-69).		
Season:	927 (1939).		

FEWEST YARDS ALLOWED PER GAME

71.3 (1939). Season:

FEWEST RUSHING YARDS ALLOWED

Game:	Minus-49, vs. San Diego State
	(11-6-71).
Opp., game:	Minus-52, by Wyoming (11-4-67).
Season:	724 (1986).

FEWEST PASSING YARDS ALLOWED

Game:	Minus-25, vs. Fresno State
	(11-24-39).
Opp., game: Season:	3, by Oregon (9-20-75). 727 (1953).
Jeason.	727 (1955).

FEWEST PASSING YARDS ALLOWED PER

GAME	
Season:	8

son:	88 (1953).

INTERCEPTIONS MOST INTERCEPTIONS

Game:	6, vs. Hawai'i (11-15-97),
	6, vs. Louisiana Tech (10-23-83).
Season:	33 (481 yards), (1949).

MOST INTERCEPTION YARDAGE

Game:	153, at SMU (10-7-00).
Opp., game:	205, by CS Fullerton (11-12-88).
Season:	481 (33 interceptions), (1949).

Team Records



INTERCEPTIONS RETURNED FOR A TOUCHDOWN Game: 2, last at New Mexico State (10-18-08). Opp., Game: 2, last by Louisiana Tech

(10-18-08). Season: 6 (2000). FEWEST INTERCEPTIONS 6 (1999), (1962), (1956). Season:

CONSECUTIVE GAMES INTERCEPTING A PASS Team: 13 (10-20-01 through 10-5-02).

OUARTERBACK SACKS

Game:	13, vs. Pacific (11-14-81).
Opp:	13, by Utah State (10-13-12)
Season:	58 (1986).
Season, fewest:	7 (1981).

FUMBLES

MOST FUMBLES

Game:	8, vs. CS Fullerton (10-3-85).
Opp., game:	11, by Arizona State (11-7-70).
Season:	46 (1954).
Opp., season:	44 (1950).

MOST FUMBLES LOST

Game:	5, vs. CS Fullerton (11-15-80),			
	5, at Stanford (9-16-78).			
Opp., game:	8, by Arizona State (11-7-70).			
Season:	27 (1954).			
Opp., season:	27 (1969).			

FEWEST FUMBLES LOST

3 (2007). Season:

www.sjsuspartans.com



Career Leaders

NAME (SEASONS) NO. VDS. V-VG. V-VG. 1 Deoncé Whitaker (1998-0) 602 3,515 5.8 33 2 Sheldon Canley (1988-0) 576 2,513 4.4 25 3 Gerald Willhite (1980-81) 50 2,319 5.5 15 5 Nathan DuPree (1992-93) 20 1,976 5.3 13 6 Rick Kane (1975-76) 371 1,967 5.3 13 7 Kenny Jackson (1986-87) 448 1,903 4.3 25 8 Kevin Cole (1977-78) 404 1,909 4.7 16 9 Johnny Johnson (1982-83) 766 1,700 4.6 21 10 Bobby Johnson (1982-83) 768 8.382 6.60 2 Adam Tafralis (2004-07) 0.03 7.548 52 3 Ed Luther (1976-79) 1,118 600 7.190 4.11 4 Steve Clarkson (1972-82) 961 630 8.420 56 5 Jeff Garcia (1991-93) 887 504 6.545 48 6 Scatt Rislov (2002-03) 886 536 120 10 9 Jordan L	RUSHING – TOT	AL YA	RDS	
602 3,515 5.8 33 2 Sheldon Canley (1988-90)576 2,513 4.4 25 3 Gerald Willhite (1980-81) 530 2,364 4.5 20 4 Yonus Davis (2003-08) 425 2,319 5.5 15 5 Nathan DuPree (1992-93) 372 1,976 5.3 133 7 Kenny Jackson (1986-87) 448 1,905 4.3 25 8 Kevin Cole (1977-78) 404 1,909 4.6 21 10 Bobby Johnson (1982-83) 366 1,700 4.6 21 10 Bobby Johnson (1982-83) 368 8,382 66 2 Adam Tafralis (2004-07)1,027 603 7,548 52 3 Ed Luther (1976-79) 1,118 600 7,190 47 4 Steve Clarkson (1979-82) 961 509 6,842 56 5 Jeff Garcia (1991-93) 887 504 6,545 48 6 Scott Rislov (2002-03) 886 536 6,267 400 7 Mike Perez (1986-87) 792 471 6,194 36 8 Craig Kimball (1972-74) 983 485 6,139<	NAME (SEASONS) NO.	YDS.	AVG.	TDs
2 Sheldon Canley (1988-90)576 2,513 4.4 25 3 Gerald Willhite (1980-81) 530 2,364 4.5 20 4 Yonus Davis (2003-08) 425 2,319 5.5 15 5 Nathan DuPree (1992-93) 372 1,967 5.3 13 7 Kenny Jackson (1986-87) 448 1,935 4.3 25 8 Kevin Cole (1977-78) 404 1,909 4.7 16 9 Johnny Johnson, Sr. (1960-62) - - - - 10 Bobby Johnson (1982-83) 366 1,700 4.6 21 10 Bobby Johnson (1982-83) 361 7,548 52 3 Ed Luther (1976-79) 1,118 600 7,190 47 4 Steve Clarkson (1979-82) 961 509 6,842 56 5 Jeff Garcia (1991-93) 887 504 6,139 50 9 Jordan La Secla (2007-10)716 423 4,863 27 10 Caril Dean (1995-96) 671 373 4,662 24	1 Deoncé Whitaker (1998-01)			
3 Gerald Willhite (1980-81) 530 2,364 4.5 20 4 Yonus Davis (2003-08) 425 2,319 5.5 15 5 Nathan DuPree (1992-93) 372 1,976 5.3 13 6 Rick Kane (1975-76) 371 1,967 5.3 13 7 Kenny Jackson (1986-87) 448 1,935 4.3 25 8 Kevin Cole (1977-78) 404 1,909 4.7 16 9 Johnny Johnson, Sr. (1960-62)	602	3,515	5.8	33
4 Yonus Davis (2003-08) 425 2,319 5.5 15 5 Nathan DuPree (1992-93) 372 1,976 5.3 133 6 Rick Kane (1975-76) 371 1,967 5.3 133 7 Kenny Jackson (1986-87) 448 1,909 4.7 166 9 Johnny Johnson, Sr. (1960-62)	2 Sheldon Canley (1988-90)576	2,513	4.4	25
5 Nathan DuPree (1992-93) 372 1,976 5.3 18 6 Rick Kane (1975-76) 371 1,967 5.3 13 7 Kenny Jackson (1986-87) 448 1,909 4.7 16 9 Johnny Johnson, Sr. (1960–62) 366 1,700 4.6 21 10 Bobby Johnson (1982-83) 356 1,558 4.4 55 PASSING – VEVEVEVEVEVEVEVEVEVEVEVEVEVEVEVEVEVEV	3 Gerald Willhite (1980-81) 530	2,364	4.5	20
5 Nathan DuPree (1992-93) 372 1,976 5.3 18 6 Rick Kane (1975-76) 371 1,967 5.3 13 7 Kenny Jackson (1986-87) 448 1,909 4.7 16 9 Johnny Johnson, Sr. (1960–62) 366 1,700 4.6 21 10 Bobby Johnson (1982-83) 356 1,558 4.4 55 PASSING – VEVEVEVEVEVEVEVEVEVEVEVEVEVEVEVEVEVEV	4 Yonus Davis (2003-08) 425	2,319	5.5	15
7 Kenny Jackson (1986-87) 448 1,935 4.3 25 8 Kevin Cole (1977-78) 404 1,909 4.7 16 9 Johnny Johnson, Sr. (1960-62)		1,976	5.3	18
8 Kevin Cole (1977-78) 404 1,909 4.7 16 9 Johnny Johnson, Sr. (1960-62) 366 1,700 4.6 21 10 Bobby Johnson (1982-83) 356 1,558 4.4 5 PASSING - TOTAL VARUS NAME (SEASONS) PA PC YDS. TDs 1 David Fales (2012-13) 938 639 8,382 66 2 Adam Tafralis (2004-07)1,027 603 7,548 52 3 Ed Luther (1976-79) 1,118 600 7,190 47 4 Steve Clarkson (1979-82) 961 509 6,842 56 5 Jeff Garcia (1991-93) 887 504 6,545 48 6 Scott Rislov (2002-03) 886 536 6,267 40 7 Mike Perez (1986-87) 792 471 6,194 36 8 Craig Kimball (1972-74) 983 485 6,139 50 9 Jordan La Secla (2007-10) 716 423 4,863 27 10 Carl Dean (1995-96) 671 373 4,663 24 A PC INT. TDs <	6 Rick Kane (1975-76) 371	1,967	5.3	13
8 Kevin Cole (1977-78) 404 1,909 4.7 16 9 Johnny Johnson, Sr. (1960-62) 366 1,700 4.6 21 10 Bobby Johnson (1982-83) 356 1,558 4.4 5 PASSING - TOTAL VARUS NAME (SEASONS) PA PC YDS. TDs 1 David Fales (2012-13) 938 639 8,382 66 2 Adam Tafralis (2004-07)1,027 603 7,548 52 3 Ed Luther (1976-79) 1,118 600 7,190 47 4 Steve Clarkson (1979-82) 961 509 6,842 56 5 Jeff Garcia (1991-93) 887 504 6,545 48 6 Scott Rislov (2002-03) 886 536 6,267 40 7 Mike Perez (1986-87) 792 471 6,194 36 8 Craig Kimball (1972-74) 983 485 6,139 50 9 Jordan La Secla (2007-10) 716 423 4,863 27 10 Carl Dean (1995-96) 671 373 4,663 24 A PC INT. TDs <	7 Kenny Jackson (1986-87) 448	1,935	4.3	25
366 1,700 4.6 21 10 Bobby Johnson (1982-83) 356 1,558 4.4 5 PASSING – TOTAL VARDS NAME (SEASONS) PA PC YDS. TDs 1 David Fales (2012-13) 938 639 8,382 66 2 Adam Tafralis (2004-07)1,027 603 7,548 52 3 Ed Luther (1976-79) 1,118 600 7,190 47 4 Steve Clarkson (1979-82) 961 509 6,842 56 5 Jeff Garcia (1991-93) 887 504 6,545 48 6 Scott Rislov (2002-03) 886 536 6,267 40 7 Mike Perez (1986-87) 792 471 6,194 36 8 Craig Kimball (1972-74) 983 485 6,139 50 9 Jordan La Secla (2004-07)1,027 603 29 52 3Ed Luther (1976-79) 1,118 600 52 47 4 Scott Rislov (2002-03) 886 536 19 40 5 Steve Cl		1,909	4.7	16
10 Bobby Johnson (1982-83) 3.56 1,558 4.4 5 PASSING - VULL NAME (SEASONS) PA PC VDS. TDS 1 David Fales (2012-13) 938 639 8,382 66 2 Adam Tafralis (2004-07) 1,027 603 7,548 52 3 Ed Luther (1976-79) 1,118 600 7,100 47 4 Steve Clarkson (1979-82) 961 6,942 56 5 Jeff Garcia (1991-93) 887 504 6,267 40 7 Mike Perez (1986-87) 792 471 6,194 36 8 Craig Kimball (1972-74) 983 485 6,139 50 9 Jordan La Secla (2007-10) 716 423 4,863 27 10 Carl Dean (1995-96) 671 373 4,663 24 1 David Fales (2012-13) 938 639 22 66 2 Adam Tafralis (2004-07) 1,027 603 29 52 3 Ed Luther (1976-79) 1,118 600 52 47 4 Scott Rislov (2002-03) 886 536 19 400 <td>9 Johnny Johnson, Sr. (1960-62)</td> <td></td> <td></td> <td></td>	9 Johnny Johnson, Sr. (1960-62)			
PASSING - UULL VALUE NAME (SEASONS) PA PC VDS. TDs. 1 David Fales (2012-13) 938 639 8,382 66 2 Adam Tafralis (2004-07)1,027 603 7,548 52 3 Ed Luther (1976-79) 1,118 600 7,190 47 4 Steve Clarkson (1979-82) 961 509 6,842 56 5 Ieff Garcia (1991-93) 887 504 6,545 48 6 Scott Rislov (2002-03) 886 536 6,267 40 7 Mike Perez (1986-87) 792 471 6,194 36 8 Craig Kimball (1972-74) 983 485 6,139 50 9 Jordan La Secla (2007-10) 716 423 4,863 27 10 Carl Dean (1995-96) 671 373 4,663 24 1 David Fales (2012-13) 938 639 22 66 2 Adam Tafralis (2004-07)1,027 603 29 52 3 Ed Luther (1976-79) 1,118 600 52 47 4 Scott Rislov (2002-03) 886 536 19 <	366	1,700	4.6	21
NAME (SEASONS) PA PC YDS. TUS 1 David Fales (2012-13) 938 639 8,382 660 2 Adam Tafralis (2004-07) 1.027 603 7,548 523 3 Ed Luther (1976-79) 1,118 600 7,190 474 4 Steve Clarkson (1979-82) 961 509 6,842 566 5 Jeff Garcia (1991-93) 887 504 6,545 486 6 Scott Rislov (2002-03) 886 503 6,139 500 9 Jordan La Secla (2007-10) 716 423 4,663 241 10 Carl Dean (1995-96) 671 373 4,663 241 1 David Fales (2012-13) 938 639 22 666 2 Adam Tafralis (2004-07)1.027 603 29 523 3 Ed Luther (1976-79) 1,118 600 522 474 4 Scott Rislov (2002-03) 886 536 199 401 5 Steve Clarkson (1979-82) 961 509 411 506 6 Jeff Garcia (1991-93)	10 Bobby Johnson (1982-83) 356	1,558	4.4	5
1 David Fales (2012-13) 938 639 8,382 66 2 Adam Tafralis (2004-07)1,027 603 7,548 52 3 Ed Luther (1976-79) 1,118 600 7,190 47 4 Steve Clarkson (1979-82) 961 509 6,842 56 5 Jeff Garcia (1991-93) 887 504 6,545 48 6 Scott Rislov (2002-03) 886 536 6,267 400 7 Mike Perez (1986-87) 792 471 6,194 36 8 Craig Kimball (1972-74) 983 485 6,139 50 9 Jordan La Secla (2007-10) 716 423 4,863 27 10 Carl Dean (1995-96) 671 373 4,663 24 1 David Fales (2012-13) 938 639 22 66 2 Adam Tafralis (2004-07)1,027 603 29 52 3 Ed Luther (1976-79) 1,118 600 52 47 4 Scott Rislov (2002-03) 886 536 19 40 5 Steve Clarkson (1979-82) 961 509 41 56 6 Jeff Garcia (1	PASSING – TOTAL	YARD	s	
2 Adam Tafralis (2004-07)1,027 603 7,548 52 3 Ed Luther (1976-79) 1,118 600 7,190 47 4 Steve Clarkson (1979-82) 961 509 6,842 56 5 Jeff Garcia (1991-93) 887 504 6,545 48 6 Scott Rislov (2002-03) 886 536 6,267 40 7 Mike Perez (1986-87) 792 471 6,194 36 8 Craig Kimball (1972-74) 983 485 6,139 50 9 Jordan La Secla (2007-10) 716 423 4,863 27 10 Carl Dean (1995-96) 671 373 4,663 24 PASSING – NUMBER OF CONTUNETIONS NAME (SEASONS) PA PC INT. TDS 1 David Fales (2012-13) 938 639 22 66 2 Adam Tafralis (2004-07)1,027 603 29 52 3 Ed Luther (1976-79) 1,118 600 52 47 4 Scott Rislov (2002-03) 886 536 19 400 5 Steve Clarkson (1979-82) 961 509 411 56 6 Jeff Garcia (1991-93) 887 504 32 488 6 Craig Kimball (1972-74) 983 485 57 50 8 Mike Perez (1986-87) 792 471 30 36 9 Jordan La Secla (2007-10) 716 423 28 27 10 Carl Dean (1995-96) 671 373 22 24 NAME (SEASONS) PA PC VDS. RTG. 1 David Fales (2012-13) 938 639 8,382 161.7 2 Ralph Martini (1989-90) 505 285 3,897 133.7 3 Mike Perez (1986-87) 792 471 6,194 132.6 4 Adam Tafralis (2004-07)1,027 603 7,548 131.5 5 Scott Rislov (2002-03) 886 536 6,267 130.5 6 Jeff Garcia (1991-93) 887 504 6,545 129.4 7 Matt Faulkner (2010-11) 461 295 3,355 127.6 8 Gene Menges (1948-50) 383 180 3,081 125.8	NAME (SEASONS) PA	PC	YDS.	TDs
3 Ed Luther (1976-79) 1,118 600 7,190 47 4 Steve Clarkson (1979-82) 961 509 6,842 56 5 Jeff Garcia (1991-93) 887 504 6,545 48 6 Scott Rislov (2002-03) 886 536 6,267 40 7 Mike Perez (1986-87) 792 471 6,194 36 8 Craig Kimball (1972-74) 983 485 6,139 50 9 Jordan La Secla (2007-10) 716 423 4,863 27 10 Carl Dean (1995-96) 671 373 4,663 24 1 David Fales (2012-13) 938 639 22 66 2 Adam Tafralis (2004-07)1,027 603 29 52 3 Ed Luther (1976-79) 1,118 600 52 47 4 Scott Rislov (2002-03) 886 536 19 40 5 Steve Clarkson (1979-82) 961 509 41 56 6 Jeff Garcia (1991-93) 887 504 32 48 6 Craig Kimball (1972-74) 983 485 57 50 8 Mike Pe	1 David Fales (2012-13) 938	639	8,382	66
3 Ed Luther (1976-79) 1,118 600 7,190 47 4 Steve Clarkson (1979-82) 961 509 6,842 56 5 Jeff Garcia (1991-93) 887 504 6,545 48 6 Scott Rislov (2002-03) 886 536 6,267 40 7 Mike Perez (1986-87) 792 471 6,194 36 8 Craig Kimball (1972-74) 983 485 6,139 50 9 Jordan La Secla (2007-10) 716 423 4,863 27 10 Carl Dean (1995-96) 671 373 4,663 24 1 David Fales (2012-13) 938 639 22 66 2 Adam Tafralis (2004-07)1,027 603 29 52 3 Ed Luther (1976-79) 1,118 600 52 47 4 Scott Rislov (2002-03) 886 536 19 40 5 Steve Clarkson (1979-82) 961 509 41 56 6 Jeff Garcia (1991-93) 887 504 32 48 6 Craig Kimball (1972-74) 983 485 57 50 8 Mike Pe	2 Adam Tafralis (2004-07)1,027	603	7,548	52
5 Jeff Garcia (1991-93) 887 504 6,545 48 6 Scott Rislov (2002-03) 886 536 6,267 40 7 Mike Perez (1986-87) 792 471 6,194 36 8 Craig Kimball (1972-74) 983 485 6,139 50 9 Jordan La Secla (2007-10) 716 423 4,863 27 10 Carl Dean (1995-96) 671 373 4,663 24 PASSING – NUMBER OF CONPUTIONS NAME (SEASONS) PA PC INT. TDs 1 David Fales (2012-13) 938 639 22 66 2 Adam Tafralis (2004-07)1,027 603 29 52 3 Ed Luther (1976-79) 1,118 600 52 47 4 Scott Rislov (2002-03) 886 536 19 40 5 Steve Clarkson (1979-82) 961 509 41 56 6 Jeff Garcia (1991-93) 887 504 32 48 6 Craig Kimball (1972-74) 983 485 57 50 8 Mike Perez (1986-87) 792 471 30 <td></td> <td>600</td> <td></td> <td>47</td>		600		47
5 Jeff Garcia (1991-93) 887 504 6,545 48 6 Scott Rislov (2002-03) 886 536 6,267 40 7 Mike Perez (1986-87) 792 471 6,194 36 8 Craig Kimball (1972-74) 983 485 6,139 50 9 Jordan La Secla (2007-10) 716 423 4,863 27 10 Carl Dean (1995-96) 671 373 4,663 24 PASSING - NUMBER OF Control INT. TDs 1 David Fales (2012-13) 938 639 22 66 2 Adam Tafralis (2004-07)1.027 603 29 52 3 Ed Luther (1976-79) 1,118 600 52 47 4 Scott Rislov (2002-03) 886 536 19 40 5 Steve Clarkson (1979-82) 961 509 41 56 6 Jeff Garcia (1991-93) 887 504 32 48 6 Craig Kimball (1972-74) 983 485 57 50 8 Mike Perez (1986-87) 792 471 30 36 9 Jordan La Secla (200	4 Steve Clarkson (1979-82) 961	509	6,842	56
6 Scott Rislov (2002-03) 886 536 6,267 40 7 Mike Perez (1986-87) 792 471 6,194 36 8 Craig Kimball (1972-74) 983 485 6,139 50 9 Jordan La Secla (2007-10) 716 423 4,863 27 10 Carl Dean (1995-96) 671 373 4,663 24 PASSING – NUMBER OF CONNUMER NAME (SEASONS) PA PC INT. TDs 1 David Fales (2012-13) 938 639 22 66 2 Adam Tafralis (2004-07)1./027 603 29 52 3 Ed Luther (1976-79) 1,118 600 52 47 4 Scott Rislov (2002-03) 886 536 19 40 5 Steve Clarkson (1979-82) 961 509 411 56 6 Jeff Garcia (1991-93) 887 504 32 48 6 Craig Kimball (1972-74) 983 485 57 50 8 Mike Perez (1986-87) 792 471 30 36 9 Jordan La Secla (2007-10) 716 423		504	6,545	48
7 Mike Perez (1986-87) 792 471 6,194 36 8 Craig Kimball (1972-74) 983 485 6,139 50 9 Jordan La Secla (2007-10) 716 423 4,863 27 10 Carl Dean (1995-96) 671 373 4,663 24 PASSING – NUMBER OF COMPUETIONS NAME (SEASONS) PA PC INT. TDs 1 David Fales (2012-13) 938 639 22 66 2 Adam Tafralis (2004-07)1,027 603 29 52 3 Ed Luther (1976-79) 1,118 600 52 47 4 Scott Rislov (2002-03) 886 536 19 40 5 Steve Clarkson (1979-82) 961 509 41 56 6 Igff Garcia (1991-93) 887 504 32 48 6 Craig Kimball (1972-74) 983 485 57 50 8 Mike Perez (1986-87) 792 471 30 36 9 Jordan La Secla (2007-10) 716 423 28 27 10 Carl Dean (1995-96) 671 373	6 Scott Rislov (2002-03) 886	536		40
8 Craig Kimball (1972-74) 983 485 6,139 50 9 Jordan La Secla (2007-10) 716 423 4,863 27 10 Carl Dean (1995-96) 671 373 4,663 24 PASSING – NUMBER UF USUSUS NAME (SEASONS) PA PC INT. TDs 1 David Fales (2012-13) 938 639 22 66 2 Adam Tafralis (2004-07)1,027 603 29 52 3 Ed Luther (1976-79) 1,118 600 52 47 4 Scott Rislov (2002-03) 886 536 19 40 5 Steve Clarkson (1979-82) 961 509 41 56 6 Graig Kimball (1972-74) 983 485 57 50 8 Mike Perez (1986-87) 792 471 30 36 9 Jordan La Secla (2007-10) 716 423 28 27 10 Carl Dean (1995-96) 671 373 22 24 PASSING EFUEUEUEU (Minimum 375 pass attermets) 1 David Fales (2012-13) 938 639 8,382		471		36
9 Jordan La Secla (2007-10) 716 423 4,863 27 10 Carl Dean (1995-96) 671 373 4,663 24 PASSING – NUMBER OF CONFUENTIONS NAME (SEASONS) PA PC INT. TDs 1 David Fales (2012-13) 938 639 22 66 2 Adam Tafralis (2004-07)1,027 603 29 52 3 Ed Luther (1976-79) 1,118 600 52 47 4 Scott Rislov (2002-03) 886 536 19 400 5 Steve Clarkson (1979-82) 961 509 41 56 6 Jeff Garcia (1991-93) 887 504 32 48 6 Craig Kimball (1972-74) 983 485 57 50 8 Mike Perez (1986-87) 792 471 30 36 9 Jordan La Secla (2007-10) 716 423 28 27 10 Carl Dean (1995-96) 671 373 22 24 NAME (SEASONS) PA PC YDS. RTG. 1 David Fales (2012-13) 938 639 8,382 161.7 2 Ralph Martini (1989-90) 505 285 3,897 133.7 3 Mike Perez (1986-87) 792 471 6,194 132.6 4 Adam Tafralis (2004-07)1,027 603 7,548 131.5 5 Scott Rislov (2002-03) 886 536 6,267 130.5 6 Jeff Garcia (1991-93) 887 504 6,545 129.4 7 Matt Faulkner (2010-11) 461 295 3,355 127.6 8 Gene Menges (1948-50) 383 180 3,081 125.8		485		50
10 Carl Dean (1995-96) 671 373 4,663 24 PASSING - NUMBER USUSUSUSUSUS NAME (SEASONS) PA PC INT. TDs 1 David Fales (2012-13) 938 639 22 66 2 Adam Tafralis (2004-07) 1,027 603 29 52 3 Ed Luther (1976-79) 1,118 600 52 47 4 Scott Rislov (2002-03) 886 536 19 400 5 Steve Clarkson (1979-82) 961 509 41 56 6 Jeff Garcia (1991-93) 887 504 32 48 6 Craig Kimball (1972-74) 983 485 57 50 8 Mike Perez (1986-87) 792 471 300 36 9 Jordan La Secla (2007-10) 716 423 28 27 10 Carl Dean (1995-96) 671 373 22 24 HAME (SEASONS) PA PC YDS. NTC. 1 David Fales (2012-13) 938 639 8,382 161.7 2 Ralph Martini (1989-90) 505 285 3,897 13	0	423		27
PASSING - NUMBER OF CONFUENCES NAME (SEASONS) PA PC INT. TDs 1 David Fales (2012-13) 938 639 22 66 2 Adam Tafralis (2004-07)1,027 603 29 52 3 Ed Luther (1976-79) 1,118 600 52 47 4 Scott Rislov (2002-03) 886 536 19 40 5 Steve Clarkson (1979-82) 961 509 41 56 6 Jeff Garcia (1991-93) 887 504 32 48 6 Craig Kimball (1972-74) 983 485 57 50 8 Mike Perez (1986-87) 792 471 30 36 9 Jordan La Secla (2007-10) 716 423 28 27 10 Carl Dean (1995-96) 671 373 22 24 NAME (SEASONS) PA PC YDS. KTG. 1 David Fales (2012-13) 938 639 8,382 161.7 2 Ralph Martini (1989-90) 505 285 3,897 133.7 3 Mike Perez (1986-87) 792 471 6,194 1				
NAME (SEASONS) PA PC INT. TJ 1 David Fales (2012-13) 938 639 2.2 660 2 Adam Tafralis (2004-07)1.027 603 2.9 52 3 Ed Luther (1976-79) 1.118 600 5.22 4 4 Scott Rislov (2002-03) 886 5.36 1.9 4.00 5 Steve Clarkson (1979-82) 961 509 4.11 5.06 6 Graig Kimball (1972-74) 983 485 5.77 5.07 8 Mike Perez (1986-87) 792 4.71 3.03 3.66 9 Jordan La Scela (2007-10) 7.16 423 2.82 2.71 10 Carl Dean (1995-96) 6.71 3.73 2.22 2.44 PASSING EFENER KIME (SEASONS) PA PC YDS. FC. 1 David Fales (2012-13) 9.38 6.39 8.382 161.7 1 David Fales (2012-13) 9.38 6.39 8.382 161.7 2 Adaph Martini (1989-90) 5.05 3.897			,	
1 David Fales (2012-13) 938 639 22 66 2 Adam Tafralis (2004-07) 1.027 603 29 52 3 Ed Luther (1976-79) 1.118 600 52 47 4 Scott Rislov (2002-03) 886 536 19 40 5 Steve Clarkson (1979-82) 961 509 41 56 6 Jeff Garcia (1991-93) 887 504 32 48 6 Craig Kimball (1972-74) 983 485 57 50 8 Mike Perez (1986-87) 792 471 30 36 9 Jordan La Secla (2007-10) 76 423 28 27 10 Carl Dean (1995-96) 671 373 22 24 PASSINC EVENUE VIDENTION TOTE AME (SEASONS) PA PC YDS.TC. 1 David Fales (2012-13) 938 639 8,382 161.7 2 Ralph Martini (1989-90) 505 285 3,897 133.7 3 Mike Perez (1986-87) 792 471 6,194 132.6 4 Adam Tafralis (2004-07) 27	PASSING – NUMBER OF (COMPL	ETION	IS
2 Adam Tafralis (2004-07)1,027 603 29 52 3 Ed Luther (1976-79) 1,118 600 52 47 4 Scott Rislov (2002-03) 886 536 19 40 5 Steve Clarkson (1979-82) 961 509 41 56 6 Jeff Garcia (1991-93) 887 504 32 48 6 Craig Kimball (1972-74) 983 485 57 50 8 Mike Perez (1986-87) 792 471 30 36 9 Jordan La Secla (2007-10) 76 423 28 27 10 Carl Dean (1995-96) 671 373 22 24 PASSING EFFENER KIME (SEASONS) PA PC YDS. FC. 1 David Fales (2012-13) 938 639 8,382 161.7 2 Ralph Martini (1989-90) 505 285 3,897 133.7 3 Mike Perez (1986-87) 792 471 6,194 132.6 4 Adam Tafralis (2004-07)1,027 603 7,548 131.5 5 Scott Rislov (2002-03) 886 536 6,267 13.5 <td>NAME (SEASONS) PA</td> <td>PC</td> <td>INT.</td> <td>TDs</td>	NAME (SEASONS) PA	PC	INT.	TDs
3 Ed Luther (1976-79) 1,118 600 52 47 4 Scott Rislov (2002-03) 886 536 19 40 5 Steve Clarkson (1979-82) 961 509 41 56 6 Jeff Garcia (1991-93) 887 504 32 48 6 Craig Kimball (1972-74) 983 485 57 50 8 Mike Perez (1986-87) 792 471 30 36 9 Jordan La Secla (2007-10) 76 423 28 27 10 Carl Dean (1995-96) 671 373 22 24 PASSINC FUENCE VIDSTINE VIDSTINE AMME (SEASONS) PA PC YDS. TC. 1 David Fales (2012-13) 938 639 8,382 161.7 2 Ralph Martini (1989-90) 505 285 3,897 133.7 3 Mike Perez (1986-87) 792 471 6,194 132.6 4 Adam Tafralis (2004-07) .02 471 6,194 132.6 5 Scott Rislov (2002-03) 886 536 6,267 13.15<	1 David Fales (2012-13) 938	639	22	66
4 Scott Rislov (2002-03) 886 536 19 40 5 Steve Clarkson (1979-82) 961 509 41 56 6 Jeff Garcia (1991-93) 887 504 32 48 6 Craig Kimball (1972-74) 983 485 57 50 8 Mike Perez (1986-87) 792 471 30 36 9 Jordan La Secla (2007-10) 716 423 28 27 10 Carl Dean (1995-96) 671 373 22 24 PASSING EVENEVE VISSING EVENEVE VISSING 2012-13 938 639 8,382 161.7 1 David Fales (2012-13) 938 639 8,382 161.7 2 Ralph Martini (1989-90) 505 285 3,897 133.7 3 Mike Perez (1986-87) 792 471 6,194 132.6 4 Adam Tafralis (2004-07) 1.027 603 7,548 131.5 5 Scott Rislov (2002-03) 886 536 6,267 13.5 6 Jeff Garcia (1991-93) 887 504 6,545 12.94 <t< td=""><td>2 Adam Tafralis (2004-07)1,027</td><td>603</td><td>29</td><td>52</td></t<>	2 Adam Tafralis (2004-07)1,027	603	29	52
5 Steve Clarkson (1979-82) 961 509 41 56 6 Jeff Garcia (1991-93) 887 504 32 48 6 Craig Kimball (1972-74) 983 485 57 50 8 Mike Perez (1986-87) 792 471 30 36 9 Jordan La Secla (2007-10) 716 423 28 27 10 Carl Dean (1995-96) 671 373 22 24 PASSING EVENEVE VMME (SEASONS) PA PC YDS. TC. 1 David Fales (2012-13) 938 639 8,382 161.7 2 Ralph Martini (1989-90) 505 285 3,897 133.7 3 Mike Perez (1986-87) 792 471 6,194 132.6 4 Adam Tafralis (2004-07) \.\U27 603 7,548 131.5 5 Scott Rislov (2002-03) 886 536 6,267 13.5 6 Jeff Garcia (1991-93) 887 504 6,545 12.94 7 Matt Faulkner (2010-11) 461 295 3,355 12.76	3 Ed Luther (1976-79) 1,118	600	52	47
6 Jeff Garcia (1991-93) 887 504 32 48 6 Craig Kimball (1972-74) 983 485 57 50 8 Mike Perez (1986-87) 792 471 30 36 9 Jordan La Secla (2007-10) 716 423 28 27 10 Carl Dean (1995-96) 671 373 22 24 PASSING EVENCY VMAME (SEASONS) PA PC YDS. RTG. 1 David Fales (2012-13) 938 639 8,382 161.7 2 Ralph Martini (1989-90) 505 285 3,897 133.7 3 Mike Perez (1986-87) 792 471 6,194 132.6 4 Adam Tafralis (2004-07)1.027 603 7,548 131.5 5 Scott Rislov (2002-03) 886 536 6,267 130.5 6 Jeff Garcia (1991-93) 887 504 6,545 129.4 7 Matt Faulkner (2010-11) 461 295 3,355 127.6 8 Gene Menges (1948-50) 383 180 3,081 125.8	4 Scott Rislov (2002-03) 886	536	19	40
6 Craig Kimball (1972-74) 983 485 57 50 8 Mike Perez (1986-87) 792 471 30 36 9 Jordan La Secla (2007-10) 716 423 28 27 10 Carl Dean (1995-96) 671 373 22 24 PASSING EFFUENCY VMME (SEASONS) PA PC YDS. RTG. 1 David Fales (2012-13) 938 639 8,382 161.7 2 Ralph Martini (1989-90) 505 285 3,897 133.7 3 Mike Perez (1986-87) 792 471 6,194 132.6 4 Adam Tafralis (2004-07)1.027 603 7,548 131.5 5 Scott Rislov (2002-03) 886 536 6,267 13.5 6 Jeff Garcia (1991-93) 887 504 6,545 12.94 7 Matt Faulkner (2010-11) 461 295 3,355 12.76 8 Gene Menges (1948-50) 383 180 3,081 12.58	5 Steve Clarkson (1979-82) 961	509	41	56
8 Mike Perez (1986-87) 792 471 30 36 9 Jordan La Secla (2007-10) 716 423 28 27 10 Carl Dean (1995-96) 671 373 22 24 PASSING EFFUENCY UNMME (SEASONS) PA PC YDS. TC. 1 David Fales (2012-13) 938 639 8,382 161.7 2 Ralph Martini (1989-90) 505 285 3,897 133.7 3 Mike Perez (1986-87) 792 471 6,194 132.6 4 Adam Tafralis (2004-07)1.027 603 7,548 131.5 5 Scott Rislov (2002-03) 886 536 6,267 130.5 6 Jeff Garcia (1991-93) 887 504 6,545 129.4 7 Matt Faulkner (2010-11) 461 295 3,355 127.6 8 Gene Menges (1948-50) 383 180 3,081 125.8	6 Jeff Garcia (1991-93) 887	504	32	48
9 Jordan La Secla (2007-10) 716 423 28 27 10 Carl Dean (1995-96) 671 373 22 24 PASSING EFFCIENCY (Minimum 375 pass attempts) NAME (SEASONS) PA PC YDS. T-C. 1 David Fales (2012-13) 938 639 8,382 161.7 2 Ralph Martini (1989-90) 505 285 3,897 133.7 3 Mike Perez (1986-87) 792 471 6,194 132.6 4 Adam Tafralis (2002-03) 886 536 6,267 130.5 5 Scott Rislov (2002-03) 887 504 6,545 129.4 7 Matt Faulkner (2010-11) 461 295 3,355 127.6 8 Gene Menges (1948-50) 383 180 3,081 125.8	6 Craig Kimball (1972-74) 983	485	57	50
10 Carl Dean (1995-96) 671 373 22 24 PASSING EFFUENCY UMINITY DEALSTON DEALSTON DEALSTON PA PC VDS. RTG. NAME (SEASONS) PA PC YDS. RTG. 1 David Fales (2012-13) 938 639 8,382 161.7 2 Ralph Martini (1989-90) 505 285 3,897 133.7 3 Mike Perez (1986-87) 792 471 6,194 131.5 5 Cost Rislov (2002-03) 886 536 6,267 130.5 6 Jeff Garcia (1991-93) 887 504 6,545 129.4 7 Matt Faulkner (2010-11) 461 295 3,355 127.6 8 Gene Menges (1948-50) 383 180 3,081 125.8	8 Mike Perez (1986-87) 792	471	30	36
PASSING EFFUENCY Uninimu 375 eras eras eras eras eras eras eras eras	9 Jordan La Secla (2007-10) 716	423	28	27
(Minimum 375 parase statements NAME (SEASONS) PA PC YDS. RTG. 1 David Fales (2012-13) 938 639 8,382 161.7 2 Ralph Martini (1989-90) 505 285 3,897 133.7 3 Mike Perez (1986-87) 792 471 6,194 132.6 4 Adam Tafralis (2004-07)+.027 603 7,548 131.5 5 Scott Rislov (2002-03) 886 536 6,267 130.5 6 Jeff Garcia (1991-93) 887 504 6,545 129.4 7 Matt Faulkner (2010-11) 461 295 3,355 127.6 8 Gene Menges (1948-50) 383 180 3,081 125.8	10 Carl Dean (1995-96) 671	373	22	24
NAME (SEASONS) PA PC YDS. RTG. 1 David Fales (2012-13) 938 639 8,382 161.7 2 Ralph Martini (1989-90) 505 285 3,897 133.7 3 Mike Perez (1986-87) 792 471 6,194 132.6 4 Adam Tafralis (2004-07)+.027 603 7,548 131.5 5 Scott Rislov (2002-03) 886 536 6,267 130.5 6 Jeff Garcia (1991-93) 887 504 6,545 129.4 7 Matt Faulkner (2010-11) 461 295 3,355 127.6 8 Gene Menges (1948-50) 383 180 3,081 125.8	PASSING EFFICI	ENCY		
NAME (SEASONS) PA PC YDS. RTG. 1 David Fales (2012-13) 938 639 8,382 161.7 2 Ralph Martini (1989-90) 505 285 3,897 133.7 3 Mike Perez (1986-87) 792 471 6,194 132.6 4 Adam Tafralis (2004-07)+.027 603 7,548 131.5 5 Scott Rislov (2002-03) 886 536 6,267 130.5 6 Jeff Garcia (1991-93) 887 504 6,545 129.4 7 Matt Faulkner (2010-11) 461 295 3,355 127.6 8 Gene Menges (1948-50) 383 180 3,081 125.8	(Minimum 375 pass	attemp	ts)	
2 Ralph Martini (1989-90) 505 285 3,897 133.7 3 Mike Perez (1986-87) 792 471 6,194 132.6 4 Adam Tafralis (2004-07)1,027 603 7,548 131.5 5 Scott Rislov (2002-03) 886 536 6,267 130.5 6 Jeff Garcia (1991-93) 887 504 6,545 129.4 7 Matt Faulkner (2010-11) 461 295 3,355 127.6 8 Gene Menges (1948-50) 383 180 3,081 125.8	NAME (SEASONS) PA	PC	YDS.	RTG.
3 Mike Perez (1986-87) 792 471 6,194 132.6 4 Adam Tafralis (2004-07)1,027 603 7,548 131.5 5 Scott Rislov (2002-03) 886 536 6,267 130.5 6 Jeff Garcia (1991-93) 887 504 6,545 129.4 7 Matt Faulkner (2010-11) 461 295 3,355 127.6 8 Gene Menges (1948-50) 383 180 3,081 125.8	1 David Fales (2012-13) 938	639	8,382	161.7
4 Adam Tafralis (2004-07)1,027 603 7,548 131.5 5 Scott Rislov (2002-03) 886 536 6,267 130.5 6 Jeff Garcia (1991-93) 887 504 6,545 129.4 7 Matt Faulkner (2010-11) 461 295 3,355 127.6 8 Gene Menges (1948-50) 383 180 3,081 125.8	2 Ralph Martini (1989-90) 505	285	3,897	133.7
4 Adam Tafralis (2004-07)1,027 603 7,548 131.5 5 Scott Rislov (2002-03) 886 536 6,267 130.5 6 Jeff Garcia (1991-93) 887 504 6,545 129.4 7 Matt Faulkner (2010-11) 461 295 3,355 127.6 8 Gene Menges (1948-50) 383 180 3,081 125.8	3 Mike Perez (1986-87) 792	471	6,194	132.6
6 Jeff Garcia (1991-93)8875046,545129.47 Matt Faulkner (2010-11)4612953,355127.68 Gene Menges (1948-50)3831803,081125.8		603		
6 Jeff Garcia (1991-93)8875046,545129.47 Matt Faulkner (2010-11)4612953,355127.68 Gene Menges (1948-50)3831803,081125.8	5 Scott Rislov (2002-03) 886	536	6,267	130.5
7 Matt Faulkner (2010-11)4612953,355127.68 Gene Menges (1948-50)3831803,081125.8		504		
8 Gene Menges (1948-50) 383 180 3,081 125.8		295	3,355	127.6
	9 Bob Frasco (1983-84) 511	286		



Deonce Whitaker



Adam Tafralis

10 Steve Clarkson (1979-82) 961 509 6,842 123.4

TOTAL OFFENSE				
NAME (SEASONS) PL			PASS	
1 David Fales (2012-13) 1	,028	-132	8,382	8,250
2 Adam Tafralis (2004-07)1		563	7,548	
	,405	729	6,545	7,274
4 Steve Clarkson (1979-82)				
	,124	153	6,842	
	,240	-209	7,190	
	,011	-18	6,267	
7 Mike Perez (1986-87)	875	-12	6,194	
8 Craig Kimball (1972-74)1		-319	6,139	
9 Jordan La Secla (2007-10)		-112	4,863	
10 Carl Dean (1995-96)	826	34	4,663	4,697
PASS RECEIVING – NUN	1 DEE		CEDT	IONE
	NO.	YDS.	AVG.	TD
1 Chandler Jones (2010-12)		3,087	12.4	29
2 Noel Grigsby (2010-12)	240	3,121	13.2	17
3 Kevin Jurovich (2005-08)				17
	149	2,143	13.4 14.7	16
4 Guy Liggins (1986-87) 5 Jalal Beauchman (2006-10		2,191	14./	10
5 jaiai Deauciiiiaii (2000-10	") 146	1,694	11.6	11
6 Tim Kearse (1980-82)	146 142	2,084	11.6 14.7	11
7 Tuati Wooden (2000-03)	133	1,656		7
8 David Richmond (2007-03)		1,000	13.2	1
o Davia Kichinona (2007-0	8) 127	1,684	13.3	10
9 James Jones (2003-06)	127		13.5	10
Ryan Otten (2009-12)		1,496 1,760		12
11 Edell Shepherd (2009-12)	126		13.9 17.7	
12 Casey LeBlanc (1998-200		2,207	17.7	18
12 Casey Lebianc (1998-200		1 250	10.0	2
10 CL D 1 (1050 01)	124	1,350	10.9	
13 Stacey Bailey (1978-81)	123	2,223	18.1	13
Brian Lundy (1992-93, 95		1,850	15.0	14
Johnny Johnson, Jr. (1987		1 552	10 (10
1(I-h: C(2011-12)	123	1,553	12.6	10
16 Jabari Carr (2011-13)	120	1,288	10.7	8
17 Jamall Broussard (2002-0		1 206	11.0	6
18 Gerald Willhite (1980-81)	117	1,396 927	11.9 8.7	8
19 Ike McBee (1972-74)	107	1,571	14.8	8
20 Waking Bailey (1997-2000		1,571	14.0	0
20 Waking Dalley (1997-2000	,) 105	1,339	12.8	4
21 Kevin Evans (1988-89)	103	1,641	15.9	11
John Broussard (2003-06)		1,566	15.2	12
23 Charles Pauley (2001-02)	101	1,473	14.6	5
Brian Roche (1993-95)	101	1,176	11.6	7
25 Kyle Nunn (2010-13)	101	1,138	11.0	9
20 Hyle Hullit (2010-10)	100	1,100		-
PASS RECEIVING				
	NO.	YDS.	AVG.	TD
1 Noel Grigsby (2010-13)	237	3,121	13.2	17
2 Chandler Jones (2010-13)	248	3,087	12.4	29
3 Stacey Bailey (1978-81)	123	2,223	18.1	13
4 Edell Shepherd (2000-01)	125	2,207	17.7	18
5 Guy Liggins (1986-87)	149	2,191	14.7	16
6 Kevin Jurovich (2005-08)	160	2,143	13.4	11
7 Tim Kearse (1980-82)	142	2,084	14.7	16
8 Brian Lundy (1992-93, 95)			
	123	1,850	15.0	14
9 Ryan Otten (2009-12)	126	1,760	13.9	12
10 Jalal Beauchman (2006-10				
	146	1,694	11.6	11
11 David Richmond (2007-0				
	127	1,684	13.3	10
12 Tuati Wooden (2000-03)	133	1,656	13.2	7
13 Kevin Evans (1988-89)	103	1,641	15.9	11
14 Ike McBee (1972-74)	106	1,571	14.8	8
15 John Broussard (2003-06)	103	1,566	15.2	12

ALL-FURFUSE KU			
NAME (SEASONS) RUN	REC.	RET	YDS.
1 Deoncé Whitaker (1998-01)			
3,515	225	1,856	5,596
2 Sheldon Canley (1988-90)			
2,513	828	1,805	5,146
3 Brandon Rutley (2008-11)			
903	668	1,812	4,403
4 Tim Kearse (1980-82) 284	2,084	1,113	3,481
5 Charles Pauley (2001-02) 188	1,473	1,796	3,457
6 Gerald Willhite (1980-81)	,	,	,
2,364	927	42	3,333
7 Johnny Johnson, Jr. (1987-89)			-,
1,409	1,553	315	3,277
8 Chandler Jones (2010-13) 116	3,087		3,240
9 John Broussard (2003-06) 100	1,566	1,546	
10 Noel Grigsby (2010-13) 4			
10 Noel Grigsby (2010-13) 4	3,121	0	3,125
SCORING			
NAME (SEASONS) TD	EP1/2	FG	ТР
1 Jared Strubeck (2005-08) 0	109/0	43	238
2 Joe Nedney (1991-94) 0	119/0	39	236
3 Mike Berg (1979-82) 0			
	139/0	30	229
4 Deoncé Whitaker (1998-00)	0.14	0	010
36	0/1	0	218
5 Austin Lopez (2012-13) 0	93/0	39	210
5 Sheldon Canley (1988-90) 32	0/0	0	192
6 Nick Gilliam (1999-2002) 0	109/0	27	190
7 Chandler Jones (2010-13) 31	0/1	0	188
7 Johnny Johnson, Jr. (1987-89)			
30	0/1	0	182
8 Kenny Jackson (1986-87) 28	0/1	0	170
8 Gerald Willhite (1980-81) 28	0/1	0	170
PUNTING – TOTAI	YARD	5	
NAME (SEASONS) NO.	YDS.	AVG.	BLK
1 Waylon Prather (2004-07)243	9,747	40.1	1
2 Jeff Cunningham (1973-76)			
249	9,669	38.8	0
3 Harrison Waid (2010-13) 220	9,485	43.1	0
4 Frank Ratto (1977-80) 210	7,943	37.8	1
5 Philip Zavala (2008, 09) 148	5,817	39.3	0
6 Bob Patterson (1962-64) 136	5,519	40.6	0
7 Randy Cardin (1966-67) 132	5,325	40.3	6
8 John McMillen (1970-71) 127	5,151	40.6	6
0 T: M (1000 00) 120	5,101	40.1	0

ALL-PURPOSE RUNNING

PUNTING AVERAGE (Minimum 75 Punts)

121 5,040

40.1

41.7

0

0

9 Tim Morgan (1998-99) 128 5,139

10 Jim Hughes (1988-89)

I UTTING IN LIGITOL				,
NAME (SEASONS)	NO.	YDS.	AVG.	BLK
1 Harrison Waid (2010-13)	220	9,485	43.1	0
2 Joe Furlow (1995-96)	83	3,575	42.7	0
3 Lee Myhre (1991-93)	110	4,594	41.8	1
4 Jim Hughes (1988-89)	121	5,040	41.7	0
5 Bob Patterson (1962-64)	136	5,519	40.6	0
6 John McMillen (1970-71)) 127	5,151	40.6	6
7 Kent Rockholt (1958-60)	92	3,716	40.4	1
8 Randy Cardin (1966-67)	132	5,325	40.3	6
9 Jason Chapple (1995, 97)) 103	4,155	40.3	0
10 Waylon Prather (2004-07	7)243	9,747	40.1	1
10 114/1011 1 144161 (2001 0)	/ _ 10	· /· 1/	10.1	-

Career Leaders



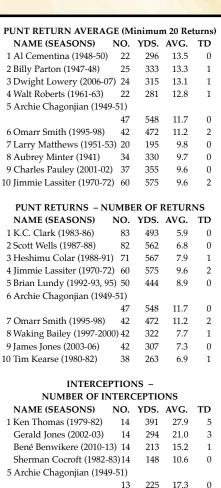
KICKOFF RETURNS AVERAGE (Minimum 25 Returns)					
	10.	YDS.	AVG.	TD	
1 Walt Roberts (1961-63)	26	763	29.3	2	
	20 50			2	
2 Charles Pauley (2001-02) 3 Tyler Ervin (2011-13)		1,441	28.8	2	
4 Deoncé Whitaker (1998-01	50	1,271	25.4	3	
4 Deonce Whitaker (1998-01		1.007	24.0	1	
	74	1,837	24.8	1	
5 Frank Slaton (1967-69)	54	1,318	24.4	1	
6 Trestin George (2002-05)	45	1,081	24.0	2	
7 Jimmie Lassiter (1970-72)	68	1,606	23.6	2	
8 Sheldon Canley (1988-90)	77	1,800	23.4	2	
9 Kevin Cole (1977-78)	28	642	23.0	0	
10 Tim Kearse (1980-82)	37	850	22.9	1	
KICKOFF RETURNS	– T	OTAL	YARDS		
NAME (SEASONS) N	Ю.	YDS.	AVG.	TD	
1 Deoncé Whitaker (1998-01)				
	74	1,837	24.8	1	
2 Brandon Rutley (2008-09)	82	1,812	22.1	0	
3 Sheldon Canley (1988-90)	77	1,800	23.4	2	
4 Jimmie Lassiter (1970-72)	68	1,606	23.6	2	
5 John Broussard (2003-06)	72	1,546	21.5	1	
6 Charles Pauley (2001-02)	50	1,441	28.8	2	
7 Frank Slaton (1967-69)	54	1,318	24.4	1	
8 Tyler Ervin (2011-13)	50	1,271	25.4	3	
9 Stan Webster (1978-79)	54	1,197	22.2	0	
10 Trestin George (2002-05)	45	1,081	24.0	2	
KICKOFF RETURNS – N					
NAME (SEASONS) N	Ю.	YDS.	AVG.	TD	
1 Brandon Rutley (2008-09)	82	1,812	22.1	0	
2 Sheldon Canley (1988-90)	77	1,800	23.4	2	
3 Deoncé Whitaker (1998-01)					
	74	1,837	24.8	1	
4 John Broussard (2003-06)	72	1,546	21.5	1	
5 Jimmie Lassiter (1970-72)	68	1,606	23.6	2	
6 Frank Slaton (1967-69)	54	1,318	24.4	1	
Stan Webster (1978-79)	54	1,197	22.2	0	
Walt Robinson (1973-76)	54	1,070	19.8	0	
9 Charles Pauley (2001-02)	50	1,441	28.8	2	
10 Tyler Ervin (2011-12)	50	1,271	25.4	3	
-					
PUNT RETURNS –					
	Ю.	YDS.	AVG.	TD	
1 Jimmie Lassiter (1970-72)	60	575	9.6	2	
2 Heshimu Colar (1988-91)	71	567	7.9	1	
3 Scott Wells (1987-88)	82	562	6.8	0	
4 Archie Chagonjian (1949-5		F 40	11 🗗	0	
EVC Clark (1002.07)	47 02	548	11.7	0	
5 K.C. Clark (1983-86)	83	493	5.9	0	
6 Omarr Smith (1995-98)	42	472	11.2	2	
7 Brian Lundy (1992-93, 95)	50	444	8.9	0	
8 Charles Pauley (2001-02)	37	355	9.6	0	
9 Billy Parton (1947-48)	25	333	13.3	1	
10 Aubrey Minter (1941)	34	330	9.7	0	



Jared Strubeck



Waylon Prather



Defic Defivilkere (2010-10)		210	10.2	1
Sherman Cocroft (1982-83)14	148	10.6	0
5 Archie Chagonjian (1949-5	51)			
	13	225	17.3	0
Troy Jensen (1990-93)	13	200	15.4	0
Christopher Owens (2005-	-07)			
	13	132	10.2	0
Dwight Lowery (2006-07)	13	147	11.3	1
Omarr Smith (1995-98)	13	80	6.2	0
10 Gerald Small (1975-77)	12	239	19.9	2
Gill Byrd (1979-82)	12	121	10.1	1

INTERCEPTIONS – TOTAL YARDS

INTERCEI HONS – IOTAL TARDS					
NAME (SEASONS)	NO.	YDS.	AVG.	TD	
1 Ken Thomas (1979-82)	14	391	27.9	5	
2 Gerald Jones (2002-03)	14	294	21.0	3	
3 Dave Chaney (1969-71)	10	249	24.9	3	
4 Gerald Small (1975-77)	12	239	19.9	2	
5 Archie Chagonjian (1949	-51)				
	13	225	17.3	0	
6 Bené Benwikere (2010-13	3) 14	213	15.2	1	
7 Troy Jensen (1990-93)	13	200	15.4	0	
8 K.C. Clark (1983-86)	10	193	19.3	0	
9 Harry Russell (1947-49)	11	183	16.6	0	
Dennis Parker (1963-65)	5	183	36.6	1	



Joe Furlow



Sheldon Canley



TOTAL TACKLES (Since 1970)

NAME (SEASONS)	NO.
1 Dave Chaney (1969-71)	527
2 Keith Smith (2010-13)	476
3 Matt Castelo (2004-07)	433
4 Carl Ekern (1972-75)	430
5 Bill Brown (1970-72)	370
6 Josh Parry (1997-2000)	354
7 Frank Manumaleuna (1977-78)	321
8 Keith Smith (2010-12)	317
9 Jacob Malae (1994-96)	292
10 Ryan Rasnick (1987-90)	291

TACKLES FOR LOSS (Since 1973)

NAME (SEASONS)	NO.
1 Travis Johnson (2009-12)	49.0
2 Jarron Gilbert (2005-08)	42.0
3 Lyneil Mayo (1989-90)	40.5
4 Rayford Roberson (1975-78)	37.0
5 Bob Overly (1980-81)	35.5
6 Carl Ihenacho (2006-09)	33.5
7 Justin Cole (2006-09)	30.5
8 Keith Smith (2010-13)	29.0
9 Anthony Washington (1990-92)	27.5
10 Matt Castelo (2004-07)	27.0
Terry McDonald (1983-84)	27.0

QUARTERBACK SACKS

NAME (SEASONS)	NO.
1 Travis Johnson (2009-present)	32.0
2 Lyneil Mayo (1989-90)	30.0
3 Bob Overly (1980-81)	26.5
4 Jarron Gilbert (2005-08)	21.5
Terry McDonald (1983-84)	21.5
6 Carl Ihenacho (2006-09)	17.0
Rod Traylor (1980-81)	17.0
8 Anthony Washington (1990-92)	15.5
9 Danny Clark (1984-85)	15.0
Jessie Green (1981-82)	15.0



K.C. Clark



Ken Thomas



Lyneil Mayo



Season Leaders

RUSHING – TOTAL YARDS				
NAME (SEASON)	ATT.	NET	AVG.	TDs
1 Deoncé Whitaker (2000)	224	1,577	7.0	15
2 Sheldon Canley (1990)	296	1,248	4.2	12
3 Nathan DuPree (1992)	236	1,239	5.3	11
4 Johnny Johnson, Jr. (1988	3)			
	233	1,219	5.2	15
5 Gerald Willhite (1980)	245	1,210	4.9	11
6 Sheldon Canley (1989)	258	1,201	4.7	13
7 Gerald Willhite (1981)	285	1,154	4.0	9
8 Kevin Cole (1978)	204	1,154	5.8	7
9 Rick Kane (1975)	210	1,144	5.7	7
10 Kenny Jackson (1986)	262	1,117	4.3	12
11 De'Leon Eskridge (2012)	207	1,025	4.9	11
12 Yonus Davis (2006)	163	1,007	6.2	6
PASSING – TO				_
NAME (SEASON)	PA	PC	YDS.	TD
1 David Fales (2012)	451	327	4,193	33
2 David Fales (2013)	487	312	4,189	33
3 Mike Perez (1987)	408	243	3,260	22
4 Scott Rislov (2002)	449	275	3,251	22
5 Matt Faulkner (2011)	422	274	3,149	13
6 Ed Luther (1979)	415	241	3,049	20
7 Adam Tafralis (2007)	400	251	3,022	18
8 Scott Rislov (2003)	437	261	3,016	18
9 Mike Perez (1986)	384	228	2,934	14
10 Ralph Martini (1990)	362	204	2,928	23
PASSING – NUMBER	OF	OMBI	ETION	IC.
NAME (SEASON)	PA	PC	YDS.	TD
1 David Fales (2012)	451	327	4,193	33
2 David Fales (2012)	431	312	4,193	33
3 Scott Rislov (2002)	407 449	275	3,251	33 22
4 Matt Faulkner (2011)	449 422	275	3,149	13
5 Scott Rislov (2003)	422 437	274 261	3,016	13
6 Adam Tafralis (2007)		251		
	400		3,022	18
7 Mike Perez (1987)	408	243	3,260	22
8 Ed Luther (1979)	415	241	3,049	20
9 Jordan La Secla (2010)	391	231	2,860	16
10 Mike Perez (1986)	384	228	2,934	14



Mike Perez



Jeff Garcia



Scott Rislov



Edell Shepherd

PASSING EFFICIENCY –						
(Minimum 15 pass attempts per game played)						
NAME (SEASON)	PA	PC	YDS. RTG.			
1 David Fales (2012)	451	327	4,193 170.76			
2 Jeff Garcia (1991)	160	99	1,519 160.12			
3 Adam Tafralis (2006)	276	181	2,284 155.13			
4 David Fales (2013)	487	312	4,189 153.34			
5 Gene Menges (1949)	182	99	1,490 140.10			
6 Steve DeBerg (1976)	262	141	2,084 139.98			
7 Mike Perez (1987)	408	243	3,260 138.10			
8 Ralph Martini (1990)	362	204	2,928 138.08			
9 Adam Tafralis (2007)	400	251	3,022 135.56			
10 Chon Gallegos (1961)	197	117	1,480 133.76			
PASSING ACCURACY –						
(Minimum 15 pass attempts per game played)						

NAME (SEASON)	ATT.	COMP.	PCT.
1 David Fales (2012)	451	327	.725
2 Adam Tafralis (2006)	276	181	.656
3 Matt Faulkner (2011)	422	274	.649
4 David Fales (2013)	487	312	.641
5 Kyle Reed (2008)	253	162	.640
6 Adam Tafralis (2007)	400	251	.627
7 Ken Lutz (1988)	321	199	.619
8 Jeff Garcia (1991)	160	99	.619
9 Danny Holman (1966)	260	160	.615
10 Scott Rislov (2002)	449	275	.612
11 Carl Dean (1995)	302	182	.603

	L OFFE		
NAME (SEASON)	PLAYS	RUSH	PASS YDS.
1 David Fales (2013)	535	7	4,189 4,196
2 David Fales (2012)	493	-139	4,193 4,054
3 Scott Rislov (2002)	521	13	3,251 3,264
4 Mike Perez (1987)	450	-47	3,260 3,213
5 Adam Tafralis (2007)	476	181	3,022 3,203
6 Matt Faulkner (2011)	454	-77	3,149 3,072
7 Ed Luther (1979)	459	-52	3,049 2,997
8 Scott Rislov (2003)	490	-31	3,016 2,985
9 Mike Perez (1986)	425	35	2,934 2,969
10 Jeff Garcia (1993)	475	359	2,608 2,967

PASS RECEIVING - NU	MBEI	R OF R	ECEPTI	ONS
NAME (SEASON)	NO.	YDS.	AVG.	TD
1 Noel Grigsby (2011)	89	886	9.9	2
2 Kevin Jurovich (2007)	85	1,183	13.9	9
3 Edell Shepherd (2001)	83	1,500	18.1	14
4 Noel Grigsby (2012)	82	1,307	15.9	9
5 Chandler Jones (2013)	79	1,356	17.2	15
6 Guy Liggins (1987)	77	1,208	15.7	10
7 Guy Liggins (1986)	72	983	12.8	6
David Richmond (2008)	72	832	11.6	7
9 James Jones (2006)	70	893	12.8	10
10 Brian Roche (1995)	66	729	11.1	5
11 Jamall Broussard (2002)	62	681	11.0	5
Jabari Carr (2012)	62	639	10.3	4
13 Kevin Evans (1988)	61	887	14.5	4
Tim Kearse (1981)	61	842	13.8	7
Tuati Wooden (2003)	61	780	12.8	2
Johnny Johnson, Jr. (1988	8) 61	668	10.9	4
Chandler Jones (2011)	61	566	9.3	2
James Saxon (1987)	61	561	9.2	2
19 Jalal Beauchman (2010)	60	835	13.9	6
Charles Pauley (2002)	60	804	13.4	4
Kevin Jurovich (2009)	60	777	12.9	1

NAME (SEASON) NO. YDS. AVC. TD 1 Edell Shepherd (2001) 83 1,500 18.1 14 2 Chandler Jones (2013) 79 1,336 17.2 15 3 Noel Grigsby (2012) 82 1,307 15.9 9 4 Guy Liggins (1987) 77 1,208 15.7 10 5 Kevin Jurovich (2007) 85 1,183 13.9 9 6 Guy Liggins (1986) 72 983 12.8 6 7 Oliver Newell (1997) 58 942 16.2 11 10 Kevin Evans (1988) 61 887 14.5 4 11 Noel Grigsby (2011) 89 868 9.9 2 12 Tyler Winston (2013) 58 848 14.6 4 15 Lafo Malauulu (1986) 56 844 16.2 77 17 Tim Kears (1981) 61 842 13.8 7 15 John Broussard (2006) 52 844 16.2 77 13 Mal Beauchman (2010) 6	PASS RECEIVING	G – TC	DTAL Y	ARDS	
2 Chandler Jones (2013) 79 1,356 17.2 15 3 Noel Grigsby (2012) 82 1,307 15.9 9 4 Guy Liggins (1987) 77 1,208 15.7 10 5 Kevin Jurovich (2007) 85 1,183 13.9 9 6 Guy Liggins (1986) 72 983 12.8 6 7 Oliver Newell (1997) 58 942 16.2 11 8 Eric Richardson (1983) 54 911 16.0 8 9 James Jones (2006) 70 893 12.8 10 10 Kevin Evans (1988) 61 887 14.5 4 11 Noel Grigsby (2011) 89 886 9.9 2 12 Tyler Winston (2013) 58 858 14.8 5 13 David Richmond (2007) 55 852 15.5 3 14 Windrell Hayes (1996) 58 848 14.6 4 15 Lafo Malauulu (1986) 56 844 15.1 5 John Broussard (2006) 52 844 16.2 7 17 Tim Kearse (1981) 61 842 13.8 7 18 Jalal Beauchman (2010) 60 835 13.9 6 19 David Richmond (2008) 72 832 11.6 7 20 Noel Grigsby (2010) 56 822 14.7 4 ALL-PURPOSE RUNNITE NAME (SEASON) RUN REC. RET. VDS. 1 Sheldon Canley (1989) 1,201 353 959 2,513 2 Sheldon Canley (1989) 1,201 353 959 2,513 2 Sheldon Canley (1989) 1,201 353 959 2,513 2 Sheldon Canley (1989) 1,214 8386 574 2,213 3 Johnny Johnson, Jr. (1988) 1,219 668 315 2,202 4 Charles Pauley (2002) 67 804 1,215 2,086 5 Deoncé Whitaker (1998) 719 37 1,223 1,989 6 Deoncé Whitaker (2000) 1,577 37 151 1,765 7 Gerald Willhite (1981) 1,1154 435 — 1,589 9 Brandon Rutley (2011) 903 336 344 1,583 10 Kevin Cole (1977) 755 179 581 1,515 SCORIUE NAME (SEASON) TD EP1/2 FG TP 1 Johnny Johnson, Jr. (1988) 19 0/1 0 116 2 Austin Lopez (2012) 0 54/57 17 105 Austin Lopez (2013) 0 39/40 22 105 4 Deonce Whitaker (2000) 16 0/1 0 98 6 Gerald Willhite (1980) 14 0/1 0 86 Gerald Willhite (1980) 14 0/1 0 86 Gerald Willhite (1980) 14 0/1 0 86 10 Gerald Willhite (1980) 14 0/1 0 86 Gerald Willhite (1980) 14 0/1 0 86 Gerald Willhite (1980) 14 0/0 0 84 Charlie Harraway (1965) 14 0/0 0 84 Cha	NAME (SEASON)	NO.	YDS.	AVG.	TD
3 Noel Grigsby (2012) 82 1,307 15.9 9 4 Guy Liggins (1987) 77 1,208 15.7 10 5 Kevin Jurovich (2007) 85 1,183 13.9 9 6 Guy Liggins (1986) 72 983 12.8 6 7 Oliver Newell (1997) 58 942 16.2 11 8 Eric Richardson (1983) 54 911 16.0 8 9 James Jones (2006) 70 893 12.8 10 10 Kevin Evans (1988) 61 887 14.5 4 11 Noel Grigsby (2011) 89 886 9.9 2 12 Tyler Winston (2013) 58 848 14.6 4 15 Lafo Malaulu (1986) 56 844 16.2 7 7 17 Tim Kearse (1981) 61 842 13.8 7 18 Jalal Beauchman (2010) 60 835 13.9 6 19 David Richmond (2008) 72 832 14.6 7 15 Sheldon Canley (1989) 1,211 33 959 2,513 2 Sheldon Canley (1989) <t< td=""><td>1 Edell Shepherd (2001)</td><td>83</td><td>1,500</td><td>18.1</td><td>14</td></t<>	1 Edell Shepherd (2001)	83	1,500	18.1	14
4 Guy Liggins (1987) 77 1,208 15.7 10 5 Kevin Jurovich (2007) 85 1,183 13.9 9 6 Guy Liggins (1986) 72 983 12.8 6 7 Oliver Newell (1997) 58 942 16.2 11 8 Eric Richardson (1983) 54 911 16.0 8 9 James Jones (2006) 70 893 12.8 10 10 Kevin Evans (1988) 61 887 14.5 4 11 Noel Grigsby (2011) 89 886 9.9 2 12 Tyler Winston (2007) 55 852 15.5 3 14 Windrell Hayes (1996) 56 844 15.1 5 John Broussard (2006) 52 844 16.2 7 17 Tim Kearse (1981) 61 842 13.8 7 18 Jalal Beauchman (2010) 66 822 14.7 4 1.201 353 959 2.513 2 Sheldon Canley (1989) 1.201 353 959 2.513 2 Sheldon Canley (1989) 1.21 <td>2 Chandler Jones (2013)</td> <td>79</td> <td>1,356</td> <td>17.2</td> <td>15</td>	2 Chandler Jones (2013)	79	1,356	17.2	15
5 Kevin Jurovich (2007) 85 1,183 13.9 9 6 Guy Liggins (1986) 72 983 12.8 6 7 Oliver Newell (1997) 58 942 16.2 11 8 Eric Richardson (1983) 54 911 16.0 8 9 James Jones (2006) 70 893 12.8 10 10 Kevin Evans (1988) 61 887 14.5 4 11 Noel Grigsby (2011) 89 886 9.9 2 12 Tyler Winston (2013) 58 848 14.6 4 15 Lafo Malauulu (1986) 56 844 15.1 5 John Broussard (2006) 52 844 16.2 7 17 Tim Kearse (1981) 61 842 13.8 7 20 Noel Grigsby (2010) 56 822 14.7 4 ALL-PURPOSE RUNNING NAME (SEASON) RU RET. YDS. 1 Sheldon Canley (1989) 1,248 386 574<2,213	3 Noel Grigsby (2012)	82	1,307	15.9	9
6 Guy Liggins (1986) 72 983 12.8 6 7 Oliver Newell (1997) 58 942 16.2 11 8 Eric Richardson (1983) 54 911 16.0 8 9 James Jones (2006) 70 893 12.8 10 10 Kevin Evans (1988) 61 887 14.5 4 11 Noel Grigsby (2011) 89 866 9.9 2 12 Tyler Winston (2003) 58 858 14.8 5 13 David Richmond (2007) 55 852 15.5 3 14 Windrell Hayes (1996) 56 844 16.2 7 17 Tim Kearse (1981) 61 842 13.8 7 18 Jalal Beauchman (2010) 60 835 13.9 6 19 David Richmond (2008) 72 832 11.6 7 20 Noel Grigsby (2010) 56 844 15.2 2.02 1 Sheldon Canley (1989) 1,213 359 9.2,513 2.5heldon Canley (1989) 1,219 668 315 2,202 4 Charles Pauley (2002) 67 804 1	4 Guy Liggins (1987)	77	1,208	15.7	10
7 Oliver Newell (1997) 58 942 16.2 11 8 Eric Richardson (1983) 54 911 16.0 8 9 James Jones (2006) 70 893 12.8 10 10 Kevin Evans (1988) 61 887 14.5 4 11 Noel Grigsby (2011) 89 868 9.9 2 12 Tyler Winston (2003) 58 858 14.8 5 13 David Richmond (2007) 55 852 15.5 3 14 Windrell Hayes (1996) 58 848 14.6 4 15 Lafo Malaulu (1986) 56 844 16.2 7 7 Tim Kearse (1981) 61 842 13.8 7 18 Jalal Beauchman (2010) 60 835 13.9 6 19 David Richmond (2008) 72 832 11.6 7 20 Noel Grigsby (2010) 56 822 14.7 4 ALL-PURPOSE RUNNING ALL-PURPOSE RUNNING ALL-PURPOSE RUNNING ALL-PURPOSE RUNNING ALL-PURPOSE RUNNING	5 Kevin Jurovich (2007)	85	1,183	13.9	9
8 Eric Richardson (1983) 54 911 16.0 8 9 James Jones (2006) 70 893 12.8 10 10 Kevin Evans (1988) 61 887 14.5 4 11 Noel Grigsby (2011) 89 886 9.9 2 12 Tyler Winston (2003) 58 858 14.8 5 13 David Richmond (2007) 55 852 15.5 3 14 Windrell Hayes (1996) 56 844 16.2 7 17 Tim Kearse (1981) 61 842 13.8 7 18 Jalal Beauchman (2010) 60 835 13.9 6 19 David Richmond (2008) 72 832 11.6 7 20 Noel Grigsby (2010) 56 822 14.7 4 ALL-PURPOSE RUNNING ALL-PURPOSE RUNNING ALL-PUROSE	,				
9 James Jones (2006) 70 893 12.8 10 10 Kevin Evans (1988) 61 887 14.5 4 11 Noel Grigsby (2011) 89 886 9.9 2 12 Tyler Winston (2013) 58 858 14.8 5 13 David Richmond (2007) 55 852 15.5 3 14 Windrell Hayes (1996) 58 848 14.6 4 15 Lafo Malauulu (1986) 56 844 15.1 5 John Broussard (2006) 52 844 16.2 7 17 Tim Kearse (1981) 61 842 13.8 7 18 Jalal Beauchman (2010) 60 835 13.9 6 19 David Richmond (2008) 72 832 11.6 7 20 Noel Grigsby (2010) 56 822 14.7 4 ALL-PURPOSE RUNNING NAME (SEASON) RUN REC. RET. YDS. 1 Sheldon Canley (1989) 1,201 353 959 2,513 2 Sheldon Canley (1989) 1,201 353 959 2,513 2 Sheldon Canley (1989) 1,201 353 959 2,513 2 Sheldon Canley (1989) 1,211 353 959 2,513 3 Johnny Johnson, Jr. (1988) 1,219 668 315 2,202 4 Charles Pauley (2002) 67 804 1,215 2,086 5 Deoncé Whitaker (1998) 719 37 1,233 1,989 6 Deoncé Whitaker (1998) 719 37 1,233 1,989 6 Deoncé Whitaker (1998) 719 37 1,233 1,989 6 Deoncé Whitaker (1998) 1,210 492 42 1,744 8 Gerald Willhite (1981) 1,154 435 — 1,589 9 Brandon Rutley (2011) 903 336 344 1,583 10 Kevin Cole (1977) 755 179 581 1,515 NAME (SEASON) TD EP1/2 FG TP 1 Johnny Johnson, Jr. (1988) 19 0/1 0 116 2 Austin Lopez (2013) 0 39/40 22 105 4 Deonce Whitaker (2000) 16 0/1 0 98 Kenny Jackson (1987) 16 0/1 0 84 Charlie Harraway (1965) 14 0/0 0 84 Charlie Harraway (1965) 14 0/0 0 84 Edell Shepherd (2001) 14 0/0 10 84 Edell Shepherd (2001) 14 0/0 177 7 Mike Berg (1981) 43-45 10-16 73 8 Joe Nedney (1992) 30-33 16-30 77 7 Mike Berg (1974) 35-39 12-20 71			942		11
10 Kevin Evans (1988) 61 887 14.5 4 11 Noel Grigsby (2011) 89 886 9.9 2 12 Tyler Winston (2013) 58 858 14.8 5 13 David Richmond (2007) 55 852 15.5 3 14 Windrell Hayes (1996) 58 848 14.6 4 15 Lafo Malauulu (1986) 56 844 15.1 5 John Broussard (2006) 52 844 16.2 7 17 Tim Kearse (1981) 61 842 13.8 7 18 Jalal Beauchman (2010) 60 835 13.9 6 19 David Richmond (2008) 72 832 11.6 7 20 Noel Grigsby (2010) 56 822 14.7 4 ALL-PURPOSE RUNNING					
11 Noel Grigsby (2011) 89 886 9.9 2 12 Tyler Winston (2013) 58 858 14.8 5 13 David Richmond (2007) 55 852 15.5 3 14 Windrell Hayes (1996) 58 848 14.6 4 15 Lafo Malauulu (1986) 56 844 16.2 7 17 Tim Kearse (1981) 61 842 13.8 7 18 Jalal Beauchman (2010) 60 835 13.9 6 19 David Richmond (2008) 72 832 11.6 7 20 Noel Grigsby (2010) 56 822 14.7 4 ALL-PURPOSE RUNNER ALL-PURPOSE RUNNE					
12 Tyler Winston (2013) 58 858 14.8 5 13 David Richmond (2007) 55 852 15.5 3 14 Windrell Hayes (1996) 58 848 14.6 4 15 Lafo Malauulu (1986) 56 844 15.1 5 John Broussard (2006) 52 844 16.2 7 17 Tim Kearse (1981) 61 842 13.8 7 18 Jalal Beauchman (2010) 66 835 13.9 6 19 David Richmond (2008) 72 832 11.6 7 20 Noel Grigsby (2010) 56 822 14.7 4 ALL-PURPOSE RUNNING NAME (SEASON) RUN REC. RET YDS. 1 Sheldon Canley (1989) 1,201 353 959 2,513 2 Sbeldon Score 1 Charles Pauley (2002) 67 804 1,215 2.086 5 Deoncé Whitaker (1998) 719 37 1,513 1,765 7 Gerald Willhite (1980) 1,210 492 42 1,744 8 Gerald Willhite (1980)	. ,				
13 David Richmond (2007) 55 852 15.5 3 14 Windrell Hayes (1996) 58 848 14.6 4 15 Lafo Malauulu (1986) 56 844 15.1 5 John Broussard (2006) 52 844 16.2 7 17 Tim Kearse (1981) 61 842 13.8 7 18 Jalal Beauchman (2010) 60 835 13.9 6 19 David Richmond (2008) 72 832 11.6 7 20 Noel Grigsby (2010) 56 822 14.7 4 ALL-PURPOSE RUNNING	0,				
14 Windrell Hayes (1996) 58 848 14.6 4 15 Lafo Malauulu (1986) 56 844 15.1 5 John Broussard (2006) 52 844 16.2 7 17 Tim Kearse (1981) 61 842 13.8 7 18 Jalal Beauchman (2010) 60 835 13.9 6 19 David Richmond (2008) 72 832 11.6 7 20 Noel Grigsby (2010) 56 822 14.7 4 ALL-PURPOSE RUNNING NAME (SEASON) RUN REC. RET. YDS. 1 Sheldon Canley (1989) 1,201 353 959 2,513 2 Sheldon Canley (1990) 1,248 386 574 2,213 3 Johnny Johnson, Jr. (1988) 1,219 668 315 2,022 4 Charles Pauley (2002) 67 804 1,215 2,086 5 Deoncé Whitaker (1998) 1,210 492 42 1,744 8 Gerald Willhite (1980) 1,210 492 42 1,744 8 Gerald Willhite (1980) 1,154					
15 Lafo Malaulu (1986) 56 844 15.1 5 John Broussard (2006) 52 844 16.2 7 17 Tim Kearse (1981) 61 842 13.8 7 18 Jalal Beauchman (2010) 60 835 13.9 6 19 David Richmond (2008) 72 832 11.6 7 20 Noel Grigsby (2010) 56 822 14.7 4 ALL-PURPOSE RUNNING NAME (SEASON) RUN REC. RET. YDS. 1 Sheldon Canley (1989) 1,201 353 959 2,513 2 Sheldon Canley (1990) 1,248 386 574 2,213 3 Johnny Johnson, Jr. (1988) 1,219 668 315 2,202 4 Charles Pauley (2002) 67 804 1,215 2,086 5 Deoncé Whitaker (1000) 149 42 1,744 8 Gerald Willhite (1980) 1,210 492 42 1,744 8 Gerald Willhite (1980) 1,210 492 42 1,744 8 Gerald Willhite (1980) 1,210 492 42 1,744 8 Gerald W					
John Broussard (2006) 52 844 16.2 7 17 Tim Kearse (1981) 61 842 13.8 7 18 Jalal Beauchman (2010) 60 835 13.9 6 19 David Richmond (2008) 72 832 11.6 7 20 Noel Grigsby (2010) 56 822 14.7 4 ALL-PURPOSE RUNING NAME (SEASON) RUN REC. RET. YDS. 1 Sheldon Canley (1989) 1,201 353 959 2,513 2 Sheldon Canley (1990) 1,248 386 574 2,213 3 Johnny Johnson, Jr. (1988)					
17 Tim Kearse (1981) 61 842 13.8 7 18 Jalal Beauchman (2010) 60 835 13.9 6 19 David Richmond (2008) 72 832 11.6 7 20 Noel Grigsby (2010) 56 822 14.7 4 ALL-PURPOSE RUNNING ALL-PURPORE RUNNING ALL-PURPORE RUNNING ALL-PURPORE RUNNING ALL-PURPORE RUNNING ALL-PURPORE RUNNINC					
18 Jalal Beauchman (2010) 60 835 13.9 6 19 David Richmond (2008) 72 832 11.6 7 20 Noel Grigsby (2010) 56 822 14.7 4 ALL-PURPOSE RUNNING NAME (SEASON) RUN REC. RET. YDS. 1 Sheldon Canley (1989) 1,201 353 959 2,513 2 Sheldon Canley (1990) 1,248 386 574 2,213 3 Johnny Johnson, Jr. (1988)					
19 David Richmond (2008) 72 832 11.6 7 20 Noel Grigsby (2010) 56 822 14.7 4 ALL-PURPOSE RUNNING NAME (SEASON) RUN REC. RET. YDS. 1 Sheldon Canley (1989) 1,201 353 959 2,513 2 Sheldon Canley (1990) 1,248 386 574 2,213 3 Johnny Johnson, Jr. (1988) . 1,219 668 315 2,202 4 Charles Pauley (2002) 67 804 1,215 2,086 5 Deoncé Whitaker (1998) 719 37 1,513 1,765 7 Gerald Willhite (1980) 1,210 492 42 1,744 8 Gerald Willhite (1980) 1,210 435 1,589 9 Brandon Rutley (2011) 903 336 344 1,583 10 Kevin Cole (1977) 755 179 581 1,515 KDEXEXENT NAME (SEASON)					
20 Noel Grigsby (2010) 56 822 14.7 4 ALL-PURPOSE RUNNICS NAME (SEASON) RUN REC. RET. YDS. 1 Sheldon Canley (1989) 1,201 353 959 2,513 2 Sheldon Canley (1990) 1,248 386 574 2,213 3 Johnny Johnson, Jr. (1988) 1,219 668 315 2,202 4 Charles Pauley (2002) 67 804 1,215 2,086 5 Deoncé Whitaker (1998) 719 37 1,233 1,989 6 Deoncé Whitaker (2000) 1,577 37 151 1,765 7 Gerald Willhite (1980) 1,210 492 42 1,744 8 Gerald Willhite (1981) 1,154 435 1,589 9 Brandon Rutley (2011) 903 336 344 1,583 10 Kevin Cole (1977) 755 179 581 1,515 SCORING NAME (SEASON) TD EP1/2 FG TP 1 Johnny Johnson, Jr. (1988) 19 0/1 0 116 2 Austin Lopez (2012) 0 54/57 17 105 Austrin Lo					
ALL-PURPOSE RUNNING NAME (SEASON) RUN REC. RET. YDS. 1 Sheldon Canley (1989) 1,201 353 959 2,513 2 Sheldon Canley (1990) 1,248 386 574 2,213 3 Johnny Johnson, Jr. (1988) 1,219 668 315 2,202 4 Charles Pauley (2002) 67 804 1,215 2,086 5 Deoncé Whitaker (1998) 719 37 1,523 1,989 6 Deoncé Whitaker (2000) 1,577 37 151 1,765 7 Gerald Willhite (1980) 1,210 492 42 1,744 8 Gerald Willhite (1981) 1,154 435 — 1,589 9 Brandon Rutley (2011) 903 336 344 1,583 10 Kevin Cole (1977) 755 179 581 1,515 SECORISE NAME (SEASON) TD EP1/2 FG TP 1 Johnny Johnson, Jr. (1988) 19 0/1 0 116 2 Austin Lopez (2012) 0 54/57 17 105 Austin Lopez (2013) 0 99 Sheldo					
NAME (SEASON) RUN REC. RET. YDS. 1 Sheldon Canley (1989) 1,201 353 959 2,513 2 Sheldon Canley (1990) 1,248 386 574 2,213 3 Johnny Johnson, Jr. (1988) 1,219 668 315 2,202 4 Charles Pauley (2002) 67 804 1,215 2,086 5 Deoncé Whitaker (1998) 719 37 1,533 1,989 6 Deoncé Whitaker (2000) 1,577 37 151 1,765 7 Gerald Willhite (1980) 1,210 492 42 1,744 8 Gerald Willhite (1981) 1,154 435	20 1 Voci Gilgsby (2010)	50	022	11.7	т
1 Sheldon Canley (1989) 1,201 353 959 2,513 2 Sheldon Canley (1990) 1,248 386 574 2,213 3 Johnny Johnson, Jr. (1988) 1,219 668 315 2,202 4 Charles Pauley (2002) 67 804 1,215 2,086 5 Deoncé Whitaker (1998) 719 37 1,233 1,989 6 Deoncé Whitaker (2000) 1,577 37 151 1,765 7 Gerald Willhite (1980) 1,210 492 42 1,744 8 Gerald Willhite (1981) 1,154 435 — 1,589 9 Brandon Rutley (2011) 903 336 344 1,583 10 Kevin Cole (1977) 755 179 581 1,515 SCORING SCORING Austin Lopez (2012) 0 54/57 17 105 Austin Lopez (2013) 0 39/40 22 105 4 Deonce Whitaker (2000) 16 0/1 0 98 Kenny Jackson (1987) 16 0/1 0 98 Kenny Jackson (1989)	ALL-PURPOS	SE RU	NNIN	G	
2 Sheldon Canley (1990) 1,248 386 574 2,213 3 Johnny Johnson, Jr. (1988) 1,219 668 315 2,202 4 Charles Pauley (2002) 67 804 1,215 2,086 5 Deoncé Whitaker (1998) 719 37 1,233 1,989 6 Deoncé Whitaker (2000) 1,577 37 151 1,765 7 Gerald Willhite (1980) 1,210 492 42 1,744 8 Gerald Willhite (1981) 1,154 435 — 1,589 9 Brandon Rutley (2011) 903 336 344 1,583 10 Kevin Cole (1977) 755 179 581 1,515 SCORING NAME (SEASON) TD EP1/2 FG TP 1 Johnny Johnson, Jr. (1988) 19 0/1 0 116 2 Austin Lopez (2012) 0 54/57 17 105 Austin Lopez (2013) 0 39/40 22 105 4 Deonce Whitaker (2000) 16 0/1 0 98 Kenny Jackson (1987) 16 0/1 0 98 6 Sheldon Canley (1990) 15 0/0 0 90 Sheldon Canley (1989) 15 0/0 0 90 Sheldon Canley (1989) 15 0/0 0 84 Charlie Harraway (1965) 14 0/1 0 84 Charlie Harraway (1965) 14 0/0 0 84 Charlie Harraway (1965) 14 0/0 0 84 Edell Shepherd (2001) 14 0/0 0 84 Edell Shepherd (2001) 14 0/0 7 3 Sergio Olivarez (1986) 41-43 15-21 86 4 Jens Alvernik (2011) 26-26 18-25 80 5 Nick Gilliam (2002) 42-44 12-20 78 6 Lou Rodriguez (1975) 29-33 16-30 77 7 Mike Berg (1981) 43-45 10-16 73 8 Joe Nedney (1992) 30-33 14-19 72 9 Ron Ploger (1974) 35-39 12-20 71	NAME (SEASON)	RUN	REC.	RET.	YDS.
3 Johnny Johnson, Jr. (1988) 1,219 668 315 2,202 4 Charles Pauley (2002) 67 804 1,215 2,086 5 Deoncé Whitaker (1998) 719 37 1,233 1,989 6 Deoncé Whitaker (2000) 1,577 37 151 1,765 7 Gerald Willhite (1980) 1,210 492 42 1,744 8 Gerald Willhite (1981) 1,154 435 — 1,589 9 Brandon Rutley (2011) 903 336 344 1,583 10 Kevin Cole (1977) 755 179 581 1,515 SCORING NAME (SEASON) TD EP1/2 FG TP 1 Johnny Johnson, Jr. (1988) 19 0/1 0 116 2 Austin Lopez (2012) 0 54/57 17 105 Austin Lopez (2013) 0 39/40 22 105 4 Deonce Whitaker (2000) 16 0/1 0 98 Kenny Jackson (1987) 16 0/1 0 98 Kenny Jackson (1987) 16 0/1 0 98 6 Sheldon Canley (1990) 15 0/0 0 90 Sheldon Canley (1989) 15 0/0 0 90 8 Sergio Olivarez (1986) 0 41/0 15 86 Gerald Willhite (1981) 14 0/0 0 84 Charlie Harraway (1965) 14 0/0 0 84 Charlie Harraway (1965) 14 0/0 0 84 Edell Shepherd (2001) 14 0/0 0 84 Edell Shepherd (2001) 14 0/0 7 3 Sergio Olivarez (1986) 41-43 15-21 86 4 Jens Alvernik (2011) 26-26 18-25 80 5 Nick Gilliam (2002) 42-44 12-20 78 6 Lou Rodriguez (1975) 29-33 16-30 77 7 Mike Berg (1981) 43-45 10-16 73 8 Joe Nedney (1992) 30-33 14-19 72 9 Ron Ploger (1974) 35-39 12-20 71	1 Sheldon Canley (1989)	1,201	353	959	2,513
1,219 668 315 2,202 4 Charles Pauley (2002) 67 804 1,215 2,086 5 Deoncé Whitaker (1998) 719 37 1,233 1,989 6 Deoncé Whitaker (2000) 1,577 37 151 1,765 7 Gerald Willhite (1980) 1,210 492 42 1,744 8 Gerald Willhite (1981) 1,154 435	2 Sheldon Canley (1990)	1,248	386	574	2,213
4 Charles Pauley (2002) 67 804 1,215 2,086 5 Deoncé Whitaker (1998) 719 37 1,233 1,989 6 Deoncé Whitaker (2000) 1,577 37 151 1,765 7 Gerald Willhite (1980) 1,210 492 42 1,744 8 Gerald Willhite (1981) 1,154 435	3 Johnny Johnson, Jr. (198	38)			
5 Deoncé Whitaker (1998) 719 37 1,233 1,989 6 Deoncé Whitaker (2000) 1,577 37 151 1,765 7 Gerald Willhite (1980) 1,210 492 42 1,744 8 Gerald Willhite (1981) 1,154 435		1,219	668	315	2,202
6 Deoncé Whitaker (2000) 1,577 37 151 1,765 7 Gerald Willhite (1980) 1,210 492 42 1,744 8 Gerald Willhite (1981) 1,154 435 — 1,589 9 Brandon Rutley (2011) 903 336 344 1,583 10 Kevin Cole (1977) 755 179 581 1,515 SCORING NAME (SEASON) TD EP1/2 FG TP 1 Johnny Johnson, Jr. (1988) 19 0/1 0 116 2 Austin Lopez (2012) 0 54/57 17 105 Austin Lopez (2013) 0 39/40 22 105 4 Deonce Whitaker (2000) 16 0/1 0 98 Kenny Jackson (1987) 16 0/1 0 98 6 Sheldon Canley (1990) 15 0/0 0 90 Sheldon Canley (1989) 15 0/0 0 90 8 Sergio Olivarez (1986) 0 41/0 15 86 Gerald Willhite (1980) 14 0/1 0 84 Charlie Harraway (1965) 14 0/0 0 84 Charlie Harraway (1965) 14 0/0 0 84 Charlie Harraway (1965) 14 0/0 0 84 Edell Shepherd (2011) 14 0/0 0 84 Edell Shepherd (2013) 39-40 22-27 105 3 Sergio Olivarez (1986) 41-43 15-21 86 4 Jens Alvernik (2011) 26-26 18-25 80 5 Nick Gilliam (2002) 42-44 12-20 78 6 Lou Rodriguez (1975) 29-33 16-30 77 7 Mike Berg (1981) 43-45 10-16 73 8 Joe Nedney (1992) 30-33 14-19 72 9 Ron Ploger (1974) 35-39 12-20 71	,				
1,577 37 151 1,765 7 Gerald Willhite (1980) 1,210 492 42 1,744 8 Gerald Willhite (1981) 1,154 435 — 1,589 9 Brandon Rutley (2011) 903 336 344 1,583 10 Kevin Cole (1977) 755 179 581 1,515 SCORING NAME (SEASON) TD EP1/2 FG TP 1 Johnny Johnson, Jr. (1988) 19 0/1 0 116 2 Austin Lopez (2012) 0 54/57 17 105 Austin Lopez (2013) 0 39/40 22 105 4 Deonce Whitaker (2000) 16 0/1 0 98 6 Sheldon Canley (1989) 15 0/0 0 90 Sheldon Canley (1989) 15 0/0 0 90 8 Sergio Olivarez (1986) 0 41/0 15 86 Gerald Willhite (1981) 14 0/0 0 84 Charlie Harraway (1965) 14 0/0 84			37	1,233	1,989
7 Gerald Willhite (1980) 1,210 492 42 1,744 8 Gerald Willhite (1981) 1,154 435 — 1,589 9 Brandon Rutley (2011) 903 336 344 1,583 10 Kevin Cole (1977) 755 179 581 1,515 SCORING SCORING NAME (SEASON) TD EP1/2 FG TP 1 Johnny Johnson, Jr. (1988) 19 0/1 0 116 2 Austin Lopez (2012) 0 54/57 17 105 Austin Lopez (2013) 0 39/40 22 105 4 Deonce Whitaker (2000) 16 0/1 0 98 Kenny Jackson (1987) 16 0/1 0 90 Sheldon Canley (1989) 15 0/0 0 90 Sheldon Canley (1989) 15 0/0 0 84 Charlie Harraway (1965) 14 0/0 84 Charlie Harraway (1965) 14 0/0 0 84 Edell Shepherd (2011) 14 0/0 0 84 Edell S	6 Deoncé Whitaker (2000)				
8 Gerald Willhite (1981) 1,154 435 — 1,589 9 Brandon Rutley (2011) 903 336 344 1,583 10 Kevin Cole (1977) 755 179 581 1,515 SCORING NAME (SEASON) TD EP1/2 FG TP 1 Johnny Johnson, Jr. (1988) 19 0/1 0 116 2 Austin Lopez (2012) 0 54/57 17 105 Austin Lopez (2013) 0 39/40 22 105 4 Deonce Whitaker (2000) 16 0/1 0 98 Kenny Jackson (1987) 16 0/1 0 99 6 Sheldon Canley (1990) 15 0/0 0 90 Sheldon Canley (1989) 15 0/0 0 90 8 Sergio Olivarez (1986) 0 41/0 15 86 Gerald Willhite (1980) 14 0/1 0 86 10 Gerald Willhite (1981) 14 0/0 0 84 Charlie Harraway (1965) 14 0/0 0 84 Edell Shepherd (2001) 14 0/0 0 84 Edell Shepherd (2011) 14 0/0 7 NAME (SEASON) XP FG TP 1 Austin Lopez (2012) 54-57 17-17 105 Austin Lopez (2013) 39-40 22-27 105 3 Sergio Olivarez (1986) 41-43 15-21 86 4 Jens Alvernik (2011) 26-26 18-25 80 5 Nick Gilliam (2002) 42-44 12-20 78 6 Lou Rodriguez (1975) 29-33 16-30 77 7 Mike Berg (1981) 43-45 10-16 73 8 Joe Nedney (1992) 30-33 14-19 72 9 Ron Ploger (1974) 35-39 12-20 71					
9 Brandon Rutley (2011) 903 336 344 1,583 10 Kevin Cole (1977) 755 179 581 1,515 SCORING NAME (SEASON) TD EP1/2 FG TP 1 Johnny Johnson, Jr. (1988) 19 0/1 0 116 2 Austin Lopez (2012) 0 54/57 17 105 Austin Lopez (2013) 0 39/40 22 105 4 Deonce Whitaker (2000) 16 0/1 0 98 Kenny Jackson (1987) 16 0/1 0 99 6 Sheldon Canley (1990) 15 0/0 0 90 Sheldon Canley (1989) 15 0/0 0 90 8 Sergio Olivarez (1986) 0 41/0 15 86 Gerald Willhite (1980) 14 0/1 0 86 10 Gerald Willhite (1981) 14 0/0 0 84 Charlie Harraway (1965) 14 0/0 0 84 Edell Shepherd (2001) 14 0/0 0 84 Edell Shepherd (2011) 14 0/0 0 84 Edell Shepherd (2011) 14 0/0 7 3 Sergio Olivarez (1986) 41-43 15-21 86 4 Jens Alvernik (2011) 26-26 18-25 80 5 Nick Gilliam (2002) 42-44 12-20 78 6 Lou Rodriguez (1975) 29-33 16-30 77 7 Mike Berg (1981) 43-45 10-16 73 8 Joe Nedney (1992) 30-33 14-19 72 9 Ron Ploger (1974) 35-39 12-20 71					
10 Kevin Cole (1977) 755 179 581 1,515 SCORING NAME (SEASON) TD EP1/2 FG TP 1 Johnny Johnson, Jr. (1988) 19 0/1 0 116 2 Austin Lopez (2012) 0 54/57 17 105 Austin Lopez (2013) 0 39/40 22 105 4 Deonce Whitaker (2000) 16 0/1 0 98 Kenny Jackson (1987) 16 0/1 0 90 Sheldon Canley (1990) 15 0/0 0 90 Sheldon Canley (1989) 15 0/0 0 90 Sheldon Canley (1989) 14 0/1 0 86 10 Gerald Willhite (1981) 14 0/0 0 84 Edell Shepherd (2001) 14 0/0 0 84 Edell Shepherd (2001) 14 0/0 0 84 Edell Shepherd (2011) 54-57 17-17 105 Austin Lopez (2012) 54-57					
SCORING NAME (SEASON) TD EP1/2 FG TP 1 Johnny Johnson, Jr. (1988) 19 0/1 0 116 2 Austin Lopez (2012) 0 54/57 17 105 Austin Lopez (2013) 0 39/40 22 105 4 Deonce Whitaker (2000) 16 0/1 0 98 Kenny Jackson (1987) 16 0/1 0 90 Sheldon Canley (1990) 15 0/0 0 90 Sheldon Canley (1989) 15 0/0 0 90 Sheldon Canley (1980) 14 0/1 0 86 Gerald Willhite (1980) 14 0/0 0 84 Charlie Harraway (1965) 14 0/0 0 84 Edell Shepherd (2001) 14 0/0 0 84 Edell Shepherd (2011) 54-57 17-17 105 Austin Lopez (2012) 54-57 17-17 105 Austin Lopez (2013) 39-40					
NAME (SEASON) TD EP1/2 FG TP 1 Johnny Johnson, Jr. (1988) 19 0/1 0 116 2 Austin Lopez (2012) 0 54/57 17 105 Austin Lopez (2013) 0 39/40 22 105 4 Deonce Whitaker (2000) 16 0/1 0 98 Kenny Jackson (1987) 16 0/1 0 98 6 Sheldon Canley (1990) 15 0/0 0 90 Sheldon Canley (1989) 15 0/0 0 90 8 Sergio Olivarez (1986) 0 41/0 15 86 Gerald Willhite (1980) 14 0/1 0 84 Edell Shepherd (2001) 14 0/0 0 84 Edell Shepherd (2001) 14 0/0 0 84 Edell Shepherd (2011) 14 0/0 0 84 Edell Shepherd (2011) 14 0/0 0 84 Edell Shepherd (2011) 39-40 22-27	10 Kevin Cole (1977)	755	179	561	1,515
$\begin{array}{cccccccccccccccccccccccccccccccccccc$	SCO	RING			
2 Austin Lopez (2012) 0 54/57 17 105 Austin Lopez (2013) 0 39/40 22 105 4 Deonce Whitaker (2000) 16 0/1 0 98 Kenny Jackson (1987) 16 0/1 0 98 6 Sheldon Canley (1990) 15 0/0 0 90 Sheldon Canley (1989) 15 0/0 0 90 Sheldon Canley (1989) 15 0/0 0 90 8 Sergio Olivarez (1986) 0 41/0 15 86 Gerald Willhite (1980) 14 0/1 0 84 Charlie Harraway (1965) 14 0/0 0 84 Edell Shepherd (2001) 14 0/0 0 84 Edell Shepherd (2011) 14 0/0 0 84 KICK SCORING KICK SCONING KICK SCONING Austin Lopez (2012) 54-57 17-17 105 Austin Lopez (2013) 39-40 22-27 105 3 Sergio Olivarez (1986) 41-43	NAME (SEASON)	TD	EP1/2	FG	ТР
Austin Lopez (2013) 0 39/40 22 105 4 Deonce Whitaker (2000) 16 0/1 0 98 Kenny Jackson (1987) 16 0/1 0 98 6 Sheldon Canley (1990) 15 0/0 0 90 Sheldon Canley (1989) 15 0/0 0 90 Sheldon Canley (1989) 15 0/0 0 90 8 Sergio Olivarez (1986) 0 41/0 15 86 Gerald Willhite (1980) 14 0/1 0 84 Charlie Harraway (1965) 14 0/0 0 84 Edell Shepherd (2001) 14 0/0 0 84 KICK SCORING KICK SCORING KICK SCORING NAME (SEASON) XP FG TP 1 Austin Lopez (2012) 54-57 17-17 105 Austin Lopez (2013) 39-40 22-27 105 3 Sergio Olivarez (1986) 41-43 15-21 86 4 Jens Alvernik (2011) 26-26 18-25 8	1 Johnny Johnson, Jr. (198	88) 19	0/1	0	116
4 Deonce Whitaker (2000) 16 0/1 0 98 Kenny Jackson (1987) 16 0/1 0 98 6 Sheldon Canley (1990) 15 0/0 0 90 Sheldon Canley (1989) 15 0/0 0 90 Sheldon Canley (1989) 15 0/0 0 90 8 Sergio Olivarez (1986) 0 41/0 15 86 Gerald Willhite (1980) 14 0/1 0 84 Charlie Harraway (1965) 14 0/0 0 84 Edell Shepherd (2001) 14 0/0 0 84 KICK SCORING KICK SCONING XP FG TP 1 Austin Lopez (2012) 54-57 17-17 105 Austin Lopez (2013) 39-40 22-27 105 3 Sergio Olivarez (1986) 41-43 15-21 86 4 Jens Alvernik (2011) 26-26 18-25 80 5 Nick Gilliam (2002) 42-44 12-20 78 6 Lou Rodriguez (1975) 29-	2 Austin Lopez (2012)	0	54/57	17	105
Kenny Jackson (1987) 16 0/1 0 98 6 Sheldon Canley (1990) 15 0/0 0 90 Sheldon Canley (1989) 15 0/0 0 90 8 Sergio Olivarez (1986) 0 41/0 15 86 Gerald Willhite (1980) 14 0/1 0 84 Charlie Harraway (1965) 14 0/0 0 84 Edell Shepherd (2001) 14 0/0 0 84 Edell Shepherd (2001) 14 0/0 0 84 Charlie Harraway (1965) 14 0/0 0 84 Edell Shepherd (2001) 14 0/0 0 84 Edell Shepherd (2011) 14 0/0 0 84 KICK SCORING KICK SCORING All Austin Lopez (2012) 54-57 17-17 105 Austin Lopez (2013) 39-40 22-27 105 3 Sergio Olivarez (1986) 41-43 15-21 80 <tr< td=""><td>Austin Lopez (2013)</td><td>0</td><td>39/40</td><td>22</td><td>105</td></tr<>	Austin Lopez (2013)	0	39/40	22	105
6 Sheldon Canley (1990) 15 0/0 0 90 Sheldon Canley (1989) 15 0/0 0 90 8 Sergio Olivarez (1986) 0 41/0 15 86 Gerald Willhite (1980) 14 0/1 0 86 10 Gerald Willhite (1981) 14 0/0 0 84 Charlie Harraway (1965) 14 0/0 0 84 Edell Shepherd (2001) 14 0/0 0 84 KICK SCORING KICK SCORING KICK SCORING AMME (SEASON) XP FG TP 1 Austin Lopez (2012) 34-57 17-17 105 Austin Lopez (2013) 39-40 22-27 105 3 Sergio Olivarez (1986) 41-43 15-21 86 4 Jens Alvernik (2011) 26-26 18-25 80 5 Nick Gilliam (2002) 42-44 12-20 78 6 Lou Rodriguez (1975) 29-33 16-30 77 7 Mike Berg (1981) 43-45 10-16 73 8	4 Deonce Whitaker (2000)) 16	0/1	0	98
Sheldon Canley (1989) 15 0/0 0 90 8 Sergio Olivarez (1986) 0 41/0 15 86 Gerald Willhite (1980) 14 0/1 0 86 10 Gerald Willhite (1981) 14 0/0 0 84 Charlie Harraway (1965) 14 0/0 0 84 Edell Shepherd (2001) 14 0/0 0 84 KICK SCORING KICK SCORING AMME (SEASON) XP FG TP 1 Austin Lopez (2012) 54-57 17-17 105 Austin Lopez (2013) 39-40 22-27 105 3 Sergio Olivarez (1986) 41-43 15-21 86 4 Jens Alvernik (2011) 26-26 18-25 80 5 Nick Gilliam (2002) 42-44 12-20 78 6 Lou Rodriguez (1975) 29-33 16-30 77 7 Mike Berg (1981) 43-45 10-16 73 8 Joe Nedney (1992) 30-33 14-19 72 9 Ron Ploger (1974) 35-39 12-20 <td< td=""><td>Kenny Jackson (1987)</td><td>16</td><td>0/1</td><td>0</td><td>98</td></td<>	Kenny Jackson (1987)	16	0/1	0	98
8 Sergio Olivarez (1986) 0 41/0 15 86 Gerald Willhite (1980) 14 0/1 0 86 10 Gerald Willhite (1981) 14 0/0 0 84 Charlie Harraway (1965) 14 0/0 0 84 Edell Shepherd (2001) 14 0/0 0 84 KICK SCORING KICK SCORING NAME (SEASON) XP FG TP 1 Austin Lopez (2012) 54-57 17-17 105 Austin Lopez (2013) 39-40 22-27 105 3 Sergio Olivarez (1986) 41-43 15-21 86 4 Jens Alvernik (2011) 26-26 18-25 80 5 Nick Gilliam (2002) 42-44 12-20 78 6 Lou Rodriguez (1975) 29-33 16-30 77 7 Mike Berg (1981) 43-45 10-16 73 8 Joe Nedney (1992) 30-33 14-19 72 9 Ron Ploger (1974) 35-39 12-20 71	6 Sheldon Canley (1990)	15	0/0	0	90
Gerald Willhite (1980) 14 0/1 0 86 10 Gerald Willhite (1981) 14 0/0 0 84 Charlie Harraway (1965) 14 0/0 0 84 Edell Shepherd (2001) 14 0/0 0 84 KICK SCORING KICK SCORING KICK SCORING AMME (SEASON) XP FG TP 1 Austin Lopez (2012) 54-57 17-17 105 Austin Lopez (2013) 39-40 22-27 105 3 Sergio Olivarez (1986) 41-43 15-21 86 4 Jens Alvernik (2011) 26-26 18-25 80 5 Nick Gilliam (2002) 42-44 12-20 78 6 Lou Rodriguez (1975) 29-33 16-30 77 7 Mike Berg (1981) 43-45 10-16 73 8 Joe Nedney (1992) 30-33 14-19 72 9 Ron Ploger (1974) 35-39 12-20 71		15	0/0	0	90
10 Gerald Willhite (1981) 14 0/0 0 84 Charlie Harraway (1965) 14 0/0 0 84 Edell Shepherd (2001) 14 0/0 0 84 KICK SCORING KICK SCORING NAME (SEASON) XP FG TP 1 Austin Lopez (2012) 54-57 17-17 105 Austin Lopez (2013) 39-40 22-27 105 3 Sergio Olivarez (1986) 41-43 15-21 86 4 Jens Alvernik (2011) 26-26 18-25 80 5 Nick Gilliam (2002) 42-44 12-20 78 6 Lou Rodriguez (1975) 29-33 16-30 77 7 Mike Berg (1981) 43-45 10-16 73 8 Joe Nedney (1992) 30-33 14-19 72 9 Ron Ploger (1974) 35-39 12-20 71		0	41/0	15	86
Charlie Harraway (1965) 14 0/0 0 84 Edell Shepherd (2001) 14 0/0 0 84 KICK SCORING KICK SCORING TP 1 Austin Lopez (2012) 54-57 17-17 105 Austin Lopez (2013) 39-40 22-27 105 3 Sergio Olivarez (1986) 41-43 15-21 86 4 Jens Alvernik (2011) 26-26 18-25 80 5 Nick Gilliam (2002) 42-44 12-20 78 6 Lou Rodriguez (1975) 29-33 16-30 77 7 Mike Berg (1981) 43-45 10-16 73 8 Joe Nedney (1992) 30-33 14-19 72 9 Ron Ploger (1974) 35-39 12-20 71	Gerald Willhite (1980)	14		0	86
Edell Shepherd (2001) 14 0/0 0 84 KICK SCORING NAME (SEASON) XP FG TP 1 Austin Lopez (2012) 54-57 17-17 105 Austin Lopez (2013) 39-40 22-27 105 3 Sergio Olivarez (1986) 41-43 15-21 86 4 Jens Alvernik (2011) 26-26 18-25 80 5 Nick Gilliam (2002) 42-44 12-20 78 6 Lou Rodriguez (1975) 29-33 16-30 77 7 Mike Berg (1981) 43-45 10-16 73 8 Joe Nedney (1992) 30-33 14-19 72 9 Ron Ploger (1974) 35-39 12-20 71			0/0	0	84
KICK SCORING NAME (SEASON) XP FG TP 1 Austin Lopez (2012) 54-57 17-17 105 Austin Lopez (2013) 39-40 22-27 105 3 Sergio Olivarez (1986) 41-43 15-21 86 4 Jens Alvernik (2011) 26-26 18-25 80 5 Nick Gilliam (2002) 42-44 12-20 78 6 Lou Rodriguez (1975) 29-33 16-30 77 7 Mike Berg (1981) 43-45 10-16 73 8 Joe Nedney (1992) 30-33 14-19 72 9 Ron Ploger (1974) 35-39 12-20 71		5) 14			84
NAME (SEASON) XP FG TP 1 Austin Lopez (2012) 54-57 17-17 105 Austin Lopez (2013) 39-40 22-27 105 3 Sergio Olivarez (1986) 41-43 15-21 86 4 Jens Alvernik (2011) 26-26 18-25 80 5 Nick Gilliam (2002) 42-44 12-20 78 6 Lou Rodriguez (1975) 29-33 16-30 77 7 Mike Berg (1981) 43-45 10-16 73 8 Joe Nedney (1992) 30-33 14-19 72 9 Ron Ploger (1974) 35-39 12-20 71	Edell Shepherd (2001)	14	0/0	0	84
NAME (SEASON) XP FG TP 1 Austin Lopez (2012) 54-57 17-17 105 Austin Lopez (2013) 39-40 22-27 105 3 Sergio Olivarez (1986) 41-43 15-21 86 4 Jens Alvernik (2011) 26-26 18-25 80 5 Nick Gilliam (2002) 42-44 12-20 78 6 Lou Rodriguez (1975) 29-33 16-30 77 7 Mike Berg (1981) 43-45 10-16 73 8 Joe Nedney (1992) 30-33 14-19 72 9 Ron Ploger (1974) 35-39 12-20 71		CODI	NC		
1 Austin Lopez (2012) 54-57 17-17 105 Austin Lopez (2013) 39-40 22-27 105 3 Sergio Olivarez (1986) 41-43 15-21 86 4 Jens Alvernik (2011) 26-26 18-25 80 5 Nick Gilliam (2002) 42-44 12-20 78 6 Lou Rodriguez (1975) 29-33 16-30 77 7 Mike Berg (1981) 43-45 10-16 73 8 Joe Nedney (1992) 30-33 14-19 72 9 Ron Ploger (1974) 35-39 12-20 71				FG	ТР
Austin Lopez (2013) 39-40 22-27 105 3 Sergio Olivarez (1986) 41-43 15-21 86 4 Jens Alvernik (2011) 26-26 18-25 80 5 Nick Gilliam (2002) 42-44 12-20 78 6 Lou Rodriguez (1975) 29-33 16-30 77 7 Mike Berg (1981) 43-45 10-16 73 8 Joe Nedney (1992) 30-33 14-19 72 9 Ron Ploger (1974) 35-39 12-20 71					
3 Sergio Olivarez (1986) 41-43 15-21 86 4 Jens Alvernik (2011) 26-26 18-25 80 5 Nick Gilliam (2002) 42-44 12-20 78 6 Lou Rodriguez (1975) 29-33 16-30 77 7 Mike Berg (1981) 43-45 10-16 73 8 Joe Nedney (1992) 30-33 14-19 72 9 Ron Ploger (1974) 35-39 12-20 71					
4 Jens Alvernik (2011) 26-26 18-25 80 5 Nick Gilliam (2002) 42-44 12-20 78 6 Lou Rodriguez (1975) 29-33 16-30 77 7 Mike Berg (1981) 43-45 10-16 73 8 Joe Nedney (1992) 30-33 14-19 72 9 Ron Ploger (1974) 35-39 12-20 71					
5 Nick Gilliam (2002) 42-44 12-20 78 6 Lou Rodriguez (1975) 29-33 16-30 77 7 Mike Berg (1981) 43-45 10-16 73 8 Joe Nedney (1992) 30-33 14-19 72 9 Ron Ploger (1974) 35-39 12-20 71					
6 Lou Rodriguez (1975) 29-33 16-30 77 7 Mike Berg (1981) 43-45 10-16 73 8 Joe Nedney (1992) 30-33 14-19 72 9 Ron Ploger (1974) 35-39 12-20 71					
7 Mike Berg (1981) 43-45 10-16 73 8 Joe Nedney (1992) 30-33 14-19 72 9 Ron Ploger (1974) 35-39 12-20 71					
8 Joe Nedney (1992) 30-33 14-19 72 9 Ron Ploger (1974) 35-39 12-20 71	_				
9 Ron Ploger (1974) 35-39 12-20 71	-				
-					
	_	35-	42 1	1-19	68

41-47

Sergio Olivarez (1987)

9-17

68

0	T	1
Season	1 620	dore
Juson	Lu	ucio



PERFECT PAT K	ICK	SCORI	NG	
NAME (SEASON)			ХР	-XPA
1 Jeff Carr (2004)				40-40
2 David Silberstein (1998)				33-33
3 David Bowen (1990)				28-28
4 Jens Alvernik (2011)				26-26
4 Jared Strubeck (2007)				22-22
PUNTING – T	OTAI	YARE	DS	
NAME (SEASON)	NO.	YDS.	AVG.	BLK
1 Joe Hicks (1972)	82	3,105	37.9	0
2 Philip Zavala (2009)	72	3,036	42.2	0
3 Harrison Waid (2010)	68	2,980	43.8	0
4 Joe Furlow (1996)	68	2,975	43.8	0
5 John McMillen (1971)	74	2,947	39.8	3
6 Waylon Prather (2005)	74	2,908	39.3	0
7 Randy Cardin (1966)	66	2,786	42.2	2
8 Philip Zavala (2008)	76	2,781	36.6	0
9 Waylon Prather (2006)	63	2,771	43.9	0
10 Sean Laughlin (1984)	68	2,727	40.1	0
PUNTING AVERAGE		nimum	50 Pun	ts)
NAME (SEASON)	NO.	YDS.	AVG.	BLK
1 Tim Morgan (1999)	57	2,510	44.0	0
2 Waylon Prather (2006)	63	2,771	43.9	0
3 Harrison Waid (2010)	68	2,980	43.8	0
4 Joe Furlow (1996)	68	2,975	43.8	0
5 Lee Myhre (1992)	54	2,316	42.9	0
6 Jason Chapple (1997)	60	2,569	42.8	0
7 Harrison Waid (2011)	52	2,225	42.8	0
8 Jim Hughes (1989)	63	2,673	42.4	0
9 Harrison Waid (2012)	52	2,198	42.3	0
10 Randy Cardin (1966)	66	2,786	42.2	2
KICKOFF RETU				
(Minimum 1.2)				TD
NAME (SEASON)	NO.	YDS.	AVG.	TD
1 Charles Pauley (2002)	31	978	31.5	2
2 Walt Roberts (1963)	12	358	29.8	1
3 Deoncé Whitaker (1999)	14	396	28.3	1
4 Kendrick Starling (2003)		562	28.1	0
5 Tyler Ervin (2012)	22	599	27.2	2
6 Trestin George (2005)	16	436	27.2	1
7 Brandon Rutley (2008)	28	748	26.7	0
8 Mack Burton (1961)	14	368	26.1	0
9 Stan Webster (1978)	22	573	26.1	0
10 Jimmie Lassiter (1970)	26	673	25.9	2
KICKOFF RETURN	S _ T	OTAL '		
NAME (SEASON)	NO.	YDS.	AVG.	TD
1 Deoncé Whitaker (1998)	51	1,214	23.8	0
2 Charles Pauley (2002)	31	978	31.5	2
3 Sheldon Canley (1989)	40	959	23.9	1
4 John Broussard (2004)	40 34	850	25.0	1
5 Brandon Rutley (2008)	28	748	25.0	0
6 Brandon Rutley (2009)	38	748	19.1	0
7 Jacob French (2007)	31	677	21.8	0
8 Jimmie Lassiter (1970)	26	673	21.8 25.9	2
9 Tyler Ervin (2011)	28	672	23.9	1
10 Ronnie Yell (2010)	32	645	20.2	0
	52	515	20.2	0

KICKOFF RETURNS – N				
	NO.	YDS.	AVG.	TD
1 Deoncé Whitaker (1998)	51	1,214	23.8	0
2 Sheldon Canley (1989)	40	959	23.9	1
3 Brandon Rutley (2009)	38	725	19.1	0
4 John Broussard (2004)	34	850	25.0	1
5 Ronnie Yell (2010)	32	645	20.2	0
5 Stan Webster (1979)	32	624	19.5	0
7 Charles Pauley (2002)	31	978	31.5	2
7 Jacob French (2007)	31	677	21.8	0
9 Brandon Rutley (2008)	28	748	26.7	0
9 Tyler Ervin (2011)	28	672	24.0	1
9 Brandon Driver (2010)	28	644	23.0	0
PUNT RETURNS -				
	NO.	YDS.	AVG.	TD
1 Heshimu Colar (1990)	37	366	9.9	0
2 Aubrey Minter (1941)	34	330	9.7	0
3 Jimmie Lassiter (1970)	25	323	12.9	1
4 Scott Wells (1987)	36	282	7.8	0
5 Dwight Lowery (2007)	19	273	14.4	1
6 Scott Wells (1988)	46	265	5.8	0
7 Omarr Smith (1997)	22	246	11.2	1
8 Charles Pauley (2002)	21	237	11.3	0
9 Billy Parton (1947)	13	233	17.9	1
10 Archie Chagonjian (1949)	18	228	12.7	0
PUNT RETURN	N AV	ERAG	E	
(Minimum 1.2 R	letur	ns/Gar	ne)	
NAME (SEASON)	NO.	YDS.	AVG.	TD
1 Dwight Lowery (2007)	19	273	14.4	1
2 Jimmie Lassiter (1970)	25	323	12.9	1
3 Archie Chagonjian (1949)	18	228	12.7	0
4 Rich James (1975)	15	174	11.6	0
5 Omarr Smith (1998)	19	217	11.4	1
6 Charles Pauley (2002)	21	237	11.3	0
7 Omarr Smith (1997)	22	246	11.2	1
8 Jamall Broussard (2003)	16	174	10.9	1
9 Yonus Davis (2008)	14	151	10.8	0
10 Waking Bailey (1999)	21	222	10.6	1
PUNT RETURNS – NU	MBE	ER OF I	RETUR	NS
NAME (SEASON)	NO.	YDS.	AVG.	TD
1 Scott Wells (1988)	46	265	5.8	0
2 Heshimu Colar (1990)	37	366	9.9	0
3 Scott Wells (1987)	36	282	7.8	0
4 Aubrey Minter (1941)	34	330	9.7	0
5 Heshimu Colar (1991)	31		6.7	0
5 Eddie Thomas (1989)	01	208	0.7	
	31	208 173	6.7 5.6	0
7 K.C. Clark (1986)				0 0
8 Jimmie Lassiter (1970)	31	173	5.6	
	31 29	173 177	5.6 6.1	0
8 Jimmie Lassiter (1970)	31 29 25	173 177 323	5.6 6.1 12.9	0 1
8 Jimmie Lassiter (1970) 9 K.C. Clark (1983)	31 29 25 24 23	173 177 323 136 116	5.6 6.1 12.9 5.7 5.0	0 1 0 0
8 Jimmie Lassiter (1970) 9 K.C. Clark (1983) 10 K.C. Clark (1984) INTERCEPTIONS - No	31 29 25 24 23	173 177 323 136 116	5.6 6.1 12.9 5.7 5.0	0 1 0 0
8 Jimmie Lassiter (1970) 9 K.C. Clark (1983) 10 K.C. Clark (1984) INTERCEPTIONS – No	31 29 25 24 23 OF I	173 177 323 136 116	5.6 6.1 12.9 5.7 5.0	0 1 0 0
8 Jimmie Lassiter (1970) 9 K.C. Clark (1983) 10 K.C. Clark (1984) INTERCEPTIONS – No NAME (SEASON)	31 29 25 24 23 OF I	173 177 323 136 116 NTER YDS.	5.6 6.1 12.9 5.7 5.0 CEPTIC AVG.	0 1 0 0 DNS TD
8 Jimmie Lassiter (1970) 9 K.C. Clark (1983) 10 K.C. Clark (1984) INTERCEPTIONS – No NAME (SEASON) M 1 Dwight Lowery (2006)	31 29 25 24 23 OF I NO. 9	173 177 323 136 116 NTER YDS. 111	5.6 6.1 12.9 5.7 5.0 CEPTIC AVG. 12.3	0 1 0 0 DNS TD 0
8 Jimmie Lassiter (1970) 9 K.C. Clark (1983) 10 K.C. Clark (1984) INTERCEPTIONS – No NAME (SEASON) M 1 Dwight Lowery (2006) 2 Gerald Jones (2002)	31 29 25 24 23 OF I NO. 9 8 8	173 177 323 136 116 NTER YDS. 111 116	5.6 6.1 12.9 5.7 5.0 CEPTIC AVG. 12.3 14.5	0 1 0 0 DNS TD 0 1
8 Jimmie Lassiter (1970) 9 K.C. Clark (1983) 10 K.C. Clark (1984) INTERCEPTIONS – No NAME (SEASON) M 1 Dwight Lowery (2006) 2 Gerald Jones (2002) Don Peterson (1966)	31 29 25 24 23 OF I NO. 9 8 8	173 177 323 136 116 INTER YDS. 111 116 110	5.6 6.1 12.9 5.7 5.0 CEPTIC AVG. 12.3 14.5 13.8	0 1 0 0 DNS TD 0 1 0
8 Jimmie Lassiter (1970) 9 K.C. Clark (1983) 10 K.C. Clark (1984) INTERCEPTIONS – No NAME (SEASON) M 1 Dwight Lowery (2006) 2 Gerald Jones (2002) Don Peterson (1966) Leroy Zimmerman (1939)	31 29 25 24 23 OF I NO. 9 8 8 8 8	173 177 323 136 116 NTER YDS. 111 116 110 106	5.6 6.1 12.9 5.7 5.0 CEPTIC AVG. 12.3 14.5 13.8 13.3	0 1 0 0 DNS TD 0 1 0 2
8 Jimmie Lassiter (1970) 9 K.C. Clark (1983) 10 K.C. Clark (1984) INTERCEPTIONS – No NAME (SEASON) M 1 Dwight Lowery (2006) 2 Gerald Jones (2002) Don Peterson (1966) Leroy Zimmerman (1939) 5 Harry Russell (1948)	31 29 25 24 23 OF I NO. 9 8 8 8 8 7	173 177 323 136 116 NTER YDS. 111 116 110 106 153	5.6 6.1 12.9 5.7 5.0 CEPTIC AVG. 12.3 14.5 13.8 13.3 21.9	0 1 0 0 DNS TD 0 1 0 2 0
8 Jimmie Lassiter (1970) 9 K.C. Clark (1983) 10 K.C. Clark (1984) INTERCEPTIONS – No NAME (SEASON) M 1 Dwight Lowery (2006) 2 Gerald Jones (2002) Don Peterson (1966) Leroy Zimmerman (1939) 5 Harry Russell (1948) Bené Benwikere (2012)	31 29 25 24 23 OF I NO. 9 8 8 8 8 7 7	173 177 323 136 116 INTER YDS. 111 116 110 106 153 152	5.6 6.1 12.9 5.7 5.0 CEPTIC AVG. 12.3 14.5 13.8 13.3 21.9 21.7	0 1 0 0 DNS TD 0 1 0 2 0 1
8 Jimmie Lassiter (1970) 9 K.C. Clark (1983) 10 K.C. Clark (1984) INTERCEPTIONS – No NAME (SEASON) M 1 Dwight Lowery (2006) 2 Gerald Jones (2002) Don Peterson (1966) Leroy Zimmerman (1939) 5 Harry Russell (1948) Bené Benwikere (2012) Dave Chaney (1971)	31 29 25 24 23 OF I NO. 9 8 8 8 7 7 7	173 177 323 136 116 NTER YDS. 111 116 110 106 153 152 136	5.6 6.1 12.9 5.7 5.0 CEPTIC AVG. 12.3 14.5 13.8 13.3 21.9 21.7 19.4	0 1 0 0 DNS TD 0 1 0 2 0 1 2
8 Jimmie Lassiter (1970) 9 K.C. Clark (1983) 10 K.C. Clark (1984) INTERCEPTIONS – No NAME (SEASON) M 1 Dwight Lowery (2006) 2 Gerald Jones (2002) Don Peterson (1966) Leroy Zimmerman (1939) 5 Harry Russell (1948) Bené Benwikere (2012) Dave Chaney (1971) Gerald Small (1975)	31 29 25 24 23 OF I NO. 9 8 8 8 8 7 7 7 7	173 177 323 136 116 XNTER YDS. 111 116 110 106 153 152 136 104	5.6 6.1 12.9 5.7 5.0 CEPTIC AVG. 12.3 14.5 13.8 13.3 21.9 21.7 19.4 14.9	0 1 0 0 DNS TD 0 1 0 2 0 1 2 2 2
8 Jimmie Lassiter (1970) 9 K.C. Clark (1983) 10 K.C. Clark (1984) INTERCEPTIONS – No NAME (SEASON) M 1 Dwight Lowery (2006) 2 Gerald Jones (2002) Don Peterson (1966) Leroy Zimmerman (1939) 5 Harry Russell (1948) Bené Benwikere (2012) Dave Chaney (1971) Gerald Small (1975) Omarr Smith (1997)	31 29 25 24 23 OF I NO. 9 8 8 8 7 7 7 7 7 7	173 177 323 136 116 NTER YDS. 111 116 110 106 153 152 136 104 80	5.6 6.1 12.9 5.7 5.0 CEPTIC AVG. 12.3 14.5 13.8 13.3 21.9 21.7 19.4 14.9 11.4	0 1 0 0 DNS TD 0 1 0 2 0 1 2 2 0

KICKOFF RETURNS – NUMBER OF RETURNS

Gill Byrd (1980)	7	69	9.9	0
Troy Jensen (1993)	7	60	8.6	0
noy jeisen (1990)	,	00	0.0	0
INTERCEPTIONS	- TO	TAL Y	ARDS	
NAME (SEASON)	NO.	YDS.	AVG.	TD
1 Gerald Jones (2003)	6	178	29.7	2
2 Ken Thomas (1979)	5	165	33.0	3
3 Harry Russell (1948)	7	153	21.0	0
4 Bené Benwikere (2012)	7	152	21.7	1
5 Brian Barnard (1969)	4	150	37.5	1
6 John King (1986)	5	137	27.4	0
7 Dave Chaney (1971)	7	136	19.4	2
8 Jay Taylor (1987)	4	123	30.7	2
9 Gerald Small (1976)	4	121	30.3	0
Walt Roberts (1963)	5	121	26.2	1
TOTAL TACKI	EC (C		70)	
NAME (SEASONS)	LES (S	ince 19	/0)	NO.
1 Randy Gill (1977)				232
2 Dave Chaney (1977)				232
2 Dave Chaney (1970)	070)			206
4 Frank Manumaleuna (19	978)			175
5 Matt Castelo (2006)				165
6 Keith Smith (2013)				159
7 Jim Singleton (1993)				144
8 Carl Ekern (1974)				142
9 Matt Castelo (2007)				141
10 Dan Godfrey (1994)				136
TACKLES FOR I	.oss (Since 1	1973)	
NAME (SEASONS)				NO.
1 Bob Overly (1981)				24.5
2 Jarron Gilbert (2008)				22.0
3 Travis Johnson (2012)				21.5
4 Lyneil Mayo (1990)				21.0
5 Lyneil Mayo (1989)				20.5
6 Rayford Roberson (1978	3)			20.0
7 Raymond Bowles (1991)				19.5
8 Carl Ihenacho (2008)				18.5
9 Tony Ficklin (2004)				17.0
10 Justin James (2005)				16.5
OILA DEED DA CY			- 1050	
QUARTERBACK S	BACKS	5 (51nc)	e 1979)	NO
NAME (SEASONS)				NO.
1 Bob Overly (1981) 2 Luncil Mayo (1989)				17.0 16 5
2 Lyneil Mayo (1989) 2 Lyneil Mayo (1990)				16.5 12 5
3 Lyneil Mayo (1990) 4 Travia Jahnson (2012)				13.5
4 Travis Johnson (2012)				13.0
5 Terry McDonald (1984)				11.0
Rod Traylor (1980)				11.0
7 Sam Kennedy (1986)				10.5
Terry McDonald (1983)				10.5
9 Jarron Gilbert (2008)				9.5
Raymond Bowles (1991))			9.5





Dwight Lowery

Charles Pauley



		RUSHING YARDS	
	PLAYER	OPPONENT (SEASON)	YARDS
1	Nathan DuPree	UNLV (1992)	286
2	Deoncé Whitaker	Hawai'i (2000)	278
3	Deoncé Whitaker	Stanford (2000)	254
4	Sheldon Canley	UNLV (1990)	253
5	Johnny Johnson, Jr.	Utah State (1988)	228
6	Charley Harraway	Montana State (1965)	227
7	De'Leon Eskridge	Louisiana Tech (2012)	217
0	Johnny Johnson, Jr.	Washington (1988)	217
9	Kevin Cole	Montana (1978)	216
10	Kevin Cole	CS Long Beach (1978)	210
11	Brandon Rutley Deoncé Whitaker	New Mexico State (2009)	209 209
	Harry Beck	UTEP (2000) Santa Clara (1950)	209
14	Sheldon Canley	New Mexico State (1989)	209
15	Tyson Thompson	Hawai'i (2004)	203
10	Deoncé Whitaker	Saint Mary's (1999)	203
17	Nathan DuPree	Pacific (1992)	200
17	Jimmy Walsh	Santa Clara (1979)	200
	jiiiiii y maisii		200
		NENT RUSHING YARDS	
	PLAYER	TEAM (SEASON)	YARDS
1	LaDainian Tomlinson	TCU (1999)	300
2	Jason Cooper	Louisiana Tech (1994)	255
3	Ron Dayne	Wisconsin (1997)	254
-	Napoleon Kaufman	Washington (1994)	254
5	George Jones	San Diego State (1995)	253
6 7	Lennon Creer	Louisiana Tech (2010) Briaham Vauna (1008)	252 250
8	Ronney Jenkins ShanDerrick Charles	Brigham Young (1998) SMU (2001)	230
9	Keenan Reynolds		243
9	Shaun Wick	Navy (2013) Wyoming (2013)	240
10	Ryan Matthews	Fresno State (2009)	234
		LONGEST RUNS	
	PLAYER	OPPONENT (SEASON)	YARDS
1	Charley Harraway	Pacific (1965)	94TD
2	Walt Roberts	Arizona State (1961)	92TD
3	Yonus Davis	Louisiana Tech (2006)	90TD
4	Bill Walker	Montana (1952)	88TD
5	Billy Parton	UC Santa Barbara (1946)	87
6	Tyson Thompson	Hawai'i (2004)	85TD
	Maceo Barbosa	Fresno State (1991)	85TD
	Chip Vargas	New Mexico State (1990)	85TD
9	Yonus Davis	New Mexico State (2005)	84TD
	Frank Slaton	New Mexico (1968)	84
11	Jarmar Julien	Tulsa (2001)	80TD
	Deoncé Whitaker	Louisiana State (1999)	80TD
	OP	PONENT LONG RUNS	
	PLAYER	TEAM (SEASON)	YARDS
1	Josh Levi	Fresno State (1999)	94TD
2	Napoleon Kaufman	Washington (1994)	91TD
3	Johnny Wilson	California (1954)	90
4	Kerwynn Williams	Utah State (2012)	86TD
	Marcus Rucker	Rice (2004)	86TD
_	John Winesberry	Stanford (1972)	86TD
7	Corey Dillon	Washington (1996)	85TD
8	Ryan Benjamin	Pacific (1992)	84TD
9	Adam Muema Harold Haddock	San Diego State (2012) Washington State (1960)	83TD
		Washington State (1960)	83TD

		PASSING YARDS	
	PLAYER	OPPONENT (SEASON)	YARDS
1	David Fales	Fresno State (2013)	547
2	Scott Rislov	UTEP (2003)	543
3	Mike Perez	Pacific (1986)	508
4	Jordan La Secla	Louisiana Tech (2010)	496
5	David Fales	Wyoming (2013)	482
6	Marcus Arroyo	Nevada (2001)	476
7	Scott Rislov	Tulsa (2003)	470
8	David Fales	Utah State (2012)	467
	Steve Clarkson	Toledo (1981)	467
	Ed Luther	CS Long Beach (1979)	467
11	Ralph Martini	CS Fullerton (1990)	442
12	David Fales	Navy (2013)	440
13	David Fales	Minnesota (2013)	439
14	Mike Perez	Pacific (1987)	437
15	Mike Perez	Fresno State (1986)	433
16	David Fales	Colorado State (2013)	431
17	Adam Tafralis	Utah State (2007)	426
19	Steve Clarkson Ken Lutz	Fresno State (1981)	426 421
19	Ed Luther	Oregon State (1988) Pacific (1979)	421
21	Mike Perez	UNLV (1979)	421 409
21	Scott Rislov	Illinois (2002)	409
22	Steve DeBerg	Pacific (1976)	403
23	Steve Debeig	1 actile (1970)	404
		OPPONENT – PASSING YARDS	
	PLAYER	TEAM (SEASON)	YARDS
1	Bryant Moniz	Hawai'i (2010)	560
2	Colt Brennan	Hawai'i (2007)	545
3	Derek Carr	Fresno State (2013)	519
4	Eric Bennett	Nevada (1995)	492
5	David Neill	Nevada (2001)	474
6	Troy Kopp	Pacific (1991)	471
7	Colby Cameron	Louisiana Tech (2012)	468
	Gino Torretta	Miami (Fla.) (1989)	468
9	Mike Moschetti	Colorado (1999)	465
10	Chris Vargas	Nevada (1993)	457
11	Todd Dillon	CS Long Beach (1982)	453
12	Jon Denton	UNLV (1996)	432
13	Jesse Freitas	San Diego State (1973)	427
14	Jon Beutjer	Illinois (2002)	426
15	Charles Puleri	New Mexico State (1992)	425
16	Brent Snyder	Utah State (1988)	412
17	Luke McCown	Louisiana Tech (2001)	407
18	Timmy Chang	Hawai'i (2000)	403
20	Nick Sellers	Pacific (1994)	403
20	Colt Brennan	Hawai'i (2006)	402
	OU	ARTERBACK PASSING EFFICIENCY	
	PLAYER	OPPONENT (SEASON)	RATING
1	Marcus Arroyo	Nevada (2001)	298.02
2	Dale Rogers	Rice (2004)	297.28
3	Steve DeBerg	Pacific (1976)	263.35
4	David Fales	New Mexico State (2012)	257.69
5	Scott Rislov	UTEP (2003)	247.98
6	David Fales	Fresno State (2013)	228.33
7	David Fales	Wyoming (2013)	226.99
8	Ed Luther	CS Long Beach (1979)	220.08
9	Steve Clarkson	UNLV (1982)	217.72
10	Dan O'Dell	UNLV (1997)	215.12
11	Mike Perez	Pacific (1986)	214.29
12	Jeff Garcia	Hawai'i (1991)	214.03
13	Adam Tafralis	New Mexico (2006)	213.64
14	Tony Locy	CS Fullerton (1987)	213.30
15	Dan O'Dell	Hawai'i (1997)	208.49
16	Chris Kasteler	Hawai'i (1998)	208.24
10	Ralph Martini	Stanford (1990)	208.24
18	David Fales	Colorado State (2013) San Diago State (2006)	206.01
19	Adam Tafralis	San Diego State (2006)	205.98




		F PASS REC	EPTIONS	
	PLAYER		T (SEASON)	NO.
1	Tuati Wooden	Tulsa (2003)		15
	Steven Pulley	Stanford (19		15
	Guy Liggins	Fresno State	e (1986)	15
4	Noel Grigsby	Hawai'i (20	11)	12
	Doug Hooker	UNLV (1988	3)	12
	Kevin Evans	Utah State (12
	Kevin Bowman	Utah State (12
	Rick Parma	Pacific (1978	,	12
9	Chandler Jones	San Diego S	. ,	11
	Noel Grigsby	Utah State (11
	Noel Grigsby Noel Grigsby	Idaho (2011) Brigham Yo		11 11
	Kevin Jurovich	UC Davis (2	0	11
	Kevin Jurovich	Louisiana Te		11
	Brian Roche	San Diego S		11
	Johnny Johnson, Jr.	Pacific (1989		11
	Kevin Evans	Oregon Stat		11
	Guy Liggins	Oregon Stat	e (1987)	11
	Stacey Bailey	CS Long Be		11
			SS RECEPTIONS	
	PLAYER	TEAM (SEA		NO.
1	Paul Dombrowski		o State (2005)	16
2 3	Bryant Reeves Ryan Grice-Mullen	Nevada (199 Hawai'i (200		15 14
3 4	Davante Adams	Fresno State		14
-	Cody Hoffman	BYU (2012)	(2013)	13
	Alex Van Dyke	Nevada (19	95)	13
7	Chris Williams		o State (2008)	12
	Davone Bess	Hawai'i (20		12
	Jason Rivers	Hawai'i (20	07)	12
	Luke Powell	Stanford (20	003)	12
	Nate Burleson	Nevada (200	01)	12
	Donald Shoals	Tulsa (2001)		12
	Craig Stutzmann	Hawai'i (20	00)	12
	DACC	DECEIVING	NARDC	
	PASS	RECEIVING	T (SEASON)	YARDS
1	Edell Shepherd	Nevada (200		269
2	Edell Shepherd	Stanford (20		269
3	Steven Pulley	Stanford (19		255
4	Kevin Jurovich		o State (2007)	233
5	Kevin Evans	Utah State (1988)	216
6	Johnny Johnson, Jr.	Pacific (1989	9)	203
	Guy Liggins	Fresno State	e (1986)	203
8	Charles Pauley	Nevada (200	01)	201
9	Walt Blackledge	Brigham Yo	0	188
10	Tim Kearse	Utah State (1981)	186
	OPPONENT			
	PLAYER	- PASS RECT TEAM (SEA	EIVING YARDS	YARDS
1	Nate Burleson	Nevada (200		326
2	Alex Van Dyke	Nevada (199		314
3	Davante Adams	Fresno State		264
4	Jerry Hendren	Idaho (1968)		228
5	Aaron Turner	Pacific (1991		222
6	Kendall Smith	Utah State (1988)	208
7	Brian Roberson	Fresno State		204
8	Lucious Davis		o State (1994)	197
9	Lynn James	Arizona Sta		193
10	Troy Walters	Stanford (19	999)	186
		ONG PASS P		VDC
1	PASSER/RECEIVER		OPP. (SEASON)	YDS 05TD
1 2	Matt Veatch/Byron Jackson Alli Abrew/Jacobbi William		Minnesota (1991) Baylor (1994)	95TD 93TD
2	J.P. Greco/John Broussard		Boise State (2005)	931D 90TD
5	Scott Rislov/Juan Walden		Hawai'i (2002)	901D 90TD
	Steve Clarkson/Tim Kearse		Utah State (1981)	90TD
	, ,,,,,,,,,,,,,,,,,,,,,,,,,,,,,,,,,,,,,			-

,		CC 1	D 1 (1000)	OOTD
6	Matt Veatch/Tony Jeffery		ng Beach (1989)	89TD
7	Marcus Arroyo/E. Shepherd		o State (2001)	87TD
8	Adam Tafralis/John Broussard		o State (2006)	85TD
	Chon Gallegos/Mack Burton		c (1962)	85TD
10	Tim Kearse/Tony Smith	Stanfo	ord (1982)	84TD
	OPPONENT	- LONG PASS	DIAVE	
	PASSER/RECEIVER	- LONG PASS YEAF		YARDS
1	Brett Smith/Robert Herron	2013		93TD
2			Wyoming Nevada	
	Dan Neill/Nate Burleson	2001		91 00TD
3 4	Colby Cameron/Quinton Patto Cody Pickett/Reggie Williams		Louisiana Tech	
4	,	2002	Washington	89TD
	Eric Bennett/Alex Van Dyke	1995 1988	Nevada CC Fullerter	89TD
6 7	Mike Speltz/J.J. Celestine Brent Snyder/Kendall Smith		CS Fullerton	87TD
	5	1988	Utah State	86TD
8	Mike Pitz/Ron Woods	1983	Pacific	85TD
9	Oliver Cruz/Terrance Minor	2002	UTEP	83TD
10	Ryan Dinwiddie/Jeb Putzier	2001	Boise State	80TD
	Paul Justin/Lynn James	1989	Arizona State	80TD
	Hue Jackson/Booker Guyton	1986	Pacific	80TD
	IC	ONG PUNTS		
	PLAYER	YEAF	,	LENGTH
1	Leroy Zimmernan	1938		80
2	Joe Hicks	1950		77
3	Tim Morgan	1998		76
5	Tom Diehl	1986		76
5	Lee Myhre	1980		70
6	Joe Furlow	1996		73
7	Harrison Waid	2011		74
,	Harrison Waid	2011		72
	Waylon Prather	2010		72
	Joe Furlow	1996		72
	John McMillen	1971		72
12	Joe Furlow	1996		71
	Lee Myhre	1992		71
	Frank Ratto	1972		71
	OPPONE	NT - LONG PU	INTS	
	PLAYER	TEAM (SEAS	ON)	YARDS
1	Jeff Carter	CS Long Beacl	n (1983)	80
	Craig Holworthy	Fresno State (1	.973)	80
3	Preston Loos	Colorado State	e (1997)	79
4	Danny White	Arizona State	(1973)	77
5	Robert Malone	Fresno State (2	2008)	74
6	Guy McClure	Utah State (19		73
	Joe Zuger	Arizona State		73
8	Pete Kontodiakos	Colorado State		72
	Kyle Stringer	Boise State (20		72
10	Nick Coromelas	Cal Poly (2006		70
	Jeff Carter	CS Long Beacl	n (1984)	70
	LONG	G FIELD GOAL	c	
		PPONENT (Y		LENGTH
1	Joe Nedney	Wyoming (19		60
2	Lou Rodriguez	1975)2)	52
2	Ron Ploger	1973		52
	Larry Barnes	1971		52
5	Austin Lopez	Hawai'i (201	3)	51
0	Tony Brown	1985	- /	51
7	Austin Lopez	Nevada (201	3)	50
	Jared Strubeck	Hawai'i (200		50
	Joe Furlow	1995	~,	50
	Tony Brown	1985		50
	Mike Berg	1980		50
	0			



PLAYERTEAM (SEASON)YARDS1Dene GarnerUtah State (1985)582Chris MangoldOregon State (1982)583Trey FarquharIdaho (2011)554Nick GarritanoUNLV (1994)54John HopkinsStanford (2009)52Aaron ZagoryStanford (2007)52Luis ZendejasArizona State (1984)5210Nick GarritanoUNLV (1994)51David VanSteenkisteCS Long Beach (1988)51LONG KICKOFF RETURNSPLAYEROPPONENT (SEASON)YARDS1Jimmie LassiterCalifornia (1971)102TDBob TriplettCalifornia (1976)100TDBob TriplettCalifornia (1976)90TD6Charles PauleyUTEP (2002)98TD7Track Staton(1969)98TD8Tyler ErvinSan Diego State (2012)97TD9Stanford (2002)97TD58CPONENT LONG KICKOFF RETURNSPLAYERTEAM (SEASON)YARDS1Mario MolteyNewada (1948)105TD2Jamaal FennerUTEP (2001)97TD3Jamie KimbroughFresno State (1989)97TD4Charles PauleyStanford (2002)97TD5Chad OwusuStanford (2009)94TD2Jamaal FennerUTEP (2001)98TD3Jamie KimbroughFresno State (1987)95TD4O		OPPON	ENT LONG FIELD GOALS	
Chris MangoldOregon State (1982)583Trey FarquharIdaho (2011)554Nick GarritanoUNLV (1994)54John HopkinsStanford (2009)52Aaron ZagoryStanford (2007)52Derek BelchStanford (2007)52Luis ZendejasArizona State (1984)5210Nick GarritanoUNLV (1994)51David VanSteenkisteCS Long Beach (1988)51LONG KICKOFF RETURNSPLAYEROPPONENT (SEASON)YARDS1Jimmie LassiterCalifornia (1971)102TD2Tim KearseCS Long Beach (1982)100TD3Bob TriplettCalifornia (1976)100TD4Trestin GeorgeNevada (2003)99TDMarv JohnsonSaint Mary's (1949)99TD6Charles PauleyUTEP (2002)98TD7San Diego State (2012)97TD9Shelton CanleyFresno State (1989)97TDShelton CanleyFresno State (1989)97TD9Shelton CanleyFresno State (1989)97TD9Jamie KimbroughFresno State (1989)97TD1Marion MotleyNevada (1948)105TD2Jamaal FennerUTEP (2001)98TD3Jamie KimbroughFresno State (1987)95TD4Charlie SmithFresno State (1987)95TD5Chad OwusuStanford (2009)94TD6David		PLAYER	TEAM (SEASON)	YARDS
3 Trey Farquhar Idaho (2011) 55 4 Nick Garritano UNLV (1994) 54 John Hopkins Stanford (1989) 54 6 Trey Farquhar Idaho (2009) 52 Aaron Zagory Stanford (2007) 52 Luis Zendejas Arizona State (1984) 52 10 Nick Garritano UNLV (1994) 51 David VanSteenkiste CS Long Beach (1988) 51 LONG KICKOFF RETURNS PLAYER OPPONENT (SEASON) YARDS 1 Jimmie Lassiter California (1971) 1021D 2 Tim Kearse CS Long Beach (1982) 100TD 3 Dob Triplett California (1976) 100TD 4 Trestin George Nevada (2003) 99TD Marv Johnson Saint Mary's (1949) 99TD Marv Johnson Saint Mary's (1949) 99TD Frank Slaton (1969) 98TD 8 Tyler Ervin San Diego State (2012) 97TD Charles Pauley Stanford (2002) 97TD Jamaie	1	Dene Garner	Utah State (1985)	58
3 Trey Farquhar Idaho (2011) 55 4 Nick Carritano UNLV (1994) 54 6 Trey Farquhar Idaho (2009) 52 Aaron Zagory Stanford (2009) 52 Aaron Zagory Stanford (2007) 52 Luis Zendejas Arizona State (1984) 52 10 Nick Garritano UNLV (1994) 51 David VanSteenkiste CS Long Beach (1988) 51 LONG KICKOFF RETURNS PLAYER OPPONENT (SEASON) YARDS 1 Jimmie Lassiter California (1971) 1021D 2 Tim Kearse CS Long Beach (1982) 100TD 30 Trestin George Nevada (2003) 99TD Marv Johnson Saint Mary's (1949) 99TD Marv Johnson Saint Mary's (1949) 99TD 6 Charles Pauley UTEP (2002) 98TD 7 Tyler Ervin San Diego State (2012) 97TD 7 Sheldon Canley Fresno State (1989) 97TD 9 Jimmie Lassiter New Mexico (1970) <t< td=""><td></td><td>Chris Mangold</td><td>Oregon State (1982)</td><td>58</td></t<>		Chris Mangold	Oregon State (1982)	58
4 Nick Garritano UNLV (1994) 54 6 Trey Farquhar Idaho (2009) 52 Aaron Zagory Stanford (2008) 52 Derek Belch Stanford (2007) 52 Luis Zendejas Arizona State (1984) 52 10 Nick Garritano UNLV (1994) 51 David VanSteenkiste CS Long Beach (1988) 51 David VanSteenkiste CS Long Beach (1982) 100TD 2 Tim Kearse CS Long Beach (1982) 100TD 2 Tim Kearse CS Long Beach (1982) 100TD 3 Bob Triplett California (1976) 100TD 4 Trestin George Nevada (2003) 99TD 6 Charles Pauley UTEP (2002) 98TD Frank Slaton (1969) 98TD 7 Frank Slaton (1969) 97TD Aleron Anley Fresno State (1989) 97TD Sheldon Canley Fresno State (1989) 97TD 9 Jamie Kimbrough Fresno State (1983) 96TD 1 Marion Motley New Mexico State	3	Trey Farguhar		55
6 Trey Farquhar Idaho (2009) 52 Aaron Zagory Stanford (2008) 52 Derek Belch Stanford (2007) 52 Luis Zendejas Arizona State (1984) 51 David VanSteenkiste CS Long Beach (1988) 51 I Jimmie Lassiter California (1971) 102TD 2 Tim Kearse CS Long Beach (1982) 100TD 2 Tim Kearse CS Long Beach (1982) 100TD 3 Jimmie Lassiter California (1976) 100TD 4 Trestin George Nevada (2003) 99TD Marv Johnson Saint Mary's (1949) 99TD 6 Charles Pauley UTEP (2002) 98TD 7 Mario Johnson Saint Mary's (1949) 99TD 6 Charles Pauley Stanford (2002) 97TD 7 San Diego State (2012) 97TD 9 Sheldon Canley Fresno State (1989) 97TD 9 Jamaal Fenner UTEP (2001) 98TD 3 Jamie Kimbrough Fresno State (1987) 95TD 4		5 1		54
Aaron Zagory Stanford (2008) 52 Derek Belch Stanford (2007) 52 Luis Zendejas Arizona State (1984) 52 10 Nick Garritano UNLV (1994) 51 David VanSteenkiste CS Long Beach (1988) 51 11 David VanSteenkiste CS Long Beach (1988) 52 12 Tim Kearse CS Long Beach (1982) 100TD 13 Jimmie Lassiter California (1976) 100TD 14 Trestin George Nevada (2003) 99TD 15 Charles Pauley UTEP (2002) 98TD 16 Charles Pauley UTEP (2002) 98TD 17 Frank Slaton (1969) 98TD 18 Tyler Ervin San Diego State (2012) 97TD 10 Charles Pauley Stanford (2002) 97TD 18 Tyler Ervin San Diego State (2012) 97TD 19 Jamaia Kimbrough Fresno State (1989) 97TD 10 Charles Pauley New Mexico (1970) 97TD 2 Jamaat Fenner UTEP (2001) 98TD		John Hopkins	Stanford (1989)	54
Aron ZagoryStanford (2008)52Derek BelchStanford (2007)52Luis ZendejasArizona State (1984)5210Nick GarritanoUNLV (1994)51David VanSteenkisteCS Long Beach (1988)51LONG KICKOFF RETURNSPLAYEROPPONENT (SEASON)YARDS1Jimmie LassiterCalifornia (1971)102TD2Tim KearseCS Long Beach (1982)100TDBob TriplettCalifornia (1976)100TDBob TriplettCalifornia (1976)99TD4Trestin GeorgeNevada (2003)99TDMarv JohnsonSaint Mary's (1949)99TD6Charles PauleyUTEP (2002)98TD7 Frank Slaton(1969)98TD8Tyler ErvinSan Diego State (2012)97TDSheldon CarnleyFresno State (1989)97TDJimmie LassiterNew Mexico (1970)97TD7Sheldon CarnleyFresno State (1989)96TD3Jamie KimbroughFresno State (1987)95TD5Charlie SmithFresno State (1987)95TD5Chad OwusuStanford (2009)94TD6David DunnStanford (2009)94TD7Nate WashingtonNew Mexico State (1990)88TD7Nate WashingtonNew Mexico State (1990)88TD8Niles PaulNebraska (2008)85TD7Nate WashingtonSan Diego State (1947)90TD8Nil	6	Trey Farguhar	Idaho (2009)	52
Luis ZendejasArizona State (1984)5210Nick GarritanoUNLV (1994)51David VanSteenkisteCS Long Beach (1988)51LONG KICKOFF RETURNSPLAYEROPPONENT (SEASON)YARDS1Jimmie LassiterCalifornia (1971)102TD2Tim KearseCS Long Beach (1982)100TDBob TriplettCalifornia (1976)100TD4Trestin GeorgeNevada (2003)99TDMarv JohnsonSaint Mary's (1949)99TD6Charles PauleyUTEP (2002)98TD7Frank Slaton(1969)98TD8Tyler ErvinSan Diego State (2012)97TDCharles PauleyStanford (2002)97TDSheldon CanleyFresno State (1989)97TDJimmie LassiterNew Mexico (1970)97TDOPPONENT LONG KICKOFF RETURNSPLAYERTEAM (SEASON)YARDS1Marion MotleyNevada (1948)105TD2Jamaal FennerUTEP (2001)98TD4Charlie SmithFresno State (1987)95TD5Chad OwusuStanford (2009)94TD6David DunnStanford (2009)94TD7Nate WashingtonNew Mexico State (1990)88TD8Niles PaulNebraska (2008)85TD7Nate WashingtonNew Mexico State (1990)88TD8Niles PaulNebraska (2008)91TD8Niles PaulNebraska (2007)		5 1	Stanford (2008)	52
10 Nick Garritano UNLV (1994) 51 David VanSteenkiste CS Long Beach (1988) 51 LONG KICKOFF RETURNS PLAYER OPPONENT (SEASON) YARDS 1 Jimmie Lassiter California (1971) 102TD 2 Tim Kearse CS Long Beach (1982) 100TD Bob Triplett California (1976) 100TD 4 Trestin George Nevada (2003) 99TD 6 Charles Pauley UTEP (2002) 98TD 7 Frank Slaton (1969) 98TD 8 Tyler Ervin San Diego State (2012) 97TD 9 Sheldon Canley Fresno State (1989) 97TD 9 Jimmie Lassiter New Mexico (1970) 97TD 9 PLAYER TEAM (SEASON) YARDS 1 Marion Motley Nevada (1948) 105TD 2 Jamaal Fenner UTEP (2001) 98TD 3 Jamie Kimbrough Fresno State (1987) 95TD 5 Chad Owusu Stanford (2009) 94TD 6 David Dun		Derek Belch	Stanford (2007)	52
10 Nick Garritano UNLV (1994) 51 David VanSteenkiste CS Long Beach (1988) 51 LONG KICKOFF RETURNS PLAYER OPPONENT (SEASON) YARDS 1 Jimmie Lassiter California (1971) 102TD 2 Tim Kearse CS Long Beach (1982) 100TD Bob Triplett California (1976) 100TD 4 Trestin George Nevada (2003) 99TD 6 Charles Pauley UTEP (2002) 98TD 7 Frank Slaton (1969) 98TD 8 Tyler Ervin San Diego State (2012) 97TD 9 Sheldon Canley Fresno State (1989) 97TD 9 Jimmie Lassiter New Mexico (1970) 97TD 9 PLAYER TEAM (SEASON) YARDS 1 Marion Motley Nevada (1948) 105TD 2 Jamaal Fenner UTEP (2001) 98TD 3 Jamie Kimbrough Fresno State (1987) 95TD 5 Chad Owusu Stanford (2009) 94TD 6 David Dun		Luis Zendejas	Arizona State (1984)	52
David VanSteenkisteCS Long Beach (1988)51LONG KICKOFF RETURNSPLAYEROPPONENT (SEASON)YARDS1Jimmie LassiterCalifornia (1971)102TD2Tim KearseCS Long Beach (1982)100TDBob TriplettCalifornia (1976)100TD4Trestin GeorgeNevada (2003)99TDMarv JohnsonSaint Mary's (1949)99TD6Charles PauleyUTEP (2002)98TD7Frank Slaton(1969)98TD8Tyler ErvinSan Diego State (2012)97TD5Sheldon CanleyFresno State (1989)97TD9Jimmie LassiterNew Mexico (1970)97TD9Sheldon CanleyFresno State (1989)97TD9Jimmie LassiterNew Mexico (1970)97TD2Jamaal FennerUTEP (2001)98TD3Jamie KimbroughFresno State (1989)96TD4Charlie SmithFresno State (1987)95TD5Chad OwusuStanford (2009)94TD6David DunnStanford (2009)94TD7Nate WashingtonNew Mexico State (1990)88TD8Niles PaulNebraska (2008)85TD7Tony CulpepperPacific (1979)85TD8Niles PaulNebraska (2008)85TD7Nate WashingtonSan Diego State (1947)90TD2Billy PartonSan Diego State (1975)89TD4Omarr Smith <td>10</td> <td>Nick Garritano</td> <td></td> <td>51</td>	10	Nick Garritano		51
PLAYEROPPONENT (SEASON)YARDS1Jimmie LassiterCalifornia (1971)102TD2Tim KearseCS Long Beach (1982)100TDBob TriplettCalifornia (1976)100TD4Trestin GeorgeNevada (2003)99TDMarv JohnsonSaint Mary's (1949)99TD6Charles PauleyUTEP (2002)98TD7Frank Slaton(1969)98TD8Tyler ErvinSan Diego State (2012)97TDSheldon CanleyFresno State (1989)97TDJimmie LassiterNew Mexico (1970)97TDJimmie LassiterNew Mexico (1970)97TD2Jamaal FennerUTEP (2001)98TD3Jamic KimbroughFresno State (1988)96TD4Charlie SmithFresno State (1988)96TD5Chad OwusuStanford (2009)94TD6David DunnStanford (1995)91TD7Nate WashingtonNew Mexico State (1990)85TD8Niles PaulNebraska (2008)85TD8Niles PaulNebraska (2008)85TD8Niley PutonSan Diego State (1975)91TD3Garry MaddocksCS Long Beach (1975)89TD4Omarr SmithFresno State (1998)88TD5Dwight LoweryHawai'i (2007)84TD4Omarr SmithFresno State (1998)88TD5Dwight LoweryHawai'i (2007)84TD6Omarr SmithFr				51
PLAYEROPPONENT (SEASON)YARDS1Jimmie LassiterCalifornia (1971)102TD2Tim KearseCS Long Beach (1982)100TDBob TriplettCalifornia (1976)100TD4Trestin GeorgeNevada (2003)99TDMarv JohnsonSaint Mary's (1949)99TD6Charles PauleyUTEP (2002)98TD7Frank Slaton(1969)98TD8Tyler ErvinSan Diego State (2012)97TDSheldon CanleyFresno State (1989)97TDJimmie LassiterNew Mexico (1970)97TDJimmie LassiterNew Mexico (1970)97TD2Jamaal FennerUTEP (2001)98TD3Jamic KimbroughFresno State (1988)96TD4Charlie SmithFresno State (1988)96TD5Chad OwusuStanford (2009)94TD6David DunnStanford (1995)91TD7Nate WashingtonNew Mexico State (1990)85TD8Niles PaulNebraska (2008)85TD8Niles PaulNebraska (2008)85TD8Niley PutonSan Diego State (1975)91TD3Garry MaddocksCS Long Beach (1975)89TD4Omarr SmithFresno State (1998)88TD5Dwight LoweryHawai'i (2007)84TD4Omarr SmithFresno State (1998)88TD5Dwight LoweryHawai'i (2007)84TD6Omarr SmithFr		LON	G KICKOFF RETURNS	
1Jimmie LassiterCalifornia (1971)102TD2Tim KearseCS Long Beach (1982)100TDBob TriplettCalifornia (1976)100TD4Trestin GeorgeNevada (2003)99TDMarv JohnsonSaint Mary's (1949)99TD6Charles PauleyUTEP (2002)98TD7Frank Slaton(1969)98TD8Tyler ErvinSan Diego State (2012)97TDCharles PauleyStanford (2002)97TDSheldon CanleyFresno State (1989)97TDJimmie LassiterNew Mexico (1970)97TDOPPONENT LONG KICKOFF RETURNSPLAYERTEAM (SEASON)YARDS1Marion MotleyNevada (1948)105TD2Jamaal FennerUTEP (2001)98TD3Jamie KimbroughFresno State (1998)96TD4Charlie SmithFresno State (1998)96TD5Chad OwusuStanford (2009)94TD6David DunnStanford (2009)94TD7Nate WashingtonNew Mexico State (1990)88TD8Niles PaulNebraska (2008)85TD7Vate WashingtonNew Mexico State (1997)85TD8Niles PaulNebraska (2008)85TD7Vate WashingtonSan Diego State (1977)90TD3Garry MaddocksCS Long Beach (1975)89TD4Omarr SmithFresno State (1998)88TD5Dwight LoweryH				YARDS
$ \begin{array}{cccccccccccccccccccccccccccccccccccc$	1			
Bob TriplettCalifornia (1976)100TD4Trestin GeorgeNevada (2003)99TDMarv JohnsonSaint Mary's (1949)99TD6Charles PauleyUTEP (2002)98TDFrank Slaton(1969)99TD8Tyler ErvinSan Diego State (2012)97TDCharles PauleyStanford (2002)97TDSheldon CanleyFresno State (1989)97TDJimmie LassiterNew Mexico (1970)97TDOPPONENT LONG KICKOFF RETURNSPLAYERTEAM (SEASON)YARDS1Marion MotleyNevada (1948)105TD2Jamaal FennerUTEP (2001)98TD3Jamie KimbroughFresno State (1998)96TD4Charlie SmithFresno State (1998)96TD5Chad OwusuStanford (2009)94TD6David DunnStanford (2009)94TD7Nate WashingtonNew Mexico State (1990)88TD8Niles PaulNebraska (2008)85TD7ValpepperPacific (1979)85TD8Nilei WilliamsHawai'i85TD9Tony CulpepperPacific (1979)90TD3Garry MaddocksCS Long Beach (1975)89TD4Omarr SmithFresno State (1998)88TD5Dwight LoweryHawai'i (2007)84TD6Omarr SmithFresno State (1998)81TD7Waking BaileyUTEP (1999)81TD8 <td></td> <td>,</td> <td></td> <td></td>		,		
4Trestin George Marv JohnsonNevada (2003) Saint Mary's (1949)99TD6Charles PauleyUTEP (2002) PSTD98TD7Frank Slaton(1969)98TD8Tyler ErvinSan Diego State (2012)97TD9Sheldon CanleyFresno State (1989)97TD9Jimmie LassiterNew Mexico (1970)97TD9Jimmie LassiterNew Mexico (1970)97TDOPPONENT LONG KICKOFF RETURNSPLAYERTEAM (SEASON)YARDS1Marion MotleyNevada (1948)105TD2Jamai FennerUTEP (2001)98TD3Jamie KimbroughFresno State (1998)96TD4Charlie SmithFresno State (1987)95TD5Chad OwusuStanford (2009)94TD6David DunnStanford (2009)94TD7Nate WashingtonNew Mexico State (1990)88TD8Niles PaulNebraska (2008)85TD7Vakig BaulNebraska (2008)85TD8Niles PaulNebraska (2008)91TD2Billy PartonSan Diego State (1947)90TD3Garry MaddocksCS Long Beach (1975)89TD4Omarr SmithFresno State (1998)88TD5Dwight LoweryHawai'i (2007)84TD6Davir SmithUTEP (1999)81TD8Bill FootePacific (1942)809Trestin GeorgeRice (2004) <t< td=""><td>-</td><td></td><td></td><td></td></t<>	-			
Marv JohnsonSaint Mary's (1949)99TD6Charles PauleyUTEP (2002)98TDFrank Slaton(1969)98TD8Tyler ErvinSan Diego State (2012)97TDCharles PauleyStanford (2002)97TDSheldon CanleyFresno State (1989)97TDJimmie LassiterNew Mexico (1970)97TDOPPONENT LONG KICKOFF RETURNSPLAYERTEAM (SEASON)YARDS1Marion MotleyNevada (1948)105TD2Jamaal FennerUTEP (2001)98TD3Jamie KimbroughFresno State (1998)96TD4Charlie SmithFresno State (1987)95TD5Chad OwusuStanford (2009)94TD6David DunnStanford (1995)91TD7Nate WashingtonNew Mexico State (1990)88TD8Niles PaulNebraska (2008)85TD7Niles PaulNebraska (2008)85TD8Niles PaulNebraska (2008)91TD9Billy PartonSan Diego State (1947)90TD3Garry MaddocksCS Long Beach (1975)89TD4Omarr SmithFresno State (1998)88TD5Dwight LoweryHawai'i (2007)84TD6Davir SmithTEP (1997)84TD7Waking BaileyUTEP (1999)81TD8Bill FootePacific (1942)809Trestin GeorgeRice (2004)77TD<	4	1		
6Charles PauleyUTEP (202)98TDFrank Slaton(1969)98TD8Tyler ErvinSan Diego State (2012)97TDCharles PauleyStanford (2002)97TDSheldon CanleyFresno State (1989)97TDJimmie LassiterNew Mexico (1970)97TDOPPONENT LONG KICKOFF RETURNSPLAYERTEAM (SEASON)YARDS1Marion MotleyNevada (1948)105TD2Jamai FennerUTEP (2001)98TD3Jamie KimbroughFresno State (1987)95TD5Charlie SmithFresno State (1987)95TD5Chad OwusuStanford (2009)94TD6David DurnStanford (1995)91TD7Nate WashingtonNew Mexico State (1990)88TD8Niles PaulNebraska (2008)85TDTONY CulpepperPLAYEROPPONENT (SEASON)YARDS1Jerry CollettoOregon (1963)91TD3Garry MaddocksCS Long Beach (1975)89TD4Omar SmithFresno State (1998)88TD5Dwight LoweryHawai'i (2007)84TD6Davight LoweryHawai'i (2007)84TD7Waking BaileyUTEP (1999)81TD8Bill FootePacific (1942)809Trestin GeorgeRice (2004)77TD		0		
Frank Slaton(1969)98TD8Tyler ErvinSan Diego State (2012)97TDCharles PauleyStanford (2002)97TDSheldon CanleyFresno State (1989)97TDJimmie LassiterNew Mexico (1970)97TDOPPONENT LONG KICKOFF RETURNSPLAYERTEAM (SEASON)YARDS1Marion MotleyNevada (1948)105TD2Jamai FennerUTEP (2001)98TD3Jamie KimbroughFresno State (1998)96TD4Charlie SmithFresno State (1998)96TD5Chad OwusuStanford (2009)94TD6David DunnStanford (2009)94TD7Nate WashingtonNew Mexico State (1990)88TD8Niles PaulNebraska (2008)85TD7Tony CulpepperPacific (1979)85TD8Niles PaulNebraska (2008)91TD2Billy PartonSan Diego State (1947)90TD3Garry MaddocksCS Long Beach (1975)89TD4Omarr SmithFresno State (1998)88TD5Dwight LoweryHawai'i (2007)84TD7Waking BaileyUTEP (1999)81TD8Bill FootePacific (1942)809Trestin GeorgeRice (2004)77TD	6		5	98TD
8Tyler ErvinSan Diego State (2012)97TDCharles PauleyStanford (2002)97TDSheldon CanleyFresno State (1989)97TDJimmie LassiterNew Mexico (1970)97TDOPPONENT LONG KICKOFF RETURNSPLAYERTEAM (SEASON)YARDS1Marion MotleyNevada (1948)105TD2Jamaal FennerUTEP (2001)98TD3Jamie KimbroughFresno State (1998)96TD4Charlie SmithFresno State (1987)95TD5Chad OwusuStanford (2009)94TD6David DunnStanford (1995)91TD7Nate WashingtonNew Mexico State (1990)88TD8Niles PaulNebraska (2008)85TDTony CulpepperPacific (1979)85TD7ValterOPPONENT (SEASON)YARDS1Jerry CollettoOregon (1963)91TD3Garry MaddocksCS Long Beach (1975)89TD4Omarr SmithFresno State (1998)88TD5Dwight LoweryHawai'i (2007)84TD7Waking BaileyUTEP (1999)81TD8Bill FootePacific (1942)809Trestin GeorgeRice (2004)77TD		2		
Charles PauleyStanford (2002)97TDSheldon CanleyFresno State (1989)97TDJimmie LassiterNew Mexico (1970)97TDOPPONENT LONG KICKOFF RETURNSPLAYERTEAM (SEASON)YARDS1Marion MotleyNevada (1948)105TD2Jamaal FennerUTEP (2001)98TD3Jamie KimbroughFresno State (1998)96TD4Charlie SmithFresno State (1987)95TD5Chad OwusuStanford (2009)94TD6David DunnStanford (2009)94TD7Nate WashingtonNew Mexico State (1990)88TD8Niles PaulNebraska (2008)85TD7Nate WashingtonNew Mexico State (1990)88TD8Niles PaulNebraska (2008)85TD7VatPerPacific (1979)85TD8Willie WilliamsHawai'i85TD7Billy PartonSan Diego State (1947)90TD3Garry MaddocksCS Long Beach (1975)89TD4Omarr SmithFresno State (1998)88TD5Dwight LoweryHawai'i (2007)84TD7Waking BaileyUTEP (1999)81TD8Bill FootePacific (1942)809Trestin GeorgeRice (2004)77TD	8	Tyler Ervin		97TD
Jimmie LassiterNew Mexico (1970)97TDOPPONENT LONG KICKOFF RETURNSPLAYERTEAM (SEASON)YARDS1Marion MotleyNevada (1948)105TD2Jamaal FennerUTEP (2001)98TD3Jamie KimbroughFresno State (1998)96TD4Charlie SmithFresno State (1987)95TD5Chad OwusuStanford (2009)94TD6David DunnStanford (2009)94TD7Nate WashingtonNew Mexico State (1990)88TD8Niles PaulNebraska (2008)85TD7Tony CulpepperPacific (1979)85TD8Willie WilliamsHawai'i85TDLONG PUNT RETURNS7PLAYEROPPONENT (SEASON)YARDS1Jerry CollettoOregon (1963)91TD3Garry MaddocksCS Long Beach (1975)89TD4Omarr SmithFresno State (1998)88TD5Dwight LoweryHawai'i (2007)84TD7Waking BaileyUTEP (1999)81TD8Bill FootePacific (1942)809Trestin GeorgeRice (2004)77TD		Charles Pauley	Stanford (2002)	97TD
OPPONENT LONG KICKOFF RETURNSPLAYERTEAM (SEASON)YARDS1Marion MotleyNevada (1948)105TD2Jamaal FennerUTEP (2001)98TD3Jamie KimbroughFresno State (1998)96TD4Charlie SmithFresno State (1998)96TD5Chad OwusuStanford (2009)94TD6David DunnStanford (1995)91TD7Nate WashingtonNew Mexico State (1990)88TD8Niles PaulNebraska (2008)85TD7Nate WashingtonNew Mexico State (1990)88TD8Niles PaulNebraska (2008)85TD7Valle WilliamsHawai'i85TDLONG PUNT RETURNSPLAYEROPPONENT (SEASON)YARDS1Jerry CollettoOregon (1963)91TD2Billy PartonSan Diego State (1947)90TD3Garry MaddocksCS Long Beach (1975)89TD4Omarr SmithFresno State (1998)88TD5Dwight LoweryHawai'i (2007)84TD7Waking BaileyUTEP (1999)81TD8Bill FootePacific (1942)809Trestin GeorgeRice (2004)77TD		Sheldon Canley	Fresno State (1989)	97TD
PLAYERTEAM (SEASON)YARDS1Marion MotleyNevada (1948)105TD2Jamaal FennerUTEP (2001)98TD3Jamie KimbroughFresno State (1998)96TD4Charlie SmithFresno State (1987)95TD5Chad OwusuStanford (2009)94TD6David DunnStanford (1995)91TD7Nate WashingtonNew Mexico State (1990)88TD8Niles PaulNebraska (2008)85TD7Nory CulpepperPacific (1979)85TD8Niles PaulNebraska (2008)5TD7Nory CulpepperPacific (1979)85TDUONG PUNT RETURNSPLAYEROPPONENT (SEASON)YARDS1Jerry CollettoOregon (1963)91TD2Billy PartonSan Diego State (1947)90TD3Garry MaddocksCS Long Beach (1975)89TD5Dwight LoweryHawai'i (2007)84TD0marr SmithFresno State (1998)84TD5Dwight LoweryHawai'i (2007)84TD7Waking BaileyUTEP (1997)84TD8Bill FootePacific (1942)809Trestin GeorgeRice (2004)77TD		Jimmie Lassiter	New Mexico (1970)	97TD
PLAYERTEAM (SEASON)YARDS1Marion MotleyNevada (1948)105TD2Jamaal FennerUTEP (2001)98TD3Jamie KimbroughFresno State (1998)96TD4Charlie SmithFresno State (1987)95TD5Chad OwusuStanford (2009)94TD6David DunnStanford (1995)91TD7Nate WashingtonNew Mexico State (1990)88TD8Niles PaulNebraska (2008)85TD7Nory CulpepperPacific (1979)85TD8Niles PaulNebraska (2008)5TD7Nory CulpepperPacific (1979)85TDUONG PUNT RETURNSPLAYEROPPONENT (SEASON)YARDS1Jerry CollettoOregon (1963)91TD2Billy PartonSan Diego State (1947)90TD3Garry MaddocksCS Long Beach (1975)89TD5Dwight LoweryHawai'i (2007)84TD0marr SmithFresno State (1998)84TD5Dwight LoweryHawai'i (2007)84TD7Waking BaileyUTEP (1997)84TD8Bill FootePacific (1942)809Trestin GeorgeRice (2004)77TD		OPPONEN	T LONG KICKOFF RETURNS	
1Marion MotleyNevada (1948)105TD2Jamaal FennerUTEP (2001)98TD3Jamie KimbroughFresno State (1998)96TD4Charlie SmithFresno State (1987)95TD5Chad OwusuStanford (2009)94TD6David DunnStanford (1995)91TD7Nate WashingtonNew Mexico State (1990)88TD8Niles PaulNebraska (2008)85TD7Not UlpepperPacific (1979)85TD8Niles PaulNebraska (2008)85TD9Willie WilliamsHawai'i85TDLONG PUNT RETURNSPLAYEROPPONENT (SEASON)YARDS1Jerry CollettoOregon (1963)91TD2Billy PartonSan Diego State (1947)90TD3Garry MaddocksCS Long Beach (1975)89TD4Omarr SmithFresno State (1998)88TD5Dwight LoweryHawai'i (2007)84TD0marr SmithUTEP (1997)84TD7Waking BaileyUTEP (1999)81TD8Bill FootePacific (1942)809Trestin GeorgeRice (2004)77TD				YARDS
2Jamaal FennerUTEP (2001)98TD3Jamie KimbroughFresno State (1998)96TD4Charlie SmithFresno State (1987)95TD5Chad OwusuStanford (2009)94TD6David DunnStanford (1995)91TD7Nate WashingtonNew Mexico State (1990)88TD8Niles PaulNebraska (2008)85TD7Note WashingtonNew Mexico State (1990)88TD8Niles PaulNebraska (2008)85TD9Willie WilliamsHawai'i85TDLONG PUNT RETURNSPLAYEROPPONENT (SEASON)YARDS1Jerry CollettoOregon (1963)91TD2Billy PartonSan Diego State (1947)90TD3Garry MaddocksCS Long Beach (1975)89TD4Omarr SmithFresno State (1998)88TD5Dwight LoweryHawai'i (2007)84TD0marr SmithUTEP (1997)84TD7Waking BaileyUTEP (1999)81TD8Bill FootePacific (1942)809Trestin GeorgeRice (2004)77TD	1			
3Jamie KimbroughFresno State (1998)96TD4Charlie SmithFresno State (1987)95TD5Chad OwusuStanford (2009)94TD6David DunnStanford (1995)91TD7Nate WashingtonNew Mexico State (1990)88TD8Niles PaulNebraska (2008)85TD7Tony CulpepperPacific (1979)85TDWillie WilliamsHawai'i85TDLONG PUNT RETURNSPLAYEROPPONENT (SEASON)YARDS1Jerry CollettoOregon (1963)91TD2Billy PartonSan Diego State (1947)90TD3Garry MaddocksCS Long Beach (1975)89TD4Omarr SmithFresno State (1998)88TD5Dwight LoweryHawai'i (2007)84TD0marr SmithUTEP (1997)84TD7Waking BaileyUTEP (1999)81TD8Bill FootePacific (1942)809Trestin GeorgeRice (2004)77TD		5		98TD
4Charlie SmithFresno State (1987)95TD5Chad OwusuStanford (2009)94TD6David DunnStanford (1995)91TD7Nate WashingtonNew Mexico State (1990)88TD8Niles PaulNebraska (2008)85TD7Tony CulpepperPacific (1979)85TDWillie WilliamsHawai'i85TDLONG PUNT RETURNSPLAYEROPPONENT (SEASON)YARDS1Jerry CollettoOregon (1963)91TD2Billy PartonSan Diego State (1947)90TD3Garry MaddocksCS Long Beach (1975)89TD4Omarr SmithFresno State (1998)88TD5Dwight LoweryHawai'i (2007)84TD0marr SmithUTEP (1997)84TD7Waking BaileyUTEP (1999)81TD8Bill FootePacific (1942)809Trestin GeorgeRice (2004)77TD	3	·	. ,	96TD
5Chad OwusuStanford (2009)94TD6David DunnStanford (1995)91TD7Nate WashingtonNew Mexico State (1990)88TD8Niles PaulNebraska (2008)85TD7Tony CulpepperPacific (1979)85TDWillie WilliamsHawai'i85TDLONG PUNT RETURNSPLAYEROPPONENT (SEASON)YARDS1Jerry CollettoOregon (1963)91TD2Billy PartonSan Diego State (1947)90TD3Garry MaddocksCS Long Beach (1975)89TD4Omarr SmithFresno State (1998)88TD5Dwight LoweryHawai'i (2007)84TD7Waking BaileyUTEP (1999)81TD8Bill FootePacific (1942)809Trestin GeorgeRice (2004)77TD	4	8		95TD
7Nate WashingtonNew Mexico State (1990)88TD8Niles PaulNebraska (2008)85TDTony CulpepperPacific (1979)85TDWillie WilliamsHawai'i85TDLONG PUNT RETURNSPLAYEROPPONENT (SEASON)YARDS1Jerry CollettoOregon (1963)91TD2Billy PartonSan Diego State (1947)90TD3Garry MaddocksCS Long Beach (1975)89TD4Omarr SmithFresno State (1998)88TD5Dwight LoweryHawai'i (2007)84TD7Waking BaileyUTEP (1997)84TD8Bill FootePacific (1942)809Trestin GeorgeRice (2004)77TD	5	Chad Owusu		94TD
8Niles PaulNebraska (2008)85TDTony CulpepperPacific (1979)85TDWillie WilliamsHawai'i85TDLONG PUNT RETURNSPLAYEROPPONENT (SEASON)YARDS1Jerry CollettoOregon (1963)91TD2Billy PartonSan Diego State (1947)90TD3Garry MaddocksCS Long Beach (1975)89TD4Omarr SmithFresno State (1998)88TD5Dwight LoweryHawai'i (2007)84TD0marr SmithUTEP (1997)84TD7Waking BaileyUTEP (1999)81TD8Bill FootePacific (1942)809Trestin GeorgeRice (2004)77TD	6	David Dunn	Stanford (1995)	91TD
Tony Culpepper Willie WilliamsPacific (1979)85TDWillie WilliamsHawai'i85TDLONG PUNT RETURNSPLAYEROPPONENT (SEASON)YARDS1Jerry CollettoOregon (1963)91TD2Billy PartonSan Diego State (1947)90TD3Garry MaddocksCS Long Beach (1975)89TD4Omarr SmithFresno State (1998)88TD5Dwight Lowery Omarr SmithHawai'i (2007)84TD7Waking BaileyUTEP (1997)84TD8Bill FootePacific (1942)809Trestin GeorgeRice (2004)77TD	7	Nate Washington	New Mexico State (1990)	88TD
Willie WilliamsHawai'i85TDLONG PUNT RETURNSPLAYEROPPONENT (SEASON)YARDS1Jerry CollettoOregon (1963)91TD2Billy PartonSan Diego State (1947)90TD3Garry MaddocksCS Long Beach (1975)89TD4Omarr SmithFresno State (1998)88TD5Dwight LoweryHawai'i (2007)84TD0marr SmithUTEP (1997)84TD7Waking BaileyUTEP (1999)81TD8Bill FootePacific (1942)809Trestin GeorgeRice (2004)77TD	8	Niles Paul	Nebraska (2008)	85TD
LONG PUNT RETURNSPLAYEROPPONENT (SEASON)YARDS1Jerry CollettoOregon (1963)91TD2Billy PartonSan Diego State (1947)90TD3Garry MaddocksCS Long Beach (1975)89TD4Omarr SmithFresno State (1998)88TD5Dwight LoweryHawai'i (2007)84TD0marr SmithUTEP (1997)84TD7Waking BaileyUTEP (1999)81TD8Bill FootePacific (1942)809Trestin GeorgeRice (2004)77TD		Tony Culpepper	Pacific (1979)	85TD
PLAYEROPPONENT (SEASON)YARDS1Jerry CollettoOregon (1963)91TD2Billy PartonSan Diego State (1947)90TD3Garry MaddocksCS Long Beach (1975)89TD4Omarr SmithFresno State (1998)88TD5Dwight LoweryHawai'i (2007)84TD7Waking BaileyUTEP (1997)84TD8Bill FootePacific (1942)809Trestin GeorgeRice (2004)77TD		Willie Williams	Hawai'i	85TD
PLAYEROPPONENT (SEASON)YARDS1Jerry CollettoOregon (1963)91TD2Billy PartonSan Diego State (1947)90TD3Garry MaddocksCS Long Beach (1975)89TD4Omarr SmithFresno State (1998)88TD5Dwight LoweryHawai'i (2007)84TD7Waking BaileyUTEP (1997)84TD8Bill FootePacific (1942)809Trestin GeorgeRice (2004)77TD		LC	NG PUNT RETURNS	
1Jerry CollettoOregon (1963)91TD2Billy PartonSan Diego State (1947)90TD3Garry MaddocksCS Long Beach (1975)89TD4Omarr SmithFresno State (1998)88TD5Dwight LoweryHawai'i (2007)84TD0marr SmithUTEP (1997)84TD7Waking BaileyUTEP (1999)81TD8Bill FootePacific (1942)809Trestin GeorgeRice (2004)77TD				YARDS
3Garry MaddocksCS Long Beach (1975)89TD4Omarr SmithFresno State (1998)88TD5Dwight LoweryHawai'i (2007)84TD0marr SmithUTEP (1997)84TD7Waking BaileyUTEP (1999)81TD8Bill FootePacific (1942)809Trestin GeorgeRice (2004)77TD	1	Jerry Colletto	Oregon (1963)	91TD
4Omarr SmithFresno State (1998)88TD5Dwight LoweryHawai'i (2007)84TDOmarr SmithUTEP (1997)84TD7Waking BaileyUTEP (1999)81TD8Bill FootePacific (1942)809Trestin GeorgeRice (2004)77TD	2	Billy Parton	San Diego State (1947)	90TD
5 Dwight Lowery Hawai'i (2007) 84TD Omarr Smith UTEP (1997) 84TD 7 Waking Bailey UTEP (1999) 81TD 8 Bill Foote Pacific (1942) 80 9 Trestin George Rice (2004) 77TD	3	Garry Maddocks	CS Long Beach (1975)	89TD
Omarr Smith UTEP (1997) 84TD 7 Waking Bailey UTEP (1999) 81TD 8 Bill Foote Pacific (1942) 80 9 Trestin George Rice (2004) 77TD	4	Omarr Smith	Fresno State (1998)	88TD
7 Waking Bailey UTEP (1999) 81TD 8 Bill Foote Pacific (1942) 80 9 Trestin George Rice (2004) 77TD	5	Dwight Lowery	Hawai'i (2007)	84TD
8Bill FootePacific (1942)809Trestin GeorgeRice (2004)77TD		Omarr Smith	UTEP (1997)	84TD
9 Trestin George Rice (2004) 77TD		Waking Bailey		81TD
Jamall Broussard Tulsa (2003) 77TD	9	0		
		Jamall Broussard	Tulsa (2003)	77 Î D







Jerry Colletto

Joe Nedney

OPPONENT LONG PUNT RETURNS				
	PLAYER	TEAM (SEASON)	YARDS	
1	Tony Waters	West Texas State (1964)	94TD	
2	Wilton Davis	Hardin-Simmons (1947)	90TD	
3	Philip Livas	Louisiana Tech (2010)	88TD	
4	Kevin Robinson	Utah State (2005)	87TD	
5	Eddie Lewis	San Diego State (1997)	79TD	
6	Paul Horn	Long Beach (1974)	77	
7	Robert Tomlinson	San Diego State (1948)	74	
8	Chad Owens	Hawaii (2004)	71TD	
9	Michael Fletcher	Oregon (1998)	70TD	
-	Dion Frazier	BYU (1961)	70TD	
		NTERCEPTION RETURNS		
	PLAYER	OPPONENT (SEASON)	YARDS	
1	Gerald Jones	Nevada (2003)	99TD	
2	Ron Ockimey	Hawai'i (2000)	94TD	
2	Kyle Flynn	New Mexico State (2008)	941D 90TD	
4	Kyle Flynn Ken Thomas	Utah State (1979)	901D 89TD	
4 5	Brian Barnard	Pacific (1969)	85TD	
6	Mary Johnson	Fresno State (1949)	83TD	
7				
	Freddie Payton Patrick Battle	Oregon (1985)	78TD	
8 9	Dennis Parker	SMU (2000)	77TD	
9	Don Dambacher	Oregon (1963)	75TD	
		Mexico (1949)	75TD	
	Bill Lewis	1937	75TD	
	OPPONENT LO	ONG INTERCEPTION RETURNS		
	PLAYER	TEAM (SEASON)	YARDS	
1	Frank Ditta	Houston (1971)	100TD	
2	Tank Calais	Louisiana Tech (2009)	96TD	
	Thomas Williams	CS Fullerton (1988)	96TD	
4	Bob Phair	Pacific (1964)	95TD	
5	Thomas Williams	CS Fullerton (1988)	86TD	
6	Rashad Bauman	Oregon (1998)	80TD	
7	Steve Roberts	Pacific (1987)	79TD	
8	Alan Grant	Stanford (1988)	78TD	
9	Lenny Randle	Arizona State (1969)	76TD	
10	Terrence Orr	Florida (2003)	73TD	
	LONG FUI	MBLE RETURNS (since 1977)		
	PLAYER	OPPONENT (SEASON)	YARDS	
1	Troy Jensen	Stanford (1992)	95TD	
2	Gerald Jones	Arkansas State (2002)	72TD	
3	Sam Sherrod	Hawai'i (1998)	61TD	
4	Damaja Jones	New Mexico (2006)	57	
5	Chris Willis	Southwest Louisiana (1994)	55TD	
6	Ron Ockimey	Stanford (1999)	38TD	
7	Bené Benwiker	New Mexico State (2012)	37TD	
8	Willie Nevels	CS Long Beach (1978)	36TD	
9	Marshall Blount	Hawai'i (1999)	29TD	
10	Anthony Washington	Cal State Fullerton (1992)	24TD	
	100			
	PLAYER	F TACKLES (since 1970) OPPONENT (SEASON)	TACKLES	
1	Frank Manumaleuga	Colorado (1978)	27 (15+12)	
1	U	Fresno State (1978)	27 (13+12) 27 (18+9)	
2	Dave Chaney			
3 4	Dave Chaney Randy Gill	Fresno State (1970) Pacific (1977)	26 (21+5) 25 (15+10)	
4 5	Randy Gill Ezokiol Staplos		25 (15+10) 24 (6+18)	
5	Ezekiel Staples	Rice (2004) Washington (1996)		
E	Jacob Malae Bandy Cill	Washington (1996) San Diago State (1977)	24(12+12)	
5	Randy Gill	San Diego State (1977)	24 (15+9)	
8 9	Dave Albright Eric Wilson	Cal State Fullerton (1983)	23 (4+19)	
フ	Carl Ekorn	Rice (2004) Hawai'i (1975)	22 (8+14) 22 (17+5)	

Hawai'i (1975)

Fresno State (1971)

22 (17+5)

22 (7+15)

146

2014 SAN JOSÉ STATE UNIVERSITY FOOTBALL

Carl Ekern

Dave Chaney

	TEAM TO	TAL OFFENSE	
	OPPONENT	DATE	YARDS
1	Nevada	Nov. 10, 2001	849
2	Tulsa	Oct. 27, 2001	746
3	Fresno State	Nov. 29, 2013	736
4	Pacific	Oct. 25, 1986	724
5	Mexico	Dec. 4, 1948	702
6	CS Fullerton	Nov. 3, 1990	670
7	UTEP	Nov. 8, 2003	664
8	Utah State	Oct. 22, 1988	654
9	Louisiana Tech	Oct. 28, 2006	644
10	Wyoming	Oct. 26, 2013	642
11	CS Long Beach	Oct. 27, 1979	623
12	CS Long Beach	Oct. 13, 1990	621
13	Pacific	Oct. 19, 1991	616
14	Pacific	Nov. 13, 1976	611
15	Louisiana Tech	Nov. 24, 2012	610
16	UNLV	Nov. 11, 1988	609
10	UNLV	Oct. 31, 1992	609
18	Colorado State	Oct. 12, 2013	608
19	Navy	Nov. 22, 2013	600
	OPPONENT "	FOTAL OFFEN	SF
	TEAM	DATE	YARDS
1	Nevada	Nov. 10, 2001	791
2	Colorado	Sept. 11, 1999	767
3	Washington	Nov. 16, 1996	734
4	Nevada	Sept. 24, 1948	708
5	Nevada	Nov. 18, 1995	696
6	Fresno State	Nov. 20, 1999	685
7	Stanford	Sept. 21, 1968	681
8	Nevada	Nov. 8, 2009	665
9	Boise State	Oct. 26, 2002	650
10	Fresno State	Nov. 29, 2013	646
10			
10	TEAM RUS	SHING YARDS	5
	TEAM RUS OPPONENT	SHING YARDS DATE	5 YARDS
1	TEAM RUS OPPONENT UC Santa Barbara	5HING YARDS DATE Oct. 21, 1949	5 YARDS 487
1 2	TEAM RUS OPPONENT UC Santa Barbara Fresno State	5HING YARDS DATE Oct. 21, 1949 Oct. 10, 1952	5 YARDS 487 486
1	TEAM RUS OPPONENT UC Santa Barbara Fresno State Louisiana Tech	5HING YARDS DATE Oct. 21, 1949 Oct. 10, 1952 Oct. 28, 2006	5 YARDS 487 486 476
1 2 3	TEAM RUS OPPONENT UC Santa Barbara Fresno State	5HING YARDS DATE Oct. 21, 1949 Oct. 10, 1952	5 YARDS 487 486
1 2 3 4	TEAM RUS OPPONENT UC Santa Barbara Fresno State Louisiana Tech Brigham Young	5HING YARDS DATE Oct. 21, 1949 Oct. 10, 1952 Oct. 28, 2006 Nov. 7, 1952	YARDS 487 486 476 465
1 2 3 4 5	TEAM RUS OPPONENT UC Santa Barbara Fresno State Louisiana Tech Brigham Young Tulsa	5HING YARDS DATE Oct. 21, 1949 Oct. 10, 1952 Oct. 28, 2006 Nov. 7, 1952 Oct. 27, 2001	YARDS 487 486 476 465 464
1 2 3 4 5 6	TEAM RUS OPPONENT UC Santa Barbara Fresno State Louisiana Tech Brigham Young Tulsa Mexico	SHING YARDS DATE Oct. 21, 1949 Oct. 10, 1952 Oct. 28, 2006 Nov. 7, 1952 Oct. 27, 2001 Dec. 4, 1948 Nov. 27, 1952	YARDS 487 486 476 465 464 440
1 2 3 4 5 6 7	TEAM RUS OPPONENT UC Santa Barbara Fresno State Louisiana Tech Brigham Young Tulsa Mexico San Diego State	SHING YARDS DATE Oct. 21, 1949 Oct. 10, 1952 Oct. 28, 2006 Nov. 7, 1952 Oct. 27, 2001 Dec. 4, 1948	YARDS 487 486 476 465 464 440 435
1 2 3 4 5 6 7 8	TEAM RUS OPPONENT UC Santa Barbara Fresno State Louisiana Tech Brigham Young Tulsa Mexico San Diego State Santa Clara	SHING YARDS DATE Oct. 21, 1949 Oct. 10, 1952 Oct. 28, 2006 Nov. 7, 1952 Oct. 27, 2001 Dec. 4, 1948 Nov. 27, 1952 Oct. 7, 1950	YARDS 487 486 476 465 464 440 435 389
1 2 3 4 5 6 7 8 9	TEAM RUS OPPONENT UC Santa Barbara Fresno State Louisiana Tech Brigham Young Tulsa Mexico San Diego State Santa Clara Idaho Cal Poly-SLO	5HING YARDS DATE Oct. 21, 1949 Oct. 10, 1952 Oct. 28, 2006 Nov. 7, 1952 Oct. 27, 2001 Dec. 4, 1948 Nov. 27, 1952 Oct. 7, 1950 Sept. 18, 1953 Oct. 16, 1948	YARDS 487 486 476 465 464 440 435 389 378 360
1 2 3 4 5 6 7 8 9	TEAM RUS OPPONENT UC Santa Barbara Fresno State Louisiana Tech Brigham Young Tulsa Mexico San Diego State Santa Clara Idaho Cal Poly-SLO	SHING YARDS DATE Oct. 21, 1949 Oct. 10, 1952 Oct. 28, 2006 Nov. 7, 1952 Oct. 27, 2001 Dec. 4, 1948 Nov. 27, 1950 Oct. 7, 1950 Sept. 18, 1953 Oct. 16, 1948 RUSHING YAR	YARDS 487 486 476 465 464 440 435 389 378 360 DS
1 2 3 4 5 6 7 8 9 10	TEAM RUS OPPONENT UC Santa Barbara Fresno State Louisiana Tech Brigham Young Tulsa Mexico San Diego State Santa Clara Idaho Cal Poly-SLO OPPONENT F TEAM	5HING YARDS DATE Oct. 21, 1949 Oct. 10, 1952 Oct. 28, 2006 Nov. 7, 1952 Oct. 27, 2001 Dec. 4, 1948 Nov. 27, 1952 Oct. 7, 1950 Sept. 18, 1953 Oct. 16, 1948 RUSHING YAR DATE	YARDS 487 486 476 465 464 440 435 389 378 360 DS YARDS
1 2 3 4 5 6 7 8 9 10	TEAM RUS OPPONENT UC Santa Barbara Fresno State Louisiana Tech Brigham Young Tulsa Mexico San Diego State Santa Clara Idaho Cal Poly-SLO OPPONENT F TEAM Rice	5HING YARDS DATE Oct. 21, 1949 Oct. 10, 1952 Oct. 28, 2006 Nov. 7, 1952 Oct. 27, 2001 Dec. 4, 1948 Nov. 27, 1952 Oct. 7, 1950 Sept. 18, 1953 Oct. 16, 1948 CUSHING YAR DATE Oct. 2, 2004	5 YARDS 487 486 476 465 464 440 435 389 378 360 205 YARDS 570
1 2 3 4 5 6 7 8 9 10	TEAM RUS OPPONENT UC Santa Barbara Fresno State Louisiana Tech Brigham Young Tulsa Mexico San Diego State Santa Clara Idaho Cal Poly-SLO OPPONENT F TEAM Rice Washington	5HING YARDS DATE Oct. 21, 1949 Oct. 10, 1952 Oct. 28, 2006 Nov. 7, 1952 Oct. 27, 2001 Dec. 4, 1948 Nov. 27, 1950 Sept. 18, 1953 Oct. 7, 1950 Sept. 18, 1953 Oct. 16, 1948 CUSHING YAR DATE Oct. 2, 2004 Nov. 16, 1996	5 YARDS 487 486 476 465 464 440 435 389 378 360 DS YARDS 570 559
1 2 3 4 5 6 7 8 9 10 1 2 3	TEAM RUS OPPONENT UC Santa Barbara Fresno State Louisiana Tech Brigham Young Tulsa Mexico San Diego State Santa Clara Idaho Cal Poly-SLO OPPONENT F TEAM Rice Washington Nevada	5HING YARDS DATE Oct. 21, 1949 Oct. 10, 1952 Oct. 28, 2006 Nov. 7, 1952 Oct. 27, 2001 Dec. 4, 1948 Nov. 27, 1952 Oct. 7, 1950 Sept. 18, 1953 Oct. 16, 1948 CUSHING YAR DATE Oct. 2, 2004 Nov. 16, 1996 Nov. 8, 2009	5 YARDS 487 486 476 465 464 440 435 389 378 360 DS YARDS 570 559 517
1 2 3 4 5 6 7 8 9 10 1 2 3 3	TEAM RUS OPPONENT UC Santa Barbara Fresno State Louisiana Tech Brigham Young Tulsa Mexico San Diego State Santa Clara Idaho Cal Poly-SLO OPPONENT F TEAM Rice Washington Nevada Nebraska	5HING YARDS DATE Oct. 21, 1949 Oct. 10, 1952 Oct. 28, 2006 Nov. 7, 1952 Oct. 27, 2001 Dec. 4, 1948 Nov. 27, 1952 Oct. 7, 1950 Sept. 18, 1953 Oct. 16, 1948 CUSHING YAR DATE Oct. 2, 2004 Nov. 16, 1996 Nov. 8, 2009 Sept. 2, 2000	5 YARDS 487 486 476 465 464 440 435 389 378 360 DS YARDS 570 559 517 505
1 2 3 4 5 6 7 8 9 10 1 2 3 3 4	TEAM RUS OPPONENT UC Santa Barbara Fresno State Louisiana Tech Brigham Young Tulsa Mexico San Diego State Santa Clara Idaho Cal Poly-SLO OPPONENT F TEAM Rice Washington Nevada Nebraska Air Force	5HING YARDS DATE Oct. 21, 1949 Oct. 10, 1952 Oct. 28, 2006 Nov. 7, 1952 Oct. 27, 2001 Dec. 4, 1948 Nov. 27, 1950 Sept. 18, 1953 Oct. 7, 1950 Sept. 18, 1953 Oct. 16, 1948 CUSHING YAR DATE Oct. 2, 2004 Nov. 16, 1996 Nov. 8, 2009 Sept. 2, 2000 Aug. 31, 1996	5 YARDS 487 486 476 465 464 440 435 389 378 360 DS YARDS 570 559 517 505 498
1 2 3 4 5 6 7 8 9 10 1 2 3 3 4 5	TEAM RUS OPPONENT UC Santa Barbara Fresno State Louisiana Tech Brigham Young Tulsa Mexico San Diego State Santa Clara Idaho Cal Poly-SLO OPPONENT F TEAM Rice Washington Nevada Nebraska Air Force USF	5HING YARDS DATE Oct. 21, 1949 Oct. 10, 1952 Oct. 28, 2006 Nov. 7, 1952 Oct. 27, 2001 Dec. 4, 1948 Nov. 27, 1950 Sept. 18, 1953 Oct. 7, 1950 Sept. 18, 1953 Oct. 16, 1948 CUSHING YAR DATE Oct. 2, 2004 Nov. 16, 1996 Nov. 8, 2009 Sept. 2, 2000 Aug. 31, 1996 Oct. 12, 1951	5 YARDS 487 486 476 465 464 440 435 389 378 360 DS YARDS 570 559 517 505 498 471
$ \begin{array}{c} 1\\2\\3\\4\\5\\6\\7\\8\\9\\10\\1\\2\\3\\4\\5\\6\end{array} $	TEAM RUS OPPONENT UC Santa Barbara Fresno State Louisiana Tech Brigham Young Tulsa Mexico San Diego State Santa Clara Idaho Cal Poly-SLO OPPONENT F TEAM Rice Washington Nevada Nebraska Air Force USF Pacific	SHING YARDS DATE Oct. 21, 1949 Oct. 10, 1952 Oct. 28, 2006 Nov. 7, 1952 Oct. 27, 2001 Dec. 4, 1948 Nov. 27, 1952 Oct. 7, 1950 Sept. 18, 1953 Oct. 16, 1948 CUSHING YAR DATE Oct. 2, 2004 Nov. 16, 1996 Nov. 8, 2009 Sept. 2, 2000 Aug. 31, 1996 Oct. 12, 1951 Nov. 8, 1958	5 YARDS 487 486 476 465 464 440 435 389 378 360 DS YARDS 570 559 517 505 498 471 459
1 2 3 4 5 6 7 8 9 10 1 2 3 3 4 5 6 7	TEAM RUS OPPONENT UC Santa Barbara Fresno State Louisiana Tech Brigham Young Tulsa Mexico Santa Clara Idaho Cal Poly-SLO OPPONENT F TEAM Rice Washington Nevada Nebraska Air Force USF Pacific Virginia	SHING YARDS DATE Oct. 21, 1949 Oct. 10, 1952 Oct. 28, 2006 Nov. 7, 1952 Oct. 27, 2001 Dec. 4, 1948 Nov. 27, 1950 Sept. 18, 1953 Oct. 16, 1948 CUSHING YAR DATE Oct. 2, 2004 Nov. 16, 1996 Nov. 8, 2009 Sept. 2, 2000 Aug. 31, 1996 Oct. 12, 1951 Nov. 8, 1958 Oct. 3, 1998	5 YARDS 487 486 476 465 464 440 435 389 378 360 DS YARDS 570 559 517 505 498 471 459 446
$ \begin{array}{c} 1\\2\\3\\4\\5\\6\\7\\8\\9\\10\\1\\2\\3\\4\\5\\6\end{array} $	TEAM RUS OPPONENT UC Santa Barbara Fresno State Louisiana Tech Brigham Young Tulsa Mexico Santa Clara Idaho Cal Poly-SLO OPPONENT F TEAM Rice Washington Nevada Nebraska Air Force USF Pacific Virginia Navy	SHING YARDS DATE Oct. 21, 1949 Oct. 10, 1952 Oct. 28, 2006 Nov. 7, 1952 Oct. 27, 2001 Dec. 4, 1948 Nov. 27, 1950 Oct. 7, 1950 Oct. 7, 1950 Oct. 7, 1950 Oct. 16, 1948 CUSHING YAR DATE Oct. 2, 2004 Nov. 16, 1996 Nov. 8, 2009 Sept. 2, 2000 Aug. 31, 1996 Oct. 12, 1951 Nov. 8, 1958 Oct. 3, 1998 Nov. 22, 2013	yarDs 487 486 476 465 464 440 435 389 378 360 DS yarDs 570 559 517 505 498 471 459 446 432
1 2 3 4 5 6 7 8 9 10 1 2 3 3 4 5 6 7 8	TEAM RUS OPPONENT UC Santa Barbara Fresno State Louisiana Tech Brigham Young Tulsa Mexico Santa Clara Idaho Cal Poly-SLO OPPONENT F TEAM Rice Washington Nevada Nebraska Air Force USF Pacific Virginia	SHING YARDS DATE Oct. 21, 1949 Oct. 10, 1952 Oct. 28, 2006 Nov. 7, 1952 Oct. 27, 2001 Dec. 4, 1948 Nov. 27, 1950 Sept. 18, 1953 Oct. 7, 1950 Sept. 18, 1953 Oct. 16, 1948 CUSHING YAR DATE Oct. 2, 2004 Nov. 16, 1996 Nov. 8, 2009 Sept. 2, 2000 Aug. 31, 1996 Oct. 12, 1951 Nov. 8, 1958 Oct. 3, 1998 Nov. 22, 2013 Oct. 27, 1956	5 YARDS 487 486 476 465 464 440 435 389 378 360 DS YARDS 570 559 517 505 498 471 459 446
1 2 3 4 5 6 7 8 9 10 1 2 3 4 5 6 7 8 9	TEAM RUS OPPONENT UC Santa Barbara Fresno State Louisiana Tech Brigham Young Tulsa Mexico San Diego State Santa Clara Idaho Cal Poly-SLO OPPONENT F TEAM Rice Washington Nevada Nebraska Air Force USF Pacific Virginia Navy Arizona State	SHING YARDS DATE Oct. 21, 1949 Oct. 10, 1952 Oct. 28, 2006 Nov. 7, 1952 Oct. 27, 2001 Dec. 4, 1948 Nov. 27, 1950 Sept. 18, 1953 Oct. 7, 1950 Sept. 18, 1953 Oct. 16, 1948 RUSHING YAR DATE Oct. 2, 2004 Nov. 16, 1996 Nov. 8, 2009 Sept. 2, 2000 Aug. 31, 1996 Oct. 12, 1951 Nov. 8, 1958 Oct. 3, 1998 Nov. 22, 2013 Oct. 27, 1956 Oct. 22, 1977	yarDs 487 486 476 465 464 440 435 389 378 360 DS yarDs 570 559 517 505 498 471 459 446 432 429
$ \begin{array}{c} 1\\2\\3\\4\\5\\6\\7\\8\\9\\10\\1\\2\\3\\3\\4\\5\\6\\7\\8\\9\\10\end{array} $	TEAM RUS OPPONENT UC Santa Barbara Fresno State Louisiana Tech Brigham Young Tulsa Mexico San Diego State Santa Clara Idaho Cal Poly-SLO OPPONENT F TEAM Rice Washington Nevada Nebraska Air Force USF Pacific Virginia Navy Arizona State Fresno State	SHING YARDS DATE Oct. 21, 1949 Oct. 10, 1952 Oct. 28, 2006 Nov. 7, 1952 Oct. 27, 2001 Dec. 4, 1948 Nov. 27, 1950 Sept. 18, 1953 Oct. 7, 1950 Sept. 18, 1953 Oct. 16, 1948 CUSHING YAR DATE Oct. 2, 2004 Nov. 16, 1996 Nov. 8, 2009 Sept. 2, 2000 Aug. 31, 1996 Oct. 12, 1951 Nov. 8, 1958 Oct. 3, 1998 Nov. 22, 2013 Oct. 27, 1956	yarDs 487 486 476 465 464 440 435 389 378 360 DS yarDs 570 559 517 505 498 471 459 446 432 429 420
$ \begin{array}{c} 1\\2\\3\\4\\5\\6\\7\\8\\9\\10\\1\\2\\3\\3\\4\\5\\6\\7\\8\\9\\10\\11\end{array} $	TEAM RUS OPPONENT UC Santa Barbara Fresno State Louisiana Tech Brigham Young Tulsa Mexico San Diego State Santa Clara Diego State Cal Poly-SLO OPPONENT F TEAM Rice Vashington Nevada Nebraska Air Force USF Pacific Virginia Navy Arizona State Fresno State TCU	SHING YARDS DATE Oct. 21, 1949 Oct. 10, 1952 Oct. 28, 2006 Nov. 7, 1952 Oct. 27, 2001 Dec. 4, 1948 Nov. 27, 1950 Sept. 18, 1953 Oct. 7, 1950 Sept. 18, 1953 Oct. 16, 1948 RUSHING YAR DATE Oct. 2, 2004 Nov. 16, 1996 Nov. 8, 2009 Sept. 2, 2000 Aug. 31, 1996 Oct. 12, 1951 Nov. 8, 1958 Oct. 3, 1998 Nov. 22, 2013 Oct. 27, 1956 Oct. 22, 1977 Oct. 9, 1999	yarDs 487 486 476 465 464 440 435 389 378 360 DS yarDs 570 559 517 505 498 471 459 446 432 429 420 418

	TEAM PAS	SSING YARDS DATE	YARDS
1	Fresno State	Nov. 29, 2013	577
2	UTEP	Nov. 8, 2003	547
3	Nevada	Nov. 10, 2001	534
4	Pacific	Nov. 13, 1976	523
5	Pacific	Nov. 25, 1986	508
6	Pacific	Nov. 7, 1987	506
7	CS Fullerton	Nov. 3, 1990	504
8	Louisiana Tech	Nov. 27, 2010	496
9	Wyoming	Oct. 26, 2013	482
10	Tulsa	Nov. 22, 2003	470
11	Utah State	Oct. 13, 2012	467
	CS Long Beach	Oct. 27, 1979	467
13	Fresno State	Nov. 23, 2001	450
14	Navy	Nov. 22, 2013	440
15	Minnesota	Sept. 21, 2013	439
16	Fresno State	Oct. 3, 1981	439
17	Fresno State	Oct. 4, 1986	433
18	Colorado State	Octr. 12, 2013	431
19	Colorado State	Sept. 15, 2012	429
20	Oregon State	Sept. 10, 1988	421
	California	Sept. 12, 1987	421
	Pacific	Nov. 11, 1979	421
	OPPONENT	DASSING VAD	De
	TEAM	PASSING YAR	YARDS
1	Hawai'i	Nov. 20, 2010	593
2	Nevada	Nov. 10, 2001	565
3	Nevada	Nov. 18, 1995	527
4	Fresno State	Nov. 29, 2013	519
5	Hawai'i	Oct. 28, 2000	492
6	Louisiana Tech	Nov. 24, 2012	483
	Pacific	Oct. 19, 1991	483
8	Colorado	Sept. 11, 1999	474
9	Miami (Fla.)	Oct. 14, 1989	468
10	Hawai'i	Oct. 22, 2005	457
	Nevada	Nov. 6, 1993	457
		TAL DEFENSE	
	OPPONENT	DATE	YARDS
1	Mexico	Dec. 4, 1948	-11
2	Texas A&I	Sept. 18, 1939	5
3	Montana State UC Santa Barbara	Sept. 15, 1939	19
4 5	Loyola (Calif.)	Oct. 27, 1939 Nov. 17, 1939	37
5	San Diego State	Oct. 29, 1939	40 40
5	Humboldt State	Oct. 29, 1938 Oct. 7, 1938	40
8	Hawai'i	Nov. 30, 1957	40
9	Pacific	Oct. 21, 1938	49
10	San Diego State	Oct. 25, 1947	50
	OPPONENT	FOTAL DEFEN	SE
	OPPONENT	DATE	YARDS
1	UTEP	Oct. 22, 1966	-10
2	Wyoming	Oct. 25, 1969	39
3	San Diego State	Oct. 15, 1966	56
4	Arizona State	Nov. 7, 1970	78
5	Stanford	Nov. 13, 1971	80
6	Arizona State	Sept. 15, 1984	81
7	Stanford	Sept. 18, 1948	87
8	San Diego State	Oct. 17, 1970	88
9	Arizona State	Sept. 16, 1967	106
10	Utah State	Nov. 12, 1966	119

TEAM RUSHING DEFENSE				
	OPPONENT	DATE A	TT.YARDS	
1	San Diego State	Nov. 6, 1971	36 -49	
2	New Mexico State	Sept. 3, 1988	26 -31	
3	Utah State	Oct. 31, 1987	15 -30	
4	Pacific	Nov. 14, 1981	30 -27	
5	CS Long Beach	Nov. 15, 1986	26 -17	
6	Mexico	Sept. 10, 1949	-16	
7	Redlands	Nov. 10, 1939		
9	UNLV	Nov. 23, 1996		
9	Loyola (Calif.)	Nov. 17, 1939		
10	Cal Poly-SLO	Oct. 16, 1948	29 -9	
	OPPONENT RU	JSHING DEFI	ENSE	
	OPPONENT		TT.YARDS	
1	UTEP	Oct. 22, 1966	43 -106	
2	Wyoming	Nov. 4, 1967	25 -52	
3	Hawai'i	Nov. 6, 1999	18 -37	
4	Stanford	Sept. 14, 1985		
5	Oregon	Oct. 8, 1960	34 -29	
6	Fresno State	Nov. 19, 1966		
7	Nevada	Nov. 15, 2008		
8	Arizona State	Sept. 16, 1967		
9	CS Long Beach	Oct. 16, 1982	22 -18	
10	Bowling Green	Dec. 27, 2012	23 -15	
10	Utah State	Sept. 21, 1985		
12	San Diego State	Oct. 4, 1969	34 -14	
13	Boise State	Oct. 16, 2010	29 -12	
14	Wyoming	Nov. 7, 1959	24 -7	
15	San Diego State	Oct. 15, 1966	34 -5	
	TFAM PASS	SING DEFENS	F	
	OPPONENT	DATE	YARDS	
1	Fresno State	Nov. 24, 1939	-25	
2	Texas A&I	Sept. 18, 1939		
3	Hawai'i	Nov. 30, 1957	-9	
4	Pacific	Oct. 30, 1948	-1	
5	CS Fullerton	Oct. 10, 1992	0	
5	BYU	Sept. 23, 1960		
5	Drake	Nov. 30, 1939		
5	Pacific	Oct. 1, 1938	0	
9	Denver	Sept. 18, 1959		
10	Puget Sound	Oct. 11, 1947	3	
	OPPONENT PA	SSING DEFE	NSF	
	OPPONENT	DATE	YARDS	
1	Oregon	Sept. 20, 1975		
2	Pacific	Nov. 18, 1950	7	
2	Wyoming	Oct. 25, 1969	7	
4	Oregon	Oct. 6, 1962	11	
5	Cal Poly	Nov. 2, 1957	14	
6	San Diego State	Nov. 12, 1967		
7	BYU	Sept. 25, 1953		
, 7	Stanford	Sept. 18, 1948		
, 9	Washington	Oct. 9, 2004	20	
10	Santa Clara	Nov. 16, 1979		
		-,,>		



Year-by-Year Leaders

2

Passing LeætersearNamePAPCYds.938Leroy Zimmerman8551689939Leroy Zimmerman8435459940Deward Tornell8945501941Allen Hardisty8130281942Not available944Not available947Jim Jackson12249799948Chuck Hughes11547757949Gene Menges182991,400950Gene Menges12656999951Lynn Aplanalp95552952Lynn Aplanalp139711,157953Larry Rice7833446954Benny Pierce8542577955Tony Teresa8939709956Bob Reinhart172901,388957Dick Vermeil8443580958Emmett Lee11663580959Emmett Lee15086973960Mike Jones152711,480961Chon Gallegos1971171,480962Rand Carter13574920963Rand Carter13574920964Ken Berry202941,593965Danny Holman2211101,403966Danny Holman
939 Leroy Zimmerman 84 35 459 940 Deward Tornell 89 45 501 941 Allen Hardisty 81 30 281 942 Not available
939 Leroy Zimmerman 84 35 459 940 Deward Tornell 89 45 501 941 Allen Hardisty 81 30 281 942 Not available
941 Allen Hardisty 81 30 281 942 Not available
942 Not available 946 Not available 947 Jim Jackson 122 49 799 948 Chuck Hughes 115 47 757 949 Gene Menges 182 99 1,490 950 Gene Menges 126 56 999 951 Lynn Aplanalp 95 55 592 952 Lynn Aplanalp 139 71 1,157 953 Larry Rice 78 33 446 954 Benny Pierce 85 42 577 955 Tony Teresa 89 39 709 956 Bob Reinhart 172 90 1,138 957 Dick Vermeil 84 43 580 958 Emmett Lee 116 63 580 956 Bot Reirty 104 440 90 961 Chon Gallegos 197 117 1,480 962 Rand Carter
946 Not available 947 Jim Jackson 122 49 799 948 Chuck Hughes 115 47 757 949 Gene Menges 182 99 1,490 950 Gene Menges 126 56 999 951 Lynn Aplanalp 139 71 1,157 953 Larry Rice 78 33 446 954 Benny Pierce 85 42 577 955 Tony Teresa 89 39 709 956 Bob Reinhart 172 90 1,138 957 Dick Vermeil 84 43 580 958 Emmett Lee 150 86 973 960 Mike Jones 152 71 1,049 961 Chon Gallegos 197 117 1,480 962 Rand Carter 168 90 902 963 Rand Carter 135 74 920 </td
947 Jim Jackson 122 49 799 948 Chuck Hughes 115 47 757 949 Gene Menges 182 99 1,490 950 Gene Menges 126 56 999 951 Lynn Aplanalp 95 55 592 952 Lynn Aplanalp 139 71 1,157 953 Larry Rice 78 33 446 954 Benny Pierce 85 42 577 955 Tony Teresa 89 39 709 956 Bob Reinhart 172 90 1,138 957 Dick Vermeil 84 43 580 958 Emmett Lee 116 63 580 959 Enmett Lee 150 86 973 960 Mike Jones 152 71 1,049 961 Chon Gallegos 197 117 1,480 962 Rand Carter 135 74 920 964 Ken Berry 202 94 </td
948 Chuck Hughes 115 47 757 949 Gene Menges 182 99 1,490 950 Gene Menges 126 56 999 951 Lynn Aplanalp 95 55 592 952 Lynn Aplanalp 139 71 1,157 953 Larry Rice 78 33 446 954 Benny Pierce 85 42 577 955 Tony Teresa 89 39 709 956 Bob Reinhart 172 90 1,138 957 Dick Vermeil 84 43 580 958 Emmett Lee 116 63 581 959 Emmett Lee 150 86 973 960 Mike Jones 152 71 1,049 961 Chon Gallegos 197 117 1,480 962 Rand Carter 135 74 920 964 Ken Berry <t< td=""></t<>
Def of the second sec
Description Gene Menges 126 56 999 0251 Lynn Aplanalp 95 55 592 0252 Lynn Aplanalp 139 71 1,157 0253 Larry Rice 78 33 446 0254 Benny Pierce 85 42 577 0255 Tony Teresa 89 39 709 0256 Bob Reinhart 172 90 1,138 0257 Dick Vermeil 84 43 580 0258 Emmett Lee 116 63 581 0259 Emmett Lee 150 86 973 0260 Mike Jones 152 71 1,049 0261 Chon Gallegos 197 117 1,480 0262 Rand Carter 135 74 920 0264 Ken Berry 202 94 1,593 0267 Danny Holman 221 110 1,403 0268 R
Description Open of the second s
by Trans Trans Trans Trans 252 Lynn Aplanalp 139 71 1,157 253 Larry Rice 78 33 446 254 Benny Pierce 85 42 577 255 Tony Teresa 89 39 709 256 Bob Reinhart 172 90 1,138 257 Dick Vermeil 84 43 580 258 Emmett Lee 116 63 580 259 Emmett Lee 150 86 973 260 Mike Jones 152 71 1,049 261 Chon Gallegos 197 117 1,480 262 Rand Carter 135 74 920 263 Rand Carter 135 74 920 264 Ken Berry 202 94 1,593 265 Danny Holman 221 110 1,403 266 Danny Holman 221
Description Image of the system Test of the system 2953 Larry Rice 78 33 446 2954 Benny Pierce 85 42 577 2955 Tony Teresa 89 39 709 2956 Bob Reinhart 172 90 1,138 2957 Dick Vermeil 84 43 580 2958 Emmett Lee 116 63 580 2959 Emmett Lee 150 86 973 2960 Mike Jones 152 71 1,049 2961 Chon Gallegos 197 117 1,480 2962 Rand Carter 135 74 920 2963 Rand Carter 135 74 920 2964 Ken Berry 202 94 1,593 2965 Danny Holman 260 100 1,403 2966 Danny Holman 210 1,403 2967 Ivan Lippi 301
Bysic Tony Teresa 89 39 709 Bob Reinhart 172 90 1,138 Bob Reinhart 172 90 1,138 Dick Vermeil 84 43 580 Dick Vermeil 84 41 449 Dick Ken Berry 188 94 1,101 Dick Ken Berry 202 94 1,593 Dich Van Lippi 301 105 1,395 Dick Ken Berry 201 1,499 1,109 Dick Ken Berry 241 109 1,499 <t< td=""></t<>
Bob Reinhart 172 90 1,138 957 Dick Vermeil 84 43 580 957 Dick Vermeil 84 43 580 958 Emmett Lee 116 63 580 959 Emmett Lee 150 86 973 960 Mike Jones 152 71 1,049 961 Chon Gallegos 197 117 1,480 962 Rand Carter 168 90 902 963 Rand Carter 135 74 920 964 Ken Berry 202 94 1,593 966 Danny Holman 261 100 1,403 967 Danny Holman 221 110 1,403 968 Russ Munson 110 5 701 969 Ivan Lippi 301 105 1,395 970 Ivan Lippi 241 109 1,499 971 Dave Ellis 159
Bits Bits <th< td=""></th<>
P38 Emmett Lee 116 63 580 959 Emmett Lee 150 86 973 960 Mike Jones 152 71 1,049 961 Chon Gallegos 197 117 1,480 962 Rand Carter 168 90 902 963 Rand Carter 135 74 920 964 Ken Berry 202 94 1,593 966 Danny Holman 260 160 1,925 967 Danny Holman 211 110 1,403 968 Russ Munson 110 54 701 969 Ivan Lippi 241 109 1,499 971 Dave Ellis 159 73 977 972 Craig Kimball 305 165 1,940 974 Craig Kimball 355 175 2,401 975 Roger Profitt 258 113 1,661 976 Steve DeB
959 Emmett Lee 150 86 973 960 Mike Jones 152 71 1,049 961 Chon Gallegos 197 117 1,480 962 Rand Carter 168 90 902 963 Rand Carter 135 74 920 964 Ken Berry 188 94 1,101 965 Ken Berry 202 94 1,593 966 Danny Holman 260 160 1,925 967 Danny Holman 221 110 1,403 968 Russ Munson 110 54 701 969 Ivan Lippi 301 105 1,395 970 Ivan Lippi 301 105 1,395 971 Dave Ellis 159 73 977 972 Craig Kimball 305 165 1,940 974 Craig Kimball 305 165 1,940 975 Roger Profi
960 Mike Jones 152 71 1,049 961 Chon Gallegos 197 117 1,480 962 Rand Carter 168 90 902 963 Rand Carter 135 74 920 964 Ken Berry 188 94 1,101 965 Ken Berry 202 94 1,593 966 Danny Holman 260 160 1,925 967 Danny Holman 221 110 1,403 968 Russ Munson 110 54 701 969 Ivan Lippi 301 105 1,395 970 Ivan Lippi 241 109 1,499 971 Dave Ellis 159 73 977 972 Craig Kimball 305 165 1,940 974 Craig Kimball 305 165 1,940 975 Roger Profitt 258 113 1,661 976 Steve
961 Chon Gallegos 197 117 1,480 962 Rand Carter 168 90 902 963 Rand Carter 135 74 920 964 Ken Berry 188 94 1,101 965 Ken Berry 202 94 1,593 966 Danny Holman 260 160 1,925 967 Danny Holman 221 110 1,403 968 Russ Munson 110 54 701 969 Ivan Lippi 301 105 1,395 970 Ivan Lippi 241 109 1,499 971 Dave Ellis 159 73 977 972 Craig Kimball 305 165 1,940 974 Craig Kimball 305 175 2,401 975 Roger Profitt 258 113 1,661 976 Steve DeBerg 262 141 2,084 977 Ed
Dec Rand Carter 168 90 902 263 Rand Carter 135 74 920 264 Ken Berry 188 94 1,101 265 Ken Berry 202 94 1,593 266 Danny Holman 260 160 1,925 267 Danny Holman 221 110 1,403 268 Russ Munson 110 54 701 269 Ivan Lippi 301 105 1,395 270 Ivan Lippi 241 109 1,499 271 Dave Ellis 159 73 977 272 Craig Kimball 305 165 1,940 274 Craig Kimball 305 175 2,401 275 Roger Profitt 258 113 1,661 276 Steve DeBerg 262 141 2,084 277 Ed Luther 268 126 1,527 278 Ed Lut
963 Rand Carter 135 74 920 964 Ken Berry 188 94 1,101 965 Ken Berry 202 94 1,593 966 Danny Holman 260 160 1,925 967 Danny Holman 221 110 1,403 968 Russ Munson 110 54 701 969 Ivan Lippi 301 105 1,395 970 Ivan Lippi 241 109 1,499 971 Dave Ellis 159 73 977 972 Craig Kimball 305 165 1,940 974 Craig Kimball 305 165 1,940 975 Roger Profitt 258 113 1,661 976 Steve DeBerg 262 141 2,084 977 Ed Luther 268 126 1,527 978 Ed Luther 386 205 2,275 979 Ed Luther 313 1,365 980 Steve Clarkson 213 <
964 Ken Berry 188 94 1,101 965 Ken Berry 202 94 1,593 966 Danny Holman 260 160 1,925 967 Danny Holman 221 110 1,403 968 Russ Munson 110 54 701 969 Ivan Lippi 301 105 1,395 970 Ivan Lippi 241 109 1,499 971 Dave Ellis 159 73 977 972 Craig Kimball 305 165 1,940 974 Craig Kimball 305 165 1,940 975 Roger Profitt 258 113 1,661 976 Ed Luther 268 126 1,527 977 Ed Luther 386 205 2,275 979 Ed Luther 415 241 3,049 980 Steve Clarkson 213 103 1,365 981 St
965 Ken Berry 202 94 1,593 966 Danny Holman 260 160 1,925 967 Danny Holman 221 110 1,403 968 Russ Munson 110 54 701 969 Ivan Lippi 301 105 1,395 970 Ivan Lippi 241 109 1,499 971 Dave Ellis 159 73 977 972 Craig Kimball 323 145 1,798 973 Craig Kimball 305 165 1,940 974 Craig Kimball 355 175 2,401 975 Roger Profitt 258 113 1,661 976 Ed Luther 268 126 1,527 977 Ed Luther 386 205 2,275 979 Ed Luther 415 241 3,049 980 Steve Clarkson 213 103 1,365 981 <
Danny Holman 221 110 1,403 967 Danny Holman 221 110 1,403 968 Russ Munson 110 54 701 969 Ivan Lippi 301 105 1,395 970 Ivan Lippi 241 109 1,499 971 Dave Ellis 159 73 977 972 Craig Kimball 305 165 1,940 974 Craig Kimball 305 165 1,940 975 Roger Profitt 258 113 1,661 976 Steve DeBerg 262 141 2,084 977 Ed Luther 268 126 1,527 978 Ed Luther 386 205 2,275 979 Ed Luther 386 205 2,275 979 Ed Luther 386 205 2,206 980 Steve Clarkson 410 206 2,906 981 Steve Clarkson
968 Russ Munson 110 54 701 969 Ivan Lippi 301 105 1,395 970 Ivan Lippi 241 109 1,499 971 Dave Ellis 159 73 977 972 Craig Kimball 323 145 1,798 973 Craig Kimball 305 165 1,940 974 Craig Kimball 305 175 2,401 975 Roger Profitt 258 113 1,661 976 Steve DeBerg 262 141 2,084 977 Ed Luther 268 126 1,527 978 Ed Luther 386 205 2,275 979 Ed Luther 386 205 2,275 978 Ed Luther 386 205 2,275 978 Ed Luther 386 205 2,275 978 Ed Luther 386 206 2,906 980 Stev
969 Ivan Lippi 301 105 1,395 970 Ivan Lippi 241 109 1,499 971 Dave Ellis 159 73 977 972 Craig Kimball 323 145 1,798 973 Craig Kimball 305 165 1,940 974 Craig Kimball 355 175 2,401 975 Roger Profitt 258 113 1,661 976 Steve DeBerg 262 141 2,084 977 Ed Luther 268 126 1,527 978 Ed Luther 366 205 2,275 979 Ed Luther 346 206 2,906 980 Steve Clarkson 410 206 2,906 981 Steve Clarkson 340 196 2,485 982 Steve Clarkson 340 196 2,485 983 Jon Carlson 290 153 1,961 984
970 Ivan Lipi 241 109 1,499 971 Dave Ellis 159 73 977 972 Craig Kimball 323 145 1,798 973 Craig Kimball 305 165 1,940 974 Craig Kimball 305 165 1,940 975 Roger Profitt 258 113 1,661 976 Steve DeBerg 262 141 2,084 977 Ed Luther 268 126 1,527 978 Ed Luther 386 205 2,275 979 Ed Luther 415 241 3,049 980 Steve Clarkson 213 103 1,365 981 Steve Clarkson 240 2,06 2,906 982 Steve Clarkson 340 196 2,485 983 Jon Carlson 290 153 1,961 984 Bob Frasco 387 221 2,688 985 Doug Allen 290 142 1,717 986 Mike Pe
OPT Dave Ellis 159 73 977 OPT Dave Ellis 159 73 977 OPT Craig Kimball 323 145 1,798 OPT Craig Kimball 305 165 1,940 OPT Craig Kimball 355 175 2,401 OPT Roger Profitt 258 113 1,661 OPT Ed Luther 262 141 2,084 OPT Ed Luther 268 126 1,527 OPT Ed Luther 386 205 2,275 OPT Ed Luther 415 241 3,049 OPT Ed Luther 340 196 2,485 OPT Steve Clarkson 240 206 2,906 OPT Steve
972 Craig Kimball 323 145 1,798 973 Craig Kimball 305 165 1,940 974 Craig Kimball 355 175 2,401 975 Roger Profitt 258 113 1,661 976 Steve DeBerg 262 141 2,084 977 Ed Luther 268 126 1,527 978 Ed Luther 386 205 2,275 979 Ed Luther 415 241 3,049 980 Steve Clarkson 213 103 1,365 981 Steve Clarkson 402 206 2,906 982 Steve Clarkson 340 196 2,485 983 Jon Carlson 290 153 1,961 984 Bob Frasco 387 221 2,688 985 Doug Allen 290 142 1,717 986 Mike Perez 384 228 2,934 987 Mike Perez 408 243 3,260 988 Ken
973 Craig Kimball 305 165 1,940 974 Craig Kimball 355 175 2,401 975 Roger Profitt 258 113 1,661 976 Steve DeBerg 262 141 2,084 977 Ed Luther 268 126 1,527 978 Ed Luther 386 205 2,275 979 Ed Luther 415 241 3,049 980 Steve Clarkson 213 103 1,365 981 Steve Clarkson 402 206 2,906 982 Steve Clarkson 340 196 2,485 983 Jon Carlson 290 153 1,961 984 Bob Frasco 387 221 2,688 985 Doug Allen 290 142 1,717 986 Mike Perez 384 228 2,934 987 Mike Perez 408 243 3,260 988 Ken Lutz 321 199 2,547 989 Matt Veat
74 Craig Kimball 355 175 2,401 775 Roger Profitt 258 113 1,661 776 Steve DeBerg 262 141 2,084 777 Ed Luther 268 126 1,527 788 Ed Luther 386 205 2,275 797 Ed Luther 415 241 3,049 707 Ed Luther 415 241 3,049 708 Ed Luther 415 241 3,049 708 Steve Clarkson 213 103 1,365 781 Steve Clarkson 340 196 2,485 783 Jon Carlson 290 153 1,961 784 Bob Frasco 387 221 2,688 7085 Doug Allen 290 142 1,717 7086 Mike Perez 384 228 2,934 707 Bob Frasco 384 228 2,934 7087 Mike Perez 408 243 3,260 7088 Ken Lutz
P75 Roger Profitt 258 113 1,661 976 Steve DeBerg 262 141 2,084 977 Ed Luther 268 126 1,527 978 Ed Luther 386 205 2,275 979 Ed Luther 415 241 3,049 980 Steve Clarkson 213 103 1,365 981 Steve Clarkson 402 206 2,906 982 Steve Clarkson 340 196 2,485 983 Jon Carlson 290 153 1,961 984 Bob Frasco 387 221 2,688 985 Doug Allen 290 142 1,717 986 Mike Perez 384 228 2,934 987 Mike Perez 408 243 3,260 988 Ken Lutz 321 199 2,547 989 Matt Veatch 234 123 1,722
976 Steve DeBerg 262 141 2,084 977 Ed Luther 268 126 1,527 978 Ed Luther 386 205 2,275 979 Ed Luther 415 241 3,049 980 Steve Clarkson 213 103 1,365 981 Steve Clarkson 402 206 2,906 982 Steve Clarkson 340 196 2,485 983 Jon Carlson 290 153 1,961 984 Bob Frasco 387 221 2,688 985 Doug Allen 290 142 1,717 986 Mike Perez 384 228 2,934 987 Mike Perez 408 243 3,260 988 Ken Lutz 321 199 2,547 989 Matt Veatch 234 123 1,722
978 Ed Luther 386 205 2,275 979 Ed Luther 415 241 3,049 980 Steve Clarkson 213 103 1,365 981 Steve Clarkson 402 206 2,906 982 Steve Clarkson 340 196 2,485 983 Jon Carlson 290 153 1,961 984 Bob Frasco 387 221 2,688 985 Doug Allen 290 142 1,717 986 Mike Perez 384 228 2,934 987 Mike Perez 408 243 3,260 988 Ken Lutz 321 199 2,547 989 Matt Veatch 234 123 1,722
979 Ed Luther 415 241 3,049 980 Steve Clarkson 213 103 1,365 981 Steve Clarkson 402 206 2,906 982 Steve Clarkson 340 196 2,485 983 Jon Carlson 290 153 1,961 984 Bob Frasco 387 221 2,688 985 Doug Allen 290 142 1,717 986 Mike Perez 384 228 2,934 987 Mike Perez 408 243 3,260 988 Ken Lutz 321 199 2,547 989 Matt Veatch 234 123 1,722
980 Steve Clarkson 213 103 1,365 981 Steve Clarkson 402 206 2,906 982 Steve Clarkson 340 196 2,485 983 Jon Carlson 290 153 1,961 984 Bob Frasco 387 221 2,688 985 Doug Allen 290 142 1,717 986 Mike Perez 384 228 2,934 987 Mike Perez 408 243 3,260 988 Ken Lutz 321 199 2,547 989 Matt Veatch 234 123 1,722
881 Steve Clarkson 402 206 2,906 982 Steve Clarkson 340 196 2,485 983 Jon Carlson 290 153 1,961 984 Bob Frasco 387 221 2,688 985 Doug Allen 290 142 1,717 986 Mike Perez 384 228 2,934 987 Mike Perez 408 243 3,260 988 Ken Lutz 321 199 2,547 989 Matt Veatch 234 123 1,722
340 196 2,485 983 Jon Carlson 290 153 1,961 984 Bob Frasco 387 221 2,688 985 Doug Allen 290 142 1,717 986 Mike Perez 384 228 2,934 987 Mike Perez 408 243 3,260 988 Ken Lutz 321 199 2,547 989 Matt Veatch 234 123 1,722
983 Jon Carlson 290 153 1,961 984 Bob Frasco 387 221 2,688 985 Doug Allen 290 142 1,717 986 Mike Perez 384 228 2,934 987 Mike Perez 408 243 3,260 988 Ken Lutz 321 199 2,547 989 Matt Veatch 234 123 1,722
Bob Frasco 387 221 2,688 085 Doug Allen 290 142 1,717 086 Mike Perez 384 228 2,934 087 Mike Perez 408 243 3,260 088 Ken Lutz 321 199 2,547 089 Matt Veatch 234 123 1,722
Doug Allen 290 142 1,717 086 Mike Perez 384 228 2,934 087 Mike Perez 408 243 3,260 088 Ken Lutz 321 199 2,547 089 Matt Veatch 234 123 1,722
Mike Perez 384 228 2,934 987 Mike Perez 408 243 3,260 988 Ken Lutz 321 199 2,547 989 Matt Veatch 234 123 1,722
Wike Perez 408 243 3,260 988 Ken Lutz 321 199 2,547 989 Matt Veatch 234 123 1,722
Wen Lutz 321 199 2,547 Wen Matt Veatch 234 123 1,722
990 Ralph Martini 362 204 2,928
1
Matt Veatch 206 110 1,752
992 Jeff Garcia 371 209 2,418 992 Jeff Garcia 371 209 2,418
993 Jeff Garcia 356 196 2,608 994 Alli Abassa 270 125 1,742
994 Alli Abrew 270 135 1,743 995 Carl Dean 302 182 2,214
305 Carl Dean 302 182 2,214 306 Carl Dean 369 191 2,449
Open Open <th< td=""></th<>
998 Chris Kasteler 221 115 1,505
999 Chris Kasteler 350 193 2,239
000 Marcus Arroyo 326 166 2,334
001 Marcus Arroyo 261 141 1,905
002 Scott Rislov 449 275 3,251
003 Scott Rislov 437 261 3,016
004 Dale Rogers 181 96 1,389
004 Dale Rogers 181 96 1,389 005 Adam Tafralis 286 142 1,810

2006	Adam Tafralis	276	181	2,284
2007	Adam Tafralis	400	251	3,022
2008	Kyle Reed	253	162	1,563
2009	Jordan La Secla	304	182	1,926
2010	Jordan La Secla	391	231	2,860
2011	Matt Faulkner	422	274	3,149
2012	David Fales	451	327	4,193
2013	David Fales	487	312	4,189

Rushing Leaders

Year	Name	Att.	Yds.
1938	Leroy Zimmerma	n 88	422
1939	Carlton Peregoy	153	514
1940	Bud Nygren	100	624
1941	Allen Hardisty	147	450
1942	Not available		
1946	Not available		
1947	Jack Donaldson	89	609
1948	Frank Mangini	85	521
1949	Harry Russell	95	688
1950	Harry Beck	119	830
1951	Gibby Mendonsa	60	312
1952	Dick Stults	118	801
1953	Larry Matthews	67	461
1954	Roy Hiram	61	395
1955	Stan Beasley	107	522
1956	Harvel Pollard	65	320
1957	Harvel Pollard	76	313
1958	Sam Dawson	57	339
1959	Oneal Cuterry	100	491
1960	Johnny Johnson, S	Sr.	
		92	523
1961	Johnny Johnson, S	Sr.	
		124	597
1962	Johnny Johnson, S	Sr.	
		151	579
1963	Herb Engel	95	280
1964	Charley Harrawa	y 69	270
1965	Charley Harrawa	y159	792
1966	Jamie Townsend	58	156
1967	Walt Shockley	85	341
1968	Frank Slaton	59	287
1969	Larry Merlini	109	423
1970	Dale Knott	136	409
1971	Lawrence Brice	135	592
1972	Dale Knott	122	271
1973	Larry Lloyd	237	764
1974	Walt Robinson	174	617
1975	Rick Kane	161	823
1976	Rick Kane	210	1,144
1977	Kevin Cole	200	755
1978	Kevin Cole	204	1,154
1979	Jewerl Thomas	154	825
1980	Gerald Willhite	245	1,210
1981	Gerald Willhite	297	1,154
1982	Bobby Johnson	142	644
1983	Bobby Johnson	214	914
1984	Frank Robinson	129	546
1985	K.C. Clark	89	429
1986	Kenny Jackson	268	1,117
1987	Kenny Jackson	200	870
1988	Johnny Johnson, J		1,219
1989	Sheldon Canley	258	1,201
1990	Sheldon Canley	296	1,248
1991	Maceo Barbosa	207	999
1992	Nathan DuPree	236	1,239
1993	Nathan DuPree	136	737



Larry Matthews



Rick Kane



Gene Menges



Lynn Aplanalp



Craig Kimball



Year-by-Year Le	aders
-----------------	-------

1994	Patrick Walsh	119	467	
1995	Donald Lindsey	164	805	
1996	Patrick Walsh	104	386	
1997	Carlos Meeks	105	504	
1998	Deoncé Whitaker	133	719	
1999	Deoncé Whitaker	137	769	
2000	Deoncé Whitaker		1,577	
2001	Jarmar Julien	174	820	
2002	Lamar Ferguson	128	634	
2003	Lance Martin	119	520	
2004	Tyson Thompson	151	811	
2005	Yonus Davis	95	638	
2006	Yonus Davis	163	1,007	
2007	Jacob French	101	331	
2008	Yonus Davis	120	558	
2009	Lamon Muldrow	131	592	
2009		129	461	
	Brandon Rutley			
2011	Brandon Rutley	216	903	
2012	De'Leon Eskridge		1,025	
2013	Jarrod Lawson	164	788	
_		-		
Pass	Receiving	ς L€	eade	rs
Year	Name	No.	Yds.	
1938	Gene Rocchi	16	207	
1939	Johnny Allen	11	206	
1,0,	Buell Clement	11	180	
	Morris Manoogia		100	
10.10				
1940	Johnny Allen	21	373	
1941	Aubrey Minter	12	55	
1942	Not available			
1946	Not available			
1947	Junior Morgan	18	218	
1948	Billy Wilson	11	251	
	Junior Morgan	11	211	
1949	Junior Morgan	25	468	
1950	Billy Wilson	23	369	
	Bob Osborne	14		
1951			282	
1952	Bob Amaral	18	369	
1953	Larry Matthews	8	126	
1954	Clarence Wessma	n 13	227	
1955	Mel Powell	12	288	
1956	Art Powell	40	583	
1957	Harvel Pollard	15	179	
1958	Dan Colchico	23	277	
1959	Oneal Cuterry	29	378	
1960	Mack Burton	23	376	
1961	Oscar Donahue	35	527	
1962	Dave Johnson	23	352	
1963	Cass Jackson	33	361	
1964	John Owens	19	164	
1965	Steve Cox	38	513	
1966	Steve Cox	54	653	
1967	Dwight Tucker	20	354	
1968	Glenn Massengal	e 19	196	
1969	Butch Ellis	46	691	
1970	Dale Knott	26	251	
	Eric Dahl	27	563	
1971				
1972	Chris Moyneur	46	559	
1973	Ike McBee	43	712	
1974	Ike McBee	33	466	
1975	Garry Maddocks	28	452	
1976	Garry Maddocks	32	557	
1977	Steve Joyce	29	444	
1978	Rick Parma	31	374	
1979	Stacey Bailey	45	296	
1980	Gerald Willhite	55	492	
1981	Tim Kearse	71	946	
1701	min incarse	/1	240	

1982	Tim Kearse	51	799	
1983	Eric Richardson	54	911	
1984	Kevin Bowman	54	652	
1985	Randy Walker	32	253	
1986	Guy Liggins	72	983	
1987	Guy Liggins	77	1,208	
1988	Kevin Evans	61	887	
	Johnny Johnson, Jr.	61	668	
1989	Sheldon Canley	42	353	
1990	Bobby Blackmon	39	599	
1991	Bobby Blackmon	38	590	
1992	Brian Lundy	38	679	
1993	Brian Lundy	46	712	
1994	Jacobbi Williams	34	575	
1995	Brian Roche	66 50	729	
1996	Windrell Hayes	58	848	
1997	Oliver Newell Oliver Newell	58 39	942 583	
1998 1999	Steven Pulley	59 54	585 772	
2000	Edell Shepherd	42	707	
2000	Edell Shepherd	83	1,500	
2001	Jamall Broussard	62	681	
2002	Tuati Wooden	61	780	
2004	Rufus Skillern	40	588	
2005	Rufus Skillern	36	561	
2006	James Jones	70	893	
2007	Kevin Jurovich	85	1,183	
2008	David Richmond	72	832	
2009	Kevin Jurovich	60	777	
2010	Jalal Beauchman	60	835	
2011	Noel Grigsby	89	886	
2012	Noel Grigsby	82	1,307	
2013	Chandler Jones	79	1,356	
_			-	
Pass	Receiving	Ya	rdag	e
Pass	Receiving Leaders		rdag	e
Pass _{Year}	Leaders		r dag _{Yds.}	e
Year 1938	Leaders Name M Jack Hilton	No. 13	Yds. 246	e
Year 1938 1939	Leaders Name M Jack Hilton Johnny Allen	No. 13 11	Yds. 246 206	e
Year 1938 1939 1940	Leaders Name M Jack Hilton Johnny Allen Johnny Allen	No. 13 11 21	Yds. 246 206 373	e
Year 1938 1939 1940 1941	Leaders Name N Jack Hilton Johnny Allen Johnny Allen Bill Donnelly	No. 13 11	Yds. 246 206	e
Year 1938 1939 1940 1941 1942	Leaders Name N Jack Hilton Johnny Allen Johnny Allen Bill Donnelly Not available	No. 13 11 21	Yds. 246 206 373	e
Year 1938 1939 1940 1941 1942 1946	Leaders Name N Jack Hilton Johnny Allen Bill Donnelly Not available Not available	No. 13 11 21 11	Yds. 246 206 373 173	e
Year 1938 1939 1940 1941 1942 1946 1947	Leaders Name N Jack Hilton Johnny Allen Bill Donnelly Not available Billy Parton	No. 13 11 21 11	Yds. 246 206 373 173 225	e
Year 1938 1939 1940 1941 1942 1946 1947 1948	Leaders Name N Jack Hilton Johnny Allen Bill Donnelly Not available Not available Billy Parton Billy Wilson	No. 13 11 21 11 10 11	Yds. 246 206 373 173 225 251	e
Year 1938 1939 1940 1941 1942 1946 1947 1948 1949	Leaders Name N Jack Hilton Johnny Allen Bill Donnelly Not available Not available Billy Parton Billy Wilson Junior Morgan	No. 13 11 21 11 10 11 25	Yds. 246 206 373 173 225 251 468	e
Year 1938 1939 1940 1941 1942 1946 1947 1948 1949 1950	Leaders Name N Jack Hilton Johnny Allen Bill Donnelly Not available Not available Billy Parton Billy Wilson Junior Morgan Billy Wilson	No. 13 11 21 11 11 10 11 25 21	Yds. 246 206 373 173 225 251 468 369	e
Year 1938 1939 1940 1941 1942 1946 1947 1948 1949 1950 1951	Leaders Name N Jack Hilton Johnny Allen Bill Donnelly Not available Billy Parton Billy Wilson Junior Morgan Billy Wilson Bob Osborne	No. 13 11 21 11 11 10 11 25 21 14	Yds. 246 206 373 173 225 251 468 369 282	e
Year 1938 1939 1940 1941 1942 1946 1947 1948 1949 1950 1951 1952	Leaders Name N Jack Hilton Johnny Allen Bill Donnelly Not available Billy Parton Billy Wilson Junior Morgan Billy Wilson Bob Osborne Bob Amaral	No. 13 11 21 11 10 11 25 21 14 18	Yds. 246 206 373 173 225 251 468 369 282 369	e
Year 1938 1939 1940 1941 1942 1946 1947 1948 1949 1950 1951 1952 1953	Leaders Name N Jack Hilton Johnny Allen Johnny Allen Bill Donnelly Not available Billy Parton Billy Wilson Junior Morgan Billy Wilson Bob Osborne Bob Amaral Larry Matthews	No. 13 11 21 11 11 10 11 25 21 14 18 8	Yds. 246 206 373 173 225 251 468 369 282 369 126	e
Year 1938 1939 1940 1941 1942 1946 1947 1948 1949 1950 1951 1952 1953 1954	Leaders Name N Jack Hilton Johnny Allen Bill Donnelly Not available Billy Parton Billy Wilson Junior Morgan Billy Wilson Bob Osborne Bob Amaral	No. 13 11 21 11 10 11 25 21 14 18 8 13	Yds. 246 206 373 173 225 251 468 369 282 369 126 227	e
Year 1938 1939 1940 1941 1942 1946 1947 1948 1949 1950 1951 1952 1953	Leaders Name N Jack Hilton Johnny Allen Johnny Allen Bill Donnelly Not available Not available Billy Parton Billy Wilson Junior Morgan Billy Wilson Bob Osborne Bob Amaral Larry Matthews Clarence Wessman	No. 13 11 21 11 11 10 11 25 21 14 18 8	Yds. 246 206 373 173 225 251 468 369 282 369 126	e
Year 1938 1939 1940 1941 1942 1946 1947 1948 1949 1950 1951 1952 1953 1954 1955	Leaders Name N Jack Hilton Johnny Allen Johnny Allen Bill Donnelly Not available Billy Parton Billy Wilson Junior Morgan Billy Wilson Junior Morgan Billy Wilson Bob Osborne Bob Amaral Larry Matthews Clarence Wessman Mel Powell	No. 13 11 21 11 10 11 25 21 14 18 8 13 12	Yds. 246 206 373 173 225 251 468 369 282 369 126 227 288	e
Year 1938 1939 1940 1941 1942 1946 1947 1948 1949 1950 1951 1952 1953 1954 1955 1956	Leaders Name N Jack Hilton Johnny Allen Johnny Allen Bill Donnelly Not available Billy Parton Billy Wilson Junior Morgan Billy Wilson Junior Morgan Billy Wilson Bob Osborne Bob Amaral Larry Matthews Clarence Wessman Mel Powell Art Powell	No. 13 11 21 11 11 10 11 25 21 14 18 8 13 12 40	Yds. 246 206 373 173 225 251 468 369 282 369 126 227 288 583	e
Year 1938 1939 1940 1941 1942 1946 1947 1948 1949 1950 1951 1952 1953 1954 1955 1956 1957	Leaders Name N Jack Hilton Johnny Allen Johnny Allen Bill Donnelly Not available Billy Varlon Billy Wilson Junior Morgan Billy Wilson Junior Morgan Billy Wilson Bob Osborne Bob Amaral Larry Matthews Clarence Wessman Mel Powell Art Powell Dan Colchico	No. 13 11 21 11 10 11 25 21 14 18 8 13 12 40 13	Yds. 246 206 373 173 225 251 468 369 282 369 126 227 288 583 245	e
Year 1938 1939 1940 1941 1942 1946 1947 1948 1949 1950 1951 1952 1953 1954 1955 1956 1957 1958	Leaders Name N Jack Hilton Johnny Allen Johnny Allen Bill Donnelly Not available Billy Parton Billy Wilson Junior Morgan Billy Wilson Junior Morgan Billy Wilson Junior Morgan Billy Wilson Junior Morgan Clarence Wessman Mel Powell Art Powell Dan Colchico Dan Colchico Oneal Cuterry Mack Burton	No. 13 11 21 11 10 11 25 21 14 18 8 13 12 40 13 23	Yds. 246 206 373 173 225 251 468 369 282 369 126 227 288 583 245 277	e
Year 1938 1939 1940 1941 1942 1946 1947 1948 1949 1950 1951 1952 1953 1954 1955 1956 1957 1958 1959	Leaders Name N Jack Hilton Johnny Allen Johnny Allen Bill Donnelly Not available Not available Billy Parton Billy Wilson Junior Morgan Billy Wilson Junior Morgan Billy Wilson Bob Osborne Bob Amaral Larry Matthews Clarence Wessman Mel Powell Art Powell Dan Colchico Dan Colchico Oneal Cuterry	No. 13 11 21 11 10 11 25 21 14 18 8 13 12 40 13 23 29	Yds. 246 206 373 173 225 251 468 369 282 369 126 227 288 583 245 277 378	e
Year 1938 1939 1940 1941 1942 1946 1947 1948 1949 1950 1951 1952 1953 1954 1955 1955 1956 1957 1958 1959 1960	Leaders Name N Jack Hilton Johnny Allen Johnny Allen Bill Donnelly Not available Billy Parton Billy Wilson Junior Morgan Billy Wilson Junior Morgan Billy Wilson Junior Morgan Billy Wilson Junior Morgan Clarence Wessman Mel Powell Art Powell Dan Colchico Dan Colchico Oneal Cuterry Mack Burton	No. 13 11 21 11 11 10 11 25 21 14 18 8 13 12 40 13 23 29 23	Yds. 246 206 373 173 225 251 468 369 282 369 126 227 288 583 245 277 378 376	e
Year 1938 1939 1940 1941 1942 1946 1947 1948 1949 1950 1951 1955 1955 1955 1955 1955 195	Leaders Name M Jack Hilton Johnny Allen Johnny Allen Bill Donnelly Not available Billy Parton Billy Wilson Junior Morgan Billy Wilson Junior Morgan Billy Wilson Junior Morgan Billy Wilson Junior Morgan Billy Wilson Junior Morgan Clarence Wessman Mel Powell Art Powell Dan Colchico Dan Colchico Dan Colchico Oneal Cuterry Mack Burton Oscar Donahue Dave Johnson Walt Roberts	No. 13 11 21 11 10 11 25 21 14 18 8 13 12 40 13 23 23 23 23 23	Yds. 246 206 373 173 225 251 468 369 282 369 282 369 126 227 288 583 245 277 378 376 527 352 477	e
Year 1938 1939 1940 1941 1942 1946 1947 1948 1949 1950 1951 1955 1956 1955 1956 1957 1958 1959 1958 1959 1960 1961 1962 1963 1964	Leaders Name M Jack Hilton Johnny Allen Johnny Allen Bill Donnelly Not available Billy Parton Billy Wilson Junior Morgan Billy Wilson Junior Morgan Billy Wilson Junior Morgan Billy Wilson Bob Osborne Bob Osborne Bob Amaral Larry Matthews Clarence Wessman Mel Powell Art Powell Dan Colchico Dan Colchico Oneal Cuterry Mack Burton Oscar Donahue Dave Johnson Walt Roberts Bob Bonds	No. 13 11 21 11 10 11 25 21 14 18 8 13 12 40 13 23 23 23 23 17	Yds. 246 206 373 173 225 251 468 369 282 369 126 227 288 583 245 277 378 376 527 352 477 239	e
Year 1938 1939 1940 1941 1942 1946 1947 1948 1949 1950 1951 1955 1956 1955 1956 1957 1958 1959 1959 1950 1959 1960 1961 1962 1963 1964	Leaders Name M Jack Hilton Johnny Allen Johnny Allen Bill Donnelly Not available Not available Billy Wilson Billy Wilson Junior Morgan Billy Wilson Junior Morgan Billy Wilson Bob Osborne Bob Amaral Larry Matthews Clarence Wessman Mel Powell Art Powell Dan Colchico Dan Colchico Oneal Cuterry Mack Burton Oscar Donahue Dave Johnson Walt Roberts Bob Bonds Steve Cox	No. 13 11 21 11 10 11 25 21 14 18 8 13 12 40 13 23 23 23 23 23 17 38	Yds. 246 206 373 173 225 251 468 369 282 369 126 227 288 583 245 277 378 376 527 378 376 527 352 477 239 513	e
Year 1938 1940 1941 1942 1946 1947 1948 1949 1950 1951 1955 1956 1955 1956 1957 1958 1959 1950 1959 1960 1961 1962 1963 1964 1965 1966	Leaders Name N Jack Hilton Johnny Allen Johnny Allen Bill Donnelly Not available Billy Parton Billy Wilson Junior Morgan Billy Wilson Junior Morgan Billy Wilson Bob Osborne Bob Amaral Larry Matthews Clarence Wessman Mel Powell Art Powell Dan Colchico Dan Colchico Dan Colchico Oneal Cuterry Mack Burton Oscar Donahue Dave Johnson Walt Roberts Bob Bonds Steve Cox	No. 13 11 21 11 10 11 25 21 14 18 8 13 12 40 13 23 23 23 23 23 17 38 54	Yds. 246 206 373 173 225 251 468 369 282 369 126 227 288 583 245 277 378 376 527 378 376 527 352 477 239 513 653	e
Year 1938 1940 1941 1942 1946 1947 1948 1949 1950 1951 1955 1956 1957 1958 1959 1960 1961 1962 1963 1964 1965 1966 1967	Leaders Name N Jack Hilton Johnny Allen Johnny Allen Bill Donnelly Not available Not available Billy Wilson Billy Wilson Junior Morgan Billy Wilson Junior Morgan Billy Wilson Junior Morgan Bob Osborne Bob Amaral Larry Matthews Clarence Wessman Mel Powell Art Powell Art Powell Art Powell Dan Colchico Dan Colchico Oneal Cuterry Mack Burton Oscar Donahue Dave Johnson Walt Roberts Bob Bonds Steve Cox Steve Cox	No. 13 11 11 10 11 25 21 14 18 8 13 12 40 13 23 23 23 23 23 23 23 23 23 2	Yds. 246 206 373 173 225 251 468 369 282 369 126 227 288 583 245 277 378 376 527 378 376 527 352 477 239 513 653 354	e
Year 1938 1940 1941 1942 1946 1947 1948 1949 1950 1951 1955 1956 1957 1958 1959 1960 1961 1962 1963 1964 1965 1966 1967 1968	Leaders Name N Jack Hilton Johnny Allen Johnny Allen Bill Donnelly Not available Not available Billy Wilson Billy Wilson Junior Morgan Billy Wilson Junior Morgan Billy Wilson Junior Morgan Bob Osborne Bob Amaral Larry Matthews Clarence Wessman Mel Powell Art Powell Art Powell Dan Colchico Dan Colchico Oneal Cuterry Mack Burton Oscar Donahue Dave Johnson Walt Roberts Bob Bonds Steve Cox Steve Cox Dwight Tucker John Crivello	No. 13 11 11 11 11 11 11 11 11 11 11 11 11 1	Yds. 246 206 373 173 225 251 468 369 282 369 126 227 288 583 245 277 378 376 527 378 376 527 378 376 527 352 477 239 513 653 354 257	e
Year 1938 1940 1941 1942 1946 1947 1948 1949 1950 1951 1955 1956 1957 1958 1959 1960 1961 1962 1963 1964 1965 1966 1967	Leaders Name N Jack Hilton Johnny Allen Johnny Allen Bill Donnelly Not available Not available Billy Wilson Billy Wilson Junior Morgan Billy Wilson Junior Morgan Billy Wilson Junior Morgan Bob Osborne Bob Amaral Larry Matthews Clarence Wessman Mel Powell Art Powell Art Powell Art Powell Dan Colchico Dan Colchico Oneal Cuterry Mack Burton Oscar Donahue Dave Johnson Walt Roberts Bob Bonds Steve Cox Steve Cox	No. 13 11 11 10 11 25 21 14 18 8 13 12 40 13 23 23 23 23 23 23 23 23 23 2	Yds. 246 206 373 173 225 251 468 369 282 369 126 227 288 583 245 277 378 376 527 378 376 527 352 477 239 513 653 354	e

Al Ghysels	22	329
Eric Dahl	27	563
Chris Moyneur	46	559
Ike McBee	43	712
Ike McBee	33	466
Garry Maddocks	28	452
Garry Maddocks	32	557
Steve Joyce	29	444
Rick Parma	31	374
Mark Nichols	29	773
Stacey Bailey	30	686
	71	946
		799
		911
2		815
		412
		983
		1,208
		887
		754
2		599
		633
2		679
5		712
,		575
		729
2		848
		942
		583
-		772
		785
1		1,500 804
2		780
		588
		561
		893
		1,183
		832
		777
,		835
		886
		1,307
0 5	79	1,356
2		,
Scoring Lea	ıde	ers
Name		Pts.
Herm Zetterquist		36
	ı	58
-		54
		48
		40 55
-		72
Harry Beck		72
Frank Morris		36
Dick Stults		66
Joe Ulm		66
Joe Ulm Roy Hiram Stan Beasley		66 54 40
	Chris Moyneur Ike McBee Garry Maddocks Steve Joyce Rick Parma Mark Nichols Stacey Bailey Tim Kearse Tim Kearse Tim Kearse Tim Kearse Tim Kearse Cric Richardson Guy Liggins Guy Liggins Guy Liggins Kevin Evans Bobby Blackmon Walter Brooks, Jr. Brian Lundy Brian Lundy Brian Lundy Jacobbi Williams Brian Roche Windrell Hayes Oliver Newell Oliver Newell Oliver Newell Oliver Newell Oliver Newell Steven Pulley Rashied Davis Edell Shepherd Charles Pauley Tuati Wooden Rufus Skillern James Jones Kevin Jurovich David Richmond Kevin Jurovich David Richmond Kevin Jurovich Jalal Beauchman Noel Grigsby Noel Grig	Eric Dahl27Chris Moyneur46Ike McBee33Garry Maddocks28Garry Maddocks32Steve Joyce29Rick Parma31Mark Nichols29Stacey Bailey30Tim Kearse71Tim Kearse51Eric Richardson54Tony Smith29Guy Liggins72Guy Liggins72Guy Liggins72Guy Liggins71Tim Kearse51Eric Richardson41Bobby Blackmon39Walter Brooks, Jr.27Brian Lundy38Brian Lundy36Oliver Newell39Steven Pulley54Rashied Davis40Kufus Skillern40Rufus Skillern40Rufus Skillern40James Jones70Kevin Jurovich85David Richmond72Kevin Jurovich60Jalal Beauchman60Noel Grigsby82Chandler Jones70Kevin Jurovich85David Richmond72Kevin Jurovich85David Richmond72Kevin Jurovich85David Richmond72Kevin Jurovich85David Richmond72Kevin Jurovich85David Richmond72Kevin Jurovich85David Richmond72Kevin Jurovich <td< td=""></td<>

Art Powell

Ray Norton

Sam Dawson

Mack Burton

Oneal Cuterry

Johnny Johnson, Sr.

Johnny Johnson, Sr.

30

24

26

44

68

50

68

1956

1957

1958

1959

1960

1961

1962



Mack Burton



S.T. Saffold



Kevin Evans



Brian Lundy



Sergio Olivarez



Year-by-Year Leaders

1963	Walt Roberts	46	1964	Bob Bonds	17	19.9
1964	Bob Bonds	32	1965	Rich Lachapelle	22	20.0
1965	Charley Harraway		1966	Randy Cardin	9	13.3
1966	S.T. Saffold	24	1967	Frank Slaton	12	24.4
1967	Clarence Kelley	30	1968	Frank Slaton	24	24.0
1968	Russ Munson	34	1969	Frank Slaton	18	24.8
1969	Frank Slaton	32	1970	Jimmie Lassiter	26	25.9
1970	Dale Knott	54	1971	Jimmie Lassiter	22	20.9
1971	Eric Dahl	48	1972	Jimmie Lassiter	23	22.9
1972	Dale Knott	50	1972	Walt Robinson	14	18.4
1973	Ron Ploger	53	1973	Walt Robinson	17	21.3
1974	Ron Ploger	71		Walt Robinson		21.5
1975	Lou Rodriguez	77	1975		18	21.1
1976	Rick Kane	54	1976	Bob Triplett	15	
1977	Kevin Cole Iewerl Thomas	60 49	1977	Kevin Cole	25	23.2
1978	Mark Nichols	48	1978	Stan Webster	22	26.1
1979 1980	Gerald Willhite	68 86	1979	Stan Webster	32	19.5
1980	Gerald Willhite	84	1980	Gary Walker	17	22.7
1982	Mike Berg	58	1981	Tim Kearse	19	19.7
1983	Dave Criswell	62	1982	Tim Kearse	11	32.6
1984	Tony Smith	54	1983	Adam Goldberg	17	21.9
1985	Tony Brown	47	1984	Randy Walker	15	16.7
1986	Sergio Olivarez	86	1985	Freddie Payton	27	19.8
1987	Kenny Jackson	98	1986	Freddie Payton	11	17.4
1988	Johnny Johnson, Jr		1987	James Saxon	22	24.8
1989	Sheldon Canley	. 110 90	1988	Jay Taylor	10	28.7
1990	Sheldon Canley	90	1989	Sheldon Canley	40	23.9
1991	Joe Nedney	68	1990	Sheldon Canley	24	23.9
1992	Joe Nedney	72	1990	,	24	20.1
1993	Joe Nedney	54	1991	Donald Lindsey	17	20.1
1994	Joe Nedney	42		Ronnie Scott		
1995	Joe Furlow	59	1993	Jacobbi Williams	23	20.2
1996	Joe Furlow	51	1994	Jerry Reese	24	17.9
1997	Oliver Newell	66	1995	Carlos Meeks	19	20.2
1998	David Silberstein	57	1996	Melvin McClendo		
1999	Deoncé Whitaker	74			22	15.8
2000	Deoncé Whitaker	98	1997	Carlos Meeks	13	17.5
2001	Edell Shepherd	84	1998	Deoncé Whitaker	51	23.8
2002	Nick Gilliam	78	1999	Deoncé Whitaker	14	28.3
2003	Jeff Carr	61	2000	Jarmar Julien	22	22.8
2004	Jeff Carr	70	2001	Charles Pauley	19	24.4
2005	Jared Strubeck	61	2002	Charles Pauley	31	31.5
2006	James Jones	66	2003	Kendrick Starling	20	28.1
2007	Kevin Jurovich	54	2004	John Broussard	34	25.0
2008	Jared Strubeck	62	2005	Trestin George	16	27.2
2009	Tyler Cope	37	2006	John Broussard	11	21.5
2010	Harrison Waid	63	2007	Jacob French	31	21.8
2011	Jens Alvernik	80	2008	Brandon Rutley	28	26.7
2012	Austin Lopez	105	2009	Brandon Rutley	38	19.1
2013	Austin Lopez	105	2009	Brandon Driver	28	23.0
T.C. 1		T 1				
K1Cl	koff Return	Leaders	2011	Tyler Ervin	28	24.0
Year	Name 1	No. Avg.	2012	Tyler Ervin	22	27.2
1947	Harry Russell	6 22.9	2013	Tim Crawley	21	18.6
1948	Billy Parton	7 20.3	_			
1949	Archie Chagonjian	8 31.1	Pu	nt Return I	Jea	ders
1950	Buddy Traina	7 16.3	Year	Name	No.	Avg.
1951	Al Matthews	14 16.8	1938	Morris Manoogiar	n 10	13.9
1952	Bill Walker	7 17.7	1939	Not available		
1953	Larry Matthews	14 18.7	1940	Not available		
1954	Roy Hiram	5 20.4	1941	Aubrey Minter	34	9.7
1954 1955	Stan Beasley	5 20.4 6 19.5	1942	Not available		
			1946	Not available		
1956	Art Powell	15 23.9	1940	Billy Parton	13	17.9
1957	Sam Dawson	9 13.3	1947	Al Cementina	13	17.9
1958	Oneal Cuterry	9 21.1				
1959	Oneal Cuterry	13 20.4	1949	Archie Chagonjiar		12.7
1960	Doug McChesney	6 24.0	1950	Bob Osborne	12	10.4
1961	Mack Burton	14 26.1	1951	Archie Chagonjiar		8.1
1962	Jerry Colletto	16 23.4	1952	Larry Matthews	9	12.2
1063	Walt Pohorte	12 29.8	1953	Larry Matthews	9	7.1

1953

12 29.8

Larry Matthews

9

7.1

1954	Roy Hiram	6	32.3
1955	Stan Beasley	8	6.4
1956	Jim Riley	5	18.2
1957	Harvel Pollard	7	5.0
1958	Clarion Appledorn		37.0
1959	Chuck Yeyna	10	17.0
1960	Fred Blanco	13	5.3
1961	Walt Roberts	8	10.4
1962	Walt Roberts	6	19.5
1963	Jerry Colletto	8	17.4
1964	Bob Bonds	9	5.0
1965	Rich Lachapelle	11	16.2
1966	Dave Mercer	16	6.5
1967	Glenn Massengale	13	8.7
1968	Glenn Massengale	10	10.5
1969	Glenn Massengale	10	5.1
1970	Jimmie Lassiter	25	12.9
1971	Jimmie Lassiter	18	12.0
1972	Jimmie Lassiter	21	5.1
1973	Garry Maddocks	13	5.8
1974	Garry Maddocks	17	4.4
1975	Rick James	15	11.6
1976	Garry Maddocks	10	13.6
1977	James Richburg	18	6.6
1978	James Richburg	18	5.6
1979	Stan Webster	14	4.0
1980 1981	Tim Kearse	7	7.6
	Tim Kearse Tim Kearse	19 12	8.6
1982 1983	K.C. Clark	12 24	3.8 5.7
1985 1984	K.C. Clark	24 23	5.0
1985	Freddie Payton	23 9	4.4
1985 1986	K.C. Clark	9 29	4.4 6.1
1986 1987	Scott Wells	29 36	7.8
1988	Scott Wells	30 46	5.8
1989	Eddie Thomas	31	5.6
1990	Heshimu Colar	37	9.9
1991	Heshimu Colar	31	6.7
1992	Brian Lundy	17	6.7
1993	Brian Lundy	18	9.6
1994	Jacobbi Williams	14	5.9
1995	Brian Lundy	15	10.5
1996	Jarrett Robinson	10	7.4
1997	Omarr Smith	22	11.2
1998	Omarr Smith	19	11.4
1999	Waking Bailey	21	10.6
2000	Waking Bailey	19	4.6
2001	Charles Pauley	16	7.4
2002	Charles Pauley	21	11.3
2003	Jamall Broussard	16	10.9
2004	James Jones	11	7.3
2005	James Jones	20	5.3
2006	James Jones	11	11.0
2007	Dwight Lowery	19	14.4
2008	Yonus Davis	14	10.8
2009	Kevin Jurovich	6	3.2
2010	Brandon Rutley	8	8.6
2011	Brandon Rutley	5	4.2
2012	Ronnie Yell	15	2.8
2013	Tim Crawley	5	5.4
т		~	. 1 -
In	terception L	,ea	aers

Interception Leaders


Year	Name	No.	Yds.
1938	Dave Titchenal	6	33
1939	Leroy Zimmerma	n 8	106
1940	Not available		
1941	Aubrey Minter	6	69



Walt Robinson




James Saxon



Merlin Turner



Everett Lampkins



Omarr Smith

2014 SAN JOSÉ STATE UNIVERSITY FOOTBALL

1963

Walt Roberts

Year-by-Year Leaders



1942	Not available		
1946	Not available		
1947	Babe Nomura	4	78
1948	Al Cementina	6	73
1949	Archie Chagonjian	5	103
1950	Bob Osborne	3	65
1951	Archie Chagonjian	5	101
1952	Benny Pierce	5	54
1953	Larry Matthews	3	47
1954	Tony Teresa	5	49
1955	Tony Teresa	5	112
1956	Walt Ackerman	2	5
1957	Ron Woolverton	1	40
1958	Emmett Lee	5	82
1959	Mack Burton	2	44
1960	Jim Cadile	1	46
1961	Walt Roberts	6	46
1962	Dave Johnson	2	10
1963	Walt Roberts	5	131
1964	Bob Bonds	4	30
1965	Jim McGuire	3	101
1966	Don Peterson	8	110
1967	Don Peterson	3	70
1968	Terry Hostek	4	45
1969	Al Harris	6	64
1970	Brodie Greer	6	86
1971	Dave Chaney	7	136
1972	Mike Hopkins	5	21
1973	Dwayne Price	4	73
1974	Clay Jackson	4	117
1975	Gerald Small	7	104
1976	Gerald Small	4	121
1977	Dennis Wylie	4	43
1978	Steve Hines	5	85
1979	Ken Thomas	5	165
1980	Gill Byrd	7	69
1981	Ken Thomas	4	103
	Glen McClaren	4	50
1000	Brian Hawkins	4	40
1982	Sherman Cocroft	7	72
1983	Sherman Cocroft	7	76
1984	Frank Witherspoon	5	22
1985	Freddie Payton	3	80
1986	John King K.C. Clark	6	148
1007		6	107
1987	Jay Taylor	4	123
1988	Jay Taylor	3	15
1989	Paul Franklin	4	39 82
1990	Paul Franklin	4	82
1991 1992	Freddie Smith	3 4	17 91
1992	Troy Jensen Dee Grayer	4	0
1993	Troy Jensen	4 7	60
1993	Marcus Galbreath	4	75
1774	Wardell Crutchfield	4	31
1995	Beto Lomax	4	14
1995	Jarrett Robinson	4 3	41
1990	Wardell Crutchfield	3	0
1997	Omarr Smith	7	80
1997	Omarr Smith	3	0
1998	Kenny Sanchez	2	11
2000	Alex Wallace	2	120
_000	Patrick Battle	3	109
	Willie Adams	3	64
2001	Larry Thompson	4	61
2001	Gerald Jones	8	116
2002	Gerald Jones	6	178
		Ĩ	

2004	Brian Nunez	4	79			
2005		4	35			
2006	Dwight Lowery	9	111			
2007	Christopher Owens	6	26			
2008	Duke Ihenacho	5	92			
2009	Tanner Burns	2	64			
	Peyton Thompson	2	27			
2010	James Orth	3	38			
2011	James Orth	4	50			
2012	Bené Benwikere	7	152			
2013	Bené Benwikere	5	33			
Tota	l Tackles Le	ad	ers			
Year	Name	uu	No.			
1970	Dave Chaney		206			
1970	Dave Chaney		200			
1972	Bill Brown		127			
1972	Dave Wasick		135			
1974	Carl Ekern		142			
1975	Carl Ekern		132			
1976	James Hawkins		102			
1970	Randy Gill		232			
1977	Frank Manumaleuna		175			
1978	Cheyenne Tuufuli	1	175			
1979	Rod Traylor		122			
1980	Damon Keeve		84			
1981	Bob Matheny		84 76			
1982	-					
	Dave Albright		129 112			
1984 1985	Vyn Goodmon		98			
	Larry Weldon					
1986	Greg Cox		98 109			
1987 1988	Barry Kidney Dave Moss		109			
1989	Everett Lampkins		109			
1990	Steve Hieber Heshimu Colar		80			
1991			88			
1992	Chris Clarke		88 76			
1992	Troy Jensen Jim Singleton		76 144			
1993	Dan Godfrey		136			
1995	Jacob Malae		100			
1996	Jacob Malae		130			
1997	Lyle West		128			
1997	Lyle West		128			
1999	Josh Parry		94			
2000	Josh Parry		122			
2000	Larry Thompson		102			
2001	Luke LaHerran		102			
2002	Gerald Jones		101			
2003	Josh Powell		101			
2004	Ezekiel Staples		115			
2005	Matt Castelo		165			
2000	Matt Castelo		141			
2008	Travis Jones		72			
2009	Tanner Burns		96			
2010	Keith Smith		116			
2011	Keith Smith		104			
2011	Keith Smith		97			
2013	Keith Smith		159			
т	Tackles for Loss					
-	Leaders	- 5				
Year	Name		No.			
1973	Name Dave Wasick		10.0			
	Dave Wasick					
1974			7.0			
1975 1976	Kim Bokamper Wilson Faumuina		11.0			

1978	Rayford Roberson	20.0
1979	Rod Traylor	7.0
	Bernard Justiniani	7.0
1980	Casey Gulliford	11.0
	Bob Overly	11.0
1981	Bob Overly	24.5
1982	Jesse Green	14.0
1983	Terry McDonald	14.0
1984	Danny Clark	16.0
1985	Sam Kennedy	6.0
1986	Sam Kennedy	11.5
1987	Chris Alexander	13.0
1988	George Muraoka	14.0
1989	Lyneil Mayo	20.5
1990	Lyneil Mayo	21.0
1991	Raymond Bowles	19.5
1992	Kevin O'Connell	9.5
1993	Dan Godfrey	7.0
1994	Greg Phillips	10.0
1005	Dan Godfrey	10.0
1995	Howard Butler	7.5
1996	Jacob Malae	4.0
	Zach Michalski	4.0
1005	Jerald Perry	4.0
1997	Zach Michalski	12.0
1998	Sam Sherrod	8.0
1999	Abdul-Salam Noah	10.0
2000 2001	Josh Parry	10.0
2001	David Coats	8.0
2002	Philip Perry	14.5 6.5
2003	Philip Perry Tony Ficklin	0.5 17.0
2004	Justin James	17.0
2005	Damaja Jones	10.5
2000	Matt Castelo	10.5
2007	Jarron Gilbert	22.0
2000	Justin Cole	9.0
2010	Keith Smith	14.5
2010	Travis Johnson	15.5
2012	Travis Johnson	21.5
2013	Christian Tago	10.5
2010	chilotuur rugo	1010
0	uarterback Sa	ick
×	Leaders	
Year	Name	No
1979	Merlin Turner	No. 7.0
1979	Rod Traylor	11.0
1980	Bob Overly	17.0
1981	Kerry Ford	8.0
1983	Terry McDonald	11.0
1984	Terry McDonald	10.5
1985	Danny Clark	6.0
1986	Sam Kennedy	10.5
1987	Yepi Pauu	6.5
1988	Dave Moss	5.5

Year	Name	No.
1979	Merlin Turner	7.0
1980	Rod Traylor	11.0
1981	Bob Overly	17.0
1982	Kerry Ford	8.0
1983	Terry McDonald	11.0
1984	Terry McDonald	10.5
1985	Danny Clark	6.0
1986	Sam Kennedy	10.5
1987	Yepi Pauu	6.5
1988	Dave Moss	5.5
	George Muraoka	5.5
1989	Lyneil Mayo	16.5
1990	Lyneil Mayo	13.5
1991	Raymond Bowles	9.5
1992	Chad Carpenter	5.5
1993	Greg Phillips	3.0
1994	Tom Sotelo	3.5
1995	Howard Butler	3.5
1996	Eric Coughran	5.0
1997	Eric Coughran	5.0
1998	Sam Sherrod	7.0

1999	Sam Sherrod	4.0
2000	Marshall Blount	6.0
2001	David Coats	6.0
2002	Philip Perry	7.0
2003	Sean McNamara	5.0
2004	Tony Ficklin	7.0
2005	Justin James	8.0
2006	Jarron Gilbert	5.0
2007	Carl Ihenacho	5.0
2008	Jarron Gilbert	9.5
2009	Carl Ihenacho	4.0
	Pablo Garcia	4.0
2010	Travis Johnson	7.5
2011	Travis Johnson	9.5
2012	Travis Johnson	13.0
2013	Christian Tago	4.0
	Eugene Taylor	4.0



Jay Taylor



Terry McDonald



Philip Perry

1976

1977

Wilson Faumuina

Rayford Roberson

7.0

11.0



Regular Season National Network TV History

Sept. 27, 1975 at Stanford Stanford 36-34 (W) ABC-TV Nov. 15, 1975 at Spartan Stadium ABC-TV San Diego State 31-7 (W) Dec. 3, 1977 at Spartan Stadium San Diego State 37-34 (L) ABC-TV Sept. 22, 1979 at California California 13-10 (L) ABC-TV Sept. 13, 1980 at Washington State Washington State 31-26 (W) ABC-TV Sept. 26, 1981 at California California 27-24 (W) ABC-TV Oct. 3, 1981 at Fresno State Fresno State 65-33 (W) ABC-TV Oct. 17, 1981 at Spartan Stadium Cal State Fullerton 45-23 (W) ESPN Sept. 18, 1982 at Stanford Stanford 35-31 (W) CBS-TV Oct. 2, 1982 at California California 26-7 (L) ABC-TV Nov. 19, 1983 at Arizona State Arizona State 24-17 (L) TBS Oct. 3, 1985 at Spartan Stadium Cal State Fullerton 20-18 (L) **ESPN** Nov. 7, 1985 at Long Beach Long Beach State37-22 (L) ESPN Oct. 17, 1987 at Fresno State Fresno State 20-16 (W) ESPN Oct. 24, 1987 at Spartan Stadium UNLV 48-24 (W) **ESPN** Nov. 2, 1996 at Spartan Stadium San Diego State 49-20 (L) ABC-TV Oct. 25, 1997 at Spartan Stadium 25-22 (W) ESPN2 Air Force Oct. 16, 1999 at Rice 49-7 (L)Fox Sports Net Rice Nov. 4, 2000 at Spartan Stadium TCU 27-24 (W) ESPN2 Aug. 23, 2003 at Spartan Stadium Grambling State 29-0 (W) ESPN2 Nov. 13, 2004 at Spartan Stadium Boise State 56-49 (L-2OT)ESPN2 Oct. 22, 2005 at Spartan Stadium Nevada 30-23 (L) ABC-TV Oct. 21, 2006 at Nevada 23-7 (L) ABC-TV Nevada

Oct. 12, 2007 at Spartan Stadium 42-35 (L-2OT) ESPN Hawai'i Oct. 11, 2008 at Spartan Stadium Utah State 30-7 (W) **ESPNU** Oct. 24, 2008 at Spartan Stadium Boise State 33-16 (L) ESPN2 Nov. 21, 2008 at Spartan Stadium Fresno State 24-10 (L) ESPN2 Sept. 5, 2009 at USC USC FSN 56-3 (L) Sept. 12, 2009 at Spartan Stadium 24-14 (L) **ESPNU** Utah Nov. 8, 2009 at Spartan Stadium **ESPN** Nevada 62-7 (L) Sept. 11, 2010 at Wisconsin Wisconsin 27-14 (L) ESPN Oct. 9, 2010 at Nevada 35-13 (L) **ESPNU** Nevada Oct. 8, 2011 at Brigham Young Brigham Young 29-16 (L) **ESPNU** Oct. 14, 2011 at Spartan Stadium Hawai'i 28-27 (W) **ESPN** Aug. 31, 2012 at Stanford Stanford 20-17 (L) Pac-12 Network Sept. 29, 2012 at Navy Navy 12-0 (W) **CBS Sports Network** Nov. 17, 2012 at Spartan Stadium BYU 20-14 (W) ESPN2 Nov. 24, 2012 at Spartan Stadium ESPN2 Louisiana Tech 52-43 (W) Sept. 21, 2013 at Minnesota Minnesota 43-24 (L) ESPN2 Sept. 27, 2013 at Spartan Stadium Utah State 40-12 (L) **ESPN** October 12, 2013 at Colorado State Colorado State 34-27 (W) **CBS Sports Network** Nov. 9, 2013 at Spartan Stadium San Diego State 34-30 (L) **CBS Sports Network** Nov. 16, 2013 at Nevada 38-16 (L) **ESPNU** Nevada Nov. 22, 2013 at Spartan Stadium 58-52 (L-3OT) Navy **CBS Sports Network** Nov. 29, 2013 at Spartan Stadium Fresno State 62-52 (W) CBS Sports Network







The Ron Caragher Radio Show airs Wednesday evenings during the season on KLIV Radio (1590 AM, San José).

The show is recorded at Willow Street Pizza located at 1072 Willow Street in San José.



2014 Radio Broadcast Schedule

Date Aug. 28 Sept. 6	Opponent vs. North Dakota at Auburn	Air time 6:30 p.m. 3:30 p.m.
Sept. 8 Sept. 20	at Minnesota	5.50 p.m. TBA
Sept. 27 Oct. 4	vs. Nevada vs. UNLV	7:00 p.m. TBA
Oct. 18	at Wyoming	TBA
Oct. 25	at Navy	9:30 a.m.
Nov. 1	vs. Colorado State	3:30 p.m.
Nov. 8	at Fresno State	7:00 p.m.
Nov. 15	vs. Hawai'i	1:00 p.m.
Nov. 21	at Utah State	6:00 p.m.
Nov. 29	at San Diego State	12:00 p.m.


Pacific time listed for all broadcasts.





KEVIN RICHARDSON Radio Analyst







Series Scores

F	our-Yea	r College	es & Uni	versitie	s		Two-Year Colleges
	FIRST	LAST	SJSU	OPP.	TOTAL		OPPONENT RECORD
OPPONENT	GAME	GAME	PTS.	PTS.	GAMES	RECORD	Bakersfield 2-0-0
Air Force	1996	1997	25	67	2	1-1-0	Hollister 2-1-0
Alabama	2010	2010	3	48	1	0-1-0	College of Idaho 1-0-0
Arizona	1965	1985	60	116	4	1-3-0	Marin 2-0-0
Arizona State	1936	2007	482	917	30	11-19-0	Modesto 1-7-1
Arkansas State	1995	2002	40	35	2	1-1-0	Sacramento 1-5-1
Baylor	1980	1994	50	76	2	1-1-0	San Mateo 2-6-2
Boise State	1978	2010	163	493	11	0-11-0	Santa Barbara 1-1-0
Bowling Green	2012	2012	29	20	1	1-0-0	Santa Rosa 3-2-0
Brigham Young	1946	2012	341	370	16	10-6-0	
California	1899 1900	1996 1939	514 72	1,084 24	35 4	6-29-0 3-1-0	High Schools
California Junior Varsity UC Davis	1900 1922	2012	134	124 128	4 10	5-1-0 5-3-2	OPPONENT RECORD
UC Santa Barbara	1922	1971	390	120	10	12-1-0	Alameda (Calif.) 1-0-0
Cal Poly	1923	2009	275	110	13	10-4-0	Kamehameha (Hawaii) 2-0-0
Cal Poly Pomona	1942	1942	33	6	1	1-0-0	Leiluhua (Hawaii) 1-0-0 Lowell (San Francisco) 0-1-0
Cal Tech	1929	1938	154	6	3	3-0-0	Lowell (San Francisco) 0-1-0 Oakland (Calif.) 1-0-0
Central Michigan	1979	1990	80	58	2	1-1-0	Palo Alto (Calif.) 1-0-0
Chico State	1900	1934	59	219	14	5-8-1	St. Matthews 1-0-0
Colorado	1952	2001	71	156	4	0-4-0	Santa Clara (Calif.) 1-1-0
Colorado State	1961	2013	162	183	7	4-3-0	Santa Clara Prep 1-0-0
Denver	1956	1959	94	75	4	3-1-0	San José (Calif.) 0-1-2
Drake	1939	1956	38	7	2	2-0-0	Stockton (Calif.) 1-0-0
Eastern Illinois	1987	1987	24	3	1	1-0-0	
Eastern Michigan	1987	1987	27	30	1	0-1-0	Military Service Teams
Eastern Washington	2005	2005	35	24	1	1-0-0	OPPONENT RECORD
Florida	1991	2003	24	124	2	0-2-0	Alameda Coast Guard 1-0-0
Fresno State*	1921	2013	1,675	1,681	76	34-39-3	Fort Ord 0-0-1
CS Fullerton*	1974	1992	592	313	19	14-5-0	McClelland Field 1-0-0
Grambling State	2003	2003	29	0	1	1-0-0	Moffett Field 0-1-0
Hardin Simmons Hawai'i	1941 1936	1947 2013	33 917	53 825	3 36	1-1-1 18-17-1	San Diego Marines 1-1-1
Houston	1930	1971	20	825 34	50 1	0-1-0	San Diego Naval Training Center
Humboldt State	1935	1938	20 87	28	4	3-1-0	0-1-0
Idaho	1946	2012	561	438	24	13-10-1	
Illinois	2002	2005	57	75	2	1-1-0	Club Teams
Iowa State	1958	1980	12	91	3	0-3-0	OPPONENT RECORD
Kansas State	1963	2007	30	34	2	1-1-0	Antioch American Legion 0-1-0
LaVerne	1937	1937	40	0	1	1-0-0	Fireman's Athletic Club (L.A.)
Long Beach State*	1970	1991	635	389	22	17-5-0	0-1-0
Louisiana-Lafayette	1974	1994	156	147	6	3-3-0	Hawaii All-Stars 1-0-1
Louisiana State	1999	1999	21	29	0	0-1-0	Honolulu Town 1-0-0
Louisiana Tech	1993	2012	339	353	12	5-7-0	McKinley of Hawaii 1-0-0
Louisville	1990	1993	34	41	2	0-1-1	Moiliili Bears 1-0-0
Loyola (Calif.)	1939	1951	56	39	4	2-2-0	San Francisco Olympic Club 0-1-0
Marquette Marquetia State	1951	1951	7	21	1	0-1-0	San José YMCA 0-2-0 Santa Barbara Athletic Club 2-0-0
Memphis State	1971	1971	9 174	28 19	1 2	0-1-0	Santa Darbara Annene Club 2-0-0
University of Mexico Miami (Fla.)	1948 1989	1949 1989	174	19 48	2	2-0-0 0-1-0	
Miami (Ohio)	1989	1989	37	40 7	1	1-0-0	
Minnesota	1991	2013	83	99	3	1-2-0	Did You Know?
Montana	1950	1978	67	14	2	2-0-0	
Montana State	1939	1965	153	41	5	5-0-0	Richard Nixon, the 37th president
Morgan State	2004	2004	47	28	1	1-0-0	of the United States, was a third-
Navy	2011	2013	91	82	3	2-1-0	string guard for the 1934 Whittier
Nebraska	2000	2008	25	84	2	0-2-0	College Poets football team. In the
Nevada	1899	2013	544	745	27	8-17-2	first of three meetings between San
New Mexico	1954	2006	415	276	16	11-4-1	José State and Whittier, the game ended in a 6-6 tie.
New Mexico State	1984	2012	724	295	20	17-3-0	

2014 SAN JOSÉ STATE UNIVERSITY FOOTBALL

Series Scores



Did	You	Know?	
-----	-----	-------	--

San José State was scheduled to play two games in Hawaii to end the 1941 season. The Spartans were in Honolulu when the attack on Pearl Harbor occurred on December 7, 1941. Many players immediately joined the local police force or the armed services. The games against the University of Hawai'i on December 13 and Willamette College of Oregon on December 16 were cancelled.



Did You Know?

In 1981 and 1987, San José State was the "mythical champion" of the San Francisco Bay Area. The Spartans defeated both California and Stanford in those two seasons.

	FIRST	LAST	SJSU	OPP.	TOTAL	
OPPONENT	GAME	GAME	PTS.	PTS.	GAMES	RECORD
Northern Arizona	1937	1938	55	110.	2	2-0-0
Northern Illinois	1995	1995	17	18	1	0-1-0
North Texas	1953	1981	74	61	4	2-1-1
Occidental	1933	1942	26	7	1	1-0-0
Ohio State	2002	2002	20 7	50	1	0-1-0
Oregon	1953	1998	221	451	18	6-12-0
Oregon State*	1900	1997	114	130	5	2-3-0
Pacific	1921	1995	1,442	1,236	68	41-23-4
Pacific (Oregon)	1938	1938	39	0	1	1-0-0
Pepperdine	1948	1950	158	25	3	3-0-0
Portland	1946	1946	26	19	1	1-0-0
Puget Sound	1947	1948	48	7	2	2-0-0
Redlands	1935	1939	125	25	5	4-1-0
Rice	1998	2004	150	173	5	3-2-0
Sacramento State	2013	2013	24	0	1	1-0-0
Saint Mary's (Calif.)	1948	1950	72	38	3	2-1-0
San Diego State	1935	2013	848	759	37	19-16-2
San Francisco	1936	1951	71	220	10	2-8-0
San Francisco State	1932	1933	63	6	2	2-0-0
Santa Clara	1899	1982	399	226	18	12-4-2
South Dakota	1940	1940	40	7	1	1-0-0
Southern California	1995	2009	44	156	4	0-4-0
SMU	2000	2004	130	107	5	3-2-0
Southern Utah	2000	2010	63	18	2	2-0-0
Stanford	1900	2013	1,119	2,237	67	14-52-1
Stanford Frosh	1923	1929	6	104	2	0-2-0
Texas A&I	1939	1941	23	17	3	2-1-0
TCU	1999	2000	27	66	2	1-1-0
UTEP	1966	2004	300	315	10	5-5-0
UTSA	2012	2012	52	24	1	1-0-0
Texas State	2012	2012	31	20	1	1-0-0
Texas Tech	1949	1949	20	13	1	1-0-0
Toledo	1981	1981	25	27	1	0-1-0
Tulsa	1999	2004	219	171	6	3-3-0
UCLA	2011	2011	17	27	1	0-1-0
UNLV*	1981	2013	596	399	18	12-5-1
Utah	1969	2010	95	208	7	1-6-0
Utah State*	1940	2013	858	760	36	20-15-1
Virginia	1998	1998	14	52	1	0-1-0
Washington	1958	2006	149	322	10	0-10-0
Washington State	1955	1996	166	334	12	4-7-1
Weber State	1932	1932	20	0	1	1-0-0
Whittier	1934	1942	32	20	3	1-1-1
Willamette	1934	1946	95	48	6	4-2-0
Wisconsin	1997	2010	24	83	2	0-2-0
Wyoming	1959	2013	155	251	8	2-6-0
ALL-TIME TOTALS	1893	2013	20,032	20,692	974	470-466-38+

Four-Year Colleges & Universities

* – record later changed by action of the conference. Only on-the-field results are counted. + – includes on-the-field results against all opponents



Year-by-Year Scores (1893-1934)

1893 (0-1 COACH: J.E. A 2/11 San José YMC/	ddicott	4	
2/11 San José YMC/ 12/9 San José YMC/		4 18	
1894 NO FORMAL COM	1PETITIO	'N	1
1895 (0-0-	1)		1
COACH: J.E. A			1
@Pacific	0	0	1 1
1896 (0-0- COACH: J.E. A			
Pacific	6	6	
1897 – NO T	EAM		1 1
1898 (4-1-	1)		1
COACH: J.E. A			1
CAPTAIN: Fre			1
Pacific Alameda HS	18 29	0 5	1 1
San José HS	6	6	1
Stockton HS	6	0	
Oakland HS	16	0	
@Lowell HS	6	11	
	81	22	
			1
1899 (5-2- COACH: Jess			1 1 1
@Pacific	6	0	1
Santa Clara HS Palo Alto HS	23 17	0 0	1
Hoitts School	28	0	
St. Matthews	35	12	
@California	0	44	
@Nevada	0	6	
Santa Clara College	6 115	6 68	1
			1 1
1900 (3-3- COACHES: J.E.			1 1
Whitemeger, Fiel	•		
CAPTAIN: W.E Stanford	. Meese	35	
@Stanford	0	35 24	
@Nevada	0	0	
California JV	6	0	1
@California	0	5	4
@Chico Chico	5 12	0 0	1 1
Cinco	23	64	1
			1
			1

	1901–1902		
	COACH: W.E. Me	ese	
NO	FORMAL COMPE		DN
1903-2	1920 – NO FOOTBA	LL T	EAM
	1921 (1-5)		
	COACH: David Wo	oster	
C	APTAIN: Beryl Burg	hfiel	d
10/21	San José HS	7	20
	Santa Clara HS	0	48
11/5	@Pacific	0	34
	San José HS	0	7
11/19	@Fresno State Hollister JC	14	2
11/24	Hollister JC	14	30
		35	141
	1922 (2-5-1)		
	COACH: David Wo	oster	
	CAPTAIN: Louis M		
10/6	San José HS	6	6
10/13	San Mateo JC	3	6
	Santa Clara Prep	12	7
10/27	Hollister JC	13	0
11/4	Chico State	0	21
11/11	@UC Davis	0	58
11/18	@Modesto JC	0	6
11/24	@Pacific	0	23
		34	127
	1923 (0-6-0)		
	COACH: H.C. McDo		
	CAPTAIN: Ralph He		
10/6	@Modesto JC	0	28
10/20	@Stanford Frosh	0 0	79 14
10/27 11/3	Cal Poly-SLO Pacific	0	14 46
$\frac{11}{3}$ $\frac{11}{10}$	@San Mateo JC	0	40 45
	@Chico State	3	-10 50
11/1/	@Clifto State	3	262
		5	202
	1924 (1-4)		
	COACH: E.R. Kno	llin	
C	APTAIN: Paul Thor	npsor	ı
10/4	Hollister JC	13	0
10/11	San Mateo JC	0	28
10/18	Modesto JC	6	26
10/25	@Santa Rosa JC	6	7
11/1	Chico State	0	26
		25	87
	1005 (0 E)		
	1925 (2-5) COACH: E.R. Kno	Ilin	
ſ	APTAIN: Paul Thor		,
10/10	Santa Rosa JC	21	0
	(@Santa Clara, Cal		
10/17	@Modesto JC	0	16
10/24	@Fresno State	7	23
11/7	@Chico State	0	53
11/14	@San Mateo JC	14	44
11/20	Cal Poly-SLO	20	9
11/26	Sacramento JC	7	13
		69	158

	1926 (1-6-1)		
	COACH: E.R. Knol		
	TAIN: Ralph "Tiny"		
10/2	Modesto JC	0	0
10/8	Bakersfield JC	14	0
10/16	San Mateo JC	6 0	14
10/23	@Cal Poly-SLO		13
10/30	Chico State @Fresno State	0 0	21 34
11/6 11/13	@Santa Rosa JC	6	34 12
	Sacramento JC	0	26
11/17	Sacramento JC	26	120
	1927 (4-5)	20	120
	COACH: E.R. Knol	llin	
C	CAPTAIN: Awbrey I		
10/1	Bakersfield JC	44	0
10/8	@Sacramento JC	7	13
10/15	@Santa Barbara JC	7	13
10/22	Santa Rosa JC	25	0
10/29	@San Mateo JC	12	0
11/5	@Fresno State	7	10
11/11	@Chico State	0	19
11/18	Cal Poly-SLO	12	0
	@Modesto JC	7	12
		121	67
	1928 (5-2-1)		
	COACH: E.R. Kno		
C	CAPTAIN: Awbrey l	Laws	
10/13	San Mateo JC	14	24
10/20	@Cal Poly-SLO	6	0
10/27	Chico State	6	0
11/3	Marin JC	26	0
11/17	Santa Barbara JC	6	0
11/23	@Santa Rosa JC	32	6
11/29		6	13
12/12	San Mateo JC	21	21
		117	64
	1000 (2.2.1)		
0	1929 (3-3-1) OACH: Walter Crav		
	TAIN: Howard Hor		1.
10/12	UC Davis	0	13
10/12	@Sacramento JC	6	13 20
	Pacific	6	20 6
10/26 11/2	@Stanford Grays	6	25
11/2	@Chico State	6	25 0
$\frac{11}{11}$	@Fresno State	26	14
11/22	Cal Tech	20 54	0
11/22	Callietti	104	78
		104	10
	1930 (2-3-3)		
C	OACH: Walter Crav	vford	
CAPTAIN: Howard Hornbuckle			
9/29	@Fireman's Athleti		
		0	19
10/4	@UC Davis	0	0
10/18	Sacramento JC	0	0
10/25	@Pacific	0	27
11/1	Chico State	19	0
11/8	@San Mateo JC	0	0
11/15	Fresno State	12	27
11/27		19	6
		50	79

CAPTAIN: Jack Wool 10/3 San Diego Marines 0 8 10/10 San Mateo JC 20 0 10/17 @Fresno State 0 32 10/24 @Sacramento JC 0 12 10/31 @Chico State 0 7 11/7Nevada 0 18 11/14 UC Davis 3 13 11/20 Pacific 0 27 11/26 @Modesto JC 0 9 23 126 1932 (7-0-2) COACH: Dudley S. DeGroot CAPTAIN: Wesley "Bud" Hubbard 10/1 S.F. State 19 0 10/8@Pacific 7 0 10/15 Sacramento JC 13 6 10/22 Fresno State 0 0 10/29 Chico State 14 7 11/5Nevada 0 0 11/11 Marin JC 24 7 11/19 UC Davis 19 7 11/24 Weber State 20 0 116 27 1933 (5-4-0) COACH: Dudley S. DeGroot CAPTAIN: Wesley "Bud" Hubbard 9/23 @Stanford 0 27 9/30 8 20 @Sacramento JC 10/7 S.F. State (HC) 44 0 10/16 Pacific 12 6 10/21 California JV 0 12

1931 (1-8) COACH: Walter Crawford

		115	71
11/30	@Chico State	0	7
11/18	Fresno State	18	0
11/11	UC Davis	20	0
	Athletic Club	13	0
11/4	@Santa Barbara		
10/21	California JV	0	12

1934 (3-3-4) COACH: Dudley S. DeGroot CAPTAIN: Dario 'Si' Simoni

CAPTAIN: Dario 'Si' Simoni			
9/22	@Stanford	0	48
9/29	Santa Barbara		
	Athletic Club	28	19
10/6	San Francisco		
	Olympic Club	13	19
10/13	Chico State (HC)	6	6
10/20	@UC Davis	0	0
10/27	@Nevada	10	0
11/3	@Fresno State	7	7
11/12	Willamette	7	21
11/17	@Pacific	13	0
11/29	@Whittier	6	6
		90	126

Year-by-Year Scores (1935-1952)



	1935 (5-5-1)			L
CC	OACH: Dudley S. D	eGroo	ot	
C	APTAIN: Horace La	ughlii	n	
9/21	@Willamette	0	14	
9/28	@Stanford	0	35	
10/12	McKinley of Honolu	ılu		
		19	0	
10/18	@Pacific	0	0	
10/26	Antioch American	Legio	n	
		0	3	
11/1	Whittier	6	14	
11/11	@Redlands	0	7	
11/16	Nevada (HC)	20	6	
11/22	Humboldt State	25	6	
11/28	San Diego State	24	9	
12/7	@Kamehameha Alu			
		22	7	
		116	101	
	1936 (5-4-0)	Crac		
	OACH: Dudley S. D APTAIN: Lester Car			
	San Francisco	pente 0	r 13	
10/5	Pacific	8	13	
$\frac{10}{10}$	Santa Clara	8 0		
$\frac{10}{17}$		6	20 14	
	@San Diego State Humboldt State (H		14	
11/7	Humbolut State (H		20	
11/11	Redlands	0 40	20 6	
$\frac{11}{11}$	Arizona State	40 33	6	
$\frac{11}{20}$ 12/4	@Hawai'i	33 13	8	
$\frac{12}{4}$ 12/11	@Kamehameha Alt		8	
12/11	@Kainenainena An	36	6	
		136	93	
		150	93	
	1937 (11-2-1)			
cc	DACH: Dudley S. D	Croc	.+	
	TAIN: Glenn "Pop"			
9/20	College of Idaho	59	0	
9/25	LaVerne College	40	0	
10/1	@Pacific	12	7	
10/8	Northern Arizona	21	6	
10/16	Willamette	31	7	
10/22	Cal Tech	48	6	
10/30				
		7	7	
11/7	#10-Santa Clara (H	C) 2	25	
11/11	Redlands	12	0	
11/13	@Humboldt State	13	2	
11/20	@Arizona State	25	6	
11/26	San Diego State	6	7	
12/4	@Hawai'i	7	6	
12/11	@Honolulu Town	13	0	
		296	79	
	1938 (11-1)			
CC	ACH: Dudley S. D	eGroo	ot	
C	APTAIN: Walt McPł	nerson	n	
9/19	@Arizona State	18	7	
9/23	California JV	39	12	
9/30	Cal Tech	52	0	
10/7	Humboldt State	48	0	
10/14	@Pacific (Ore.)	39	0	
10/21	Pacific	19	6	
10/29	@San Diego State	14	0	
11/5	@UC Santa Barbara		0	
11/11	Redlands (HC)	21	6	
11/20	@San Diego MC	6	0	
11/27	Northern Arizona	34	12	1

12/3	@Hawai'i	12 322	13 56
	1939 (13-0)		
CC	DACH: Dudley S. D		t
	ADVISORY COA		
	lenn Scobie 'Pop' V CAPTAIN: Bob Tite		
9/15	Montana State	35	0
9/18	Texas A&I	9	0
9/24	@San Francisco	16	6
10/1	California JV	27	0
10/7	Nevada	28	0
10/13	San Diego State	42	0
10/20	@Pacific	13	3
10/27	UC Santa Barbara	23	7
11/3	@Willamette	15	0
$\frac{11}{10}$	Redlands (HC)	52 10	6
11/17 11/24	@Loyola (Calif.) @Fresno State	10 42	0 7
$\frac{11}{24}$ $\frac{11}{30}$	Drake	42 12	0
11/00	Diale	324	29
	1940 (11-1)		
CC	DACH: Ben H. Winl	klemar	ı
	SORY COACH: 'Po	•	
CAPT	AINS: Ken Cook, E	d Wen	berg
9/16	Texas A&I	0	10
9/23	@Montana State	34	0
9/30	@Utah State	19	0
10/4	@Willamette	21	0
10/11	San Diego State @San Francisco	10 7	0 6
$\frac{10}{18}$ $\frac{10}{25}$	@UC Santa Barbar		0
10/25	C Santa Darbar	a 33	6
11/1	@Loyola (Calif.)	27	12
$\frac{11}{1}$	Pacific (HC)	28	7
$\frac{11}{16}$	@Fresno State	14	7
11/21	South Dakota	40	7
11/30	Nevada	30	7
		263	62
	1941 (5-3-3)		
CC	DACH: Ben H. Winl		1
9/19	CAPTAIN: Bob Ha Texas A&I		-
9/19 9/26	Utah State	14 30	7 0
10/3	Fort Ord	6	6
10/10	San Diego State	20	0
10/17	Hardin-Simmons	7	7
10/24	@Pacific	7	0
10/31	UC Santa Barbara	(HC)	
		33	14
11/8	@Nevada	19	20
11/14	@Fresno State	0	0
11/22	@San Francisco	0	20
11/26	Moffett Field	13	22
12/13	@Hawai'i	Cance	lled
12/16	Willamette (@Haw	Cance	11d
		149	96
		147	
	1942 (7-2)		
COA	CH: S. Glenn (Tiny)	Hartr	anft
	CAPTAIN: Wilbur		
9/26	Cal Poly Pomona	33	6
10/3	@Whittier	20	0
10/10	Occidental	26	7
10/17	Pacific	29	0

10/25	@San Francisco	13	20	1	1949 (9
11/1	U.S. Coast Guard	9	0	COA	CH: Wilbur V.
11/8	San Diego State (H				AINS: Jack Fa
		26	0	9/10	University of
11/11	@McClelland Field @Fresno State	1 27 0	7 6	0/17	@Ctopford
11/26	@Fresho State	183	6 46	9/17 9/24	@Stanford Santa Clara
		105	40	10/1	@Brigham Yo
	1943-45			10/1	Pepperdine
NO	VARSITY TEAMS I	FIELD	ED	10/14	San Francisc
				10/21	UC Santa Ba
				10/28	Pacific
	1946 (9-1-1)			11/4	@Cal Poly-Sl
	CH: Wilbur V. "Bill'		bard	11/12	@San Diego
	CAPTAIN: George			11/18	Saint Mary's
9/28	Willamette @Hardin-Simmons	44 5 7	6 34	11/24	@Encome Chat
10/5	Hawaii All-Stars	, 7 19	34 19	11/24	@Fresno Stat ISIN BOWL ()
10/10 10/19	@Idaho	26	19	12/31	Texas Tech
10/15 10/25	Brigham Young (H		14	12/51	lexas lecii
10/20	Diighan Ioang (i	14	0		
11/1	@UC Santa Barbara		0		1950 (6-
11/8	@Pacific	32	0	C C	OACH: Rober
11/16	@San Diego State	6	0	9/23	@Stanford
11/22	Fresno State	13	2	9/29	San Diego St
11/29	Portland	26	19	10/7	Santa Clara
RA	ISIN BOWL (Fresno	o, Cali	if.)	10/13	Loyola (Cali
1/1	Utah State	20	0	10/20	
		227	94	10/28	@Pepperdine
				11/3	Fresno State
60.1	1947 (9-3)			11/10	Saint Mary's
	CH: Wilbur V. "Bill' CAPTAIN: Bob Piff		bard	11/18	@Pacific
9/19	San Francisco	6	20	11/10	
9/26	Hawaii All-Stars	35	18	,	
10/3	Hardin-Simmons	19	12		
10/11	@Puget Sound	18	0		
10/17	UC Santa Barbara	39	0		1951 (2-
10/25	@San Diego State	32	7	C	OACH: Rober
10/31	Pacific (HC)	0	14		PTAINS: Gibl
11/8	@Brigham Young	28	19		n Cuffe, Archi
11/22	Cal Poly-SLO	47	0	9/21	@San Francis
11/27	@Fresno State	20	21	9/29	@Stanford
12/3	@Moiliili Bears @Leihuhua HS	53	0	10/6	@Fresno Stat
12/10	@Leinunua HS	20 327	14 126	10/12 10/20	San Francisc @Idaho
		327	120	10/20	Loyola (Cali
	1948 (9-3)			10/20	@San Diego
COA	CH: Wilbur V. "Bill'	' Hub	bard	11/17	Santa Clara
	CAPTAIN: Billy Pa	rton		11/23	NR/#20-Pac
9/18	@Stanford	20	26	12/1	Marquette
9/24	Nevada	0	39		
10/1	Puget Sound	20	7		
10/9	@Pepperdine	61	6		
10/16	@Cal Poly-SLO	47	7		1952 (6
10/22	UC Santa Barbara (10		OACH: Rober
10/20	@Pacific	43 14	13 7		CAPTAINS: B
10/30 11/5	Brigham Young	14 21	6	9/20	George I @Colorado
$\frac{11}{5}$ $\frac{11}{12}$	San Diego State	21	13	9/20 9/27	@San Diego
11/12	Fresno State	41	6	10/4	@Arizona St
11/26	Saint Mary's (Calif		-	10/10	Fresno State
	, - (- main	14	19	10/18	@Pacific
12/4	@University of Me	xico		11/1	@Stanford
		71	19	11/7	Brigham You
		373	168		
				11/14	Montana Sta
				11/27	Santa Clara

CO.4	1949 (9-4)	L.L	لسمط	
	CH: Wilbur V. "Bill" AINS: Jack Faulk, H			
9/10	University of Mexico			
		103	0	
9/17	@Stanford	0	49	
9/24	Santa Clara	13	14	
10/1	@Brigham Young	40	21	
10/7	Pepperdine	49	12	
10/14	San Francisco UC Santa Barbara	20 55	27 14	
10/21 10/28	Pacific	55 7	45	
$\frac{10}{20}$ $\frac{11}{4}$	@Cal Poly-SLO	47	43	
	@San Diego State	40	0	
	Saint Mary's (Calif.)		0	
, -	, , , , , , , , , , , , , , , , , , , ,	40	13	
11/24	@Fresno State	43	7	
RA	SIN BOWL (Fresno	, Cali	f.)	
12/31	Texas Tech	20	13	
		477	215	
-	1950 (6-3-1)			
	DACH: Robert T. Br			
9/23	@Stanford	16	33	
9/29	San Diego State	26	0	
10/7	Santa Clara	14	10	
10/13	Loyola (Calif.)	7	14 27	
10/20 10/28	@San Francisco @Pepperdine	0 48	7	
10/20	Fresno State	33	7	
	Saint Mary's (Calif.)		,	
11/10	Sume mary 5 (Cum)	18	6	
11/18	@Pacific	7	7	
11/24	Montana (@Hawai	i)		
		32	7	
		32 201	7 118	
	1051 (2 7 1)			
C	1951 (2-7-1) DACH: Robert T. Br	201	118	
	OACH: Robert T. Br	201 onzar	118 1	
CA	DACH: Robert T. Br PTAINS: Gibby Me	201 onzar ndons	118 1 5a,	
CA Ton	DACH: Robert T. Br PTAINS: Gibby Mer 1 Cuffe, Archie Cha	201 onzar ndons	118 1 5a,	
CA	DACH: Robert T. Br PTAINS: Gibby Me	201 onzar ndons gonjia	118 n sa, an	
CA Ton 9/21	DACH: Robert T. Br PTAINS: Gibby Mer n Cuffe, Archie Cha @San Francisco	201 onzar ndons gonjia 2	118 n sa, an 39	
CA Ton 9/21 9/29	DACH: Robert T. Br PTAINS: Gibby Mer n Cuffe, Archie Cha @San Francisco @Stanford	201 onzar ndons gonjia 2 13	118 n sa, an 39 26	
CA1 Ton 9/21 9/29 10/6 10/12	DACH: Robert T. Br PTAINS: Gibby Mer Cuffe, Archie Cha @San Francisco @Stanford @Fresno State San Francisco @Idaho	201 onzar ndons gonjia 2 13 32	118 5a, 39 26 6	
CAI Ton 9/21 9/29 10/6 10/12 10/20	DACH: Robert T. Br PTAINS: Gibby Mer Cuffe, Archie Cha @San Francisco @Stanford @Fresno State San Francisco @Idaho Loyola (Calif.)	201 onzar ndons gonjia 2 13 32 7 7 7 12	118 sa, an 39 26 6 42	
CA1 Ton 9/21 9/29 10/6 10/12 10/20 10/26 11/3	DACH: Robert T. Br PTAINS: Gibby Mer Cuffe, Archie Cha @San Francisco @Stanford @Fresno State San Francisco @Idaho Loyola (Calif.) @San Diego NTC	201 onzar ndons gonjia 2 13 32 7 7 12 12 12	118 5a , an 39 26 6 42 40 13 28	
CAI Tom 9/21 9/29 10/6 10/12 10/20 10/26 11/3 11/17	DACH: Robert T. Br PTAINS: Gibby Mer Cuffe, Archie Cha @San Francisco @Stanford @Fresno State San Francisco @Idaho Loyola (Calif.) @San Diego NTC Santa Clara	201 onzar ndons gonjia 32 7 7 12 12 12 7	118 5a , 39 26 6 42 40 13 28 7	
CAI Tom 9/21 9/29 10/6 10/12 10/20 10/26 11/3 11/17 11/23	DACH: Robert T. Br PTAINS: Gibby Mer Cuffe, Archie Cha @San Francisco @Stanford @Fresno State San Francisco @Idaho Loyola (Calif.) @San Diego NTC Santa Clara NR/#20-Pacific (H	201 onzar ndons gonjia 32 7 7 12 12 12 7 C) 7	118 5a , 39 26 6 42 40 13 28 7 0	
CA1 Ton 9/21 9/29 10/6 10/12 10/20 10/26 11/3	DACH: Robert T. Br PTAINS: Gibby Mer Cuffe, Archie Cha @San Francisco @Stanford @Fresno State San Francisco @Idaho Loyola (Calif.) @San Diego NTC Santa Clara	201 onzar ndons gonjia 13 32 7 7 12 12 12 7 () 7 7 7	118 sa, an 39 26 6 42 40 13 28 7 0 21	
CAI Tom 9/21 9/29 10/6 10/12 10/20 10/26 11/3 11/17 11/23	DACH: Robert T. Br PTAINS: Gibby Mer Cuffe, Archie Cha @San Francisco @Stanford @Fresno State San Francisco @Idaho Loyola (Calif.) @San Diego NTC Santa Clara NR/#20-Pacific (H	201 onzar ndons gonjia 32 7 7 12 12 12 7 C) 7	118 5a , 39 26 6 42 40 13 28 7 0	
CAI Tom 9/21 9/29 10/6 10/12 10/20 10/26 11/3 11/17 11/23	DACH: Robert T. Br PTAINS: Gibby Mer Cuffe, Archie Cha @San Francisco @Stanford @Fresno State San Francisco @Idaho Loyola (Calif.) @San Diego NTC Santa Clara NR/#20-Pacific (H	201 onzar ndons gonjia 13 32 7 7 12 12 12 7 () 7 7 7	118 sa, an 39 26 6 42 40 13 28 7 0 21	
CAI Tom 9/21 9/29 10/6 10/12 10/20 10/26 11/3 11/17 11/23	DACH: Robert T. Br PTAINS: Gibby Men a Cuffe, Archie Cha @San Francisco @Stanford @Fresno State San Francisco @Idaho Loyola (Calif.) @San Diego NTC Santa Clara NR/#20-Pacific (H Marquette	201 onzar ndons gonjia 13 32 7 7 12 12 12 7 () 7 7 7	118 sa, an 39 26 6 42 40 13 28 7 0 21	
CA1 Tom 9/21 9/29 10/6 10/12 10/20 10/26 11/3 11/17 11/23 12/1	DACH: Robert T. Br PTAINS: Gibby Mer Cuffe, Archie Cha @San Francisco @Stanford @Fresno State San Francisco @Idaho Loyola (Calif.) @San Diego NTC Santa Clara NR/#20-Pacific (H	201 onzar ndons gonji 2 13 32 7 7 12 12 7 () 7 7 () 7 7 106	118 5a , 39 26 6 42 40 13 28 7 0 21 222	
CAI Tom 9/21 9/29 10/6 10/12 10/20 10/26 11/3 11/17 11/23 12/1	DACH: Robert T. Br PTAINS: Gibby Men Cuffe, Archie Cha @San Francisco @Stanford @Fresno State San Francisco @Idaho Loyola (Calif.) @San Diego NTC Santa Clara NR/#20-Pacific (H Marquette 1952 (6-3)	201 onzar ndons gonjia 2 13 32 7 12 12 7 12 7 0 7 10 C) 7 7 106	118 5a , 39 26 6 42 40 13 28 7 0 21 222	
CAI Tom 9/21 9/29 10/6 10/12 10/20 10/26 11/3 11/17 11/23 12/1	DACH: Robert T. Br PTAINS: Gibby Men Cuffe, Archie Cha @San Francisco @Stanford @Fresno State San Francisco @Idaho Loyola (Calif.) @San Diego NTC Santa Clara NR/#20-Pacific (H Marquette 1952 (6-3) DACH: Robert T. Br	201 onzar ndons gonjia 2 13 32 7 12 12 7 12 7 0 7 10 C) 7 7 106	118 5a , 39 26 6 42 40 13 28 7 0 21 222	
CAI Tom 9/21 9/29 10/6 10/12 10/20 10/26 11/3 11/17 11/23 12/1	DACH: Robert T. Br PTAINS: Gibby Men a Cuffe, Archie Cha @San Francisco @Stanford @Fresno State San Francisco @Idaho Loyola (Calif.) @San Diego NTC Santa Clara NR/#20-Pacific (H Marquette 1952 (6-3) DACH: Robert T. Br CAPTAINS: Bob Am	201 onzar ndons gonjia 2 13 32 7 12 12 7 12 7 0 7 10 C) 7 7 106	118 5a , 39 26 6 42 40 13 28 7 0 21 222	
CAI Tom 9/21 9/29 10/6 10/12 10/20 10/26 11/3 11/17 11/23 12/1 CC 9/20 9/27	DACH: Robert T. Br PTAINS: Gibby Mer Cuffe, Archie Cha @San Francisco @Stanford @Fresno State San Francisco @Idaho Loyola (Calif.) @San Diego NTC Santa Clara NR / #20-Pacific (H Marquette 1952 (6-3) DACH: Robert T. Br CAPTAINS: Bob Am George Porter @Colorado @San Diego State	201 onzar ndons gonjia 2 13 32 7 7 12 12 7 7 12 12 7 7 10 6 0 0 nzar aral, 14 47	118 h sa, an 39 26 6 42 40 13 28 7 0 21 222 20 6	
CAI Tom 9/21 9/29 10/6 10/12 10/20 10/26 11/3 11/17 11/23 12/1 CC 9/20 9/27 10/4	DACH: Robert T. Br PTAINS: Gibby Men a Cuffe, Archie Cha @San Francisco @Stanford @Fresno State San Francisco @Idaho Loyola (Calif.) @San Diego NTC Santa Clara NR / #20-Pacific (H Marquette 1952 (6-3) DACH: Robert T. Br CAPTAINS: Bob Am George Porter @Colorado @San Diego State @Arizona State	201 onzar ndons gonjia 2 13 32 7 7 12 12 7 7 12 12 7 7 10 6 onzar aral, 14 47 21	118 133 139 26 6 42 40 13 28 7 0 21 222 13 222 13 222 14 13 28 7 0 21 222 14 20 6 14	
CAI Tom 9/21 9/29 10/6 10/12 10/20 10/26 11/3 11/17 11/23 12/1 CC 9/20 9/27 10/4 10/10	DACH: Robert T. Br PTAINS: Gibby Men a Cuffe, Archie Cha @San Francisco @Stanford @Fresno State San Francisco @Idaho Loyola (Calif.) @San Diego NTC Santa Clara NR/ #20-Pacific (H Marquette 1952 (6-3) DACH: Robert T. Br CAPTAINS: Bob Am George Porter @Colorado @San Diego State @Arizona State Fresno State	201 onzar ndoms gonjia 2 13 32 7 7 12 12 7 7 2 2 7 7 10 6 onzar aral, 14 47 21 40	118 133 139 26 6 42 40 13 28 7 0 21 222 20 6 14 6	
CAI Tom 9/21 9/29 10/6 10/12 10/20 10/26 11/3 11/17 11/23 12/1 CC 9/20 9/27 10/4 10/10 10/18	DACH: Robert T. Br PTAINS: Gibby Men a Cuffe, Archie Cha @San Francisco @Stanford @Fresno State San Francisco @Idaho Loyola (Calif.) @San Diego NTC Santa Clara NR/ #20-Pacific (H Marquette 1952 (6-3) DACH: Robert T. Br CAPTAINS: Bob Am George Porter @Colorado @San Diego State @Arizona State Fresno State @Pacific	201 onzar ndons gonji 2 13 32 7 7 12 12 7 7 7 12 0 7 7 7 10 6 0 nzar aral, 14 47 21 40 26	118 139 26 6 42 40 13 28 7 0 21 222 20 6 14 6 21	
CAI Tom 9/21 9/29 10/6 10/12 10/20 10/26 11/3 11/17 11/23 12/1 CC 9/20 9/27 10/4 10/10 10/18 11/1	DACH: Robert T. Br PTAINS: Gibby Men a Cuffe, Archie Cha @San Francisco @Stanford @Fresno State San Francisco @Idaho Loyola (Calif.) @San Diego NTC Santa Clara NR / #20-Pacific (H Marquette 1952 (6-3) DACH: Robert T. Br CAPTAINS: Bob Am George Porter @Colorado @San Diego State @Arizona State Fresno State @Pacific @Stanford	201 onzar ndons gonji 2 13 32 7 7 12 12 12 7 7 7 0 7 7 0 7 7 0 7 7 0 7 106 0 0 0 0 0 0 0 0 1 3 2 2 13 32 7 7 7 12 12 12 12 2 2 2 2 13 32 2 2 2 13 32 2 2 12 13 32 2 7 7 7 7 12 12 12 12 12 12 12 12 12 12 12 12 12	118 133 139 26 6 42 40 13 28 7 0 21 222 20 6 14 6	
CAI Tom 9/21 9/29 10/6 10/12 10/20 10/26 11/3 11/17 11/23 12/1 CC 9/20 9/27 10/4 10/10 10/18	DACH: Robert T. Br PTAINS: Gibby Men a Cuffe, Archie Cha @San Francisco @Stanford @Fresno State San Francisco @Idaho Loyola (Calif.) @San Diego NTC Santa Clara NR/ #20-Pacific (H Marquette 1952 (6-3) DACH: Robert T. Br CAPTAINS: Bob Am George Porter @Colorado @San Diego State @Arizona State Fresno State @Pacific	201 onzar ndons gonji 2 13 32 7 7 12 12 12 7 7 7 0 7 7 0 7 7 0 7 7 0 7 7 0 0 7 7 7 10 6 0 0 0 12 12 12 2 2 12 12 2 7 7 7 12 12 12 12 2 2 13 32 7 7 7 7 7 12 12 12 12 2 7 7 7 7 7 12 12 12 12 7 7 7 7	118 sa, an 39 26 6 42 40 13 28 7 0 21 222 20 6 14 6 21 35	
CAI Tom 9/21 9/29 10/6 10/12 10/20 10/26 11/3 11/17 11/23 12/1 CC 9/20 9/27 10/4 10/10 10/18 11/1	DACH: Robert T. Br PTAINS: Gibby Men a Cuffe, Archie Cha @San Francisco @Stanford @Fresno State San Francisco @Idaho Loyola (Calif.) @San Diego NTC Santa Clara NR / #20-Pacific (H Marquette 1952 (6-3) DACH: Robert T. Br CAPTAINS: Bob Am George Porter @Colorado @San Diego State @Arizona State Fresno State @Pacific @Stanford	201 onzar ndons gonji 2 13 32 7 7 12 12 12 7 7 7 0 7 7 0 7 7 0 7 7 0 7 106 0 0 0 0 0 0 0 0 1 3 2 2 13 32 7 7 7 12 12 12 12 2 2 2 2 13 32 2 2 2 13 32 2 2 12 13 32 2 7 7 7 7 12 12 12 12 12 12 12 12 12 12 12 12 12	118 139 26 6 42 40 13 28 7 0 21 222 20 6 14 6 21	

7 15

251 164



Year-by-Year Scores (1953-1970)

			-
	1953 (4-4-1)		
	OACH: Robert T. Bro		
CA	PTAINS: Larry Mat	thew	s,
	Sal Cardinalli		
9/18	Idaho	34	6
9/25	@Brigham Young	28	25
10/3	@Fresno State	27	21
10/10	Arizona State (HC)		
		20	35
10/17	@#16-California	14	34
10/24	@Oregon	13	26
10/31	North Texas State	13	13
11/7	Pacific	7	6
$\frac{11}{14}$	@#16-Stanford	0	54
11/14	@#10-5tanioita	156	220
		130	220
_	1954 (7-3)		
	OACH: Robert T. Br		
	APTAIN: Tom Loude		
9/18	Utah State	20	0
9/25	@#17-California	0	45
10/2	@Idaho	38	7
10/9	@Arizona State	19	12
10/23	@Oregon	7	26
10/30	@North Texas State	27	20
11/6	@Pacific	7	13
11/13	@Stanford	19	14
11/19	Fresno State (HC)	28	0
11/27	New Mexico	26	14
11/2/	item mexico	191	151
		191	151
	1055 (5.2.1)		
~	1955 (5-3-1)		
C	OACH: Robert T. Br		1
0.14.6	CAPTAIN: Jack Ada		
9/16	@Utah State	13	0
9/23	Hawai'i	34	0
10/8	Arizona State	27	20
10/15	@New Mexico	14	0
10/22	Pacific (HC)	7	14
10/29	@Stanford	18	34
11/5	Cal Poly-SLO	20	14
11/12	@Washington State	13	13
11/18	@Fresno State	13	19
		159	114
	1956 (2-7-1)		
C	OACH: Robert T. Br	onzai	1
	APTAIN: Charlie Ka		
9/22	Drake	26	7
9/29	@Washington State		33
10/13	@Stanford	20	40
10/10	@San Diego State	27	27
	@Arizona State	13	
10/27			47
11/3	Denver (HC)	26	35
11/10	@Pacific	7	34
11/17	Cal Poly-SLO	35	28
11/22	Fresno State	14	30
11/30	@Hawai'i	0	20
		186	301
	1957 (3-7)		
C	OACH: Robert Titcl		
9/21	@Stanford	7	46
9/27	@Denver	27	20
10/5	Arizona State	6	44
10/12	@Oregon	0	26
10/19	San Diego State	46	0
10/19			

11/2	@Cal Poly-SLO	7	14
11/9	Pacific (HC)	6	21
11/16	@Fresno State	6	13
11/30	@Hawai'i	12	0
		123	196
	1958 (4-5)		
С	OACH: Robert Titch	nenal	
	APTAIN: Claude Gi		
9/20	@Washington	6	14
	-		14
9/27	Hawai'i	6	8
10/11	Cal Poly-SLO	6	10
10/18	@Arizona State	21	20
10/25	Denver	27	7
$\frac{10}{20}$	@Idaho	41	6
'			
11/8	@Pacific	13	26
11/15	Fresno State (HC)	48	6
11/21	Iowa State	6	9
		174	106
		1/1	100
	1959 (4-6)		
	OACH: Robert Titch	nenal	
9/18	@Denver	14	13
9/25	Washington State	6	30
10/3	Hawai'i	44	14
10/9	Oregon	12	35
10/17	@Fresno State	40	14
10/24	Arizona State	24	15
10/31	@Stanford	38	54
11/7	Wyoming (HC)	7	28
11/14	@Iowa State	0	55
11/20	@Pacific	7	20
		192	278
	1960 (5-4)		
C	OACH: Robert Titch	nenal	
	Brigham Young	21	8
9/23	0 0		
10/8	@Oregon	0	33
10/15	@Stanford	34	20
10/22	@Arizona State	12	7
10/29	Washington State (H	HC)	
		6	29
11 / -	@ D :('		
11/5	@Pacific	20	26
11/11	Fresno State	12	27
11/18	Idaho		
		22	20
12/2	@Hawai'i	22 48	20 6
12/2	@Hawai'i	48	6
12/2	@Hawai'i		
12/2		48	6
	1961 (6-4)	48 175	6
C	1961 (6-4) OACH: Robert Titch	48 175 nenal	6 176
C 9/16	1961 (6-4) OACH: Robert Titch @Brigham Young	48 175 nenal 14	6 176 13
C	1961 (6-4) OACH: Robert Titch	48 175 nenal	6 176
C 9/16	1961 (6-4) OACH: Robert Titch @Brigham Young	48 175 nenal 14	6 176 13
C 9/16 9/22 9/30	1961 (6-4) OACH: Robert Titch @Brigham Young Pacific @Idaho	48 175 nenal 14 16 18	6 176 13 0 27
C 9/16 9/22 9/30 10/7	1961 (6-4) OACH: Robert Titch @Brigham Young Pacific @Idaho Colorado State	48 175 nenal 14 16 18 14	6 176 13 0 27 0
C 9/16 9/22 9/30 10/7 10/14	1961 (6-4) OACH: Robert Titch @Brigham Young Pacific @Idaho Colorado State @Stanford	48 175 nenal 14 16 18 14 6	6 176 13 0 27 0 17
C 9/16 9/22 9/30 10/7 10/14 10/21	1961 (6-4) OACH: Robert Titch @Brigham Young Pacific @Idaho Colorado State @Stanford @Oregon	48 175 nenal 14 16 18 14 6 6	6 176 13 0 27 0 17 21
C 9/16 9/22 9/30 10/7 10/14	1961 (6-4) OACH: Robert Titch @Brigham Young Pacific @Idaho Colorado State @Stanford	48 175 nenal 14 16 18 14 6	6 176 13 0 27 0 17
C 9/16 9/22 9/30 10/7 10/14 10/21	1961 (6-4) OACH: Robert Titch @Brigham Young Pacific @Idaho Colorado State @Stanford @Oregon	48 175 nenal 14 16 18 14 6 6	6 176 13 0 27 0 17 21
C 9/16 9/22 9/30 10/7 10/14 10/21 10/28 11/4	1961 (6-4) OACH: Robert Titch @Brigham Young Pacific @Idaho Colorado State @Stanford @Oregon @Washington State	48 175 nenal 14 16 18 14 6 6 21	6 176 13 0 27 0 17 21 19
C 9/16 9/22 9/30 10/7 10/14 10/21 10/28 11/4 11/11	1961 (6-4) OACH: Robert Titch @Brigham Young Pacific @Idaho Colorado State @Stanford @Oregon @Washington State Arizona State (HC) @Pacific	48 175 nenal 14 16 18 14 6 21 32 29	6 176 13 0 27 0 17 21 19 26 26
C 9/16 9/22 9/30 10/7 10/14 10/21 10/28 11/4	1961 (6-4) OACH: Robert Titch @Brigham Young Pacific @Idaho Colorado State @Stanford @Oregon @Washington State Arizona State (HC)	48 175 nenal 14 16 18 14 6 6 21 32 29 27	6 176 13 0 27 0 17 21 19 26 26 36
C 9/16 9/22 9/30 10/7 10/14 10/21 10/28 11/4 11/11	1961 (6-4) OACH: Robert Titch @Brigham Young Pacific @Idaho Colorado State @Stanford @Oregon @Washington State Arizona State (HC) @Pacific	48 175 nenal 14 16 18 14 6 21 32 29	6 176 13 0 27 0 17 21 19 26 26
C 9/16 9/22 9/30 10/7 10/14 10/21 10/28 11/4 11/11	1961 (6-4) OACH: Robert Titch @Brigham Young Pacific @Idaho Colorado State @Stanford @Oregon @Washington State Arizona State (HC) @Pacific @Fresno State	48 175 nenal 14 16 18 14 6 6 21 32 29 27	6 176 13 0 27 0 17 21 19 26 26 36
C 9/16 9/22 9/30 10/7 10/14 10/21 10/28 11/4 11/11 11/18	1961 (6-4) OACH: Robert Titch @Brigham Young Pacific @Idaho Colorado State @Stanford @Oregon @Washington State Arizona State (HC) @Pacific @Fresno State 1962 (2-8-1)	48 175 henal 14 16 18 14 6 21 32 29 27 183	6 176 13 0 27 0 17 21 19 26 26 36
C 9/16 9/22 9/30 10/7 10/14 10/21 10/28 11/4 11/11 11/18	1961 (6-4) OACH: Robert Titch @Brigham Young Pacific @Idaho Colorado State @Stanford @Oregon @Washington State Arizona State (HC) @Pacific @Fresno State	48 175 henal 14 16 18 14 6 21 32 29 27 183	6 176 13 0 27 0 17 21 19 26 26 36
C 9/16 9/22 9/30 10/7 10/14 10/21 10/28 11/4 11/11 11/18	1961 (6-4) OACH: Robert Titch @Brigham Young Pacific @Idaho Colorado State @Stanford @Oregon @Washington State Arizona State (HC) @Pacific @Fresno State 1962 (2-8-1)	48 175 henal 14 16 18 14 6 21 32 29 27 183	6 176 13 0 27 0 17 21 19 26 26 36
C 9/16 9/22 9/30 10/7 10/14 10/21 10/28 11/4 11/11 11/18 C 9/15	1961 (6-4) OACH: Robert Titch @Brigham Young Pacific @Idaho Colorado State @Stanford @Oregon @Washington State Arizona State (HC) @Pacific @Fresno State 1962 (2-8-1) OACH: Robert Titch Utah State	48 175 nenal 14 16 18 14 6 6 21 32 29 27 183 nenal	6 176 13 0 27 0 17 21 19 26 26 36 185 29
C 9/16 9/22 9/30 10/7 10/14 10/21 10/28 11/4 11/11 11/18 C 9/15 9/22	1961 (6-4) OACH: Robert Titch @Brigham Young Pacific @Idaho Colorado State @Stanford @Oregon @Washington State Arizona State (HC) @Pacific @Fresno State 1962 (2-8-1) OACH: Robert Titch Utah State @Washington State	48 175 nenal 14 16 18 14 6 6 21 32 29 27 183 nenal 18 8	6 176 13 0 27 0 17 21 19 26 26 36 185 29 49
C 9/16 9/22 9/30 10/7 10/14 10/21 10/28 11/4 11/11 11/18 C 9/15 9/22 9/29	1961 (6-4) OACH: Robert Titch @Brigham Young Pacific @Idaho Colorado State @Stanford @Oregon @Washington State Arizona State (HC) @Pacific @Fresno State 1962 (2-8-1) OACH: Robert Titch Utah State @Washington State @California	48 175 14 16 18 14 6 6 21 32 29 27 183 nenal 18 8 8	6 176 13 0 27 0 17 21 19 26 26 36 185 29 49 25
C 9/16 9/22 9/30 10/7 10/14 10/21 10/28 11/4 11/11 11/18 C 9/15 9/22	1961 (6-4) OACH: Robert Titch @Brigham Young Pacific @Idaho Colorado State @Stanford @Oregon @Washington State Arizona State (HC) @Pacific @Fresno State 1962 (2-8-1) OACH: Robert Titch Utah State @Washington State	48 175 nenal 14 16 18 14 6 6 21 32 29 27 183 nenal 18 8	6 176 13 0 27 0 17 21 19 26 26 36 185 29 49

10/20	@Arizona State	8	44
10/27	New Mexico (HC)	13	25
11/3	@Pacific	24	22
11/10	Fresno State	14	20
11/17	@Stanford	9	21
11/30	@Hawai'i	19	0
		133	261
	1963 (5-5)		
c c	OACH: Robert Titcl	nenal	
9/21	@Stanford	13	29
9/28	Kansas State	16	0
10/5	@Utah State	0	20
10/12	@Washington State		8
10/19	@California	13	34
10/26	@Idaho	12	28
11/2	@Oregon	13	7
11/9	Arizona State (HC)		21
11/16 11/30	@Fresno State Pacific	56 32	27 20
11/50	Facilic	32 187	20 194
	1964 (4-6)		
	OACH: Robert Titcl		
9/19	Idaho	0	3
9/26	@Stanford	8	10
10/3	@Montana State	20	14
10/17 10/24	Washington State @Pacific	14 37	16 13
10/24	@West Texas State	7	18
11/7	@Colorado State	3	14
11/14	@Arizona State	16	28
11/21	Fresno State (HC)	26	14
11/28	San Diego State	20	15
		151	145
	1965 (5-5)		
	COACH: Harry Ande	erson	
9/18	@Stanford	6	26
9/25	@Idaho	7	17
10/2	Utah State	8	35
10/8	@Brigham Young	7	34
10/16	Arizona State	21	14
10/23	@Arizona	13	7
10/30	@New Mexico	27	7
11/6	Pacific (HC)	52	21
11/13	Montana State @Fresno State	25	7
11/20	@Fresho State	18 184	24 192
		101	172
	1966 (3-7)		
c	1966 (3-7) COACH: Harry Ande	erson	
9/17	COACH: Harry Ande @Stanford	21	25
9/17 9/24	COACH: Harry Ande @Stanford Brigham Young	21 9	19
9/17 9/24 10/1	COACH: Harry Ande @Stanford Brigham Young @Oregon	21 9 21	19 7
9/17 9/24 10/1 10/8	OACH: Harry Ande @Stanford Brigham Young @Oregon San Diego State	21 9 21 0	19 7 25
9/17 9/24 10/1 10/8 10/15	OACH: Harry Ande @Stanford Brigham Young @Oregon San Diego State @California	21 9 21 0 24	19 7 25 0
9/17 9/24 10/1 10/8 10/15 10/22	OACH: Harry Ande @Stanford Brigham Young @Oregon San Diego State @California @UTEP	21 9 21 0 24 0	19 7 25 0 35
9/17 9/24 10/1 10/8 10/15 10/22 10/29	OACH: Harry Ande @Stanford Brigham Young @Oregon San Diego State @California @UTEP @Pacific	21 9 21 0 24 0 35	19 7 25 0 35 38
9/17 9/24 10/1 10/8 10/15 10/22 10/29 11/5	OACH: Harry Ande @Stanford Brigham Young @Oregon San Diego State @California @UTEP @Pacific Idaho (HC)	21 9 21 0 24 0	19 7 25 0 35
9/17 9/24 10/1 10/8 10/15 10/22 10/29	OACH: Harry Ande @Stanford Brigham Young @Oregon San Diego State @California @UTEP @Pacific	21 9 21 0 24 0 35 21	19 7 25 0 35 38 7
9/17 9/24 10/1 10/8 10/15 10/22 10/29 11/5 11/12	OACH: Harry Ande @Stanford Brigham Young @Oregon San Diego State @California @UTEP @Pacific Idaho (HC) @Utah State	21 9 21 0 24 0 35 21 7	19 7 25 0 35 38 7 27

				1
	1967 (2-7)			
C	OACH: Harry Ande	rson		
9/16	@Arizona State	16	27	
9/30	@Stanford	14	28	
10/14	@West Texas State	14	28	
10/14 10/21	New Mexico (HC)	52	14	
	Pacific	52 14		
10/28			34	
11/4	#8-Wyoming	7	28	
11/11	@California	6	30	
11/18	@Fresno State	35	30	
11/25	@Brigham Young	8	67	
		166	286	
	1968 (3-7)			
C	OACH: Harry Ande	***		
	@Stanford	20	68	
9/21				
9/28	Fresno State	25	21	
10/5	@#18-California	0	46	
10/19	@New Mexico	55	24	
10/26	@San Diego State	6	48	
11/2	@Pacific	0	28	
11/9	Idaho	17	35	
11/16	Washington State (H	HC)		
	0	0	46	
11/23	@Arizona State	0	66	
11/30	Brigham Young	25	21	
11,00	Diigitaili Ioalig	148	403	
		110	100	
	1969 (2-8)			
(COACH: Joe McMul	len		
9/20	@#16-Stanford	21	63	
9/27	@Utah	7	42	
10/4	San Diego State	21	55	
10/11	@Oregon	36	34	
10/18	Arizona State	11	45	
10/25	@#16-Wyoming	7	16	
11/1	New Mexico (HC)	24	27	
11/8	@Brigham Young	3	21	
11/15	@California	7	31	
11/22	Pacific	15	12	
		152	346	
	1970 (2-9)			
	COACH: Joe McMu	llen		
9/12	UC Santa Barbara*	28	14	
9/19	@#4-Stanford	3	34	
9/26	@Arizona	29	30	
COAC	CH: DeWayne "Dew	ey″ I	King	
	APTAINS: Tony Jacl			
	Ivan Lippi			
10/3	CS Long Beach*	3	7	
10/10	@New Mexico	25	48	
10/17	@San Diego State*	6	32	
	@Pacific*	48	7	
10/24		40 9		
10/31	Utah (HC)		13	
11/7	@#12-Arizona State		46	
11/14	@California	28	35	
11/21	Fresno State*	19	27	
		208	293	

10/26 North Texas State

6 12 10/13 Idaho

12 12



Year-by-Year Scores (1971-1983)

	1971 (5-6-1)		
COA	CH: DeWayne "Dew	'ey" H	King
C	APTAINS: Dave Ch	aney,	
	Otis Cooper, Dave H		
9/18	@Fresno State	7	14
9/25 10/2	@California	10	34
$\frac{10}{2}$ $\frac{10}{8}$	@Houston CS Long Beach*	20 30	34 28
10/0 10/16	New Mexico	21	20
10/10 10/23	@Oregon	14	34
10/30	Pacific* (HC)	28	18
11/6	San Diego State*	45	7
11/13	@#10/10-Stanford	13	12
11/20	#9-Arizona State	6	49
11/27	@UC Santa Barbara*		10
PAS	SADENA BOWL (Pa	sadeı	na,
10/10	Calif.)	0	20
12/18	Memphis State	9	28
		249	261
	1972 (4-7)		
COA	CH: DeWayne "Dew	'ev" ŀ	King
9/9	Santa Clara	33	28
9/16	@#20-Stanford	0	44
9/23	@California	17	10
9/30	Fresno State*	21	23
10/7	@San Diego State*	12	23
10/21	@Pacific*	28	38
10/28	CS Long Beach* (H		
11 / 4	@Nour Mourico	35 14	8
11/4 11/11	@New Mexico	14 2	7 27
$\frac{11}{11}$	@Oregon @#11-Arizona State		51
11/10 11/25	@Hawai'i	14	28
11, 20	of the office of	197	287
	1973 (5-4-2)		
	COACH: Darryl Rog		
C I DT		-	
CAPT	AINS: Emmanuel A	-	rong,
	AINS: Emmanuel A Dale Knott	rmst	
9/8	AINS: Emmanuel A Dale Knott Santa Clara	rmst 14	12
9/8 9/15	AINS: Emmanuel A Dale Knott Santa Clara @Fresno State*	14 24	12 6
9/8	AINS: Emmanuel A Dale Knott Santa Clara	rmst 14	12
9/8 9/15 9/21	AINS: Emmanuel A Dale Knott Santa Clara @Fresno State* @CS Long Beach*	14 24 24	12 6 6
9/8 9/15 9/21 9/29 10/6	AINS: Emmanuel A Dale Knott Santa Clara @Fresno State* @CS Long Beach* @Stanford Pacific*	14 24 24 12 21	12 6 6 23
9/8 9/15 9/21 9/29	AINS: Emmanuel A Dale Knott Santa Clara @Fresno State* @CS Long Beach* @Stanford	14 24 24 12 21	12 6 23 21
9/8 9/15 9/21 9/29 10/6 10/13	AINS: Emmanuel A Dale Knott Santa Clara @Fresno State* @CS Long Beach* @Stanford Pacific* @#11-Arizona State Utah New Mexico	14 24 24 12 21 21 21 21 15	12 6 23 21 28
9/8 9/15 9/21 9/29 10/6 10/13 10/20	AINS: Emmanuel A Dale Knott Santa Clara @Fresno State* @CS Long Beach* @Stanford Pacific* @#11-Arizona State Utah	14 24 24 12 21 21 21 15 IC)	12 6 23 21 28 28 0
9/8 9/15 9/21 9/29 10/6 10/13 10/20 10/27 11/3	AINS: Emmanuel A Dale Knott Santa Clara @Fresno State* @CS Long Beach* @Stanford Pacific* @#11-Arizona State Utah New Mexico San Diego State* (F	14 24 24 12 21 21 21 21 5 21 15 HC) 27	12 6 23 21 28 28 0 27
9/8 9/15 9/21 9/29 10/6 10/13 10/20 10/27 11/3 11/10	AINS: Emmanuel A Dale Knott Santa Clara @Fresno State* @CS Long Beach* @Stanford Pacific* @#11-Arizona State Utah New Mexico San Diego State* (F @California	14 24 24 12 21 21 21 5 21 15 1C) 27 9	12 6 63 21 28 28 0 27 19
9/8 9/15 9/21 9/29 10/6 10/13 10/20 10/27 11/3	AINS: Emmanuel A Dale Knott Santa Clara @Fresno State* @CS Long Beach* @Stanford Pacific* @#11-Arizona State Utah New Mexico San Diego State* (F	14 24 24 12 21 21 21 21 5 21 15 4C) 27 9 23	12 6 6 23 21 28 28 0 27 19 3
9/8 9/15 9/21 9/29 10/6 10/13 10/20 10/27 11/3 11/10	AINS: Emmanuel A Dale Knott Santa Clara @Fresno State* @CS Long Beach* @Stanford Pacific* @#11-Arizona State Utah New Mexico San Diego State* (F @California	14 24 24 12 21 21 21 5 21 15 1C) 27 9	12 6 63 21 28 28 0 27 19
9/8 9/15 9/21 9/29 10/6 10/13 10/20 10/27 11/3 11/10	AINS: Emmanuel A Dale Knott Santa Clara @Fresno State* @CS Long Beach* @Stanford Pacific* @#11-Arizona State Utah New Mexico San Diego State* (F @California	14 24 24 12 21 21 21 21 5 21 15 4C) 27 9 23	12 6 6 23 21 28 28 0 27 19 3
9/8 9/15 9/21 9/29 10/6 10/13 10/20 10/27 11/3 11/10	AINS: Emmanuel A Dale Knott Santa Clara @Fresno State* @CS Long Beach* @Stanford Pacific* @#11-Arizona State Utah New Mexico San Diego State* (F @California	14 24 24 12 21 21 21 21 5 21 15 4C) 27 9 23	12 6 6 23 21 28 28 0 27 19 3
9/8 9/15 9/21 9/29 10/6 10/13 10/20 10/27 11/3 11/10 11/24	AINS: Emmanuel A Dale Knott Santa Clara @Fresno State* @CS Long Beach* @Stanford Pacific* @#11-Arizona State Utah New Mexico San Diego State* (F @California @Hawai'i 1974 (8-3-1) COACH: Darryl Rog	14 24 24 12 21 21 21 21 21 21 15 10 27 9 23 103 gers	12 6 6 23 21 28 28 0 27 19 3 173
9/8 9/15 9/21 9/29 10/6 10/13 10/20 10/27 11/3 11/10 11/24	AINS: Emmanuel A Dale Knott Santa Clara @Fresno State* @CS Long Beach* @Stanford Pacific* @#11-Arizona State Utah New Mexico San Diego State* (F @California @Hawai'i 1974 (8-3-1) COACH: Darryl Rog APTAINS: Clay Jack	14 24 24 12 21 21 21 21 21 21 15 10 27 9 23 103 gers	12 6 6 23 21 28 28 0 27 19 3 173
9/8 9/15 9/21 9/29 10/6 10/13 10/20 10/27 11/3 11/10 11/24	AINS: Emmanuel A Dale Knott Santa Clara @Fresno State* @CS Long Beach* @Stanford Pacific* @#11-Arizona State Utah New Mexico San Diego State* (F @California @Hawai'i 1974 (8-3-1) COACH: Darryl Rog APTAINS: Clay Jac Craig Kimball	14 24 24 12 21 21 21 15 1C) 27 9 23 193 gers kson,	12 6 6 23 21 28 28 0 27 19 3 173
9/8 9/15 9/21 9/29 10/6 10/13 10/20 10/27 11/3 11/10 11/24	AINS: Emmanuel A Dale Knott Santa Clara @Fresno State* @CS Long Beach* @Stanford Pacific* @#11-Arizona State Utah New Mexico San Diego State* (F @California @Hawai'i 1974 (8-3-1) COACH: Darryl Rog CAPTAINS: Clay Jacl Craig Kimball Santa Clara	14 24 24 12 21 21 15 17 9 23 193 gers kson, 47	12 6 6 23 21 28 28 0 27 19 3 173
9/8 9/15 9/21 9/29 10/6 10/13 10/20 10/27 11/3 11/10 11/24	AINS: Emmanuel A Dale Knott Santa Clara @Fresno State* @CS Long Beach* @Stanford Pacific* @#11-Arizona State Utah New Mexico San Diego State* (F @California @Hawai'i 1974 (8-3-1) COACH: Darryl Rog APTAINS: Clay Jac Craig Kimball Santa Clara Fresno State*	14 24 24 12 21 21 15 17 9 23 193 gers kson, 47 28	12 6 6 23 21 28 28 0 27 19 3 173 10 7
9/8 9/15 9/21 9/29 10/6 10/13 10/20 10/27 11/3 11/10 11/24	AINS: Emmanuel A Dale Knott Santa Clara @Fresno State* @CS Long Beach* @Stanford Pacific* @#11-Arizona State Utah New Mexico San Diego State* (F @California @Hawai'i 1974 (8-3-1) COACH: Darryl Rog APTAINS: Clay Jac Craig Kimball Santa Clara Fresno State* @#6-California	14 24 24 12 21 21 21 21 15 10 27 9 23 103 193 gers kson, 47 28 16	12 6 6 23 21 28 28 0 27 19 3 173
9/8 9/15 9/21 9/29 10/6 10/13 10/20 10/27 11/3 11/10 11/24 C 9/7 9/14 9/21 9/28	AINS: Emmanuel A Dale Knott Santa Clara @Fresno State* @CS Long Beach* @Stanford Pacific* @#11-Arizona State Utah New Mexico San Diego State* (F @California @Hawai'i 1974 (8-3-1) COACH: Darryl Rog APTAINS: Clay Jack Craig Kimball Santa Clara Fresno State* @#6-California @Stanford	rmstr 14 24 24 12 21 21 21 15 17 9 23 193 gers kson, 47 28 16 21	12 6 6 23 21 28 28 0 27 19 3 173 10 7
9/8 9/15 9/21 9/29 10/6 10/13 10/20 10/27 11/3 11/10 11/24	AINS: Emmanuel A Dale Knott Santa Clara @Fresno State* @CS Long Beach* @Stanford Pacific* @#11-Arizona State Utah New Mexico San Diego State* (F @California @Hawai'i 1974 (8-3-1) COACH: Darryl Rog APTAINS: Clay Jac Craig Kimball Santa Clara Fresno State* @#6-California	rmstr 14 24 24 12 21 15 15 15 10 27 9 23 193 gers kson, 47 28 16 21 C	12 6 6 23 21 28 28 0 27 19 3 173 10 7 7 17 21
9/8 9/15 9/21 9/29 10/6 10/13 10/20 10/27 11/3 11/10 11/24 C 9/7 9/14 9/21 9/28 10/5	AINS: Emmanuel A Dale Knott Santa Clara @Fresno State* @CS Long Beach* @Stanford Pacific* @#11-Arizona State Utah New Mexico San Diego State* (F @California @Hawai'i 1974 (8-3-1) COACH: Darryl Roy APTAINS: Clay Jacl Craig Kimball Santa Clara Fresno State* @#6-California @Stanford CS Long Beach* (H	rmstr 14 24 24 12 21 21 21 15 17 9 23 193 gers kson, 47 28 16 21	12 6 6 23 21 28 28 0 27 19 3 173
9/8 9/15 9/21 9/29 10/6 10/13 10/20 10/27 11/3 11/10 11/24 C 9/7 9/14 9/21 9/28	AINS: Emmanuel A Dale Knott Santa Clara @Fresno State* @CS Long Beach* @Stanford Pacific* @#11-Arizona State Utah New Mexico San Diego State* (F @California @Hawai'i 1974 (8-3-1) COACH: Darryl Rog APTAINS: Clay Jack Craig Kimball Santa Clara Fresno State* @#6-California @Stanford	rmstr 14 24 24 12 21 2 3 15 IC) 27 9 23 193 gers kson, 47 28 16 21 27 9 23 193 C) 27 27 28 16 27 27 27 27 27 23 193 C) 27 27 27 27 27 27 27 27 27 27	12 6 6 23 21 28 28 0 27 19 3 173 10 7 7 17 21

11/2	@Utah	24	6	
11/9	@Hawai'i	32	11	
11/16	<pre>@CS Fullerton*</pre>	49	8	
11/22	@Louisiana Lafaye	tte		
		25	22	
		323	199	
	1975 (9-2)			
	COACH: Darryl Ro PTAINS: Carl Ekerr			
CA	Proffitt, Ron Colli		ei	
Pacif	ic Coast Athletic As		tion	
i ucii	champion	socia		
9/13	Santa Clara	13	0	
9/20	@Oregon	5	0	
9/27	@#18-Stanford (Al	BC-TV	7)	
		36	34	
10/4	@California	24	27	
10/11	@CS Long Beach*	30	7	
10/18	Pacific* (HC)	41	13	
10/25	CS Fullerton*	41	7	
11/1	@Fresno State*	21	7	
11/8	New Mexico	29 31	20 7	
11/15	San Diego State* (ABC-TV)	51	/	
11/29	@Hawai'i	20	30	
11, 2,	of the office of	291	152	
	1976 (7-4)			
~ .	COACH: Lynn Sti			
	PTAINS: John Blair	-		
	awkins, Paul Koles ic Coast Athletic As			
r acii	champion	socia	1011	
9/4	Utah State	45	10	
9/11	Hawai'i	48	7	
9/18	<pre>@CS Fullerton*</pre>	20	0	
9/25	@Stanford (ABC-T	TV)		
		23	28	
10/2	@California	16	43	
10/9	@New Mexico	30	36	
10/16	CS Long Beach*	34	7	
10/23	Fresno State*	21	7	
10/30	Santa Clara (HC)	50	15	
11/6	@San Diego State*	17	30	
11/13	<pre>@Pacific*</pre>	50	30	
		354	213	
	1977 (4-7)			
	COACH: Lynn Sti	les		
CAPT	AINS: George Bead	ell, R	andy	
	Gill, James Richbu	ırg		
9/10	@Utah State	10	22	
9/17	@Washington	3	24	
9/24	CS Fullerton*	23	12	
10/1	@#17-California	3	52	
10/8	Santa Clara	44	22	
10/15	@CS Long Beach*	33	16 45	
10/22	<pre>@Fresno State* Pacific* (HC)</pre>	24 7	45 24	
10/29 11/5	Hawai'i	24	24 14	
$\frac{11}{5}$ $\frac{11}{12}$	@Stanford	24 26	14 31	
$\frac{11}{12}$	#16-San Diego Stat		37	
-, -				
	(ABC-TV)			
	(ABC-TV)	231	299	

1978 (7-5) COACH: Lynn Stiles CAPTAINS: Gil Martinez, Rayford Roberson, Ed Siegwart Pacific Coast Athletic Association			
0.10	champion		
9/9	Idaho	31	14
9/16	@Stanford	9	38
9/23	@#19-Colorado	7	22
9/30	Santa Clara (HC)	17	7
10/7	@Hawai'i	11	25
10/14	@Boise State	15	30
10/21	Fresno State*	26	16
10/28	@Utah State*	21	31
11/4	CS Fullerton*	30	21
11/11	@Pacific*	33	31
11/18	Montana	35	7
12/2	CS Long Beach*	24	6
12/2	C5 Long Deach	259	248
		239	240
	1070 ((1 1))		
	1979 (6-4-1)+		
~~	COACH: Jack Elw		ale
CA	PTAINS: Ed Luther,	Derri	ск
0.10	Martin	40	10
9/8	Utah State*	48	48
9/15	@Stanford	29	45
9/22	@California (ABC-'	ΓV)	
		10	13
9/29	@Arizona	18	38
10/6	CS Fullerton* (HC)	23	0
10/13	@Fresno State*	35	22
10/20	@Oregon State	24	14
10/27	@CS Long Beach*	53	42
11/10	Pacific*	32	31
11/16	Santa Clara	23	14
11/24	Central Michigan	32	34
11/24	Central Wildingan	327	301
+ – F	Record later changed action of the PCA	to 3-8	
	1980 (7-4) COACH: Jack Elw		
C	APTAINS: Rick Ras	snick,	
	Bill Benjamin		
9/6	Santa Clara	28	14
9/13	@Washington State		
	(ABC TV)	31	26
9/20	@Iowa State	6	27
10/4	@#15-Stanford	21	35
10/11	Fresno State* (HC)	26	14
10/18	CS Long Beach*	21	23
10/10 10/25	Idaho	32	10
	@#10/11-Baylor	30	22
11/1	@Pacific*	28	23
11/8			
11/8 11/15	CS Fullerton*	33	21
11/8	CS Fullerton* Utah State*	33 38	21 44

1981 (9-3) COACH: Jack Elway CAPTAINS: Max Hooper, Glen McClaran Pacific Coast Athletic Association champion			
9/5	UNLV	6	16
9/12	Santa Clara	41	7
9/19	@Stanford	28	6
9/26	@California (ABC-T	V) 27	24
10/3	@Fresno State* (ABC-TV)	65	33
10/17	CS Fullerton* (HC)	45	22
10/24	(ESPN)	45	23
10/24	@Utah State*	27	24
11/7	@#9-Arizona State	24	31
11/14	Pacific*	40	25
11/21	<pre>@CS Long Beach*</pre>	25	22
11/28	North Texas State CALIFORNIA BOV	28 VL	16
12/19	Toledo (ESPN)	25	27
12, 12	101040 (20114)	381	254
9/11 9/18	1982 (8-3) COACH: Jack Elw: NPTAINS: Gill Byrd, Clarkson, Bob Math @Oregon @Stanford (CBS-TV @Oregon State	Stev eny 18) 35	13 31
9/25	@Oregon State	17	13
10/2	@California (ABC-1		24
10/0	@CC Evillantars*	7	26
10/9	@CS Fullerton*	38	15
10/16	CS Long Beach*	21	22
10/23	Fresno State* (HC)	27	39
10/30	@UNLV*	48	14
11/6	Santa Clara	40	0
11/13	<pre>@Pacific*</pre>	31	0
11/20	Utah State*	49	26
	1983 (5-6)	331	199
	COACH: Jack Elwa	av	
C	APTAINS: Mike Ma	2	
	Jeff Petkevicius		
9/10	UNLV*	31	26
9/17	@California	9	30
9/24	@Stanford	23	10
10/1	Oregon	44	34
10/8	<pre>@Fresno State*</pre>	41	23
10/15	CS Fullerton* (HC)	11	20
10/22	@CS Long Beach*	18	9
11/5	@Utah State*	15	22
11/12	Pacific*	26	30
11/19	@Arizona State (Th		-
		17	24
11/26	Louisiana Lafayette	21	25
		256	253

10/26 Pacific*



Year-by-Year Scores (1984-1995)

	1984 (6-5)+		
	COACH: Claude Gil	bert	
	PTAINS: Terry McD		d,
	yn Goodmon, Bob F		
9/1	New Mexico State*		0
9/8	@UNLV*	15	30
9/15	@Arizona State	0	48
9/22	@Stanford	27	28
9/29	@California	33	18
$\frac{9}{29}$ 10/6	Utah State*	38	21
10/13	@CS Fullerton*	12	21
10/20	Louisiana Lafayette		35
10/27	Fresno State* (HC)		17
11/10	CS Long Beach*	42	7
11/17	<pre>@Pacific*</pre>	33	0
		260	225
+ - F	Record later changed		l by
	action of the PCA.	A	
	1985 (2-8-1)		
	COACH: Claude Gil	bert	
C	APTAINS: Jim Holli	inger	
	Bruce McAlvain		
8/31	@California	21	48
9/7	New Mexico State*		-
~ [*	mexico state	32	3
9/14	@Stanford	52 7	- 3 - 41
9/21	@Utah State*	32	35
10/3	CS Fullerton* (ESP)		
		18	20
10/12	<pre>@Fresno State*</pre>	17	37
10/19	@Arizona	0	41
10/26	Pacific* (HC)	34	26
11/2	@Oregon	13	35
11/7	@CS Long Beach*	22	37
11/7	0	~~	57
11/1/	(ESPN)	1(16
11/16	UNLV*	16	16
		212	339
	1986 (10-2) COACH: Claude Gil	bort	
	TAINS: John Aimon		(C
	lark, David Diaz-Inf		
C	-		
D 10	Wayne Woodard		
Pacif	ic Coast Athletic As	socia	tion
016	champion	1.4	01
9/6	Oregon	14	21
9/13	@Washington State		13
9/20	@Stanford	10	28
9/27	@California	35	14
10/4	#19/18-Fresno Stat	e* (H	C)
		45	41
10/11	Utah State*	38	28
10/18	@UNLV*	23	20
10/25	@Pacific*	44	15
10/25	@New Mexico State		7
11/8	@CS Fullerton*	48	24
11/15	CS Long Beach*	38	14
	ORNIA BOWL (Free		alif.)
12/13	Miami (Ohio) (ESF		
		37	7
		397	232

	1097 (10.2)						
	1987 (10-2) COACH: Claude Gill	bert					
С	APTAINS: Mike Bar	nard	,				
Ke	Kenny Jackson, Barry Kidney,						
	Mike Perez						
	West Conference cha Eastern Illinois	mpi 24					
9/5 9/12	@California	24 27	3 25				
9/12 9/19	@Oregon State	27 34	25 36				
9/26	@Stanford	24	17				
10/3	CS Fullerton* (HC)		19				
10/10	New Mexico State*		6				
10/17	@Fresno State*	20	16				
	(ESPN)						
10/24	UNLV* (ESPN)	48	24				
10/31	@Utah State*	24	14				
11/7	Pacific*	42	17				
11/14	@CS Long Beach*	44	16				
40 / -	CALIFORNIA BOW						
12/12	Eastern Michigan	27	30				
	(ESPN)	417	222				
		417	223				
	1988 (4-8)						
	COACH: Claude Gill	bert					
CAPT	TAINS: Richard John	son,	Ken				
Lu	ıtz, Scott Swall, Jay T	aylo	r				
9/3	@New Mexico State	*51	0				
9/10	Oregon State	27	41				
9/17	@Hawai'i	27	36				
9/24	@#17-Washington	31	35				
10/1	@California	14	21				
10/8	@Stanford	12	44				
10/15	@Pacific*	35	17				
10/22	Utah State* (HC)	36	31				
10/29	Fresno State	15	17				
11/5	CS Long Beach* @CS Fullerton*	13 13	34 58				
11/10	@C5 Fullerton	15	50				
11/12	@UNIV*	40	0				
11/12 11/19	@UNLV*	42	0				
		42 316	0 334				
11/19		316					
11/19	1989 (6-5)	316 bert	334				
11/19 C	1989 (6-5) COACH: Claude Gill APTAINS: Doug Ho George Muraoka	316 bert oker	334				
11/19 C 9/16	1989 (6-5) COACH: Claude Gill APTAINS: Doug Ho George Muraoka @Arizona State	316 bert oker 21	334 28				
11/19 C 9/16 9/23	1989 (6-5) COACH: Claude Gill APTAINS: Doug Ho George Muraoka @Arizona State Pacific*	316 bert oker 21 41	334 28 32				
11/19 0 0 0 0 0 0 0 0 0 0 0 0 0 0 0 0 0	1989 (6-5) COACH: Claude Gill APTAINS: Doug Ho George Muraoka @Arizona State Pacific* @Stanford	316 bert oker 21 41 40	334 28 32 33				
11/19 9/16 9/23 9/30 10/7	1989 (6-5) COACH: Claude Gill APTAINS: Doug Ho George Muraoka @Arizona State Pacific* @Stanford @California	316 bert oker 21 41 40 21	334 28 32 33 26				
11/19 9/16 9/23 9/30 10/7 10/14	1989 (6-5) COACH: Claude Gill APTAINS: Doug Ho George Muraoka @Arizona State Pacific* @Stanford @California @#2-Miami (Fla.)	316 bert oker 41 40 21 16	334 28 32 33 26 48				
11/19 9/16 9/23 9/30 10/7 10/14 10/21	1989 (6-5) COACH: Claude Gill APTAINS: Doug Ho George Muraoka @Arizona State Pacific* @Stanford @California @#2-Miami (Fla.) @CS Long Beach*	316 bert oker 41 40 21 16 21	334 28 32 33 26				
11/19 9/16 9/23 9/30 10/7 10/14	1989 (6-5) COACH: Claude Gill APTAINS: Doug Ho George Muraoka @Arizona State Pacific* @Stanford @California @#2-Miami (Fla.)	316 bert oker 41 40 21 16 21 HC)	334 28 32 33 26 48 10				
11/19 9/16 9/23 9/30 10/7 10/14 10/21 10/28	1989 (6-5) COACH: Claude Gill APTAINS: Doug Ho George Muraoka @Arizona State Pacific* @Stanford @California @#2-Miami (Fla.) @CS Long Beach* New Mexico State* (316 bert oker 21 41 40 21 16 21 HC) 34	334 28 32 33 26 48 10 6				
11/19 9/16 9/23 9/30 10/7 10/14 10/21 10/28 11/4	1989 (6-5) COACH: Claude Gill APTAINS: Doug Ho George Muraoka @Arizona State Pacific* @Stanford @California @#2-Miami (Fla.) @CS Long Beach* New Mexico State* (@#25-Fresno State*	bert oker 21 41 40 21 16 21 16 21 HC() 34 30	334 28 32 33 26 48 10 6 31				
11/19 9/16 9/23 9/30 10/7 10/14 10/21 10/28 11/4 11/11	1989 (6-5) COACH: Claude Gill APTAINS: Doug Ho George Muraoka @Arizona State Pacific* @Stanford @California @#2-Miami (Fla.) @CS Long Beach* New Mexico State* (@#25-Fresno State* @Utah State*	bert oker 21 41 40 21 16 21 HC) 34 30 33	334 28 32 33 26 48 10 6 31 7				
11/19 9/16 9/23 9/30 10/7 10/14 10/21 10/28 11/4 11/11 11/18	1989 (6-5) COACH: Claude Gill APTAINS: Doug Ho George Muraoka @Arizona State Pacific* @Stanford @California @#2-Miami (Fla.) @CS Long Beach* New Mexico State* (@#25-Fresno State* @Utah State* CS Fullerton*	bert oker 21 41 40 21 16 21 HC) 34 30 33 14	334 28 32 33 26 48 10 6 31 7 28				
11/19 9/16 9/23 9/30 10/7 10/14 10/21 10/28 11/4 11/11	1989 (6-5) COACH: Claude Gill APTAINS: Doug Ho George Muraoka @Arizona State Pacific* @Stanford @California @#2-Miami (Fla.) @CS Long Beach* New Mexico State* (@#25-Fresno State* @Utah State* CS Fullerton* UNLV*	bert oker 21 41 40 21 16 21 HC) 34 30 33	334 28 32 33 26 48 10 6 31 7				

	1990 (9-2-1)		
	COACH: Terry Sh	еа	
CA	PTAINS: Sheldon (v
Ch	Steve Hieber	cunic	<i>,</i>
	20th ranked by U.I	P.I.	
26th	ranked by Associat		ess
	West Conference ch		
9/1	Louisville	10	10
9/8	@#20-Washington	17	20
9/15	@Pacific*	28	14
9/22	@UNLV*	47	13
9/29	@Stanford	29	23
10/6	@California	34	35
10/13	CS Long Beach* (H	C)	
		46	29
10/20		34	27
11/3	CS Fullerton*	44	6
11/10	@New Mexico Stat	e*56	20
11/17	NR/#23-Fresno Sta	nte*	
		42	7
CA	LIFORNIA RAISIN	BOW	VL VL
	(Fresno, Calif.)		
12/8	Central Michigan	48	24
		435	228
	1991 (6-4-1)		
	COACH: Terry Sh		
	PTAINS: Maceo Ba		'
9/7	ris Clarke, Heshimu		
9/1 9/14	@#6-Florida @Minnesota	21 20	59 26
9/14 9/21	@CS Long Beach*	20 32	20 20
9/21 9/28	@Utah State*	32 23	20 7
$\frac{9728}{10/12}$			1
10/12	when wexico stat	39	13
10/19	Pacific*	64	47
10/15	@#10-California	20	41
$\frac{10}{20}$ 11/2	UNLV* (HC)	55	12
11/2	CS Fullerton*	35	7
$\frac{11}{16}$	Hawai'i	35	35
$\frac{11}{123}$		28	31
11,20	er resito state	372	298
		512	
	1992 (7-4)		
	COACH: Ron Turr	ner	
C	APTAINS: Nick Trai		;
	Anthony Washingt		
9/5	@#19-California	16	46
9/12	@Minnesota	39	30
9/19	Louisiana Lafayette	e 38	13
9/26	@#19-Stanford	13	37
10/3	@Wyoming	26	24
10/10	CS Fullerton* (HC)	49	3
10/24	@Utah State*	27	25
10/31	@UNLV*	31	35
11/7	Nevada*	39	35
11/14	@Pacific*	28	27
11/21	Nour Movico Stato*	24	24

1993 (2-9) **COACH: John Ralston** CAPTAINS: Jeff Garcia, Jim Singleton @Louisville 24 31 9/11 @#23-Stanford 28 31 9/18 Wyoming 25 36 @#20-California 13 46 10/2 @#15-Washington 17 52 10/16 @New Mexico State*52 13 10/23 Louisiana Tech* (HC)

9/4

9/25

		31	6
10/30	@Louisiana Laf	ayette*	
		13	24
11/6	@Nevada*	45	46
11/13	UNLV*	14	28
11/20	Pacific*	20	24
		282	337

1994 (3-8) COACH: John Ralston CAPTAINS: Dan Godfrey,				
, c	Patrick Walsh	iiiey,		
9/3	@Fresno State	13	45	
9/10	Baylor	20	54	
9/17	@Stanford	20	51	
9/24	Louisiana Lafayette	e* 31	28	
10/1	@California	0	55	
10/8	@#12-Washington	20	34	
10/22	Nevada* (HC)	10	42	
10/29	@UNLV*	10	23	
11/5	New Mexico State*	21	24	
11/12	@Louisiana Tech*	27	6	
11/19	@Pacific*	28	15	
		200	377	

1995 (3-8) **COACH:** John Ralston **CAPTAINS: Howard Butler,** Chris Hill

	Chills I hill		
9/2	Stanford	33	47
9/9	@#7-USC	7	45
9/16	Northern Illinois*	17	18
9/23	@California	7	40
9/30	Utah State	32	30
10/14	UNLV* (HC)	52	14
10/21	@San Diego State	20	49
10/28	Pacific*	30	32
11/4	@Arkansas State*	7	21
11/11	@New Mexico State*	38	37
11/18	@Nevada*	28	45
		271	378

11/21 New Mexico State* 24 34

330 309

Year-by-Year Scores (1996-2007)



COACH. John Raiston					
	CAPTAINS: Carl De	,			
	Eric Quarles, Joe Fur	low			
8/31	@Air Force*	0	45		
9/7	California	25	45		
9/14	@Stanford	2	25		
9/21	UTEP*	26	25		
9/28	@Washington State	16	52		
10/5	#25-Wyoming*	22	45		
10/12	@Fresno State*	18	28		
10/19	@Colorado State*	13	36		
11/2	San Diego State* (H	IC)			
	(ABC-TV)	20	49		
11/9	@Hawai'i*	38	17		
11/16	@#15-Washington	10	53		
11/23	UNLV*	31	28		
		221	448		
	1997 (4-7)				
	COACH: Dave Bald	win			
	CAPTAINS: Dan O'E)ell,			
	Eric Coughran				
9/6	@#17-Stanford	12	28		
9/13	Wisconsin	10	56		
9/20	@Wyoming*	10	30		
10/4	@Oregon State	12	26		
10/11	Colorado State*	20	55		
10/18	@UTEP*	10	7		
10/25	NR/#24-Air Force*	25	22		
	(ESPN2)				
11/1	Fresno State* (HC)	12	53		
11/8	@San Diego State*	21	48		
11/15	Hawai'i*	38	14		
11/22	@UNLV* (OT)	55	48		
		225	387		
	1998 (4-8)				
	COACH: Dave Bald	win			
CAPTAINS: James Hodgins,					
1	David Loverne, Lyle	West			
0/5	Octomford	25	22		

1996 (3-9)

COACH: John Ralston

David Loverne, Lyle West							
9/5	@Stanford	35	23				
9/12	Idaho	12	17				
9/19	@#22-Oregon	3	58				
9/26	New Mexico*	37	20				
10/3	@#10-Virginia	14	52				
10/10	Rice* (HC)	20	17				
10/17	@UTEP*	21	28				
10/24	@BYU*	43	46				
10/31	Utah*	17	49				
11/7	@Hawai'i*	45	17				
11/14	San Diego State*	6	34				
11/21	@Fresno State*	21	24				
		274	385				

	1999 (3-7)							
	COACH: Dave Bald	win						
	CAPTAINS: Chris Kasteler,							
Ron-Jon Acuna, Jeff Wucinich								
9/4	@Louisiana State	21	29					
9/11	@Colorado	35	63					
9/18	Saint Mary's (Calif.		3					
9/25	Tulsa*	34	10					
10/2	@Stanford	44	39					
10/9	@TCU*	0	42					
10/16	@Rice*	7	49					
10/23	SMU* (HC)	cano						
10/30	@UTEP*	26	42					
11/6	Hawai'i*	41	62					
$\frac{11}{20}$	@Fresno State*	12	63					
11/20	er testio state	258	402					
		250	402					
	2000 (7-5)							
	COACH: Dave Bald	win						
	TAINS: Sean Brewe		sev					
	lanc, Josh Parry, Nei							
9/2	@#1-Nebraska	13	49					
9/9	@Stanford	40	27					
9/16	Southern Utah	47	7					
9/23	@#9-USC	24	34					
9/30	Rice*	29	16					
10/7	@SMU*	35	10					
10/14	UTEP* (HC)	30	47					
10/21	@Nevada*	49	30					
10/28	@Hawai'i*	57	48					
10/20	#9/9-TCU* (ESPN2		24					
11/18	@Tulsa*	17	24					
11/10 11/25	Fresno State*	6	37					
11/20	Treate State	374	357					
		574	557					
	2001 (3-9)							
	COACH: Dr. Fitz H	611						
САР	TAINS: Patrick Batt		nris					
	e'esago, Casey Le B	,						
	Thompson, Deoncé		aker					
9/1	@USC	10	21					
9/8	@Colorado	15	51					
9/29	@Arizona State	15	53					
10/6	@Louisiana Tech*	20	41					
10/13	SMU* (HC)	17	24					
10/20	@UTEP*	40	28					
10/27	Tulsa*	63	27					
11/3	@Hawai'i*	10	34					
$\frac{11}{5}$ $\frac{11}{10}$	Nevada*	64	45					
11/10 11/17	@Boise State*	6	-15 56					
11/17	@#23-Fresno State*	21	40					
$\frac{11}{23}$ $\frac{12}{1}$	#12-Stanford	21 14	40 41					
14/1	#12-3tani0iu	¹⁴ 295	41 461					
		293	401					

	2002 (6-7)					2005 (3-8)				
	COACH: Dr. Fitz Hill				COACH: Dick Tomey					
C	APTAINS: Chip Kin				рт	AINS: Clarence Cur	-	ham		
	e LaHerran, Charles			Kinji Green, Brian Nunez,						
Lux	Tim Provost	, i uui	<i>cy</i> ,	l R		us Skillern, Ezekiel				
8/31	@Arkansas State	33	18	9/3		Eastern Washington		24		
-,	(Little Rock, Ark.)			9/10)	@Illinois	19	40		
9/7	@#14-Washington	10	34	9/24		@San Diego State	21	52		
9/14	@Stanford	26	63	10/1		Nevada* (ABC-TV)		30		
9/21	@Illinois	38	35	10/8		@Utah State*	17	24		
9/28	UTEP*	58	24	10/1		@Boise State*	21	38		
10/5	@SMU*	34	23	10/2		Hawai'i* (HC)	38	45		
10/12	@#5-Ohio State	7	50	10/2		@Louisiana Tech*	14	31		
10/19	@Nevada*	24	52	11/5		@#21-Fresno State*	7	45		
10/26	Boise State* (HC)	8	45	11/1		New Mexico State*	27	10		
11/2	@Hawai'i*	31	40	11/2		Idaho*	26	18		
11/9	Louisiana Tech*	42	30				248	357		
11/16	@Tulsa*	49	38							
11/23	Fresno State*	16	19							
		376	467			2006 (9-4)				
COACH: Dick Tomey										
					CA	PTAINS: Matt Cant		ae		
2003 (3-8)			Jacl	kso	n, Damaja Jones, Ja	mes J	ones			
COACH: Dr. Fitz Hill					or 32nd-ranked by A	-				
CAPT	TAINS: Joséph Haye	es, Ge	rald			Press				
Jon	es, Paul Okumu, Ne	il Par	ry,	9/2		@Washington	29	35		
F	hilip Perry, Scott R	islov,		9/9		Stanford	35	34		
LaN	/Ions Walker, Tuati	Wood	en	9/23	;	Cal Poly	17	7		
8/23	Grambling State	29	0	9/30)	San Diego State	31	10		
	(ESPN2)			10/1	4	Utah State* (HC)	21	14		
8/30	@Florida	3	65	10/2	21	@Nevada* (ABC-T	V) 7	23		
9/6	@Stanford	10	31	10/2	8	Louisiana Tech*	44	10		
9/18	Nevada*	30	42	11/4		@New Mexico State	e*31	21		
10/4	@Rice*	24	28	11/1	1	#14/13-Boise State	* 20	23		
10/11	SMU* (HC)	31	14	11/1	8	@Hawai'i*	17	54		
10/25	@Boise State*	14	77	11/2	5	@Idaho*	28	13		
11/1	Hawai'i*	10	13	12/2	2	Fresno State*	24	14		
11/8	@UTEP*	69	41			NEW MEXICO BO	WL			
11/15	@Fresno State*	7	41			(Albuquerque, N.M				
11/22	Tulsa*	32	34	12/2	3	New Mexico (ESPN) 20	12		
		259	386				324	270		
						aac= (= =)				
	2004 (2-9)					2007 (5-7)				
-	COACH: Dr. Fitz I				~	COACH: Dick Tom				
	APTAINS: Jerrell F			,		APTAINS: John Bo				
Lan	ce Martin, Sean Mc Dale Rogers	Nama	ra,	'	via	tt Castelo, Waylon I Adam Tafralis	rathe	er,		
9/4	@Stanford	3	43	9/1		@Arizona State	3	45		
9/4 9/18	Morgan State	3 47	43 28	9/1		@Kansas State	3 14	45 34		
9/18 9/25	@SMU*	47 13	28 36	9/8		@Stanford	14 0	34 37		
$\frac{9}{25}$ 10/2	Rice*	13 70	50 63	9/15		@Utah State*	23	20		
10/2 10/9	@Washington	6	21	9/22		UC Davis	23 34	20 14		
10/9	errasimigion	20	<u>_1</u>	10/2			34	17		

UTEP* (HC)

@Nevada*

11/13 #14-Boise State* (2OT)

(ESPN2)

28 46

20 38

24 42

49 56

24 34

28 62

312 469

10/23 @Hawai'i*

11/20 @Tulsa*

11/27 Fresno State*

10/30

11/6

Ruf	us Skillern, Ezekiel	Stap.	les		
/3	Eastern Washingtor	1 35 1	24		
/10	@Illinois	19	40		
/24	@San Diego State	21	52		
0/1	Nevada* (ABC-TV)	23	30		
0/8	@Utah State*	17	24		
0/15	@Boise State*	21	38		
)/22	Hawai'i* (HC)	38	45		
)/29	@Louisiana Tech*	14	31		
l/5	@#21-Fresno State*	7	45		
l/19	New Mexico State*	27	10		
1/26	Idaho*	26	18		
		248	357		
	2006 (9-4)				
	COACH: Dick Tom				
	PTAINS: Matt Cant				
	on, Damaja Jones, Jai				
Fied f	or 32nd-ranked by A	ssoc	iated		
	Press				
/2	@Washington	29	35		
/9	Stanford	35	34		
/23	Cal Poly	17	7		
/30	San Diego State	31	10		
0/14	Utah State* (HC)	21	14		
)/21	@Nevada* (ABC-TV	7)7	23		
0/28	Louisiana Tech*	44	10		
/4	@New Mexico State		21		
l/11	#14/13-Boise State*	20	23		
1/18	@Hawai'i*	17	54		
/25	@Idaho*	28	13		
2/2	Fresno State*	24	14		
	NEW MEXICO BOV	NL			
	(Albuquerque, N.M				
2/23	New Mexico (ESPN) 20	12		
		324	270		
	2007 (5-7)				
COACH: Dick Tomey					

COACH: Dick Tomey							
CAPTAINS: John Booker,							
Ma	tt Castelo, Waylon F	rathe	er,				
	Adam Tafralis						
9/1	@Arizona State	3	45				
9/8	@Kansas State	14	34				
9/15	@Stanford	0	37				
9/22	@Utah State*	23	20				
9/29	UC Davis	34	14				
10/6	Idaho (HC)*	28	20				
10/12	#16/16-Hawai'i* (C	DT)					
	(ESPN2)	35	42				
10/20	<pre>@Fresno State*</pre>	0	30				
11/3	@#21/22-Boise State	e* 7	42				
11/10	New Mexico State*	51	17				
11/17	@Louisiana Tech*	23	27				
11/24	Nevada*	27	24				
		245	352				



Year-by-Year Scores (2008-2013)

2010 (1-12)

2008 (6-6) COACH: Dick Tomey									
CAPTAINS: Coye Francies,									
Jarron Gilbert, Christopher Owens,									
	Justin Paysinger								
8/30	UC Davis	17	13						
9/6	@Nebraska	12	35						
9/13	San Diego State	35	10						
9/20	@Stanford	10	23						
9/27	@Hawai'i*	20	17						
10/11	Utah State (HC)*								
	(ESPNU)	30	7						
10/18	@New Mexico State		14						
10/24 #13/13-Boise State*									
	(ESPN2)	16	33						
11/1	@Idaho*	30	24						
11/8	Louisiana Tech*	0	21						
11/15	@Nevada*	17	41						
11/21	Fresno State*								
	(ESPN2)	10	24						
		224	259						
2009 (2-10)									
	COACH: Dick Tom	οv							
	CAPTAINS: Justin C	2							
	arl Ihenacho, Travis]								
	Patrick Perry		,						
9/5	@#4/4-USC (FSN)	3	56						
9/12	#17/17-Utah								
	(ESPNU)	14	24						
0/10	@Stanford	17	42						
9/19									
9/19 9/26		19	9						
	Cal Poly Idaho (HC)*								
9/26	Cal Poly	19	9						
9/26 10/10	Cal Poly Idaho (HC)*	19 25	9 29						
9/26 10/10 10/17	Cal Poly Idaho (HC)* @Fresno State*	19 25 21	9 29 41						
9/26 10/10 10/17 10/31	Cal Poly Idaho (HC)* @Fresno State* @#6/5-Boise State*	19 25 21 7	9 29 41 45						
9/26 10/10 10/17 10/31 11/8	Cal Poly Idaho (HC)* @Fresno State* @#6/5-Boise State* Nevada* (ESPN)	19 25 21 7 7	9 29 41 45 62						
9/26 10/10 10/17 10/31 11/8 11/14	Cal Poly Idaho (HC)* @Fresno State* @#6/5-Boise State* Nevada* (ESPN) @Utah State*	19 25 21 7 7 9	9 29 41 45 62 24						
9/26 10/10 10/17 10/31 11/8 11/14 11/21	Cal Poly Idaho (HC)* @Fresno State* @#6/5-Boise State* Nevada* (ESPN) @Utah State* Hawai'i* (OT)	19 25 21 7 7 9 10	9 29 41 45 62 24 17						

2010 (1-12)									
	OACH: Mike MacI	•							
9/4	@#1-Alabama	3	48						
9/11	@#11-Wisconsin								
	(ESPN)	14	27						
9/18	Southern Utah	16	11						
9/25	@#13-Utah	3	56						
10/2	UC Davis (HC)	13	14						
10/9	@#21/23-Nevada*								
	(ESPNU)	13	35						
10/16	#3-Boise State*	0	48						
10/23	Fresno State*	18	33						
10/30	@New Mexico State	* 27	29						
11/13	Utah State*	34	38						
11/20	@Hawai'i*	7	41						
11/27	Louisiana Tech*	38	45						
12/4	@Idaho* (OT)	23	26						
		209	451						
	2011 (5-7)								
	OACH: Mike MacI	-							
	APTAINS: Matt Fau								
Pom	pey Festejo, Duke Ił	nenac	ho,						
0.10	Fred Koloto								
9/3	@#6-Stanford	3	57						
9/10	@UCLA	17	27						
9/17	Nevada*	14	17						
9/24	New Mexico State*	34	24						
10/1	@Colorado State	38	31						
10/0	(ESPN3)								
10/8	@BYU (ESPNU)	16	29						
10/14									
	Hawai'i (HC)*	28	27						
	(ESPN)		27						
10/29	(ESPN) @Louisiana Tech*	28	27 38						
11/5	(ESPN) @Louisiana Tech* Idaho*	28 29	27 38 32						
11/5 11/12	(ESPN) @Louisiana Tech* Idaho* @Utah State*	28 29 33	27 38 32 34						
11/5 11/12 11/19	(ESPN) @Louisiana Tech* Idaho* @Utah State* Navy (ESPN3)	28 29 33 27	27 38 32 34 24						
11/5 11/12	(ESPN) @Louisiana Tech* Idaho* @Utah State*	28 29 33 27 27	27 38 32 34 24 24						
11/5 11/12 11/19	(ESPN) @Louisiana Tech* Idaho* @Utah State* Navy (ESPN3)	28 29 33 27	27 38 32 34 24						

2012 (11-2)									
COACH: Mike MacIntyre									
CAPTAINS: Noel Grigsby,									
	avis Johnson, Ryan	•••							
	David Quessenber		,						
24th	in the final BCS sta	andin	igs						
21st	ranked by Associat	ed Pr	ess						
21st	ranked by USA Tod	ay/ES	PN						
8/31	@#21-Stanford	17	20						
	(Pac-12 Network)								
9/8	UC Davis	45	13						
9/15	Colorado State	40	20						
	(ESPN3)								
9/22	@San Diego State	38	34						
9/29	@Navy	12	0						
	(CBS Sports Network)								
10/13	Utah State (HC)*	49	27						
10/20	@UTSA* (ESPN3)	52	24						
10/27	Texas State*	31	20						
11/3	@Idaho*	42	13						
11/10	@New Mexico State	e* 47	7						
11/17	BYU (ESPN2)	20	14						
11/24	Louisiana Tech*	52	43						
	(ESPN2)								
INTER	IM HEAD COACH	Ken	t Baer						
	MILITARY BOW	L							
	(Washington, D.C	. .)							
12/27	Bowling Green (ES	PN)							
		29	20						
		452	277						

	2013 (6-6) COACH: Ron Caragher								
	CAPTAINS: David Fa								
	Noel Grigsby, Ryan Jones,								
	Nicholas Kaspar, Travis Raciti,								
	Keith Smith								
8/29	Sacramento State	24	0						
9/7	@Stanford	13	34						
9/21	Minnesota (ESPN2)	24	43						
9/27	Utah State* (ESPN)	12	40						
10/5	@Hawai'i*	37	27						
10/12	@Colorado State*	34	27						
	(CBS Sports Networ	k)							
10/26	Wyoming (HC)	51	44						
11/2	@UNLV*	34	24						
11/9	San Diego State*	30	34						
	(CBS Sports Networ	k)							
11/16	@Nevada*	16	38						
	(ESPNU)								
11/22	Navy (3OT)								
	(ESPN2)	52	58						
11/29	Fresno State*	62	52						
	(CBS Sports Networ	k)							
(HC) –	Homecoming								
	erence game								
	tod Dross national rar	1							

- conference game
 Associated Press national ranking
 listed when applicable
 Coaches' poll national ranking listed
 second when applicable

Homecoming Games (46-29-2)

							0								
1933	San Francisco State	44	6	1956	Denver	26	35	1976	Santa Clara	50	15	1996	San Diego State	20	49
1934	Chico State	6	6	1957	Pacific	6	21	1977	Pacific	7	24	1997	Fresno State	12	53
1935	Humboldt State	25	6	1958	Fresno State	48	6	1978	Santa Clara	17	7	1998	Rice	20	17
1936	Humboldt State	0	20	1959	Wyoming	7	28	1979	CS Fullerton	23	0	1999	SMU	cancelled	
1937	Santa Clara	2	25	1960	Washington State	6	29	1980	Fresno State	26	14	2000	UTEP	30	47
1938	Redlands	21	6	1961	Arizona State	32	26	1981	CS Fullerton	45	23	2001	SMU	17	24
1939	Redlands	52	6	1962	New Mexico	13	25	1982	Fresno State	27	39	2002	Boise State	8	45
1940	Pacific	28	7	1963	Arizona State	19	21	1983	CS Fullerton	11	20	2003	SMU	31	14
1941	UC Santa Barbara	33	14	1964	Fresno State	26	14	1984	Fresno State	18	17	2004	UTEP	20	38
1942	San Diego State	26	0	1965	Pacific	52	21	1985	CS Fullerton	18	20	2005	Hawai'i	38	45
1946	Brigham Young	14	0	1966	Idaho	21	7	1986	Fresno State	45	41	2006	Utah State	21	14
1947	Pacific	0	14	1967	New Mexico	52	14	1987	CS Fullerton	46	19	2007	Idaho	28	20
1948	UC Santa Barbara	43	13	1968	Washington State	0	46	1988	Utah State	36	31	2008	Utah State	30	7
1949	Saint Mary's	40	13	1969	New Mexico	24	27	1989	New Mexico State	34	6	2009	Idaho	25	29
1950	Saint Mary's	18	6	1970	Utah	9	13	1990	CS Long Beach	46	29	2010	UC Davis	13	14
1951	Pacific	7	0	1971	Pacific	28	18	1991	UNLV	55	12	2011	Hawai'i	28	27
1952	Brigham Young	44	27	1972	CS Long Beach	35	8	1992	CS Fullerton	46	19	2012	Utah State	27	49
1953	Arizona State	20	35	1973	San Diego State	27	27	1993	Louisiana Tech	31	6	2013	Wyoming	51	44
1954	Fresno State	28	0	1974	CS Long Beach	27	17	1994	Nevada	10	42				
1955	Pacific	7	14	1975	Pacific	41	13	1995	UNLV	52	14				
				1				I							

Series Scores vs. 2014 Opponents



									F
				I		I		I	
	Dakota series	11/25/89	38-28 (Home – W)	11/14/41	0-0 (Away - T)		awai'i series	9/21/85	35-32 (Away - L)
Fir	rst Meeting	9/22/90	47-13 (Away – W)	12/26/42	6-0 (Away - L)	(36 g	games played)	10/11/86	38-28 (Home - W)
		11/2/91	55-12 (Home – W)	11/2/46	13-2 (Home - W)	San	José State 18	10/31/87	24-14 (Away - W)
		10/31/92	35-31 (Away – L)	11/27/47	21-20 (Away - L)	1	Hawai'i 17	10/22/88	36-31 (Home - W)
		11/13/93	28-14 (Home – L)	11/19/48	41-6 (Home - W)		Ties 1	11/11/89	33-7 (Away - W)
Au	ıburn series	10/29/94	23-10 (Away – L)	$\frac{11}{24}$	43-7 (Away - W)	C ₂	ncellations 1	10/20/90	34-27 (Home - W)
Fir	rst Meeting				. , .				
	0	10/14/95	52-14 (Home – W)	11/3/50	33-7 (Home - W)	12/4/36	13-8 (Away -W)	9/28/91	23-7 (Away - W)
		11/23/96	31-28 (Home – W)	10/6/51	32-6 (Away -W)	12/4/37	7-6 (Away - W)	10/24/92	27-25 (Away - W)
			5-48 (Away - W, OT)	10/10/52	40-6 (Home - W)	12/3/38	13-12 (Away - L)	9/30/95	32-30 (Home - W)
		11/2/13	34-24 (Away - W)	10/3/53	27-21 (Away - W)	12/16/41	Cancelled (Away)	10/8/05	24-17 (Away - L)
Min	nesota series			11/19/54	28-0 (Home - W)	9/23/55	34-0 (Home - W)	10/14/06	21-14 (Home - W)
((3 games)			11/18/55	28-0 (Away - L)	11/30/56	20-0 (Away - L)	9/22/07	23-20 (Away - W)
	linnesota 2	Wv	oming series	11/22/56	30-14 (Home - L)	11/30/57	12-0 (Away - W)	10/11/08	30-7 (Home - W)
	José State 1		(7 games)	11/16/57	13-6 (Away - L)	9/27/58	8-6 (Home - L)	11/14/09	24-9 (Away - L)
Jan	Jose State 1								
0/11/01			Vyoming 6	11/15/58	48-6 (Home - W)	10/3/59	44-14 (Home - W)	11/13/10	38-34 (Home - L)
9/14/91	20-26 (Away - L)	San	José State 2	10/17/59	40-14 (Away - W)	12/2/60	48-6 (Away - W)	11/12/11	34-33 (Away - L)
9/12/92	39-30 (Away - W)			11/11/60	27-12 (Home - L)	11/30/62	19-0 (Away - W)	10/13/12	49-27 (Home - L)
9/21/13	43-24 (Away - L)	11/7/59	28-7 (Home - L)	11/18/61	36-27 (Away - L)	11/25/72	28-14 (Away - L)	9/27/13	40-12 (Home - L)
		11/4/67	28-7 (Home - L)	11/10/62	20-14 (Home - L)	11/24/73	23-3 (Away - W)		
		10/25/69	16-7 (Away - L)	11/16/63	56-27 (Home - W)	11/9/74	32-11 (Away - W)		
		10/3/92	26-24 (Away - W)	11/21/64	26-14 (Home - W)	11/29/75	30-20 (Away - L)		
		9/18/93	36-25 (Home - L)	11/20/65	24-18 (Away - L)	9/11/76	48-7 (Home - W)	San Di	ego State series
Novada	series (27 games)					11/5/77	24-14 (Home - W)		37 games)
		10/5/96	45-22 (Home - L)	11/19/66	15-13 (Home - L)				José State 19
	Nevada 17	9/20/97	30-10 (Away - L)	11/18/67	35-30 (Away - W)	10/7/78	25-11 (Away - L)		Diego State 16
San	José State 8	10/26/13	51-44 (Home - W)	9/28/68	25-21 (Home - W)	9/17/88	36-27 (Away - L)		Ties 2
	Ties 2			11/21/70	27-19 (Home - L)	11/16/91	35-35 (Home - T)		Ties 2
1899	6-0 (L)			9/18/71	14-7 (Away - L)	11/9/96	38-17 (Away - W)	11 /00 /05	
1900	0-0 (T)			9/30/72	23-21 (Home - L)	11/15/97	38-14 (Home - W)	11/28/35	24-9 (Home -W)
1931	18-0 (Away - L)	N	lavy series	9/15/73	24-6 (Away - W)	11/7/98	45-17 (Away - W)	9/24/36	14-6 (Away - L)
11/5/32	0-0 (Home - T)		(3 games)	9/14/74	28-7 (Home - W)	11/6/99	62-41 (Home - L)	11/26/37	7-6 (Home - L)
10/27/34	10-0 (Home - W)		José State 2	11/1/75	21-7 (Away - W)	10/28/00	57-48 (Away - W)	10/29/38	14-0 (Away - W)
10/27/34 11/16/35		Jan		10/23/76		11/3/01		10/13/39	42-0 (Home - W)
	20-6 (Away - W)	11/10/11	Navy 1		21-7 (Home - W)		34-10 (Away - L)	10/11/40	10-0 (Home - W)
10/7/39	28-0 (Home - W)	11/19/11	27-24 (Home - W)	10/22/77	45-24 (Away - L)	11/2/02	40-31 (Away - L)	10/10/41	20-0 (Home - W)
11/30/40	30-7 (Home - W)	9/29/12	12-0 (Away - W)	10/21/78	26-16 (Home - W)	11/1/03	13-10 (Home - L)	11/8/42	26-0 (Home - W)
11/8/41	20-19 (Home - L)	11/21/13		10/13/79	35-22 (Away - W*)	10/23/04	46-28 (Away - L)		
9/24/48	39-0 (Home - L)	58	-52 (Home - L, 3OT)	10/11/80	26-14 (Home - W)	10/22/05	45-38 (Home - L)	11/16/46	6-0 (Away - W)
11/7/92	39-35 (Home - W)			10/3/81	65-33 (Away - W)	11/18/06	54-17 (Away - L)	10/25/47	32-7 (Away - W)
11/6/93	46-45 (Away - L)			10/23/82	39-27 (Home - L)		2-35 (Home - L, OT)	11/12/48	21-13 (Home - W)
10/22/94	42-10 (Home - L)			10/8/83	41-23 (Away - W)	9/27/08	20-17 (Away - W)	11/12/49	40-0 (Away - W)
11/18/95	45-28 (Away - L)	Color	do State series	10/27/84	18-17 (Home - W)		17-10 (Home - L, OT)	9/29/50	26-0 (Home - W)
								9/27/52	47-6 (Away -W)
11/21/00	49-30 (Away - W)		(7 games)	10/12/85	37-17 (Away - L)	11/20/10	41-7 (Away - L)	10/20/56	27-27 (Away - T)
11/10/01	64-45 (Home - W)		José State 4	10/4/86	45-41 (Home - W)	10/14/11	28-27 (Home - W)	10/19/57	46-0 (Home - W)
10/19/02	52-24 (Away - L)	Col	orado State 3	10/17/87	20-16 (Away - W)	10/5/13	37-27 (Away - W)	11/28/64	20-15 (Home - W)
9/18/03	42-30 (Home - L)			10/29/88	17-15 (Home - L)				
11/6/04	42-24 (Away - L)	10/7/61	14-0 (Home - W)	11/4/89	31-30 (Away - L)			10/8/66	25-0 (Home - L)
10/1/05	30-23 (Home - L)	11/7/64	14-3 (Away - L)	11/17/90	42-7 (Home - W)			10/26/68	48-6 (Away - L)
10/21/06	23-7 (Away - L)	10/19/96	36-13 (Away - L)	11/23/91	31-28 (Away - L)	Uta	h State series	10/4/69	55-21 (Home - L)
11/24/07	27-24 (Home - W)	10/11/97	55-20 (Home - L)	9/3/94	45-13 (Away - L)		36 games)	10/17/70	32-6 (Away - L)
11/15/08	41-17 (Away - L)	10/1/11	38-31 (Away - W)	10/12/96	28-18 (Away - L)		José State 20	11/6/71	45-7 (Home - W)
11/8/09	62-7 (Home - L)	9/15/12	40-20 (Home - W)	11/1/97	53-12 (Home - L)		tah State 15	10/7/72	23-12 (Away - L)
10./9/10	35-13 (Away - L)	$\frac{9}{12}$ $\frac{10}{12}$	34-27 (Away - W)	11/21/98	24-21 (Away - L)		Ties 1	11/3/73	27-27 (Home - T)
9/17/11		10/12/13	5+21 (11Way - W)	11/21/98			1105 1	10/19/74	40-14 (Away - L)
	17-14 (Home - L)				63-12 (Away - L)	0/00/40		11/15/75	31-7 (Home - W)
11/16/13	38-16 (Away - L)	_	a	11/24/00	37-6 (Home - L)	9/30/40	19-0 (Away - W)	11/6/76	30-17 (Away - L)
			to State series	11/23/01	40-21 (Away - L)	9/26/41	30-0 (Home - W)	12/3/77	37-34 (Home - L)
		(76 games)	11/23/02	19-16 (Home - L)	1/1/47	20-0 (Bowl - W)		
		Fre	sno State 38	11/15/03	41-7 (Away - L)	9/18/54	20-0 (Home - W)	10/21/95	49-20 (Away - L)
U	NLV series	San	José State 35	11/27/04	62-28 (Home - L)	9/16/55	13-0 (Away - W)	11/2/96	49-20 (Home - L)
(1	18 games)		Ties 3	11/5/05	45-7 (Away - L)	9/15/62	29-18 (Home - L)	11/8/97	48-21 (Away - L)
	José State 12	1921	14-2 (W)	12/2/06	24-14 (Home - W)	10/5/63	20-0 (Away - L)	11/14/98	34-6 (Home - L)
	UNLV 5	1925	23-7 (L)	10/20/07	30-0 (Away - L)	10/2/65	35-8 (Home - L)	9/24/05	52-21 (Away - L)
	Ties 1	1926	34-0 (L)	11/21/08	24-10 (Home - L)	11/12/66	27-7 (Away - L)	9/30/06	31-10 (Home - W)
	1100 1							9/13/08	35-10 (Home - W)
0/5/01	1(((11 1)	1927	10-7 (L)	10/17/09	41-21 (Away - L)	9/4/76	45-10 (Home - W)	9/22/12	38-34 (Away - W)
9/5/81	16-6 (Home – L)	1929	26-14 (W)	10/23/10	33-18 (Home - L)	9/10/77	27-7 (Away - L)	11/9/13	34-30 (Home - L)
10/30/82	48-14 (Away – W)	1930	27-12 (L)	11/26/11	27-24 (Away - W)	10/28/78	31-21 (Away - L)	11, 7, 10	51 55 (110HIC - E)
9/10/83	31-26 (Home – W)	1931	32-0 (L)	11/29/13	62-52 (Home - W)	9/8/79	48-48 (Home - T)		
9/8/84	14-0 (Away – W)	10/22/32	0-0 (Home - T)			11/22/80	44-38 (Home - L)		
11/16/85	16-16 (Home – T)	11/18/33	18-7 (Away - W)	* – game for	rfeited to Fresno	10/24/81	27-24 (Away - W)		
10/18/86	23-20 (Away – W)	11/3/34	7-7 (Home - T)		ference action	11/20/82	49-26 (Home - W)		
10/24/87	48-24 (Home – W)	11/24/39	42-7 (Home - W)			11/5/83	22-15 (Away - L)		
11/19/88	42-0 (Away – W)	$\frac{11}{24}$	14-7 (Away - W)			10/6/84	38-21 (Home - W)		
11, 17, 00	12 0 (1 in ay - 11)	11/10/10	117 (21way - 11)	I		10/0/01	50 21 (110me - W)	I	



Coaching Records

1893 James E. Addicott

1895 James E. Addicott

1898 James E. Addicott

1900 James E. Addicott

ADDICOTT (3.5 seasons) 6

W

0

0

4

5

2

1

1

2

3

0

1

2

1

4

5

13

3

2

1

6

5

60

11

5

7

L

2

0

1

2

3

6

0

5

5

10

6

4

5

6

5

2

22

3

3

7

13

0

4

3

5

4 2

1

0

19

1

3

4

2

Т

0

PCT.

.000

YEAR COACH

1946 Bill Hubbard

YEARCOACH

1899 Jess Woods

1900 Fielding Yost

1921 David Wooster

1922 David Wooster

1923 H.C. McDonald

1924 E.R. Knollin

1925 E.R. Knollin

1926 E.R. Knollin

1927 E.R. Knollin

1928 E.R. Knollin

KNOLLIN (5 seasons)

1929 Walter Crawford

1930 Walter Crawford

1931 Walter Crawford

CRAWFORD (3 seasons)

1932 Dudley S. DeGroot 7

1933 Dudley S. DeGroot 5

1934 Dudley S. DeGroot 3

1936 Dudley S. DeGroot 5

1937 Dudley S. DeGroot 11

1938 Dudley S. DeGroot 11

1939 Dudley S. DeGroot 13

WINKLEMAN (2 seasons)16

DeGROOT (8 seasons)

1940 Ben Winkleman

1941 Ben Winkleman

1942 Glenn Hartranft

1935 Dudley S. DeGroot

WOOSTER (2 seasons)



Dudley DeGroot



Ben Winkleman



Glenn Hartranft



Bill Hubbard



Bob Bronzan



Bob Titchenal









Dewey King

Darryl Rogers

Harry	Anderson	Joe
5		,

McMullen

164

2014 SAN JOSÉ STATE UNIVERSITY FOOTBALL

0	.000	1940	bill Hubbaru	9	1	1	.004
1	.000	1947	1947 Bill Hubbard		3	0	.750
1	.917	1948	Bill Hubbard	9	3	0	.750
-		1949	Bill Hubbard	9	4	0	.692
1	.643		BARD (4 seasons)	36	11	1	.761
1	.040	1100	DARD (4 Scusolis)	50	11	1	./01
1	.417	1950	Robert T. Bronzan	6	3	1	.650
3	.500	1951	Robert T. Bronzan	2	7	1	.250
		1952	Robert T. Bronzan	6	3	0	.667
0	1.000	1953	Robert T. Bronzan	4	4	1	.500
0	1.000	1954	Robert T. Bronzan	7	3	0	.700
0	.167	1955	Robert T. Bronzan	5	3	1	.611
1	.313	1956	Robert T. Bronzan	2	7	1	.250
			NZAN (7 seasons)	32	30	5	.515
1	.250		ALAIN (7 Seasons)	32	50	5	.515
0	.000	1957	Robert Titchenal	3	7	0	.300
0	.000	1958	Robert Titchenal	4	5	0	.444
0	.250	1959	Robert Titchenal	4	6	0	.400
0	.230	1960	Robert Titchenal	5	4	0	.556
		1961	Robert Titchenal	6	4	0	.600
1	.214	1962	Robert Titchenal	2	8	1	.227
0	.444	1963	Robert Titchenal	5	5	0	.500
1	.688	1964	Robert Titchenal	4	6	0	.400
2	.378		HENAL (8 seasons)	33	45	1	.400
			TILINAL (0 Seasons)	33	45	1	.424
1	.500	1965	Harry Anderson	5	5	0	.500
3	.437	1965	Harry Anderson	3	5 7	0	.300
0	.125	1966	Harry Anderson	2	7	0	.300
4	.348		Harry Anderson	2	7		
		1968	Harry Anderson			0	.300
2	.889	AND	ERSON (4 seasons)	13	26	0	.333
0	.556	10(0	T	0	0	0	200
4	.500	1969	Joe McMullen	2	8	0	.200
1	.500	1970	Joe McMullen	1	2	0	.333
0	.556	McM	ULLEN (1.33 season	s) 3	10	0	.231
1	.821	10-0	5 10		_		
0	.917	1970	Dewey King	1	7	0	.125
0	1.000	1971	Dewey King	5	6	1	.458
8	.736	1972	Dewey King	4	7	0	.364
0	.750	KINC	G (2.67 seasons)	10	20	1	.339
0	.917	1973	Darryl Rogers	5	4	2	.545
3	.591	1974	Darryl Rogers	8	3	1	.708
3	.761	1975	Darryl Rogers	9	2	0	.818
			ERS (3 seasons)	22	9	3	.691
0	.778		(0 00000000)			5	

W

9

L

1

Т

1

PCT.

.864

Coaching Records



YEAF	R COACH	W	L	Т	PCT.	
1976	Lynn Stiles	7	4	0	.636	
1977	Lynn Stiles	4	7	0	.364	
1978	Lynn Stiles	7	5	0	.583	
STIL	ES (3 seasons)	18	16	0	.529	
1979	Jack Elway	6	4	1	.591*	
1980	Jack Elway	7	4	0	.636	
1981	Jack Elway	9	3	0	.750	
1982	Jack Elway	8	3	0	.727	
1983	Jack Elway	5	6	0	.455	
ELWA	AY (5 seasons)	35	20	1	.634	
1984	Claude Gilbert	6	5	0	.545+	
1985	Claude Gilbert	2	8	1	.227	
1986	Claude Gilbert	10	2	0	.833	
1987	Claude Gilbert	10	2	0	.833	
1988	Claude Gilbert	4	8	0	.333	
1989	Claude Gilbert	6	5	0	.545	
GILB	ERT (6 seasons)	38	30	1	.558	
1990	Terry Shea	9	2	1	.792	
1991	Terry Shea	6	4	1	.591	
SHEA	A (2 seasons)	15	6	2	.696	
1992	Ron Turner	7	4	0	.636	
1993	John Ralston	2	9	0	.182	
1994	John Ralston	3	8	0	.273	
1995	John Ralston	3	8	0	.273	
1996	John Ralston	3	9	0	.250	
RALS	STON (4 seasons)	11	34	0	.244	
1997	Dave Baldwin	4	7		.364	
1998	Dave Baldwin	4	8		.333	
1999	Dave Baldwin	3	7		.300	
2000	Dave Baldwin	7	5		.583	
BALI	OWIN (4 seasons)	18	27		.400	

				_	
	R COACH	W	L	Т	PCT.
2001	Dr. Fitz Hill	3	9		.250
2002	Dr. Fitz Hill	6	7		462
2003	Dr. Fitz Hill	3	8		.273
2004	Dr. Fitz Hill	2	9		.182
HILL	(4 seasons)	14	33		.298
2005	Dick Tomey	3	8		.273
2006	Dick Tomey	9	4		.692
2007		5	7		.417
2008	Dick Tomey	6	6		.500
2009	Dick Tomey	2	10		.167
TOM	EY (4 seasons)	25	35		.417
2010	Mike MacIntyre	1	12		.077
2011	Mike MacIntyre	5	7		.417
2012	Mike MacIntyre	10	2		.833
	NTYRE (2 seasons)	16	21		.432
2012	Kent Baer	1	0		1.000
2013	Ron Caragher	6	6		.500
	0				
ALL-	TIME TOTALS	470	466	38	.502

* - record later changed to 3-8 by conference action
 + - record later changed to 7-4 by conference action



Lynn Stiles



Dave Baldwin



Jack Elway



Dr. Fitz Hill



Claude Gilbert



Dick Tomey



Terry Shea



Mike MacIntyre



Ron Turner



Kent Baer



John Ralston



Ron Caragher

www.sjsuspartans.com



Assistant Coaches History

Adama Klautan (2)	2011 12	Doughanty limmia (1)	2012	Vuilconian Putch (4)	1062 66	Outing Miles (2)	1976-78
Adams, Klayton (2) Alexakos, Steve (1)	2011-12 1995	Dougherty, Jimmie (1) Drevno, Tim (1)) 2013 1999	Krikorian, Butch (4)	1963-66	Quinn, Mike (3) Quinn, Tom (3)	1976-78
Allen, Keith (3)	2002-04	Dyer, George (1)	1999 1973	Landis, Tim (1)	2010	Quinit, Ioni (5)	1999-2001
Amaral, Bob (1)	1953	Dyei, Geoige (1)	1775	LaRussa, Andy (2)	2010	Rasnick, Rick (9)	1982-90
Anderson, Harry (6)	1959-64	Edwards, Herman (3)	1987-89	Laveroni, Bill (5)	1990-94	Rastovski, Dave (1)	1902-90
Arroyo, Marcus (3)	2006-08	Emanuel, Gary (1)	2007	Lee, Ronnie (2)	2001-02	Rea, Donnie (6)	1987-92
Arslanian, Paul (1)	2000-00	Erickson, Dennis (3)	1979-81	Lewis, Greg (1)	2001-02	Roche, Charlie (4)	2001-04
	2000	Literson, Dennis (5)	1777 01	Lindgren, Brian (1)	2013	Rodgers, Richard (2)	1995-96
Baer, Kent (5)	2008-12	Feldman, Marty (3)	1957-59	Littlejohn, R. Todd (1)	2000	nougers, nienara (2)	1770 70
Baldwin, Dave (4)	1980-83	Fipp, Dave (3)	2005-07	Loose, Robert (2)	1971-72	Sacks, Barry (3)	1998-2000
Bame, Damon (3)	1965-67	Flores, Mike (1)	1976	Lubick, Matt (2)	1997-98	Salave'a, Joe (2)	2009
Bergman, Craig (2)	1995-96	Fowler, Stu (1)	1953	Lunney, Barry (2)	2003-04	Seumalo, Joe (1)	2005
Bernardi, Gary (3)	2010-12	Fraley, Hank (1)	2013	Lynn, Ron (2)	1977-78	Shea, Terry (3)	1984-86
Bishop, Gil (3)	1936-38	Frease, Don (2)	1977-78			Skipper, Jim (2)	1977-78
Bostad, Bob (2)	1997-98			McMackin, Greg (5)	1979-83	Staab, Joe (1)	2013
Brennan, Brent (6)	2005-10	Gadd, Tom (2)	1993-94	McPherson, Walt (8)	1939-42,	Stewart, Brian (1)	1997
Bronzan, Bob (4)	1946-49	Gaskins, Wally (21)	1979-95,		1946-49	Strausser, Chris (2)	1995-96
Buckingham, Earl (4)	2001-04		1997-2000	Mackovic, John (2)	1969-70	Sullivan, Dick (8)	1973-76,
Buller, Ed (3)	1990-92	Gilbert, Claude (3)	1981-83	Malley, Terry (5)	2009-13		1979-82
Burns, Keith (6)	2004-09	Gillhamer, Mike (3)	1991-93	Mastro, Jim (1)	1996	Sumers, Dale (1)	1954
Burtnett, Leon (1)	1975	Godden, John (2)	1984-85	Margerum, Ken (5)	2005-09		
			1999-2000	Matthews, Larry (1)	1954	Theder, Roger (4)	1993-96
Camp, Charlie (2)	2005-06	Green, Kinji (3)	2008-10	Mannini, Dick (3)	1974-76	Thompson, Kenwick	
Capers, Dom (1)	1977	Grottkau, Bob (2)	1969-70	Mendonsa, Gibby (1)	1952	2001-04,	2006, 2013
Carter, Rubin (2)	1995-96	Gruneisen, Sam (1)	1986	Menges, Gene (17)	1952-68	Thornburg, Andy (2)	1993-94
Cardin, Randy (2)	1971-72	Guidici, Fred (2)	2012-13	Miskulin, George (1)	1954	Throckmorton, Todd	
Chagonjian, Archie (1)	1952			Moropoulos, Craig (3)	1992-94	Troxel, Lon (2)	1979-80
Church, Mike (2)	1995-96	Hagen, Steve (2)	1997-98	Morton, Steve (5)	2005-09		
Clark, Charles (3)	2010-12	Hamilton, Budgie (5)	1993-97	Murphy, Cal (1)	1973	Vogt, John (2)	1986-87
Colbert, Jim (1)	1973	Hammerschmidt, Jeff				(-)	
Coley, Max (4)	1955-58	Hartranft, Glenn (1)	1938	Nagel, Jim (2)	1976-77	Walsh, Jimmy (2)	1982-83
Cook, Rick (7)	1979-82,	Henke, Ed (1)	1965	Nash, Charles (8)	2001-05,	Warner, Pop (2)	1939-40
	1990-92	Henson, Dan (5)	1985-89		2007-09	Webb, John (5)	1964-68
Connelly, Bob (1)	2000	House, Jim (3)	1987-89	O D (1)	1004	Wells, Willard (3)	1973-75
Cuffe, Tom (1)	1952	Hubbard, Bill (7)	1936-42	Ogas, Ray (1)	1984	Wilkerson, Chris (3)	2002-04
Cureton, Tom (3)	1948-50	Ladreen Case (1)	1070	O'Quinn, Kyle (1)	2001	Williams, Donté (1)	2013
Derlineter Course (4)	10(0.72	Jackson, Cass (1)	1972	Ottmar, Dave (1)	1979	Williams, J.D. (1)	1999
Darlington, George (4) Davis, George (1)		Jeffcoat, Jim (2) Johnson, Johnny, Sr. (4	2011-12	Padilla, Bob (3)	1973-75	Williams, Jesse (2)	1998-99 2002-04
	1954 999-2001	Jones, Bob (4)	1960-63	Painter, Dwain (2)	1973-73 1971-72	Williams, Keith (3) Williams, Tom (2)	2002-04 2005-06
	2010-11	Jones, Edmund (1)	2003	Perry, Bill (7)	1950-56		2003-00 1947
DeFilippo, John (2) Delgado, Ken (5)	1988-92	Jones, James W. (1)	2003	Petrill, Larry (5)	1930-30 1984-86,	Williams, Walt (1) Winkler, Jim (2)	1999-2000
DeLuca, Joe (3)	1974-76	Joséph, Norman (2)	2013	Tetrin, Larry (5)	1991-92	Winter, Bud (5)	1947-51
DeMonner, Ron (4)	1977-78,	Joseph, Norman (2)	2001-02	Phillips, Russ (1)	1953	Winter, Dua (5)	1)4/ 51
	1993-94	Katella, Pete (1)	1977	Pitman, Jeff (1)	1997	Young, Bryant (1)	2010
Dolby, Mike (3)	1976-78	Kay, Doug (1)	1976	Pompa, Mike (2)	1984-85	ioung, Digunt (1)	2010
Doll, Kirk (1)	2011	Keele, Tom (3)	1966-68	Ponciano, Ron (1)	1997	(#) – seasons as an as	ssistant
Donadio, Tony (1)	1936	Kerr, Larry (4)	1980-83	Poole, Hampton (1)	1948	coach	
Dorazio, Dan (1)	1978	King, Dewey (2)	1969-70	Portal, DeWitt (5)	1937-41		
		0,					



Dom Capers Green Bay Packers



John DeFilippo Oakland Raiders



Dave Fipp Philadelphia Eagles



Mike Gilhammer Indianapolis Colts



Steve Hagen Cleveland Browns



Tom Quinn New York Giants



Jim Skipper Tennessee Titans

2014 SAN JOSÉ STATE UNIVERSITY FOOTBALL

Assistant Coaches History



Former San José State assistant coaches in 2014

Klayton Adams	University of Colorado	Ronnie Lee	University of Idaho defensive coordinator
	running backs/tight ends coach	Greg Lewis	University of Pittsburgh wide receivers coach
Marcus Arroyo	Tampa Bay Buccaneers quarterbacks coach	Brian Lindgren	University of Colorado
Kent Baer	University of Colorado		offensive coordinator
	defensive coordinator	Todd Littlejohn	New Mexico State University
Dave Baldwin	Colorado State University	,	wide receivers coach
	offensive coordinator	Matt Lubick	University of Oregon wide receivers coach
Gary Bernardi	University of Colorado offensive line coach	Barry Lunney	University of Arkansas tight ends coach
Bob Bostad	Tampa Bay Buccaneers offensive line coach	Ron Lynn	Stanford University director of
Brent Brennan	Oregon State University wide receivers coach		player development
Leon Burtnett	University of Montana safeties coach	Jim Mastro	Washington State University
Dom Capers	Green Bay Packers defensive coordinator		running backs coach
Charles Clark	University of Colorado safeties coach	Craig Moropoulos	Santa Barbara City College head coach
Bob Connelly	Oklahoma State University	Jeff Pitman	Boise State University strength &
2	offensive line coach		conditioning coach
Carl Dean	Bakersfield College offensive coordinator	Ron Ponciano	Citrus College head coach
John DeFilippo	Oakland Raiders quarterbacks coach	Tom Quinn	New York Giants special teams coordinator
Ken Delgado	Western Kentucky University	Charlie Roche	College of the Siskiyous head coach
0	defensive ends coach	Richard Rodgers	Carolina Panthers
Kirk Doll	East Carolina University		special teams coordinator
	special teams coordinator	Barry Sacks	University of New Mexico
Dan Dorazio	British Columbia Lions (CFL)		defensive line coach
	offensive line coach	Joe Salave'a	Washington State University
Tim Drevno	University of Southern California		defensive line coach
	offensive line coach	Joe Seumalo	Oregon State University
Gary Emanuel	Indianapolis Colts defensive line coach		defensive line coach
Dennis Erickson	University of Utah running backs coach	Jim Skipper	Tennessee Titans running backs coach
Dave Fipp	Philadelphia Eagles special teams	Brian Stewart	University of Maryland
	coordinator		defensive coordinator
Hank Fraley	Minnesota Vikings offensive line coach	Chris Strausser	University of Washington
Mike Gillhamer	Indianapolis Colts secondary coach		associate head coach
Steve Hagen	Cleveland Browns tight ends coach	Kenwick Thompson	Vanderbilt University
Jeff Hammerschmidt	Colorado State University special teams		outside linebackers coach
	coordinator	Todd Throckmorton	Missouri Western offensive coordinator
Jim Jeffcoat	University of Colorado defensive line coach	Chris Wilkerson	University of Chicago head coach
Doug Kay	Tampa Bay Storm (ARENA)	Jesse Williams	Ohio University defensive line coach
	defensive backs coach	J.D. WIlliams	Georgia State University secondary coach
Larry Kerr	Unversity of Northern Colorado	Keith Williams	Tulane University wide receivers coach
	defensive coordinator	Tom Williams	Wolfson High School head coach
Andy LaRussa	University of Colorado cornerbacks coach		
Bill Laveroni	Sacramento State offensive line coach		

Spartan assistants who later became major college or pro head coaches

Keith Allen	Southwest Baptist	Dennis Erickson	Idaho (1982-85, 2006),	Claude Gilbert	San José State (1984-89)
	(2007-2012)		Wyoming (1986),	Cass Jackson	Oberlin (1973-74),
Harry Anderson	San José State (1965-68)		Washington State		Morris Brown (1975-77),
Dave Baldwin	San José State (1997-00)		(1987-88), Miami (Fla.)		Southern (1978-80)
Bob Bronzan	San José State (1950-56)		(1989-94), Seattle (NFL)	Norman Joséph	Louisiana College (2004),
Leon Burtnett	Purdue (1982-86)		(1995-98), Oregon State		Mississippi College
Dom Capers	Carolina (NFL) (1995-98),		(1999-02), San Francisco		(2005-13)
-	Houston (NFL) (2002-05)		(NFL) (2003-04), Arizona	Doug Kay	Charlotte (ARENA) 1995,
Rubin Carter	Florida A&M (2005-07)		State (2007-11)		Carolina (ARENA)
Jim Colbert	C.W. Post (1980-82)	Marty Feldman	Oakland (AFL) (1961-62)		(2000-01), Columbus
Joe DeLuca	Saint Mary's (1984-85)	Don Frease	Memphis (ARENA)		(ARENA) (2006-08)
Herman Edward	sNew York Jets (2001-05),		(1995-96)	Dewey King	San José State (1970-72),
	Kansas City (2006-08)	Tom Gadd	Bucknell (1995-01)	, 0	Wheaton (1973-79)
	-				
		1			



Assistant Coaches History

Rensselear Polytechnic Institute (2011)

(1983-86), Illinois (1988-91), Texas (1992-97),

Wake Forest (1978-80), Kansas City

Spartan assistants who later became major college or pro head coaches

Tim Landis John Mackovic

Dick Mannini

Greg McMackin Bob Padilla



Dave Baldwin



Arizona (2001-03)

Hawaii (2008-11)

Saint Mary's (1977-84),

Fresno State (1978-79)

San Francisco State (1992-94)





Dwain Painter

Ron Ponciano

Rick Rasnick

Terry Shea

Jim Skipper

Northern Arizona (1979-81) Cal State Northridge (1998) Eastern Michigan (1995-99) San José State (1990-91), Rutgers (1996-00) San Francisco (USFL) (2001) Todd Throckmorton Fort Lewis (2000-03)



John Mackovic



Herman Edwards

Dennis Erickson

Marty Feldman

Greg McMackin

San José State alums who became college or pro head coaches

Bob Bronzan	San José State (1950-56)
	7 college seasons, 32-30-5
Steve DeBerg	Indiana (2004)
	1 ARENA season, 0-5
Claude Gilbert	San Diego State (1973-80),
	San José State (1984-89)
	14 college seasons, 99-56-3
Fred Guidici	Menlo College (2009-11)
	3 college seasons, 13-18
Bill Hubbard	San José State (1946-49)
	4 college seasons, 36-11-1
Cass Jackson	Oberlin (1973-74), Morris Brown (1975-77),
	Southern (1978-80)
	8 college seasons
Ron McBride	Utah (1990-2002), Weber State (2005-11)
	20 college seasons, 131-101-0
Rick Rasnick	Eastern Michigan (1995-99)
	5 college seasons, 20-34-0
	0

Al Saunders San Diego (1986-88) Bob Titchenal Dick Vermeil Dick Voris Virginia (1958-60) Bill Walsh

3 NFL seasons - 17-22-0, New Mexico (1953-55), San José State (1957-64) 11 college seasons, 45-61-2 UCLA (1974-75), Philadelphia (1976-82), St. Louis (1997-99), Kansas City (2001-05) 2 college seasons - 15-5-3 15 NFL seasons - 120-109 17 total seasons - 135-114-2 3 college seasons - 1-29-0 Stanford (1977-78, 92-94), San Francisco (NFL) (1979-88) 5 college seasons - 34-24-1 10 NFL seasons - 102-63-1 15 total seasons - 136-87-2



Bob Bronzan



Rick Rasnick



Steve DeBerg



Al Saunders



Fred Guidici





Bill Hubbard







Dick Voris



Ron McBride



Bill Walsh





2014 SAN JOSÉ STATE UNIVERSITY FOOTBALL



The First Time



A MODERN-ERA SPARTAN PLAYED IN 50 GAMES IN A CAREER:

Dominique Hunsucker played in 53 games during the 2006 through 2010 seasons. Hunsucker's 50th game was on October 30, 2010 at New Mexico State.

A PLAYER RUSHED FOR 200 OR

MORE YARDS IN A GAME: Harry Beck rushed for 209 yards versus Santa Clara on October 7, 1950... and by the opponent: Dick Bass of the College of the Pacific rushed for 226 yards on November 8, 1958.

A SPARTAN RUSHED FOR 1,000 OR MORE YARDS IN A SEASON: Rick Kane rushed for 1,144 yards and seven touchdowns on 210 carries in 1975.

A SPARTAN CAUGHT 10 OR MORE PASSES IN A GAME: Steve Cox caught 10 passes for 137 yards at Stanford on September 17, 1966.

A SPARTAN CAUGHT 50 OR MORE PASSES IN A SEASON: Steve Cox caught 54 passes for 653 yards and three touchdowns in 1966.

THREE SPARTANS CAUGHT 50 OR MORE PASSES IN A SEASON: Guy Liggins (72), Lafo Malauulu (56) and Kenny Jackson (51) had at least 50 receptions in 1986 regular-season play.

A SPARTAN CAUGHT 80 OR MORE PASSES IN A SEASON: Edell Shepherd caught 83 passes for 1,500 yards and 14 touchdowns in 2001.

A SPARTAN RUSHED FOR 100 OR MORE YARDS AND GAINED 100 OR MORE YARDS RECEIVING IN A GAME: Brandon Rutley rushed for 132 yards and two touchdowns and caught eight passes for 101 yards in the 27-24 win over Navy on November 19, 2011.

A SPARTAN RUSHED FOR 1,000 OR MORE YARDS AND CAUGHT 50 OR MORE PASSES IN A SEASON: Gerald Willhite rushed for 1,210 yards and caught 55 passes in 1980. Willhite was the second player in NCAA history to rush for at least 1,000 yards and catch 50 or passes in a season and did it in 1981, too.

A SPARTAN PASSED FOR 400 OR MORE YARDS IN A GAME: Steve DeBerg threw for 404 yards at the University of the Pacific in a 50-30 win on November 13, 1976.

A SPARTAN PASSED FOR 3,000 OR MORE YARDS IN A SEASON: Ed Luther threw for 3,049 yards and 20 touchdowns in 11 games in 1979.

A SPARTAN THREW FIVE OR MORE TOUCHDOWN PASSES IN A GAME: Steve Clarkson threw six touchdowns in the 65-33 win at Fresno State on October 3, 1981.

A SPARTAN THREW 50 OR MORE-TOUCHDOWN PASSES IN A CAREER: Craig Kimball threw 50 touchdown passes during the 1972 through 1974 seasons.

A SPARTAN COMPLETED AT LEAST 60 PERCENT OF HIS PASSES IN A SEASON: Danny Holman completed 61.5 percent (160-of-260) of his passes in the 1966 season.

A SPARTAN CAUGHT 100 OR MORE PASSES IN A CAREER: Ike McBee caught 106 passes for 1,571 yards and eight TDs from 1972 through 1974.

A SPARTAN GAINED 1,000 OR MORE RECEIVING YARDS IN A CAREER: Mack Burton gained 1,025 yards and scored 10 touchdowns on 72 receptions during the 1959 through 1961 seasons.

A SPARTAN GAINED 2,000 OR MORE RECEIVING YARDS IN A CAREER: Stacey Bailey gained 2,223 yards and scored 13 touchdowns on 123 receptions during the 1978 through 1981 seasons.

A SPARTAN SCORED A TOUCH-DOWN AT LEAST THREE DIFFERENT WAYS IN A GAME: Chandler Jones scored on a run, a fumble recovery and a pass reception in the 28-27 win over Hawai'i on October 14, 2011.

A SPARTAN THREW A TOUCHDOWN PASS AND SCORED AT LEAST TWO DIFFERENT WAYS IN A GAME:

Charles Pauley threw a 6-yard TD pass, scored on a 16-yard run and returned a kickoff 98 yards for a score in a 58-24 win over UTEP on September 28, 2002.

A SPARTAN SCORED A TOUCH-DOWN AT LEAST FIVE DIFFERENT WAYS IN A CAREER: Walt Roberts scored touchdowns rushing, receiving, on a kickoff return, by interception and by punt return during his three seasons spanning 1961 through 1963.

TWO CONSECUTIVE SAN JOSÉ STATE TOUCHDOWNS WERE ON PLAYS OF 90 OR MORE YARDS: In the September 18, 2003 game with Nevada, Gerald Jones returned an interception 99 yards at the end of the second quarter. The first time San José State gained possession in the second half, Trestin George returned the kickoff 99 yards for a touchdown in a 42-30 loss.

SAN JOSÉ STATE SCORED 50 OR MORE POINTS AGAINST A COL-LEGE OPPONENT: San José State defeated Pepperdine, 61-6, on October 9, 1948.

SAN JOSÉ STATE SCORED 70 OR MORE POINTS AGAINST A COL-LEGE OPPONENT: San José State defeated Rice, 70-63, on October 2, 2004.



SAN JOSÉ STATE SCORED A DEFEN-SIVE EXTRA POINT: San José State earned two points when Duke Ihenacho picked up a blocked PAT and ran into the end zone in the 28-27 win over Hawai'i on October 14, 2011.

SAN JOSÉ STATE PLAYED IN AN OVERTIME GAME: San José State defeated UNLV, 55-48, on November 2, 1997.

SAN JOSÉ STATE FINISHED A SEA-SON RANKED IN THE BCS STAND-INGS: San José State was listed 24th in the 2012 Bowl Championship Series standings.

SAN JOSÉ STATE FINISHED A SEA-SON RANKED IN THE NATIONAL POLLS: San José State was ranked 21st in the final 2012 Associated Press and USA Today/ESPN coaches polls.



A PLAYER RUSHED FOR 200 OR MORE YARDS IN A GAME: De'Leon Eskridge (28 for 217 yards and three TDs) as the Spartans beat Louisiana Tech, 52-43, on November 24, 2012... and by the opponent: Navy quarterback Keenan Reynolds (36 for 240 and seven TDs) as Navy defeated San Jose State, 58-52 in three overtimes, on November 22, 2013.

TWO OR MORE TEAMMATES RUSHED FOR 100 OR MORE YARDS IN A GAME: Lamar Ferguson (10 for 196 yards and one TD) and Jarmar Julien (10 for 126 yards and four TDs) as the Spartans beat Tulsa, 63-27, on October 27, 2001... and by the opponent: Quarterback Mitch Leidner (24 for 151 and four TDs) and running back David Cobb (25 for 125 and two TDs) when Minnesota defeated the Spartans, 43-24, on September 21, 2013.

A PLAYER CAUGHT 10 OR MORE PASSES IN A GAME: Tyler Winston (10 for 164 yards and one TD) and Kyle Nunn (10 for 160 yards and two TDs) as the Spartans beat #16-Fresno State, 62-52, on November 29, 2013... and by the opponent: Davante Adams (13 for 264 yards and three TDs) and Isaiah Burse (10 for 96 yards and one TD) of Fresno State in the Spartans' 62-52 win over the Bulldogs on November 29, 2013.

A RECEIVER GAINED AT LEAST 200 YARDS IN A GAME: Kevin Jurovich (10 for 233 yards and two TDs) in a 51-17 win over New Mexico State on November 10, 2007... and by the opponent: Davante Adams (13 for 264 yards and three TDs) in the Spartans' 62-52 win over Fresno State on November 29, 2013.

TWO OR MORE TEAMMATES GAINED AT LEAST 100 RECEIVING YARDS IN A GAME: Chandler Jones (8 for 146 yards and three TDs), Tyler Winston (10 for 164 yards and one TD) and Kyle Nunn (10 for 160 yards and two TDs) as the Spartans beat Fresno State 62-52 on November 29, 2013... **and by the opponent:** Quinton Patton (10 for 125 yards and two TDs) and Myles White (7 for 126 and one TD) as San José State defeated Louisiana Tech, 52-43, on November 24, 2012.

THREE TEAMMATES GAINED AT LEAST 100 RECEIVING YARDS IN A

GAME: Chandler Jones (8 for 146 yards and three TDs), Tyler Winston (10 for 164 yards and one TD) and Kyle Nunn (10 for 160 yards and two TDs) as the Spartans beat #16-Fresno State, 62-52, on November 29, 2013... **and by the opponent:** Ryan Grice-Mullen (14 for 175 yards and one TD), Davone Bess (12 for 140 and one TD) and Jason Rivers (12 for 138 and one TD) in a 42-35 overtime loss to Hawai'i on October 12, 2007.

A PASSER COMPLETED 35 OR MORE PASSES IN A GAME: David Fales completed 37-of-45 passes without an interception and six TDs in a 62-52 win over Fresno State on November 29, 2013...and by the opponent: Derek Carr (38-of-50 with one interception and six TDs) in San José State's 62-52 win on November 29, 2013.

A PASSER PASSED FOR 400 OR MORE YARDS IN A GAME: David Fales threw for 547 yards on 37-of-45 passing without an interception and six TDs in a 62-52 win over Fresno State on November 29, 2013.....and by the opponent: Derek Carr (519 yards, one INT and six TDs) in San José State's 62-52 win over Fresno State on November 29, 2013.

AN INTERCEPTION WAS RETURNED FOR A TOUCHDOWN: Bené Benwikere (47 yards) in a 42-13 win at Idaho on November 3, 2012...and by the opponent: Jay Dudley (36 yards) as Louisiana Tech defeated San José State, 38-28, on October 29, 2011.

MORE THAN ONE INTERCEPTION IN GAME WAS RETURNED FOR A TOUCHDOWN: Kyle Flynn (90 yards) and Duke Ihenacho (43 yards) in a 31-14 win at New Mexico State on October 18, 2008...and by the opponent: Nate Kvamme (17 and 57 yards) as Colorado State defeated San José State, 55-20, on October 11, 1997.

A PLAYER INTERCEPTED TWO OR MORE PASSES IN A GAME: Bené Benwikere intercepted three passes in a 52-43 win over Louisiana Tech on November 24, 2012...and by the opponent: Ryan Williams of Louisiana Tech intercepted two passes in the Bulldogs' 45-38 win on November 27, 2010.

A SPARTAN RETURNED AN INTER-CEPTION FOR A TOUCHDOWN IN CONSECUTIVE GAMES: Duke Ihenacho on 43-yard returns against Utah State and New Mexico State in 2008.

A PUNT WAS RETURNED FOR A TOUCHDOWN: Dwight Lowery (84 yards) in a 42-35 overtime loss to Hawai'i on October 12, 2007...and by the opponent: Phillip Livas (88 yards) for Louisiana Tech in a 45-38 win over San José State on November 27, 2010.

A BLOCKED PUNT RESULTED IN A SPARTAN TOUCHDOWN: Patrick Perry blocked a punt and Jeff Clark picked up the loose ball and returned it 2 yards in the fourth quarter of the Spartans' 31-21 win at New Mexico State on November 4, 2006.

A BLOCKED PUNT RESULTED IN AN OPPONENT TOUCHDOWN: Reggie Topps picked up a blocked punt and ran 10 yards for a Utah touchdown in the Utes' 56-3 win on September 25, 2010.

A KICKOFF WAS RETURNED FOR A SPARTAN TOUCHDOWN: Tyler Ervin returned a kickoff 92 yards in the Spartans' 52-24 win over UTSA on October 20, 2012.

A KICKOFF WAS RETURNED BY AN OPPONENT FOR A TOUCHDOWN: Chris Owusu returned the opening kickoff 94 yards in Stanford's 42-17 win over San José State on September 19, 2009.

A FUMBLE RESULTED IN A SPARTAN TOUCHDOWN: Bené Benwikere picked up a fumble by quarterback Andrew Manley and ran 37 yards for a touchdown in the second quarter of a 47-7 win over New Mexico State on November 10, 2012.

A FUMBLE RESULTED IN AN OPPO-NENT TOUCHDOWN: UTSA's Steven Kurfehs picked up a San José State fumble and ran 50 yards for a touchdown, but the Spartans defeated the Roadrunners, 52-24, on October 20, 2012.

A PLAYER SCORED THREE OR MORE TOUCHDOWNS IN A GAME:

Chandler Jones caught eight passes for 146 yards and three TDs in a 62-52 win over Fresno State on November 29, 2013...**and by the opponent:** Fresno State's Davante Adams caught three touchdown passes in San José State's win over the Bulldogs on November 29, 2013.

A SPARTAN SAFETY WAS SCORED:

San José State scored a safety when Bené Benwikere blocked a punt by Bowling Green punter Brian Schmiedebusch out of the end zone in a 29-20 win in the Military Bowl on December 27, 2012.

AN OPPONENT SAFETY WAS

SCORED: Brigham Young scored a safety when quarterback Matt Faulkner was tackled in the end zone in the Spartans' 29-16 loss to BYU on October 8, 2010.

TWO BROTHERS SCORED IN THE SAME SAN JOSÉ STATE GAME: James Callier, Jr., caught a 2-point conversion pass and James T. Callier caught an 8yard touchdown pass in the Spartans' 31-21 win at New Mexico State on November 4, 2006.

A PLAYER KICKED THREE OR MORE FIELD GOALS: Austin Lopez kicked field goals of 47, 44 and 50 yards in a 38-16 loss at Nevada on November 16, 2013...and by the opponent: Utah State's Nick Diaz kicked field goals of 24, 45, 24 and 21 yards when Utah State beat San Jose State, 40-12, on September 27, 2013.

A SPARTAN LED THE NATION IN A STATISTICAL CATEGORY AT THE END OF A SEASON: Keith Smith was the national leader in total tackles in 2013. He was credited with 159 tackles and a 13.2 per game average.

A DEFENSIVE EXTRA-POINT WAS SCORED IN A SAN JOSÉ STATE

GAME: San José State scored a defensive extra point when Travis Johnson blocked a fourth-quarter Hawai'i extra-point kick attempt and teammate Duke Ihenacho ran with the loose ball into the end zone in the 28-27 Spartan win on October 14, 2011.

The Last Time





Nick Gilliam made a 37-yard field goal on the final play of the game in San José State's 38-35 victory over Illinois in 2002.

MORE THAN 60 POINTS WERE SCORED BY ONE TEAM: The Spartans scored 62 points in the 62-52 win over Fresno State on November 29... and by the opponent: Nevada scored 62 points in a 62-7 victory over San José State on November 8, 2009.

MORE THAN 100 POINTS WERE SCORED IN A SAN JOSÉ STATE GAME: San José State and Fresno State combined for 114 points in a 62-52 Spartan victory on October 2, 2004. There are 10 times in school history in which 100 or more points were scored in a football game.

SAN JOSÉ STATE SCORED 28 OR MORE POINTS IN A QUARTER: The Spartans scored 28 points in the first quarter of the 52-24 win over UTSA on October 20, 2012.

THE OPPONENT SCORED 28 OR MORE POINTS IN A QUARTER: Utah scored 28 points in the second quarter of a 56-3 win over the Spartans on September 25, 2010.

SAN JOSÉ STATE OVERCAME A DEFICIT OF 14 OR MORE POINTS TO WIN: San José State erased a 16-point first quarter deficit to defeat Wyoming ,51-44, at home on October 26, 2013.

THE OPPONENT OVERCAME A DEFICIT OF 14 OR MORE POINTS TO WIN: San José State led Idaho, 20-0, in the second quarter, but lost, 32-29, on November 5, 2011. SAN JOSÉ STATE WON A GAME ON THE FINAL PLAY: Placekicker Nick Gilliam booted a 37-yard field goal as San José State defeated Illinois, 38-35, on September 21, 2002.

SAN JOSÉ STATE LOST A GAME ON THE FINAL PLAY: New Mexico State wide receiver Taveon Rogers caught an 8yard pass from quarterback Matt Christian as the Aggies defeated the Spartans, 29-27, on October 30, 2010.

A SHUTOUT WAS RECORDED: San José State shut out Sacramento State, 24-0, on AUgust 29, 2013... and by the opponent: Boise State blanked the Spartans, 48-0, on October 16, 2010.

SAN JOSÉ STATE DEFEATED A NATIONALLY-RANKED OPPONENT: San José State defeated #16-ranked Fresno State, 62-52, on November 29, 2013.

THE SPARTANS PLAYED AN OVER-TIME GAME: The Spartans lost to Navy, 58-52 in triple-overtime, at home on November 22, 2013.

THE SPARTANS HAD A WINNING SEASON: The Spartans had an 11-2 record in 2012.

THE SPARTANS WENT TO A BOWL GAME: The Spartans beat Bowling Green, 29-20, in the Military Bowl on December 27, 2012.





The San José State University football team has played its home games in Spartan Stadium since 1933. The Spartans won the first football game played in the stadium, 44-0, over San Francisco State, on October 7. Since then, the Spartans have played 371 games over 77 seasons. The team's 100th win in the stadium came on October 21, 1967, against New Mexico, 52-14. The 200th victory occurred in 2005. SJSU's home field record is 229-132-17 entering the 2014 season.

Spartan Stadium currently seats 30,456 for football. Every seat puts the spectator either close to or right on top of the action. Two stadium expansions and renovations in the 1980's increased the seating capacity from 18,000 to over 30,000.

A FieldTurf surface replaced natural grass in 2009. Two new scoreboards - one on the East side and a state-of-the-art videoboard were installed in 2011.

The multi-purpose facility is the site of the school's annual commencement ceremony. Concerts, professional and collegiate soccer, religious convocations, band competitions and high school football games also take place at Spartan Stadium.

Five Silicon Valley Football Classics were held in Spartan Stadium. Air Force in 2000, Michigan State in 2001, Fresno State in 2002, UCLA in 2003 and Northern Illinois in 2004 were bowlgame winners. The 1999 Women's World Cup and 1999 NCAA Women's College Cup soccer events attracted record-setting crowds.

The largest attendance at a home football game was a 31,681 sellout crowd at the 2003 win over Grambling State. The game marked the first time under the current stadium configuration that San José State had a "sellout" prior to game day.

The largest crowd to attend any event in the stadium was estimated at 37,000 for a ZZ Top music concert.


LARGEST SPARTAN STADIUM FOOTBALL CROWDS

DATE **OPPONENT** ATTEND SCORE August 23, 2003 Grambling State 31,681 29-0 (W) November 17, 1990 Fresno State 31,218 42-7 (W) September 9, 2006 Stanford 29,321 35-34 (W) September 2, 1995 Stanford 28,467 47-33 (L) October 4, 1986 Fresno State 28,158 45-41 (W) November 15, 1986 CS Long Beach 27,786 38-14 (W) October 24, 2008 Boise State 26,258 33-16 (L) November 19, 2011 Navy 25,114 27-24 (W) October 14, 2011 Hawai'i 24,643 28-27 (W) November 21, 2008 Fresno State 24,384 24-10 (L) September 12, 2009 Utah 24-14 (L) 23,684 November 29, 2013 Fresno State 62-52 (W) 23,574 November 20, 1971 Arizona State 23,500 49-6 (L) September 6, 1986 Oregon 23,115 21-14 (L) Wisconsin 56-10 (L) September 13, 1997 23,042 California 45-25 (L) September 7, 1996 22,647 December 2, 2006 Fresno State 22,235 24-14 (W) November 11, 2006 Boise State 21,742 23-20 (L) October 29, 1988 Fresno State 21,367 17-15 (L) October 15, 1983 CS Fullerton 21,318 20-11 (L) October 23, 1982 Fresno State 21,302 39-27 (L) October 17, 1981 CS Fullerton 21,248 45-23 (W) October 12, 2007 Hawai'i 20,473 42-35 (L-OT) November 15, 1975 San Diego State 20,399 31-7 (W) November 7, 1987 Pacific 41-17 (W) 20,324 October 11, 2008 Utah State 20,318 30-7 (W) November 16, 1991 Hawai'i 20,289 35-35 (T) October 16, 2010 Boise State 20,239 48-0 (L) October 1, 1983 Oregon 20,109 44-34 (W)



Spartan Stadium during a nationally-televised San José State football home game.

2014 SAN JOSÉ STATE UNIVERSITY FOOTBALL





MOHAMMAD Qayoumi

University President

ohammad Humayon Qayoumi is the 28th president and a professor of electrical engineering at San José State. He holds a bachelor's in electrical engineering from the American University of Beirut and four degrees from the University of Cincinnati: a master's in nuclear engineering, a master's in electrical and computer engineering, an MBA and a doctorate in electrical engineering. He has also published eight books and more than 100 articles, as well as several chapters in various books. He is a licensed professional engineer and a certified management accountant.

Qayoumi served as president of California State University East Bay from 2006 to 2011. He came to Cal State East Bay from California State University Northridge, where he served as vice president for administration and finance and chief financial officer from 2000 to 2006, and was also a tenured professor of engineering management. He has over 32 years of engineering and administrative experience in several universities. Qayoumi also served as an engineer on a variety of projects in the United Arab Emirates and Saudi Arabia. He has made presentations at numerous conferences across the United States and in 10 other countries.

A senior member of the Institute of Electrical and Electronic Engineers (IEEE), Qayoumi served as a Malcolm Baldrige National Quality Award examiner and senior examiner from 2000 to 2003. He also was senior examiner for the Missouri Quality Program from 1997 to 2000.

Qayoumi has served his native country in various financial capacities. He was the senior advisor to the minister of finance of Afghanistan from 2002 to 2005 and served on the board of directors for the Central Bank of Afghanistan from 2003 to 2006.

A senior fellow with California Council on Science and Technology (CCST), Qayoumi is also a member of several local Boards including the Bay Area Council, the Bay Area Council Economic Institute, the Silicon Valley Leadership Group, Joint Venture Silicon Valley, KQED, the Commonwealth Club, Blue Shield of California, Project Lead the Way, and California STEM Learning Network.

Qayoumi has been married for 33 years to Najia Karim.



The Campus Village anchors the university's skyline.

San José State - A nationally-acclaimed university:

• Ranked in the top 15 master's-level public universities in the West – *U.S. News & World Report,* "America's Best Colleges"

• Ranked among the top 200 universities in the nation for total research spending.

• One of the top-20 universities nationally for greatest number of minority graduates. – Diverse Issues In Higher Education

Standing out from the rest

• San José State is the number one supplier of engineering, computer science and business graduates to Silicon Valley, the world's high tech capital.

• San José State is the only school in the California State University system that has undergraduate and graduate programs in nuclear science.

• The Metropolitan University Scholar's Experience (MUSE) is a program aimed at helping first-year students succeed on campus.

• The Career Expo provides recruitment opportunities for nearly 2,000 students and 100 employers. Over 300 employers visit the university annually to recruit for available positions.

• San José State is believed to be the first university in the country to create a Mexican-American Studies Department.

• The nationally-recognized animation program is a collaborative effort between SJSU and technology, entertainment and telecommunications industry partners.

San José State University





S an José State University, Silicon Valley's metropolitan university, is pre-eminent in broadly educating leaders and professionals for an increasingly complex and global society.

Located in the heart of the Silicon Valley, this university has aided the development of the computer industry and the resulting technological advances in our nation by providing the largest source of engineering, science and business graduates to Silicon Valley companies.

Graduating about 7,000 students annually, San José State University also provides the professional infrastructure for the region – from teachers to social workers to artists to law enforcement officers to nurses. The terms, "leaders and professionals," describe not just the types of graduates who earn their degrees, but also the roles they assume in their communities and in their fields of endeavor.



Tree-lined promenades accentuate the beauty of the San José State campus.

San José State University's place in history is well-established. Founded in 1857, it was the first public institution of higher education on the West Coast. From its humble beginnings as a normal school to train teachers for the developing frontier, it has matured into a master's university offering 191 bachelor's and master's degrees.

The university's 27,000 students study in eight fullyaccredited colleges: Applied Sciences and the Arts, Business, Education, Engineering, Humanities and the Arts, Science, Social Sciences and Social Work.

One strength of the academic program is the broad general education curriculum that brings common elements -- critical thinking, writing and communication skills, and cultural pluralism -- to diverse studies. Academic strength also is seen in the university's nationally-recognized programs. Examples include the School of Music, the School of Art and Design, the School of Journalism and Mass Communications, the School of Nursing and the School of Library and Information Science.

In each discipline, quality teaching remains a priority. Tenured faculty teach introductory as well as advanced courses with an emphasis on



More than 7,000 graduates each year apply their San José State degrees to a professional career.

small classes. Learning facilities include computer-equipped classrooms, the Western world's only undergraduate nuclear science facility and North America's largest Beethoven Center. Focusing on applied research, faculty receive a growing number of contracts and grants each year. From Moss Landing Marine Research Laboratory to the NASA Ames Research Center, faculty are exploring everything from the depths of the ocean to the surface of Mars.

San José State University also finds strength in its diversity. For first-generation students, it is a gateway to economic independence and social mobility. It is also an incubator of cultural and intellectual development and an opportunity for lifelong learning. Students range in age from first-time freshmen to college transfers to professionals seeking additional education. Student demographics - with ethnic pluralism – provide the benefits of multiple cultures and diverse student interests and activities. From residence life to athletic teams to social clubs to co-op jobs - student activities meet the needs of this diverse student body.





GENE Bleymaief



Director of Athletics

ene Bleymaier, one of the most-experienced and accomplished athletics directors in college athletics, was named San José State University's director of athletics on May 24, 2012.

In his first two years, the Spartans' athletics and academic achievements cover a wide spectrum. Since July 2013, Bleymaier led the University's transition into the Mountain West Conference, added the sports of women's indoor and outdoor track and field and women's sand volleyball and conceived plans for new and upgraded athletics facilities.

The 2012-13 year was one of the University's best for comprehensive athletics success. The Spartans won 11 football games in a season for the first time since 1940, were listed in the final BCS standings for the first time in school history at #24, won the 2012 Military Bowl and were voted #21 nationally in the season-ending Associated Press and USA Today/ESPN coaches polls. San José State won Western Athletic Conference championships in women's swimming, women's tennis and softball. The Spartans finished an all-time best 106th out of the 295 NCAA Division I programs in the final Learfield Sports Directors Cup standings that measure overall program success in national competition.

Bleymaier came to San José State with an impressive array of personal and professional accomplishments from 30 years as Boise State University's athletics director.

He directed the Broncos through three conference affiliation upgrades to comprehensive success in conference and national competition. Boise State posted thirty-three top-25 finishes in nine different sports. Most recognizable was Boise State football's ascension to a national brand. The Broncos were the only football program from 2009 through 2011 to finish in the top-10 each year in the Associated Press and coaches' final polls and had six top-10 finishes in the Bowl Championship Series (BCS) standings between 2004 and 2011.

In 10 years of WAC membership, the Broncos were the only three-time winner of the Commissioner's Cup signifying the conference's best overall athletics program. There were conference championships in 11 sports – five men's and six women's programs. Boise State coaches earned 31 Coach of the Year awards and Bronco student-athletes received conference Athlete of the Year awards 35 times and 68 All-America honors over a 10-year span.

Academically, the Broncos consistently produced the highest Academic Progress Rate (APR) score among WAC footballplaying members. The NCAA recognized Boise State in 2010 with a Public Recognition Award for achieving an APR score that ranked in the top-10 percent for all NCAA Division I football-playing schools. The Boise State student-athlete population also produced a five consecutive semesters of cumulative gradepoint averages over 3.00 per semester.

Bleymaier can take credit for conceiving Boise State's unique blue artificial turf for Bronco Stadium. Installed in 1986, it remains one of the most distinguishing playing surfaces in the United States. His fundraising acumen and vision led to the creation of enhanced practice and competition facilities for football, track and field, basketball, softball, tennis, and women's gymnastics over a 15-year span. New sports medicine, student-athlete support services and strength and conditioning facilities also were constructed.

In August 2013, Boise State unveiled the Gene Bleymaier Football Complex honoring his accomplishments at the University.

In 1997, he founded the post-season Humanitarian Bowl game. Now known as the Famous Idaho Potato Bowl, the Boisehosted game now is in its 18th year attracting top college football teams.

For his exemplary leadership, Bleymaier received the 2008 Astro Turf Athletics Director of the Year and the 2011 Bobby Dodd Athletics Director of the Year Awards. In 2009, he was one of five finalists for the *Street and Smith's Sports Business Journal* and *Sports Business Daily* Athletic Director of the Year Award and the only nominee from a non-automatic qualifying Bowl Championships Series (BCS) conference school.

The 1975 UCLA graduate was a three-year letter-winning tight end on the Bruins' 1972 through 1974 football teams. Bleymaier was a third-team All-Pacific 8 Conference selection and was the 1974 recipient of the UCLA Alumni Association's Outstanding Senior Award.

His college coaches were legendary San José State alum Dick Vermeil and Pepper Rodgers.

Bleymaier earned a law degree from Loyola Law School in 1978. He served as a UCLA assistant athletics director before joining the Boise State athletics department in 1981 as an assistant athletics director. In 1982, he was promoted to the Broncos' athletics director.

He and his wife, Danell, have four adult children, Maribeth, Joe, Claire and Tom; and a granddaughter, Madeleine.



Gene & Danell Bleymaier







Deputy Director of Athletics External Operations

ohn Poch returned to San José State University in January 2009. As the Deputy Director of Athletics/External Operations, his duties include managing the department's external relations components of fund raising and community relations and serving as the sports supervisor for baseball and women's tennis. He also has a lead role in the fund raising for the Spartan Stadium Vermeil-Walsh Athletic Complex.

Previously, Poch served as the Tournament Director of the 1999 and 2000 NCAA Women's College Cup hosted by San José State University and was an assistant coach for the Spartans' women's soccer team from 1995 to 2000. Under his direction, the 1999 College Cup attracted more than 28,000 spectators for two semifinal contests and the championship match. The 14,410 in attendance for the championship game remains the top attendance figure for any college women's soccer contest.

As a San José State assistant coach, he was on the ground floor of the new Spartan program. In its first five seasons, San José State posted a 53-44-3 overall win-loss record.

Poch is a successful youth soccer coach with United States Soccer Federation and National Soccer Coaches Association of America (NSCAA) national licenses. He coached the San José Pioneer High School boys' teams to three Central Coast Section championships and was named the National Coach of the Year in 2001 by the NSCAA.

From 2000 through 2008, he was the executive director of the After-School All-Stars of Greater San José - a program targeting at-risk youths. In his eight years, After-School All-Stars grew from a two-person staff with a \$275,000 annual operating budget to a full-time staff of 36 and 230 part-time employees and a \$3.9-million budget comprised largely of dollars raised through his fundraising acumen and direction. More than 3,000 students from 50-plus elementary and middle schools in San José were After-School All-Stars beneficiaries.

In 2011, Poch completed course work in the Sports Management Institute – a collaboration of the Universities of Southern California, Texas, Michigan, Notre Dame and North Carolina. The Sports Management Institute provides a specialized executive management program for sports professionals.

He is a member of NACDA (National Association of College Directors of Athletics), NAADD (National Association of Athletic Development Directors) and AFP (Association of Fundraising Professionals) and remains well-connected in San José. He also serves on the board of directors for After-School All-Stars.

The 2001 San José State University graduate majored in kinesiology. He is currently pursuing a master's degree in sport management at San José State. As a student-athlete, he played football at West Valley College before enrolling at San José State.

John and his wife, Debora, a 1988 San José University graduate, are the parents of one daughter, Nicole.

MARIE TUITE

Deputy Director of Athletics Internal Operations

arie Tuite joined the San José State University athletics administrative team in an executive capacity in June 2010. Presently, she is the Deputy Director of Athletics/Internal Operations.

From April through June 2012, Tuite also was the Interim Director of Athletics. In that time, she took a leadership role in San José State's invitation and acceptance to join the Mountain West in July 2013.

Tuite oversees all of the Spartans' internal components and affairs. She manages the department's daily operations, has direct supervision of student services, compliance and business affairs, manages future football scheduling and serves as a sports supervisor for men's and women's basketball.

Her professional career includes executive positions at Pacific-12 Conference universities and the NCAA. She came to the Spartans from Seattle University where she was a Special Assistant to the Athletics Director. Tuite assisted Seattle University's transition to NCAA Division I athletics status.

Her first athletics administrative position was at Alma (Mich.) College in 1981 as the Director of Women's Athletics Programs and Activities. She joined the University of California women's athletics staff in 1984 as an assistant athletics director.

Tuite then relocated to the NCAA office in the Kansas City area and served as an Assistant Director of Championships from 1989 to 1994. She assisted the organization's sport committees in the administration of the National Collegiate Championships program and coordinated the Association's corporate partner, merchandising, promotional, and official ball programs for NCAA championships.

She returned to a campus setting in 1994 as a senior associate athletics director at the University of Washington. Her duties included overseeing the process and appointment of new head coaches, directing day-to-day operations including fiscal responsibility and leadership opportunities for numerous sports, and initiating and implementing "keys to success" for priority Husky sports programs.

A two-sport student-athlete and graduate of Central Michigan University, she was inducted into the university's Athletics Hall of Fame in 1990 as just the third female inductee. Tuite played field hockey and was a star basketball player who majored in physical education. She earned her master's degree from her alma mater in athletic administration.

Tuite is a member of NACDA (National Association of College Directors of Athletics), NACWAA (National Association of Collegiate Women's Athletics Administrators) and the Women's Sports Foundation. In May 2012, she was one of 41 local female executives honored at the 28th annual Tribute to Women Awards program by the YWCA Silicon Valley.

The native of Livonia, Mich., has two college-aged sons, Michael and John.



BLAKE Sasaki



Senior Associate Athletics Director External Relations

Bake Sasaki became the Senior Associate Athletics Director for External Relations at San José State University in April 2013.

Sasaki came to San José State from the University of California where he was the Associate General Manager for the IMG Sport Marketing Department from 2009 to 2013. He was responsible for managing over 30 corporate partners and achieved status as a top-10 performer among all college properties.

Prior to his position at Cal, Sasaki spent three years as a Senior Account Executive for the San Francisco 49ers. He negotiated corporate partnerships with a focus on increasing sponsorship revenue and developed new relationships with first-time, non-traditional sponsors.

Sasaki was the Assistant Athletics Director for Marketing, Promotions and External Relations at UC Irvine from 1998 to 2006. There, he directed the corporate sponsorship, marketing, promotions and event-management programs. He also assisted in athletics development and worked with numerous campus student groups.

After graduating from college, Sasaki began his career at Weber State where he was an assistant director of marketing and promotions. He was responsible for all marketing, promotions, corporate sponsorships and advertising for football, men's and women's basketball, women's soccer and volleyball.

Sasaki earned his Master's of Sport Administration degree from Ohio University and graduated with a Bachelor of Arts degree in exercise science from UC Davis.

Sasaki and his wife, the former Staci Kawakami, reside in Campbell with their sons, Cole and Max. Staci is a 1997 graduate of San José State with the Bachelor of Science degree in business accounting.

JOSH Hummei



Senior Associate Athletics Director Business Operations

osh Hummel was named San José State University's Senior Associate Athletics Director for Business Operations in March 2014.

Hummel came to San José State after five years working for the University of California's athletics department. He was hired by Cal initially in 2009 as an Athletics Business Manager. In 2011, Hummel was promoted to the Director for Business and Finance. Two years later, he was named an Assistant Athletics Director for Business and Finance.

The native of Baltimore, Md., majored in mass communication and graduated with honors from Virginia Tech in 2001. He began his professional career in sports radio producing and hosting sports talk shows for WNST-AM, the first all-sports radio station in the Baltimore market. Hummel later spent two years as a play-by-play broadcaster for two Class A baseball franchises in the Carolina League.

Prior to beginning his career in intercollegiate athletics, Hummel worked for Accenture, a worldwide company that provides management consulting services. With Accenture, he served as a management and IT consultant for Fortune 500 companies that included Disney, AOL and Verizon Wireless.

Hummel is a Certified Project Management Professional by the Project Management Institute and is a member of the College Athletic Business Management Association (CABMA).

He and his wife, Kristin, have a son, Zachary. The Hummel family resides in Campbell.

San José State Fight Song (performed after a victory in front of the Spartan fans) Fight on for dear old San José State Fight on for victory!

We are with you in every way No matter what the price may be!

Onward for Sparta noble and true Fight hard in everything you do!

And so we'll Fight! (RAH!) Win! (RAH!) March onward down the field and we will win the day! San José State Alma Mater - Hail, Spartans, Hail! (performed only at Homecoming) Hail, Spartans, Hail! Hail, Gold, Blue and White!

We pledge our hearts and hands to keep thy colors ever bright.

Forward we go! We will not fail!

Sing to our Alma Mater, Hail!, Hail!, Hail!

2014 SAN JOSÉ STATE UNIVERSITY FOOTBALL

Compliance







Associate Athletics Director Senior Woman Administrator

iz Jarnigan joined the San José State University staff in June 2008. Originally named the Director for Student-Athlete Success Services, she was promoted to Associate Athletics Director for Student Services in June 2009. In April 2010, Jarnigan added the responsibilities of Senior Woman Administrator.

Her current responsibilities include serving as sports supervisor for women's volleyball and softball and overseeing compliance, academics, student services, life skills, student-athlete advising and tutoring and the assignment of learning specialists.

Jarnigan came to San José State from the University of Tulsa. She was the Coordinator of Student Services (2001-06) and an Associate Athletics Director for Student Services (2007-08). In 2003 and 2004, she was honored locally with the Tulsa Area Girls and Women in Sports Role Model Award.

Her career in athletics administration began at Briar Cliff College where she was an Assistant Athletics Director (1994-96) and Interim Director of Athletics (1996).

The 1987 graduate cum laude of St. Olaf College was a fouryear letterwinner in volleyball. She received her master's degree in athletic administration from Fort Hays State University in 1988.

Jarnigan has high school and college teaching and coaching experiences in Minnesota, Iowa and Kansas. She was the women's volleyball head coach at Bethel College (1989-94), Briar Cliff College (1994-96) and Carleton College (1996-99). Her 1992 Bethel College was a conference champion and she was named the conference Coach of the Year for the team's accomplishment.

One half of a coaching family, her husband, Jeff Jarnigan, is a professional football coach. He is the special teams coordinator and defensive line coach for the San José SaberCats of the Arena Football League.

The Jarnigans are the parents of three children, Mary, Jack and Emily. They reside in Los Gatos, Calif.

Did You Know?

Former San José State all-conference linebacker Damon Keeve was a member of the 1992 and 1996 United States Olympic judo teams.

Former San José State world-class track greats Ray Norton, Tommie Smith and John Carlos competed in the Olympic Games before embarking on a National Football League career.

Norton, once regarded as the World's Fastest Human, was sixth in the 100 and 200 meters at the 1960 Olympics. Smith was the gold medal winner and Carlos was the bronze medalist in the 200 at the 1968 Olympics. Norton played for the San Francisco 49ers; Smith, the Cincinnati Bengals; and Carlos, the Philadelphia Eagles.



ynn Meade was named the Assistant Athletics Director for Compliance at San José State University in September 2009. She was promoted to her present position in 2011.

Meade joined the Spartans' administrative team after serving as the Director of Compliance at the University of Texas-El Paso from 2004 to 2009.

She began her athletics administration career in 2003 working for the Rocky Mountain Athletic Conference and Metropolitan State College. In addition, Meade was the Compliance Services Intern for the Western Athletic Conference during the 2003-04 academic year.

The 1995 cum laude graduate of Hartwick College in Oneonta, N.Y., majored in anthropology and was a member of the women's soccer team. Meade earned her J.D. from the University of Denver in 2004.

She holds membership in the National Association of Collegiate Women Athletic Administrators (NACWAA) and the National Association for Athletics Compliance (NAAC).



ichael Beaubien, an administrator in the San José State Athletics Department since 2007, is the Assistant Athletics Director for Marketing and Multi-Media Services. His duties include serving as Webmaster for www.sjsuspartans.com, producing and managing multi-media services, overseeing school spirit activities, and enhancing the spectator's experience at San José State home events.

The 2001 University of Arizona graduate majored in political science. He began his professional career at Columbia University in 2002 as the Director of Intramural Sports. Beaubien's first position in intercollegiate athletics was as the Assistant Athletics Director of Ticket operations and Promotions at Columbia.

Before joining the San José State athletics staff, Beaubien worked for J.P. Morgan Chase as a personal banker.

He is a member of the National Association of Collegiate Marketing Administrators (NACMA).

Beaubien, and his wife, Johanna, reside in Sunnyvale, Calif.



MIKE Chisholn



Assistant Athletics Director Development

ike Chisholm was named San José State University's Assistant Athletics Director for Development in 2011 after serving 11 seasons as the play-by-play radio voice for the Spartan football and men's basketball.

Chisholm first joined San José State in 2000 as the department's first Director of Broadcasting and Sales. In 2003, he was promoted to Assistant Athletics Director for Broadcasting. His duties also included hosting the weekly football coach's shows, serving as producer and managing all aspects of the Spartan Radio Network.

The 1987 University of Wyoming graduate was the play-byplay voice for Texas A&M-Corpus Christi and worked for KEYS Radio (1440 AM, Corpus Christi) prior to moving to San José.

During his noteworthy broadcast career, The Wyoming Association of Broadcasters, the National Sportscasters and Sportswriters Association and the Associated Press Wyoming bureau honored him for his work in play-by-play broadcasting.

Chisholm, his wife, Lydia, and daughter, Karisse, live in San José.



arren Coelho, a San José State University athletics staff member since 2001 is the Assistant Athletics Director for Ticket Operations.

Coelho joined the Spartans originally as the Athletics Ticket Manager. In 2005, he was named Director of Ticket Operations. He was promoted to an Assistant Athletics Director in 2008. At San José State, he also served as the ticket manager for the 2001 through 2004 Silicon Valley Football Classic bowl games and the 2007 and 2010 NCAA Division I Men's Basketball Championship games played in San José, Calif.

Coelho's experience in ticketing dates back to 1997 when he was named Ticket Manager for the San José Sabercats of the Arena Football League.

The 1996 San José State University graduate majored in public relations. He is a member of the board of directors of the Bay Area Professional Ticketing Association and serves on two boards for the International Ticketing Association (INTIX).

Coelho and his wife, Shannon, are the parents of twins, Jackson and Madison, and reside in Livermore, Calif.



The skyline of downtown San José

S ituated at the hub of Silicon Valley is San José – the third largest city in California and the 10th largest in the nation. San José, strategically located at the sunny, southern tip of the San Francisco Bay, is surrounded by rolling hills and striking mountains. San José's vibrant and growing downtown is the setting for San José State University and the focus for important financial, commercial and arts communities.

City of San José

Regional growth and stability are complemented by an active cultural life. San José is the home of the Silicon Valley High Technology and the Children's Discovery museums, the San José Museum of Art, San José Museum of Art, San José Symphony, numerous galleries and arts centers, Opera San José, the Winchester Mystery House and more professional and community theater groups.

Light rail and historic trolley lines, the 18,000-seat HP Pavilion at San José, convention facilities, shops and a diverse night scene add to the excitement. Reflecting the cultural richness is a wide range of restaurants.

The mild climate encourages an active and casual lifestyle. There are more than 100,000 acres of land for biking, rollerblading and other outdoor activities. Boasting nearly 300 days of sunshine and

• 30 minutes from the Pacific Ocean

• Population - 990,000

• Average annual household income of \$84,857 according to *Money* magazine

• One of the top-25 "brainiest" cities in the country

• More college graduates per 100 residents than any other major U.S. city

• Worker productivity is twice the national average

• Best public safety record of any large metropolitan area in the United States the last 10 years.

an average summer temperature of 74 degrees, San José symbolizes the best California has to offer. The region's 1.6million residents enjoy recreational and entertainment opportunities year-round. Within a short drive are San Francisco, beaches from Santa Cruz to Carmel, the California coastal redwoods, Lake Tahoe and Yosemite National Park.

Contact Directory (Area Code is 408)



University Administration Mohammad Qayoumi, President
Dr. Bill Campsey, NCAA faculty representative
(billy.campsey@sjsu.edu)
Gene Bleymaier, director of athletics
(linda.ozaki@sjsu.edu)
John Poch, deputy director of athletics/external operations (john.poch@sjsu.edu)
Marie Tuite, deputy director of athletics/internal operations (marie.tuite@sjsu.edu)
Blake Sasaki, senior associate athletics director/
external relations (blake.sasaki@sjsu.edu)
Josh Hummel, senior associate athletics director/ business operations (joshua.hummel@sjsu.edu) . 924-1312
Liz Jarnigan, associate athletics director/student services/
senior woman administrator (elizabeth.jarnigan@sjsu.edu)
Lynn Meade, associate athletics director/compliance
(lynn.meade@sjsu.edu)
Michael Beaubien, assistant athletics director/marketing &
multi-media services (michael.beaubien@sjsu.edu) 924-1697 Mike Chisholm, assistant athletics director/development
(mike.chisholm@sjsu.edu)
(darren.coelho@sjsu.edu)
Administrative Support Staff
Ian Ballantyne, facilities coordinator
Brittany Boehm, front desk coordinator
Wendy Dunn, director of compliance
Charlie McMillan, equipment manager
Matt Miller, director of business operations
Paula Minklein, senior administrative coordinator 924-1218
Julie Stansberry, student success coordinator 924-1201 Nick Sterkel, director of compliance 924-1198
Justin Weaver, director of equipment services
TBA, promotions & fan experience coordinator
TBA, maintenance mechanic
TBA, development & stewardship coordinator924-1720
TBA, events & facilities specialist
Athletic Performance
Gary Uribe, head coach
Taylor Johnson, lead assistant coach 924-1304
Mike Nicolini, assistant coach
Greg Segrove, assistant coach
Media Relations (FAX - 924-1291)
Lawrence Fan, director (lawrence.fan@sjsu.edu) 924-1217
Fan's cell phone
Amy Villa, associate director (amy.villa@sjsu.edu) 924-1216
Richard Stern, assistant director (richard.stern@sjsu.edu)
Spartan Sports Properties
Jordan Friedman, general manager
(jfriedman@spartansportsproperties.com)
Matt Siert, account executive
(msiert@imglearfield.com)
Sports Medicine
Scott Shaw, director of sports medicine
Hisashi Imura, associate head athletic trainer
Laura Alexander, assistant athletic trainer
Shawna Bryant, assistant athletic trainer
Thoroca Cothing accietant athlatic trainor 00/ 10/2

Dr. Michael Henehan, medical director	
L' Louise dinster	
Liz Jarnigan, director	
Sandi Hill, academic eligibility coordinator	
Kisha Calbert, academic advisor	
Jeanine Haldi, academic advisor	
José Macias, academic advisor	
Nick Mazur, learning specialist	
Alejandra Lizardo, learning specialist	
Lulia Changharma atu dant ayaaaaa aa adiinatar 024.1262	
Julie Stansberry, student success coordinator	
Ron Caragher, head coach	
Jimmie Dougherty, assistant head coach/	
offensive coordinator/quarterbacks coach	
(james.dougherty@sjsu.edu)	
Keith Carter, offensive line coach/run game coordinator	
(keith.carter@sjsu.edu)	
Fred Guidici, special teams coordinator	
(fred.guidici@sjsu.edu)	
James Jones, defensive line coach	
(james.jones@sjsu.edu)	
Terry Malley, wide receivers coach/recruiting coordinator	
(terry.malley@sjsu.edu)	
Greg Robinson, defensive coordinator/linebackers coach	
(area achinean@ciece adu)	
(greg.robinson@sjsu.edu)	
Andrew Rolin, running backs coach	
(andrew.rolin@sjsu.edu)	
Joe Staab, outside linebackers coach	
(joséph.staab@sjsu.edu) 924-1273	
Donté Williams, defensive backs coach	
(donte.williams@sjsu.edu)	
Mark Baker, graduate assistant - defense	
Neil Parry, graduate assistant - defense	
Matt Peleti, graduate assistant - offense	
Eric Thomason, graduate assistant - tight ends coach . 924-1358	
Kirk Jones, director of football operations	
(kirk.jones@sjsu.edu) 924-1235	
Paul Tremblay, coordinator of player personnel	
(paul.tremblay@sjsu.edu)	
Anh-Dao Nguyen-Church, administrative assistant	
(anh-dao.nguyen@sjsu.edu)	
Doug Osumi, video coordinator	
Head Coaches	
Johnny Bega (2nd year), women's water polo 924-1468	
Ron Caragher (2nd year), football	
Jamie Craighead (2nd year), women's basketball924-1241	
John Dormann (10th year), women's golf	
Lauren Hanson (1st year), women's soccer	
Sage Hopkins (10th year), women's swimming 924-1225	
John Kennaday (10th year), men's golf	
Sylvain Malroux (4th year), women's tennis	
Dave Nakama (3rd year), baseball	
Jeff Petersmeyer (2nd year), cross country &	
women's outdoor track	
Aaron Shepardson (2nd year) sand volleyball	
Jolene Shepardson (1st year), women's volleyball 924-1242	
Simon Tobin (1st year), men's soccer	
Peter Turner (9th year), softball	
Dave Wojcik (2nd year), men's basketball	
Wayne Wright (14th year), women's gymnastics 924-1390	



Athletics Staff & Head Coaches



LAURA ALEXANDER Athletic Training



IAN BALLANTYNE **Events & Facilities**



BRITTANY BOEHM Administrative Assistant



SHAWNA BRYANT Athletic Training



KISHA CALBERT Student Success Services



DR. BILL CAMPSEY NCAA Faculty Representative



СНИСК CORDT Development



WENDY DUNN Director of Compliance



LAWRENCE FAN Media Relations



IORDAN FRIEDMAN Spartan Sports Properties



DR. DAN HABER Team Physician



IEANINE HALDI Student Success Services



SANDI HILL Eligibility Coordinator



HISASHI IMURA Athletic Training



TAYLOR **JOHNSON** Athletic Performance



PAUL LEUNG **Business** Operations



ALEJANDRA LIZARDO Student Success Services



DR. MICHAEL

HENEHAN

Team Physician

JOSÉ MACIAS Student Success Services



KEITH MARIN **Business** Operations



NICK MAZUR Student Success Services



CHARLIE McMILLAN Equipment



MATT MILLER Director of Business Operations



PAULA MINKLEIN Senior Administrative Coordinator



MIKE NICOLINI Athletic Performance



DR. ROBRT NISHIME Team Physician

Athletics Staff & Head Coaches





GREG SEGROVE Athletic Performance



MATT SIERT Spartan Sports Properties



SCOTT SHAW Director of Sports Medicine



JULIE STANSBERRY Student-AthleteSupport Services Coordinator



NICK STERKEL Compliance

Women's

Volleyball

Head Coach

DAVE

NAKAMA

Baseball

Head Coach



RICHARD STERN Media Relations



GARY URIBE Athletic Performance Head Coach



AMY VILLA Media Relations



JOHNNY BEGA Women's Water Polo Head Coach



RON CARAGHER CRAIGHEAD Football Head Coach



JOHN DORMANN Women's Golf Head Coach



LAUREN HANSON Women's Soccer Head Coach



SAGE HOPKINS Women's Swimming & Diving Head Coach



JOHN KENNADAY Men's Golf Head Coach

WEAVER

Director of

Equipment

Services



KELVIN LAM Cheerleading Head Coach



SYLVAIN MALROUX Women's Tennis Head Coach



JEFF PETERSMEYER Cross Country & Women's Track & Field Head Coach



AARON SHEPARDSON Sand Volleyball Head Coach



JOLENE SHEPARDSON Volleyball Head Coach



SIMON TOBIN Men's Soccer Head Coach



PETER TURNER Softball Head Coach



DAVE WOJCIK Men's Basketball Head Coach



WAYNE WRIGHT Women's **Gymnastics** Head Coach





Notes to the Media

Office Location

The athletics media relations office is located at 1393 S. 7th Street, San José, CA 95112. Parking and work space for the media are available.

Credential Requests

Credentials are issued for news and editorial coverage on a case-by-case basis to those filing game stories, accredited members from established media outlets, and personnel assigned by the sports information office. Requests should be directed to Lawrence Fan, Athletics Media Relations Director. The credential recipient agrees to all conditions set forth by the University relating to conduct and print, video, audio, digital and photographic game coverage.

Press Box

The Spartan Stadium press box is located on the 7th Street side of the stadium and is an open-air facility. Carry a jacket. The press box remains open three hours after each contest.



Game Day Parking

Media parking is located in Lot 1, located on 7th and Humboldt streets. Media parking passes for home games are issued by the athletics media relations office.

Photographers

Credentials are issued to newspapers, wire services, video crews and team photographers. NCAA rules limit photographers to a wide area behind the restraining line around the playing field and outside the 25-yard lines.

Play-by-Play Television

Contact Lawrence Fan in writing at least 30 days prior to a game concerning video play-by-play of San José State University home football games.

Radio Broadcasts

The radio broadcast booth for the designated official flagship station of the visiting team at Spartan Stadium is Box B on the mezzanine level of the press box and has space for five working individuals. ISDN and regular telephone service are provided.

Production Truck & Satellite Uplink Parking

Production truck and satellite uplink parking is on the 7th street side of the stadium. Arrangements must be made to park a truck overnight inside Spartan Stadium.

Scouts

Space limitations prohibit seating and standing in the press box for scouting purposes.

Spotters & Statisticians

Requests for spotters and/or statisticians should be placed two weeks prior to a home game.

Statistics & Services

Game statistics, play-by-play accounts and post-game quotes are compiled and distributed. FAX service is available. A meal is available two hours before kickoff.

Team Practices & In-Person Interviews

During the season, the Spartans practice in the morning. Inperson, post-practice interview opportunities with the studentathletes, generally, occur at approximately 11:00 a.m. on Tuesdays and Wednesdays. Please contact the athletics media relations office in advance with your interview request.

Telephone Lines & Wireless Internet

Landline telephone service and wireless internet are available in the press box area.

Travel

Mineta San José International Airport is a 15-minute drive to Spartan Stadium. Alaska, American, Delta, Horizon, Jet Blue, Northwest, Southwest, United and Virgin America are major domestic carriers with daily flights into San José. San Francisco and Oakland International Airports are 45-minute freeway drives to San José State University.

Weekday Telephone Interviews

Players are available for telephone interviews. Best interview days are Tuesday and Wednesday late mornings. Place a request at least a day in advance. Out-of-town telephone interviews with players originate from the media relations office at a mutually-convenient time.

Weekly Press Conference

Coach Ron Caragher will participate in a weekly news conference at the Simpkins Stadium Center. The first press conference is Monday, Aug. 25. The weekly news conference is made available later in the day on www.sjsuspartans.com. Call (408) 924-1217 for more details.

World Wide Web Information

The official San José State University athletics website is www.sjsuspartans.com.

www.collegepressbox.com is the official media website for Mountain West football. Access and download weekly game notes, quotes, statistics, media guides, head shots, logos and more for the Mountain West and each of its member schools. Login information is available to accredited media or one can apply for a password by sending an e-mail to password@collegepressbox.com.



Media Directory



NEWS SERVICES

Associated Press, 303 Second Street, Suite 680N, San Francisco, CA 94107. (415) 495-1708, (415) 495-4967 (FAX). www.ap.org. Janie McCauley, Josh Dubow, Antonio Gonzalez, Rick Eymer.

NEWSPAPERS

San José Mercury News/Bay Area News Group, 4 N. 2nd Street, San José, CA 95112. (408) 920-5354, (408) 920-5244 (FAX). www.mercurynews.com. Mark Purdy, Tim Kawakami, Marcus Thompson, III (Columnists), Jimmy Durkin (beat), Jon Wilner (College beat).

San Francisco Chronicle, 901 Mission Street, San Francisco, CA 94103. (415) 777-7201, (415) 543-3754 (FAX). www.sfgate.com. Scott Ostler, Bruce Jenkins, Ron Kroichick (Columnists) Tom Fitzgerald, Steve Kroner (College beat).

Santa Cruz Sentinel, 207 Church Street, Santa Cruz, CA 95061. (831) 423-4248, (831) 429-9620 (FAX). www.santacruzsentinel.com. Jim Seimas.

Spartan Daily, San José State University, San José, CA 95192. (408) 924-3280, (408) 924-3237 (FAX).

RADIO

KLIV 1590-AM (Flagship station), P.O. Box 995, San José, CA 95109. (408) 293-8030. www.kliv.com.

KCBS 740-AM, 865 Battery Street, San Francisco, CA 94111. (415) 765-4062, (415) 765-4080 (FAX). www.kcbs.com. Hal Ramey (Sports director), Steve Bitker, Dave Lewis.

KGO 810-AM, 55 Hawthorne Street, San Francisco, CA 94111. (415) 954-8142, (415) 954-8686 (FAX). www.kgo.com. Rich Walcoff, Kevin Radich.

KNBR 680-AM, 1050-AM, 55 Hawthorne Street, San Francisco, CA 94111. (415) 995-6807. www.knbr.com. Rod Brooks, Bob Fitzgerald, Larry Kruger, Brian Murphy, Gary Radnich, Ted Ramey, Ray Ratto, Tom Tolbert, Ray Woodson (weekday talk hosts). Kate Scott (sports reporter).

KSJS 90.5-FM, San José State University, San José, CA 95192. (408) 924-4548, (408) 924-4583 (FAX). www.ksjs.org.

KBWF 95.7 FM, 201 Third Street, #1200, San Francisco, CA 94103. (888) 957-9570. www.957sportsradio.com. Damon Bruce, Ric Bucher, Troy Clardy, Guy Haberman, Aubrey Huff, John Lund, John Middlekauff, Greg Papa, Chris Townsend (talk hosts).



TELEVISION

Comcast SportsNet Bay Area, 360 Third Street, 2nd fl., San Francisco, CA 94107, (415) 615-4600. www.csnbayarea.com. Mindi Bach, Brodie Brazil, Ahmed Faried, Dave Feldman, Greg Papa, Jim Kozimor, Henry Wofford (Anchors & reporters). Willard Ogan (assignment manager)

KRON-TV, 1101 Van Ness Avenue, San Francisco, CA 94109. (415) 561-8981, (415) 561-8136 (FAX). www.kron.com. Gary Radnich (Sports director), Jason Applebaum.

KPIX-TV, 855 Battery Street, San Francisco, CA 94111. (415) 765-8675, (415) 765-8973 (FAX). www.kpix.com. Dennis O'Donnell (Sports director), Vern Glenn.

KGO-TV, 900 Front Street, San Francisco, CA 94111. (415) 954-7934, (415) 956-6402 (FAX). www.kgo.com. Larry Beil (Sports director), Mike Shumann, Colin Resch.

KTVU-TV, 2 Jack London Square, Oakland, CA 94607. (510) 874-0254, (510) 451-2610 (FAX). www.ktvu.com. Mark Ibanez (Sports director), Joe Fonzi, Fred Inglis.

KSBW-TV, P.O. Box 81651, Salinas, CA 93912. (831) 756-7786, (831) 424-0124 (FAX). www.ksbw.com. Dennis Lehnen (Sports director).

Update TV, San José State University, San José, CA 95192. (408) 924-3250.



LAWRENCE FAN Athletics Media Relations Director



AMY VILLA Associate Athletics Media Relations Director



RICHARD STERN Assistant Athletics Media Relations Director



DOMINIC URRUTIA Graduate Assistant



Opponents' Composite Schedule

	North Dakota	Auburn	Minnesota	Nevada	UNLV	Wyoming	Navy	Colorado State	Fresno State	Hawai'i	Utah State	San Diego State
Aug. 30	at San José State 8/28	Arkansas	Eastern Illinois	Southern Utah	at Arizona 8/29	Montana	Ohio State	Colorado 8/29	at USC	Washington	at Tennessee	Northern Arizona
Sept. 6	Robert Morris	San José State	Middle Tennessee State	Washington State 9/5	Northern Colorado	Air Force	at Temple	at Boise State	at Utah	Oregon State	Idaho State	at North Carolina
Sept. 13	at Missouri State		at TCU	at Arizona	Northern Illinois (9/12)	at Oregon	at Texas State	UC Davis	Nebraska	Northern Iowa	Wake Forest	
Sept. 20	Stony Brook	at Kansas State 9/18	San José State		VMI	Florida Atlantic	Rutgers		Southern Utah	at Colorado	at Arkansas State	at Oregon State
Sept. 27	at Montana State	Louisiana Tech	at Michigan	at San José State	at San Diego State	at Michigan State	Western Kentucky	at Boston College	at New Mexico			UNLV
Oct. 4	Montana	LSU		Boise State	at San José State		at Air Force	Tulsa	San Diego State 10/3	at Rice	at BYU 10/3	at Fresno State 10/3
Oct. 11	Portland State	at Mississippi State	North- western	Colorado State	Fresno State	at Hawai'i	VMI	at Nevada	at UNLV	Wyoming	Air Force	at New Mexico 10/10
Oct. 18			Purdue	at BYU		San José State		Utah State	at Boise State 10/17	at San Diego State	at Colorado State	Hawai'i
Oct. 25	at Southern Utah	South Carolina	at Illinois	at Hawai'i	at Utah State	at Colorado State	San José State	Wyoming		Nevada	UNLV	
Nov. 1	at Eastern Washington	at Mississippi		San Diego State	New Mexico	at Fresno State	Notre Dame	at San José State	Wyoming	Utah State	at Hawai'i	at Nevada
Nov. 8	Weber State	Texas A&M	Iowa		Air Force	Utah State 11/7		Hawai'i	San José State	Colorado State	Wyoming 11/7	Idaho
Nov. 15	Northern Arizona	at Georgia	Ohio State	at Air Force	at BYU		Georgia Southern			at San José State	New Mexico	at Boise State
Nov. 22	at Northern Colorado	Samford	at Nebraska	Fresno State	at Hawai'i	Boise State		New Mexico	at Nevada	UNLV	San José State 11/21	Air Force
Nov. 29		at Alabama	at Wisconsin	at UNLV	Nevada	at New Mexico	at S. Alabama 11/28 Army 12/13	at Air Force 11/28	Hawai'i	at Fresno State	at Boise State	San José State

2014 SAN JOSÉ STATE UNIVERSITY FOOTBALL









































2	4	FN	Π	BA	51		Π	
RA	A constant							

53

Sean	Bacor	

La I

Dasheon Frierson

Daniel Bradbury

Akeem King

Foloi Vae

SJSU

DATE	OPPONENT	LOCATION	TIME
Aug. 28	North Dakota (ESPN3)	Spartan Stadium	7:00 p.m.
Sep. 6	at Auburn (ESPN2 or ESPNU)	Auburn, Ala.	6:00 p.m.
Sep. 20	at Minnesota	Minneapolis, Minn.	ТВА
Sep. 27	Nevada* (CBS Sports Network)	Spartan Stadium	7:30 p.m.
0ct. 4	UNLV* Homecoming (ESPN Networks)	Spartan Stadium	ТВА
Oct. 18	at Wyoming* (ESPN Networks)	Laramie, Wyo.	TBA
Oct. 25	at Navy (CBS Sports Network)	Annapolis, Md.	1:00 p.m.
Nov. 1	Colorado State* (CBS Sports Network)	Spartan Stadium	4:00 p.m.
Nov. 8	at Fresno State* (CBS Sports Network)	Fresno, Calif.	7:30 p.m.
Nov. 15	Hawai'i* (Oceanic Cable)	Spartan Stadium	1:30 p.m.
Nov. 21	at Utah State* (ESPN2)	Logan, Utah	7:30 p.m.
Nov. 29	at San Diego State* (CBS Sports Network)	San Diego, Calif.	12:30 p.m.
Dec. 6	Mountain West Championship	TBD	TBA

All times local to site • *Conference Game • Times subject to change