

SAN JOSE STATE FOOTBALL

GAMEDAY INFORMATION

TALENT RADIO TALENT RANTO **TALENT** LIVE STATS BE SOCIAL

Clay Matvick, Rocky Boiman, Dawn Davenport

Justin Allegri, Kevin Richardson

BOWL SEASON

Brian Roth, Hans Olsen, Tim Murray SJSUstats.com @SanJoseStateFB

MEDIA SCHEDULE

Wednesday: Practice 11:10 a.m. to 12:30 p.m. Thursday: Practice 11:00 a.m. to 12:30 p.m. Friday: No Practice: Travel to Idaho Saturday: 1:45 p.m. (MT) to 3:15 p.m. (MT) Sunday: 9:30 a.m. (MT) to 11:00 a.m. (MT) Monday: 1:45 p.m. (MT) press conference

ALL practices are open to media and media availability will be following practice. ALL players and coaches are available upon request.

Assistant AD for Com. & Broadcasting......Sky Kerstein (W. Mich., NU)

FOOTBALL CONTACT

E-mail	sky.kerstein@sjsu.edu
GENERAL INFORMAT	ION
San José State University	Founded in 1857
Location	San Jose, Calif.
Enrollment	32,157
Nickname	Spartans
Colors	
Conference	
Stadium	CEFCU Stadium (21,520)
PresidentDr. Ste	ve Perez (Interim) (UCSD)
Director of AthleticsJef	f Konya (Princeton, Iowa)
FB Sport Admin Scott	MacDonald (St. Andrews
Oakland)	

FOOTBALL HISTORY

First Year / Record	1898 / 506-524-38 (.492)
Bowl Record	7-4 (.636)
Conference Titles (last)	17 (Mountain West, '20)

2022 **SCHEDULE**

Date	Opponent	Time/Resu	ult/TV (PT)
9/1	PORTLAND STATE	W, 21-17	Sports BAY AREA
9/10	at Auburn	L, 24-16	-
9/24	WESTERN MICHIGA	N W, 34-6	BOXESPORTS NETWORK
10/1	at Wyoming*	W, 33-16	BOSS SPORTS NETWORK
10/7	UNLV*	W, 40-7	BOSESPORTS NET WORM
10/15	at Fresno State*	L, 17-10	(198)
10/22	at New Mexico State	PPD	FLO SPORTS
10/29	NEVADA*	W, 35-28	BOSESPORTS NET WORM
11/5	COLORADO STATE*	W, 28-16	Sports BAY AREA
11/12	at San Diego State*	L, 43-27	FS1
11/19	at Utah State*	L, 35-31	FS1
11/26	HAWAI'I*	W, 27-14	SPECTRUM SPORTS
12/20	vs. Eastern Michigan!	12:30 p.m.	ESPN

Pacific Time listed for all games

- Mountain West game
- Famous Idaho Potato Bowl (Boise, Idaho)

SAN JOSÉ STATE (7-4, 5-3 MW) vs. EASTERN MICHIGAN (8-4, 5-3 MAC)

Dec. 20, 2022 // 12:30 p.m. (PT) // ESPN // Boise, Idaho (Albertsons Stadium)



45-61 (.425)

45-61 (.425)

0-0 (.000)

RECORD AT SCHOOL

OVERALL RECORD

VS. OPPONENT

INSIDE THE SERIES

27-41 (.397)

27-41 (.397)

0-0 (.000)

OVERALL: 0-1-0 STREAK: L1 IN YPSILANTI: - 0-0 IN SAN JOSE: - 0-0 NEUTRAL: - 0-1 LAST 5 MEETINGS: - 0-1

LAST FIVE MEETINGS

12/12/87 L 30-27 N Fresno (California Bowl)



- Quarterback Chevan Cordeiro (2,885 yards, tops in MW) is looking to be the first SJSU QB to throw for 3,000 yards since Josh Love did in 2019. Love also had 22 touchdowns in 2019 and Cordeiro is at 20 which leads the MW. Cordeiro has only thrown four interceptions and is looking to best the SJSU record of five (437 attempts), by Scott Rislov in 2003. Only four FBS QB's have over 300 passing attempts and less than four interceptions. Cordeiro's eight rushing touchdowns are most by an SJSU QB in the modern era. Cordeiro has been part of 28 touchdowns this season, the SJSU record is **David Fales** who was a part of 35 touchdowns (33 in the air) in 2013. Cordeiro was All-MW Second Team and went 170 passing attempts before throwing his first interception as a Spartan on a deflected ball at Fresno State (10/15).
- Wide receiver Elijah Cooks (983 yards) is looking to be the first 1,000 yard wide receiver for the Spartans since Tre Walker in 2019. Cooks (10 touchdowns) has the most touchdowns by any SJSU wide receiver since Chandler Jones had 15 in 2013. Cooks tied the SJSU record for three touchdown catches in a game against Utah State (11/19) earlier in the season. Cooks was named to the All-MW First Team.



OPENING DRIVE

- The Spartans are looking for their eighth bowl game win and first since 2015. SJSU is 7-4 all-time in bowl games which is good for a .636 winning pct. and seventh best in the country with teams who have played in 10 or more bowl games.
- SJSU's lone meeting against Eastern Michigan took place in the 1987 California Bowl where the Spartans fell 30-27 to the Eagles.
- Brent Brennan is leading the Spartans to his second bowl game as head coach of the Spartans and is the first head coach to lead the Spartans to two bowl games since Claude Gilbert in 1986 and 1987. This is also the first time since 1987 the Spartans have gone to two bowl games in three seasons.
- SJSU has a +12 turnover margin which is best in the MW and good for fifth in the country. In 2021, the Spartans had a -10 turnover margin.
- The Spartans only have six turnovers (4 int, 2 fumbles), with only five on offense and it would be the fewest for SJSU since they had nine turnovers in eight games in 2020. The 12 game record for the Spartans fewest turnovers is 13 in 2019. The fewest interceptions in a season for the Spartans is six in 1999, 1962 and 1956. The fewest fumbles for SJSU in a season is three in 2007.
- Defensive end Viliami "Junior" Fehoko was named Mountain West Defensive Player of the Year and was All-MW First Team (2020, 21, 22). Fehoko is the second SJSU player to win MW DPOTY in the last three seasons (Cade Hall, 2020). Fehoko was named to the Sporting News and PFF All-America Second Teams (ranked fifth with 57 QB pressures) and leads the MW and is sixth in the country with a career-high 18.5 tackles for loss and second in the league and 11th in the country with a career-high nine sacks. Fehoko also has a career-high 65 tackles, two forced fumbles, one fumble recovery and one pass deflection this season.
- Defensive end Cade Hall is one game played away from tying **Jack Snyder** for tops in SJSU history with 55 games played. The two-time MW first team (2020, 22) and 2020 MW DPOTY is in the SJSU top-five all-time in tackles for loss and sacks.
- Linebacker Kyle Harmon was named All-MW First Team for the third time (2020, 21, 22). He has 94 tackles this season and has 434 for his career which is good for third all-time in SJSU history.





Lawrence Tang Fan (1954-2022) was born in San Francisco, California, on September 9, 1954. He was a proud 1972 graduate of Lowell High School and received his degree in economics from the University of California Berkeley in 1976. After heading to the Midwest to earn his master's degree at Western Illinois in 1978, he worked at LaSalle University in the sports information department. Lawrence returned to the Bay Area when he accepted the Sports Information Director position at San Jose State in 1980.

Sports were a constant in Lawrence's life. A lifelong San Francisco Giants and San Francisco 49ers fan (how appropriate), he talked fondly of taking the buses to see games at Kezar Stadium with his brother, Stephen. His father was a 49ers season ticket holder until his death, even picking out his seats at Levi's Stadium. Lawrence and his brother continued this tradition as they remained ticket holders.

Serving in the SJSU Athletics Department for 42 years, Lawrence was a champion in representing San Jose State to local, state and national media. He put the Spartan student-athletes before himself and served the Bay Area media in many capacities including arranging interviews for all Spartan athletes and serving as the spokesman for the department.

One of his greatest achievements that he was proud to publicize happened on November 11, 2021, when he worked his 500th consecutive San Jose State football game.

Lawrence has been a great mentor to those who worked in the sports information/media relations/ strategic communications industry. He never forgot a face or a fact and treated everyone the same, whether you were the star guard on the basketball team, a walk-on on the women's water polo team, a national media member or a student reporter in your first semester.

His legacy will live on in everyone.



2003 - 2022

SJSU'S RECORD WHEN	
home	6-0
away	1-4
neutral	0-0
overtime	0-0
games decided by 3 pts or less	0-0
games decided by 4-10 pts	2-3
games decided by 11-14 pts	1-0
games decided by 14-17 pts	2-1
games decided by 18+ pts	5-0
vs. Top 25	0-0
vs. Top 10	0-0
vs. MW opponents	5-3
vs. Power 5 opponents	0-1
scoring first	3-4
leading at the half	5-2
tied at the half	0-0
trailing at the half	5-5
leading at start of 4th quarter	6-0
tied at start of 4th quarter	1-0
trailing at start of 4th quarter	0-4
leading with 5 mins remaining	5-1
tied with 5 mins remaining	1-0
trailing with 5 mins remaining	1-3
is successful on fourth down	5-0
is successful with two point conversion	0-1
has three or more field goals	0-1
punts less than five times	4-0 5-2
SJSU completes 60% or better passes	5-5
SJSU completes less than 60% of passes	
SJSU completes passes better than opponent SJSU passes for 200 yards	5-0 7-3
SJSU passes more yards than opponent	4-3
SJSU runs for 100 yards	4-0
SJSU runs less than 100 yards	3-4
SJSU has less transvers than opponent	4-3
SJSU has more turnovers than opponent	1-0
SJSU equals opponent in turnovers	2-1
SJSU has no turnovers	3-2
SJSU scores 17 pts or less	0-5
SJSU scores 17 - 20 pts	0-0
SJSU scores 21 - 23 pts	1-0
SJSU scores 24 -26 pts	0-0
SJSU scores 27 - 30 pts	2-1
SJSU scores 31 - 34 pts	2-1
SJSU scores 35 pts or more	5-0
Opponent scores 17 pts or less	6-1
Opponent scores 17-20 pts	0-0
Opponent scores 21-23 pts	0-1
Opponent scores 24-26 pts	0-1
Opponent scores 27-30 pts	1-0
Opponent scores 31-34 pts	0-1
Opponent scores 35 pts or more	0-2
On Thursday	1-0
On Friday	1-0
On Saturday	5-4
In September	2-1
In October	3-1
In November	2-2
In December	0-0
On National TV (ESPN, ESPN2, ESPNU, CBS Sports Network, FS1, FS2)	4-4
On NBC Sports Bay Area/California	2-0
On Mountain West Network	0-0
Miscellaneous	147
Current Streak	W1
Home Streak	W6
Road Streak	L3

- SJSU has played an NCAA low 11 games this season and their first 10 games started at 5:30 p.m. local time or later.
- The Spartans went 6-0 at home for the first time since 1978 and their first six win home season since 2006 when they went 6-1 at home.
- The Spartans finished the season with 36 sacks which was good for first in the MW and were fifth in the country averaging 3.27 sacks per game. The SJSU record for sacks in a season is 58 by the 1986 team. The 36 sacks are the most by an SJSU team since they had 41 sacks in 2012.
- Cornerback **Nehemiah Shelton** finished last season third in the country averaging 1.4 pass breakups a game. Shelton went five consecutive games breaking up a pass last season. The Gardena, Calif. native has a team leading eight this season and is tied for the team lead with two interceptions. Shelton was named MW honorable mention for the second season in a row.
- Safety **Tre Jenkins** is a two-time All-Mountain West Honorable Mention Selection (2021, 22) and has a career-high two interceptions, career-high five pass breakups, career-high two sacks and a career-high seven tackles for loss in 11 games played. He is also tied for the team lead with two interceptions and jas 60 tackles and a forced fumble as well plus led the team with nine tackles and one quarterback hit vs. Hawai'i (11/26).

PRONUNCIATIONS



Jalen Apalit-Williams - Jaylen AH-paul-lit Williams Gabriel Aguilar-Pinon - Gay-BRI-ol AGU-lar PIN-yawn Kavon Baptiste - KAH-Von Bap-TEE-st Dino Beslagic - Die-no BES-la-gic Kejuan Bullard - KEE-wan BULL-urd Jackson Canaan - Jackson CANE-in Chevan Cordeiro - CHEV-in Cord-AIR-row Cieonta Davis - See-on-TAE Davis Denaris Derosa Jr. - Duh-NAIR-is De-ROSE-a Justin Eklund - Justin EK-lynn Villami Fehoko - Vill-EE-ah-me FEH-okko Andrew Gonneville - Andrew Gone-A-ville Mikale Greer - Mv-KELL Greer Elisha Guidry - Ee-LIE-sha GID-dree Joseph Harbert - Joseph HAR-brr-tuh Rahyme Johnson - RA-heem Johnson Noah Lavulo - Noah LA-voo-low Terence Loville - Terence LUH-ville

Rahyme Johnson - RA-heem Johnson

Noah Lavulo - Noah LA-voo-low Terence Loville - Terence LUH-ville Alii Matau - AH-lee-e Mat-AHH-ew Dominick Mazotti - Dominick Maz-AUGHT-tea Malikhi Miller - Mal-ick-KAI Miller Jaime Navarro - HI-may Nah-vah-row Tyler Ostrom - Tyler OH-strum Damonie Perkins - DUH-money Perkins Kairee Robinson - Kyrie Robinson Dejon Roney - Duh-JOHN RONE-ee Davis Salom - DAY-vis SAH-lom Jairus Satele - Jai-RUSS SAH-tell-eh Makai Smith - Mack-EYE Smith Nehemiah Shelton - KNEE-uh-mv-uh Shelton Uluakinofo Taliauli - Ooh-loo-ah-KEE-no-foe Tah-lee-ah-OOH-lee Taren Shieve - Tear-EN SHY-vah Soane Toia - So-ON-ee TOE-ee-ah Alex Weir - Alex WE-er









MEDIA INFORMATION

Credential Requests

Credentials are issued for news and editorial coverage on a case-by-case basis to those filing game stories, accredited members from established media outlets, and personnel assigned by the sports information office. Requests should be directed to Sky Kerstein, sky. kerstein@sjsu.edu. The credential recipient agrees to all conditions set forth by the University relating to conduct and print, video, audio, digital and photographic game coverage.

Football Press Box

The CEFCU Stadium press box is located on the 7th Street side of the stadium and is an open-air facility. Carry a jacket with you. The press box remains open three hours after each contest.

Football Game Day Parking

Media parking passes for home football games are issued by the athletics media relations office.

Football Telephone Lines & Wireless Internet

Nine telephone lines and wireless internet are available for the working media in the press box area.

Photographers

Credentials are issued to newspapers, wire services, video crews and team photographers. NCAA rules limit photographers to a wide area behind the restraining line around the playing field and outside the 25-yard lines.

Production Truck & Satellite Uplink Parking

Production truck and satellite uplink parking is on the 7th Street side of the stadium. Arrangements must be made to park a truck overnight inside CEFCU Stadium.

Radio Broadcasts

The radio broadcast booth for the designated official flagship station of the visiting team at CEFCU Stadium is Box A on the mezzanine level of the press box and has space for five working individuals. ISDN and regular telephone service are provided.

Scouts

Space limitations prohibit seating and standing in the press box for scouting purposes.

Statistics & Services

Game statistics, play-by-play accounts and post-game quotes are compiled and distributed. FAX service is available. A meal is available two hours before kickoff.

Team Practices

During the football season, the Spartans practice in the morning. In-person, post-practice interview opportunities with the student-athletes, generally, occur at approximately 12:00 p.m. on Tuesdays, Wednesdays and Thursdays. Please contact the media relations office in advance with an interview request. Brent Brennan will have his weekly media availability at 1 p.m. every Tuesday in the Gold Room in Simpkins Stadium Center.

SJSU COMMUNICATIONS

Primary Football Contact:

SKY KERSTEIN ASSISTANT ATHLETICS DIRECTOR FOR COMMUNICATIONS AND BROADCASTING

sky.kerstein@sjsu.edu

Cell: (703) 597-4950

Secondary Football Contact:

GABRIELLE DUCHARME MULTIMEDIA SPECIALIST

gabrielle.ducharme@sjsu.edu

Cell: (562) 400-4783

Communications:

AMY VILLA DIRECTOR OF MEDIA RELATIONS

amy.villa@sjsu.edu

Cell: (408) 421-8604

MATT STRAPP ASSISTANT DIR. OF MEDIA RELATIONS

matthew.strapp@sjsu.edu

Cell: (562) 499-9633

Mailing Address:

Alan B. Simpkins Athletics Administration Building 1393 South 7th Street San Jose, CA 95008



WEEKLY SCHEDULE

SUNDAY

(MT)

Practice - 9:30 a.m. (MT) to 11:00 a.m. 19

MONDAY

of Fame)

1:45 p.m. (MT)
- Famous Idaho
Potato Bowl Press
Conference (Coach
Brennan and two
student-athletes at
the Allen Noble Hall

20

TUESDAY

12:30 p.m. (PT) -SJSU against EMU in the Famous Idaho Potato Bowl on ESPN 14

WEDNESDAY

Practice - 11:10 a.m. - 12:30 p.m.

13

THURSDAY

Practice - 11:00 a.m. - 12:30 p.m.

16 FRIDAY

to Idaho

No Practice - Travel

17 SATURDAY

(MT)

Practice - 1:45 p.m. (MT) to 3:15 p.m.

HIGHLIGHTED PLAYERS-OFFENSE


Q	B	



#2 Chevan Cordeiro 6-1, 190, Jr., Honolulu, Hawaii

Transferred from Hawai'i prior to 2022 season/MW Player of the Week (10/03/22 & 10/10/22)

All-Mountain West Second Team (2022)	
Thrown for a career-high 2 885 yards and a career-high 20 touchdowns this ceason which hot	h la-





Has played in three games this season with one passing attempt Completed a redshirt season in 2021 Appeared in one game at WMU (9/25/21)

Ran for career-high 148 yards on career-high 24 carries vs. Hawai'i (11/26/22) 12 carries for 69 yards at Utah State (11/19/22) Nine carries for 32 yards at San Diego State (11/12/22) Ran for two TD's and 64 yards vs. CSU (11/05/22)

#24 Shamar Garrett 5-9, 180, Jr., Livermore, Calif.

#32 Kairee Robinson

5-8, 200, Sr., Antioch, Calif.

One catch for five yards vs. CSU (11/05/22)

GP Rush Yds. Avg. TD One catch for 14 yards vs. Nevada (10/29/22) Four carries for nine yards and one catch for 27 yards vs. UNLV (10/7/22) 2022 11 19 23 1.2 0





#85 Jackson Canaan

6-3, 225, So., Sacramento, Calif.

Two catches foe 20 yards vs. Hawai'i (11/26/22)

Career-high three catches and first career TD at Utah State (11/19/22)

Two catches for 21 yards at San Diego State (11/12/22) Had two catches for nine yards in 2021

Career-high two catches for career-high 35 yards and a TD at San Diego State (11/12/22) #86 Skylar Loving-Black

One catch for eight yards and first career TD at Wyoming (10/1/22) 6-4, 230, Jr., San Jose, Calif.

Two catches for 10 yards at Auburn (9/10/22)

2022	6	7	54	7.7	1	17
Career	11	9	63	7.0	1	17
Car. Hig	hs:	3	21		1	17
Year	GP	Rec.	Yds.	Avg.	TD	Long
Year 2022	GP 7	Rec.	Yds. 59	Avg. 9.8	TD	Long 32
	7			_	TD 2	

34 566 16.6 0

93 1,429 15.4 9

GP Rec. Yds. Avg. TD

89

Year

Car. Highs:

101 1,310 13.0

Year GP Rec Yds. Avg. TD Long

11 233 383 60.8 2,885

2022

Car. Highs:

722 1,218 59.3 9,052

GP Cmp Att.. Pct. Yds TD/INT

0/0

0/0

Long

Long

65

GP

0

0 1 0.0 0

GP Rush Yds. Avg. TD 11 143 696 49

41 329 1,463 4.4 13





#11 Justin Lockhart

6-2, 200, So., Los Angeles, Calif.

Transferred from Nevada prior to 2022 season/MW Honorable Mention (2022) Caught two passes for 51 yards vs. Hawai'i (11/26/22)

Caught six for 87 yards at Utah State (11/19/22)

Three catches for 39 yards vs. CSU (11/05/22) Two catches for 22 yards at Utah State (11/19/22)

Three catches for 23 at San Diego State (11/12/22) Four catches for 25 yards vs. CSU (11/05/22)

Long Year GP Rec. Yds. Avg. TD 11.3 0 7 140 ---





#9 Isaiah Hamilton

#13 Jermaine Braddock

6-1, 191, Sr., Covina, Calif.

5-11, 180, Sr., Baldwin Park, Calif.

Had a TD with three catches for 39 yards at San Diego State (11/12/22)

Two catches for 44 yards vs. CSU (11/05/22)

First catch of season for 8 yards vs. Nevada (10/29/22) Ran for 11 yards on one attempt vs. Portland St. (9/1/22)

Transferred from Nevada prior to 2021 season **#7 Charles Ross**

Tied career-high with six catches for 66 yards at Wyoming (10/01/22)

Caught a 39 yard touchdown vs. WMU (9/24/22)

Had five catches for 89 yards including one for 40 yards at Auburn (09/10/22)

Transferred from Nevada prior to 2022 season/All-Mountain West First Team (2022) Career-high 10 touchdown catches and career-high 983 receiving yards 10 catches for 121 yards and two touchdowns vs. Hawai'i (11/26/22)





#4 Elijah Cooks

6-4, 215, Gr., Atascadero, Calif.

6-2, 180, Jr., Culver City, Calif.

Career-high 3 TD catches plus 125 yards at Utah State (11/19/22) One catch for 7 yards at Utah State (11/19/22) #12 Malikhi Miller One catch for 7 yards at Fresno State (10/15/22) 6-4, 195, So., Oakland, Calif. Two catches for 10 yards vs. UNLV (10/7/22)

63 983 15.6 10 50 178 2,461 13.8 28 14 197 GP Rec. Yds. Avg. TD Year Long 11 4 24 6.0 0





#79 Fernando Carmona, Jr.

6-5, 265, Fr-R., Las Vegas, Nev.

6-3, 275, Fr., Temecula, Calif.

Has 11 starts this season Started his first game vs. Portland St. (9/1/22)

Appeared in one game in 2021 Lettered in football (Coach Eric Capetillo), basketball, and tennis at Las Vegas (Nev.) High

Outside of his freshman season when he divided his playing time between center and left tackle, Steele was a left tackle his last three

seasons at Murrieta Valley High in Murrieta, Calif. (Coach George Wilson) In his senior season, he was named the league's most valuable offensive lineman and was a team captain for the Nighthawks' league





#70 Malik Williams

#78 Jake Steele

6-4, 295, So-R., Hayward, Calif.

Transferred from Wyoming prior to 2022 season Started at Utah State (11/19/22) and vs. Hawai'i (11/26/22)

#61 Marist Talavou

6-2, 320, So-R., Norwalk, Calif.

Had first career start vs. UNLV (10/7/22) Has 24 career starts under his belt

Had first start vs. WMU (9/24/22) Played against vs. Portland St. (9/1/22) Transferred from Utah prior to 2022 season



2022

2022

Career:

2022





#74 Anthony Pardue

6-5, 295, Sr., Murrieta, Calif.

Has started every game this season Started vs. Portland St. (9/1/22)

#67 Kai Davison

6-2, 265, Fr-R., Novato, Calif.

Started in 3-of-12 games played in 2021 Saw action in seven games in 2020

Played in first game vs. Portland St. (9/1/22)

Lettered in football (Coach Mazi Moayed) and track and field at Marin Catholic High in Kentfield, Calif A two-time San Francisco Chronicle All-Metro team selection





#54 Jaime Navarro

6-3, 288, Sr., Temecula, Calif.

Has started 10 games this season Started vs. Portland St. (9/1/22) Started all 12 games in 2021

1-of-3 to start on offensive line in all games in 2021

#71 Tyler Ostrom 6-3, 282, Sr., Ventura, Calif.

Made first career start at Wyoming (10/01/22) Mountain West All-Academic Team Honoree (2020, 21) Appeared in all 12 games in 2021 with no starts



#55 James McNorton

6-5, 275, Fr-R., Brentwood, Calif.

Transferred from Washington State prior to 2022 season Has started in nine games in 2022

#78 Jake Steele 6-3, 275, Fr., Temecula, Calif. Started in firsrt game vs. Portland St. (9/1/22) Attended Liberty High School in Brentwood, Calif

Outside of his freshman season when he divided his playing time between center and left tackle, Steele was a left tackle his last three seasons at Murrieta Valley High in Murrieta, Calif. (Coach George Wilson)

In his senior season, he was named the league's most valuable offensive lineman and was a team captain for the Nighthawks' league

Career.	10
Year	GP
2022	11
Career	37
Voar	GD



10

10

Year	GP
2022	11
Career	28





HIGHLIGHTED PLAYERS-DEFENSE

DE	9
	W



#92	Cad	e H	all		
6-3	270	Gr	Morgan Hill	Calif	

#31 Noah Lavulo

Preseason Mountain West Co-Defensive Player of the Year (2022), Preseason All-Mountain West (2022)

Played in 54th game which is one behind SJSU record vs. Hawai'i (11/26/22)

Started and had a sack, two tackles for loss, one forced fumble and four tackles at Utah State (11/19/22) Transferred from College of San Mateo prior to 2022 season

Had two tackles vs. Hawai'i (11/26/22) Had two tackles at Utah State (11/19/22) 6-2, 245, Jr., Burlingame, Calif.

Had three tackles vs. Hawai'i (11/26/22) #90 Lando Grev Five tackles at Utah State (11/19/22) 6-2, 290, Gr., Pago Pago, American Samoa Had a sack and a TFL at San Diego State (11/12/22)

Had a sack and a tackle for loss at Fresno State (10/15/22) Three tackles at Utah State (11/19/22) #78 Soane Toia

Three tackles at San Diego State (11/12/22)
Five tackles with 2.0 for loss and a sack vs. CSU (11/05/22) 6-1, 290, Jr., Nuku'alosa, Tonga

Four tackles with 1.0 for loss vs. Nevada (10/29/22)

MW Defensive Player of the Year (22), All-MW First Team (20, 21, 22), SN & PFF All-America 2nd Team (22) #42 Viliami "Junior" Fehoko Mountain West Defensive Player of the Week (10/31/22)
Leads the MW and is fourth in the country with a career-high 18.5 tackles for loss and is second in the 6-4, 263, Jr., East Palo Alto, Calif.

league and 10th in the country with a career-high nine sacks Transferred from College of San Mateo prior to 2022 season #31 Noah Lavulo

Had two tackles vs. Hawai'i (11/26/22) Had two tackles at Utah State (11/19/22) 6-2, 245, Jr., Burlingame, Calif.

Two tackles vs. Hawai'i (11/26/22) #16 Rico Tolefree

One tackle at Utah State (11/19/22) One tackle at San Diego State (11/12/22) 6-1, 233, Sr., Richmond, Calif. One tackle vs. Nevada (10/29/22)

Two tackles vs. Hawai'i (11/26/22) #14 Elijah Wood Career-best seven tackles at Utah State (11/19/22) One tackle at San Diego State (11/12/22) 6-3, 205, So., Elk Grove, Calif.

Six tackles vs. Hawai'i (11/26/22) #6 Brvun Parham Career-best 14 tackles plus a sack at Utah State (11/19/22) 6-1, 210, So., Long Beach, Calif. Nine tackles and a pass break up at San Diego State (11/12/22)

#8 Alii Matau

MW Freshman of the Week (9/26/22) #10 Jordan Pollard Six tackles at Utah State (11/19/22)

One tackle and one pass break up vs. CSU (11/05/22)

Fourth Team Athlon All-Mountain West Defense (2022) A sack, a TFL and six tackles vs. Hawai'i (11/26/22)

6-2, 210, Fr., Los Angeles, Calif. Career-high nine tackles including career high 2.0 for loss at San Diego State (11/12/22)

Preseason All-Mountain West (2022), All-Mountain West First Team (2020, 21, 22) #45 Kyle Harmon Fourth in SJSU all-time tackles with 434 Season high 14 tackles at Utah State (11/19/22)

6-0, 225, Gr., Antioch, Calif. Led team with 10 tackles and a sack plus 2.0 TFL's at San Diego State (11/12/22)

Transferred from UCLA prior to 2020 season #12 Rahyme Johnson One tackle vs. Hawai'i (11/26/22) 6-4, 220, Gr., Los Angeles, Calif.

One tackle at Utah State (11/19/22)

6-1, 226, GR., Milpitas, Calif. Three tackles at Utah State (11/19/22) Three tackles at San Diego State (11/12/22) Transferred from Oregon State prior to 2020 season #33 Matthew Tago

Two tackles at San Diego State (11/12/22) 6-2, 225, Sr., Palmdale, Calif. First game of season, career high 2 TFL's, plus a sack and 2 tackles vs. CSU (11/05/22)

Started and had three tackles including 1.0 for loss and a PBR vs. Nevada (10/29/22) Started with a fumble recovery and 3 tackles at Fresno State (10/15/22) Started and had four tackles vs. UNLV (10/7/22) #7 Kenvon Reed 6-0, 181, Jr., Sacramento, Calif.

Started and had a tackle at Wyoming (10/01/22) #25 Michael Dansby Four tackles and two pass breakups vs. Hawai'i (11/26/22) One tackle at Utah State (11/19/22)

6-0, 175, Fr., Oakland, Calif. First career int at San Diego State (11/12/22)

Transferred from USC prior to 2022 season/All-Mountain West Honorable Mention (2022) #1 Chase Williams One tackle for loss and two pass breakups vs. Hawai'i (11/26/22) Seven tackles and second INT of season at Utah State (11/19/22) 6-1, 220, Ir-R., Fastvale, Calif.

Has played in four games this season #19 B.J. Johnson Made four appearances in 2021 6-2, 200, Jr., Santa Rosa, Calif. Saw action in three games as a reserve safety and special teams contributor in 2020

All-Mountain West Honorable Mention (2022) #22 Tre Jenkins Arthur Ashe, Jr. Sports Scholar Award recipient (2020, 21, 22), Campbell Trophy Semifinalist (2022)

Three tackles with 0.5 for loss at San Diego State (11/12/22)

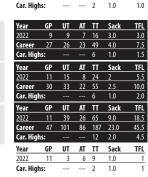
6-1, 213, Sr., Stockton, Calif. Led team with nine tackles and one QBH vs. Hawai'i (11/26/22) INT and fumble recovery at Utah State (11/19/22)

Academic All-Mountain West Award (2018, 19, 20, 21) #20 Tre White One tackle vs. Hawai'i (11/26/22) 6-0, 189, Gr., Benicia, Calif. One tackle at Utah State (11/19/22)

All-Mountain West Honorable Mention (2022) #23 Nehemiah Shelton Second Team Preseason Athlon All-Mountain West Defense (2022) Career-high four pass deflectons plus a TFL and eight tackles vs. Hawai'i (11/26/22) 6-2, 185, Gr., Gardena, Calif.

Started and had eight tackles and a pass deflection at Utah State (11/19/22) #38 Elisha Guidry

Transferred from UCLA prior to 2022 season Had two tackles at SDSU (11/12/22) 5-11, 190, Jr-R., Long Beach, Calif. Had a tackle vs. CSU (11/05/22)



GP UT

2022

180 25 5

AT TT Sack

6 9

42 N

TFL

1.0

Year	GP	UT	AT	TT	Sack	TFL
2022	11	5	6	11	0	(
Career	57	48	45	93	3.0	7-24
Car. High	ıs:			6	2.0	1.5
Voor	GD	ШТ	ΑТ	TT	Sack	TEI

2022	11	13	13	26	0.0	1.0
Car. Hig	hs:			7	0.0	1.0


Year	GP	UT	AT	TT	Sack	TFL
2022	1`	35	34	69	2.0	4.0
Career	18	41	47	88	2.0	5.0
Car. High	ns:			14	1.0	2.0
Year	GP	UT	AT	TT	Sack	TFL
2022	10	20	20	40	0.0	3.0

Car. High	ıs:			9	0.0	2.0
Year	GP	UT	AT	TT	Sack	TFL



Year	GP	UT	AT	TT	Sack	TFL
2022	11	30	18	48	5.5	6.5
Career	41	94	59	153	10.0	16.0
Car. Hig	ns:			9	3.0	3.5
Year	GP	UT	AT	TT	Sack	TFL
2022	2	3	1	4	1.0	2.0

Car. Highs:



1.0



Car. Hig	ıhs:			7	2.0	1/2
Year	GP	UT	AT	TT	TFL	INT/PD
2022	4	0	0	0	0	0/0
Car. Hic	ıhs:			0	0	0/1

Year	GP	UT	AT	TT	TFL	INT/PD
2022	11	43	17	60	7.0	2/5
Career	45	127	53	180	9.0	4/10
Car. High	15:			11	1.5	1/2
Year	GP	UT	AT	TT	TFL	INT/PD
2022	6	3	2	5	0	0/0



0/0

2022 11 3 1 4

Car. Highs:





HIGHLIGHTED PLAYERS-SPECIAL TEAMS





#49 Taren Schive 6-0, 170, So., Riverside, Calif.

- Made a FG from 26 yards and 21 yards vs. Hawai'i (11/26/22)
- •
- Made 41 yard FG at Utah State (11/19/22) Went 3/3 in extra points at SDSU (11/12/22) Went 4/4 in extra points vs. CSU (11/05/22)

<u>Year</u>	GP_	<u>FG</u>	FGA	Lg.	PAT	Pts.
2022	11	12	17	43	34-36	70
Career	22	12	17	43	34-36	70
Car. Higl	ns:	3	4	40	5-5	10







#28 Travis Benham 6-3, 210, Sr., Pacifica, Calif.

6-1, 210, So-R., Colfax, Calif.

#99 Alex Weir

Transferred from City College of San Francisco
Had one punt for 25 yards and it landed inside the 20 vs. Hawai'i (11/26/22)
Had one punt for 36 yards and inside the 20 at Utah State (11/19/22)
Had four nunts for 156 vards includina a 50 varder and 2 inside 20 vs. CSU (11/05/22)
Transferred from Sacramento City College prior to 2022 season

Had one punt ofr 34 yards vs. Hawai'i (11/26/22) Had four punts for 132 yards including one inside the 20 at Utah State (11/19/22) Had five punts for 184 yards









Long snapper in 42 collegiate games including all games in 2022 Mountain West Scholar-Athlete (2021)

Academic All-Mountain West Team Honoree (2020, 21, 22)

<u>Year</u>	GP	<u>Punt</u>	Yds.	Avg.	I-20	<u>lg</u>
2022	11	27	1,088	40.3	13	57
Career	11	27	1,088	40.3	13	57
Car. High	IS		223	44.6		57
Year	GP	Punt	Yds.	Avg.	I-20	LG
2022	7	24	977	40.7	5	57
Career	7	24	977	40.7	5	57
Car. High	15	8	376	47.0	2	57
Year		GP				
2022		11				
Career		42				











5-9, 180, Jr., Livermore, Calif.

5-10, 185, SO., Bakersfield, Calif.

Returned four kicks for 84 yards including one for 25 Returned two kicks for 23 yards

Returned one kick for 16 yards

Returned two kicks for 23 yards

Transferred from Bakersfield College prior to 2022 season Had one kick return for 15 yards vs. Hawai'i (11/26/22) Had two kick trurns for 32 yards at Utah State (11/19/22)

Car. Highs:	3/32	30	4/131	98	1
Year	PR/Yds.	Lg.	KR/Yds.	Lg.	TD
2022	0/0	0	4/54	17	0
Car. Highs:	0/0	0	4/54	28	0

16/291





#24 Shamar Garrett

#9 Isaiah Hamilton 5-11, 180, Sr., Baldwin Park, Calif.

5-9, 180, Jr., Livermore, Calif.

Had 286 kick return yards and returned nine punts for 90 yards (2021)

Scored on a 98-yard touchdown return to open the second half against Nevada and spark the Spartans'

come-from-behind victory (12/11/20)
Averaged 49.8 all purpose yards in 2021
Had three punt returns for 15 yards vs. WMU (9/24/22)
Had one punt return for career high 19 yards vs. Portland St. (9/1/22)
Appeared in 14 gapper in 2021

Appeared in 11 games in 2021 Goes long for season-high reception of 47 yards against Southern Utah (8/28/21), finishing with two

Year	PR/Yds.	Lg.	KR/Yds.	Lg.	TD
2022	1/0	0	16/291	32	0
Career	10/110	30	43/949	98	1
Car. Highs:	3/32	30	4/131	98	1
Year	PR/Yds.	Lg.	KR/Yds.	Lg.	TD
<u>Year</u> 2022	PR/Yds. 3/34	Lg. 19	KR/Yds. 0/0	Lg. 0	TD
				Lg. 0 20	TD 0 0

PREVIOUS GAMES

OPPONENT/SCORE	RUSH ATT-YDS	COMP-ATT-INT	PASS YDS	PLAYS-YDS RETU	JRN YDS	PEN/TO'S
Portland State/W-21-17	29-49/35-125	15-30-0/24-37-2	239/270	59-288/72-395	14/25	3-7/0-3
At Auburn/L-24-16	29-54/38-210	24-40-0/14-23-2	275/168	69-329/61-378	15/25	8-9/0-2
Western Mich./W-34-6	23-128/50-130	18-29-0/8-13-1	269/71	52-397/63-201	57/130	11-12/1-1
At Wyoming*/W-33-16	39-142/31-143	21-37-0/8-22-1	314/110	76-456/53-253	54/32	5-5/0-1
UNLV*/W-40-7	36-203/27-52	18-27-0/16-28-0	230/161	63-433/55-213	45/38	3-6/0-1
At Fresno State*/L-17-10	23-37/36-104	22-46-1/22-32-1	294/230	69-331/68-334	14/25	7-4/1-3
At New Mexico State (PPD)) 0-0/0-0	0-0-0/0-0-0	0/0	0-0/0-0	0/0	0-0/0-0
Nevada*/W-35-28	29-25/38-70	33-45-0/18-29-1	340/223	74-365/67-293	16/45	7-11/1-1
Colorado State*/W-28-16	21-81/36-135	27-42-1/18-34-2	274/333	63-355/70-468	23/25	8-13/1-2
At San Diego State*/L-43-	27 21-28/45-157	19-33-1/17-23-1	195/268	54-223/68-425	84/125	1-7/1-1
At Utah State*/L-35-31	28-84/50-186	20-30-0/23-35-2	257/244	58-341/85-430	32/112	5-8/0-3
Hawai'i*/W-27-14	40-191/26-43	17-26-1/25-45-0	208/230	66-399/71-273	15/43	6-4/1-0

IMPORTANT UPCOMING MILESTONES

CAREER - TACKLES FOR LOSS	S (Since 1973)	SEASON - PASSIN					
NAME (SEASONS)	NO.	NAME (SEASON)		PC		TD	
1 Travis Johnson (2009-12)	49.0	1 David Fales (2012)			4,193	33	
2 Viliami Fehoko (2018-22)	45.5	2 David Fales (2013)			4,189	33	
3 Cade Hall (2018-22)	42.0	3 Josh Love (2019)			3,923	22	
Jarron Gilbert (2005-08)	42.0	4 Mike Perez (1987)			3,260	22	
4 Lyneil Mayo (1989-90)	40.5	5 Scott Rislov (2002)			3,251	22	
5 Rayford Roberson (1975-78)	37.0	6 Matt Faulkner (2011)			3,149	13	
6 Bob Overly (1980-81)	35.5	7 Ed Luther (1979)			3,049	20	
7 Carl Ihenacho (2006-09)	33.5	8 Adam Tafralis (2007)			3,022	18	
8 Christian Tago (2013-16)	33.0	9 Scott Rislov (2003)			3,016	18	
9 Justin Cole (2006-09)	30.5	10 Mike Perez (1986)	384	228	2,934	14	
10 Frank Ginda (2015-17)	29.0	11 Chevan Cordeiro (2022)	383	233	2,885	20	
Keith Smith (2010-13)	29.0						
		SEASON - PASS RECE					
SEASON - TACKLES FOR LOSS	S (Since 1973)	NAME (SEASON)			. AVG.		
NAME (SEASONS)	NO.	1 Edell Shepherd (2001)	83	1,50			
1 Bob Overly (1981)	24.5	2 Chandler Jones (2013)	79	1,35			
2 Jarron Gilbert (2008)	22.0	3 Noel Grigsby (2012)	82	1,30			
3 Travis Johnson (2012)	21.5	4 Guy Liggins (1987)	77	1,20			
4 Lyneil Mayo (1990)	21.0	5 Kevin Jurovich (2007)	85	1,18			
5 Lyneil Mayo (1989)	20.5	6 Tre Walker (2019)	79	1,16	1 14.7	2	
6 Rayford Roberson (1978)	20.0	7 Elijah Cooks (2022)	63	98			
7 Raymond Bowles (1991)	19.5	Guy Liggins (1986)	72	98	3 12.8	6	
8 Carl Ihenacho (2008)	18.5	9 Oliver Newell (1997)	58	94	2 16.2	. 11	
Viliami Fehoko (2022)	18.5	10 Eric Richardson (1983)	54	91	1 16.0	8	
10 Tony Ficklin (2004)	17.0	11 James Jones (2006)	70	89	3 12.8	10	
		12 Kevin Evans (1988)	61	88	7 14.5	4	
CAREER - QUARTERBACK SACE	KS (since 1980)	13 Noel Grigsby (2011)	89	88	6 9.9		
NAME (SEASONS)	NO.	14 Tyler Winston (2013)	58	85	8 14.8	5	
1 Travis Johnson (2009-2012)	32.0	15 David Richmond (2007)	55	85	2 15.5	3	
2 Lyneil Mayo (1989-90)	30.0	16 Windrell Hayes (1996)	58	84	8 14.6		
3 Bob Overly (1980-81)	26.5	17 Lafo Malauulu (1986)	56	84	4 15.1	. 5	
		T 1 D 1 (800 c)			4 16.2	. 7	
4 Cade Hall (2018-22)	25.5	John Broussard (2006)	52	84	± 10.2	. ,	
4 Cade Hall (2018-22) 5 Viliami Fehoko (2018-22)	25.5 23.0	John Broussard (2006) 19 Tim Kearse (1981)	52 61	84:			
		· · · · · · · · · · · · · · · · · · ·			2 13.8	7 6	
5 Viliami Fehoko (2018-22)	23.0	19 Tim Kearse (1981)	61	84	2 13.8 5 13.9	7 6	
5 Viliami Fehoko (2018-22) 6 Jarron Gilbert (2005-08)	23.0 21.5	19 Tim Kearse (1981) 20 Jalal Beauchman (2010)	61 60	842 833 833 822	2 13.8 5 13.9 2 11.6 2 14.7	7 6 7 4	
5 Viliami Fehoko (2018-22) 6 Jarron Gilbert (2005-08) Terry McDonald (1983-84)	23.0 21.5 21.5	19 Tim Kearse (1981) 20 Jalal Beauchman (2010) 21 David Richmond (2008)	61 60 72	842 833 833 822	2 13.8 5 13.9 2 11.6	7 6 7 4	
5 Viliami Fehoko (2018-22) 6 Jarron Gilbert (2005-08) Terry McDonald (1983-84) 8 Carl Ihenacho (2006-09)	23.0 21.5 21.5 17.0	19 Tim Kearse (1981) 20 Jalal Beauchman (2010) 21 David Richmond (2008) 22 Noel Grigsby (2010)	61 60 72 56	842 833 833 822	2 13.8 5 13.9 2 11.6 2 14.7	7 6 7 4	
5 Viliami Fehoko (2018-22) 6 Jarron Gilbert (2005-08) Terry McDonald (1983-84) 8 Carl Ihenacho (2006-09) Rod Traylor (1980-81)	23.0 21.5 21.5 17.0 17.0	19 Tim Kearse (1981) 20 Jalal Beauchman (2010) 21 David Richmond (2008) 22 Noel Grigsby (2010) 23 Bailey Gaither (2019)	61 60 72 56 52	842 833 833 823 813	2 13.8 5 13.9 2 11.6 2 14.7 2 15.6	7 6 7 4 6 6	
5 Viliami Fehoko (2018-22) 6 Jarron Gilbert (2005-08) Terry McDonald (1983-84) 8 Carl Ihenacho (2006-09) Rod Traylor (1980-81) 10 Anthony Washington (1990-92) SEASON - QUARTERBACK SACK	23.0 21.5 21.5 17.0 17.0 15.5 KS (Since 1979)	19 Tim Kearse (1981) 20 Jalal Beauchman (2010) 21 David Richmond (2008) 22 Noel Grigsby (2010)	61 60 72 56 52	842 833 833 823 813	2 13.8 5 13.9 2 11.6 2 14.7 2 15.6	7 6 7 4 6 6	
5 Viliami Fehoko (2018-22) 6 Jarron Gilbert (2005-08) Terry McDonald (1983-84) 8 Carl Ihenacho (2006-09) Rod Traylor (1980-81) 10 Anthony Washington (1990-92)	23.0 21.5 21.5 17.0 17.0 15.5 KS (Since 1979) NO.	19 Tim Kearse (1981) 20 Jalal Beauchman (2010) 21 David Richmond (2008) 22 Noel Grigsby (2010) 23 Bailey Gaither (2019)	61 60 72 56 52	841 833 833 822 813	2 13.8 5 13.9 2 11.6 2 14.7 2 15.6	7 6 7 7 4 6 6	
5 Viliami Fehoko (2018-22) 6 Jarron Gilbert (2005-08) Terry McDonald (1983-84) 8 Carl Ihenacho (2006-09) Rod Traylor (1980-81) 10 Anthony Washington (1990-92) SEASON - QUARTERBACK SACE NAME (SEASONS) 1 Bob Overly (1981)	23.0 21.5 21.5 17.0 17.0 15.5 KS (Since 1979) NO. 17.0	19 Tim Kearse (1981) 20 Jalal Beauchman (2010) 21 David Richmond (2008) 22 Noel Grigsby (2010) 23 Bailey Gaither (2019) SJSU BOWL HIS 2020: Arizona Bowl, Tucson, Ariz., Ball State 34,	61 60 72 56 52 STO	841 833 833 822 813	2 13.8 5 13.9 2 11.6 2 14.7 2 15.6	7 6 7 7 4 6 6	
5 Viliami Fehoko (2018-22) 6 Jarron Gilbert (2005-08) Terry McDonald (1983-84) 8 Carl Ihenacho (2006-09) Rod Traylor (1980-81) 10 Anthony Washington (1990-92) SEASON - QUARTERBACK SACE NAME (SEASONS) 1 Bob Overly (1981) 2 Lyneil Mayo (1989)	23.0 21.5 21.5 17.0 17.0 15.5 KS (Since 1979) NO. 17.0 16.5	19 Tim Kearse (1981) 20 Jalal Beauchman (2010) 21 David Richmond (2008) 22 Noel Grigsby (2010) 23 Bailey Gaither (2019)	61 60 72 56 52 STO	841 833 833 822 813	2 13.8 5 13.9 2 11.6 2 14.7 2 15.6	7 6 7 7 4 6 6	
5 Viliami Fehoko (2018-22) 6 Jarron Gilbert (2005-08) Terry McDonald (1983-84) 8 Carl Ihenacho (2006-09) Rod Traylor (1980-81) 10 Anthony Washington (1990-92) SEASON - QUARTERBACK SACE NAME (SEASONS) 1 Bob Overly (1981) 2 Lyneil Mayo (1989) 3 Lyneil Mayo (1990)	23.0 21.5 21.5 17.0 17.0 15.5 KS (Since 1979) NO. 17.0 16.5 13.5	19 Tim Kearse (1981) 20 Jalal Beauchman (2010) 21 David Richmond (2008) 22 Noel Grigsby (2010) 23 Bailey Gaither (2019) SJSU BOWL HIS • 2020: Arizona Bowl, Tucson, Ariz., Ball State 34, 9 (Played without 30+ players due to Covid protocomes)	61 60 72 56 52 STO	84: 83: 82: 81: RY (2 13.8 5 13.9 2 11.6 2 14.7 2 15.6 (7-4) State	7 6 6 7 4 6 6	
5 Viliami Fehoko (2018-22) 6 Jarron Gilbert (2005-08) Terry McDonald (1983-84) 8 Carl Ihenacho (2006-09) Rod Traylor (1980-81) 10 Anthony Washington (1990-92) SEASON - QUARTERBACK SACE NAME (SEASONS) 1 Bob Overly (1981) 2 Lyneil Mayo (1989) 3 Lyneil Mayo (1990) 4 Travis Johnson (2012)	23.0 21.5 21.5 17.0 17.0 15.5 KS (Since 1979) NO. 17.0 16.5 13.5	19 Tim Kearse (1981) 20 Jalal Beauchman (2010) 21 David Richmond (2008) 22 Noel Grigsby (2010) 23 Bailey Gaither (2019) SJSU BOWL HIS 2020: Arizona Bowl, Tucson, Ariz., Ball State 34,	61 60 72 56 52 STO	84: 83: 82: 81: RY (2 13.8 5 13.9 2 11.6 2 14.7 2 15.6 (7-4) State	7 6 6 7 4 6 6	
5 Viliami Fehoko (2018-22) 6 Jarron Gilbert (2005-08) Terry McDonald (1983-84) 8 Carl Ihenacho (2006-09) Rod Traylor (1980-81) 10 Anthony Washington (1990-92) SEASON - QUARTERBACK SACE NAME (SEASONS) 1 Bob Overly (1981) 2 Lyneil Mayo (1989) 3 Lyneil Mayo (1990) 4 Travis Johnson (2012) 5 Terry McDonald (1984)	23.0 21.5 21.5 17.0 17.0 15.5 KS (Since 1979) NO. 17.0 16.5 13.5 13.0 11.0	19 Tim Kearse (1981) 20 Jalal Beauchman (2010) 21 David Richmond (2008) 22 Noel Grigsby (2010) 23 Bailey Gaither (2019) SJSU BOWL HIS • 2020: Arizona Bowl, Tucson, Ariz., Ball State 34, (Played without 30+ players due to Covid protoco • 2015: Cure Bowl, Orlando, Fla., San José State 22	61 60 72 56 52 STO San J	84: 83: 82: 81: RY (losé	2 13.8 5 13.9 2 11.6 2 14.7 2 15.6 (7-4) State	7 6 6 7 7 4 6 6 6 6 6 6 6 6 6 6 6 6 6 6	
5 Viliami Fehoko (2018-22) 6 Jarron Gilbert (2005-08) Terry McDonald (1983-84) 8 Carl Ihenacho (2006-09) Rod Traylor (1980-81) 10 Anthony Washington (1990-92) SEASON - QUARTERBACK SACE NAME (SEASONS) 1 Bob Overly (1981) 2 Lyneil Mayo (1989) 3 Lyneil Mayo (1990) 4 Travis Johnson (2012) 5 Terry McDonald (1984) Rod Traylor (1980)	23.0 21.5 21.5 17.0 17.0 15.5 KS (Since 1979) NO. 17.0 16.5 13.5 13.0 11.0	19 Tim Kearse (1981) 20 Jalal Beauchman (2010) 21 David Richmond (2008) 22 Noel Grigsby (2010) 23 Bailey Gaither (2019) SJSU BOWL HIS • 2020: Arizona Bowl, Tucson, Ariz., Ball State 34, (Played without 30+ players due to Covid protoco • 2015: Cure Bowl, Orlando, Fla., San José State 22	61 60 72 56 52 STO San J	84: 83: 82: 81: RY (losé	2 13.8 5 13.9 2 11.6 2 14.7 2 15.6 (7-4) State	7 6 6 7 7 4 6 6 6 6 6 6 6 6 6 6 6 6 6 6	Green 20
5 Viliami Fehoko (2018-22) 6 Jarron Gilbert (2005-08) Terry McDonald (1983-84) 8 Carl Ihenacho (2006-09) Rod Traylor (1980-81) 10 Anthony Washington (1990-92) SEASON - QUARTERBACK SACE NAME (SEASONS) 1 Bob Overly (1981) 2 Lyneil Mayo (1989) 3 Lyneil Mayo (1990) 4 Travis Johnson (2012) 5 Terry McDonald (1984) Rod Traylor (1980) 7 Sam Kennedy (1986)	23.0 21.5 21.5 17.0 17.0 15.5 KS (Since 1979) NO. 17.0 16.5 13.5 13.0 11.0 11.0	19 Tim Kearse (1981) 20 Jalal Beauchman (2010) 21 David Richmond (2008) 22 Noel Grigsby (2010) 23 Bailey Gaither (2019) SJSU BOWL HIS • 2020: Arizona Bowl, Tucson, Ariz., Ball State 34, 9 (Played without 30+ players due to Covid protocomes)	61 60 72 56 52 STO San J	84: 83: 82: 81: RY (losé	2 13.8 5 13.9 2 11.6 2 14.7 2 15.6 (7-4) State	7 6 6 7 7 4 6 6 6 6 6 6 6 6 6 6 6 6 6 6	Green 20
5 Viliami Fehoko (2018-22) 6 Jarron Gilbert (2005-08) Terry McDonald (1983-84) 8 Carl Ihenacho (2006-09) Rod Traylor (1980-81) 10 Anthony Washington (1990-92) SEASON - QUARTERBACK SACE NAME (SEASONS) 1 Bob Overly (1981) 2 Lyneil Mayo (1989) 3 Lyneil Mayo (1990) 4 Travis Johnson (2012) 5 Terry McDonald (1984) Rod Traylor (1980) 7 Sam Kennedy (1986) Terry McDonald (1983)	23.0 21.5 21.5 17.0 17.0 15.5 KS (Since 1979) NO. 17.0 16.5 13.5 13.0 11.0 11.0 10.5 10.5	19 Tim Kearse (1981) 20 Jalal Beauchman (2010) 21 David Richmond (2008) 22 Noel Grigsby (2010) 23 Bailey Gaither (2019) SJSU BOWL HIS • 2020: Arizona Bowl, Tucson, Ariz., Ball State 34, (Played without 30+ players due to Covid protocology • 2015: Cure Bowl, Orlando, Fla., San José State 22 • 2012: Military Bowl, Washington, D.C., San José	61 60 72 56 52 San Jools) 7, Ge	844 83. 83. 82. 81: RY (losé orgi	2 13.8 5 13.9 2 11.6 2 14.7 2 15.6 (7-4) State Bowl	13 te 16	
5 Viliami Fehoko (2018-22) 6 Jarron Gilbert (2005-08) Terry McDonald (1983-84) 8 Carl Ihenacho (2006-09) Rod Traylor (1980-81) 10 Anthony Washington (1990-92) SEASON - QUARTERBACK SACE NAME (SEASONS) 1 Bob Overly (1981) 2 Lyneil Mayo (1989) 3 Lyneil Mayo (1990) 4 Travis Johnson (2012) 5 Terry McDonald (1984) Rod Traylor (1980) 7 Sam Kennedy (1986) Terry McDonald (1983) 9 Cade Hall (2020)	23.0 21.5 21.5 17.0 17.0 15.5 KS (Since 1979) NO. 17.0 16.5 13.5 13.0 11.0 11.0 10.5 10.5	19 Tim Kearse (1981) 20 Jalal Beauchman (2010) 21 David Richmond (2008) 22 Noel Grigsby (2010) 23 Bailey Gaither (2019) SJSU BOWL HIS • 2020: Arizona Bowl, Tucson, Ariz., Ball State 34, (Played without 30+ players due to Covid protoco • 2015: Cure Bowl, Orlando, Fla., San José State 22	61 60 72 56 52 San Jools) 7, Ge	844 83. 83. 82. 81: RY (losé orgi	2 13.8 5 13.9 2 11.6 2 14.7 2 15.6 (7-4) State Bowl	13 te 16	
5 Viliami Fehoko (2018-22) 6 Jarron Gilbert (2005-08) Terry McDonald (1983-84) 8 Carl Ihenacho (2006-09) Rod Traylor (1980-81) 10 Anthony Washington (1990-92) SEASON - QUARTERBACK SACE NAME (SEASONS) 1 Bob Overly (1981) 2 Lyneil Mayo (1989) 3 Lyneil Mayo (1990) 4 Travis Johnson (2012) 5 Terry McDonald (1984) Rod Traylor (1980) 7 Sam Kennedy (1986) Terry McDonald (1983) 9 Cade Hall (2020) 10 Jarron Gilbert (2008)	23.0 21.5 21.5 17.0 17.0 15.5 KS (Since 1979) NO. 17.0 16.5 13.5 13.0 11.0 11.0 10.5 10.5 10.5 10.0 9.5	19 Tim Kearse (1981) 20 Jalal Beauchman (2010) 21 David Richmond (2008) 22 Noel Grigsby (2010) 23 Bailey Gaither (2019) SJSU BOWL HIS • 2020: Arizona Bowl, Tucson, Ariz., Ball State 34, 9 (Played without 30+ players due to Covid protoco • 2015: Cure Bowl, Orlando, Fla., San José State 22 • 2012: Military Bowl, Washington, D.C., San José • 2006: New Mexico Bowl, Albuquerque, N.M., Sa	61 60 72 56 52 SSTO SSTO SSTO SSTO SSTO	84: 83: 82: 81: RY (losé orgi	2 13.8 5 13.9 2 11.6 2 14.7 2 15.6 (7-4) State Bowlate 20	13 te 16 ling 0	w Mexico 12
5 Viliami Fehoko (2018-22) 6 Jarron Gilbert (2005-08) Terry McDonald (1983-84) 8 Carl Ihenacho (2006-09) Rod Traylor (1980-81) 10 Anthony Washington (1990-92) SEASON - QUARTERBACK SACE NAME (SEASONS) 1 Bob Overly (1981) 2 Lyneil Mayo (1989) 3 Lyneil Mayo (1990) 4 Travis Johnson (2012) 5 Terry McDonald (1984) Rod Traylor (1980) 7 Sam Kennedy (1986) Terry McDonald (1983) 9 Cade Hall (2020) 10 Jarron Gilbert (2008) Raymond Bowles (1991)	23.0 21.5 21.5 17.0 17.0 15.5 KS (Since 1979) NO. 17.0 16.5 13.5 13.0 11.0 11.0 10.5 10.5 10.5 9.5	19 Tim Kearse (1981) 20 Jalal Beauchman (2010) 21 David Richmond (2008) 22 Noel Grigsby (2010) 23 Bailey Gaither (2019) SJSU BOWL HIS • 2020: Arizona Bowl, Tucson, Ariz., Ball State 34, (Played without 30+ players due to Covid protocology • 2015: Cure Bowl, Orlando, Fla., San José State 22 • 2012: Military Bowl, Washington, D.C., San José	61 60 72 56 52 SSTO SSTO SSTO SSTO SSTO	84: 83: 82: 81: RY (losé orgi	2 13.8 5 13.9 2 11.6 2 14.7 2 15.6 (7-4) State Bowlate 20	13 te 16 ling 0	w Mexico 12
5 Viliami Fehoko (2018-22) 6 Jarron Gilbert (2005-08) Terry McDonald (1983-84) 8 Carl Ihenacho (2006-09) Rod Traylor (1980-81) 10 Anthony Washington (1990-92) SEASON - QUARTERBACK SACE NAME (SEASONS) 1 Bob Overly (1981) 2 Lyneil Mayo (1989) 3 Lyneil Mayo (1990) 4 Travis Johnson (2012) 5 Terry McDonald (1984) Rod Traylor (1980) 7 Sam Kennedy (1986) Terry McDonald (1983) 9 Cade Hall (2020) 10 Jarron Gilbert (2008)	23.0 21.5 21.5 17.0 17.0 15.5 KS (Since 1979) NO. 17.0 16.5 13.5 13.0 11.0 11.0 10.5 10.5 10.5 10.0 9.5	19 Tim Kearse (1981) 20 Jalal Beauchman (2010) 21 David Richmond (2008) 22 Noel Grigsby (2010) 23 Bailey Gaither (2019) SJSU BOWL HIS • 2020: Arizona Bowl, Tucson, Ariz., Ball State 34, 9 (Played without 30+ players due to Covid protoco • 2015: Cure Bowl, Orlando, Fla., San José State 22 • 2012: Military Bowl, Washington, D.C., San José • 2006: New Mexico Bowl, Albuquerque, N.M., Sa • 1990: California Raisin Bowl, Fresno, Calif., San J	61 60 72 56 52 STO San J 7, Ge State n Jos	844 833 833 822 812 RY (losé corgi e 29, sé St	2 13.8 5 13.9 2 11.6 2 14.7 2 15.6 (7-4) State a State Bowlate 20	13 te 16 ling C	w Mexico 12 al Michigan 24
5 Viliami Fehoko (2018-22) 6 Jarron Gilbert (2005-08) Terry McDonald (1983-84) 8 Carl Ihenacho (2006-09) Rod Traylor (1980-81) 10 Anthony Washington (1990-92) SEASON - QUARTERBACK SACE NAME (SEASONS) 1 Bob Overly (1981) 2 Lyneil Mayo (1989) 3 Lyneil Mayo (1989) 4 Travis Johnson (2012) 5 Terry McDonald (1984) Rod Traylor (1980) 7 Sam Kennedy (1986) Terry McDonald (1983) 9 Cade Hall (2020) 10 Jarron Gilbert (2008) Raymond Bowles (1991) 11 Viliami Fehoko (2022)	23.0 21.5 21.5 17.0 17.0 15.5 KS (Since 1979) NO. 17.0 16.5 13.5 13.0 11.0 11.0 10.5 10.5 10.5 9.5 9.5	19 Tim Kearse (1981) 20 Jalal Beauchman (2010) 21 David Richmond (2008) 22 Noel Grigsby (2010) 23 Bailey Gaither (2019) SJSU BOWL HIS • 2020: Arizona Bowl, Tucson, Ariz., Ball State 34, 9 (Played without 30+ players due to Covid protoco • 2015: Cure Bowl, Orlando, Fla., San José State 22 • 2012: Military Bowl, Washington, D.C., San José • 2006: New Mexico Bowl, Albuquerque, N.M., Sa	61 60 72 56 52 STO San J 7, Ge State n Jos	844 833 833 822 812 RY (losé corgi e 29, sé St	2 13.8 5 13.9 2 11.6 2 14.7 2 15.6 (7-4) State a State Bowlate 20	13 te 16 ling C	w Mexico 12 al Michigan 24
5 Viliami Fehoko (2018-22) 6 Jarron Gilbert (2005-08) Terry McDonald (1983-84) 8 Carl Ihenacho (2006-09) Rod Traylor (1980-81) 10 Anthony Washington (1990-92) SEASON - QUARTERBACK SACE NAME (SEASONS) 1 Bob Overly (1981) 2 Lyneil Mayo (1989) 3 Lyneil Mayo (1989) 4 Travis Johnson (2012) 5 Terry McDonald (1984) Rod Traylor (1980) 7 Sam Kennedy (1986) Terry McDonald (1983) 9 Cade Hall (2020) 10 Jarron Gilbert (2008) Raymond Bowles (1991) 11 Viliami Fehoko (2022)	23.0 21.5 21.5 17.0 17.0 15.5 KS (Since 1979) NO. 17.0 16.5 13.5 13.0 11.0 11.0 10.5 10.5 10.5 10.0 9.5 9.5 9.0 Since 1970)	19 Tim Kearse (1981) 20 Jalal Beauchman (2010) 21 David Richmond (2008) 22 Noel Grigsby (2010) 23 Bailey Gaither (2019) SJSU BOWL HIS • 2020: Arizona Bowl, Tucson, Ariz., Ball State 34, 9 (Played without 30+ players due to Covid protoco • 2015: Cure Bowl, Orlando, Fla., San José State 22 • 2012: Military Bowl, Washington, D.C., San José • 2006: New Mexico Bowl, Albuquerque, N.M., Sa • 1990: California Raisin Bowl, Fresno, Calif., San J	61 60 72 56 52 STO San J 7, Ge State n Jos	844 833 833 822 812 RY (losé corgi e 29, sé St	2 13.8 5 13.9 2 11.6 2 14.7 2 15.6 (7-4) State a State Bowlate 20	13 te 16 ling C	w Mexico 12 al Michigan 24
5 Viliami Fehoko (2018-22) 6 Jarron Gilbert (2005-08) Terry McDonald (1983-84) 8 Carl Ihenacho (2006-09) Rod Traylor (1980-81) 10 Anthony Washington (1990-92) SEASON - QUARTERBACK SACE NAME (SEASONS) 1 Bob Overly (1981) 2 Lyneil Mayo (1989) 3 Lyneil Mayo (1989) 4 Travis Johnson (2012) 5 Terry McDonald (1984) Rod Traylor (1980) 7 Sam Kennedy (1986) Terry McDonald (1983) 9 Cade Hall (2020) 10 Jarron Gilbert (2008) Raymond Bowles (1991) 11 Viliami Fehoko (2022) CAREER - TOTAL TACKLES (1983)	23.0 21.5 21.5 17.0 17.0 15.5 KS (Since 1979) NO. 17.0 16.5 13.5 13.0 11.0 11.0 10.5 10.5 10.5 10.0 9.5 9.5 9.0 Since 1970) NO.	19 Tim Kearse (1981) 20 Jalal Beauchman (2010) 21 David Richmond (2008) 22 Noel Grigsby (2010) 23 Bailey Gaither (2019) SJSU BOWL HIS • 2020: Arizona Bowl, Tucson, Ariz., Ball State 34, (Played without 30+ players due to Covid protoc • 2015: Cure Bowl, Orlando, Fla., San José State 22 • 2012: Military Bowl, Washington, D.C., San José • 2006: New Mexico Bowl, Albuquerque, N.M., Sa • 1990: California Raisin Bowl, Fresno, Calif., San J • 1987: California Bowl, Fresno, Calif., Eastern Mic	61 60 72 56 52 STO San J Jos 7, Ge State n Jos osé S	84: 83: 83: 82: 81: RY (losé orgi e 29, sé St State n 30	2 13.8 5 13.9 2 11.6 2 14.7 2 15.6 (7-4) State a State Bowlate 20 4 48, 0	13 te 16 ling G O, Nev José	w Mexico 12 al Michigan 24 State 27
5 Viliami Fehoko (2018-22) 6 Jarron Gilbert (2005-08) Terry McDonald (1983-84) 8 Carl Ihenacho (2006-09) Rod Traylor (1980-81) 10 Anthony Washington (1990-92) SEASON - QUARTERBACK SACE NAME (SEASONS) 1 Bob Overly (1981) 2 Lyneil Mayo (1989) 3 Lyneil Mayo (1989) 4 Travis Johnson (2012) 5 Terry McDonald (1984) Rod Traylor (1980) 7 Sam Kennedy (1986) Terry McDonald (1983) 9 Cade Hall (2020) 10 Jarron Gilbert (2008) Raymond Bowles (1991) 11 Viliami Fehoko (2022) CAREER - TOTAL TACKLES (1984) NAME (SEASONS) 1 Dave Chaney (1969-71)	23.0 21.5 21.5 17.0 17.0 15.5 KS (Since 1979) NO. 17.0 16.5 13.5 13.0 11.0 11.0 10.5 10.5 10.5 10.0 9.5 9.5 9.0 Since 1970) NO. 527	19 Tim Kearse (1981) 20 Jalal Beauchman (2010) 21 David Richmond (2008) 22 Noel Grigsby (2010) 23 Bailey Gaither (2019) SJSU BOWL HIS • 2020: Arizona Bowl, Tucson, Ariz., Ball State 34, 9 (Played without 30+ players due to Covid protoco • 2015: Cure Bowl, Orlando, Fla., San José State 22 • 2012: Military Bowl, Washington, D.C., San José • 2006: New Mexico Bowl, Albuquerque, N.M., Sa • 1990: California Raisin Bowl, Fresno, Calif., San J	61 60 72 56 52 STO San J Jos 7, Ge State n Jos osé S	84: 83: 83: 82: 81: RY (losé orgi e 29, sé St State n 30	2 13.8 5 13.9 2 11.6 2 14.7 2 15.6 (7-4) State a State Bowlate 20 4 48, 0	13 te 16 ling G O, Nev José	w Mexico 12 al Michigan 24 State 27
5 Viliami Fehoko (2018-22) 6 Jarron Gilbert (2005-08) Terry McDonald (1983-84) 8 Carl Ihenacho (2006-09) Rod Traylor (1980-81) 10 Anthony Washington (1990-92) SEASON - QUARTERBACK SACE NAME (SEASONS) 1 Bob Overly (1981) 2 Lyneil Mayo (1989) 3 Lyneil Mayo (1989) 3 Lyneil Mayo (1990) 4 Travis Johnson (2012) 5 Terry McDonald (1984) Rod Traylor (1980) 7 Sam Kennedy (1986) Terry McDonald (1983) 9 Cade Hall (2020) 10 Jarron Gilbert (2008) Raymond Bowles (1991) 11 Viliami Fehoko (2022) CAREER - TOTAL TACKLES (1986) NAME (SEASONS) 1 Dave Chaney (1969-71) 2 Keith Smith (2010-13)	23.0 21.5 21.5 17.0 17.0 15.5 KS (Since 1979) NO. 17.0 16.5 13.5 13.0 11.0 11.0 10.5 10.5 10.5 10.0 9.5 9.5 9.0 Since 1970) NO. 527 476	19 Tim Kearse (1981) 20 Jalal Beauchman (2010) 21 David Richmond (2008) 22 Noel Grigsby (2010) 23 Bailey Gaither (2019) SJSU BOWL HIS • 2020: Arizona Bowl, Tucson, Ariz., Ball State 34, (Played without 30+ players due to Covid protocolor (2015: Cure Bowl, Orlando, Fla., San José State 22) • 2015: Cure Bowl, Orlando, Fla., San José State 22) • 2012: Military Bowl, Washington, D.C., San José • 2006: New Mexico Bowl, Albuquerque, N.M., Sa • 1990: California Raisin Bowl, Fresno, Calif., San José 1987: California Bowl, Fresno, Calif., Eastern Mic	STO STO State Stat	84: 83: 83: 82: 81: RY (losé orgi e 29, sé State n 30 7, M	2 13.8 5 13.9 2 11.6 2 14.7 2 15.6 (7-4) State a State Bowl ate 20 4 48, 0 , San iami (13 te 16 ling Co, New José	w Mexico 12 al Michigan 24 State 27
5 Viliami Fehoko (2018-22) 6 Jarron Gilbert (2005-08) Terry McDonald (1983-84) 8 Carl Ihenacho (2006-09) Rod Traylor (1980-81) 10 Anthony Washington (1990-92) SEASON - QUARTERBACK SACE NAME (SEASONS) 1 Bob Overly (1981) 2 Lyneil Mayo (1989) 3 Lyneil Mayo (1989) 3 Lyneil Mayo (1990) 4 Travis Johnson (2012) 5 Terry McDonald (1984) Rod Traylor (1980) 7 Sam Kennedy (1986) Terry McDonald (1983) 9 Cade Hall (2020) 10 Jarron Gilbert (2008) Raymond Bowles (1991) 11 Viliami Fehoko (2022) CAREER - TOTAL TACKLES (1986) NAME (SEASONS) 1 Dave Chaney (1969-71) 2 Keith Smith (2010-13) 3 Kyle Harmon (2018-22)	23.0 21.5 21.5 17.0 17.0 15.5 KS (Since 1979) NO. 17.0 16.5 13.5 13.0 11.0 11.0 10.5 10.5 10.5 10.0 9.5 9.5 9.0 Since 1970) NO. 527 476 434	19 Tim Kearse (1981) 20 Jalal Beauchman (2010) 21 David Richmond (2008) 22 Noel Grigsby (2010) 23 Bailey Gaither (2019) SJSU BOWL HIS • 2020: Arizona Bowl, Tucson, Ariz., Ball State 34, (Played without 30+ players due to Covid protoc • 2015: Cure Bowl, Orlando, Fla., San José State 22 • 2012: Military Bowl, Washington, D.C., San José • 2006: New Mexico Bowl, Albuquerque, N.M., Sa • 1990: California Raisin Bowl, Fresno, Calif., San J • 1987: California Bowl, Fresno, Calif., Eastern Mic	STO STO State Stat	84: 83: 83: 82: 81: RY (losé orgi e 29, sé State n 30 7, M	2 13.8 5 13.9 2 11.6 2 14.7 2 15.6 (7-4) State a State Bowl ate 20 4 48, 0 , San iami (13 te 16 ling Co, New José	w Mexico 12 al Michigan 24 State 27
5 Viliami Fehoko (2018-22) 6 Jarron Gilbert (2005-08) Terry McDonald (1983-84) 8 Carl Ihenacho (2006-09) Rod Traylor (1980-81) 10 Anthony Washington (1990-92) SEASON - QUARTERBACK SACE NAME (SEASONS) 1 Bob Overly (1981) 2 Lyneil Mayo (1989) 3 Lyneil Mayo (1989) 4 Travis Johnson (2012) 5 Terry McDonald (1984) Rod Traylor (1980) 7 Sam Kennedy (1986) Terry McDonald (1983) 9 Cade Hall (2020) 10 Jarron Gilbert (2008) Raymond Bowles (1991) 11 Viliami Fehoko (2022) CAREER - TOTAL TACKLES (1991) 2 Keith Smith (2010-13) 3 Kyle Harmon (2018-22) 4 Matt Castelo (2004-07)	23.0 21.5 21.5 17.0 17.0 15.5 KS (Since 1979) NO. 17.0 16.5 13.5 13.0 11.0 10.5 10.5 10.5 10.0 9.5 9.5 9.0 Since 1970) NO. 527 476 434 433	19 Tim Kearse (1981) 20 Jalal Beauchman (2010) 21 David Richmond (2008) 22 Noel Grigsby (2010) 23 Bailey Gaither (2019) SJSU BOWL HIS • 2020: Arizona Bowl, Tucson, Ariz., Ball State 34, 9 (Played without 30+ players due to Covid protoco • 2015: Cure Bowl, Orlando, Fla., San José State 27 • 2012: Military Bowl, Washington, D.C., San José • 2006: New Mexico Bowl, Albuquerque, N.M., Sa • 1990: California Raisin Bowl, Fresno, Calif., San José • 1987: California Bowl, Fresno, Calif., San José State 21 • 1986: California Bowl, Fresno, Calif., San José State 21 • 1981: California Bowl, Fresno, Calif., San José State 21	STO STO State Stat	RY (losé se 29, Marie 1986) State on 30 (17, Marie 1986) Se State on 30 (17, Marie 1986) Se State on 30 (18, Marie 1986) Se St	2 13.8 5 13.9 2 11.6 2 14.7 2 15.6 (7-4) State a State Bowl ate 20 2 48, 0 , San iami (13 te 16 ling Contraction José (Ohio)	w Mexico 12 al Michigan 24 State 27) 7
5 Viliami Fehoko (2018-22) 6 Jarron Gilbert (2005-08) Terry McDonald (1983-84) 8 Carl Ihenacho (2006-09) Rod Traylor (1980-81) 10 Anthony Washington (1990-92) SEASON - QUARTERBACK SACE NAME (SEASONS) 1 Bob Overly (1981) 2 Lyneil Mayo (1989) 3 Lyneil Mayo (1989) 4 Travis Johnson (2012) 5 Terry McDonald (1984) Rod Traylor (1980) 7 Sam Kennedy (1986) Terry McDonald (1983) 9 Cade Hall (2020) 10 Jarron Gilbert (2008) Raymond Bowles (1991) 11 Viliami Fehoko (2022) CAREER - TOTAL TACKLES (NAME (SEASONS) 1 Dave Chaney (1969-71) 2 Keith Smith (2010-13) 3 Kyle Harmon (2018-22) 4 Matt Castelo (2004-07) 5 Carl Ekern (1972-75)	23.0 21.5 21.5 17.0 17.0 15.5 KS (Since 1979) NO. 17.0 16.5 13.5 13.0 11.0 10.5 10.5 10.0 9.5 9.5 9.0 Since 1970) NO. 527 476 434 433 430	19 Tim Kearse (1981) 20 Jalal Beauchman (2010) 21 David Richmond (2008) 22 Noel Grigsby (2010) 23 Bailey Gaither (2019) SJSU BOWL HIS • 2020: Arizona Bowl, Tucson, Ariz., Ball State 34, (Played without 30+ players due to Covid protocolor (2015: Cure Bowl, Orlando, Fla., San José State 22) • 2015: Cure Bowl, Orlando, Fla., San José State 22) • 2012: Military Bowl, Washington, D.C., San José • 2006: New Mexico Bowl, Albuquerque, N.M., Sa • 1990: California Raisin Bowl, Fresno, Calif., San José 1987: California Bowl, Fresno, Calif., Eastern Mic	STO STO State Stat	RY (losé se 29, Marie 1986) State on 30 (17, Marie 1986) Se State on 30 (17, Marie 1986) Se State on 30 (18, Marie 1986) Se St	2 13.8 5 13.9 2 11.6 2 14.7 2 15.6 (7-4) State a State Bowl ate 20 2 48, 0 , San iami (13 te 16 ling Contraction José (Ohio)	w Mexico 12 al Michigan 24 State 27) 7
5 Viliami Fehoko (2018-22) 6 Jarron Gilbert (2005-08) Terry McDonald (1983-84) 8 Carl Ihenacho (2006-09) Rod Traylor (1980-81) 10 Anthony Washington (1990-92) SEASON - QUARTERBACK SACK NAME (SEASONS) 1 Bob Overly (1981) 2 Lyneil Mayo (1989) 3 Lyneil Mayo (1990) 4 Travis Johnson (2012) 5 Terry McDonald (1984) Rod Traylor (1980) 7 Sam Kennedy (1986) Terry McDonald (1983) 9 Cade Hall (2020) 10 Jarron Gilbert (2008) Raymond Bowles (1991) 11 Viliami Fehoko (2022) CAREER - TOTAL TACKLES (1986) NAME (SEASONS) 1 Dave Chaney (1969-71) 2 Keith Smith (2010-13) 3 Kyle Harmon (2018-22) 4 Matt Castelo (2004-07) 5 Carl Ekern (1972-75) 6 Christian Tago (2013-16)	23.0 21.5 21.5 17.0 17.0 15.5 KS (Since 1979) NO. 17.0 16.5 13.5 13.0 11.0 10.5 10.5 10.0 9.5 9.5 9.0 Since 1970) NO. 527 476 434 433 430 384	19 Tim Kearse (1981) 20 Jalal Beauchman (2010) 21 David Richmond (2008) 22 Noel Grigsby (2010) 23 Bailey Gaither (2019) SJSU BOWL HIS • 2020: Arizona Bowl, Tucson, Ariz., Ball State 34, 9 (Played without 30+ players due to Covid protoco • 2015: Cure Bowl, Orlando, Fla., San José State 27 • 2012: Military Bowl, Washington, D.C., San José • 2006: New Mexico Bowl, Albuquerque, N.M., Sa • 1990: California Raisin Bowl, Fresno, Calif., San José • 1987: California Bowl, Fresno, Calif., San José State 21 • 1986: California Bowl, Fresno, Calif., San José State 21 • 1981: California Bowl, Fresno, Calif., San José State 21	STO STO State Stat	RY (losé se 29, Marie 1986) State on 30 (17, Marie 1986) Se State on 30 (17, Marie 1986) Se State on 30 (18, Marie 1986) Se St	2 13.8 5 13.9 2 11.6 2 14.7 2 15.6 (7-4) State a State Bowl ate 20 2 48, 0 , San iami (13 te 16 ling Contraction José (Ohio)	w Mexico 12 al Michigan 24 State 27) 7
5 Viliami Fehoko (2018-22) 6 Jarron Gilbert (2005-08) Terry McDonald (1983-84) 8 Carl Ihenacho (2006-09) Rod Traylor (1980-81) 10 Anthony Washington (1990-92) SEASON - QUARTERBACK SACE NAME (SEASONS) 1 Bob Overly (1981) 2 Lyneil Mayo (1989) 3 Lyneil Mayo (1990) 4 Travis Johnson (2012) 5 Terry McDonald (1984) Rod Traylor (1980) 7 Sam Kennedy (1986) Terry McDonald (1983) 9 Cade Hall (2020) 10 Jarron Gilbert (2008) Raymond Bowles (1991) 11 Viliami Fehoko (2022) CAREER - TOTAL TACKLES (NAME (SEASONS) 1 Dave Chaney (1969-71) 2 Keith Smith (2010-13) 3 Kyle Harmon (2018-22) 4 Matt Castelo (2004-07) 5 Carl Ekern (1972-75) 6 Christian Tago (2013-16) 7 Bill Brown (1970-72)	23.0 21.5 21.5 17.0 17.0 15.5 KS (Since 1979) NO. 17.0 16.5 13.5 13.0 11.0 10.5 10.5 10.0 9.5 9.5 9.0 Since 1970) NO. 527 476 434 433 430 384 370	19 Tim Kearse (1981) 20 Jalal Beauchman (2010) 21 David Richmond (2008) 22 Noel Grigsby (2010) 23 Bailey Gaither (2019) **SJSU BOWL HIS** • 2020: Arizona Bowl, Tucson, Ariz., Ball State 34, (Played without 30+ players due to Covid protocode in the players of	STO STO State State n Jos osé S higa ate 3 San J San S San J San S San J San S	RY (losé se 29, se State n 30 7, M osé se 28	2 13.8 5 13.9 2 11.6 2 14.7 2 15.6 (7-4) State a State Bowlate 20 4 48, 0 , San iami (State	13 te 16 ling C O, Nev Centra José (Ohio 25	w Mexico 12 al Michigan 24 State 27) 7
5 Viliami Fehoko (2018-22) 6 Jarron Gilbert (2005-08) Terry McDonald (1983-84) 8 Carl Ihenacho (2006-09) Rod Traylor (1980-81) 10 Anthony Washington (1990-92) SEASON - QUARTERBACK SACE NAME (SEASONS) 1 Bob Overly (1981) 2 Lyneil Mayo (1989) 3 Lyneil Mayo (1990) 4 Travis Johnson (2012) 5 Terry McDonald (1984) Rod Traylor (1980) 7 Sam Kennedy (1986) Terry McDonald (1983) 9 Cade Hall (2020) 10 Jarron Gilbert (2008) Raymond Bowles (1991) 11 Viliami Fehoko (2022) CAREER - TOTAL TACKLES (NAME (SEASONS) 1 Dave Chaney (1969-71) 2 Keith Smith (2010-13) 3 Kyle Harmon (2018-22) 4 Matt Castelo (2004-07) 5 Carl Ekern (1972-75) 6 Christian Tago (2013-16) 7 Bill Brown (1970-72) 8 Josh Parry (1997-2000)	23.0 21.5 21.5 17.0 17.0 15.5 KS (Since 1979) NO. 17.0 16.5 13.5 13.0 11.0 10.5 10.5 10.0 9.5 9.5 9.0 Since 1970) NO. 527 476 434 433 430 384 370 354	19 Tim Kearse (1981) 20 Jalal Beauchman (2010) 21 David Richmond (2008) 22 Noel Grigsby (2010) 23 Bailey Gaither (2019) SJSU BOWL HIS • 2020: Arizona Bowl, Tucson, Ariz., Ball State 34, 9 (Played without 30+ players due to Covid protoco • 2015: Cure Bowl, Orlando, Fla., San José State 27 • 2012: Military Bowl, Washington, D.C., San José • 2006: New Mexico Bowl, Albuquerque, N.M., Sa • 1990: California Raisin Bowl, Fresno, Calif., San José • 1987: California Bowl, Fresno, Calif., San José State 21 • 1986: California Bowl, Fresno, Calif., San José State 21 • 1981: California Bowl, Fresno, Calif., San José State 21	STO STO State State n Jos osé S higa ate 3 San J San S San J San S San J San S	RY (losé se 29, se State n 30 7, M osé se 28	2 13.8 5 13.9 2 11.6 2 14.7 2 15.6 (7-4) State a State Bowlate 20 4 48, 0 , San iami (5tate	13 te 16 ling C O, Nev Centra José (Ohio 25 José	w Mexico 12 al Michigan 24 State 27) 7
5 Viliami Fehoko (2018-22) 6 Jarron Gilbert (2005-08) Terry McDonald (1983-84) 8 Carl Ihenacho (2006-09) Rod Traylor (1980-81) 10 Anthony Washington (1990-92) SEASON - QUARTERBACK SACE NAME (SEASONS) 1 Bob Overly (1981) 2 Lyneil Mayo (1989) 3 Lyneil Mayo (1990) 4 Travis Johnson (2012) 5 Terry McDonald (1984) Rod Traylor (1980) 7 Sam Kennedy (1986) Terry McDonald (1983) 9 Cade Hall (2020) 10 Jarron Gilbert (2008) Raymond Bowles (1991) 11 Viliami Fehoko (2022) CAREER - TOTAL TACKLES (NAME (SEASONS) 1 Dave Chaney (1969-71) 2 Keith Smith (2010-13) 3 Kyle Harmon (2018-22) 4 Matt Castelo (2004-07) 5 Carl Ekern (1972-75) 6 Christian Tago (2013-16) 7 Bill Brown (1970-72)	23.0 21.5 21.5 17.0 17.0 15.5 KS (Since 1979) NO. 17.0 16.5 13.5 13.0 11.0 10.5 10.5 10.0 9.5 9.5 9.0 Since 1970) NO. 527 476 434 433 430 384 370	19 Tim Kearse (1981) 20 Jalal Beauchman (2010) 21 David Richmond (2008) 22 Noel Grigsby (2010) 23 Bailey Gaither (2019) **SJSU BOWL HIS** • 2020: Arizona Bowl, Tucson, Ariz., Ball State 34, (Played without 30+ players due to Covid protocode in the players of	STO San Joso State n Jos State state 3 Sian Jos State state 3	RY Closé Orgi e 29, sé St State n 30 7, M osé S tte 28	2 13.8 5 13.9 2 11.6 2 14.7 2 15.6 (7-4) State a State Bowl ate 20 4 48, 0 , San iami (State 3, San Tech	13 te 16 ling G O, Nev Centra José José José José 13	w Mexico 12 al Michigan 24 State 27) 7

TEAM COMPARISON

STATISTIC		MW	FBS	Œ	MAC	FBS
Rushing Offense (YPG)	92.5	11th	124th	142.7	7th	78th
Passing Offense (YPG)	264.0	2nd	34th	217.8	7th	85th
Total Offense (YPG)	356.5	5th	96th	360.4	9th	95th
Scoring Offense (PPG)	27.5	4th	74th	28.8	4th	65th
Rushing Defense (YPG)	122.6	3rd	28th	158.1	7th	80th
Pass Defense (YPG)	210.4	8th	45th	208.8	2nd	39th
Total Defense (YPG)	333.0	3rd	26th	366.9	3rd	54th
Scoring Defense	20.3	4th	22nd	28.6	8th	89th
Net Punting	35.0	10th	122nd	39.3	3rd	45th
Punt Returns (AVG)	6.5	8th	81 st	7.1	4th	94th
Kickoff Returns (AVG)	17.0	9th	116th	20.1	7th	76th
Sacks	36	lst	5th (per game)	23	11th 89	th (per game)
Turnover Margin	+12	lst	5th	0	7th	69th
3rd Down Conv. Off %	36.5	4th	96th	46.0	lst	29th
3rd Down Conv. Def %	39.1	9th	73 rd	42.2	10th	110th
Red Zone Offense %	83.3	5th	72 nd	95.6	lst	3rd
Red Zone Defense %	71.4	2nd	6th	93.5	12th	128th



E

CATEGORY	PLAYER	STAT	CONF RANK	PLAYER	STAT	CONF RANK
RUSH YDS	Robinson	696	11th	Evans	1,084	3rd
PASS YDS	Cordeiro	2,885	lst	Powell	1,813	9th
RECEPTIONS	Cooks	63	5th	Knue	42	20th
REC YDS	Cooks	983	2nd	Knue	592	16th
INTS	Shelton/T.Jenkins/Williams	2	15th	Scott	2	15th
SACKS	Fehoko	9	2nd	Ramirez	12	lst
TACKLES	Harmon	94	7th	Kline	87	17th
TFL's	Fehoko	18.5	lst	Ramirez	19.5	lst
FG's	Schive	12/17 ((70.6%) 10th	Shipley	13/16 (81.3	3%) 4th

THE LAST TIME

A PLAYER RUSHED FOR 200 OR MORE YARDS IN A GAME: Tyler Ervin (36 for 263 yards and one TD) as the Spartans beat New Mexico, 31-21, on October 24, 2015... and by the opponent: Hawaii running back Diocemy Saint Juste (39 for 202 and two TDs) as Hawai'i defeated San Jose State, 37-26, on October 14, 2017.

TWO OR MORE TEAMMATES RUSHED FOR 100 OR MORE YARDS

IN A GAME: Tyler Nevens (16 for 152 yards and two TDs) and Kairee Robinson (17 for 111 yards and one TD) as the Spartans defeated Hawai'i, 35-24, December 5, 2020... and by the opponent: Running back Nico Evans (33 for 187 yards and one TD) and quarterback Sean Chambers (17 for 129 yards and one TD) when Wyoming defeated the Spartans, 24-9, on November 3, 2018.

TWO SPARTANS RUSHED 70 OR MORE YARDS ON SEPARATE PLAYS IN A GAME FOR A TOUCHDOWN: Malike Roberson

(87 yards) and Zamore Zigler (74 yards), both in the fourth quarter as the Spartans beat Portland State, 66-35, on September 10, 2016.

A PLAYER CAUGHT 10 OR MORE PASSES IN A GAME: Bailey Gaither (10 for 208 yards and one TD) in a 38-21 win over New Mexico on October 31, 2020... and by the opponent: Willie Fairman of Northern Colorado (10 for 53 yards) in the Spartans' 35-18 win on August 29, 2019.

A RECEIVER GAINED AT LEAST 200 YARDS IN A GAME: Bailey Gaither (10 for 208 yards and one TD) in a 38-21 win over New Mexico on October 31, 2020... and by the opponent: Davante Adams (13 for 264 yards and three TDs) in the Spartans' 62-52 win over Fresno State on November 29, 2013.

TWO OR MORE TEAMMATES
GAINED AT LEAST 100 RECEIVING
YARDS IN A GAME: Bailey Gaither
(10 for 208 yards and 1 TD) and Tre
Walker (9 for 107 yards and 2 TDs)
in the Spartans' loss to UNLV, 38-35,
on November 23, 2019... and by the
opponent: Quinton Patton (10 for 125
yards and two TDs) and Myles White

(7 for 126 and one TD) as San José State defeated Louisiana Tech, 52-43, on November 24, 2012.

THREE TEAMMATES GAINED AT LEAST 100 RECEIVING YARDS IN A GAME: Chandler Jones (8 for 146 yards and three TDs), Tyler Winston (10 for 164 yards and one TD) and Kyle Nunn (10 for 160 yards and two TDs) as the Spartans beat #16-Fresno State, 62-52, on November 29, 2013... and by the opponent: Ryan Grice-Mullen (14 for 175 yards and one TD), Davone Bess (12 for 140 and one TD) and Jason Rivers (12 for 138 and one TD) in a 42-35 overtime loss to Hawai'i on October 12, 2007.

A PASSER COMPLETED 35 OR MORE PASSES IN A GAME: Josh Love completed 37-of-56 passes with four interceptions for 465 yards and three TDs in a 38-35 loss at UNLV on November 23, 2019...and by the opponent: Derek Carr (38-of-50 with one interception and six TDs) in San José State's 62-52 win on November 29, 2013.

A PASSER PASSED FOR 400 OR MORE YARDS IN A GAME: Nick Starkel threw for 453 yards on 32-of-52 passing with no interceptions and three TDs in a 34-20 win over Boise State on December 19, 2020 ... and by the opponent: Jordan Love (491 yards and five TDs) in Utah State's 62-24 win over San José State on November 10, 2018.

AN INTERCEPTION WAS RETURNED FOR A TOUCHDOWN:

Dakari Monroe (50 yards) in a 50-37 win over UNLV on October 27, 2018... and by the opponent: Austin Arnold (40 yards) as Nevada beat San Jose State, 41-38, on October 12, 2019.

MORE THAN ONE INTERCEPTION IN GAME WAS RETURNED FOR A TOUCHDOWN: Kyle Flynn (90 yards) and Duke Ihenacho (43 yards) in a 31-14 win at New Mexico State on October 18, 2008...and by the opponent: Dameon Baber (100 and 39 yards) as Nevada defeated San José State, 59-14, on November 11, 2017.

A PLAYER INTERCEPTED TWO OR MORE PASSES IN A GAME: Brandon Ezell intercepted two passes in the 32-21 New Mexico win on October 4, 2019...and by the opponent: Nevada's Dameon Baber intercepted two passes and scored on both of them in the Wolf Pack's 59-14 win on November 11, 2017.

A SPARTAN RETURNED AN INTERCEPTION FOR A TOUCHDOWN

IN CONSECUTIVE GAMES: Duke Ihenacho on 43-yard returns against Utah State and New Mexico State in 2008.

A PUNT WAS RETURNED FOR A TOUCHDOWN: Tre Jenkins (41 yards) in a 62-24 loss to Utah State on November 10, 2018...and by the opponent: Utah State's Jaden Smith returned a punt 56 yards for a touchdown on November 19, 2022.

A BLOCKED PUNT RESULTED IN A SPARTAN TOUCHDOWN: Patrick Perry blocked a punt and Jeff Clark picked up the loose ball and returned it 2 yards in the fourth quarter of the Spartans' 31-21 win at New Mexico State on November 4, 2006.

A BLOCKED PUNT RESULTED IN AN OPPONENT TOUCHDOWN: Utah State's Ike Larsen blocked a punt that was returned by Jaden Smith 56

that was returned by Jaden Smith 56 yards for a touchdown on November 19, 2022.

A KICKOFF WAS RETURNED FOR A SPARTAN TOUCHDOWN: Shamar Garrett returned a kickoff 98 yards in

Garrett returned a kickoff 98 yards in the Spartans' 30-20 win over Nevada on December 11, 2020.

A KICKOFF WAS RETURNED BY AN OPPONENT FOR A TOUCHDOWN: Jordan Byrd returned a kickoff 95 yards for a SDSU touchdown on November

13, 2022.

A FUMBLE RESULTED IN A
SPARTAN TOUCHDOWN: Jamal
Scott picked up running back Jared
Mohamad's fourth quarter fumble and
ran 22 yards for a TD in a 34-13 win

over Cal Poly on September 2, 2017.

THE LAST TIME

A FUMBLE RESULTED IN AN OPPONENT TOUCHDOWN: Army West Point's James Nachtigal picked up a San José State fumble and ran 52 yards for a touchdown in a 52-3 win

over the Spartans on October 13, 2018.

A PLAYER SCORED THREE OR MORE TOUCHDOWNS IN A GAME:

Quarterback Kenny Potter scored on runs of 17, 1, and 1 in a 41-38 loss to Air Force on November 19, 2016... and by the opponent: Utah State's Darwin Thompson rushed 15 times for 140 yards and one touchdown and caught four passes for 115 yards and two TDs in Utah State's 62-24 win over the Spartans on November 10, 2018.

A SPARTAN SAFETY WAS SCORED:

San José State scored a safety when Noah Wright and Bryun Parham tackled Wyoming's Titus Swen in the end zone in a 33-16 win at Wyoming on October 1, 2022.

AN OPPONENT SAFETY WAS SCORED: Fresno State scored a safety when San José State quarterback Josh Love was tackled in the end zone by

Justin Rice on November 30, 2019.

TWO BROTHERS SCORED IN THE SAME SAN JOSÉ STATE GAME:

James Callier, Jr., caught a 2-point conversion pass and James T. Callier caught an 8-yard touchdown pass in the Spartans' 31-21 win at New Mexico State on November 4, 2006.

A PLAYER KICKED THREE OR MORE FIELD GOALS: Taren Schive kicked field goals of 33, 27 and 37 in a 24-16 loss at Auburn on September 10, 2022...and by the opponent: Northern Colorado's Colin Root kicked field goals of 52, 36, and 36 yards in a 35-18 loss to San Jose State on August 29, 2019.

A SPARTAN LED THE NATION IN A STATISTICAL CATEGORY AT THE END OF A SEASON: Frank Ginda was the national leader in total tackles in 2017. He was credited with 173 tackles and a 13.3 per game average.

A DEFENSIVE EXTRA-POINT WAS SCORED IN A SAN JOSÉ STATE GAME: San José State scored a defen-



sive extra point when Travis Johnson blocked a fourth-quarter Hawai'i extra-point kick try and teammate Duke Ihenacho ran with the loose ball into the end zone in the 28-27 Spartan win on October 14, 2011.

MORE THAN 60 POINTS WERE SCORED BY ONE TEAM: The

Spartans scored 66 points in a 66-35 win over Portland State on September 10, 2016... and by the opponent: Utah State defeated San José State, 62-24, on November 10, 2018.

MORE THAN 100 POINTS WERE SCORED IN A SAN JOSÉ STATE

GAME: San José State and Portland State combined for 101 points in a 66-35 Spartan victory on September 10, 2016. There are 11 times in school history in which 100 or more points were scored in a football game.

SAN JOSÉ STATE SCORED 28 OR MORE POINTS IN A QUARTER: The Spartans scored 30 points in the third quarter of a 42-30 loss to Colorado State on October 6, 2018.

THE OPPONENT SCORED 28 OR MORE POINTS IN A QUARTER:

Utah State scored 28 points in the second quarter of a 62-24 win over the Spartans on November 10, 2018.

SAN JOSÉ STATE OVERCAME A DEFICIT OF 14 OR MORE POINTS

TO WIN: San José State erased a 21-7 3rd quarter lead to beat Nevada 35-28 on October 29, 2022.

THE OPPONENT OVERCAME A DEFICIT OF 14 OR MORE POINTS

TO WIN: San José State led Boise State, 14-0, in the first quarter, but lost, 52-42, on November 2, 2019.

SAN JOSÉ STATE WON A GAME ON THE FINAL PLAY: Placekicker Nick Gilliam booted a 37-yard field goal as San José State defeated Illinois, 38-35, on September 21, 2002.

SAN JOSÉ STATE LOST A GAME ON THE FINAL PLAY: Nevada kicker Brandon Talton kicked a 40-yard field goal as the Wolf Pack defeated the Spartans, 41-38, on October 12, 2019.

A SHUTOUT WAS RECORDED: San José State shut out Sacramento State, 24-0, on August 29, 2013... and by the opponent: Washington State blanked the Spartans, 31-0, on September 8, 2018.

SAN JOSÉ STATE DEFEATED A NATIONALLY-RANKED OPPONENT: San José State defeated #16-ranked

Fresno State, 62-52, on November 29, 2013.

THE SPARTANS PLAYED AN OVER-TIME GAME: The Spartans lost to Hawai'i, 44-41, in five overtimes on September 29, 2018.

THE SPARTANS HAD A WINNING SEASON: The Spartans had a 7-1 record in 2020.

THE SPARTANS WENT TO A BOWL GAME: The Spartans faced Ball State in the Offpad Arizona Bowl, December 31, 2020.

2022 SJSU ROSTER

63	Aguilar-Pinon, Gabri	el DL	6-4	285	Fr.	Livermore, Calif. / Granada HS	Numerical
28	Allen, Jordan	LB	6-2	200	So.	San Diego, Calif. / Cathedral Catholic HS	Roster
	Alvarez, Branden	WR	5-11	180		Corona, Calif. / Centennial HS	0 Isaac Jernagin CB/WR
	Apalit-Williams, Jale		6-2	185	R-Fr.	Martinez, Calif. / Las Lomas HS	1 Kejuan Bullard, Jr. WR
	Bainer, Jalen	CB	5-11	180	So.	San Marcos, Calif. / San Marcos HS	1 Chase Williams DB
	Baptiste, Kavon	CB	6-2	180	So.	Riverside, Calif. / J.W. North HS	2 Chevan Cordeiro QB
	Bates, Jabari	RB	5-8	160	Fr.	Compton, Calif. / St. John Bosco HS	2 Dion Leonard LB
	Benham, Travis	Р	6-3	210	Sr.	Pacifica, Calif. / Riordan HS / City College of San	3 Tre Smith DL
Franc 30	Berkeley, Assani	DB	6-1	180	Er_D	Can Luis Obiene Calif / Mission Oran	3 Nick Nash WR
	Beslagic, Dino	K	6-4	190	Fr.	San Luis Obispo, Calif. / Mission Prep Santa Clara, Calif. / Santa Clara HS	4 Elijah Cooks WR 4 Noah Wright DL
	Braddock, Jermaine		6-1	191	Sr.	Covina, Calif. / Charter Oak HS	5 Walker Eget QB
	Brown, Dawson	OL	6-6	290	So.	Kentfield, Calif. / Marin Catholic HS	5 Jaylan Lawson S
	Bullard, Jr., Kejuan	WR	6-2	180	Fr.	Watts, Calif. / San Pedro HS	6 Bryun Parham LB
	Canaan, Jackson	TE	6-3	225	So.	Sacramento, Calif. / Jesuit HS	6 Camdan McWright RB
	Carmona, Jr., Fernar		6-5	265	Fr-R.	Las Vegas, Nev. / Las Vegas HS	7 Kenyon Reed CB
	Cobbs, Jordan	LB	6-1	234	Sr.	Oakland, Calif. / San Leandro HS	7 Charles Ross WR
	Coleman, Matthew	WR	6-1	165	Fr.	Carson, Calif. / Junipero Serra HS	8 Alii Matau LB
31	Collins, Kayden	RB	6-0	180	Fr.	Canoga Park, Calif. / Canoga Park HS	8 Jakob Galloway RB
	Cooks, Elijah	WR	6-4	215	Gr.	Atascadero, Calif. / Atascadero HS / Nevada	9 Isaiah Hamilton WR
	Cordeiro, Chevan	QΒ	6-1	190	Jr.	Honolulu, Hawai'i / Saint Louis HS / Hawai'i	10 Tyler Voss QB
	Dansby, Michael	DB	6-0	175	Fr.	Oakland, Calif. / McClymonds HS	10 Jordan PollardLB11 Ryan Nixon CB
	Davis, Cieonta	WR	6-2	200	Fr.	Compton, Calif. / Dominguez HS	11 Justin Lockhart WR
	Davison, Kai	OL	6-2	265	Fr-R.	Novato, Calif. / Marin Catholic HS	12 Rahyme Johnson LB
	DeRosa, Jr., Denaris	OL OD	6-3	265	Fr.	Redwood City, Calif. / St. Francis HS	12 Malikhi MillerWR
	Eget, Walker	QВ	6-3	200	So.	Santa Clarita, Calif. / West Ranch HS	13 Jermaine Braddock WR
	Eklund, Justin	LB	6-2	220	Fr.	Rocklin, Calif. / Folsom HS	13 Justin Stearns LB
	Fehoko, Viliami Foster, Tim	DL DL	6-4 6-3	263 270	Jr. Fr.	East Palo Alto, Calif. / Saint Francis HS San Jose, Calif. / Valley Christian HS	14 Elijah Wood LB
	Galloway, Jakob	RB	5-11	225	Fr.	Carson, Calif. / Banning HS	14 Matthew Coleman WR
	Garrett, Shamar	RB	5-9	180	Jr.	Livermore, Calif. / De La Salle HS	15 Jalen Bainer CB
	Gonneville, Andrew	LS	6-2	215	Sr.	Mission Viejo, Calif. / Trabuco Hills HS	15 Nicholas Williams WR
	Greer, Mikale	CB	6-2	185	So.	Compton, Calif. / Lawndale HS	16 Rico Tolefree LB
	Grey, Lando	DL	6-2	290	Gr.	Pago Pago, American Samoa / Faasao Marist HS / Chabot	17 Zavion Reese CB 17 Cieonta Davis WR
College							18 Damonie Perkins LB
38	Guidry, Elisha	DB	5-11	190	Jr-R.	Long Beach, Calif. / Vista Murrieta HS / UCLA	18 Trevor Voss WR
92	Hall, Cade	DL	6-3	270	Gr.	Morgan Hill, Calif. / Bellarmine Prep	19 B.J. Johnson S
9	Hamilton, Isaiah	WR	5-11	180	Sr.	Baldwin Park, Calif. / Charter Oak HS	20 Tre White DB
	Harbert, Joseph	OL	6-4	260	Fr.	San Francisco, Calif. / Riordan HS	20 Jabari Bates RB
	Harmon, Kyle	LB	6-0	225	Gr.	Antioch, Calif. / Freedom HS	21 Mikale Greer CB
	Harper, Giovonni	S	5-11	175	So.	Los Angeles, Calif. / Cathedral HS	22 Tre Jenkins S
	Jenkins, Andrew	S	5-10	185	Sr.	Stockton, Calif. / St. Mary's HS	22 Kenyon Sims RB
	Jenkins, Tre	S	6-1	213	Sr.	Stockton, Calif. / St. Mary's HS	23 Nehemiah Shelton CB
	Jernagin, lan	RB	5-10 5-10	195 105	Fr.	Bakersfield, Calif. / Garces Memorial HS	24 Shamar Garrett RB24 Justin Eklund LB
	Jernagin, Isaac (Johnson, B.J.	CB/WR S	6-2	185 200	So. Jr.	Bakersfield, Calif. / Bakersfield HS / Bakersfield College Santa Rosa, Calif. / Montgomery HS	25 Michael Dansby DB
	Johnson, Rahyme	LB	6-4	220	Gr.	Los Angeles, Calif. / Bishop Mora Salesian HS / UCLA	26 Ethan Powell WR/DB
	Jones, CJ	CB	6-1	178	Fr.	Fresno, Calif. / Buchanan HS / Fresno State	27 Andrew Jenkins S
	Kakiva, Jay	DL	6-5	325	Gr.	Las Vegas, Nev. / Green Valley HS / Fresno City	28 Jordan Allen LB
Colleg	· ·						28 Travis Benham P
	Lavulo, Noah	DL	6-2	245	Jr.	Burlingame, Calif. / Burlingame / College of San	29 Jalen Apalit-Williams DB
Mate							30 Assani Berkeley DB
5	Lawson, Jaylan	S	6-2	200	Jr.	Monmouth Junction, N.J. / South Brunswick HS / Bakersfield	31 Kayden Collins RB
Colleg	е						31 Noah Lavulo DL
	Leonard, Dion	LB	6-3	215	Gr.	Milpitas, Calif. / Milpitas High School / Foothill College	32 Kairee Robinson RB 33 CJ Jones CB
	Lewis, Nate	TE	6-4	235	So.	Carmichael, Calif. / Jesuit HS	33 CJ Jones CB 33 Matthew Tago LB
	Lockhart, Justin	WR	6-2	200	So.	Los Angeles, Calif. / Serra HS / Nevada	34 Giovonni Harper S
	Loville, Terence	WR	6-0	185	So.	San Mateo, Calif. / Serra HS	35 Charles Rogers LB
	Loving-Black, Skylar		6-4	230	Jr.	San Jose, Calif. / Valley Christian HS / Iowa State	36 Ian Jernagin RB
	Madrigal, Anthony	LB	5-11	220	So.	San Jose, Calif. / Valley Christian HS	37 Caleb Womack CB
	Manley, Grady	DL	6-4 e-1	265	So.	Lincoln, Calif. / Lincoln HS	38 Elisha Guidry DB
	Matau, Alii Mazotti, Dominick	LB TE	6-1 6-4	226 250	Gr. Jr.	Milpitas, Calif. / Milpitas HS Pleasanton, Calif. / Amador Valley HS	39 Kavon Baptiste CB
Ji	mazotti, bomillilor		J 7	_00	ui.	. isasanton, sant. / Amador Valley No	

2022 SJSU ROSTER

55 McNorton, James	OL	6-5	275	Fr-R.	Brentwood, Calif. / Liberty HS / Washington State	39 Dino Beslagic K
6 McWright, Camdan	RB	6-1	190	Fr.	Sylmar, Calif. / St. Genevieve HS	42 Viliami Fehoko DL
60 Mesa, Hudson	OL	6-2	270	So.	Mountain View, Calif. / St. Francis HS	44 Jordan Cobbs LB
12 Miller, Malikhi	WR	6-4	195	So.	Oakland, Calif. / El Cerrito HS	45 Kyle Harmon LB
3 Nash, Nick	WR	6-1	184	Sr.	Irvine, Calif. / Woodbridge HS	48 Dejon Roney DL
54 Navarro, Jaime	OT	6-3	288	Sr.	Temecula, Calif. / Great Oak HS	49 Taren Schive PK
72 Newman, Jelani	OL	6-4	290	Jr.	Scottsdale, Ariz. / Saguaro HS	51 Andrew Gonneville LS
11 Nixon, Ryan	CB	6-3	194	Sr.	Long Beach, Calif. / Long Beach Poly HS / Tulsa	54 Jaime Navarro OT
97 Norwood, John	DL	6-3	200	Fr.	Milpitas, Calif. / Milpitas HS	55 Anthony Madrigal LB
88 Olson, Sam	TE	6-4	225	Jr.	Visalia, Calif. / Redwood HS	55 James McNorton OL
71 Ostrom, Tyler	OL	6-3	282	Sr.	Ventura, Calif. / Saint Bonaventure HS	56 Jairus Satele DL
74 Pardue, Anthony	OL	6-5	295	Sr.	Murrieta, Calif. / Murrieta Valley HS	59 Davis Salom LS 60 Hudson Mesa OL
6 Parham, Bryun	LB	6-1	210	So.	Long Beach, Calif. / Long Beach Poly HS	61 Marist Talavou OL
18 Perkins, Damonie	LB	6-1	215	Fr.	Oakland, Calif. / De La Salle HS	63 Gabriel Aguilar-Pinon DL
10 Pollard, Jordan	LB	6-2	210	Fr.	Los Angeles, Calif. / Faith Lutheran HS	64 Gavyn Tobin OL
26 Powell, Ethan	LB	6-3	210	Fr.	San Bernadino, Calif. / Cajon HS	65 Denaris DeRosa, Jr. OL
7 Reed, Kenyon	CB	6-0	181	Jr.	Sacramento, Calif. / Long Beach Poly HS / Kansas	67 Kai Davison OL
State						68 Ryan Stewart OL
17 Reese, Zavion	CB	6-0	175	So.	San Marcos, Calif. / San Marcos HS	69 Uluakinofo Taliauli OL
32 Robinson, Kairee	RB	5-8	200	Sr.	Antioch, Calif. / De La Salle HS	70 Malik Williams OL
35 Rogers, Charles	LB	6-1	225	Jr.	Loomis, Calif. / Del Oro HS / San Diego State	71 Tyler Ostrom OL
48 Roney, Dejon	DL	6-2	300	Fr.	Rancho Cucamonga, Calif. / Etiwanda HS	72 Jelani Newman OL
7 Ross, Charles	WR	6-2	180	So.	Culver City, Calif. / Culver City HS / Nevada	74 Anthony Pardue OL
59 Salom, Davis	LS	6-0	265	So.	San Jose, Calif. / Archbishop Mitty HS	75 Joseph Harbert OL
99 Sanders, Marcel	DL	6-3	230	So.	Fresno, Calif. / Clovis West HS	76 Dawson Brown OL
56 Satele, Jairus	DL	6-1	285	Fr.	Carson, Calif. / St. John Bosco HS	78 Soane Toia DL
49 Schive, Taren	PK	6-0	170	So.	Riverside, Calif. / J.W. North HS	78 Jake Steele OL
		6-4	216			79 Fernando Carmona, Jr. OL
84 Scott, Joshua	TE			Fr.	Long Beach, Calif. / Wilson HS	80 Makai Smith WR
23 Shelton, Nehemiah	СВ	6-2	185	Gr.	Gardena, Calif. / Serra HS / Long Beach City	81 Dominick Mazotti TE 82 Terence Loville WR
College		- 44	101		0 0 0 0 0 0 0 0 0 0 0 0 0 0 0 0 0 0 0 0	83 Branden Alvarez WR
22 Sims, Kenyon	RB	5-11	191	Jr. –	San Diego, Calif. / Lincoln HS / Illinois	84 Joshua Scott TE
80 Smith, Makai	WR	6-0	185	Fr.	San Diego, Calif. / La Jolla HS	85 Jackson Canaan TE
3 Smith, Tre	DL	6-4	245	So.	Mesa, Ariz. / Red Mountain HS	86 Skylar Loving-Black TE
13 Stearns, Justin	LB	6-4	200	Fr.	San Diego, Calif. / St. Augustine HS	87 Nick Nash WR
78 Steele, Jake	OL	6-3	275	Fr.	Temecula, Calif. / Murrieta Valley HS	88 Sam Olson TE
68 Stewart, Ryan	OL	6-5	285	Fr-R.	Frankfort, III. / Lincoln Way-East HS	89 Nate Lewis TE
33 Tago, Matthew	LB	6-2	225	Sr.	Palmdale, Calif. / Quartz Hill HS / Oregon State	90 Lando Grey DL
61 Talavou, Marist	OL	6-2	320	So-R.	Norwalk, Calif. / St. John Bosco HS / Utah	91 Natano Woods DL
69 Taliauli, Uluakinofo	OL	6-3	260	Fr.	Millbrae, Calif. / St. Francis HS	92 Cade Hall DL
64 Tobin, Gavyn	OL	6-4	260	So.	Oakley, Calif. / Freedom HS	95 Tim Foster DL
78 Toia, Soane	DL	6-1	290	Jr.	Nuku'alosa, Tonga / Grace Brethren HS	96 Jay Kakiva DL
16 Tolefree, Rico	LB	6-1	233	Sr.	Richmond, Calif. / DeAnza HS	97 John Norwood DL
18 Voss, Trevor	WR	6-2	170	Fr.	Simi Valley, Calif. / Valencia HS	98 Grady ManleyDL
10 Voss, Tyler	QВ	6-3	185	Fr.	Simi Valley, Calif. / Valencia HS	99 Alex Weir P
99 Weir, Alex	P	6-1	210		Colfax, Calif. / Colfax HS / Sacramento City	99 Marcel Sanders DL
College	•	J .		00 111	Schax, Sami, Schax 115, Sacramente Sity	
20 White, Tre	DB	6-0	189	Gr.	Benicia, Calif. / De La Salle HS	
1 Williams, Chase	DB	6-1	200	Jr-R.	Eastvale, Calif. / Eleanor Roosevelt High School / USC	
					·	
70 Williams, Malik	OL WD	6-4 5-11	295		Hayward, Calif. / Hayward HS / Wyoming	
15 Williams, Nicholas	WR	5-11	180	Fr.	Lancaster, Calif. / Quartz Hill HS	
37 Womack, Caleb	CB	5-11	180	Fr.	Santa Cruz, Calif. / Santa Cruz HS	
14 Wood, Elijah	LB	6-3	205	So.	Elk Grove, Calif. / St. Mary's HS	
91 Woods, Natano	DL -:	6-6	250	So.	Kent, Wash. / Kentridge HS	
4 Wright, Noah	DL	6-5	315	Gr.	Lemoore, Calif. / Lemoore HS / College of the Sequoias	

GAMES PLAYED

Career:

55, by Jack Snyder (2017-21)

RUSHING

MOST ATTEMPTS

Game:

43 (286 yards), by Nathan DuPree at UNLV, (10-31-92)

43 (253 yards), by Sheldon Canley at UNLV, (9-22-90).

Season:

296 (1,248 yards), by Sheldon Canley (1990).

Career:

602 (3,515 yards), by Deoncé Whitaker (1998-01).

AVERAGE ATTEMPTS PER GAME

26.9 (296 in 11 games), by Sheldon Canley (1990).

24.1 (530 in 22 games), by Gerald Willhite (1980-81).

MOST RUSHING YARDS GAINED

300 (42 attempts), by Tyler Ervin vs. Fresno State, (9-26-15).

Game, Freshman:

187 (28 attempts), by Jarrod Lawson at UNLV, (11-02-13).

Game, Opponent:

300 (23 attempts), by LaDainian Tomlinson, TCU, (10-9-99)

Bowl Game:

164 (23 attempts), by Sheldon Canley vs. Central Michigan (California Raisin Bowl - 12-8-90).

1,601 (294 attempts), by Tyler Ervin (2015).

Season, Freshman:

788 (164 attempts), by Jarrod Lawson (2013).

3,515 (602 attempts), by Deoncé Whitaker (1998-99-00-01).

MOST RUSHING YARDS BY A QUARTERBACK

117 (8 attempts), by Doug Allen at Fresno State, (10-12-85)

Season:

415 (114 attempts), by Kenny Potter (2015).

737 (250 attempts), by Kenny Potter, (2015-16).

MOST GAMES GAINING 100 YARDS RUSHING

Season:

8, by Deoncé Whitaker (2000).

Career:

15, by Deoncé Whitaker (1998-99-2000-01).

MOST CONSECUTIVE GAMES GAINING 100 YARDS RUSHING

5, by Deoncé Whitaker (Oct. 14, Oct. 21, Oct. 28, Nov. 4, Nov. 18, 2000).

MOST GAMES GAINING 200 YARDS RUSHING

3, by Deoncé Whitaker (2000).

Career:

4, by Deoncé Whitaker (1998-99-2000-01).

MOST CONSECUTIVE GAMES GAINING 200 YARDS RUSHING

2, by Kevin Cole (Nov. 18, Dec. 2, 1978).

AVERAGE YARDS GAINED PER GAME

157.7 (1,577 yards in 10 games), by Deoncé Whitaker (2000).

107.5 (2,364 yards in 22 games), by Gerald Willhite

AVERAGE YARDS PER ATTEMPT

(Minimum of 10 attempts)

19.6 (196 yards on 10 attempts), by Lamar Ferguson vs. Tulsa, (10-27-01).

(Minimum of 20 attempts)

12.1 (254 yards on 21 attempts), by Deoncé

Whitaker at Stanford, (9-9-00). (Minimum of 30 attempts)

8.2 (278 yards on 34 attempts), by Deoncé Whitaker at Hawai'i, (10-28-00).

(Minimum of 80 attempts),

7.24 (688 yards on 89 attempts), by Harry Russell (1949).

(Minimum of 100 attempts)

6.97 (830 yards on 119 attempts), by Harry Beck

(Minimum of 200 attempts)

7.04 (1,577 yards on 224 attempts), by Deoncé Whitaker (2000).

(Minimum of 300 attempts)

5.83 (3,515 yards on 602 attempts), by Deoncé Whitaker (1998-99-00-01).

MOST TOUCHDOWNS SCORED BY RUSHING

4, by Lamar Ferguson, at Illinois (9-21-02),

4, by Jarmar Julien, vs. Tulsa, (10-27-01),

at Nevada, (10-28-00),

4, by Deoncé Whitaker, vs. UTEP, (10-14-00),

vs. Saint Mary's, (9-18-99),

4, by Nathan DuPree, at Pacific, (11-14-92),

4, by Johnny Johnson, Jr.,

at New Mexico State (9-3-88),

4, by Joe Ulm, at Brigham Young, (9-25-53),

4, by Dick Stults, vs. Brigham Young, (11-7-52).

Game, Opponent:

7, by Keenan Reynolds, Navy (11-21-13).

15, by Deoncé Whitaker (2000),

15, by Johnny Johnson, Jr. (1988).

Career:

33, by Deoncé Whitaker (1998-99-00-01).

MOST GAMES RUSHING FOR A TOUCHDOWN

Season:

10, by Kenny Jackson (1987).

Career:

21, by Deoncé Whitaker (1998-99-2000-01).

MOST CONSECUTIVE GAMES RUSHING FOR A **TOUCHDOWN**

6, by Tyler Ervin (2015).

MOST TOUCHDOWNS SCORED RUSHING BY A QUARTERBACK:

Game:

3, by Kenny Potter, vs. Air Force (11-19-16),

3, by Kyle Reed, vs. San Diego State (9-13-08),

3, by Bob Frasco, vs. Southwestern Louisiana (11-26-83).

Game, Opponent:

7, by Keenan Reynolds, Navy (11-21-13).

7, by Kenny Potter (2015), (2016),

7, by Jeff Garcia (1992),

7, by Roger Proffitt (1975).

Career:

15, by Jeff Garcia (1991-92-93).

RUSHING FOR 1,000 YARDS & 50 RECEPTIONS IN A SEASON

1,219 rushing & 62 receptions by Johnny Johnson,

1,135 rushing & 52 receptions by Kenny Jackson

1,193 rushing & 72 receptions by Gerald Willhite

1,210 rushing & 55 receptions by Gerald Willhite

PASSING

MOST ATTEMPTS

66 (28 completions), by Scott Rislov at Stanford (9-6-03).

Game, Opponent:

75 (44 completions), by Colt Brennan, Hawai'i (10-12-07).

Bowl Game:

62 (43 completions), by Steve Clarkson vs. Toledo, (California Bowl - 12-19-81).

487 (312 completions), by David Fales (2013).

Career:

1,118 (600 completions), by Ed Luther (1976-77-78-79).

HIGHEST PERCENTAGE OF PASS COMPLETIONS

(Minimum of 15 attempts) Game:

87.5 (14 of 16), by Adam Tafralis vs. Stanford,

(Minimum of 25 attempts)

88.5 (23 of 26), by Kyle Reed vs. Stanford, (9-20-08).

(Minimum of 35 attempts)

81.8 (36 of 44), by Scott Rislov at Ohio State (10-12-02).

(Minimum of 45 attempts)

82.2 (37 of 45), by David Fales vs. Fresno State

Game, Opponent:

87.5 (21 of 24), by Riley Nelson, Utah State (10-14-06).

Bowl Game:

76.7 (33 of 43), by David Fales

vs. Bowling Green (Military Bowl - 12-27-12).

72.5 (327 of 451), by David Fales (2012).

68.1 (639 of 938), by David Fales (2012-13).

COMPLETING 80 PERCENT OR MORE OF ONE'S PASSES IN A GAME

Season: 3, by Adam Tafralis (2006). Career: 4 (3 in 2006, 1 in 2007),

by Adam Tafralis (2004-05-06-07).

COMPLETING 80 PERCENT OR MORE OF ONE'S PASSES IN A SEASON

Career: 2 (2012, 2013) by David Fales (2012-13),

2 (2006, 2007), by Adam Tafralis

(2004-05-06-07)

MOST PASSES COMPLETED

Game:

42 (56 attempts), by David Fales vs. Navy (11-22-13).

Game, Opponent:

44 (75 attempts), by Colt Brennan,

Hawai'i (10-12-07).

Bowl Game:

43 (62 attempts), by Steve Clarkson

vs. Toledo (California Bowl - 12-19-81).

Season:

327 (451 attempts), by David Fales (2012).

Career:

639 (938 attempts), by David Fales (2012-13).

MOST PASSES COMPLETED CONSECUTIVELY

Game

15 (first 15 attempts of the game), by Kyle Reed vs. Stanford, (9-20-08).

MOST YARDS GAINED PASSING

Game:

547 (37 of 45), by David Fales vs. Fresno State (11-29-13).

Game, Opponent:

560 (32 of 44), by Bryant Moniz, Hawai'i (11-20-10).

Bowl Game:

467 (43 of 62), by Steve Clarkson

vs. Toledo (California Bowl, 12-19-81).

Season:

4,193 (327 of 451), by David Fales (2012).

Career:

8,382 (639 of 938) by David Fales (2012-13)

MOST GAMES PASSING FOR 300 or MORE YARDS

Season:

9, by David Fales (2013).

Career:

16, by David Fales (2012-13).

MOST GAMES PASSING FOR 400 or MORE YARDS

Season:

5, by Josh Love (2019),

5, by David Fales (2013).

Career:

6, by David Fales (2012-13).

MOST CONSECUTIVE GAMES PASSING FOR 400 or MORE YARDS

2, by Josh Love (Oct. 4 & Oct. 12, 2019),

2, by David Fales (Oct. 12 & Oct. 26, 2013),

2, by David Fales (Nov. 22 & Nov. 29, 2013).

MOST PASSING TOUCHDOWNS

Game

7, by Scott Rislov at UTEP (11-8-03).

Game, Opponent:

5, by Jordan Love, Utah State, (11-10-18), 5, by Ryan Dinwiddie, Boise State (10-24-03),

5, by Luke McCown, Louisiana Tech (10-6-01).

Bowl Game:

3, by Adam Tafralis vs. New Mexico (New Mexico

Bowl - 12-23-06),

3, by Mike Perez vs. Miami (Ohio) (California Bowl

- 12-13-86),

3, by Steve Clarkson vs. Toledo (California Raisin Bowl - 12-19-81).

Season

33, by David Fales (2013),

33, by David Fales (2012).

Career:

66, by David Fales (2012-13).

LONGEST PASSING TOUCHDOWN

95 yards, by Matt Veatch to Byron Jackson at Minnesota, (9-14-91).

LONGEST PASSING TOUCHDOWN BY A NON-OUARTERBACK

84 yards, by wide receiver Tim Kearse to Tony Smith at Stanford, (9-18-82).

MOST INTERCEPTIONS THROWN

Game:

6, by Ivan Lippi vs. Fresno State, (11-21-70),

6, by Pat Casey vs. New Mexico, (11-1-69),

6, by Ken Berry at Fresno State, (11-20-65).

Bowl Game:

5, by Steve Clarkson vs. Toledo, (California Bowl - 12-19-81).

Season:

24, by Steve Clarkson (1981),

24, by Ed Luther (1978),

24, by Craig Kimball (1972).

Career:

57, by Craig Kimball (1972-73-74).

FEWEST INTERCEPTIONS THROWN

Season: (Minimum of 100 attempts)

 $1 \ (1 \ in \ 124 \ attempts)$, by Bob Frasco (1983).

(Minimum of 400 attempts)

5 (5 in 437 attempts), by Scott Rislov (2003).

Career: (Minimum of 500 attempts)

12 (12 in 511 attempts), by Bob Frasco (1983-84). (Minimum of 750 attempts)

19 (19 in 886 attempts), by Scott Rislov (2002-03).

PASSING EFFICIENCY

Game: (Minimum of 15 attempts)

298.02, by Marcus Arroyo vs. Nevada (11-10-01).

Bowl Game: (Minimum of 15 attempts)

213.63, by Adam Tafralis vs. New Mexico (New Mexico Bowl - 12-23-06).

Season: (Minimum of 15 attempts per game played)

170.76, by David Fales (2012).

Career: (Minimum of 300 passing attempts) 161.7, by David Fales (2012-13).

TOTAL OFFENSE

MOST PLAYS

Game:

67 (1 rushing, 66 passing) by Scott Rislov at Stanford, (9-6-03).

Bowl Game:

68 (6 rushing, 62 passing), by Steve Clarkson vs. Toledo, (California Bowl - 12-19-81).

Season

 $535\ (48\ rushing,\ 487\ passing),$ by David Fales (2013).

Career:

1,405 (518 rushing, 887 passing), by Jeff Garcia (1991-92-93).

MOST YARDS GAINED

Game:

580 (33 rushing, 547 passing), by David Fales vs. Fresno State, (11-29-13).

Game, Opponent:

546 (-14 rushing, 560 passing), by Bryant Moniz, Hawai'i, (11-2-10).

Bowl Game:

464 (minus-3 rushing, 467 passing), by Steve Clarkson vs. Toledo, (California Bowl - 12-19-81).

Season:

4,196 (7 rushing, 4,189 passing), by David Fales (2013).

Career:

8,250 (minus-132 rushing, 8,382 passing), by David Fales (2012-13).

AVERAGE YARDS PER GAME

Season:

349.7 (4,196 yards in 12 games), by David Fales (2013).

Career:

330.0 (8,250 yards in 25 games), by David Fales (2012-13).

AVERAGE YARDS GAINED PER PLAY

Game: (Minimum of 20 plays)

19.6 (333 yards on 21 plays), by Dale Rogers vs. Rice, (10-2-04).

Season: (Minimum of 1,000 yards)

8.2 (4,054 on 493 plays), by David Fales (2012).

Career: (Minimum of 4,000 yards & 600 plays) 8.1 (8,250 yards on 1,018 plays), by David Fales (2012-13).

MOST TOUCHDOWNS SCORED AND RESPONSIBLE FOR

Game:

7 (scored 1 and passed for 6), by David Fales, vs. Fresno State, (11-29-13),

7 (passed for 7), by Scott Rislov at UTEP, (11-8-03).

Season:

35 (scored 2 and passed for 33), by David Fales (2013)

Career:

68 (scored 12 and passed for 56), by

Steve Clarkson (1979-80-81-82), 68 (scored 2 and passed for 66), by David Fales (2012-13).

PASS RECEIVING

MOST RECEPTIONS

Game:

15 (179 yards), by Tuati Wooden, vs. Tulsa (11-22-03)

15 (255 yards), by Steven Pulley, at Stanford (10-2-99), 15 (203 yards), by Guy Liggins, vs. Fresno State, (10-4-86)

Game, Opponent:

16 (133 yards), by Paul Dombrowski, New Mexico State (11-19-05).

Bowl Game:

18 (124 yards), by Gerald Willhite vs. Toledo, (12-19-81).

89 (886 yards) by Noel Grigsby (2011).

Career:

248 (3,087 yards) by Chandler Jones (2010-13).

MOST RECEPTIONS BY A TIGHT END

11 (114 yards), by Brian Roche, at San Diego State, (10-21-95).

Season:

66 (729 yards), by Brian Roche (1995).

Career:

126 (1,760 yards) by Ryan Otten (2009-10-11-12).

MOST CONSECUTIVE GAMES WITH A RECEPTION

Career:

36 (40 games played), by Noel Grigsby (2010-13).

MOST CONSECUTIVE GAMES WITH 10 or MORE RECEPTIONS

Season:

2, Tyler Winston (2013),

2, Noel Grigsby (2011),

2, Kevin Jurovich (2007).

MOST GAMES WITH 10 or MORE RECEPTIONS

Season:

4, Kevin Jurovich (2007).

5, Kevin Jurovich (2006-07-08-09).

MOST SEASONS WITH 50 or MORE RECEPTIONS

4, Chandler Jones (54 in 2010, 61 in 2011, 54 in 2012, 79 in 2013).

MOST SEASONS WITH 60 or MORE RECEPTIONS

2, Chandler Jones (61 in 2011, 79 in 2013),

2, Noel Grigsby (89 in 2011, 82 in 2012),

2, Kevin Jurovich (85 in 2007, 60 in 2009),

2, Guy Liggins (72 in 1986, 77 in 1987).

MOST YARDS RECEIVING

Game:

269 (9 receptions), by Edell Shepherd vs. Nevada,

Game, Freshman:

185 (7 receptions), by Noel Grigsby vs. Utah State, (11-13-10).

Game, Opponent:

326 (12 receptions), by Nate Burleson, Nevada, (11-10-01).

Bowl Game:

152 (9 receptions), by Mervyn Fernandez vs. Toledo, (California Raisin Bowl, 12-19-81).

1,500 (82 receptions), by Edell Shepherd (2001).

Career:

3,121 (237 receptions), by Noel Grigsby (2010-11-

MOST YARDS RECEIVING BY A TIGHT END

158 (8 receptions), by Josh Oliver vs. Hawai'i,

Game, Freshman:

119 (6 receptions), by Billy Freeman at Colorado State, (10-12-13).

Season:

739 (52 receptions), by Ryan Otten (2011).

1,760 (126 receptions), by Ryan Otten (2009-10-11-12)

MOST 100-YARD RECEIVING GAMES

7, by Chandler Jones (2013),

7, by Edell Shepherd, (2001).

11, by Noel Grigsby (2010-11-12-13).

MOST CONSECUTIVE 100-YARD RECEIVING GAMES

4, by Tre Walker (2019).

MOST TOUCHDOWNS RECEIVING

Game:

3, by Elijah Cooks,

at Utah State, (11-19-22)

3. by Chandler Iones.

vs. Fresno State, (11-29-13),

vs. Wyoming, (10-26-13),

vs. Minnesota, (9-21-13).

3, by Jalal Beauchman, vs. Louisiana Tech, (11-27-10),

3, by James Jones, at Washington, (9-2-06),

3, by Courtney Anderson, at UTEP, (11-8-03),

3, by Edell Shepherd, vs. Nevada, (11-10-01),

3, by Oliver Newell,

at UNLV, (11-22-97),

vs. Hawai'i (11-15-97),

vs. Colorado State (10-11-97),

3, by Tony Smith at California, (9-29-84),

3, by Ken Taylor vs. Santa Clara, (11-16-82),

3, by Tim Kearse at Stanford, (9-18-82),

3, by Stacey Bailey at Fresno State, (10-3-81), 3, by Mervyn Fernandez at Fresno State (10-3-81),

3, by Gerald Willhite at California, (9-26-81),

3, by Mark Nichols at CS Long Beach, (10-27-79),

3, by Rick Parma at Pacific, (11-11-78).

Game, Opponent:

3, by Jeb Putzier, Boise State (11-17-01),

3, by Ryan Dennard, Arizona State (9-29-01),

3, by Alex Van Dyke, Nevada (11-18-95).

Bowl Game:

3, by Mervyn Fernandez vs. Toledo, (12-19-81).

15, by Chandler Jones (2013).

Career:

29, by Chandler Jones (2010-13).

MOST CONSECUTIVE GAMES WITH A TOUCHDOWN RECEPTION

6, by Bailey Gaither (2019).

ALL-PURPOSE RUNNING

355 (80 rushing, 201 receiving, 10 punt returns, 64 kickoff returns), by Charles Pauley, vs. Nevada, (11-10-01).

Bowl Game:

243 (164 rushing, 44 receiving, 35 kickoff returns), by Sheldon Canley vs. Central Michigan, (California Raisin Bowl, 12-8-90).

Season:

2,637 (1,601 rushing, 334 receiving, 105 punt returns, 597 kickoff returns) by Tyler Ervin (2015).

6,015 (2,803 rushing, 783 receiving, 186 punt returns, 2,374 kickoff returns) by Tyler Ervin (2011-12-13-14-15).

SCORING

MOST POINTS SCORED

Ouarter:

18, by Jarmar Julien, at Nevada

(10-28-00, 4th quarter),

18, by Casey Le Blanc, vs. Hawai'i

(11-6-99, 4th quarter),

18, by Deoncé Whitaker, vs. Saint Mary's (9-18-99, 1st quarter).

Quarter, Opponent:

18, by Keenan Reynolds, Navy

(11-21-13, overtime)

Game:

30 (5 touchdowns), by Deoncé Whitaker, vs. Saint Mary's (9-18-99).

Game, Opponent:

42 (7 touchdowns), by Keenan Reynolds, Navy 11-21-13).

Bowl Game:

20 (3 touchdowns, 1 2-pt. PAT), by Mervyn Fernandez, vs. Toledo (California Bowl, 12-19-81).

116, by Johnny Johnson, Jr. (1988).

Career:

339, by Austin Lopez (105 in 2012, 105 in 2013, 63 in 2014, 66 in 2015).

MOST SEASONS SCORING 100 OR MORE

2, by Austin Lopez (105 in 2012, 205 in 2013).

MOST TOUCHDOWNS SCORED

Game:

5, by Deoncé Whitaker vs. Saint Mary's (9-18-99) Season:

19, by Johnny Johnson, Jr. (1988).

Career:

36, by Deoncé Whitaker (1998-99-00-01).

MOST WAYS TO SCORE A TOUCHDOWN

3 (rushing, receiving, fumble return),

Career:

5 (rushing, receiving, kickoff return, interception return, punt return), by Trestin George (eight TD's in 2002-03-04-05),

5 (rushing, receiving, kickoff return, interception return, punt return), by Walt Roberts (13 TD's in 1961-62-63).

MOST FIELD GOALS MADE

Game:

- 4, by Matt Mercurio vs. Boise State (12-19-20),
- 4, by Matt Mercurio at Hawai'i (11-9-19),
- 4, by Matt Mercurio at Army West Point (10-26-19),
- 4, by Matt Mercurio vs. New Mexico (10-4-19),
- 4, by Austin Lopez vs. UNLV (10-4-14),
- 4, by Austin Lopez at Navy (9-22-12),
- 4, by Jens Alvernik (11-12-11).

Game, Opponent:

5, by Dene Garner, Utah State (9-21-85),

5, by Rafael Septien, Louisiana-Lafayette (11-22-74).

Season:

22 (22 of 27), by Austin Lopez (2013).

Career:

61 (61 of 85) by Austin Lopez (2012-13-14-15).

MOST CONSECUTIVE FIELD GOALS MADE

Came

- 4, by Matt Mercurio vs. Boise State (12-19-20),
- 4, by Matt Mercurio at Hawai'i (11-9-19),
- 4, by Matt Mercurio at Army West Point (10-26-19),
- 4, by Matt Mercurio vs. New Mexico (10-4-19),
- 4, by Austin Lopez vs. UNLV (10-4-14),
- 4, by Austin Lopez at Navy (9-22-12),
- 4, by Jens Alvernik at Utah State (11-12-11).

Season:

17, by Austin Lopez (2012).

Career:

23, by Austin Lopez (17 in 2012, 6 in 2013).

MOST CONSECUTIVE FIELD GOALS MADE AT THE START OF A CAREER

23, by Austin Lopez (17 in 2012, 6 in 2013).

BEST FIELD GOAL PERCENTAGE

Game:

100.0% (4 of 4),

by Matt Mercurio vs. Boise State (12-19-20),

by Matt Mercurio at Hawai'i (11-9-19),

by Matt Mercurio at Army West Point (10-26-19),

by Austin Lopez at Navy (9-22-12).

Season:

100.0%, (17 of 17), by Austin Lopez (2012).

LONGEST FIELD GOAL MADE

Game:

60 yards by Joe Nedney at Wyoming, (10-3-92).

MOST FIELD GOALS MADE 50 OR MORE YARDS

Game:

1, by several, last by Bryce Crawford, 52 yards, vs. Wyoming (11-25-17).

Season:

5, by Bryce Crawford (2017).

Career:

6, by Bryce Crawford (2015-18).

MOST FIELD GOALS MADE 40 OR MORE YARDS

Game:

3, by Austin Lopez, 47 yards, 1st quarter, 44 yards, 2nd quarter & 50 yards, 2nd quarter, at Nevada (11-16-13).

Season:

10 (10-of-12), by Austin Lopez (2013).

Career

18 (18 of 31), by Austin Lopez (2012-13-14-15).

MOST KICKING PAT'S

Game:

10 (10 of 10), Jeff Carr vs. Rice (10-2-04).

Game, Opponent:

10 (10 of 10), Tyler Jones, Boise State (10-24-03).

54 (54 of 57), by Austin Lopez (2012).

Career:

156 (156 of 162) by Austin Lopez (2012-13-14-15).

MOST CONSECUTIVE KICKING PAT'S

Game

10 (10 of 10), Jeff Carr vs. Rice (10-2-04).

Game, Opponent:

10 (10 of 10), Tyler Jones, Boise State (10-24-03).

Season:

40 (40 of 40) by Jeff Carr (2004).

Career:

52 (12 in 2003, 40 in 2004), by Jeff Carr (2003-04).

BEST PAT PERCENTAGE

Game:

 $100.0\ \%,$ (10 of 10), by Jeff Carr vs. Rice (10-2-04).

Season:

100.0%, (40 of 40) by Jeff Carr (2004),

100.0% , (33 of 33) by David Silberstein (1998),

100.0%, (28 of 28) by David Bowen (1990), 100.0%, (27 of 27) by Austin Lopez (2014).

MOST KICK SCORING POINTS

16 (3 FG's, 7 PAT's), by Joe Nedney vs. Pacific,

Season:

105, by Austin Lopez (2013),

105, by Austin Lopez (2012).

Career:

339, by Austin Lopez (2012-13-14-15).

MOST 2-POINT PAT'S

Game:

2, by Tim Crawley, vs. Wyoming (10-26-13),

2, by Walt Roberts, vs. Pacific (11-30-63),

2, by Ken Berry, at Fresno State (11-16-63),

2, by Bob Bonds, at Fresno State (11-16-63).

MOST 2-POINT DEFENSIVE PAT'S

Game:

1, by Duke Ihenacho, vs. Hawai'i (10-14-11).

PUNTING

MOST PUNTS

Game:

17 (630 yards), by Jim Vernes at Wyoming, (10-25-69).

Season:

82 (3,105 yards), by Joe Hicks (1972).

Career:

249 (9,669 yards), by Jeff Cunningham (1973-74-75-76)

MOST PUNTING YARDS

Game:

630 yards (17 punts), by Jim Vernes at Wyoming, (10-25-69).

Season:

3,329 yards (73 punts), by Michael Carrizosa (2017).

Career:

9,907 yards (225 punts), by Michael Carrizosa (2014-15-16-17).

AVERAGE YARDS PER PUNT

Game: (Minimum of 5)

58.6 (341 yards on 5 punts), by Harrison Waid at Colorado State, (10-1-11).

Season: (Minimum of 40)

47.5 (2,280 yards on 48 punts), by

Michael Carrizosa (2015).

areer: (Minimum of 100) 44.0 (9,907 yards on 225 punts), by

Michael Carrizosa (2014-15-16-17).

LONGEST PUNT

Game: 80 yards, by Leroy Zimmerman vs. UC Santa Barbara, (10-14-38).

Game, Opponent:

80 yards, by Jeff Carter, Long Beach State, (9-21-83). 80 yards, by Craig Holworthy, Fresno State, (11-16-63).

MOST PUNTS 60 OR MORE YARDS

amai

3 (71, 74, 72), by Joe Furlow at Air Force, (8-31-96). Season:

7, by Joe Furlow (1996).

PUNT RETURNS

MOST PUNT RETURNS

Game:

9 (45 yards), by Scott Wells vs. UNLV (10-15-88).

46 (265 yards), by Scott Wells (1988).

Career:

83 (493 yards), by K.C. Clark (1983-84-85-86).

MOST PUNT RETURN YARDAGE

MOS

Game: 150 (7 returns) by Omarr Smith at UTEP, (10-18-97).

Season: 366 yards (37 returns) by Heshimu Colar (1990).

Career: 575 (60 returns) by Jimmie Lassiter (1970-71-72).

MOST PUNTS RETURNED FOR A TOUCHDOWN

MO5

1, last by Tyler Ervin vs. Georgia State, (12-19-15). Bowl Game:

1, by Tyler Ervin, vs. Georgia State, (12-19-15). Season:

3, Bill Hubbard (1928).

Career:

3, Bill Hubbard (1926-27-28).

LONGEST PUNT RETURN FOR A TOUCHDOWN

91 yards by Jerry Colletto at Oregon, (11-2-63).

KICKOFF RETURNS

MOST KICKOFF RETURNS

Game:

9 (149 yards), by Sheldon Canley at Miami (Fla.), (10-14-89)

Season:

51 (1,214 yards), by Deoncé Whitaker (1998).

Career

101, (2,374 yards), by Tyler Ervin (2011-12-13-14-15).

MOST KICKOFF RETURN YARDAGE

Game:

205 yards (5 returns), by James Reed vs. Wyoming (10-5-96).

1,214 yards (51 returns), by Deoncé Whitaker (1998).

Career:

2,374 yards (101 returns), by Tyler Ervin (2011-12-13-14-15).

MOST KICKOFF RETURNS FOR A TOUCHDOWN

Season:

2, by Tyler Ervin (2012),

2, by Charles Pauley (2002),

2, by Jimmie Lassiter (1970).

Career:

3, by Tyler Ervin (2011-12-13-14-15).

LONGEST KICKOFF RETURN FOR A **TOUCHDOWN**

102 yards by Jimmie Lassiter at California, (9-25-71),

100 yards by Tim Kearse vs. CS Long Beach,

100 yards by Bob Triplett at California, (10-2-76).

INTERCEPTION

MOST PASS INTERCEPTIONS

Game:

3, by Bené Benwikere vs. Louisiana Tech (11-24-12),

3, by Dwight Lowery vs. Cal Poly (9-23-06),

3, by Josh Powell vs. Idaho (11-26-05),

3, by Gerald Jones at Stanford (9-14-02),

3, by Omarr Smith vs. Hawai'i (11-15-97),

3, by Troy Jensen vs. Louisiana Tech, (10-23-93),

3, by Don Dambacher vs. Mexico (9-10-49).

Game, Opponent:

3, by Nate Kvamme, Colorado State (10-11-97). Season:

9, by Dwight Lowery (2006).

14, by Bené Benwikere (2010-11-12-13),

14, by Gerald Jones (2002-03),

14, by Sherman Cocroft (1982-83),

14, by Ken Thomas (1979-80-81-82).

MOST CONSECUTIVE GAMES WITH AN INTERCEPTION

4. by Bené Benwikere (2013).

4, James Orth (2011),

4, Dwight Lowery (2006),

4, Gerald Jones (2002),

4, Sherman Cocroft (1983).

MOST INTERCEPTION YARDAGE

99, by Gerald Jones vs. Nevada, (9-18-03).

Game, Opponent:

178, by Tommy Williams, Cal State Fullerton

Season:

178, by Gerald Jones (6 interceptions) (2003).

Career:

391 (14 interceptions), by Ken Thomas (1979-80-81-82).

MOST INTERCEPTIONS RETURNED FOR A TOUCHDOWN

Game:

1, by many, last by Dakari Monroe, vs. UNLV,

Game, Opponent:

2, by Dameon Babers, Nevada (11-11-17),

2, by Nate Kvamme, Colorado State (10-11-97),

2, by Tommy Williams, Cal State Fullerton (11-12-88).

Season:

3, by Ken Thomas (1979).

Career:

5, by Ken Thomas (1979-80-81-82).

MOST CONSECUTIVE GAMES RETURNING AN INTERCEPTION FOR A TOUCHDOWN

Games:

2, by Duke Ihenacho (2008),

2, by Jay Taylor (1987),

2, by Ken Thomas (1979).

DEFENSE

MOST TOTAL TACKLES

Game:

27 (15 primary & 12 assists) by Frank Manumaleuga at Colorado (9-23-78).

Game, Opponent:

23 (9 unassisted, 14 assisted) by Del Lyles, Utah State (9-28-91).

Bowl Game:

18 (11 primary & 7 assists) by Matt Castelo vs. New Mexico (New Mexico Bowl, 12-23-06),

18 (12 primary & 6 assists) by Yepi Pauu

vs. Eastern Michigan (California Bowl, 12-12-87),

18 (14 primary & 4 assists) by Dave Chaney vs.

Memphis State (Pasadena Bowl, 12-18-71).

232 (107 primary & 125 assists) by Randy Gill (1977).

Career:

527 (297 primary & 230 assists) by Dave Chaney (1969-70-71).

CONSECUTIVE GAMES WITH 20 OR MORE TACKLES (Since 2000)

2, by Keith Smith (21 at Minnesota, 9-21-13, 20 vs. Utah State, 9-27-13).

MOST PRIMARY TACKLES

Game:

21, by Dave Chaney vs. Fresno State, (11-21-70). Game, Opponent:

15, by Donnell Porter, UNLV, (10-31-92).

Season:

125, by Dave Chaney (1970).

Career:

297, by Dave Chaney (1969-70-71).

MOST ASSISTED TACKLES

18, by Ezekiel Staples vs. Rice (10-2-04),

18, by Randy Gill at California (10-1-77).

Game, Opponent:

16, Chris Tsangaris, Long Beach State (9-21-91).

Season:

125, by Randy Gill (1977).

Career:

242, by Keith Smith (2010-11-12-13).

MOST TACKLES FOR LOSS

6.0, by Travis Johnson, vs. UC Davis (9-7-12),

6.0, by Carl Ihenacho, at New Mexico State (10-18-08),

6.0, by Bob Overly, vs. UNLV (9-5-81).

Game, Opponent:

5.0, by Dontay Moch, Nevada (10-9-10),

5.0, by Willie Howard, Stanford (10-2-99).

Season:

24.5, by Bob Overly (1981).

49.0, by Travis Johnson (2009-10-11-12).

MOST OUARTERBACK SACKS

Game:

4.0. by Cade Hall, vs. Nevada (10-29-22),

4.0. by Cade Hall, vs. UNLV (10-14-20),

4.0, by Travis Johnson, vs. UC Davis (9-7-12),

4.0, by Travis Johnson, vs. Idaho (11-5-11),

4.0, by Raymond Bowles, vs. UNLV (11-2-91),

4.0, by Lyneil Mayo, at Stanford (9-30-89),

4.0, by Bob Overly, at Stanford (9-19-81).

Season:

17.0, by Bob Overly (1981).

Career:

32.0, by Travis Johnson (2009-10-11-12).

MOST FORCED FUMBLES

Game:

2, by Carl Ihenacho, vs. UC Davis (8-30-08),

2, by Philip Perry, at Hawai'i (11-02-02),

2, by Philip Perry, at Washington (9-07-02).

Bowl Games 2, by Matt Castelo (New Mexico Bowl, 12-23-06).

Season 7, by Philip Perry (2002).

MOST FUMBLES RECOVERED

Season:

Career:

5, by Rayford Roberson (1976).

11, by Rayford Roberson (1975-78),

11, by Carl Ekern (1972-75).

LONGEST FUMBLE RETURN

95, by Troy Jensen, at Stanford (9-26-92) MOST PASSES DEFENSED (Interceptions + Passes Broken Up)

5, by Dasheon Frierson, at Hawai'i (10-5-13).

Game, Opponent:

4, by Kevin Millhouse, Hawai'i (11-3-01),

4, by Lawson, Long Beach State (10-13-90).

Season:

44, by Omarr Smith (1995-96-97-98).

23, by Omarr Smith (1997).

TEAM RECORDS

WINS

MOST WINS

13 (1939). Season:

MOST CONSECUTIVE WINS

13 (1939). Season:

13 (12-4-37 through 11-27-38), Two seasons:

13 (9-23-40 through 9-26-41).

MOST HOME WINS

10 (1939). Season:

MOST ROAD WINS

7 (7 wins, 0 losses), (1940). Season:

MOST CONSECUTIVE HOME WINS

10 (1939). Season:

Two seasons: 16 (9-23-38 through 11-30-39).

MOST CONSECUTIVE ROAD WINS

Season: 7 (1940).

Multiple seasons: 11 (9-24-39 through 10-24-41).

RUSHING

MOST ATTEMPTS

Game: 71, vs. Santa Clara (10-7-50).

Opp., game: 81, by Rice (10-16-99).

Season: 509 (1971). 686 (2017). Opp., season:

MOST YARDS GAINED RUSHING

487, vs. UC Santa Barbara Game:

(10-21-49).

570, by Rice (10-2-04). Opp., game:

2,478 (1952). Season: 3,710 (2017). Opp., season:

AVERAGE RUSHING YARDS GAINED PER

GAME

275.4 (1952). Season: 285.4 (2017). Opp., season:

AVERAGE YARDS GAINED PER ATTEMPT

11.3 (464 yards on 41 attempts), Game:

vs. Tulsa (10-27-01).

Opp., game: 9.0 (559 yards on 62 attempts),

by Washington (11-16-96).

5.6 (1952). Season: Opp., season: 6.1 (2009).

MOST RUSHING TOUCHDOWNS

Game: 13, vs. Mexico (9-10-49).

8, by Nevada (11-8-09), Opp., game:

8, by Boise State (11-13-04),

8, by Rice (10-2-04).

41 (1952). Season: 45 (2005). Opp., season:

PASSING

MOST PASSES ATTEMPTED

Game: 67, at Stanford (9-6-03). 75, by Hawai'i (10-12-07). Opp., game: Bowl game: 63, vs. Toledo (12-19-81).

496 (2013). Season: Opp., season: 475 (2002).

MOST PASSES COMPLETED

Game: 42, vs. Navy (11-22-13). Opp., game: 44, by Hawai'i (10-12-07). 43, vs. Toledo (12-19-81). Bowl game:

336 (2012). Season:

MOST PASSING YARDS

577, vs. Fresno State (11-29-13). 565, by Nevada (11-10-01). Opp., game:

4.325 (2012). Season: 3,906 (2002). Opp., season:

AVERAGE PASSING YARDS GAINED PER GAME

355.9 (2013). Season: Opp., season: 300.5 (2002).

MOST PASSING TOUCHDOWNS

7, at UTEP (11-8-03), Game:

7. at Fresno State (10-3-81).

Opp., game: 5, by Fresno State (11-20-99).

Season: 35, (2012, 2013). Opp., season: 32, (2002).

HIGHEST PERCENTAGE OF PASSES

COMPLETED (Minimum of 20 pass attempts)

88.5 (23 of 26), at Stanford (9-20-08). Opp., game: 83.3 (20 of 24), by California

(9-7-96).

Season: 71.8 (336 of 468), (2012). 62.9 (256 of 407), (2005). Opp., season:

MOST PASSES HAD INTERCEPTED

6, vs. Fresno State (11-21-70), Game:

6, vs. New Mexico (11-1-69),

6, at Fresno State (11-20-65).

Season: 30 (1969). 33 (1949). Opp., season:

FEWEST PASSES HAD INTERCEPTED

6 (2003). Season:

Opp., season: 6 (1999), (1962), (1956).

TOTAL OFFENSE

MOST PLAYS

106, at CS Long Beach (10-27-79). Game:

101, by Hawai'i (10-12-07), Opp., game:

101, by California (10-6-90).

Season: 974 (1978). 1,045 (2017). Opp., season:

MOST YARDS GAINED

849, vs. Nevada (11-10-01). Game: 791, by Nevada (11-10-01).

Opp., game:

Season: 5,919 (2013). Opp., season: 6,491 (2017).

AVERAGE YARDS GAINED PER PLAY

Game: 10.7, at Pacific (11-13-76). Opp., game: 9.3, by Nevada (11-10-01).

Season: 7.6 (1986). 6.9 (1996, 2001). Opp., season:

AVERAGE YARDS GAINED PER GAME

493.2 (2013). Season: Opp., season: 500.8 (2001).

FIRST DOWNS

MOST FIRST DOWNS

36, vs. Fresno State (11-29-13). Game: Opp., game: 35, by Colorado (9-11-99). Season: 295 (2013, 12 games). 320 (2002, 13 games). Opp., season:

FEWEST FIRST DOWNS

Game: 4, at Arizona State (9-15-84). Opp., game: 4, by UNLV (11-19-88).

SCORING

MOST POINTS SCORED

35 (second quarter), at UTEP Quarter:

(11-8-03).

Opp., quarter: 35 (first quarter), by Baylor

(9-10-94).

Half: 48 (1st half, 13-35), at UTEP

(11-8-03).

49 (1st half, 35-14), by Baylor Opp., half:

(9-10-94).

Overtime: 14, vs. Navy (11-22-13).

Overtime, Opponent:

20, by Navy (11-22-13). 70, vs. Rice (10-2-04), Game: 103, vs. Mexico (9-10-49) Opp., game: 79, by Stanford Frosh (1923), 77, by Boise State (10-24-03).

Two Consecutive Games:

Season:

114 - 62, vs. Fresno State (11-29-13) & 52, vs. Navy (11-22-13). 175 - 71, vs. Mexico (12-4-48) & 104 vs. Mexico (9-10-49).

Two Consecutive Games, Opponent:

115 - 54, by Utah (9-16-17)

& 61, by Utah State (9-23-17).

452 (2012, 13 games),

457* (1949, 12 games).

542 (2017, 13 games). Opp., season:

MOST TOUCHDOWNS SCORED

Game: 10, vs. Rice (10-2-04),

> 10, at UTEP (11-8-03), 16. vs. Mexico (9-10-49).

10, by Boise State (10-24-03), Opp., game:

10, by Stanford (9-21-68).

57 (17 rushing, 35 passing, Season:

2 kickoff return, 2 fumble returns,

1 interception return) (2012), 71* (1949).

65 (2005). Opp., season:

* - includes a 103-0 win over the University of Mexico

MOST TOUCHDOWNS SCORED BY RUSHING AND PASSING

Season: 52 (2012). 62 (2005). Opp., season:

HIGHEST SCORING TIE

Game: 48-48, vs. Utah State (9-10-79).

LOWEST SCORING TIE

0-0, 10 times, last at Fresno State Game:

(11-14-41).

ONE-SIDED WIN

Game: 59-0, vs. College of Idaho (9-20-37).

TEAM RECORDS

ONE-SIDED LOSS

79-0, by Stanford Frosh (1923). Game:

COME-FROM-BEHIND WIN

70-63 (trailed 34-7 in the second Game:

quarter), vs. Rice (10-2-04).

MOST POINTS SCORED BY TWO TEAMS

Quarter: 61 (fourth quarter - San José State 34,

Hawai'i 27), (11-5-99).

Half: 83 (first half - San José State 42,

Fresno State 41), (11-29-13).

133 (San José State 70, Rice 63), Game:

(10-2-04).

FEWEST POINTS ALLOWED

29 (1939). Season:

FEWEST TOUCHDOWNS ALLOWED

3 (1939). Season:

MOST SHUTOUTS

Season: 8 (1939).

MOST CONSECUTIVE GAMES SCORING

135 (9-23-72 through 9-8-84).

KICK SCORING

MOST FIELD GOALS MADE

4, seven times, most recent, Game:

vs. Boise State (12-19-20).

Opp., game: 5, at Utah State (9-21-85).

Season: 22 (2013).

MOST KICKING PAT'S

Game: 10, vs. Rice (10-2-04).

10, by Boise State (10-24-03). Opp., game:

54 (2012). Season: Opp., season: 58 (2005).

CONSECUTIVE KICKING PAT'S

10, vs. Rice (10-2-04).

10, by Boise State (10-24-03). Opp., game:

40, (40 for 40), 2005. Season:

All-Time: 58. (12 for 12. 40 for 40. 6 for 6).

2003-05

58, (2 for 2, 33 for 33, 23 for 23),

1997-99

MOST KICK SCORING POINTS

Game: 16, vs. Pacific (10-19-91).

108 (2012). Season:

PUNTING

MOST PUNTS

17 (630 yards), at Wyoming Game:

(10-25-69).

86 (3,726 yards), (2017). Season: 92 (3,677 yards), (1981). Opp., season:

FEWEST PUNTS

0, at Hawai'i (11-09-19) Game:

0, vs. Hawai'i (11-15-14),

0, at Hawai'i (11-18-06).

0, last by Hawai'i (11--09-19). Opp., game:

Two teams, game: 0, San Jose State at Hawai'i

(11-09-19)

34 (1,444 yards), (1960). Season: 33 (1,356 yards), (2001). Opp., season:

MOST PUNTING YARDS

Game: 630 yards (17 punts), at Wyoming

(10-25-69).

Season: 3,726 (86 punts), (2017).

NET PUNTING AVERAGE

42.4 (2,280 yards on 48 punts), Season:

KICKOFF RETURNS

MOST KICKOFF RETURNS

14 (200 yards) at BYU (11-25-67). Game:

70 (1,479 yards), (2010). Season:

MOST KICKOFF RETURN YARDAGE

253 (7 returns) at San Diego State Game:

(9-22-12).

Opp., game: 208 (5 returns) by UTEP (10-16-01).

1,479 (70 returns), (2010). Season:

PUNT RETURNS

MOST PUNT RETURNS

Game: 8 (57 yards) vs. Utah State

(10-11-86).

52 (293 yards), (1988). Season:

MOST PUNT RETURN YARDAGE

150 (7 returns) at UTEP, (10-18-97). Game:

445 (51 returns), (1990). Season:

DEFENSE

FEWEST YARDS ALLOWED

Game: Minus-11 vs. Mexico (12-4-48),

5, vs. Texas A&I (9-18-39).

Opp., game: 39, by Wyoming (10-25-69).

927 (1939). Season:

FEWEST YARDS ALLOWED PER GAME

71.3 (1939). Season:

FEWEST RUSHING YARDS ALLOWED

Game: Minus-49, vs. San Diego State

(11-6-71).

Opp., game: Minus-52, by Wyoming (11-4-67).

724 (1986). Season:

FEWEST PASSING YARDS ALLOWED

Minus-25, vs. Fresno State Game:

(11-24-39).

Opp., game: 3, by Oregon (9-20-75).

Season: 727 (1953).

FEWEST PASSING YARDS ALLOWED PER GAME

Season:

INTERCEPTIONS

MOST INTERCEPTIONS

6, vs. Hawai'i (11-15-97), Game:

6, vs. Louisiana Tech (10-23-83).

33 (481 yards), (1949). Season:

MOST INTERCEPTION YARDAGE

153, at SMU (10-7-00). Game:

205, by CS Fullerton (11-12-88). Opp., game: Season: 481 (33 interceptions), (1949).

INTERCEPTIONS RETURNED FOR A

TOUCHDOWN

Team:

Game: 2, last at New Mexico State

(10-18-08).

Opp., Game: 2, last by Louisiana Tech (10-18-08).

6 (2000). Season: FEWEST INTERCEPTIONS

Season: 6 (1999), (1962), (1956).

CONSECUTIVE GAMES INTERCEPTING A PASS

13 (10-20-01 through 10-5-02).

QUARTERBACK SACKS

13, vs. Pacific (11-14-81). Game: 13, by Utah State (10-13-12) Opp:

58 (1986). Season: Season, fewest: 7 (1981).

FUMBLES

MOST FUMBLES

Game: 8, vs. CS Fullerton (10-3-85). 11, by Arizona State (11-7-70). Opp., game:

Season: 46 (1954). 44 (1950). Opp., season:

MOST FUMBLES LOST

5, vs. CS Fullerton (11-15-80), Game:

5, at Stanford (9-16-78).

8, by Arizona State (11-7-70). Opp., game:

27 (1954). Season: 27 (1969). Opp., season:

FEWEST FUMBLES LOST

3 (2007). Season:

TURNOVERS

FEWEST LOST

Season: 9 (9 interceptions)

(2020, 8 games)

13 (5 fumbles, 8 interceptions)

(2019, 12 games)

MOST GAINED

44 (12 fumbles, 32 interceptions) Season:

(1939).

PENALTIES

MOST PENALTIES

24 (199 yards), vs. Fresno State Game:

(10-4-86)

Opp., game: 21 (202 yards), by California

(9-7-96),

21 (163 yards), by San Diego State

(11-14-98).

Season: 133 (999 yards), (1987).

FEWEST PENALTIES

Game: 0, last at Brigham Young (10-8-11).

0, last by Navy (9-29-12). Opp., game: 40 (378 yards) (2011). Season:

MOST PENALTY YARDAGE

LEAST PENALTY YARDAGE

Game:

199 yards (24 penalties), vs. Game:

Fresno State (10-4-86).

202 yards (21 penalties), by Opp., game:

California (9-7-96).

Season: 1,187 (131 penalties), (1986).

> 0 yards, last at Brigham Young (10-8-11).

HEAD COACH BRENT BRENNAN

RRFNNAN

Head Football Coach

Brent Brennan, a San Jose native and second-generation Spartan, enters his sixth season as the San Jose State University football head coach in 2022.

The Spartans come off a 5-7 injury plagued season in 2021 in which backup quarterback Nick Nash was moved to wide receiver for a few games due to lack of healthy bodies. Two Spartans signed NFL contracts in the offseason in Jack Snyder (LAR) and Derrick Deese, Jr. (DET).

In 2020, Brennan led the Spartans to a 7-1 record with their first Mountain West Conference championship and first league title of any kind since sharing the 1991 Big West Conference championship and first outright crown since winning the Big West in 1990. The Spartans were back in the postseason bowl picture for the first time since 2015 and ranked in the final Associated Press poll since 2012 (24).

The Spartans ended the 2020 season at the Offerpad Arizona Bowl while playing the fifth toughest schedule of the season according to the NCAA.

San Jose State's .875 winning percentage from its 7-1 record was the third best in school history and best by a Spartan team since 1940. The Spartans were one of the last four undefeated teams in the Football Bowl Subdivision (FBS) in 2020. Brennan became the first San Iose State football coach to receive votes in the Associated Press' coach of the year balloting with three first place votes and a fifth-place finish. He was a semifinalist for the Football Writers Association of America (FWAA) Eddie Robinson Coach of the Year Award and the George Munger Coach of the Year Award conveyed by the Maxwell Football Club of Philadelphia.

2020 Coaching Honors & Accolades

- Lombardi Foundation College Coach of the Year
- Mountain West Coach of the Year
- American Football Coaches Association Region V Coach of the Year
- Fifth in the Associated Press Coach of the Year balloting with three first-place votes
- Semifinalist for the Eddie Robinson (FWAA) and George Munger (Maxwell Club) Coach of the Year awards

	Brent Brennar	n year-by-year in coaching
Year	Team	Assignment
2022	San José State	Head Coach (7-4)
2021	San José State	Head Coach (5-7)
2020	San José State	Head Coach (8-1) Mountain West Champions
2019	San José State	Head Coach (5-7)
2018	San José State	Head Coach (1-11)
2017	San José State	Head Coach (2-11)
2016	Oregon State	Outside Receivers Coach
2015	Oregon State	Wide Receivers Coach
2014	Oregon State	Wide Receivers Coach
2013	Oregon State	Wide Receivers Coach
2012	Oregon State	Wide Receivers Coach
2011	Oregon State	Wide Receivers Coach
2010	San José State	Wide Receivers Coach
2009	San José State	Offensive Tackles & Tight Ends Coach/
		Special Teams Coordinator
2008	San Jose State	Tight Ends Coach/Special Teams Coordinator
2007	San José State	Tight Ends Coach/Special Teams Coordinator
2006	San José State	Wide Receivers Coach/Recruiting Coordinator
2005	San José State	Wide Receivers Coach/Recruiting Coordinator
2004	Cal Poly	Assistant Coach
2003	Cal Poly	Assistant Coach
2002	Cal Poly	Assistant Coach
2001	Cal Poly	Assistant Coach
2000	Arizona	Graduate Assistant
1999	Washington	Graduate Assistant
1998	Hawai'i	Graduate Assistant

Bowl Game Participation

2020 Arizona Bowl (coach) 2013 Hawai'i Bowl (coach) 2012 Alamo Bowl (coach) 2006 New Mexico Bowl (coach) 1998 Holiday Bowl (coach) 1993 Rose Bowl (player) 1991 John Hancock Sun Bowl (player)



JOSÉ FOOTBALL STATE RAVENS BILLS JEREMIAH KOLON RAMS ANDRE CHACHERE EAGLES FALCONS COMMANDERS

SJSU UNOFFICIAL DEPTH CHART

OFFENSE

QB		Chevan Cordeiro	6-1	190	Jr.
	5	Walker Eget	6-3	200	So.
RB	32	Kairee Robinson	5-8	200	Sr.
	24	Shamar Garrett	5-9	180	Sr. Jr.
TE	85	Jackson Canaan	6-3	225	So.
	86	Skylar Loving-Black	6-4	230	Jr.
WR	4	Elijah Cooks	6-4	215	Gr.
	12	Malikhi Miller	6-4	195	So.
WR	9	Isaiah Hamilton	5-11	180	Sr.
	7	Charles Ross	6-2	180	So.
WR	11	Justin Lockhart	6-2	200	So.
	13	Jermaine Braddock	6-1	191	Sr.
LT	79	Fernando Carmona,	Jr. 6-5	265	Fr-R.
	78	Jake Steele	6-3	265 275	Fr.
LG	70	Malik Williams	6-4	295	SoR
	61	Marist Talavou	6-2	320	So-R.
C	74	Anthony Pardue	6-5	295	Sr.
	67	Kai Davison	6-2	265	Fr-R.
RG	54	Jaime Navarro	6-3	288	Sr.
	71	Tyler Ostrom	6-3	282	Sr.
RT	55	James McNorton	6-5	275	Fr-R.
	78	Jake Steele	6-3	275	Fr.

DEFENSE

DE	92	Cade Hall	6-3	270	Gr.
	31	Noah Lavulo	6-2	245	Jr
NG	90	Lando Grey	6-2	290	Gr.
	78	Soane Toia	6-1	290	Jr.
	96	Jay Kakiva	6-5	325	Gr.
D.F.	42	Viliami Fehoko		262	1
DE			6-4	263	<u>Jr.</u>
	31	Noah Lavulo	6-2	245	Jr.
LB	16	Rico Tolefree	6-1	233	Sr.
	14	Elijah Wood	6-3	205	Sr. So.
LB	6	Bryun Parham	6-1	210	So.
	10	Jordan Pollard	6-2	210	Fr.
LB		Kyle Harmon	6-0	225	Gr.
LB		Kyle Harmon Rahyme Johnson	6-0 6-4	225 220	Gr. Gr.
	12	Rahyme Johnson	6-4	220	Gr.
LB LB	12 8	Rahyme Johnson Alii Matau	6-4 6-1	220 226	Gr.
	12 8	Rahyme Johnson	6-4	220	Gr.
LB	12 8 33	Rahyme Johnson Alii Matau Matthew Tago	6-4 6-1 6-2	220 226 225	Gr. Gr. Sr.
	12 8 33 23	Rahyme Johnson Alii Matau Matthew Tago Nehemiah Shelton	6-4 6-1 6-2 6-2	220 226 225 185	Gr. Gr. Sr. Gr.
LB	12 8 33 23	Rahyme Johnson Alii Matau Matthew Tago	6-4 6-1 6-2	220 226 225	Gr. Gr. Sr.
LB CB	12 8 33 23 38	Rahyme Johnson Alii Matau Matthew Tago Nehemiah Shelton Elisha Guidry	6-4 6-1 6-2 6-2 5-11	220 226 225 185 190	Gr. Sr. Gr. Jr-R.
LB	12 8 33 23 38	Rahyme Johnson Alii Matau Matthew Tago Nehemiah Shelton Elisha Guidry Tre Jenkins	6-4 6-1 6-2 6-2 5-11 6-1	220 226 225 185 190 213	Gr. Sr. Gr. Jr-R.
LB CB	12 8 33 23 38	Rahyme Johnson Alii Matau Matthew Tago Nehemiah Shelton Elisha Guidry	6-4 6-1 6-2 6-2 5-11	220 226 225 185 190	Gr. Sr. Gr. Jr-R.
LB CB	12 8 33 38 22 20	Rahyme Johnson Alii Matau Matthew Tago Nehemiah Shelton Elisha Guidry Tre Jenkins Tre White	6-4 6-1 6-2 5-11 6-1 6-0	220 226 225 185 190 213	Gr. Sr. Gr. Jr-R. Sr. Gr.
LB CB	12 8 33 38 22 20	Rahyme Johnson Alii Matau Matthew Tago Nehemiah Shelton Elisha Guidry Tre Jenkins Tre White Chase Williams	6-4 6-1 6-2 5-11 6-1 6-0 6-1	220 226 225 185 190 213 189 200	Gr. Sr. Gr. Jr-R. Gr. Jr-R.
LB CB	12 8 33 38 22 20	Rahyme Johnson Alii Matau Matthew Tago Nehemiah Shelton Elisha Guidry Tre Jenkins Tre White Chase Williams	6-4 6-1 6-2 5-11 6-1 6-0	220 226 225 185 190 213	Gr. Sr. Gr. Jr-R. Sr. Gr.
LB CB	12 8 33 38 22 20	Rahyme Johnson Alii Matau Matthew Tago Nehemiah Shelton Elisha Guidry Tre Jenkins Tre White Chase Williams B.J. Johnson	6-4 6-1 6-2 5-11 6-1 6-0 6-1	220 226 225 185 190 213 189 200	Gr. Sr. Gr. Jr-R. Gr. Jr-R.
LB CB S	12 8 33 38 22 20 1	Rahyme Johnson Alii Matau Matthew Tago Nehemiah Shelton Elisha Guidry Tre Jenkins Tre White Chase Williams	6-4 6-1 6-2 5-11 6-1 6-0 6-1 6-2	220 226 225 185 190 213 189 200	Gr. Sr. Gr. Jr-R. Gr. Gr. Jr-R. Jr.

SPECIAL TEAMS

K	49	Taren Schive	6-0	170	So.
P	28	Travis Benham	6-3	210	Sr.
	99	Alex Weir	6-1	210 S	So-R.
K	0 49	Taren Schive	6-0	170	So.
LS	5 51	Andrew Gonneville	6-2	215	Sr.
KI	R 24	Shamar Garrett	5-9	180	Jr.
	0	Isaac Jernagin	5-10	185	So.
PI	R 24	Shamar Garrett	5-9	180	Jr.
	9	Isaiah Hamilton	5-11	180	Sr.

SJSU unofficial depth chart compiled by communications staff as of 12/13/22



LAST BOWL GAME - 2020 ARIZONA BOWL



TUCSON, Ariz. - One of the targets for the 22nd-ranked San José State University football team heading into the 2020 Offerpad Arizona Bowl was the striking the bullseye of a perfect record like the 1939 team's 13-0 win-loss mark. Instead, the Spartans will settle for nailing the red ring surrounding the center gold one after a 34-13 loss to Ball State at the Offerpad Arizona Bowl in Tucson, Ariz.

The Spartans' 7-1 record and .875 winning percentage is the best at San Jose State since the 1940 team finished at 11-1 and a .917 winning percentage.

Prior to kickoff, San Jose State's bid to complete an undefeated season was going to be harder without key players, wide receiver Bailey Gaither, offensive linemen Kyle Hoppe and Tyler Stevens, defensive lineman Cade Hall, safety Tre Jenkins, and kickoff return specialist Sharmar Garrett, offensive coordinator Kevin McGiven and defensive coordinator Derrick Odum, all of whom were announced as "unavailable" at kickoff. In total, 30-plus Spartans missed the game due to not being available.

Still, the Mountain West champions went into the game with the "next man up" mentality. After all, they were accustomed to playing a lot of men, several times more than 60, in their seven victories before the Offerpad Arizona Bowl.

Quarterback Nick Starkel was 25-of-42 passing for 268 yards and one touchdown.

Though the Spartans outscored the Cardinals, 13-7, in the second half, three drives stalled at the Ball State 27-yard line in the third quarter and the 13 and 33-yard lines in the fourth quarter. At the same time, the SJSU defense began playing the way it did all season limiting the Cardinals to six first downs and 131 yards of total offense in the final two quarters.

The loss ended SJSUs four-game bowl winning streak dating back to the 1990 California Raisin Bowl win over Central Michigan.

	BALL	SJSU
FIRST DOWNS	21	18
Rushing	6	4
Passing	11	11
Penalty	4	3
NET YARDS RUSHING	185	69
Rushing Attempts	51	22
Average Per Rush	3.6	3.1
Rushing Touchdowns	3	0
Yards Gained Rushing	229	87
Yards Lost Rushing	44	18
NET YARDS PASSING	217	278
Completions-Attempts-Int	12-19-0	26-46-4
Average Per Attempt	11.4	6.0
Average Per Completion	18.1	10.7
Passing Touchdowns	1	1
TOTAL OFFENSE YARDS	402	347
Total offense plays	70	68
Average Gain Per Play	5.7	5.1
Fumbles: Number-Lost	2-2	1-0
Penalties: Number-Yards	8-64	8-80
PUNTS-YARDS	5-214	5-145
Average Yards Per Punt	42.8	29.0
Net Yards Per Punt	38.0	29.0
Inside 20	1	1
50+ Yards	1	1
Touchbacks	0	0
Fair catch	1	2
KICKOFFS-YARDS	6-374	3-185
Average Yards Per Kickoff	62.3	61.7
Net Yards Per Kickoff	29.2	39.0
Touchbacks	0	1
Fair Catch Yards	0	0
Punt returns: Number-Yards-TD	1-0-0	3-24-0
Average Per Return	0.0	8.0
Kickoff returns: Number-Yds-TD	2-43-0	6-199-1
Average Per Return	21.5	33.2
Interceptions: Number-Yds-TD	4-63-1	0-0-0
Fumble Returns: Number-Yds-TD	0-0-0	1-29-0
Miscellaneous Yards	0	0
Possession Time	31:17	28:43
1st Quarter	6:23	8:37
2nd Quarter	7:16	7:44
3rd Quarter	8:56	6:04
4th Quarter	8:42	6:18
Third-Down Conversions	6 of 15	1 of 12
Fourth-Down Conversions	1 of 2	1 of 3
Red-Zone Scores-Chances	3-5	1-3
Touchdowns	3-5	1-3
Field goals	0-5	0-3
Sacks By: Number-Yards	1-8	4-27
PAT Kicks	4-5	1-1
Field Goals	0-1	0-1
Points off turnovers	13	0



2022-23 San Jose St. Football Game Results All games

Page 1/1 **as of Dec 09, 2022**

Team Results

	Date	Opponent		Score	Overall	Conf	Time	Attend
	09/01/2022	Portland St.	W	21-17	1-0	0-0	3:51	16291
	09/10/2022	at Auburn	L	16-24	1-1	0-0	3:28	83340
	09/24/2022	Western Mich.	W	34-6	2-1	0-0	3:28	17058
*	10/01/2022	at Wyoming	W	33-16	3-1	1-0	3:45	17765
*	10/07/2022	UNLV	W	40-7	4-1	2-0	3:08	16669
*	10/15/2022	at Fresno St.	L	10-17	4-2	2-1	3:48	41031
*	10/29/2022	Nevada	W	35-28	5-2	3-1	3:30	17118
*	11/05/2022	Colorado St.	W	28-16	6-2	4-1	3:26	16382
*	11/12/2022	at San Diego St.	L	27-43	6-3	4-2	3:03	28406
*	11/19/2022	at Utah St.	L	31-35	6-4	4-3	3:26	13677
*	11/26/2022	Hawaii	W	27-14	7-4	5-3	3:00	15012



2022-23 San Jose St. Football Team Game-by-Game All games

			Rushir	ng		ı	Receivi	ing		Pas	sing			Kic	k Re	tur	ns	Pui	nt Re	tur	ns	tot
Date	Opponent	no.	yds	td	lg	no.	yds	td	lg	cmp-att-int	yds	td	lg	no.	yds	td	lg	no.	yds	td	lg	off
09/01/2022	Portland St.	29	49	2	32	15	239	1	34	15-30-0	239	1	34	2	14	0	7	1	19	0	19	288
09/10/2022	at Auburn	29	54	1	9	24	275	0	40	24-40-0	275	0	40	1	15	0	15	0	0	0	0	329
09/24/2022	Western Mich.	23	128	2	24	18	269	2	82	18-29-0	269	2	82	2	42	0	24	3	15	0	15	397
10/01/2022	at Wyoming	39	142	3	18	21	314	1	52	21-37-0	314	1	52	2	49	0	27	1	5	0	5	456
10/07/2022	UNLV	36	203	3	36	18	230	2	36	18-27-0	230	2	36	2	45	0	32	1	0	0	0	433
10/15/2022	at Fresno St.	23	32	0	19	22	302	1	39	22-46-1	302	1	39	2	23	0	14	0	0	0	0	334
10/29/2022	Nevada	29	25	3	12	33	340	2	26	33-45-0	340	2	26	1	16	0	16	0	0	0	0	365
11/05/2022	Colorado St.	21	81	2	38	27	275	2	37	27-42-1	275	2	37	2	23	0	23	0	0	0	0	356
11/12/2022	at San Diego St.	21	28	1	16	19	195	3	32	19-33-1	195	3	32	4	84	0	25	0	0	0	0	223
11/19/2022	at Utah St.	28	84	0	16	20	257	4	36	20-30-0	257	4	36	2	32	0	17	0	0	0	0	341
11/26/2022	Hawaii	40	191	1	35	17	208	2	44	17-26-1	208	2	44	1	15	0	15	0	0	0	0	399
San Jose St		318	1017	18	38	234	2904	20	82	234-385-4	2904	20	82	21	358	0	32	6	39	0	19	3921
Opponents		412	1349	12	61	195	2314	13	66	195-321-13	2314	13	66	34	532	2	95	8	105	1	56	3663

San Jose St. Averages

Games	Avg/ rush	Avg/ catch	Pass effic	KR avg	PR avg	All purpose avg/game	Total offense avg/game
11	3.2	12.4	139.2	17.0	6.5	398.6	356.5

			Т	ackle	s	Sacks	Fι	ımble	Pass	Defe	nse	blkd	PAT a	ttemp	ts		off	
Date	Opponent	ua	a	total	tfl-yds	no-yds	ff	fr-yds	int-yds	qbh	brup	kick	kick	rush	rcv	saf	t/o	pts
09/01/2022	Portland St.	41	26	67	3.0-17	0-0	0	1-0	2-0	2	4	0	3-3	0	0	0	0	21
09/10/2022	at Auburn	34	10	44	4.0-6	1-3	1	0-0	2-0	0	3	0	1-1	0	0	0	3	16
09/24/2022	Western Mich.	41	38	79	11.0-36	3-20	0	0-0	1-10	0	3	0	4-4	0	0	0	3	34
10/01/2022	at Wyoming	25	26	51	5.0-24	2-19	0	0-0	1-0	7	1	0	4-4	0	0	1	7	33
10/07/2022	UNLV	25	30	55	6.0-30	3-20	0	1-0	0-0	2	2	0	4-5	0	0	0	6	40
10/15/2022	at Fresno St.	45	12	57	7.0-22	3-8	2	2-13	1-23	0	2	0	1-1	0	0	0	10	10
10/29/2022	Nevada	41	26	67	15.0-49	8-36	1	0-0	1-1	1	3	0	5-5	0	0	0	0	35
11/05/2022	Colorado St.	39	26	65	14.0-69	9-58	0	0-0	2-8	4	3	0	4-4	0	0	0	0	28
11/12/2022	at San Diego St.	33	38	71	7.0-17	2-8	0	0-0	1-3	3	2	0	3-3	0	0	0	7	27
11/19/2022	at Utah St.	39	56	95	3.0-14	2-13	2	1-0	2-22	4	1	0	2-3	0	1	0	3	31
11/26/2022	Hawaii	37	26	63	6.0-30	3-22	0	0-0	0-0	2	8	0	3-3	0	0	0	0	27
San Jose St		400	314	714	81.0-314	36-207	6	5-13	13-67	25	32	0	34-36	0	1	1	39	302
Opponents		405	202	607	71.0-349	40-283	4	2-0	4-10	30	53	2	24-24	0	1	1	6	223

					Punt	ting					Field	d Goa	ıls		Kic	koffs		
Date	Opponent	no.	yds	avg	long	blkd	tb	fc	50 +	i20	md-att	long	blkd	no.	yds	avg	tb	ob
09/01/2022	Portland St.	5	223	44.6	57	0	0	2	1	3	0-1	0	0	4	248	62.0	2	0
09/10/2022	at Auburn	5	190	38.0	44	0	1	2	0	2	3-4	37	0	5	176	35.2	0	1
09/24/2022	Western Mich.	3	133	44.3	48	0	0	1	0	2	2-2	38	0	7	394	56.3	0	0
10/01/2022	at Wyoming	5	206	41.2	54	0	1	1	1	1	1-3	40	0	6	338	56.3	2	1
10/07/2022	UNLV	3	103	34.3	45	0	0	2	0	1	2-2	43	0	8	388	48.5	0	0
10/15/2022	at Fresno St.	9	419	46.6	55	0	2	5	3	2	1-2	24	0	3	93	31.0	0	0
10/29/2022	Nevada	3	137	45.7	57	0	2	1	1	1	0-0	0	0	6	358	59.7	2	1
11/05/2022	Colorado St.	6	233	38.8	50	0	1	3	1	3	0-0	0	0	5	303	60.6	3	0
11/12/2022	at San Diego St.	5	184	36.8	42	0	0	5	0	0	0-0	0	0	6	265	44.2	0	0
11/19/2022	at Utah St.	6	168	28.0	41	1	0	1	0	2	1-1	41	0	6	262	43.7	0	0
11/26/2022	Hawaii	2	69	34.5	35	0	0	2	0	1	2-2	26	0	6	294	49.0	1	0
San Jose St	t,	52	2065	39.7	57	1	7	25	7	18	12-17	43	0	62	3119	50.3	10	3
Opponents	·	51	2142	42.0	67	0	4	23	8	10	9-11	46	0	49	3006	61.3	14	3



2022-23 San Jose St. Football Opponents Game-by-Game All games

			Rushing		ı	Receiv	ing		Pas	sing			Kid	k Re	tur	ns					tot	
Date	Opponent	no.	yds	td	lg	no.	yds	td	lg	cmp-att-int	yds	td	lg	no.	yds	td	lg	no.	yds	td	lg	off
09/01/2022	Portland St.	35	125	0	14	24	270	2	48	24-37-2	270	2	48	2	25	0	16	2	12	0	13	395
09/10/2022	at Auburn	38	210	3	35	14	168	0	24	14-23-2	168	0	24	2	3	0	3	1	22	0	22	378
09/24/2022	Western Mich.	50	130	0	14	8	71	0	39	8-13-1	71	0	39	5	130	1	90	0	0	0	0	201
10/01/2022	at Wyoming	31	143	0	61	8	110	2	38	8-22-1	110	2	38	2	32	0	22	0	0	0	0	253
10/07/2022	UNLV	27	52	0	27	16	161	1	38	16-28-0	161	1	38	3	38	0	20	0	0	0	0	213
10/15/2022	at Fresno St.	36	98	1	22	24	236	1	24	24-32-1	236	1	24	1	25	0	25	1	0	0	0	334
10/29/2022	Nevada	38	70	3	23	18	223	1	53	18-29-1	223	1	53	3	45	0	20	0	0	0	0	293
11/05/2022	Colorado St.	36	135	1	56	18	333	1	42	18-34-2	333	1	42	2	25	0	14	1	0	0	0	468
11/12/2022	at San Diego St.	45	157	1	21	17	268	3	66	17-23-1	268	3	66	4	125	1	95	0	0	0	0	425
11/19/2022	at Utah St.	50	186	3	14	23	244	1	31	23-35-2	244	1	31	5	41	0	13	3	71	1	56	430
11/26/2022	Hawaii	26	43	0	8	25	230	1	27	25-45-0	230	1	27	5	43	0	15	0	0	0	0	273
Opponents	1	412	1349	12	61	195	2314	13	66	195-321-13	2314	13	66	34	532	2	95	8	105	1	56	3663
San Jose St	t.	318	1017	18	38	234	2904	20	82	234-385-4	2904	20	82	21	358	0	32	6	39	0	19	3921

Opponents Averages

Games	Avg/ rush	Avg/ catch	Pass effic	KR avg	PR avg	All purpose avg/game	Total offense avg/game
13	. 3.3	11.9	126.6	15.6	13.1	391.8	333.0

			Т	ackle	S	Sacks	Fι	ımble	Pass I	Defer	ıse	blkd	PAT a	ttemp	ts		off	
Date (Opponent	ua	а	total	tfl-yds	no-yds	ff	fr-yds	int-yds	qbh	brup	kick	kick	rush	rcv	saf	t/o	pts
09/01/2022	Portland St.	40	8	48	11.0-71	7-57	0	0-0	0-0	2	2	0	2-2	0	0	0	0	17
09/10/2022	at Auburn	42	18	60	6.0-22	3-17	0	0-0	0-0	6	4	0	3-3	0	0	0	0	24
09/24/2022	Western Mich.	28	24	52	3.0-12	1-8	0	1-0	0-0	2	4	0	0-0	0	0	0	0	6
10/01/2022	at Wyoming	50	16	66	3.0-25	2-21	1	0-0	0-0	10	3	0	1-1	0	0	0	0	16
10/07/2022	UNLV	33	28	61	4.0-23	4-23	0	0-0	0-0	0	3	0	1-1	0	0	0	0	7
10/15/2022	at Fresno St.	44	4	48	10.0-52	5-45	0	0-0	1-0	1	12	0	2-2	0	0	0	0	17
10/29/2022	Nevada	42	18	60	10.0-41	5-32	1	1-0	0-0	1	8	0	4-4	0	0	0	0	28
11/05/2022	Colorado St.	31	18	49	5.0-19	2-14	1	0-0	1-0	3	5	0	1-1	0	0	0	0	16
11/12/2022	at San Diego St.	28	16	44	8.0-45	5-37	0	0-0	1-0	3	4	0	5-5	0	0	1	3	43
11/19/2022	at Utah St.	30	28	58	7.0-28	5-24	1	0-0	0-0	0	6	2	5-5	0	0	0	0	35
11/26/2022	Hawaii	37	24	61	4.0-11	1-5	0	0-0	1-10	2	2	0	0-0	0	1	0	3	14
Opponents		405	202	607	71.0-349	40-283	4	2-0	4-10	30	53	2	24-24	0	1	1	6	223
San Jose St.	•	400	314	714	81.0-314	36-207	6	5-13	13-67	25	32	0	34-36	0	1	1	39	302

					Punt	ting					Field	d Goa	ıls		Kic	koffs		
Date	Opponent	no.	yds	avg	long	blkd	tb	fc	50 +	i20	md-att	long	blkd	no.	yds	avg	tb	ob
09/01/2022	Portland St.	4	175	43.8	47	0	0	1	0	0	1-1	35	0	4	247	61.8	0	1
09/10/2022	at Auburn	3	130	43.3	46	0	0	1	0	1	1-1	45	0	5	317	63.4	2	0
09/24/2022	Western Mich.	5	213	42.6	53	0	0	0	2	0	0-1	0	0	2	127	63.5	0	0
10/01/2022	at Wyoming	6	311	51.8	67	0	2	1	3	3	1-1	42	0	5	332	66.4	2	0
10/07/2022	UNLV	7	304	43.4	54	0	1	3	1	1	0-0	0	0	2	105	52.5	0	0
10/15/2022	at Fresno St.	7	318	45.4	64	0	1	3	2	1	1-1	28	0	4	235	58.8	1	0
10/29/2022	Nevada	6	199	33.2	37	0	0	4	0	1	0-0	0	0	5	303	60.6	3	0
11/05/2022	Colorado St.	5	180	36.0	40	0	0	4	0	0	1-1	26	0	4	243	60.8	1	0
11/12/2022	at San Diego St.	2	76	38.0	39	0	0	1	0	2	2-2	31	0	8	504	63.0	3	0
11/19/2022	at Utah St.	2	84	42.0	47	0	0	2	0	0	0-0	0	0	6	342	57.0	0	2
11/26/2022	Hawaii	4	152	38.0	42	0	0	3	0	1	2-3	46	0	4	251	62.8	2	0
Opponents		51	2142	42.0	67	0	4	23	8	10	9-11	46	0	49	3006	61.3	14	3
San Jose St	t.	52	2065	39.7	57	1	7	25	7	18	12-17	43	0	62	3119	50.3	10	3



2022-23 San Jose St. Football Overall Team Statistics All games

Team Statistics

	SJSU	OPF
Scoring	302	223
Points per game	27.5	20.3
Points Off Turnovers	39	6
First Downs	220	203
Rushing	63	82
Passing	126	106
Penalty	31	15
Rushing Yardage	1017	1349
Yards gained rushing	1369	1691
Yards lost rushing	352	342
Rushing attempts	318	412
Average per rush	3.2	3.3
Average per game	92.5	122.6
TDs Rushing	18	12
Passing Yardage	2904	2314
Comp-Att-Int	234-385-4	195-321-13
Average per pass	7.5	7.2
Average per catch	12.4	11.9
Average per game	264.0	210.4
TDs Passing	20	13
Total offense	3921	3663
Total plays	703	733
Average per play	5.6	5.0
Average per game	356.5	333.0
Kick returns: #-Yards	21-358	34-532
Punt returns: #-Yards	6-39	8-105
Int returns: #-Yards	13-67	4-10
Kick return average	17.0	15.6
Punt return average	6.5	13.1
Int return average	5.2	2.5
Fumbles-Lost	6-2	19-5
Penalties-Yards	64-532	86-801
Average per game	48.4	72.8
Punts-Yards	52-2065	51-2142
Average per punt	39.7	42.0
Net punt average	36.1	39.7
Kickoffs-Yards	62-3119	49-3006
Average per kick	50.3	61.3
Net kick average	35.2	41.2
Time of possession / game	28:44	30:55
3rd-down conversion	50/137	61/156
3rd-down pct	36%	39%
	30701	3370





2022-23 San Jose St. Football Overall Team Statistics All games

Page 2/2 **as of Dec 09, 2022**

	sjsu	OPP
4rd-down pct	47%	58%
Sacks by-Yards	36-207	40-283
Misc Yards	0	0
Touchdowns scored	38	28
Field goals - attempts	12-17	9-11
On-Side kicks	0-0	0-0
Red-zone scores	(40-48) 83%	(25-35) 71%
Red-zone touchdowns	(28-48) 58%	(19-35) 54%
PAT-attempts	(34-36) 94%	(24-24) 100%
2-point conversion-attempts	(1-2) 50%	(1-4) 25%
Attendance	98530	184219
Games / Avg per game	6/16422	5/36844
Neutral site games	-	0/0

Score by Periods

Team	1st	2nd	3rd	4th	ОТ	ТОТ
San Jose St.	46	102	68	86	0	302
Opponents	38	68	67	50	0	223



2022-23 San Jose St. Football Overall Defense Statistics All games

Team Defense

				Та	ckles		Sacks	Pass	defen	se	Fumble	es	blkd
##	Player	gp	ua	а	tot	tfl/yds	no-yds	int-yds	brup	qbh	fr-yds	ff	kick saf
45	Kyle Harmon	11	38	56	94	5-20	3-19		2	5			
6	Bryun Parham	11	35	34	69	4-17	2-14		2	1		1	
42	Viliami Fehoko	11	39	26	65	18.5-87	9-60		1	6	1-13	2	
22	Tre Jenkins	11	43	17	60	7-36	2-15	2-22	5	2	1-0		
8	Alii Matau	11	30	18	48	6.5-37	5.5-35	1-1	2	1			
23	Nehemiah Shelton	11	32	12	44	1.5-3		2-23	8	1			
10	Jordan Pollard	10	20	20	40	3-8		1-10					
1	Chase Williams	10	22	15	37	1.5-4		2-0	3	1			
92	Cade Hall	11	19	13	32	12-41	7.5-34	1-0	1	3		1	
14	Elijah Wood	11	13	13	26	1-4							
78	Soane Toia	11	15	8	23	5.5-16	2-10			3			
7	Kenyon Reed	8	16	4	20	1.5-2		1-0	1		1-0		
90	Lando Grey	9	9	7	16	3-4	3-4						
27	Andrew Jenkins	10	8	8	16								
25	Michael Dansby	11	7	8	15	1-2		1-3	4				
99	Marcel Sanders	10	5	8	13	1.5-2			1			1	
16	Rico Tolefree	11	5	6	11								
4	Noah Wright	8	4	7	11	1.5-2			1				
96	Jay Kakiva	11	3	7	10	1-3				1			
44	Jordan Cobbs	2	4	6	10	0.5-1		1-0					
31	Noah Lavulo	11	3	6	9	1-9	1-9			1	1-0		
2	Dion Leonard	10	6	1	7	0.5-0							
12	Rahyme Johnson	11	4	2	6	1-1		1-8					
20	Tre White	6	3	2	5								
38	Elisha Guidry	11	3	1	4								
33	Matthew Tago	2	3	1	4	2-11	1-7						
26	Ethan Powell	9	2	2	4								
28	Jordan Allen	4	2	1	3								
35	Charles Rogers	11	2	1	3								
19	B.J. Johnson	4	1	1	2								
40	Justin Eklund	2		1	1								
71	Tyler Ostrom	10	1		1							1	
29	Jalen Apalit-Williams	7		1	1								
24	Shamar Garrett	11		1	1						1-0		
15	Jalen Bainer	2	1		1	1-4							
70	Malik Williams	9	1		1								
4	Elijah Cooks	11	1		1				1				
	Totals	11	400	314	714	81-314	36-207	13-67	32	25	5-13	6	0 1
	Opponents	11	405	202	607	71-349	40-283	4-10	53	30	2-0	4	2 1





2022-23 San Jose St. Football Team Game Highs All games

Page 1/1 as of Dec 09, 2022

San Jose St. - Game Highs

San Jose St Game migns		
RUSHES	40	Hawaii (11/26/2022)
YARDS RUSHING	203	UNLV (10/07/2022)
YARDS PER RUSH	5.6	UNLV (10/07/2022)
TD RUSHES	3	UNLV (10/07/2022)
	3	Nevada (10/29/2022)
	3	at Wyoming (10/01/2022)
PASS ATTEMPTS	46	at Fresno St. (10/15/2022)
PASS COMPLETIONS	33	Nevada (10/29/2022)
YARDS PASSING	340	Nevada (10/29/2022)
YARDS PER PASS	9.3	Western Mich. (09/24/2022)
TD PASSES	4	at Utah St. (11/19/2022)
TOTAL PLAYS	76	at Wyoming (10/01/2022)
TOTAL OFFENSE	456	at Wyoming (10/01/2022)
YARDS PER PLAY	7.6	Western Mich. (09/24/2022)
POINTS	40	UNLV (10/07/2022)
SACKS BY	9	Colorado St. (11/05/2022)
FIRST DOWNS	29	Nevada (10/29/2022)
PENALTIES	11	Western Mich. (09/24/2022)
PENALTY YARDS	75	Colorado St. (11/05/2022)
	75	at Fresno St. (10/15/2022)
TURNOVERS	1	Hawaii (11/26/2022)
	1	at San Diego St. (11/12/2022)
	1	Colorado St. (11/05/2022)
	1	Nevada (10/29/2022)
	1	at Fresno St. (10/15/2022)
	1	Western Mich. (09/24/2022)
PUNTS	9	at Fresno St. (10/15/2022)
PUNTING AVG	46.6	at Fresno St. (10/15/2022)
LONG PUNT	57	Portland St. (09/01/2022)
	57	Nevada (10/29/2022)
PUNTS INSIDE 20	3	Portland St. (09/01/2022)
	3	Colorado St. (11/05/2022)
LONG PUNT RETURN	19	Portland St. (09/01/2022)





2022-23 San Jose St. Football Opponent Match Highs All games

Page 1/1 as of Dec 09, 2022

Opponent - Game Highs

50	Western Mich. (09/24/2022)
50	at Utah St. (11/19/2022)
210	at Auburn (09/10/2022)
5.5	at Auburn (09/10/2022)
3	at Utah St. (11/19/2022)
3	Nevada (10/29/2022)
3	at Auburn (09/10/2022)
45	Hawaii (11/26/2022)
25	Hawaii (11/26/2022)
333	Colorado St. (11/05/2022)
11.7	at San Diego St. (11/12/2022)
3	at San Diego St. (11/12/2022)
85	at Utah St. (11/19/2022)
468	Colorado St. (11/05/2022)
6.7	Colorado St. (11/05/2022)
43	at San Diego St. (11/12/2022)
7	Portland St. (09/01/2022)
25	at Utah St. (11/19/2022)
13	Colorado St. (11/05/2022)
114	Nevada (10/29/2022)
3	at Utah St. (11/19/2022)
3	at Fresno St. (10/15/2022)
3	Portland St. (09/01/2022)
7	UNLV (10/07/2022)
7	at Fresno St. (10/15/2022)
51.8	, ,
67	at Wyoming (10/01/2022)
3	at Wyoming (10/01/2022)
56	at Utah St. (11/19/2022)
	50 210 5.5 3 3 3 45 25 333 11.7 3 85 468 6.7 43 7 25 13 114 3 3 3 7 7 7 7 7





2022-23 San Jose St. Football Team Match Lows All games

Page 1/1 as of Dec 09, 2022

San Jose St. - Game Lows

Jan Jose St Game Lows		
RUSHES	21	at San Diego St. (11/12/2022)
	21	
YARDS RUSHING	25	Nevada (10/29/2022)
YARDS PER RUSH	0.9	Nevada (10/29/2022)
TD RUSHES	0	
	0	at Fresno St. (10/15/2022)
PASS ATTEMPTS	26	Hawaii (11/26/2022)
PASS COMPLETIONS	15	Portland St. (09/01/2022)
YARDS PASSING	195	at San Diego St. (11/12/2022)
YARDS PER PASS	5.9	at San Diego St. (11/12/2022)
TD PASSES	0	at Auburn (09/10/2022)
TOTAL PLAYS		Western Mich. (09/24/2022)
TOTAL OFFENSE	223	at San Diego St. (11/12/2022)
YARDS PER PLAY		at San Diego St. (11/12/2022)
POINTS	10	at Fresno St. (10/15/2022)
SACKS BY	0	Portland St. (09/01/2022)
FIRST DOWNS	14	at San Diego St. (11/12/2022)
PENALTIES	1	at San Diego St. (11/12/2022)
PENALTY YARDS	5	at San Diego St. (11/12/2022)
INTERCEPTIONS BY	0	UNLV (10/07/2022)
	0	Hawaii (11/26/2022)
PUNTS	2	Hawaii (11/26/2022)
PUNTING AVG	28.0	at Utah St. (11/19/2022)
LONG PUNT	35	Hawaii (11/26/2022)
PUNTS INSIDE 20	0	at San Diego St. (11/12/2022)
LONG PUNT RETURN	0	Hawaii (11/26/2022)
	0	at Utah St. (11/19/2022)
	0	at San Diego St. (11/12/2022)
	0	Colorado St. (11/05/2022)
	0	1101000 (20,20,2022)
	0	at Fresno St. (10/15/2022)
	0	UNLV (10/07/2022)
	0	at Auburn (09/10/2022)





2022-23 San Jose St. Football Opponent Match Lows All games

Page 1/1 as of Dec 09, 2022

Opponent - Game Lows

Opponent - Game Lows		
RUSHES		Hawaii (11/26/2022)
YARDS RUSHING	43	Hawaii (11/26/2022)
YARDS PER RUSH	1.7	Hawaii (11/26/2022)
TD RUSHES	0	UNLV (10/07/2022)
	0	Hawaii (11/26/2022)
	0	at Wyoming (10/01/2022)
	0	Western Mich. (09/24/2022)
	0	Portland St. (09/01/2022)
PASS ATTEMPTS	13	Western Mich. (09/24/2022)
PASS COMPLETIONS	!	Western Mich. (09/24/2022)
	8	at Wyoming (10/01/2022)
YARDS PASSING	71	Western Mich. (09/24/2022)
YARDS PER PASS	5.0	at Wyoming (10/01/2022)
TD PASSES	0	Western Mich. (09/24/2022)
	0	at Auburn (09/10/2022)
TOTAL PLAYS	53	at Wyoming (10/01/2022)
TOTAL OFFENSE	201	Western Mich. (09/24/2022)
YARDS PER PLAY	3.2	Western Mich. (09/24/2022)
POINTS	6	Western Mich. (09/24/2022)
SACKS BY	1	Western Mich. (09/24/2022)
	1	Hawaii (11/26/2022)
FIRST DOWNS	10	at Wyoming (10/01/2022)
PENALTIES	4	Hawaii (11/26/2022)
	4	at Fresno St. (10/15/2022)
PENALTY YARDS	35	Hawaii (11/26/2022)
PENALTY YARDS INTERCEPTIONS BY	35	Hawaii (11/26/2022) at Utah St. (11/19/2022)
		at Utah St. (11/19/2022) Nevada (10/29/2022)
	0	at Utah St. (11/19/2022) Nevada (10/29/2022) UNLV (10/07/2022)
	0 0 0 0	at Utah St. (11/19/2022) Nevada (10/29/2022) UNLV (10/07/2022) at Wyoming (10/01/2022)
	0 0 0 0	at Utah St. (11/19/2022) Nevada (10/29/2022) UNLV (10/07/2022) at Wyoming (10/01/2022) Western Mich. (09/24/2022)
	0 0 0 0 0	at Utah St. (11/19/2022) Nevada (10/29/2022) UNLV (10/07/2022) at Wyoming (10/01/2022) Western Mich. (09/24/2022) at Auburn (09/10/2022)
INTERCEPTIONS BY	0 0 0 0 0 0	at Utah St. (11/19/2022) Nevada (10/29/2022) UNLV (10/07/2022) at Wyoming (10/01/2022) Western Mich. (09/24/2022) at Auburn (09/10/2022) Portland St. (09/01/2022)
	0 0 0 0 0 0 0	at Utah St. (11/19/2022) Nevada (10/29/2022) UNLV (10/07/2022) at Wyoming (10/01/2022) Western Mich. (09/24/2022) at Auburn (09/10/2022) Portland St. (09/01/2022) at Utah St. (11/19/2022)
PUNTS	0 0 0 0 0 0 0 0	at Utah St. (11/19/2022) Nevada (10/29/2022) UNLV (10/07/2022) at Wyoming (10/01/2022) Western Mich. (09/24/2022) at Auburn (09/10/2022) Portland St. (09/01/2022) at Utah St. (11/19/2022) at San Diego St. (11/12/2022)
PUNTS PUNTING AVG	0 0 0 0 0 0 0 2 2 2 33.2	at Utah St. (11/19/2022) Nevada (10/29/2022) UNLV (10/07/2022) at Wyoming (10/01/2022) Western Mich. (09/24/2022) at Auburn (09/10/2022) Portland St. (09/01/2022) at Utah St. (11/19/2022) at San Diego St. (11/12/2022) Nevada (10/29/2022)
PUNTS PUNTING AVG LONG PUNT	0 0 0 0 0 0 0 2 2 2 33.2	at Utah St. (11/19/2022) Nevada (10/29/2022) UNLV (10/07/2022) at Wyoming (10/01/2022) Western Mich. (09/24/2022) at Auburn (09/10/2022) Portland St. (09/01/2022) at Utah St. (11/19/2022) at San Diego St. (11/12/2022) Nevada (10/29/2022)
PUNTS PUNTING AVG	0 0 0 0 0 0 0 2 2 2 33.2	at Utah St. (11/19/2022) Nevada (10/29/2022) UNLV (10/07/2022) at Wyoming (10/01/2022) Western Mich. (09/24/2022) at Auburn (09/10/2022) Portland St. (09/01/2022) at Utah St. (11/19/2022) at San Diego St. (11/12/2022) Nevada (10/29/2022) Nevada (10/29/2022) at Utah St. (11/19/2022)
PUNTS PUNTING AVG LONG PUNT	0 0 0 0 0 0 0 2 2 33.2 37	at Utah St. (11/19/2022) Nevada (10/29/2022) UNLV (10/07/2022) at Wyoming (10/01/2022) Western Mich. (09/24/2022) at Auburn (09/10/2022) Portland St. (09/01/2022) at Utah St. (11/19/2022) at San Diego St. (11/12/2022) Nevada (10/29/2022) Nevada (10/29/2022) at Utah St. (11/19/2022) Colorado St. (11/105/2022)
PUNTS PUNTING AVG LONG PUNT	0 0 0 0 0 0 0 2 2 2 33.2 37 0 0	at Utah St. (11/19/2022) Nevada (10/29/2022) UNLV (10/07/2022) at Wyoming (10/01/2022) Western Mich. (09/24/2022) at Auburn (09/10/2022) Portland St. (09/01/2022) at Utah St. (11/19/2022) at San Diego St. (11/12/2022) Nevada (10/29/2022) Nevada (10/29/2022) at Utah St. (11/19/2022) Colorado St. (11/105/2022) Western Mich. (09/24/2022)
PUNTS PUNTING AVG LONG PUNT PUNTS INSIDE 20	0 0 0 0 0 0 2 2 2 33.2 37 0 0	at Utah St. (11/19/2022) Nevada (10/29/2022) UNLV (10/07/2022) at Wyoming (10/01/2022) Western Mich. (09/24/2022) at Auburn (09/10/2022) Portland St. (09/01/2022) at Utah St. (11/19/2022) at San Diego St. (11/12/2022) Nevada (10/29/2022) Nevada (10/29/2022) at Utah St. (11/19/2022) at Utah St. (11/19/2022) Vestern Mich. (09/24/2022) Portland St. (09/01/2022)
PUNTS PUNTING AVG LONG PUNT	0 0 0 0 0 0 0 2 2 2 33.2 37 0 0 0	at Utah St. (11/19/2022) Nevada (10/29/2022) UNLV (10/07/2022) at Wyoming (10/01/2022) Western Mich. (09/24/2022) at Auburn (09/10/2022) Portland St. (09/01/2022) at Utah St. (11/19/2022) at San Diego St. (11/12/2022) Nevada (10/29/2022) Nevada (10/29/2022) at Utah St. (11/19/2022) Colorado St. (11/19/2022) Western Mich. (09/24/2022) Portland St. (09/01/2022) Hawaii (11/26/2022)
PUNTS PUNTING AVG LONG PUNT PUNTS INSIDE 20	0 0 0 0 0 0 0 2 2 2 33.2 37 0 0 0	at Utah St. (11/19/2022) Nevada (10/29/2022) UNLV (10/07/2022) at Wyoming (10/01/2022) Western Mich. (09/24/2022) at Auburn (09/10/2022) Portland St. (09/01/2022) at Utah St. (11/19/2022) at San Diego St. (11/12/2022) Nevada (10/29/2022) Nevada (10/29/2022) at Utah St. (11/19/2022) Colorado St. (11/19/2022) Western Mich. (09/24/2022) Portland St. (09/01/2022) Hawaii (11/26/2022) at San Diego St. (11/12/2022)
PUNTS PUNTING AVG LONG PUNT PUNTS INSIDE 20	0 0 0 0 0 0 0 2 2 2 33.2 37 0 0 0 0	at Utah St. (11/19/2022) Nevada (10/29/2022) UNLV (10/07/2022) at Wyoming (10/01/2022) Western Mich. (09/24/2022) at Auburn (09/10/2022) Portland St. (09/01/2022) at Utah St. (11/19/2022) at San Diego St. (11/12/2022) Nevada (10/29/2022) Nevada (10/29/2022) at Utah St. (11/19/2022) Colorado St. (11/19/2022) Western Mich. (09/24/2022) Portland St. (09/01/2022) Hawaii (11/26/2022) at San Diego St. (11/12/2022) Colorado St. (11/105/2022)
PUNTS PUNTING AVG LONG PUNT PUNTS INSIDE 20	0 0 0 0 0 0 0 2 2 2 33.2 37 0 0 0 0	at Utah St. (11/19/2022) Nevada (10/29/2022) UNLV (10/07/2022) at Wyoming (10/01/2022) Western Mich. (09/24/2022) at Auburn (09/10/2022) Portland St. (09/01/2022) at Utah St. (11/19/2022) at San Diego St. (11/12/2022) Nevada (10/29/2022) Nevada (10/29/2022) at Utah St. (11/19/2022) Colorado St. (11/05/2022) Western Mich. (09/24/2022) Portland St. (09/01/2022) Hawaii (11/26/2022) at San Diego St. (11/12/2022) Colorado St. (11/105/2022) Nevada (10/29/2022)
PUNTS PUNTING AVG LONG PUNT PUNTS INSIDE 20	0 0 0 0 0 0 0 2 2 2 33.2 37 0 0 0 0 0	at Utah St. (11/19/2022) Nevada (10/29/2022) UNLV (10/07/2022) at Wyoming (10/01/2022) Western Mich. (09/24/2022) at Auburn (09/10/2022) Portland St. (09/01/2022) at Utah St. (11/19/2022) at San Diego St. (11/12/2022) Nevada (10/29/2022) Nevada (10/29/2022) at Utah St. (11/19/2022) Colorado St. (11/05/2022) Western Mich. (09/24/2022) Portland St. (09/01/2022) Hawaii (11/26/2022) at San Diego St. (11/12/2022) Colorado St. (11/05/2022) Hawaii (11/26/2022) at San Diego St. (11/12/2022) Colorado St. (11/05/2022) Aveada (10/29/2022) at Fresno St. (10/15/2022)
PUNTS PUNTING AVG LONG PUNT PUNTS INSIDE 20	0 0 0 0 0 0 0 2 2 2 33.2 37 0 0 0 0	at Utah St. (11/19/2022) Nevada (10/29/2022) UNLV (10/07/2022) at Wyoming (10/01/2022) Western Mich. (09/24/2022) at Auburn (09/10/2022) Portland St. (09/01/2022) at Utah St. (11/19/2022) at San Diego St. (11/12/2022) Nevada (10/29/2022) Nevada (10/29/2022) at Utah St. (11/19/2022) Colorado St. (11/05/2022) Western Mich. (09/24/2022) Portland St. (09/01/2022) Hawaii (11/26/2022) at San Diego St. (11/12/2022) Colorado St. (11/05/2022) Hawaii (11/26/2022) at San Diego St. (11/12/2022) Colorado St. (11/05/2022) At Fresno St. (10/15/2022) UNLV (10/07/2022)
PUNTS PUNTING AVG LONG PUNT PUNTS INSIDE 20	0 0 0 0 0 0 0 2 2 2 33.2 37 0 0 0 0 0	at Utah St. (11/19/2022) Nevada (10/29/2022) UNLV (10/07/2022) at Wyoming (10/01/2022) Western Mich. (09/24/2022) at Auburn (09/10/2022) Portland St. (09/01/2022) at Utah St. (11/19/2022) at San Diego St. (11/12/2022) Nevada (10/29/2022) Nevada (10/29/2022) at Utah St. (11/19/2022) Colorado St. (11/19/2022) Western Mich. (09/24/2022) Portland St. (09/01/2022) Hawaii (11/26/2022) at San Diego St. (11/12/2022) Colorado St. (11/105/2022) Hawaii (11/26/2022) at Fresno St. (11/105/2022) Nevada (10/29/2022) at Fresno St. (10/15/2022) UNLV (10/07/2022) at Wyoming (10/01/2022)





2022-23 San Jose St. Football Individual Game Highs All games

Page 1/1 as of Dec 09, 2022

San Jose St. - Individual Game Highs

RUSHES	24	Kairee Robinson vs Hawaii (11/26/2022)
YARDS RUSHING	148	Kairee Robinson vs Hawaii (11/26/2022)
TD RUSHES	2	Kairee Robinson vs Colorado St. (11/05/2022)
	2	Kairee Robinson vs Nevada (10/29/2022)
	2	Chevan Cordeiro vs UNLV (10/07/2022)
	2	Chevan Cordeiro at Wyoming (10/01/2022)
	2	Kairee Robinson vs Western Mich. (09/24/2022)
	2	Chevan Cordeiro vs Portland St. (09/01/2022)
LONG RUSH	38	
PASS ATTEMPTS	45	
	45	
PASS COMPLETIONS		Chevan Cordeiro vs Nevada (10/29/2022)
YARDS PASSING	340	Chevan Cordeiro vs Nevada (10/29/2022)
TD PASSES	4	Chevan Cordeiro at Utah St. (11/19/2022)
LONG PASS	82	Chevan Cordeiro vs Western Mich. (09/24/2022)
RECEPTIONS	10	Elijah Cooks vs Hawaii (11/26/2022)
YARDS RECEIVING	177	Elijah Cooks at Wyoming (10/01/2022)
TD RECEPTIONS	3	Elijah Cooks at Utah St. (11/19/2022)
LONG RECEPTION	82	Justin Lockhart vs Western Mich. (09/24/2022)
PUNTS	8	Alex Weir at Fresno St. (10/15/2022)
PUNTING AVG	47.0	Alex Weir at Fresno St. (10/15/2022)
	47.0	Alex Weir vs Nevada (10/29/2022)
LONG PUNT	57	Alex Weir vs Nevada (10/29/2022)
	57	Travis Benham vs Portland St. (09/01/2022)
PUNTS INSIDE 20	3	Travis Benham vs Portland St. (09/01/2022)
LONG PUNT RETURN	19	Isaiah Hamilton vs Portland St. (09/01/2022)
LONG KICKOFF RETURN	32	Shamar Garrett vs UNLV (10/07/2022)
TACKLES	14	Kyle Harmon at Utah St. (11/19/2022)
	14	Bryun Parham at Utah St. (11/19/2022)
SACKS	4	Cade Hall vs Nevada (10/29/2022)





2022-23 San Jose St. Football Opponent Individual Match Highs All games

Page 1/1 as of Dec 09, 2022

Opponent - Individual Game Highs

Ducues	30	Calvin Tylor Ir, at Utah Ct. (11/10/2022)		
RUSHES		Calvin Tyler Jr. at Utah St. (11/19/2022)		
YARDS RUSHING		Calvin Tyler Jr. at Utah St. (11/19/2022)		
TD RUSHES	3	Calvin Tyler Jr. at Utah St. (11/19/2022)		
	3	Toa Taua vs Nevada (10/29/2022)		
LONG RUSH	61	7 7 3 1 1 7		
PASS ATTEMPTS	45	1,712 23 25 2 2 2 7		
PASS COMPLETIONS	25	Brayden Schager vs Hawaii (11/26/2022)		
YARDS PASSING	270	Dante Chachere vs Portland St. (09/01/2022)		
TD PASSES	3	Jalen Mayden at San Diego St. (11/12/2022)		
LONG PASS	66	Jalen Mayden at San Diego St. (11/12/2022)		
RECEPTIONS	10	Brian Cobbs at Utah St. (11/19/2022)		
YARDS RECEIVING	196	Tory Horton vs Colorado St. (11/05/2022)		
TD RECEPTIONS	1	Steven Fiso vs Hawaii (11/26/2022)		
	1	Justin McGriff at Utah St. (11/19/2022)		
	1	Mekhi Shaw at San Diego St. (11/12/2022)		
	1	Tyrell Shavers at San Diego St. (11/12/2022)		
	1	Jesse Matthews at San Diego St. (11/12/2022)		
	1			
	1	BJ Casteel vs Nevada (10/29/2022)		
	1	Nikko Remigio at Fresno St. (10/15/2022)		
	1	Senika McKie vs UNLV (10/07/2022)		
	1	Wyatt Wieland at Wyoming (10/01/2022)		
	1	Parker Christensen at Wyoming (10/01/2022)		
	1 Beau Kelly vs Portland St. (09/01/2022)			
	1	Maclaine Griffin vs Portland St. (09/01/2022)		
LONG RECEPTION	66	Tyrell Shavers at San Diego St. (11/12/2022)		
FIELD GOALS	2	Matthew Shipley vs Hawaii (11/26/2022)		
TIED GOALS	2			
LONG FIELD GOALS	46			
PUNTS	7	Carson King at Fresno St. (10/15/2022)		
1 0 11 1 1	7	Marshall Nichols vs UNLV (10/07/2022)		
PUNTING AVG		Clayton Stewart at Wyoming (10/01/2022)		
LONG PUNT	67			
PUNTS INSIDE 20	3			
LONG PUNT RETURN	_	Jaden Smith at Utah St. (11/19/2022)		
LONG KICKOFF RETURN				
	95			
TACKLES	13	1 3 7 7 7 7 7 7 7 7 7 7 7 7 7 7 7 7 7 7		
CACKE	13	Austin Ajiake vs UNLV (10/07/2022) David Perales at Fresno St. (10/15/2022)		
SACKS TACKLES FOR LOSS	5			
TACKLES FOR LOSS		i Davio Perales at Fresho St. (10/15/2022)		
INTERCEPTIONS	-	·		
INTERCEPTIONS	1	Virdel Edwards vs Hawaii (11/26/2022)		
INTERCEPTIONS	1 1	Virdel Edwards vs Hawaii (11/26/2022) Dallas Branch at San Diego St. (11/12/2022)		
INTERCEPTIONS	1	Virdel Edwards vs Hawaii (11/26/2022)		





2022-23 San Jose St. Football Individual Statistics All games

Rushing

Player	gp	att	gain	loss	net	avg	td	lg	avg/g
Kairee Robinson	11	143	728	32	696	4.9	10	38	63.3
Chevan Cordeiro	11	129	508	293	215	1.7	8	36	19.5
Kenyon Sims	6	10	52	0	52	5.2	0	13	8.7
Isaac Jernagin	9	4	27	0	27	6.8	0	13	3.0
Shamar Garrett	11	19	36	13	23	1.2	0	8	2.1
Isaiah Hamilton	7	1	11	0	11	11.0	0	11	1.6
Camdan McWright	1	3	6	0	6	2.0	0	4	6.0
Walker Eget	3	1	1	0	1	1.0	0	1	0.3
Nick Nash	4	1	0	3	-3	-3.0	0	0	-0.8
Team	11	7	0	11	-11	-1.6	0	0	-1.0
Total	11	318	1369	352	1017	3.2	18	38	92.5
Opponents	11	412	1691	342	1349	3.3	12	61	122.6

Passing

Player	gp	effic	comp-att-int	pct	yds	td	lg	avg/g
Chevan Cordeiro	11	139.3	233-383-4	60.8	2885	20	82	262.3
Elijah Cooks	11	259.6	1-1-0	100.0	19	0	19	1.7
Walker Eget	3	0.0	0-1-0	0.0	0	0	0	0.0
Total	11	139.2	234-385-4	60.8	2904	20	82	264.0
Opponents	11	126.6	195-321-13	60.7	2314	13	66	210.4

Receiving

Player	gp	no.	yds	avg	td	lg	avg/g
Elijah Cooks	11	63	983	15.6	10	52	89.4
Justin Lockhart	11	34	566	16.6	0	82	51.5
Jermaine Braddock	11	26	295	11.3	0	32	26.8
Kairee Robinson	11	23	127	5.5	0	26	11.5
Dominick Mazotti	7	21	216	10.3	3	36	30.9
Sam Olson	8	14	115	8.2	1	19	14.4
Charles Ross	5	14	204	14.6	1	40	40.8
Shamar Garrett	11	9	85	9.4	1	27	7.7
Jackson Canaan	6	7	54	7.7	1	17	9.0
Isaiah Hamilton	7	6	91	15.2	1	25	13.0
Skylar Loving-Black	8	6	59	9.8	2	32	7.4
Malikhi Miller	10	4	24	6.0	0	7	2.4
Isaac Jernagin	9	3	29	9.7	0	14	3.2
Nick Nash	4	2	11	5.5	0	6	2.8
Terence Loville	2	1	26	26.0	0	26	13.0
Chevan Cordeiro	11	1	19	19.0	0	19	1.7
Total	11	234	2904	12.4	20	82	264.0
Opponents	11	195	2314	11.9	13	66	210.4

Punt Returns

Player	no.	yds	avg	td	lg
Isaiah Hamilton	4	34	8.5	0	19
Nehemiah Shelton	1	5	5.0	0	5
Shamar Garrett	1	0	0.0	0	0
Total	6	39	6.5	0	19
Opponents	8	105	13.1	1	56

Interceptions

Player	no.	yds	avg	td	lg
Nehemiah Shelton	2	23	11.5	0	23
Tre Jenkins	2	22	11.0	0	22
Chase Williams	2	0	0.0	0	0
Alii Matau	1	1	1.0	0	1
Rahyme Johnson	1	8	8.0	0	8
Cade Hall	1	0	0.0	0	0
Jordan Cobbs	1	0	0.0	0	0
Kenyon Reed	1	0	0.0	0	0
Michael Dansby	1	3	3.0	0	3
Jordan Pollard	1	10	10.0	0	10
Total	13	67	5.2	0	23
Opponents	4	10	2.5	0	10

Kick Returns

Player	no.	yds	avg	td	lg
Shamar Garrett	16	291	18.2	0	32
Isaac Jernagin	4	54	13.5	0	17
Charles Rogers	1	13	13.0	0	13
Total	21	358	17.0	0	32
Opponents	34	532	15.6	2	95

Fumble Returns

no.	yds	avg	td	lg			
1	13	13.0	0	13			
1	0	0.0	0	0			
1	0	0.0	0	0			
1	0	0.0	0	0			
1	0	0.0	0	0			
5	13	2.6	0	13			
2	0	0.0	0	0			
	1 1 1 1 1 5	1 13 1 0 1 0 1 0 1 0 1 0	1 13 13.0 1 0 0.0 1 0 0.0 1 0 0.0 1 0 0.0 1 0 0.0 5 13 2.6	1 13 13.0 0 1 0 0.0 0 1 0 0.0 0 1 0 0.0 0 1 0 0.0 0 1 0 0.0 0 5 13 2.6 0			





2022-23 San Jose St. Football Individual Statistics All games

Page 2/3 as of Dec 09, 2022

Scoring

				PAT					
Player	td	fg	kick	rush	rcv	pass	dxp	saf	pts
Taren Schive	-	12-17	34-36	-	-	-	-	-	70
Elijah Cooks	10	-	-	-	1	-	-	-	62
Kairee Robinson	10	-	-	-	-	-	-	-	60
Chevan Cordeiro	8	-	-	-	-	1	-	-	48
Dominick Mazotti	3	-	-	-	-	-	-	-	18
Skylar Loving-Black	2	-	-	-	-	-	-	-	12
Isaiah Hamilton	1	-	-	-	-	-	-	-	6
Shamar Garrett	1	-	-	-	-	-	-	-	6
Jackson Canaan	1	-	-	-	-	-	-	-	6
Sam Olson	1	-	-	-	-	-	-	-	6
Charles Ross	1	-	-	-	-	-	-	-	6
Total	38	12-17	34-36	0	1	1	0	1	302
Opponents	28	9-11	24-24	0	1	1	0	1	223

Field Goals

Player	fg	pct.	01-19	20-29	30-39	40-49	50-99	lg	blk
Taren Schive	12-17	70.6	0-0	6-8	3-5	3-4	0-0	43	0
Opponents	9-11	81.8	0-0	4-4	2-3	3-4	0-0	46	0

FG Sequence

Team Name	San Jose St.	Opponents
Portland St.	37	(35)
Auburn	40,(33),(27),(37)	(45)
Western Mich.	(38),(27)	36
Wyoming	26,(40),29	(42)
UNLV	(43),(25)	
Fresno St.	32,(24)	(28)
Utah St.	(41)	()
Hawaii	(26),(21)	44,(46),(27)
Nevada		
Colorado St.		(26)
San Diego St.		(22),(31)

Numbers in (parentheses) indicate field goal was made

Total Offense

Player	g	plays	rush	pass	total	avg/g
Chevan Cordeiro	11	512	215	2885	3100	281.8
Kairee Robinson	11	143	696	0	696	63.3
Kenyon Sims	6	10	52	0	52	8.7
Isaac Jernagin	9	4	27	0	27	3.0
Shamar Garrett	11	19	23	0	23	2.1
Elijah Cooks	11	1	0	19	19	1.7
Isaiah Hamilton	7	1	11	0	11	1.6
Camdan McWright	1	3	6	0	6	6.0
Walker Eget	3	2	1	0	1	0.3
Nick Nash	4	1	-3	0	-3	-0.8
Team	11	0	-11	0	-11	-1.0
Total	11	703	1017	2904	3921	356.5
Opponents	11	733	1349	2314	3663	333.0

Punting

Player	no.	yds	avg	lg	tb	fc	i20	50+	blk
Travis Benham	27	1088	40.3	57	5	9	13	3	0
Alex Weir	24	977	40.7	57	2	16	5	4	0
Team	1	0	0.0	0	0	0	0	0	1
Total	52	2065	39.7	57	7	25	18	7	1
Opponents	51	2142	42.0	67	4	23	10	8	0

Kickoffs

Player	no.	yds	avg	tb	ob	retn	net	ydln
Taren Schive	61	3075	50.4	10	3			
Alex Weir	1	44	44.0	0	0			
Total	62	3119	50.3	10	3	34	35.2	29
Opponents	49	3006	61.3	14	3	21	41.2	23





2022-23 San Jose St. Football Individual Statistics All games

All Purpose

Player	g	rush	rcv	pr	kr	ir	total	avg/g
Elijah Cooks	11	0	983	0	0	0	983	89.4
Kairee Robinson	11	696	127	0	0	0	823	74.8
Justin Lockhart	11	0	566	0	0	0	566	51.5
Shamar Garrett	11	23	85	0	291	0	399	36.3
Jermaine Braddock	11	0	295	0	0	0	295	26.8
Chevan Cordeiro	11	215	19	0	0	0	234	21.3
Dominick Mazotti	7	0	216	0	0	0	216	30.9
Charles Ross	5	0	204	0	0	0	204	40.8
Isaiah Hamilton	7	11	91	34	0	0	136	19.4
Sam Olson	8	0	115	0	0	0	115	14.4
Isaac Jernagin	9	27	29	0	54	0	110	12.2
Skylar Loving-Black	8	0	59	0	0	0	59	7.4
Jackson Canaan	6	0	54	0	0	0	54	9.0
Kenyon Sims	6	52	0	0	0	0	52	8.7
Nehemiah Shelton	11	0	0	5	0	23	28	2.5
Terence Loville	2	0	26	0	0	0	26	13.0
Malikhi Miller	10	0	24	0	0	0	24	2.4
Tre Jenkins	11	0	0	0	0	22	22	2.0
Charles Rogers	11	0	0	0	13	0	13	1.2
Jordan Pollard	10	0	0	0	0	10	10	1.0
Rahyme Johnson	11	0	0	0	0	8	8	0.7
Nick Nash	4	-3	11	0	0	0	8	2.0
Camdan McWright	1	6	0	0	0	0	6	6.0
Michael Dansby	11	0	0	0	0	3	3	0.3
Walker Eget	3	1	0	0	0	0	1	0.3
Alii Matau	11	0	0	0	0	1	1	0.1
Team	11	-11	0	0	0	0	-11	-1.0
Total	11	1017	2904	39	358	67	4385	398.6
Opponents	11	1349	2314	105	532	10	4310	391.8



Team Results

	Date	Opponent		Score	Att.
	09/01/2022	Portland St.	W	21-17	16291
	09/10/2022	at Auburn	L	16-24	83340
	09/24/2022	Western Mich.	w	34-6	17058
*	10/01/2022	at Wyoming	w	33-16	17765
*	10/07/2022	UNLV	w	40-7	16669
*	10/15/2022	at Fresno St.	L	10-17	41031
*	10/29/2022	Nevada	w	35-28	17118
*	11/05/2022	Colorado St.	w	28-16	16382
*	11/12/2022	at San Diego St.	L	27-43	28406
*	11/19/2022	at Utah St.	L	31-35	13677
*	11/26/2022	Hawaii	W	27-14	15012

Rushing

Player	gp	att	gain	loss	net	avg	td	lg	avg/g
Kairee Robinson	11	143	728	32	696	4.9	10	38	63.3
Chevan Cordeiro	11	129	508	293	215	1.7	8	36	19.5
Kenyon Sims	6	10	52	0	52	5.2	0	13	8.7
Isaac Jernagin	9	4	27	0	27	6.8	0	13	3.0
Shamar Garrett	11	19	36	13	23	1.2	0	8	2.1
Isaiah Hamilton	7	1	11	0	11	11.0	0	11	1.6
Camdan McWright	1	3	6	0	6	2.0	0	4	6.0
Walker Eget	3	1	1	0	1	1.0	0	1	0.3
Nick Nash	4	1	0	3	-3	-3.0	0	0	-0.8
Team	11	7	0	11	-11	-1.6	0	0	-1.0
Total	11	318	1369	352	1017	3.2	18	38	92.5
Opponents	11	412	1691	342	1349	3.3	12	61	122.6

Passing

Player	gp	effic	comp-att-int	pct	yds	td	lg	avg/g
Chevan Cordeiro	11	139.3	233-383-4	60.8	2885	20	82	262.3
Elijah Cooks	11	259.6	1-1-0	100.0	19	0	19	1.7
Walker Eget	3	0.0	0-1-0	0.0	0	0	0	0.0
Total	11	139.2	234-385-4	60.8	2904	20	82	264.0
Opponents	11	126.6	195-321-13	60.7	2314	13	66	210.4

Receiving

Player	gp	no.	yds	avg	td	lg	avg/g
Elijah Cooks	11	63	983	15.6	10	52	89.4
Justin Lockhart	11	34	566	16.6	0	82	51.5
Jermaine Braddock	11	26	295	11.3	0	32	26.8
Kairee Robinson	11	23	127	5.5	0	26	11.5
Dominick Mazotti	7	21	216	10.3	3	36	30.9
Sam Olson	8	14	115	8.2	1	19	14.4
Charles Ross	5	14	204	14.6	1	40	40.8
Shamar Garrett	11	9	85	9.4	1	27	7.7
Jackson Canaan	6	7	54	7.7	1	17	9.0
Isaiah Hamilton	7	6	91	15.2	1	25	13.0
Skylar Loving-Black	8	6	59	9.8	2	32	7.4
Malikhi Miller	10	4	24	6.0	0	7	2.4
Isaac Jernagin	9	3	29	9.7	0	14	3.2
Nick Nash	4	2	11	5.5	0	6	2.8
Terence Loville	2	1	26	26.0	0	26	13.0
Chevan Cordeiro	11	1	19	19.0	0	19	1.7
Total	11	234	2904	12.4	20	82	264.0
Opponents	11	195	2314	11.9	13	66	210.4

Game Records

Record	Overall	Home	Away	Neutral
ALL GAMES	7-4	6-0	1-4	0-0
CONFERENCE	5-3	4-0	1-3	0-0
NON-CONFERENCE	2-1	2-0	0-1	0-0

Team Statistics

Team Statistics		
	sjsu	OPP
First Downs	220	203
Rushing	63	82
Passing	126	106
Penalty	31	15
Rushing Yardage	1017	1349
Rushing attempts	318	412
Average per rush	3.2	3.3
Average per game	92.5	122.6
TDs Rushing	18	12
Passing Yardage	2904	2314
Comp-Att-Int	234-385-4	195-321-13
Average per pass	7.5	7.2
Average per catch	12.4	11.9
Average per game	264.0	210.4
TDs Passing	20	13
Total offense	3921	3663
Average per play	5.6	5.0
Average per game	356.5	333.0
Kick returns: #-Yards	21-358	34-532
Punt returns: #-Yards	6-39	8-105
Int returns: #-Yards	13-67	4-10
Fumbles-Lost	6-2	19-5
Penalties-Yards	64-532	86-801
Punts-Avg	52-39.7	51-42.0
Time of possession / game	28:44	30:55
3rd-down conversion	50/137	61/156
4rd-down conversion	7/15	14/24
PAT-attempts	(34-36) 94%	(24-24) 100%
2-point conversion-attempts	(1-2) 50%	(1-4) 25%

Interceptions

Player	no.	yds	avg	td	lg
Nehemiah Shelton	2	23	11.5	0	23
Tre Jenkins	2	22	11.0	0	22
Chase Williams	2	0	0.0	0	0
Alii Matau	1	1	1.0	0	1
Rahyme Johnson	1	8	8.0	0	8
Cade Hall	1	0	0.0	0	0
Jordan Cobbs	1	0	0.0	0	0
Kenyon Reed	1	0	0.0	0	0
Michael Dansby	1	3	3.0	0	3
Jordan Pollard	1	10	10.0	0	10
Total	13	67	5.2	0	23
Opponents	4	10	2.5	0	10





Jackson Canaan Sam Olson Charles Ross

2022-23 San Jose St. Football **Combined Team Statistics** All games

Punt Returns

Player

Page 2/3 as of Dec 09, 2022

td

lg

avg

Field Goals									
Player	fg	pct.	01-19	20-29	30-39	40-49	50-99	lg	blk
Taren Schive	12-17	70.6	0-0	6-8	3-5	3-4	0-0	43	0
Opponents	9-11	81.8	0-0	4-4	2-3	3-4	0-0	46	0

			PAT					
td	fg	kick	rush	rcv	pass	dxp	saf	pts
-	12-17	34-36	-	-	-	-	-	70
10	-	-	-	1	-	-	-	62
10	-	-	-	-	-	-	-	60
8	-	-	-	-	1	-	-	48
3	-	-	-	-	-	-	-	18
2	-	-	-	-	-	-	-	12
1	-	-	-	-	-	-	-	6
1	-	-	-	-	-	-	-	6
	- 10 10 8 3	- 12-17 10 - 10 - 8 - 3 - 2 - 1	- 12-17 34-36 10 10 8 3 2 1	td fg kick rush - 12-17 34-36 - 10 10 8 3 1	- 12-17 34-36 1 10 1 10 1 8 3 2 1 1 1	td fg kick rush rcv pass - 12-17 34-36 - - - 10 - - - 1 - 10 - - - - - - - 8 - - - - 1 1 3 - - - - - - - 2 - - - - - - - 1 - - - - - - -	td fg kick rush rcv pass dxp 10 -	td fg kick rush rcv pass dxp saf 10 -

Total	38 12	-17 34-3	6 0	1	1 0	1	302
Opponents	28 9-	11 24-2	4 0	1	1 0	1	223
Score by Periods							
Team	1st	2nd	3rd	4th	ОТ		тот
	1st 46	2nd 102	3rd 68	4th 86	ОТ		TOT 302

Punting									
Player	no.	yds	avg	lg	tb	fc	i20	50+	blk
Travis Benham	27	1088	40.3	57	5	9	13	3	0
Alex Weir	24	977	40.7	57	2	16	5	4	0
Team	1	0	0.0	0	0	0	0	0	1
Total	52	2065	39.7	57	7	25	18	7	1
Opponents	51	2142	42.0	67	4	23	10	8	0

Isaiah Hamilton		4	34	8.5	0	19
Nehemiah Shelton		1	5	5.0	0	5
Shamar Garrett		1	0	0.0	0	0
Total		6	39	6.5	0	19
Opponents		8	105	13.1	1	56
Kick Returns						
Player	n	о.	yds	avg	td	lg
Shamar Garrett	16	2	91	18.2	0	32
leane larmagin	I 4	-	4	12 5		17

no.

yds

Shamar Garrett		16	291		18.2		0	32
Isaac Jernagin		4	54		13.5		0	17
Charles Rogers		1	13		13.0		0	13
Total		21	358		17.0		0	32
Opponents		34	532		15.6		2	95
All Purpose								
Player	g	rush	rcv	pr	kr	ir	total	avg/g
Elijah Cooks	11	0	983	0	0	0	983	89.4
Kairee Robinson	11	696	127	0	0	0	823	74.8
Justin Lockhart	11	0	566	0	0	0	566	51.5
Shamar Garrett	11	23	85	0	291	0	399	36.3
Jermaine Braddock	11	0	295	0	0	0	295	26.8
Chevan Cordeiro	11	215	19	0	0	0	234	21.3
Dominick Mazotti	7	0	216	16 0		0 0 2		30.9

Player	g	rush	rcv	pr	kr	ir	total	avg/g
Elijah Cooks	11	0	983	0	0	0	983	89.4
Kairee Robinson	11	696	127	0	0	0	823	74.8
Justin Lockhart	11	0	566	0	0	0	566	51.5
Shamar Garrett	11	23	85	0	291	0	399	36.3
Jermaine Braddock	11	0	295	0	0	0	295	26.8
Chevan Cordeiro	11	215	19	0	0	0	234	21.3
Dominick Mazotti	7	0	216	0	0	0	216	30.9
Charles Ross	5	0	204	0	0	0	204	40.8
Isaiah Hamilton	7	11	91	34	0	0	136	19.4
Sam Olson	8	0	115	0	0	0	115	14.4
Isaac Jernagin	9	27	29	0	54	0	110	12.2
Skylar Loving-Black	8	0	59	0	0	0	59	7.4
Jackson Canaan	6	0	54	0	0	0	54	9.0
Kenyon Sims	6	52	0	0	0	0	52	8.7
Nehemiah Shelton	11	0	0	5	0	23	28	2.5
Terence Loville	2	0	26	0	0	0	26	13.0
Malikhi Miller	10	0	24	0	0	0	24	2.4
Tre Jenkins	11	0	0	0	0	22	22	2.0
Charles Rogers	11	0	0	0	13	0	13	1.2
Jordan Pollard	10	0	0	0	0	10	10	1.0
Rahyme Johnson	11	0	0	0	0	8	8	0.7
Nick Nash	4	-3	11	0	0	0	8	2.0
Camdan McWright	1	6	0	0	0	0	6	6.0
Michael Dansby	11	0	0	0	0	3	3	0.3
Walker Eget	3	1	0	0	0	0	1	0.3
Alii Matau	11	0	0	0	0	1	1	0.1
Total	11	1017	2904	39	358	67	4385	398.6
Opponents	11	1349	2314	105	532	10	4310	391.8

Total Offense Player rush total plays pass avg/g g Chevan Cordeiro 11 512 215 2885 3100 281.8 Kairee Robinson 11 696 63.3 143 0 696 Kenyon Sims 10 52 0 52 8.7 Isaac Jernagin 9 27 27 3.0 Shamar Garrett 11 19 23 0 23 2.1 Elijah Cooks 11 1 0 19 19 1.7 Isaiah Hamilton 1 11 0 11 1.6 Camdan McWright 1 3 6 0 6 6.0 Walker Eget 0 1 0.3 Nick Nash 4 -3 0 -3 -0.8 Total 11 703 1017 2904 3921 356.5 1349 2314 3663 Opponents 733 333.0

Team Defense

				Ta	ckles		Sacks	Pass	defen	se	Fumbles	blkd
##	Player	gp	ua	а	tot	tfl/yds	no-yds	int-yds	brup	qbh	fr-yds f	f kick sa
45	Kyle Harmon	11	38	56	94	5-20	3-19		2	5		
6	Bryun Parham	11	35	34	69	4-17	2-14		2	1	. 1	



2022-23 San Jose St. Football Combined Team Statistics All games

				Ta	ckles		Sacks	Pass	defen	se	Fumble	es	blkc	d
##	Player	gp	ua	а	tot	tfl/yds	no-yds	int-yds	brup	qbh	fr-yds	ff	kick !	saf
42	Viliami Fehoko	11	39	26	65	18.5-87	9-60		1	- 6	1-13	2		
22	Tre Jenkins	11	43	17	60	7-36	2-15	2-22	5	2	1-0			
8	Alii Matau	11	30	18	48	6.5-37	5.5-35	1-1	2	1		_		
23	Nehemiah Shelton	11	32	12	44	1.5-3		2-23	8	1				
10	Jordan Pollard	10	20	20	40	3-8		1-10						
1	Chase Williams	10	22	15	37	1.5-4		2-0	3	1				
92	Cade Hall	11	19	13	32	12-41	7.5-34	1-0	1	3		1		
14	Elijah Wood	11	13	13	26	1-4								
78	Soane Toia	11	15	8	23	5.5-16	2-10			3				
7	Kenyon Reed	8	16	4	20	1.5-2		1-0	1		1-0			
90	Lando Grey	9	9	7	16	3-4	3-4							
27	Andrew Jenkins	10	8	8	16									
25	Michael Dansby	11	7	8	15	1-2		1-3	4					
99	Marcel Sanders	10	5	8	13	1.5-2			1			1		
4	Noah Wright	8	4	7	11	1.5-2			1					
16	Rico Tolefree	11	5	6	11									
44	Jordan Cobbs	2	4	6	10	0.5-1		1-0						
96	Jay Kakiva	11	3	7	10	1-3				1				
31	Noah Lavulo	11	3	6	9	1-9	1-9			1	1-0			
2	Dion Leonard	10	6	1	7	0.5-0								
12	Rahyme Johnson	11	4	2	6	1-1		1-8						
20	Tre White	6	3	2	5									
26	Ethan Powell	9	2	2	4									
38	Elisha Guidry	11	3	1	4									
33	Matthew Tago	2	3	1	4	2-11	1-7							
35	Charles Rogers	11	2	1	3									
28	Jordan Allen	4	2	1	3									
19	B.J. Johnson	4	1	1	2									
29	Jalen Apalit-Williams	7		1	1									
15	Jalen Bainer	2	1		1	1-4								
4	Elijah Cooks	11	1		1				1					
70	Malik Williams	9	1		1									
40	Justin Eklund	2		1	1									
24	Shamar Garrett	11		1	1						1-0			
71	Tyler Ostrom	10	1		1							1		
49	Taren Schive	11												
	Totals	11	400	314	714	81-314	36-207	13-67	32	25	5-13	6	0	1
	Opponents	11	405	202	607	71-349	40-283	4-10	53	30	2-0	4	2	1



2022-23 San Jose St. Football Games Played All games

##	Player	GP-GS	PSU	AUB	WMU	UW	UNLV	Fresno	Nevada	CSU	SDSU	USU	Hawaii
0	Isaac Jernagin	9/1	XXX	XXX			XXX	XXX	XXX	XXX	XXX	XXX	START
1	Chase Williams	10/10		START	START	START	START	START	START	START	START	START	START
1	Kejuan Bullard, Jr.	0/0											
2	Dion Leonard	10/0	XXX	XXX	XXX	XXX	XXX	XXX	XXX	XXX	XXX	XXX	
2	Chevan Cordeiro	11/11	START	START	START	START	START	START	START	START	START	START	START
3	Nick Nash	4/0							XXX	XXX	XXX	XXX	
3	Tre Smith	1/0			XXX								
4	Noah Wright	8/0	XXX	XXX		XXX			XXX	XXX	XXX	XXX	XXX
4	Elijah Cooks	11/10	XXX	START	START	START	START	START	START	START	START	START	START
5	Walker Eget	3/0				XXX	XXX	XXX					
5	Jaylan Lawson	2/0					XXX	XXX					
6	Bryun Parham	11/9	XXX	XXX	START	START	START	START	START	START	START	START	START
6	Camdan McWright	1/0					XXX						
7	Kenyon Reed	8/8	START	START	START	START	START	START	START	START			
7	Charles Ross	5/2	XXX	XXX	START	XXX	START						
8	Alii Matau	11/11	START	START	START	START	START	START	START	START	START	START	START
8	Jakob Galloway	0/0											
9	Isaiah Hamilton	7/2	START	START	XXX				XXX	XXX	XXX	XXX	
10	Jordan Pollard	10/0	XXX	XXX	XXX	XXX	XXX	XXX	XXX	XXX	XXX	XXX	
10	Tyler Voss	0/0										•••	
11	Ryan Nixon	0/0											
11	Justin Lockhart	11/10	XXX	START	START	START	START	START	START	START	START	START	START
12	Rahyme Johnson	11/0	XXX	XXX	XXX	XXX	XXX	XXX	XXX	XXX	XXX	XXX	XXX
12	Malikhi Miller	10/1	START	XXX	XXX	XXX	XXX	XXX START	 START	XXX	XXX START	XXX START	XXX START
13	Jermaine Braddock Iustin Stearns	11/6 2/0					:					XXX	XXX
14	Elijah Wood	11/1	XXX	 XXX	 XXX	 START	 XXX	 XXX	 XXX	 XXX	 XXX	XXX	XXX
14	Matthew Coleman	0/0											
15	Jalen Bainer	2/0			 XXX		 XXX						
15	Nicholas Williams	0/0											
16	Rico Tolefree	11/4	START	XXX	START	XXX	XXX	XXX	START	XXX	XXX	XXX	START
17	Zavion Reese	2/0			XXX		XXX						
17	Cieonta Davis	0/0											
18	Damonie Perkins	0/0											
18	Trevor Voss	0/0											
19	B.J. Johnson	4/0	XXX		XXX	XXX	XXX						
20	Tre White	6/1	START		XXX	XXX	XXX					XXX	XXX
20	Jabari Bates	2/0										XXX	XXX
21	Mikale Greer	1/0	XXX										
22	Tre Jenkins	11/11	START	START	START	START	START	START	START	START	START	START	START
22	Kenyon Sims	6/0		XXX	XXX	XXX	XXX	XXX		XXX			
23	Nehemiah Shelton	11/11	START	START	START	START	START	START	START	START	START	START	START
24	Shamar Garrett	11/4	XXX	XXX	XXX	XXX	START	START	XXX	START	START	XXX	XXX
25	Michael Dansby	11/3	XXX	XXX	XXX	XXX	XXX	XXX	XXX	XXX	START	START	:
26	Ethan Powell	9/0	XXX		XXX	XXX	XXX		XXX	XXX	XXX	XXX	XXX
27	Andrew Jenkins	10/0	XXX		XXX	XXX	XXX	XXX	XXX	XXX	XXX	XXX	XXX
28	Travis Benham	11/0	XXX	XXX	XXX	XXX	XXX	XXX	XXX	XXX	XXX	XXX	XXX
28	Jordan Allen	4/0	XXX				XXX	XXX					XXX
29	Jalen Apalit-Williams	7/0	XXX	XXX			XXX	XXX		XXX	XXX		XXX
30	Assani Berkeley	1/0											XXX
31	Kayden Collins	1/0	XXX										
31	Noah Lavulo Kairee Robinson	11/0	XXX	XXX	XXX	XXX START	XXX	XXX	XXX START	XXX	XXX	XXX	XXX
32	;	11/6	START	START			XXX	XXX		XXX	XXX	START	XXX
33	Matthew Tago	2/0			•••					XXX	XXX		
33	CJ Jones	0/0											
34	Giovonni Harper	0/0	XXX	 XXX	 XXX	 XXX	 XXX	 XXX	 XXX	 XXX	 XXX	 XXX	 XXX
35	Charles Rogers Ian Jernagin	11/0 0/0											
37	Caleb Womack	0/0											
38	Elisha Guidry	11/0	XXX	XXX	XXX	XXX	XXX	XXX	XXX	XXX	XXX	XXX	 XXX
20	Enona Galary	11/0	,,,,,,	,,,,,	: ^///	~~~			////	\\\\\	\\\\\	,,,,,	, , , , , ,



2022-23 San Jose St. Football Games Played All games

##	Player	GP-GS	PSU	AUB	WMU	UW	UNLV	Fresno	Nevada	CSU	SDSU	USU	Hawaii
39	Kavon Baptiste	0/0											
39	Dino Beslagic	0/0											
40	Justin Eklund	2/0										XXX	XXX
42	Viliami Fehoko	11/11	START	START	START	START	START	START	START	START	START	START	START
44	Jordan Cobbs	2/2	START	START									
45	Kyle Harmon	11/11	START	START	START	START	START	START	START	START	START	START	START
48	Dejon Roney	8/0		XXX	XXX	XXX	XXX	XXX	XXX		XXX		XXX
49	Taren Schive	11/0	XXX	XXX	XXX	XXX	XXX	XXX	XXX	XXX	XXX	XXX	XXX
51	Andrew Gonneville	11/0	XXX	XXX	XXX	XXX	XXX	XXX	XXX	XXX	XXX	XXX	XXX
54	laime Navarro	11/10	START	START	START	START		START	XXX	START	START	START	START
55	Anthony Madrigal	0/0	317411	317.11.1		3171111	3171111	317411		317411	317411	317.11.1	
55	James McNorton	9/9	START	START		START	START	START	START	START	START	START	
56	Jairus Satele	1/0					XXX						
	Davis Salom			•••	 XXX	•••					•••	•••	
59		1/0		•••		•••	•••		•••				
60	Hudson Mesa	2/0	XXX						 CTART	XXX			
61	Marist Talavou	10/2	XXX	XXX	START	XXX	XXX	XXX	START	XXX	XXX		XXX
63	Gabriel Aguilar-Pinon	0/0		•••	•••		•••						
64	Gavyn Tobin	0/0		•••									
65	Denaris DeRosa, Jr.	0/0											
67	Kai Davison	11/0	XXX	XXX	XXX	XXX	XXX	XXX	XXX	XXX	XXX	XXX	XXX
68	Ryan Stewart	3/3	START	START	START								
69	Uluakinofo Taliauli	0/0											
70	Malik Williams	9/3			XXX	XXX	START	XXX	XXX	XXX	XXX	START	START
71	Tyler Ostrom	10/6	XXX	XXX	XXX	START		START	START	START	START	XXX	START
72	Jelani Newman	0/0											
74	Anthony Pardue	11/11	START	START	START	START	START	START	START	START	START	START	START
75	Joseph Harbert	0/0											
76	Dawson Brown	0/0											
78	Soane Toia	11/6	XXX	START	XXX	XXX	START	START	XXX	START	START	START	XXX
78	Jake Steele	0/0											
79	Fernando Carmona, Jr.	11/11	START	START	START	START	START	START	START	START	START	START	START
80	Makai Smith	0/0											
81	Dominick Mazotti	7/6	START	XXX		START	START	START	START	START			
82	Terence Loville	2/0					XXX	XXX					
83	Branden Alvarez	10/0	XXX	XXX	XXX	XXX	XXX	XXX	XXX	XXX	XXX		XXX
84	Joshua Scott	0/0											
85	Jackson Canaan	6/2		•••		XXX			XXX	XXX	XXX	START	START
86	Skylar Loving-Black	8/0		XXX	XXX	XXX	XXX	XXX			XXX	XXX	XXX
88	Sam Olson	8/5	XXX	START	START	START		XXX	 XXX	 START	START		
				SIANI	SIANI	SIANI					SIANI		
89	Nate Lewis	0/0	CTART							•••			
90	Lando Grey	9/9	START	START	START	START	START	START			START	START	START
91	Natano Woods	0/0											
92	Cade Hall	11/11	START	START	START	START	START	START	START	START	SIART	START	START
95	Tim Foster	0/0											
96	Jay Kakiva	11/2	XXX	XXX	XXX	XXX	XXX	XXX	START	START	XXX	XXX	XXX
97	John Norwood	0/0											
98	Grady Manley	2/0			XXX		XXX						
99	Marcel Sanders	10/0	XXX	XXX	XXX		XXX	XXX	XXX	XXX	XXX	XXX	XXX
99	Alex Weir	7/0					XXX	XXX	XXX	XXX	XXX	XXX	XXX



2022-23 San Jose St. Football Total Tackles Game-by-Game All games

Total Tackles

Player	S-A	Total	DCII	ALID	W/MII	1114/	HALLY	Erocno	Nevada	CSII	CDCII	HEH	Hawaii
		_			-		-	i			.		i
Kyle Harmon	38-56	94	3-8	3-1	2-6	4-7	2-5	9-2	4-1	3-4	4-6	3-11	1-5
Bryun Parham	35-34	69	2-2	2-1	4-2	3-1	2-3	7-0	4-6 	1-0	3-6	5-9	2-4
Viliami Fehoko	39-26	65	4-2	3-2	3-5	3-3	1-1	5-2	7-5	5-0	2-4	2-2	4-0
Tre Jenkins	43-17	60	6-2	7-0	3-1	3-1	4-1	3-3	4-2	3-1	3-3	1-0	6-3
Alii Matau	30-18	48	4-0	3-1	3-1	4-3	1-1	-	2-6	5-2	1-2	2-1	5-1
Nehemiah Shelton	32-12	44	5-2	2-0	3-0	1-0	0-1	1-0	-	4-4	4-1	6-2	6-2
Jordan Pollard	20-20	40	-	1-1	3-5	2-0	3-4	2-0	1-0	1-2	5-4	2-4	DNP
Chase Williams	22-15	37	DNP	-	6-1	0-3	1-0	4-1	2-1	5-2	1-2	2-5	1-0
Cade Hall	19-13	32	4-0	2-1	2-2	0-2	1-2	1-1	5-1	0-1	1-0	3-1	0-2
Elijah Wood	13-13	26	2-0	1-0	1-2	0-1	1-3	2-0	1-0	1-1	1-0	1-6	2-0
Soane Toia	15-8	23	-	2-0	1-0	1-0	-	2-2	3-1	4-1	2-1	0-3	-
Kenyon Reed	16-4	20	2-1	3-1	1-2	1-0	2-0	4-0	3-0	-	DNP	DNP	DNP
Lando Grey	9-7	16	-	2-0	1-1	0-1	-	1-1	DNP	DNP	1-0	2-3	2-1
Andrew Jenkins	8-8	16	1-0	DNP	1-3	-	0-1	-	1-1	2-0	0-1	2-1	1-1
Michael Dansby	7-8	15	-	-	2-3	-	-	-	1-0	1-1	0-2	1-0	2-2
Marcel Sanders	5-8	13	-	1-0	1-1	DNP	0-2	-	0-1	0-1	0-1	3-1	0-1
Rico Tolefree	5-6	11	2-0	-	0-2	0-1	-	1-0	1-0	-	0-1	0-1	1-1
Noah Wright	4-7	11	1-1	-	DNP	1-2	DNP	DNP	1-1	0-2	1-0	0-1	-
Jordan Cobbs	4-6	10	3-5	1-1	DNP	DNP	DNP	DNP	DNP	DNP	DNP	DNP	DNP
Jay Kakiva	3-7	10	0-1	-	-	-	1-4	1-0	-	1-0	0-1	0-1	-
Noah Lavulo	3-6	9	0-1	-	1-0	-	-	-	-	0-1	1-1	0-2	1-1
Dion Leonard	6-1	7	-	-	2-1	1-0	1-0	1-0	1-0	-	-	-	DNP
Rahyme Johnson	4-2	6	-	-	-	-	-	1-0	-	1-2	-	1-0	1-0
Tre White	3-2	5	1-1	DNP	-	1-0	-	DNP	DNP	DNP	DNP	1-0	0-1
Elisha Guidry	3-1	4	1-0	-	-	-	-	-	-	0-1	2-0	-	-
Matthew Tago	3-1	4	DNP	DNP	DNP	DNP	DNP	DNP	DNP	2-0	1-1	DNP	DNP
Ethan Powell	2-2	4	-	DNP	-	-	1-0	DNP	-	-	0-1	1-1	-
Charles Rogers	2-1	3	-	-	-	-	1-0	-	-	-	-	-	1-1
Jordan Allen	2-1	3	-	DNP	DNP	DNP	2-1	-	DNP	DNP	DNP	DNP	-
B.J. Johnson	1-1	2	-	DNP	-	0-1	1-0	DNP	DNP	DNP	DNP	DNP	DNP
Jalen Bainer	1-0	1	DNP	DNP	1-0	DNP	-	DNP	DNP	DNP	DNP	DNP	DNP
Malik Williams	1-0	1	DNP	DNP	-	-	-	-	-	-	-	1-0	-
Tyler Ostrom	1-0	1	-	1-0	-	-	DNP	-	-	-	-	-	-
Elijah Cooks	1-0	1	-	-	-	-	-	-	-	-	-	-	1-0
Shamar Garrett	0-1	1	-	0-1	-	-	-	-	-	-	-	-	-
Jalen Apalit-Williams	0-1	1	-	-	DNP	DNP	0-1	-	DNP	-	-	DNP	-
Justin Eklund	0-1	1	DNP	DNP	DNP	DNP	DNP	DNP	DNP	DNP	DNP	0-1	-





2022-23 San Jose St. Football Rushing/Receiving Game-by-Game All games

Page 1/1 as of Dec 09, 2022

Rushing

Player	No-Yds/TD	PSU	AUB	WMU	UW	UNLV	Fresno	Nevada	CSU	SDSU	USU	Hawaii
Kairee Robinson	143-696/10	10-35/0	11-24/1	13-81/2	20-102/1	9-61/1	12-40/0	11-40/2	12-64/2	9-32/0	12-69/0	24-148/1
Chevan Cordeiro	129-215/8	14-0/2	13-23/0	8-30/0	11-24/2	14-109/2	1013/0	1410/1	8-19/0	111/1	16-15/0	10-19/0
Shamar Garrett	19-23/0	4-3/0	4-4/0	1-4/0	31/0	4-9/0	1-5/0	21/0	-	-	-	-
Kenyon Sims	10-52/0	DNP	1-3/0	1-13/0	4-16/0	4-20/0	-	DNP	-	DNP	DNP	DNP
Isaac Jernagin	4-27/0	-	-	DNP	DNP	-	-	-	-	-	-	4-27/0
Camdan McWright	3-6/0	DNP	DNP	DNP	DNP	3-6/0	DNP	DNP	DNP	DNP	DNP	DNP
Isaiah Hamilton	1-11/0	1-11/0	-	-	DNP	DNP	DNP	-	-	-	-	DNP
Walker Eget	1-1/0	DNP	DNP	DNP	1-1/0	-	-	DNP	DNP	DNP	DNP	DNP
Nick Nash	13/0	DNP	DNP	DNP	DNP	DNP	DNP	-	-	13/0	-	DNP

Receiving

Receiving												
Player	No-Yds/TD	PSU	AUB	WMU	UW	UNLV	Fresno	Nevada	CSU	SDSU	USU	Hawaii
Elijah Cooks	63-983/10	6-123/0	4-46/0	2-21/1	8-177/0	3-41/1	6-134/1	8-79/0	6-80/1	3-36/1	7-125/3	10-121/2
Justin Lockhart	34-566/0	2-19/0	4-57/0	4-116/0	2-27/0	2-37/0	3-42/0	6-91/0	3-39/0	-	6-87/0	2-51/0
Jermaine Braddock	26-295/0	2-42/0	2-28/0	1-20/0	1-16/0	1-9/0	4-52/0	6-58/0	4-25/0	3-23/0	2-22/0	-
Kairee Robinson	23-127/0	3-50/0	3-3/0	-	1-5/0	1-0/0	4-6/0	3-19/0	2-18/0	4-24/0	1-3/0	11/0
Dominick Mazotti	21-216/3	-	-	DNP	2-15/0	7-100/1	2-27/0	5-44/1	5-30/1	DNP	DNP	DNP
Charles Ross	14-204/1	-	5-89/0	3-49/1	6-66/0	-	DNP	DNP	DNP	DNP	DNP	DNP
Sam Olson	14-115/1	1-1/1	2-17/0	5-42/0	-	DNP	-	2-21/0	4-34/0	-	DNP	DNP
Shamar Garrett	9-85/1	1-4/0	2-25/0	2-2/0	-	1-27/0	1-8/0	1-14/1	1-5/0	-	-	-
Jackson Canaan	7-54/1	DNP	DNP	DNP	-	DNP	DNP	-	-	2-21/0	3-13/1	2-20/0
Isaiah Hamilton	6-91/1	-	-	-	DNP	DNP	DNP	1-8/0	2-44/0	3-39/1	-	DNP
Skylar Loving-Black	6-59/2	DNP	2-10/0	-	1-8/1	1-6/0	-	DNP	DNP	2-35/1	-	-
Malikhi Miller	4-24/0	-	-	-	-	2-10/0	1-7/0	DNP	-	-	1-7/0	-
Isaac Jernagin	3-29/0	-	-	DNP	DNP	-	-	-	-	1-12/0	-	2-17/0
Nick Nash	2-11/0	DNP	DNP	DNP	DNP	DNP	DNP	1-6/0	-	1-5/0	-	DNP
Terence Loville	1-26/0	DNP	DNP	DNP	DNP	-	1-26/0	DNP	DNP	DNP	DNP	DNP
Chevan Cordeiro	1-19/0	-	-	1-19/0	-	-	-	-	-	-	-	-



2022-23 San Jose St. Football Returns Game-by-Game All games

Punt Returns

Player	No-Yds	PSU	AUB	WMU	UW	UNLV	Fresno	Nevada	CSU	SDSU	USU	Hawaii
Isaiah Hamilton	4-34	1-19	-	3-15	DNP	DNP	DNP	-	-	-	-	DNP
Nehemiah Shelton	1-5	-	-	-	1-5	-	-	-	-	-	-	-
Shamar Garrett	1-0	-	-	-	-	1-0	-	-	-	-	-	-

Kick Returns

Player	No-Yds	PSU	AUB	WMU	UW	UNLV	Fresno	Nevada	CSU	SDSU	USU	Hawaii
Shamar Garrett	16-291	1-7	1-15	2-42	2-49	1-32	2-23	1-16	2-23	4-84	-	-
Isaac Jernagin	4-54	1-7	-	DNP	DNP	-	-	-	-	-	2-32	1-15
Charles Rogers	1-13	-	-	-	-	1-13	-	-	-	-	-	-

Interceptions Returns

micreeptions net												
Player	No-Yds	PSU	AUB	WMU	UW	UNLV	Fresno	Nevada	CSU	SDSU	USU	Hawaii
Nehemiah Shelton	2-23	-	-	-	-	-	1-23	-	1-0	-	-	-
Tre Jenkins	2-22	-	1-0	-	-	-	-	-	-	-	1-22	-
Chase Williams	2-0	DNP	1-0	-	-	-	-	-	-	-	1-0	-
Jordan Pollard	1-10	-	-	1-10	-	-	-	-	-	-	-	DNP
Rahyme Johnson	1-8	-	-	-	-	-	-	-	1-8	-	-	-
Michael Dansby	1-3	-	-	-	-	-	-	-	-	1-3	-	-
Alii Matau	1-1	-	-	-	-	-	-	1-1	-	-	-	-
Kenyon Reed	1-0	1-0	-	-	-	-	-	-	-	DNP	DNP	DNP
Jordan Cobbs	1-0	1-0	-	DNP	DNP	DNP	DNP	DNP	DNP	DNP	DNP	DNP
Cade Hall	1-0	-	-	-	1-0	-	-	-	-	-	-	-

Fumble Returns

Player	No-Yds	PSU	ΔUR	WMU	IJW	UNIV	Fresno	Nevada	CSU	SDSU	บรบ	Hawaii
		. 50	705		• • • • • • • • • • • • • • • • • • • •	0		Herada		0000	000	· · · · · · · · · · · · · · · · · · ·
Viliami Fehoko	1-13	-	-	-	-	-	1-13	-	-	-	-	-
Kenyon Reed	1-0	-	-	-	-	-	1-0	-	-	DNP	DNP	DNP
Tre Jenkins	1-0	-	-	-	-	-	-	-	-	-	1-0	-
Shamar Garrett	1-0	1-0	-	-	-	-	-	-	-	-	-	-
Noah Lavulo	1-0	-	-	-	-	1-0	-	-	-	-	-	-





2022-23 San Jose St. Football Sacks Game-by-Game All games

Player	UA-A	Total	PSU	AUB	WMU	UW	UNLV	Fresno	Nevada	CSU	SDSU	USU	Hawaii
Viliami Fehoko	9-0	9	-	-	-	1-9	1-8	1-5	2-11	2-11	-	-	2-16
Cade Hall	7-1	7.5	-	-	1-8	0.5-5	1-4	-	4-11	-	-	1-6	-
Alii Matau	5-1	5.5	-	-	-	0.5-5	-	-	1-7	3-17	-	-	1-6
Kyle Harmon	3-0	3	-	1-3	-	-	-	-	-	1-9	1-7	-	-
Lando Grey	3-0	3	-	-	1-3	-	-	1-0	DNP	DNP	1-1	-	-
Bryun Parham	2-0	2	-	-	-	-	-	-	1-7	-	-	1-7	-
Tre Jenkins	2-0	2	-	-	-	-	1-8	-	-	1-7	-	-	-
Soane Toia	2-0	2	-	-	-	-	-	1-3	-	1-7	-	-	-
Noah Lavulo	1-0	1	-	-	1-9	-	-	-	-	-	-	-	-
Matthew Tago	1-0	1	DNP	DNP	DNP	DNP	DNP	DNP	DNP	1-7	-	DNP	DNP



2022-23 San Jose St. Football Tackles For Loss Game-by-Game All games

Page 1/1 **as of Dec 09, 2022**

Player	UA-A	Total	PSU	AUB	WMU	UW	UNLV	Fresno	Nevada	CSU	SDSU	USU	Hawaii
Viliami Fehoko	16-5	18.5	-	1.0-1	1.0-2	1.5-10	1.0-8	3.0-15	4.5-17	3.0-15	0.5-1	-	3.0-18
Cade Hall	10-4	12.0	1.0-1	1.0-1	1.0-8	0.5-5	2.0-7	0.5-1	4.0-11	-	-	2.0-7	-
Tre Jenkins	6-2	7.0	1.5-15	-	1.5-2	-	1.0-8	1.0-2	1.0-2	1.0-7	-	-	-
Alii Matau	5-3	6.5	-	-	-	0.5-5	-	-	1.5-8	3.5-18	-	-	1.0-6
Soane Toia	5-1	5.5	-	-	1.0-3	-	-	1.5-4	1.0-1	2.0-8	-	-	-
Kyle Harmon	4-2	5.0	-	1.5-3	-	0.5-0	-	-	-	1.0-9	2.0-8	-	-
Bryun Parham	3-2	4.0	-	0.5-1	-	0.5-0	-	-	2.0-9	-	-	1.0-7	-
Lando Grey	3-0	3.0	-	-	1.0-3	-	-	1.0-0	DNP	DNP	1.0-1	-	-
Jordan Pollard	3-0	3.0	-	-	-	1.0-3	-	-	-	-	2.0-5	-	DNP
Matthew Tago	2-0	2.0	DNP	DNP	DNP	DNP	DNP	DNP	DNP	2.0-11	-	DNP	DNP
Chase Williams	1-1	1.5	DNP	-	-	-	-	-	-	-	0.5-1	-	1.0-3
Nehemiah Shelton	1-1	1.5	-	-	-	-	-	-	-	0.5-0	-	-	1.0-3
Noah Wright	1-1	1.5	-	-	DNP	0.5-1	DNP	DNP	-	-	1.0-1	-	-
Kenyon Reed	1-1	1.5	-	-	0.5-1	-	-	-	1.0-1	-	DNP	DNP	DNP
Marcel Sanders	1-1	1.5	-	-	1.5-2	DNP	-	-	-	-	-	-	-
Michael Dansby	1-0	1.0	-	-	1.0-2	-	-	-	-	-	-	-	-
Noah Lavulo	1-0	1.0	-	-	1.0-9	-	-	-	-	-	-	-	-
Jalen Bainer	1-0	1.0	DNP	DNP	1.0-4	DNP	-	DNP	DNP	DNP	DNP	DNP	DNP
Rahyme Johnson	1-0	1.0	-	-	-	-	-	-	-	1.0-1	-	-	-
Jay Kakiva	1-0	1.0	-	-	-	-	1.0-3	-	-	-	-	-	-
Elijah Wood	0-2	1.0	-	-	-	-	1.0-4	-	-	-	-	-	-
Dion Leonard	0-1	0.5	-	-	0.5-0	-	-	-	-	-	-	-	DNP
Jordan Cobbs	0-1	0.5	0.5-1	-	DNP	DNP	DNP	DNP	DNP	DNP	DNP	DNP	DNP



2022-23 San Jose St. Football Fumbles Game-by-Game All games

Fumbles

Player	No-Lost	PSU	AUB	WMU	UW	UNLV	Fresno	Nevada	CSU	SDSU	USU	Hawaii
Chevan Cordeiro	4-0	-	-	-	1-0	-	-	2-0	1-0	-	-	-
Isaiah Hamilton	1-1	-	-	1-1	DNP	DNP	DNP	-	-	-	-	DNP
Kairee Robinson	1-0	-	-	-	-	-	-	-	-	-	1-0	-

Fumbles Forced

Player	Number	PSU	AUB	WMU	UW	UNLV	Fresno	Nevada	CSU	SDSU	USU	Hawaii
Viliami Fehoko	2	-	-	-	-	-	1	1	-	-	-	-
Bryun Parham	1	-	-	-	-	-	1	-	-	-	-	-
Tyler Ostrom	1	-	1	-	-	DNP	-	-	-	-	-	-
Cade Hall	1	-	-	-	-	-	-	-	-	-	1	-
Marcel Sanders	1	-	-	-	DNP	-	-	-	-	-	1	-

Fumbles Recovered

Player	Number	PSU	AUB	WMU	UW	UNLV	Fresno	Nevada	CSU	SDSU	USU	Hawaii
Kenyon Reed	1	-	-	-	-	-	1	-	-	DNP	DNP	DNP
Tre Jenkins	1	-	-	-	-	-	-	-	-	-	1	-
Shamar Garrett	1	1	-	-	-	-	-	-	-	-	-	-
Noah Lavulo	1	-	-	-	-	1	-	-	-	-	-	-
Viliami Fehoko	1	-	-	-	-	-	1	-	-	-	-	-





2022-23 San Jose St. Football Passing Game-by-Game All games

Page 1/1 **as of Dec 09, 2022**

#2 Chevan Cordeiro	Comp	Att	Int	Pct	Yards	TD	Long	Sacked	Effic.
Portland St.	15	30	0	50.0	239	1	34	7-57	127.9
Auburn	24	40	0	60.0	275	0	40	3-17	117.8
Western Mich.	17	28	0	60.7	250	2	82	1-8	159.3
Wyoming	21	37	0	56.8	314	1	52	2-21	137.0
UNLV	18	27	0	66.7	230	2	36	4-23	162.7
Fresno St.	22	45	1	48.9	302	1	39	5-45	108.2
Nevada	33	45	0	73.3	340	2	26	5-32	151.5
Colorado St.	27	42	1	64.3	275	2	37	2-14	130.2
San Diego St.	19	33	1	57.6	195	3	32	5-37	131.2
Utah St.	20	30	0	66.7	257	4	36	5-24	182.6
Hawaii	17	26	1	65.4	208	2	44	1-5	150.3
Totals	233	383	4	60.8	2885	20	82	40-283	139.3

#4 Elijah Cooks	Comp	Att	Int	Pct	Yards	TD	Long	Sacked	Effic.
Western Mich.	1	1	0	100.0	19	0	19	0-0	259.6
Totals	1	1	0	100.0	19	0	19	0-0	259.6

#5 Walker Eget	Comp	Att	Int	Pct	Yards	TD	Long	Sacked	Effic.
Fresno St.	0	1	0	0.0	0	0	0	0-0	0.0
Totals	0	1	0	0.0	0	0	0	0-0	0.0





2022-23 San Jose St. Football Red-Zone Results All games

Page 1/1 as of Dec 09, 2022

San Jose St. Inside Opponent Red-Zone

				Times	Times	Total		Rush	Pass	FGs	F	ailed t	o s	core in	side	RZ
Date	Opponent		Score	In RZ	Scored	Pts	TDs	TDs	TDs	Made	FGA	Down	Int	Fumb	Half	Game
09/01/2022	Portland St.	W	21-17	4	2	14	2	1	1	0	1	1	0	0	0	0
09/10/2022	at Auburn	L	16-24	5	4	16	1	1	0	3	4	0	0	0	0	0
09/24/2022	Western Mich.	W	34-6	5	4	20	2	1	1	2	2	1	0	0	0	0
10/01/2022	at Wyoming	W	33-16	7	5	31	4	3	1	1	3	0	0	0	0	0
10/07/2022	UNLV	W	40-7	6	6	33	4	3	1	2	2	0	0	0	0	0
10/15/2022	at Fresno St.	L	10-17	3	1	3	0	0	0	1	2	0	1	0	0	0
10/29/2022	Nevada	W	35-28	5	5	35	5	3	2	0	0	0	0	0	0	0
11/05/2022	Colorado St.	W	28-16	3	3	21	3	2	1	0	0	0	0	0	0	0
11/12/2022	at San Diego St.	L	27-43	2	2	14	2	1	1	0	0	0	0	0	0	0
11/19/2022	at Utah St.	L	31-35	3	3	18	2	0	2	1	1	0	0	0	0	0
11/26/2022	Hawaii	W	27-14	5	5	27	3	1	2	2	2	0	0	0	0	0
	Totals 40 of 48	(83	3.3%)	48	40	232	28	16	12	12	17	2	1	0	0	0

Opponents Inside San Jose St. Red-Zone

				Times	Times	Total		Rush	Pass	FGs	F	ailed to	o sc	ore in	side l	RZ
Date	Opponent		Score	In RZ	Scored	Pts	TDs	TDs	TDs	Made	FGA	Down	Int	Fumb l	Half (Game
09/01/2022	Portland St.	W	21-17	5	3	17	2	0	2	1	1	0	1	0	1	0
09/10/2022	Auburn	L	16-24	3	3	21	3	3	0	0	0	0	0	0	0	0
09/24/2022	Western Mich.	W	34-6	2	0	0	0	0	0	0	1	1	0	0	0	0
10/01/2022	Wyoming	W	33-16	1	1	6	1	0	1	0	0	0	0	0	0	0
10/07/2022	UNLV	W	40-7	2	1	7	1	0	1	0	0	1	0	0	0	0
10/15/2022	Fresno St.	L	10-17	3	3	17	2	1	1	1	1	0	0	0	0	0
10/29/2022	Nevada	W	35-28	3	3	21	3	3	0	0	0	0	0	0	0	0
11/05/2022	Colorado St.	W	28-16	4	1	3	0	0	0	1	1	1	1	0	0	1
11/12/2022	San Diego St.	L	27-43	5	5	27	3	1	2	2	2	0	0	0	0	0
11/19/2022	Utah St.	L	31-35	5	4	28	4	3	1	0	0	0	0	0	0	1
11/26/2022	Hawaii	W	27-14	2	1	3	0	0	0	1	1	1	0	0	0	0
	Totals 25 of 3	5 (7	1.4%)	35	25	150	19	11	8	6	7	4	2	0	1	2



2022-23 San Jose St. Football Tackles Breakdown All games

All Tackles

Player	Total	Rush	Pass	Sack	ко	Punt	Int	Fumb	FF	Other
Kyle Harmon	94	0	0	5	0	0	0	0	0	89
Bryun Parham	69	0	0	4	0	0	0	0	0	65
Viliami Fehoko	65	0	0	18.5	0	0	0	0	0	46.5
Tre Jenkins	60	0	0	7	0	0	0	0	0	53
Alii Matau	48	0	0	6.5	0	0	0	0	0	41.5
Nehemiah Shelton	44	0	0	1.5	0	0	0	0	0	42.5
Jordan Pollard	40	0	0	3	0	0	0	0	0	37
Chase Williams	37	0	0	1.5	0	0	0	0	0	35.5
Cade Hall	32	0	0	12	0	0	0	0	0	20
Elijah Wood	26	0	0	1	0	0	0	0	0	25
Soane Toia	23	0	0	5.5	0	0	0	0	0	17.5
Kenyon Reed	20	0	0	1.5	0	0	0	0	0	18.5
Lando Grey	16	0	0	3	0	0	0	0	0	13
Andrew Jenkins	16	0	0	0	0	0	0	0	0	16
Michael Dansby	15	0	0	1	0	0	0	0	0	14
Marcel Sanders	13	0	0	1.5	0	0	0	0	0	11.5
Noah Wright	11	0	0	1.5	0	0	0	0	0	9.5
Rico Tolefree	11	0	0	0	0	0	0	0	0	11
Jordan Cobbs	10	0	0	0.5	0	0	0	0	0	9.5
Jay Kakiva	10	0	0	1	0	0	0	0	0	9
Noah Lavulo	9	0	0	1	0	0	0	0	0	8
Dion Leonard	7	0	0	0.5	0	0	0	0	0	6.5
Rahyme Johnson	6	0	0	1	0	0	0	0	0	5
Tre White	5	0	0	0	0	0	0	0	0	5
Elisha Guidry	4	0	0	0	0	0	0	0	0	4
Ethan Powell	4	0	0	0	0	0	0	0	0	4
Matthew Tago	4	0	0	2	0	0	0	0	0	2
Charles Rogers	3	0	0	0	0	0	0	0	0	3
Jordan Allen	3	0	0	0	0	0	0	0	0	3
B.J. Johnson	2	0	0	0	0	0	0	0	0	2
Jalen Apalit-Williams	1	0	0	0	0	0	0	0	0	1
Jalen Bainer	1	0	0	1	0	0	0	0	0	0
Elijah Cooks	1	0	0	0	0	0	0	0	0	1
Malik Williams	1	0	0	0	0	0	0	0	0	1
Justin Eklund	1	0	0	0	0	0	0	0	0	1
Tyler Ostrom	1	0	0	0	0	0	0	0	0	1
Shamar Garrett	1	0	0	0	0	0	0	0	0	1
Total	714	0	0	81	0	0	0	0	0	633

Rushing Tackles

Player	No.
Total	0

Passing Tackles

Player	No.
Total	0





2022-23 San Jose St. Football Tackles Breakdown All games

Page 2/2 as of Dec 09, 2022

Special Teams Tackles

Player	Total	ко	Punt
Total	0	0	0

Kickoff return Tackles

Punt Return Tackles

KICKOII TELUTII	Idekies	runt Neturn rackies						
Player	No.	Player	No.					
Total	0	Total	0					



2022-23 San Jose St. Football By Quarter Statistics All games

3rd-Down Conversions

Date	Opponent		Score	Over	all	1st (Qtr	2nd	Qtr	3rd	Qtr	4th	Qtr	Overtin	ne
09/01/2022	Portland St.	W	21-17	4-12	33.3	3-4	75.0	0-2	0.0	0-2	0.0	1-4	25.0	0-0 0	0.0
09/10/2022	at Auburn	L	16-24	4-13	30.8	1-5	20.0	1-2	50.0	0-1	0.0	2-5	40.0	0-0 0	0.0
09/24/2022	Western Mich.	W	34-6	3-11	27.3	0-2	0.0	1-3	33.3	2-4	50.0	0-2	0.0	0-0 0	0.0
10/01/2022	at Wyoming	W	33-16	6-15	40.0	4-7	57.1	1-3	33.3	0-2	0.0	1-3	33.3	0-0 0	0.0
10/07/2022	UNLV	W	40-7	5-10	50.0	3-4	75.0	1-2	50.0	0-2	0.0	1-2	50.0	0-0 0	0.0
10/15/2022	at Fresno St.	L	10-17	3-15	20.0	1-3	33.3	1-4	25.0	1-4	25.0	0-4	0.0	0-0 0	0.0
10/29/2022	Nevada	W	35-28	5-12	41.7	1-5	20.0	0-3	0.0	3-3	100.0	1-1	100.0	0-0 0	0.0
11/05/2022	Colorado St.	W	28-16	3-12	25.0	1-4	25.0	0-3	0.0	1-3	33.3	1-2	50.0	0-0 0	0.0
11/12/2022	at San Diego St.	L	27-43	6-12	50.0	5-6	83.3	0-3	0.0	0-1	0.0	1-2	50.0	0-0 0	0.0
11/19/2022	at Utah St.	L	31-35	5-13	38.5	1-2	50.0	1-5	20.0	2-3	66.7	1-3	33.3	0-0 0	0.0
11/26/2022	Hawaii	W	27-14	6-12	50.0	2-3	66.7	1-3	33.3	2-2	100.0	1-4	25.0	0-0 0	0.0
	San Jose St.			50-137	36.5	22-45	48.9	7-33	21.2	11-27	40.7	10-32	31.3	0-0 0	.0
	Opponents			61-156	39.1	17-37	45.9	19-43	44.2	9-29	31.0	16-47	34.0	0-0 0	.0

4th-Down Conversions

Date	Opponent		Score	Ove	rall	1st	Qtr	2n	d Qtr	3rd	Qtr	4tł	n Qtr	Over	time
09/01/2022	Portland St.	W	21-17	0-2	0.0	0-0	0.0	0-1	0.0	0-0	0.0	0-1	0.0	0-0	0.0
09/10/2022	at Auburn	L	16-24	0-0	0.0	0-0	0.0	0-0	0.0	0-0	0.0	0-0	0.0	0-0	0.0
09/24/2022	Western Mich.	W	34-6	1-2	50.0	0-0	0.0	1-1	100.0	0-1	0.0	0-0	0.0	0-0	0.0
10/01/2022	at Wyoming	W	33-16	1-1	100.0	0-0	0.0	1-1	100.0	0-0	0.0	0-0	0.0	0-0	0.0
10/07/2022	UNLV	W	40-7	0-0	0.0	0-0	0.0	0-0	0.0	0-0	0.0	0-0	0.0	0-0	0.0
10/15/2022	at Fresno St.	L	10-17	0-2	0.0	0-1	0.0	0-0	0.0	0-0	0.0	0-1	0.0	0-0	0.0
10/29/2022	Nevada	W	35-28	2-3	66.7	1-2	50.0	1-1	100.0	0-0	0.0	0-0	0.0	0-0	0.0
11/05/2022	Colorado St.	W	28-16	2-2	100.0	0-0	0.0	2-2	100.0	0-0	0.0	0-0	0.0	0-0	0.0
11/12/2022	at San Diego St.	L	27-43	0-0	0.0	0-0	0.0	0-0	0.0	0-0	0.0	0-0	0.0	0-0	0.0
11/19/2022	at Utah St.	L	31-35	0-1	0.0	0-0	0.0	0-0	0.0	0-0	0.0	0-1	0.0	0-0	0.0
11/26/2022	Hawaii	W	27-14	1-2	50.0	0-1	0.0	0-0	0.0	0-0	0.0	1-1	100.0	0-0	0.0
	San Jose St.			7-15	46.7	1-4	25.0	5-6	83.3	0-1	0.0	1-4	25.0	0-0	0.0
	Opponents			14-24	58.3	2-3	66.7	3-7	42.9	5-6	83.3	4-8	50.0	0-0	0.0

Time of Possession

Date	Opponent		Score	Overall	1st Qtr	2nd Qtr	3rd Qtr	4th Qtr	Overtime
09/01/2022	Portland St.	W	21-17	22:12	03:35	07:53	04:16	06:28	00:00
09/10/2022	at Auburn	L	16-24	33:21	10:11	09:15	02:36	11:19	00:00
09/24/2022	Western Mich.	W	34-6	25:27	05:37	05:39	09:44	04:27	00:00
10/01/2022	at Wyoming	W	33-16	36:52	10:07	10:13	06:29	10:03	00:00
10/07/2022	UNLV	W	40-7	32:48	06:48	11:29	04:45	09:46	00:00
10/15/2022	at Fresno St.	L	10-17	26:45	05:33	07:24	06:40	07:08	00:00
10/29/2022	Nevada	W	35-28	33:00	04:01	11:04	08:05	09:50	00:00
11/05/2022	Colorado St.	W	28-16	26:38	08:12	05:20	08:28	04:38	00:00
11/12/2022	at San Diego St.	L	27-43	20:30	08:07	04:23	03:52	04:08	00:00
11/19/2022	at Utah St.	L	31-35	26:19	04:45	06:51	07:13	07:30	00:00
11/26/2022	Hawaii	W	27-14	32:16	09:00	05:26	05:14	12:36	00:00
	San Jose St.		Total	316:08	75:56	84:57	67:22	87:53	00:00





2022-23 San Jose St. Football By Quarter Statistics All games

Page 2/2 **as of Dec 09, 2022**

Date	Opponent	Score	Overall	1st Qtr	2nd Qtr	3rd Qtr	4th Qtr	Overtime
		Avg.	28:44	06:54	07:43	06:07	07:59	00:00
	Opponents	Total	340:07	64:31	100:54	69:19	105:23	00:00
		Avg.	30:55	05:52	09:10	06:18	09:35	00:00





2022-23 San Jose St. Football Team Game-by-Game Comparison All games

Page 1/1 as of Dec 09, 2022

			First [Downs		Rushing	Passing		Total Offense	Return	Turn-
Opponent	Score	Total	Rush	Pass	Pen	Number-Yards	Comp-AttInt	Yards	Plays-Yards	Yards	Overs
Portland St.	21-17	17 / 24	4/9	8 / 13	5/2	29-49 / 35-125	15-30-0 / 24-37-2	239 / 270	59-288 / 72-395	33 / 37	0/3
Auburn	16-24	21 / 18	4 / 10	15 / 8	2/0	29-54 / 38-210	24-40-0 / 14-23-2	275 / 168	69-329 / 61-378	15 / 25	0/2
Western Mich.	34-6	16 / 13	6/8	8 / 4	2/1	23-128 / 50-130	18-29-0 / 8-13-1	269 / 71	52-397 / 63-201	67 / 130	1/1
Wyoming	33-16	25 / 10	7 / 4	14 / 6	4/0	39-142 / 31-143	21-37-0 / 8-22-1	314 / 110	76-456 / 53-253	54 / 32	0/1
UNLV	40-7	24 / 13	11 / 4	11 / 8	2/1	36-203 / 27-52	18-27-0 / 16-28-0	230 / 161	63-433 / 55-213	45 / 38	0/1
Fresno St.	10-17	18 / 18	5/6	11 / 10	2/2	23-32 / 36-98	22-46-1 / 24-32-1	302 / 236	69-334 / 68-334	59 / 25	1/3
Nevada	35-28	29 / 19	3/6	20/9	6/4	29-25 / 38-70	33-45-0 / 18-29-1	340 / 223	74-365 / 67-293	17 / 45	1/1
Colorado St.	28-16	20 / 23	5/8	13 / 12	2/3	21-81 / 36-135	27-42-1 / 18-34-2	275 / 333	63-356 / 70-468	31 / 25	1/2
San Diego St.	27-43	14 / 23	4 / 11	7 / 12	3/0	21-28 / 45-157	19-33-1 / 17-23-1	195 / 268	54-223 / 68-425	87 / 125	1/1
Utah St.	31-35	17 / 25	5 / 11	10 / 13	2/1	28-84 / 50-186	20-30-0 / 23-35-2	257 / 244	58-341 / 85-430	54 / 112	0/3
Hawaii	27-14	19 / 17	9 / 5	9/11	1/1	40-191 / 26-43	17-26-1 / 25-45-0	208 / 230	66-399 / 71-273	15 / 53	1/0
Totals	302-223	220 / 203	63 / 82	126 / 106	31 / 15	318-1017 / 412-1349	234-385-4 / 195-321-13	2904 / 2314	703-3921 / 733-3663	477 / 647	6 / 18

	3rd Down	4th Down	Time of	TOP	Avg	Avg	Avg	Punting	Penalties	
Opponents	Conversion	Conversion	Possession	Margin	Yds/Rush	Yds/Pass	Yds/Play	Number-Avg	Number-Yards	Sacks
Portland St.	4-12 / 5-13	0-2 / 3-3	22:12 / 37:48	-15:36	1.7 / 3.6	8.0 / 7.3	4.9 / 5.5	5-44.6 / 4-43.8	3-40.0 / 7-59.0	0/7
Auburn	4-13 / 4-11	0-0 / 2-2	33:21 / 26:36	06:45	1.9 / 5.5	6.9 / 7.3	4.8 / 6.2	5-38.0 / 3-43.3	8-37.0 / 9-85.0	1/3
Western Mich.	3-11 / 6-15	1-2 / 0-3	25:27 / 34:33	-09:06	5.6 / 2.6	9.3 / 5.5	7.6 / 3.2	3-44.3 / 5-42.6	11-67.0 / 12-94.0	3/1
Wyoming	6-15 / 5-14	1-1 / 1-2	36:52 / 23:08	13:44	3.6 / 4.6	8.5 / 5.0	6.0 / 4.8	5-41.2 / 6-51.8	5-40.0 / 5-53.0	2/2
UNLV	5-10 / 4-12	0-0 / 0-1	32:48 / 27:12	05:36	5.6 / 1.9	8.5 / 5.8	6.9 / 3.9	3-34.3 / 7-43.4	3-40.0 / 6-55.0	3 / 4
Fresno St.	3-15 / 3-12	0-2 / 0-1	26:45 / 29:33	-02:48	1.4 / 2.7	6.6 / 7.4	4.8 / 4.9	9-46.6 / 7-45.4	7-75.0 / 4-40.0	3/5
Nevada	5-12 / 8-17	2-3 / 1-1	33:00 / 27:00	06:00	0.9 / 1.8	7.6 / 7.7	4.9 / 4.4	3-45.7 / 6-33.2	7-71.0 / 11-114.0	8/5
Colorado St.	3-12 / 5-15	2-2 / 2-3	26:38 / 33:22	-06:44	3.9 / 3.8	6.5 / 9.8	5.7 / 6.7	6-38.8 / 5-36.0	8-75.0 / 13-101.0	9/2
San Diego St.	6-12 / 6-13	0-0 / 1-1	20:30 / 39:30	-19:00	1.3 / 3.5	5.9 / 11.7	4.1 / 6.3	5-36.8 / 2-38.0	1-5.0 / 7-65.0	2/5
Utah St.	5-13 / 10-17	0-1 / 2-3	26:19 / 33:41	-07:22	3.0 / 3.7	8.6 / 7.0	5.9 / 5.1	6-28.0 / 2-42.0	5-40.0 / 8-100.0	2/5
Hawaii	6-12 / 5-17	1-2 / 2-4	32:16 / 27:44	04:32	4.8 / 1.7	8.0 / 5.1	6.0 / 3.8	2-34.5 / 4-38.0	6-42.0 / 4-35.0	3/1
Totals	50-137 / 61-156	7-15 / 14-24	316:08 / 340:07	-23:59	3.2 / 3.3	7.5 / 7.2	5.6 / 5.0	52-39.7 / 51-42.0	64-532.0 / 86-801.0	36 / 40

Note: Game totals are displayed in the format TEAM/OPPONENT for each category





2022-23 San Jose St. Football Results and Comparison All games

Page 1/1 **as of Dec 09, 2022**

	Date	Opponent		Score	Overall	Conf	Time	Attend
	09/01/2022	Portland St.	W	21-17	1-0	0-0	3:51	16291
	09/10/2022	at Auburn	L	16-24	1-1	0-0	3:28	83340
	09/24/2022	Western Mich.	W	34-6	2-1	0-0	3:28	17058
*	10/01/2022	at Wyoming	W	33-16	3-1	1-0	3:45	17765
*	10/07/2022	UNLV	W	40-7	4-1	2-0	3:08	16669
*	10/15/2022	at Fresno St.	L	10-17	4-2	2-1	3:48	41031
*	10/29/2022	Nevada	W	35-28	5-2	3-1	3:30	17118
*	11/05/2022	Colorado St.	W	28-16	6-2	4-1	3:26	16382
*	11/12/2022	at San Diego St.	L	27-43	6-3	4-2	3:03	28406
*	11/19/2022	at Utah St.	L	31-35	6-4	4-3	3:26	13677
*	11/26/2022	Hawaii	W	27-14	7-4	5-3	3:00	15012

			First I	Downs		Rushing	Passing		Total Offense	Return	Turn-
Opponent	Score	Total	Rush	Pass	Pen	Number-Yards	Comp-AttInt	Yards	Plays-Yards	Yards	Overs
Portland St.	21-17	17 / 24	4/9	8 / 13	5/2	29-49 / 35-125	15-30-0 / 24-37-2	239 / 270	59-288 / 72-395	33 / 37	0/3
Auburn	16-24	21 / 18	4 / 10	15 / 8	2/0	29-54 / 38-210	24-40-0 / 14-23-2	275 / 168	69-329 / 61-378	15 / 25	0/2
Western Mich.	34-6	16 / 13	6/8	8 / 4	2/1	23-128 / 50-130	18-29-0 / 8-13-1	269 / 71	52-397 / 63-201	67 / 130	1/1
Wyoming	33-16	25 / 10	7/4	14/6	4/0	39-142 / 31-143	21-37-0 / 8-22-1	314 / 110	76-456 / 53-253	54 / 32	0/1
UNLV	40-7	24 / 13	11 / 4	11/8	2/1	36-203 / 27-52	18-27-0 / 16-28-0	230 / 161	63-433 / 55-213	45 / 38	0/1
Fresno St.	10-17	18 / 18	5/6	11 / 10	2/2	23-32 / 36-98	22-46-1 / 24-32-1	302 / 236	69-334 / 68-334	59 / 25	1/3
Nevada	35-28	29 / 19	3/6	20/9	6/4	29-25 / 38-70	33-45-0 / 18-29-1	340 / 223	74-365 / 67-293	17 / 45	1/1
Colorado St.	28-16	20 / 23	5/8	13 / 12	2/3	21-81 / 36-135	27-42-1 / 18-34-2	275 / 333	63-356 / 70-468	31 / 25	1/2
San Diego St.	27-43	14 / 23	4 / 11	7 / 12	3/0	21-28 / 45-157	19-33-1 / 17-23-1	195 / 268	54-223 / 68-425	87 / 125	1/1
Utah St.	31-35	17 / 25	5/11	10 / 13	2/1	28-84 / 50-186	20-30-0 / 23-35-2	257 / 244	58-341 / 85-430	54 / 112	0/3
Hawaii	27-14	19 / 17	9/5	9 / 11	1/1	40-191 / 26-43	17-26-1 / 25-45-0	208 / 230	66-399 / 71-273	15 / 53	1/0
Totals	302-223	220 / 203	63 / 82	126 / 106	31 / 15	318-1017 / 412-1349	234-385-4 / 195-321-13	2904 / 2314	703-3921 / 733-3663	477 / 647	6 / 18



2022-23 San Jose St. Football All-Purpose Yards Game-by-Game All games

Player	Total	PSU	AUB	WMU	UW	UNLV	Fresno	Nevada	CSU	SDSU	USU	Hawaii
Elijah Cooks	983	123	46	21	177	41	134	79	80	36	125	121
Kairee Robinson	823	85	27	81	107	61	46	59	82	56	72	147
Justin Lockhart	566	19	57	116	27	37	42	91	39	-	87	51
Shamar Garrett	399	14	44	48	48	68	36	29	28	84	-	-
Jermaine Braddock	295	42	28	20	16	9	52	58	25	23	22	-
Chevan Cordeiro	234	-	23	49	24	109	-13	-10	19	-1	15	19
Dominick Mazotti	216	-	-	DNP	15	100	27	44	30	DNP	DNP	DNP
Charles Ross	204	-	89	49	66	-	DNP	DNP	DNP	DNP	DNP	DNP
Isaiah Hamilton	136	30	-	15	DNP	DNP	DNP	8	44	39	-	DNP
Sam Olson	115	1	17	42	-	DNP	-	21	34	-	DNP	DNP
Isaac Jernagin	110	7	-	DNP	DNP	-	-	-	-	12	32	59
Skylar Loving-Black	59	DNP	10	-	8	6	-	DNP	DNP	35	-	-
Jackson Canaan	54	DNP	DNP	DNP	-	DNP	DNP	-	-	21	13	20
Kenyon Sims	52	DNP	3	13	16	20	-	DNP	-	DNP	DNP	DNP
Nehemiah Shelton	28	-	-	-	5	-	23	-	-	-	-	-
Terence Loville	26	DNP	DNP	DNP	DNP	-	26	DNP	DNP	DNP	DNP	DNP
Malikhi Miller	24	-	-	-	-	10	7	DNP	-	-	7	-
Tre Jenkins	22	-	-	-	-	-	-	-	-	-	22	-
Charles Rogers	13	-	-	-	-	13	-	-	-	-	-	-
Jordan Pollard	10	-	-	10	-	-	-	-	-	-	-	DNP
Rahyme Johnson	8	-	-	-	-	-	-	-	8	-	-	-
Nick Nash	8	DNP	DNP	DNP	DNP	DNP	DNP	6	-	2	-	DNP
Camdan McWright	6	DNP	DNP	DNP	DNP	6	DNP	DNP	DNP	DNP	DNP	DNP
Michael Dansby	3	-	-	-	-	-	-	-	-	3	-	-
Alii Matau	1	-	-	-	-	-	-	1	-	-	-	-
Walker Eget	1	DNP	DNP	DNP	1	-	_	DNP	DNP	DNP	DNP	DNP



Date: Sep 01, 2022 Site: San Jose, California Stadium: CEFCU Stadium - Home of the Spartans Attendance: 16291

SCORE BY QUARTERS

Team	1st	2nd	3rd	4th	Total
Portland St.	7	0	3	7	17
San Jose St.	7	7	0	7	21

SCORING SUMMARY

Qtr	Time	Scoring Play	V-H
1st	07:21	PSU - #8 M.Griffin 11 yd pass from #15 D.Chachere (#97 G.Smith kick), 9-66, 07:39	7-0
1st	03:46	SJSU - #2 C.Cordeiro 32 yd rush (#49 T.Schive kick), 8-88, 03:31	7-7
2nd	14:05	SJSU - #88 S.Olson 1 yd pass from #2 C.Cordeiro (#49 T.Schive kick), 7-76, 02:33	7-14
3rd	04:50	PSU - #97 G.Smith 35 yd FG, 12-70, 07:06	10-14
4th	09:57	PSU - #13 B.Kelly 12 yd pass from #15 D.Chachere (#97 G.Smith kick), 15-99, 07:31	17-14
4th	01:11	SJSU - #2 C.Cordeiro 2 yd rush (#49 T.Schive kick), 6-32, 01:14	17-21

TIME DETAILS

Kickoff time: 07:35 PM End of Game: 11:26 PM Total elapsed: 03:50

OFFICIALS

Referee: Tim Davis Umpire: Rico Orsot

Linesman: Henrietta Powell Line judge: Steve Hoslett Back judge: Robert Lewis Field judge: Eric McNally Side judge: Keith Claiborne Center judge: Kevin Kiley Replay Official: Bill Scott

WEATHER

Weather: Sunny 90 F



Date: Sep 01, 2022 Site: San Jose, California Stadium: CEFCU Stadium - Home of the Spartans Attendance: 16291

FULL GAME

PORTLAND ST.

RUSHING		No.	Ga	in	Loss	Net	TE) Lg	Avg
Dante Chachere		14	8	3	0	83	0	14	5.9
Andrew Van Buren		13	3	2	3	29	0	7	2.2
Jalynnee McGee		4	2	0	0	20	0	10	5.0
Emmanuel Daigbe		1	4	1	0	4	0	4	4.0
Ahmir McGee		1	(3	0	3	0	3	3.0
Beau Kelly		1	()	1	-1	0	0	-1.0
TEAM		1	()	13	-13	0	0	-13.0
	Totals:	35	14	12	17	125	5 0	14	3.6
PASSING			C-A	-I	Yds	TI) L	.ong	Sack
Dante Chachere		2	4-3	7-2	270	2	!	48	0
	Totals	s: 2	4-3	7-2	270	2	:	48	0
RECEIVING		T.	AR	No	. Yar	ds	YAC	TD	Long
Beau Kelly		-	12	9	13	3	28	1	42
Nate Bennett		-	10	5	76	3	16	0	48
Emmanuel Daigbe			9	5	27	7	5	0	11
Maclaine Griffin			2	2	21		0	1	11
Andrew Van Buren			3	2	8		3	0	4
Jalynnee McGee			1	1	5		5	0	5
	Totals	s: 3	37	24	27	0	57	2	48

PUNTING			No.	Yds	Avg	Lo	ng	In20	ТВ
George Triplett	je Triplett			175	43.8	4	7	0	0
	Tot	als:	4	175	43.8	4	7	0	0
RETURNS		Punt		ŀ	Cickof	f	lı	nterce	pt
	No	Yds	Lg	No	Yds	Lg	No	Yds	Lg
Shea Carstens	1	-1	0	0	0	0	0	0	0
Beau Kelly	1	13	13	0	0	0	0	0	0
Deion Malone	0	0	0	2	25	16	0	0	0
Totals:	2	12	13	2	25	16	0	0	0

FIELD GOALS	Qtr	Time		Dist	R	esult
Gianni Smith	3rd	04:5	50	35	G	OOD
KICKOFFS	No.	Yards		Avg	ТВ	ОВ
Gianni Smith	4	247		61.8	0	1
ALL-PURPOSE	Rush	Rcv	KR	PR	IR	Total
Beau Kelly	-1	133	0	13	0	145
Dante Chachere	83	0	0	0	0	83
Nate Bennett	0	76	0	0	0	76
Andrew Van Buren	29	8	0	0	0	37

FUMBLES

Portland St. - Shea Carstens 1-1 San Jose St. - None

SAN JOSE ST.

RUSHING	No.	Gain	Loss	Net	TD	Lg	Avg
Kairee Robinson	10	44	9	35	0	14	3.5
Isaiah Hamilton	1	11	0	11	0	11	11.0
Shamar Garrett	4	8	5	3	0	8	0.8
Chevan Cordeiro	14	57	57	0	2	32	0.0
Totals:	29	120	71	49	2	32	1.7

PASSING			C-A	-I	Yd	s ·	TD	Lo	ong	Sack
Chevan Cordeiro			15-30	0-0	239	9	1	-	34	7
	Tot	als:	15-30	0-0	239	9	1	:	34	7
RECEIVING			TAR	No.	Ya	ırds	Y	C	TD	Long
Elijah Cooks			9	6	1	23	4	2	0	34
Kairee Robinson			3	3		50	6	7	0	26
Jermaine Braddock			2	2	4	42	1	4	0	32
Justin Lockhart			5	2		19	1	4	0	16
Shamar Garrett			2	1		4	4	1	0	4
Sam Olson			4	1		1	-	1	1	1
Isaiah Hamilton			1	0		0	()	0	0
Malikhi Miller			2	0		0	()	0	0
Charles Ross			2	0		0	()	0	0
	Tot	als:	30	15	2	39	14	12	1	34
PUNTING			No.	Yds	Α	Avg		Long) TB
Travis Benham				223	44	44.6		7	3	0
	Tot	als:	5	223	44	1.6	5	7	3	0
RETURNS		Pun	t		Kic	koff			Inter	cept
	No	Yds	Lg	No	Yo	ls	Lg	No	Y	ls Lg
Isaiah Hamilton	1	19	19	0	()	0	0	(0
Shamar Garrett	0	0	0	1	7	7	7	0	(0
Isaac Jernagin	0	0	0	1	7	7	7	0	(0
Kenyon Reed	0	0	0	0	(0	1	(
Jordan Cobbs	0	0	0	0	()	0	1	(0
Totals:	1	19	19	2	1	- 1	7	2	- 1 - 1	
FIELD GOALS			Qtr		ime		Dist			sult
Taren Schive			4th	1 -	7:00	- 1	37			SSED
KICKOFFS			No.		ards		Avg		ТВ	ОВ
Taren Schive			4	1	248	- 1	62.0	- 1	2	0
ALL-PURPOSE			Rush		cv	KR	P	_	IR	Total
Elijah Cooks			0		23	0	C		0	123
Kairee Robinson			35	_	0	0	0		0	85
Jermaine Braddock			0	4	2	0	C)	0	42
Isaiah Hamilton			11) [0	1 1		0	30



Date: Sep 01, 2022 Site: San Jose, California Stadium: CEFCU Stadium - Home of the Spartans Attendance: 16291

FULL GAME	PSU	SJSU
FIRST DOWNS	24	17
Rushing	9	4
Passing	13	8
Penalty	2	5
NET YARDS RUSHING	125	49
Rushing Attempts	35	29
Average Per Rush	3.6	1.7
Rushing Touchdowns	0	2
Yards Gained Rushing	142	120
Yards Lost Rushing	17	71
NET YARDS PASSING	270	239
Completions-Attempts-Int	24-37-2	15-30-0
Average Per Attempt	7.3	8.0
Average Per Completion	11.2	15.9
Passing Touchdowns	2	1
TOTAL OFFENSE YARDS	395	288
Total offense plays	72	59
Average Gain Per Play	5.5	4.9
Fumbles: Number-Lost	1-1	0-0
Penalties: Number-Yards	7-60	3-40
PUNTS-YARDS	4-175	5-223
Average Yards Per Punt	43.8	44.6
Net Yards Per Punt	39	42.2
Inside 20	0	3
50+ Yards	0	1
Touchbacks	0	0
Fair catch	1	2
KICKOFF-YARDS	4-247	- 4-248
Average Yards Per Kickoff	61.8	62.0
Net Yards Per Kickoff	44.5	43.2
Touchbacks	0	2
Fair Catch Yards	21	0
Punt returns: Number-Yards-TD	2-12-0	1-19-0
Average Per Return	6.0	19.0
Kickoff returns: Number-Yds-TD	2-25-0	2-14-0
Average Per Return	12.5	7.0
nterceptions: Number-Yds-TD	0-0-0	2-0-0
Fumble Returns: Number-Yds-TD	0-0-0	0-0-0
Miscellaneous Yards	0	0
Possession Time	37:48	22:12
1st Quarter	09:47	05:13
2nd Quarter	08:47	06:15
3rd Quarter	10:44	04:16
4th Quarter	08:32	06:28
Third-Down Conversions	5-13	4-12
Fourth-Down Conversions	3-3	0-2
Red-Zone Scores-Chances	3-5	2-4
Touchdowns	2-5	2-4
Field goals	1-5	0-4
Sacks By: Number-Yards	7-57	0-0
PAT Kicks	2-2	3-3
2Pts Conversions	0-0	0-0
Field Goals	1-1	0-1
Points off Turnover	0	0



Date: Sep 10, 2022 Site: Auburn, Alabama Stadium: Jordan-Hare Attendance: 83340

SCORE BY QUARTERS

Team	1st	2nd	3rd	4th	Total
San Jose St.	0	10	0	6	16
Auburn	0	7	10	7	24

SCORING SUMMARY

Qtr	Time	Scoring Play	V-H
2nd	11:18	SJSU - #49 T.Schive 33 yd FG, 7-12, 03:42	3-0
2nd	06:31	Auburn - #27 J.Hunter 7 yd rush (#26 A.Carlson kick), 9-75, 04:47	3-7
2nd	00:58	SJSU - #32 K.Robinson 1 yd rush (#49 T.Schive kick), 12-75, 05:33	10-7
3rd	11:45	Auburn - #4 T.Bigsby 1 yd rush (#26 A.Carlson kick), 9-69, 03:13	10-14
3rd	04:48	Auburn - #26 A.Carlson 45 yd FG, 8-30, 04:21	10-17
4th	14:49	SJSU - #49 T.Schive 27 yd FG, 12-65, 04:59	13-17
4th	12:45	Auburn - #1 T.Finley 4 yd rush (#26 A.Carlson kick), 4-74, 02:04	13-24
4th	02:11	SJSU - #49 T.Schive 37 yd FG, 9-76, 03:03	16-24

TIME DETAILS

Kickoff time: 06:37 PM End of Game: 10:04 PM Total elapsed: 03:27

OFFICIALS

Referee: Ken Williamson Umpire: Michael Moten Linesman: Stephen Ray Line judge: Mickey Bryson Back judge: Michael Watson Field judge: Daniel Gautreaux Side judge: Rob Skelton Center judge: Joel Moenkhoff Replay Official: Ron Leatherwood

WEATHER

Weather: Cloudy 77 F



Date: Sep 10, 2022 Site: Auburn, Alabama Stadium: Jordan-Hare Attendance: 83340

FULL GAME

SAN JOSE ST.

RUSHING	No.	Gain	Loss	Net	TD	Lg	Avg
Kairee Robinson	11	26	2	24	1	9	2.2
Chevan Cordeiro	13	40	17	23	0	8	1.8
Shamar Garrett	4	7	3	4	0	4	1.0
Kenyon Sims	1	3	0	3	0	3	3.0
Totals:	29	76	22	54	1	9	1.9

PASSING	C-A-I	Yds	TD	Long	Sack
Chevan Cordeiro	24-40-0	275	0	40	3
Totals:	24-40-0	275	0	40	3

RECEIVING	TAR	No.	Yards	YAC	TD	Long
Charles Ross	7	5	89	14	0	40
Justin Lockhart	10	4	57	12	0	23
Elijah Cooks	7	4	46	15	0	24
Kairee Robinson	3	3	3	15	0	1
Jermaine Braddock	3	2	28	23	0	22
Shamar Garrett	3	2	25	15	0	13
Sam Olson	3	2	17	8	0	13
Skylar Loving-Black	2	2	10	0	0	5
Malikhi Miller	1	0	0	0	0	0
Totals:	39	24	275	102	0	40

PUNTING	PUNTING		No.	Yds	Avg	Lo	ng	In20	ТВ
Travis Benham	ham		5	190	38.0	4	4	2	1
	Totals:		5	190	38.0	4	4	2	1
RETURNS	Pun		t	ŀ	Kickoff		I	nterc	ept
	No	Yds	Lg	No	Yds	Lg	No	Yds	s Lg
Shamar Garrett	0	0	0	1	15	15	0	0	0
Tre Jenkins	0	0	0	0	0	0	1	0	0
Chase Williams	0	0	0	0	0	0	1	0	0
Totals:	0	0	0	1	15	15	2	0	0
FIELD GOALS		-	Qtr	Ti	me	Dist		Res	ult
Taren Schive			1st	00	:10	40		MISSED	
Taren Schive			2nd	11	:18	33		GOOD	
Taren Schive			4th	14	:49	27	GOOI		OD
Taren Schive			4th	02	:11	37		GO	OD
KICKOFFS			No.	Ya	rds	Avg		ТВ	ОВ
Taren Schive			5	17	76	35.2	2	0	1
ALL-PURPOSE			Rush	Rc	v KR	P	R	IR	Total
Charles Ross			0	89	0	C)	0	89
Justin Lockhart			0	57	0	C)	0	57
Elijah Cooks			0	46	0	C)	0	46
Shamar Garrett			4	25	15	C)	0	44

FUMBLES

San Jose St. - None

Auburn - Damari Alston 1-0,TEAM 1-0,Keionte Scott 1-0,Robby Ashford 1-0

AUBURN

RUSHING			No.	G	ain	Loss	Ne	t	TD	Lg		Avg
Robby Ashford			7	6	64	3	61		0	30		8.7
Tank Bigsby			13	5	56	5	51		1	19		3.9
Jarquez Hunter			8	4	12	1	41		1	11		5.1
Damari Alston			2	3	38	0	38	3	0	35		19.0
TJ Finley			5	2	21	3	18	3	1	6		3.6
Tar'Varish Dawson			1		4	0	4		0	4		4.0
TEAM			2		0	3	-3	3	0	0		-1.5
	Total	s:	38	2	25	15	21	0	3	35		5.5
PASSING			C	;-A	-l	Yds	TI	כ	Lo	ng	S	ack
TJ Finley			13	-20)-1	167	0		2	24		1
Robby Ashford			1	-3-	1	1	0			1		0
	Totals:		14	-23	3-2	168	0	1	2	24		1
RECEIVING			TA	R	No.	Yard	ls	ΥA	C	TD	L	ong
Tank Bigsby			6		4	29		3	1	0		11
Ja'Varrius Johnson			4		3	41		6	6	0		24
John Samuel Shenker			3		3	39		8		0		20
Tar'Varish Dawson			3		1	22			2	0		22
Shedrick Jackson			2		1	17	17		5	0		17
Koy Moore			1		1	13	13)	0		13
Brandon Frazier			1		1	7		3	3	0		7
Landen King			1		0	0		()	0		0
Tyler Fromm			1		0	0		()	0		0
Luke Deal			1		0	0		()	0		0
	Tota	ıls:	23	3	14	168	3	5	5	0		24
PUNTING			No		Yds	Avg	L	10.	ng	In20)	ТВ
Oscar Chapman			3		130	43.3	3	46	3	1		0
	Tota	ıls:	3		130	43.3	3	40	6	1		0
RETURNS		Pur	nt			Kicko	ff			Inter	ce	pt
	No	Yd	s L	g	No	Yds	L	g	No	Yo	s	Lg
Keionte Scott	1	22	2	2	0	0	C)	0	C	1	0
Damari Alston	0	0	(0	1	0	C)	0	0	1	0
Tyler Fromm	0	0	(0	1	3	3	}	0	0	١	0
Totals:	1	22	2	2	2	3	3	}	0	0	1	0
FIELD GOALS			Q	tr		Time		Dis	st	R	esi	ult
Anders Carlson			31	rd	(04:48		45	5	G	00	D

KICKOFFS	No.	Yards		Avg	ТВ	ОВ
Anders Carlson	5	317		63.4	2	0
ALL-PURPOSE	Rush	Rcv	KR	PR	IR	Total
Tank Bigsby	51	29	0	0	0	80
Robby Ashford	61	0	0	0	0	61
Jarquez Hunter	41	0	0	0	0	41
Ja'Varrius Johnson	0	41	0	0	0	41



Date: Sep 10, 2022 Site: Auburn, Alabama Stadium: Jordan-Hare Attendance: 83340

FULL GAME	SJSU	Auburn
FIRST DOWNS	21	18
Rushing	4	10
Passing	15	8
Penalty	2	0
NET YARDS RUSHING	54	210
Rushing Attempts	29	38
Average Per Rush	1.9	5.5
Rushing Touchdowns	1	3
Yards Gained Rushing	76	225
Yards Lost Rushing	22	15
NET YARDS PASSING	275	168
Completions-Attempts-Int	24-40-0	14-23-2
Average Per Attempt	6.9	7.3
Average Per Completion	11.5	12.0
Passing Touchdowns	0	0
TOTAL OFFENSE YARDS	329	378
Total offense plays	69	61
Average Gain Per Play	4.8	6.2
Fumbles: Number-Lost	0-0	4-0
Penalties: Number-Yards	8-37	9-85
PUNTS-YARDS	5-190	3-130
Average Yards Per Punt	38.0	43.3
Net Yards Per Punt	29.6	43.3
Inside 20	2	1
50+ Yards	0	0
Touchbacks	1	0
Fair catch	2	1
KICKOFF-YARDS	5-176	5-317
Average Yards Per Kickoff	35.2	63.4
Net Yards Per Kickoff	32.4	42
Touchbacks	0	2
Fair Catch Yards	6	42
Punt returns: Number-Yards-TD	0-0-0	1-22-0
Average Per Return	0.0	22.0
Sickoff returns: Number-Yds-TD	1-15-0	2-3-0
Average Per Return	15.0	1.5
nterceptions: Number-Yds-TD	2-0-0	0-0-0
Fumble Returns: Number-Yds-TD	0-0-0	0-0-0
Miscellaneous Yards	0	0
Possession Time	33:21	26:39
1st Quarter	10:11	04:49
2nd Quarter	09:15	05:45
3rd Quarter	07:24	07:36
4th Quarter	06:31	08:29
Fhird-Down Conversions	4-13	4-11
Fourth-Down Conversions	0-0	2-2
Red-Zone Scores-Chances	4-5	3-3
Touchdowns	1-5	3-3
Field goals	3-5	0-3
Sacks By: Number-Yards	1-3	3-17
PAT Kicks	1-1	3-3
Pts Conversions	0-0	0-0
Field Goals	3-4	1-1
Points off Turnover	3	0
OILLO OIL LUITIOVOI	3	U



Date: Sep 24, 2022 Site: San Jose, California Stadium: CEFCU Stadium - Home of the Spartans

Attendance: 17058

SCORE BY QUARTERS

Team	1st	2nd	3rd	4th	Total
Western Mich.	0	0	6	0	6
San Jose St.	3	14	7	10	34

SCORING SUMMARY

Qtr	Time	Scoring Play	V-H
1st	01:09	SJSU - #49 T.Schive 38 yd FG, 6-71, 02:54	0-3
2nd	11:50	SJSU - #32 K.Robinson 5 yd rush (#49 T.Schive kick), 6-38, 02:54	0-10
2nd	00:10	SJSU - #4 E.Cooks 13 yd pass from #2 C.Cordeiro (#49 T.Schive kick), 8-77, 02:45	0-17
3rd	08:36	SJSU - #7 C.Ross 39 yd pass from #2 C.Cordeiro (#49 T.Schive kick), 7-71, 04:39	0-24
3rd	08:24	WMU - #9 S.Tyler 90 yd kickoff return (#4 C.Crooms pass from #7 M.Hrabowski failed), 00:00	6-24
4th	14:45	SJSU - #32 K.Robinson 23 yd rush (#49 T.Schive kick), 1-23, 00:06	6-31
4th	06:28	SJSU - #49 T.Schive 27 yd FG, 4-3, 01:25	6-34

TIME DETAILS

Kickoff time: 07:37 PM End of Game: 11:05 PM Total elapsed: 03:27

OFFICIALS

Referee: Jon Noli Umpire: Rod Tucker Linesman: Tony Wright Line judge: John Kilmer Back judge: Dave Baldwin Field judge: Brandon Barnes Side judge: Duane Moku Center judge: Chris Booker

WEATHER

Weather: Sunny 87 F



Date: Sep 24, 2022 Site: San Jose, California Stadium: CEFCU Stadium - Home of the Spartan Attendance: 17058

FULL GAME

WESTERN MICH.

RUSHING		No.	Gain	1	Loss	N	et	TE)	Lg	Avg
Sean Tyler		18	69		3	6	6	0		14	3.7
Mareyohn Hrabowski		14	47		19	2	28			11	2.0
La'Darius Jefferson		7	28		0	2	8	0		10	4.0
Trae Allen		3	12		0	1	2	0		7	4.0
Zahir Abdus-Salaam		7	13		8	Ę	5	0		9	0.7
Stone Hollenbach		1	0		9	-!	9	0		0	-9.0
	Totals:	50	169		39	13	30	0		14	2.6
PASSING		C-	A-I	Y	/ds	TC)	Lo	ng	ı	Sack
Mareyohn Hrabowski		4-	8-0		56		0		39		2
Stone Hollenbach		4-	5-1		15				7		1
	Totals:	8-1	13-1	71		0		3	9		3
RECEIVING		TA	R No).	Yard	s	Υ/	AC	T	D	Long
Blake Bosma		3	3	}	16		2	2	()	7
Corey Crooms		2	1		39) 1		18)	39
Josh Burgett		1	1		7		(0)	7
Sean Tyler		1	1		6	1		13)	6
Anthony Sambucci		1	1		5	0		0 0)	5
Zahir Abdus-Salaam		1	1		-2		-	1	()	0
A.J. Abbott		1	0		0		(0	()	0
	Totals	10	8	1	71		3	2	()	39

PUNTING		No.	Yds	Avg	Lo	ng	In20	ТВ	
Nick Mihalic			5	213	42.6	5	3	0	0
	Tot	als:	5	213	42.6	5	3	0	0
RETURNS		Punt		H	Kickof	f	lı	Intercept	
	No	Yds	Lg	No	Yds	Lg	No	Yds	Lg
Sean Tyler	0	0	0	3	121	90	0	0	0
Zahir Abdus-Salaam	0	0	0	2	9	5	0	0	0
Totals:	0	0	0	5	130	90	0	0	0

FIELD GOALS	Qtr	Time		Dist	Re	sult
Palmer Domschke	4th	00:00	0	36	MIS	SED
KICKOFFS	No.	Yards		Avg	ТВ	ОВ
Nick Mihalic	1	64		64.0	0	0
Palmer Domschke	1	63	(63.0	0	0
ALL-PURPOSE	Rush	Rcv	KR	PR	IR	Total
Sean Tyler	66	6	121	0	0	193
Corey Crooms	0	39	0	0	0	39
Mareyohn Hrabowski	28	0	0	0	0	28
La'Darius Jefferson	28	0	0	0	0	28

FUMBLES

Western Mich. - Mareyohn Hrabowski 1-0 San Jose St. - Isaiah Hamilton 1-1

SAN JOSE ST.

RUSHING	No.	Gain	Loss	Net	TD	Lg	Avg
Kairee Robinson	13	83	2	81	2	24	6.2
Chevan Cordeiro	8	38	8	30	0	10	3.8
Kenyon Sims	1	13	0	13	0	13	13.0
Shamar Garrett	1	4	0	4	0	4	4.0
Totals:	23	138	10	128	2	24	5.6

PASSING			C-A	I	Yds	TD	Lo	ng	Sack	
Chevan Cordeiro			17-2	8-0	250	2	8	32	1	
Elijah Cooks			1-1-	-0	19	0	1	9	0	
	Tot	als:	18-29	9-0	269	2	8	32	1	
RECEIVING			TAR	No.	Yard	s Y	AC	TD	Long	
Sam Olson			8	5	42	1	3	0	12	
Justin Lockhart			5	4	116	6	0	0	82	
Charles Ross			4	3	49	-	2	1	39	
Elijah Cooks				2	21	:	2	1	13	
Shamar Garrett				2	2	9	Э	0	4	
Jermaine Braddock			3	1	20	2	2	0	20	
Chevan Cordeiro				1	19	()	0	19	
Kairee Robinson			1	0	0)	0	0	
Malikhi Miller			2	0	0	()	0	0	
	Totals:		29	18	269	10	04	2	82	
PUNTING			No.	Yds	Avg	Lo	ng	In20) TB	
Travis Benham			3 133 44.3		4	8	2	0		
	Tot	als:	3	133 44.3		4	8	2	0	
RETURNS		Pun	t		Kickoff		ı	nter	cept	
	No	Yds	Lg	No	Yds	Lg	No	Yd	s Lg	
Isaiah Hamilton	3	15	15	0	0	0	0	0	0	
Shamar Garrett	0	0	0	2	42	24	0	0	0	
Jordan Pollard	0	0	0	0	0	0	1	10	10	
Totals:	3	15	15	2	42	24	1	10	10	
FIELD GOALS			Qtr	Ţ	ime	Di	st	Re	esult	
Taren Schive			1st	0	1:09	3	В	G	OOD	
			4th	0	6:28	2	7 (GOOD	
Taren Schive			701	ľ		1				
Taren Schive KICKOFFS			No.		ırds	Avg		ТВ	ОВ	

ALL-PURPOSE	Rush	Rcv	KR	PR	IR	Total
Justin Lockhart	0	116	0	0	0	116
Kairee Robinson	81	0	0	0	0	81
Chevan Cordeiro	30	19	0	0	0	49
Charles Ross	0	49	0	0	0	49



Date: Sep 24, 2022 Site: San Jose, California Stadium: CEFCU Stadium - Home of the Spartans Attendance: 17058

FULL GAME	WMU	SJSU
FIRST DOWNS	13	16
Rushing	8	6
Passing	4	8
Penalty	1	2
NET YARDS RUSHING	130	128
Rushing Attempts	50	23
Average Per Rush	2.6	5.6
Rushing Touchdowns	0	2
Yards Gained Rushing	169	138
Yards Lost Rushing	39	10
NET YARDS PASSING	71	269
Completions-Attempts-Int	8-13-1	18-29-0
Average Per Attempt	5.5	9.3
Average Per Completion	8.9	14.9
Passing Touchdowns	0	2
TOTAL OFFENSE YARDS	201	397
Total offense plays	63	52
Average Gain Per Play	3.2	7.6
Fumbles: Number-Lost	1-0	1-1
Penalties: Number-Yards	12-94	11-67
PUNTS-YARDS	5-213	3-133
Average Yards Per Punt	42.6	44.3
Net Yards Per Punt	39.6	44.3
Inside 20	0	2
50+ Yards	2	0
Touchbacks	0	0
Fair catch	0	1
KICKOFF-YARDS	2-127	7-394
Average Yards Per Kickoff	63.5	56.3
Net Yards Per Kickoff	42.5	32.6
Touchbacks	0	0
Fair Catch Yards	0	36
Punt returns: Number-Yards-TD	0-0-0	3-15-0
Average Per Return	0.0	5.0
Kickoff returns: Number-Yds-TD	5-130-1	2-42-0
Average Per Return	26.0	
	0-0-0	21.0 1-10-0
Interceptions: Number-Yds-TD Fumble Returns: Number-Yds-TD	1-0-0	0-0-0
Miscellaneous Yards		
Possession Time	0	0
1st Quarter	34:33	25:27
	09:23	05:37
2nd Quarter	09:21	05:39
3rd Quarter	05:16	09:44
4th Quarter	10:33	04:27
Third-Down Conversions	6-15	3-11
Fourth-Down Conversions	0-3	1-2
Red-Zone Scores-Chances	0-2	4-5
Touchdowns	0-2	2-5
Field goals	0-2	2-5
Sacks By: Number-Yards	1-8	3-20
PAT Kicks	0-0	4-4
2Pts Conversions	0-1	0-0
Field Goals	0-1	2-2
Points off Turnover	0	3



Date: Oct 01, 2022 Site: Laramie, Wyoming Stadium: Jonah Field at War Memorial Stadium

Attendance: 17765

SCORE BY QUARTERS

Team	1st	2nd	3rd	4th	Total
San Jose St.	2	17	7	7	33
Wyoming	3	7	6	0	16

SCORING SUMMARY

Qtr	Time	Scoring Play	V-H
1st	11:41	WYO - #46 J.Hoyland 42 yd FG, 7-37, 02:03	0-3
1st	07:45	SJS - SAFETY, 00:09	2-3
2nd	11:34	SJS - #49 T.Schive 40 yd FG, 9-57, 03:52	5-3
2nd	06:39	SJS - #86 S.Loving-Black 8 yd pass from #2 C.Cordeiro (#49 T.Schive kick), 4-60, 01:26	12-3
2nd	05:11	WYO - #11 W. Wieland 38 yd pass from #6 A. Peasley (#46 J. Hoyland kick), 4-49, 01:22	12-10
2nd	00:16	SJS - #2 C.Cordeiro 1 yd rush (#49 T.Schive kick), 10-75, 04:55	19-10
3rd	13:43	SJS - #32 K.Robinson 1 yd rush (#49 T.Schive kick), 2-27, 00:35	26-10
3rd	08:02	WYO - #80 P.Christensen 13 yd pass from #6 A.Peasley (#30 D.McNeely rush failed), 4-80, 01:40	26-16
4th	06:12	SJS - #2 C.Cordeiro 18 yd rush (#49 T.Schive kick), 10-80, 05:53	33-16

TIME DETAILS

Kickoff time: 05:31 PM End of Game: 09:16 PM Total elapsed: 03:44

OFFICIALS

Referee: Timothy Davis Umpire: Rico Orsot Linesman: Henrietta Powell Line judge: Steve Hoslett Back judge: Robert Lewis Field judge: Eric McNally Side judge: Keith Claiborne Center judge: Kevin Kiley Replay Official: Bill Scott

WEATHER

Weather: Rain



Date: Oct 01, 2022 Site: Laramie, Wyoming Stadium: Jonah Field at War Memorial Stadium Attendance: 17765

FULL GAME

SAN JOSE ST.

RUSHING		No.	Gain	Loss	Net	TD	Lg	Avg
Kairee Robinson		20	102	0	102	1	17	5.1
Chevan Cordeiro		11	45	21	24	2	18	2.2
Kenyon Sims		4	16	0	16	0	7	4.0
Walker Eget		1	1	0	1	0	1	1.0
Shamar Garrett		3	3	4	-1	0	2	-0.3
	Totals:	39	167	25	142	3	18	3.6
PASSING		C-A-I		Yds	TD	Lon	g :	Sack
Chevan Cordeiro		21	-37-0	314	1	52	2	2
	Totals:	21	-37-0	314	1	52	!	2

RECEIVING			TAR	No.	Yards	s YA	AC	TD	Long	
Elijah Cooks			11	8	177	7	O.	0	52	
Charles Ross			8	6	66	4	4	0	20	
Justin Lockhart			6	2	27	4	4	0	21	
Dominick Mazotti			4	2	15		1	0	9	
Jermaine Braddock			1	1	16	-	1	0	16	
Skylar Loving-Black			1	1	8	2	2	1	8	
Kairee Robinson			2	1	5		5	0	5	
Sam Olson			1	0	0	()	0	0	
Branden Alvarez			1	0	0	()	0	0	
	Tot	als:	35	21	314	8	7	1	52	
PUNTING			No.	Yds	Avg	Lo	ng	In20	тв	
Travis Benham			5	206	41.2	5	4	1	1	
	Tot	Totals:		206	41.2	5	4	1	1	
RETURNS	Puni		t	ı	Kickof	f		Inter	cept	
	No	Yds	s Lg	No	Yds	Lg	No	Yo	ls Lg	
Nehemiah Shelton	1	5	5	0	0	0	0	C	0	
Shamar Garrett	0	0	0	2	49	27	0	C	0	
Cade Hall	0	0	0	0	0	0	1	C	0	
Totals:	1	5	5	2	49	27		0	0 0	
FIELD GOALS			Qtr	Ti	me	Dist	i	Re	sult	
Taren Schive			1st	02	02:41			MIS	SED	
Taren Schive			2nd	11	:34	40		GC	OOD	
Taren Schive			3rd	09	:42	29		MIS	SED	
KICKOFFS			No.	Ya	rds	Avg		тв	ОВ	
Taren Schive			6	3	38	56.3	3	2	1	
ALL-PURPOSE			Rush	Rc	v KF	P	R	IR	Total	
Elijah Cooks			0	17	7 0	C)	0	177	
Kairee Robinson				5	0	C)	0	107	
Charles Ross			0	66	0	C)	0	66	
Shamar Garrett		_	-1	0	49	C)	0	48	
FUMBLES										

San Jose St. - Chevan Cordeiro 1-0 Wyoming - None

WYOMING

RUSHING	RUSHING		Gair	1	Loss	Ne	ŧ	TD	L	3	Avg
Andrew Peasley		7	93		19	74	1	0	6	1	10.6
Titus Swen		17	63		2	61	61		9)	3.6
Dawaiian McNeely	/IcNeely		5		0	5		0	2	2	1.2
D.Q. James		2	6		3	3		0	6	;	1.5
Jayden Clemons		1	0		0	0		0	C)	0.0
7	Totals:	31	167		24	14	3	0	6	1	4.6
PASSING		C.	-A-I	1	Yds	TD)	Lo	ng	5	Back
Andrew Peasley		6-2	20-1		85	2	3		38		2
Jayden Clemons		2-	2-2-0		25	0		2	:5		0
	Totals:	8-2	8-22-1		110	2		3	8		2
RECEIVING		TA	R N	ο.	Yard	sk	Y	AC	TD	L	ong
Wyatt Wieland		6	2	2	44		(0	1		38
Treyton Welch		2	2	2	25	,	1	8	0		21
Parker Christensen		3	2	2	16	;	4	4	1		13
Joshua Cobbs		6		1	25	,	(0	0		25
Jackson Marcotte		1	-	1	0		0		0		0
Caleb Driskill		1	()	0		0		0		0
Alex Brown		1	()	0		(0	0		0
Titus Swen		2	()	0		(0	0		0
	Totals:	22	2 8	3	110	0	2	2	2		38

PUNTING		No.	Yds	Avg	Lo	ng	In20	ТВ	
Clayton Stewart			6	311	51.8	6	7	3	2
	Totals:		6	311	51.8	6	7	3	2
RETURNS	Pun			Kickof				Intercept	
	No	Yds	Lg	No	Yds	Lg	No	Yds	Lg
Wyatt Wieland	0	0	0	1	22	22	0	0	0
Micah Young	0	0	0	1	10	10	0	0	0
Totals:	0	0	0	2	32	22	0	0	0

FIELD GOALS	Qtr	Time	Dist	Result	
John Hoyland	1st	11:41	42	GOOD	

KICKOFFS	No.	Yards		Avg	ТВ	ОВ
John Hoyland	5	332		66.4	2	0
ALL-PURPOSE	Rush	Rcv	KR	PR	IR	Total
Andrew Peasley	74	0	0	0	0	74
Wyatt Wieland	0	44	22	0	0	66
Titus Swen	61	0	0	0	0	61
Joshua Cobbs	0	25	0	0	0	25



Date: Oct 01, 2022 Site: Laramie, Wyoming Stadium: Jonah Field at War Memorial Stadium Attendance: 17765

FULL GAME	SJS	WYO
FIRST DOWNS	25	10
Rushing	7	4
Passing	14	6
Penalty	4	0
NET YARDS RUSHING	142	143
Rushing Attempts	39	31
Average Per Rush	3.6	4.6
Rushing Touchdowns	3	0
Yards Gained Rushing	167	167
Yards Lost Rushing	25	24
NET YARDS PASSING	314	110
Completions-Attempts-Int	21-37-0	8-22-1
Average Per Attempt	8.5	5.0
Average Per Completion	15.0	13.8
Passing Touchdowns	1	2
TOTAL OFFENSE YARDS	456	253
Total offense plays	76	53
Average Gain Per Play	6.0	4.8
Fumbles: Number-Lost	1-0	0-0
Penalties: Number-Yards	5-40	5-53
PUNTS-YARDS	5-206	6-311
Average Yards Per Punt	41.2	51.8
Net Yards Per Punt	37.2	44.3
Inside 20	1	3
50+ Yards	1	3
Touchbacks	1	2
Fair catch	1	1
KICKOFF-YARDS	6-338	5-332
Average Yards Per Kickoff	56.3	66.4
Net Yards Per Kickoff	35	42.4
Touchbacks	2	2
Fair Catch Yards	22	21
Punt returns: Number-Yards-TD	1-5-0	0-0-0
Average Per Return	5.0	0.0
Kickoff returns: Number-Yds-TD	2-49-0	2-32-0
Average Per Return	24.5	16.0
Interceptions: Number-Yds-TD Fumble Returns: Number-Yds-TD	1-0-0	0-0-0
	0-0-0	0-0-0
Miscellaneous Yards	0	0
Possession Time	36:52	23:08
1st Quarter	10:33	04:27
2nd Quarter	09:47	05:13
3rd Quarter	06:29	08:31
4th Quarter	10:03	04:57
Third-Down Conversions	6-15	5-14
Fourth-Down Conversions	1-1	1-2
Red-Zone Scores-Chances	5-7	1-1
Touchdowns	4-7	1-1
Field goals	1-7	0-1
Sacks By: Number-Yards	2-19	2-21
PAT Kicks	4-4	1-1
2Pts Conversions	0-0	0-1
Field Goals	1-3	1-1
Points off Turnover	7	0



Date: Oct 07, 2022 Site: San Jose, California Stadium: CEFCU Stadium - Home of the Spartans Attendance: 16669

SCORE BY QUARTERS

Team	1st	2nd	3rd	4th	Total
UNLV	0	0	7	0	7
San Jose St.	7	16	10	7	40

SCORING SUMMARY

Qtr	Time	Scoring Play	V-H
1st	07:27	SJSU - #32 K.Robinson 9 yd rush (#49 T.Schive kick), 12-76, 05:27	0-7
2nd	13:09	SJSU - #2 C.Cordeiro 10 yd rush (#49 T.Schive kick), 12-80, 05:34	0-14
2nd	12:13	SJSU - #2 C.Cordeiro 15 yd rush (#49 T.Schive kick missed), 1-15, 00:08	0-20
2nd	01:34	SJSU - #49 T.Schive 43 yd FG, 10-73, 05:01	0-23
3rd	11:50	SJSU - #49 T.Schive 25 yd FG, 7-54, 03:06	0-26
3rd	08:09	SJSU - #81 D.Mazotti 22 yd pass from #2 C.Cordeiro (#49 T.Schive kick), 3-62, 01:28	0-33
3rd	02:52	UNLV - #0 S.McKie 14 yd pass from #7 C.Friel (#32 D.Gutierrez kick), 9-71, 05:17	7-33
4th	09:28	SJSU - #4 E.Cooks 20 yd pass from #2 C.Cordeiro (#49 T.Schive kick), 7-60, 04:31	7-40

TIME DETAILS

Kickoff time: 07:32 PM End of Game: 10:40 PM Total elapsed: 03:07

OFFICIALS

Referee: Tuta Salaam Umpire: Bill Bishop Linesman: Matt Burks Line judge: Kelly Deterding Back judge: Chris Alston Field judge: Rich Almeroth Side judge: Jason Ledet Center judge: Dan Scanlan Replay Official: Jack McDonald

WEATHER

Weather: Sunny 75 F Wind: North West 8 mph



Date: Oct 07, 2022 Site: San Jose, California Stadium: CEFCU Stadium - Home of the Spartans Attendance: 16669

FULL GAME

UNLV

RUSHING	No.	Gain	Loss	Net	TD	Lg	Avg
Aidan Robbins	13	61	6	55	0	27	4.2
Courtney Reese	8	21	3	18	0	7	2.2
Harrison Bailey	1	8	0	8	0	8	8.0
Doug Brumfield	2	3	8	-5	0	3	-2.5
Cameron Friel	3	0	24	-24	0	0	-8.0
Totals:	27	93	41	52	0	27	1.9

PASSING	C-A	\-l	Yds	TD	L	ong	Sack
Cameron Friel	15-2	2-0	153	1		38	2
Doug Brumfield	1-6	-0	8	0		8	1
Totals	: 16-2	8-0	161	1		38	3
RECEIVING	TAR	No.	Yard	ls Y	AC	TD	Long
Ricky White	6	4	26		14	0	18
Senika McKie	6	3	55		0	1	38
Aidan Robbins	4	3	27		24	0	11
Nick Williams	5	3	25		0	0	16
Shelton Zeon III	2	1	14		10	0	14
Kaleo Ballungay	1	1	10		12	0	10
Courtney Reese	3	1	4		0	0	4
Zyell Griffin	1	0	0		0	0	0
Totals	s: 28	16	161		60	1	38

PUNTING	No.	Yds	Avg	Long	In20	ТВ
Marshall Nichols	7	304	43.4	54	1	1
Totals:	7	304	43.4	54	1	1

RETURNS	Punt		Kickoff			Intercept			
	No	Yds	Lg	No	Yds	Lg	No	Yds	Lg
Courtney Reese	0	0	0	2	30	20	0	0	0
Kue Olotoa	0	0	0	1	8	8	0	0	0
Totals:	0	0	0	3	38	20	0	0	0
FIELD GOALS	•	•	Qtr	Т	ime	Dis	st	Resi	ult

KICKOFFS	No.	Yard	s	Avg	ТВ	ОВ
Ryan O'Hara	2	105		52.5	0	0
ALL-PURPOSE	Rush	Rcv	KR	PR	IR	Total
Aidan Robbins	55	27	0	0	0	82
Senika McKie	0	55	0	0	0	55
Courtney Reese	18	4	30	0	0	52
Ricky White	0	26	0	0	0	26
FUMBLES	•			•		

UNLV - Cameron Friel 1-1 San Jose St. - None

SAN JOSE ST.

RUSHING		No.	Gain	Loss	Net	TD	Lg	Avg
Chevan Cordeiro		14	132	23	109	2	36	7.8
Kairee Robinson		9	61	0	61	1	17	6.8
Kenyon Sims		4	20	0	20	0	8	5.0
Shamar Garrett		4	9	0	9	0	4	2.2
Camdan McWright		3	6	0	6	0	4	2.0
TEAM		2	0	2	-2	0	0	-1.0
	Totals:	36	228	25	203	3	36	5.6
PASSING		C	-A-I	Yds	TD	Lon	g	Sack
Chevan Cordeiro		18	-27-0	230	2	36	i	4
	Totals:	18	-27-0	230	2	36	i	4

RECEIVING			TAR	No.	Yards	Y	C	TD	Long
Dominick Mazotti			8	7	100	2	7	1	36
Elijah Cooks			4	3	41	(9	1	20
Justin Lockhart			3	2	37	4	1	0	21
Malikhi Miller			2	2	10	1	0	0	6
Shamar Garrett			2	1	27	3	2	0	27
Jermaine Braddock			1	1	9	1	2	0	9
Skylar Loving-Black			2	1	6	-	I	0	6
Kairee Robinson			2	1	0	3	3	0	0
Charles Ross			3	0	0	()	0	0
	Tot	als:	27	18	230	9	8	2	36
PUNTING			No.	Yds	Avg	Lo	ng	In20	ТВ
Travis Benham			2	58	29.0	3	5	1	0
Alex Weir			1	45	45.0	4	5	0	0
	Totals:		3	103	34.3	4	5	1	0
RETURNS		Pun	t	ı	Kickoff		Inter		cept
	No	Yds	Lg	No	Yds	Lg	No	Yd	s Lg
Shamar Garrett	1	0	0	1	32	32	0	0	0
Charles Rogers	0	0	0	1	13	13	0	0	0
Totals:	1	0	0	2	45	32	0	0	0
FIELD GOALS			Qtr	Т	ime	Di	st	Re	esult
Taren Schive			2nd	0	1:34	4	3	G	OOD
			3rd 11:50		2	5	G	OOD	
Taren Schive			Old	1 .					
Taren Schive KICKOFFS			No.		rds	Avg		ТВ	ОВ
				Ya		Avg		TB 0	OB
KICKOFFS			No.	Ya 3	rds 88	48.5	5		
KICKOFFS Taren Schive			No.	Ya 3	rds 88	48.5	R	0	0
KICKOFFS Taren Schive ALL-PURPOSE			No. 8 Rush	Ya 30 Rc	rds 88 KR	48.5 P I	R	0 IR	0 Total
KICKOFFS Taren Schive ALL-PURPOSE Chevan Cordeiro			No. 8 Rush	Ya 38 Rc 0	rds 88 V KR 0 0	48.5 P I	; R	0 IR	0 Total 109



FULL GAME	UNLV	SJSU
FIRST DOWNS	13	24
Rushing	4	11
Passing	8	11
Penalty	1	2
NET YARDS RUSHING	52	203
Rushing Attempts	27	36
Average Per Rush	1.9	5.6
Rushing Touchdowns	0	3
Yards Gained Rushing	93	228
Yards Lost Rushing	41	25
NET YARDS PASSING	161	230
Completions-Attempts-Int	16-28-0	18-27-0
Average Per Attempt	5.8	8.5
Average Per Completion	10.1	12.8
Passing Touchdowns	1	2
TOTAL OFFENSE YARDS	213	433
Total offense plays	55	63
Average Gain Per Play	3.9	6.9
Fumbles: Number-Lost	1-1	0-0
Penalties: Number-Yards	6-55	3-40
PUNTS-YARDS	7-304	3-103
Average Yards Per Punt	43.4	34.3
Net Yards Per Punt	40.6	34.3
Inside 20	1	1
50+ Yards	1	0
Touchbacks	1	0
Fair catch	3	2
KICKOFF-YARDS	2-105	8-388
Average Yards Per Kickoff	52.5	48.5
Net Yards Per Kickoff	30	41.4
Touchbacks	0	0
Fair Catch Yards	0	19
Punt returns: Number-Yards-TD	0-0-0	1-0-0
Average Per Return	0.0	0.0
Kickoff returns: Number-Yds-TD	3-38-0	2-45-0
Average Per Return	12.7	22.5
Interceptions: Number-Yds-TD	0-0-0	0-0-0
Fumble Returns: Number-Yds-TD	0-0-0	0-0-0
Miscellaneous Yards	0	0
Possession Time	27:12	32:48
1st Quarter	04:29	10:31
2nd Quarter	07:14	07:46
3rd Quarter	07:30	07:30
4th Quarter	07:59	07:01
Third-Down Conversions	4-12	5-10
Fourth-Down Conversions	0-1	0-0
Red-Zone Scores-Chances	1-2	6-6
Touchdowns	1-2	4-6
Field goals	0-2	2-6
Sacks By: Number-Yards	4-23	3-20
PAT Kicks	1-1	4-5
2Pts Conversions	0-0	0-0
Field Goals	0-0	2-2
Points off Turnover	0	6
TOTAL OF TUTTOVOL	U	U



Date: Oct 15, 2022 Site: Fresno, California Stadium: Valley Children's Stadium Attendance: 41031

SCORE BY QUARTERS

Team	1st	2nd	3rd	4th	Total
San Jose St.	0	10	0	0	10
Fresno St.	0	7	7	3	17

SCORING SUMMARY

Qtr	Time	Scoring Play	V-H
2nd	05:34	SJSU - #49 T.Schive 24 yd FG, 11-59, 04:04	3-0
2nd	01:57	FS - #7 J.Mims 6 yd rush (#48 A.Montano kick), 8-74, 03:37	3-7
2nd	00:15	SJSU - #4 E.Cooks 32 yd pass from #2 C.Cordeiro (#49 T.Schive kick), 1-32, 00:15	10-7
3rd	01:09	FS - #1 N.Remigio 7 yd pass from #10 L.Fife (#48 A.Montano kick), 9-80, 04:23	10-14
4th	00:10	FS - #48 A.Montano 28 yd FG, 4-5, 01:42	10-17

TIME DETAILS

Kickoff time: 07:50 PM End of Game: 11:39 PM Total elapsed: 03:48

OFFICIALS

Referee: Christian Watson Umpire: John Schindler Linesman: Bret Bascue Line judge: Justin Gragg Back judge: Robert Lynn Field judge: Matt Binford Side judge: Danny Hoeft Center judge: Scott Johnson

WEATHER

Weather: Clear 80 F Wind: North West 8 mph



Date: Oct 15, 2022 Site: Fresno, California Stadium: Valley Children's Stadium Attendance: 41031

FULL GAME

SAN JOSE ST.

RUSHING	No.	Gain	Loss	Net	TD	Lg	Avg
Kairee Robinson	12	43	3	40	0	12	3.3
Shamar Garrett	1	5	0	5	0	5	5.0
Chevan Cordeiro	10	32	45	-13	0	19	-1.3
Totals:	23	80	48	32	0	19	1.4

PASSING			C-A	- I	Yds	Т	D	Lo	ong	S	ack
Chevan Cordeiro			22-4	5-1	302		1		39		5
Walker Eget			0-1-	-0	0 0		0		0		0
	Tot	als:	22-4	6-1	302		1	;	39		5
RECEIVING			TAR	No.	Yard	s	YA	C	TD	L	ong
Elijah Cooks			14	6	134		7	,	1		39
Jermaine Braddock			7	4	52		1	5	0		26
Kairee Robinson			5	4	6		1	7	0		8
Justin Lockhart			7	3	42		ç)	0		28
Dominick Mazotti			4	2	27		3	3	0		14
Terence Loville			2	1	26		18	8	0		26
Shamar Garrett			3	1	8		1	1	0		8
Malikhi Miller			2	1	7		2	2	0		7
Sam Olson			2	0	0	0)	0		0
	Tot	als:	46	22	302)	82		1		39
PUNTING			No.	Yds	Avg		Lor	ng	In20	0	ТВ
Alex Weir			8	376	47.0)	55	5	2		1
Travis Benham			1	43	43.0		43		0		1
	Tot	als:	9	419	46.6		55		2		2
RETURNS		Pun	t		Kickoff		ff		Interce		ot
	No	Yds	. Lg	No	Yds	L	.g	No	Yo	ls	Lg
Shamar Garrett	0	0	0	2	23	1	14	0	0)	0
Nehemiah Shelton	0	0	0	0	0		0	1	2	3	23
				-							
Totals:	0	0	0	2	23	1	14	1	2	3	23
Totals: FIELD GOALS	0	0	0 Qtr		23 ime	1	14 Dist	1	- 1	3 su	
	0	0	1 -	Т	1 -	1		1	Re	- 1	lt
FIELD GOALS	0	0	Qtr	0:	ime	1	Dist	1	Re	su DO	l t
FIELD GOALS Taren Schive	0	0	Qtr 2nd	09 13	ime 5:34		Dist 24	1	Re	SSE	l t
FIELD GOALS Taren Schive Taren Schive	0	0	Qtr 2nd 4th	0: 1: Ya	ime 5:34 2:29	,	Dist 24 32		GC MIS	SSE	D D
FIELD GOALS Taren Schive Taren Schive KICKOFFS	0	0	Qtr 2nd 4th No.	1: Ya	5:34 2:29 ards	3	Dist 24 32 Avg		GC MIS	DO SSE	D D D OB
FIELD GOALS Taren Schive Taren Schive KICKOFFS Taren Schive	0	0	Qtr 2nd 4th No.	1: Ya	5:34 2:29 ards 93	- L - 3 - 3	24 32 Avg	3	GC MIS TB	SSE T	It D D D OB 0
FIELD GOALS Taren Schive Taren Schive KICKOFFS Taren Schive ALL-PURPOSE	0	0	Qtr 2nd 4th No. 3	T Of Of The second of the seco	5:34 2:29 ards 93 cv KI	333	24 32 Avg 31.0	R	GC MIS TB 0 IR	SSE To	D D D D D D D D D D D D D D D D D D D
FIELD GOALS Taren Schive Taren Schive KICKOFFS Taren Schive ALL-PURPOSE Elijah Cooks	0	0	Qtr 2nd 4th No. 3 Rush 0	T	ime 5:34 2:29 ards 93 cv KI 34 0 2 0	3	24 32 Avg 31.0	R	GC MIS TB 0 IR 0	DO SSE	DDDDBOtal

FUMBLES

San Jose St. - None

Fresno St. - Logan Fife 2-1, Raymond Pauwels 1-1

FRESNO ST.

RUSHING		No.	Gain	Loss	Net	TD	Lg	Avg
Jordan Mims		18	73	2	71	1	22	3.9
Malik Sherrod		9	42	1	41	0	15	4.6
Jalen Moreno-Cropper		1	4	0	4	0	4	4.0
TEAM		1	0	0	0	0	0	0.0
Nikko Remigio		1	0	2	-2	0	0	-2.0
Logan Fife		6	4	20	-16	0	4	-2.7
	Totals:	36	123	25	98	1	22	2.7
PASSING		С	-A-I	Yds	TD	Lon	g	Sack
Logan Fife	•	24	-32-1	236	1	24		3
_	Totals:	24	-32-1	236	1	24		3

RECEIVING	TAR	No.	Yards	YAC	TD	Long
Jalen Moreno-Cropper	9	7	46	11	0	17
Nikko Remigio	6	6	54	15	1	22
Zane Pope	5	4	55	22	0	24
Erik Brooks	5	3	35	5	0	22
Tre Watson	5	2	31	19	0	17
Jordan Mims	1	1	9	0	0	9
Raymond Pauwels	1	1	6	-5	0	6
Totals:	32	24	236	67	1	24

PUNTING	No.	Yds	Avg	Long	In20	ТВ
Carson King	7	318	45.4	64	1	1
Totals:	7	318	45.4	64	1	1

RETURNS	Pun			Kickoff		f	Intercept		
	No	Yds	Lg	No	Yds	Lg	No	Yds	Lg
Nikko Remigio	1	0	0	1	25	25	0	0	0
Bralyn Lux	0	0	0	0	0	0	1	0	0
Totals:	1	0	0	1	25	25	1	0	0
FIELD GOALS		•	Qtr	Т	ime	Di	st	Resi	ult
Abraham Montano			4th	0	0:10	28	3	GOO	DD

KICKOFFS	No.	Yard	s	Avg	ТВ	ОВ
Dylan Lynch	4	235		58.8	1	0
ALL-PURPOSE	Rush	Rcv	KR	PR	IR	Total
Jordan Mims	71	9	0	0	0	80
Nikko Remigio	-2	54	25	0	0	77
Zane Pope	0	55	0	0	0	55
Jalen Moreno-Cropper	4	46	0	0	0	50



Date: Oct 15, 2022 Site: Fresno, California Stadium: Valley Children's Stadium Attendance: 41031

FULL GAME	SJSU	FS
FIRST DOWNS	18	18
Rushing	5	6
Passing	11	10
Penalty	2	2
NET YARDS RUSHING	32	98
Rushing Attempts	23	36
Average Per Rush	1.4	2.7
Rushing Touchdowns	0	1
Yards Gained Rushing	80	123
Yards Lost Rushing	48	25
NET YARDS PASSING	302	236
Completions-Attempts-Int	22-46-1	24-32-1
Average Per Attempt	6.6	7.4
Average Per Completion	13.7	9.8
Passing Touchdowns	1	1
TOTAL OFFENSE YARDS	334	334
Total offense plays	69	68
Average Gain Per Play	4.8	4.9
Fumbles: Number-Lost	0-0	3-2
Penalties: Number-Yards	7-75	4-40
PUNTS-YARDS	9-419	7-318
Average Yards Per Punt	46.6	45.4
Net Yards Per Punt	42.1	42.6
Inside 20	2	1
50+ Yards	3	2
Touchbacks	2	1
Fair catch	5	3
KICKOFF-YARDS	3-93	4-235
Average Yards Per Kickoff	31.0	58.8
Net Yards Per Kickoff	22.7	46.8
Touchbacks	0	1
Fair Catch Yards	0	10
Punt returns: Number-Yards-TD	0-0-0	1-0-0
Average Per Return	0.0	0.0
Kickoff returns: Number-Yds-TD	2-23-0	1-25-0
Average Per Return	11.5	25.0
nterceptions: Number-Yds-TD	1-23-0	1-0-0
Fumble Returns: Number-Yds-TD	1-13-0	0-0-0
Miscellaneous Yards	0	0
Possession Time	26:45	29:33
1st Quarter	05:33	05:45
2nd Quarter	07:24	07:36
3rd Quarter	07:49	07:11
4th Quarter	05:59	09:01
Third-Down Conversions	3-15	3-12
Fourth-Down Conversions	0-1	0-1
Red-Zone Scores-Chances	1-3	3-3
Touchdowns	0-3	2-3
	1-3	2-3 1-3
Field goals	3-8	1-3 5-45
Sacks By: Number-Yards		
PAT Kicks	1-1	2-2
Pts Conversions	0-0	0-0
Field Goals	1-2	1-1
Points off Turnover	10	0



Date: Oct 29, 2022 Site: San Jose, California Stadium: CEFCU Stadium - Home of the Spartans Attendance: 17118

SCORE BY QUARTERS

Team	1st	2nd	3rd	4th	Total
Nevada	7	7	7	7	28
San Jose St.	0	7	14	14	35

SCORING SUMMARY

Qtr	Time	Scoring Play	V-H
1st	05:16	NEV - #35 T.Taua 1 yd rush (#18 M.Killam kick), 7-21, 03:22	7-0
2nd	14:55	SJSU - #81 D.Mazotti 10 yd pass from #2 C.Cordeiro (#49 T.Schive kick), 12-83, 05:15	7-7
2nd	08:26	NEV - #35 T.Taua 23 yd rush (#18 M.Killam kick), 10-80, 04:03	14-7
3rd	12:58	NEV - #4 B.Casteel 53 yd pass from #1 S.Illingworth (#18 M.Killam kick), 5-65, 02:02	21-7
3rd	09:55	SJSU - #2 C.Cordeiro 2 yd rush (#49 T.Schive kick), 7-75, 03:03	21-14
3rd	03:32	SJSU - #24 S.Garrett 14 yd pass from #2 C.Cordeiro (#49 T.Schive kick), 12-72, 05:02	21-21
4th	12:41	NEV - #35 T.Taua 5 yd rush (#18 M.Killam kick), 12-75, 05:51	28-21
4th	06:29	SJSU - #32 K.Robinson 2 yd rush (#49 T.Schive kick), 12-75, 06:12	28-28
4th	01:10	SJSU - #32 K.Robinson 5 yd rush (#49 T.Schive kick), 6-42, 03:05	28-35

TIME DETAILS

Kickoff time: 07:41 PM End of Game: 11:11 PM Total elapsed: 03:29

OFFICIALS

Referee: Jon Noli Umpire: Rod Tucker Linesman: Tony Wright Line judge: John Kilmer Back judge: Dave Baldwin Field judge: Brendon Barnes Side judge: Duane Moku Center judge: Chris Booker Replay Official: Clair Gausman

WEATHER

Weather: Clear 61 F Wind: North West 10 mph



Date: Oct 29, 2022 Site: San Jose, California Stadium: CEFCU Stadium - Home of the Spartans Attendance: 17118

FULL GAME

NEVADA

RUSHING	No.	Gain	Loss	Net	TD	Lg	Avg
Toa Taua	23	80	5	75	3	23	3.3
Wesley Kommer	1	1	0	1	0	1	1.0
Shane Illingworth	14	30	36	-6	0	12	-0.4
Totals:	38	111	41	70	3	23	1.8

PASSING	C-A	C-A-I		TD	L	ong	Sack
Shane Illingworth	18-2	18-29-1		1		53	8
Totals	18-2	18-29-1		1	1		8
RECEIVING	TAR	No.	Yard	ls \	'AC	TD	Long
Dalevon Campbell	10	8	79		38	0	20
BJ Casteel	9	7	149)	26	1	53
Toa Taua	3	2	-3		1	0	0
Spencer Curtis	3	1	-2		0	0	0
Jacob Munro	1	0	0		0	0	0
Wesley Kommer	1	0	0		0	0	0
Carlton Brown	1	0	0		0	0	0
Totals	28	18	223	3	65	1	53

PUNTING	No.	Yds	Avg	Long	In20	ТВ
Harry Webster	6	199	33.2	37	1	0
Totals:	6	199	33.2	37	1	0

RETURNS	Punt		Kickoff			Intercept			
	No	Yds	Lg	No	Yds	Lg	No	Yds	Lg
Bentlee Sanders	0	0	0	3	45	20	0	0	0
Totals:	0	0	0	3	45	20	0	0	0

FIELD GOALS	Qtr	Time		Dist	R	esult
KICKOFFS	No.	Yard	s .	Avg	TB	ОВ
Matthew Killam	5	303		60.6	3	0
ALL-PURPOSE	Rush	Rcv	KR PR		IR	Total
BJ Casteel	0	149	0	0	0	149
Dalevon Campbell	0	79	0	0	0	79
Toa Taua	75	-3	0	0	0	72
Bentlee Sanders	0	0	45	0	0	45

FUMBLES

Nevada - Shane Illingworth 1-0

San Jose St. - Chevan Cordeiro 1-1, Jermaine Braddock 1-0

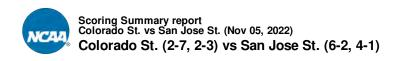
SAN JOSE ST.

RUSHING			No.	G	ain	Loss	١	Vet	TD	Lç	j	Avg
Kairee Robinson			11	4	14	4	١.	40	2	12	2	3.6
Shamar Garrett			2		0	1		-1	0	0		-0.5
TEAM			2		0	4		-4	0	0		-2.0
Chevan Cordeiro			14	2	26	36	-	-10	1	10)	-0.7
	Tota	ls:	29	7	70	45	1:	25	3	12	2	0.9
PASSING			С	C-A-I		Yds	1	ΓD	Lo	ng	S	ack
Chevan Cordeiro			33-	33-45-0		340		2	2 26			5
	Tot	als:	33-	-45	-0	340		2	2	26		5
RECEIVING			TAF	R	No.	Yard	sk	YA	AC	TD	L	ong
Elijah Cooks			11		8	79		1	8	0		17
Justin Lockhart			12		6	91		1	9	0		26
Jermaine Braddock			6		6	58		1	1	0		24
Dominick Mazotti			6		5	44		1	4	1		13
Kairee Robinson			3		3	19		2	7	0		9
Sam Olson			4		2	21		6	3	0		13
Shamar Garrett			1		1	14		1	1	1		14
Isaiah Hamilton			1		1	8		5	5	0		8
Nick Nash			1		1	6		()	0		6
Tyler Ostrom			0		0	0		()	0		0
	Tot	als:	45		33	340)	10	01	2		26
PUNTING			No.		Yds	Ανς	ı	Lo	ng	In20)	ТВ
Alex Weir			2		94	47.0)	5	7	1		1
Travis Benham			1		43	43.0)	4	3	0		1
	Tot	als:	3	١.	137	45.	7	5	7	1		2
RETURNS		Pui	nt			Kicko	ff		I	nter	ce	pt
	No	Yd	s L	g	No	Yds		Lg	No	Yd	s	Lg
Shamar Garrett	0	0	0)	1	16		16	0	0	1	0
Alii Matau	0	0	0)	0	0		0	1	1		1
Totals:	0	0	0)	1	16	'	16	1	1		1
FIELD GOALS			Qt	r	T	ime		Dis	st	Re	esi	ılt
KICKOFFS			No	٠.	Ya	ırds		Avg		ТВ		ОВ
Taren Schive			6		3	58	;	59.7	7	2		1
ALL-PURPOSE			Rus	sh	Ro	v K	R	PI	R	IR	Т	otal
Justin Lockhart			0)	9	1 ()	0)	0		91
Elijah Cooks			0)	79	9 ()	0)	0		79
Kairee Robinson			40	0	19	9 ()	C)	0		59
Jermaine Braddock			0)	58	8 ()	0)	0		58



FULL GAME	NEV	SJSU
FIRST DOWNS	19	29
Rushing	6	3
Passing	9	20
Penalty	4	6
NET YARDS RUSHING	70	25
Rushing Attempts	38	29
Average Per Rush	1.8	0.9
Rushing Touchdowns	3	3
Yards Gained Rushing	111	70
Yards Lost Rushing	41	45
NET YARDS PASSING	223	340
Completions-Attempts-Int	18-29-1	33-45-0
Average Per Attempt	7.7	7.6
Average Per Completion	12.4	10.3
Passing Touchdowns	1	2
TOTAL OFFENSE YARDS	293	365
Total offense plays	67	74
Average Gain Per Play	4.4	4.9
Fumbles: Number-Lost	1-0	2-1
Penalties: Number-Yards	11-114	7-71
PUNTS-YARDS	6-199	3-137
Average Yards Per Punt	33.2	45.7
Net Yards Per Punt	33.2	32.3
Inside 20	1	1
50+ Yards	0	1
Touchbacks	0	2
Fair catch	4	_ 1
KICKOFF-YARDS	5-303	6-358
Average Yards Per Kickoff	60.6	59.7
Net Yards Per Kickoff	38.6	39.5
Touchbacks	3	2
Fair Catch Yards	19	0
Punt returns: Number-Yards-TD	0-0-0	0-0-0
Average Per Return	0.0	0.0
Kickoff returns: Number-Yds-TD	3-45-0	1-16-0
Average Per Return	15.0	16.0
nterceptions: Number-Yds-TD	0-0-0	1-1-0
Fumble Returns: Number-Yds-TD	0-0-0	0-0-0
Miscellaneous Yards	0	0
Possession Time	27:00	33:00
1st Quarter	05:49	09:11
2nd Quarter	09:06	05:54
3rd Quarter	06:55	08:05
4th Quarter	05:10	09:50
Third-Down Conversions	8-17	5-12
Fourth-Down Conversions	0-17 1-1	2-3
Red-Zone Scores-Chances	3-3	2-3 5-5
Touchdowns	3-3	5-5 5-5
Field goals	0-3	0-5
Sacks By: Number-Yards	5-32	8-36
PAT Kicks	4-4	5-5
2Pts Conversions	0-0	0-0
Field Goals	0-0	0-0
Points off Turnover	0	0





Date: Nov 05, 2022 Site: San Jose, California Stadium: CEFCU Stadium - Home of the Spartans Attendance: 16382

SCORE BY QUARTERS

Team	1st	2nd	3rd	4th	Total
Colorado St.	7	3	0	6	16
San Jose St.	0	7	7	14	28

SCORING SUMMARY

Qtr	Time	Scoring Play	V-H
1st	13:43	CSU - #25 A.Morrow 56 yd rush (#98 M.Boyle kick), 3-75, 01:17	7-0
2nd	09:07	SJSU - #81 D.Mazotti 2 yd pass from #2 C.Cordeiro (#49 T.Schive kick), 11-44, 04:00	7-7
2nd	03:27	CSU - #98 M.Boyle 26 yd FG, 11-71, 05:35	10-7
3rd	10:51	SJSU - #32 K.Robinson 5 yd rush (#49 T.Schive kick), 9-75, 04:09	10-14
4th	13:46	SJSU - #4 E.Cooks 35 yd pass from #2 C.Cordeiro (#49 T.Schive kick), 2-54, 00:32	10-21
4th	04:21	CSU - #14 T.Horton 40 yd pass from #15 J.Stratton (#14 T.Horton pass from #15 J.Stratton failed), 6-64, 03:24	16-21
4th	02:22	SJSU - #32 K.Robinson 1 yd rush (#49 T.Schive kick), 6-86, 01:55	16-28

TIME DETAILS

Kickoff time: 07:36 PM End of Game: 11:02 PM Total elapsed: 03:25

OFFICIALS

Referee: Mike Cuttone Umpire: Ian Malepeai Linesman: Greg Downum Line judge: Carlos Owens Back judge: Michael Aaronian Field judge: Trey Castleberry Side judge: Richard Corona Center judge: Krystle Apellaniz Replay Official: Richard Brown

WEATHER

Weather: Cloudy 60 F



Date: Nov 05, 2022 Site: San Jose, California Stadium: CEFCU Stadium - Home of the Spartans Attendance: 16382

FULL GAME

COLORADO ST.

RUSHING		No.	Gain	Loss	N	et	TD	Lg	Avg
Avery Morrow		17	129	5	12	24	1	56	7.3
Jackson Stratton		1	18	0	1	8	0	18	18.0
Clay Millen		17	56	59	-:	3	0	20	-0.2
Keegan Holles		1	0	4		4	0	0	-4.0
	Totals:	36	203	68	13	35	1	56	3.8
PASSING		C	-A-I	Yds	Т	D	Lo	ng	Sack
Clay Millen		15	-24-1	261	(0	4	2	9
Jackson Stratton		3-	10-1	72		1	4	10	0
	Totals:	18	-34-2	333		1	4	2	9
RECEIVING		TA	R No	. Yar	ds	YA	C	TD	Long
Tory Horton		16	3 9	19	6	3	5	1	42
Justus Ross-Simmons		7	3	84	1	4	0	0	41
Tanner Arkin		3	2	27	7	4	ļ.	0	26
Avery Morrow		3	2	15	5	1	9	0	16
Jordan Williams		2	1	10)	C)	0	10
Gary Williams		1	1	1		2	2	0	1
Justice McCoy		1	0	0		C)	0	0
Louis Brown		1	0	0		C)	0	0
	Totals:	34	1 18	3 33	3	10	00	1	42

PUNTING	No.	Yds	Avg	Long	In20	ТВ
Paddy Turner	5	180	36.0	40	0	0
Totals:	5	180	36.0	40	0	0

RETURNS		Punt		ŀ	Cickot	f	Intercept		
	No	Yds	Lg	No	Yds	Lg	No	Υd	s Lg
Tory Horton	1	0	0	0	0	0	0	0	0
Keegan Holles	0	0	0	2	25	14	0	0	0
Ayden Hector	0	0	0	0	0	0	1	0	0
Totals:	1	0	0	2	25	14	1	0	0
FIELD GOALS			Qtr	Т	ime	Di	st	Re	sult
Michael Boyle			2nd	03:27 2		26		G	OOD
KICKOFFS		·	No.	Ya	rds	Avg		ТВ	ОВ
Henry Katleman			3	17	79 59.7		7	1	0
Michael Boyle			1	6	4	64.0)	0	0
ALL-PURPOSE		•	Rush	Rc	v KF	R PI	R	IR	Total
Tory Horton			0	196	3 0	C)	0	196
Avery Morrow			124	15	0	C)	0	139
Justus Ross-Simmons			0	84	. 0	C)	0	84
Tanner Arkin			0	27	0	C)	0	27
			-		-			-	

FUMBLES

Colorado St. - Tory Horton 1-0 San Jose St. - Chevan Cordeiro 1-0

SAN JOSE ST.

RUSHING	No.	Gain	Loss	Net	TD	Lg	Avg
Kairee Robinson	12	68	4	64	2	38	5.3
Chevan Cordeiro	8	33	14	19	0	10	2.4
TEAM	1	0	2	-2	0	0	-2.0
Totals:	21	101	20	81	2	38	3.9

PASSING	C-A-I	Yds	TD	Long	Sack
Chevan Cordeiro	27-42-1	275	2	37	2
Totals:	27-42-1	275	2	37	2

DECENTALO			T40	N 1-	Vl			TD	•
RECEIVING			TAR	No.	Yards			TD	Long
Elijah Cooks			11	6	80	4	-	1	35
Dominick Mazotti			6	5	30	1	1	1	12
Sam Olson			6	4	34	6	3	0	19
Jermaine Braddock			6	4	25	1	0	0	10
Justin Lockhart			5	3	39	()	0	37
Isaiah Hamilton			2	2	44	()	0	25
Kairee Robinson			2	2	18	1	5	0	13
Shamar Garrett			1	1	5	6	3	0	5
Nick Nash			1	0	0	()	0	0
Jackson Canaan			1	0	0	()	0	0
	Tot	als:	41	27	275	5	2	2	37
PUNTING			No.	Yds	Avg	Lo	ng	In20	ТВ
Alex Weir			3	112	37.3	4	1	1	0
Travis Benham			3	121	40.3	5	0	2	1
	Tot	als:	6	233	38.8	5	0	3	1
RETURNS		Pun	t	ı	Kickof	f		Inter	cept
	No	Yds	s Lg	No	Yds	Lg	No	Yd	s Lg
Shamar Garrett	0	0	0	2	23	23	0	0	0
Nehemiah Shelton	0	0	0	0	0	0	1	0	0
Rahyme Johnson	0	0	0	0	0	0	1	8	8
Totals:	0	0	0	2	23	23	2	8	8
FIELD GOALS		•	Qtr	T	ime	Dis	st	Re	esult
KICKOFFS			No.	Ya	rds	Avg		ТВ	ОВ
Taran Cabirra			-	2	00	CO 0		0	^

MONOTTO	110.	iuius	Avg		OD
Taren Schive	5	303	60.6	3	0
ALL-DURDOSE	Duch	Doy K	D DD	ID	Total

ALL-PURPOSE	Rush	Rcv	KR	PR	IR	Total
Kairee Robinson	64	18	0	0	0	82
Elijah Cooks	0	80	0	0	0	80
Isaiah Hamilton	0	44	0	0	0	44
Justin Lockhart	0	39	0	0	0	39



Date: Nov 05, 2022 Site: San Jose, California Stadium: CEFCU Stadium - Home of the Spartans Attendance: 16382

FULL GAME	CSU	SJSU
FIRST DOWNS	23	20
Rushing	8	5
Passing	12	13
Penalty	3	2
NET YARDS RUSHING	135	81
Rushing Attempts	36	21
Average Per Rush	3.8	3.9
Rushing Touchdowns	1	2
Yards Gained Rushing	203	101
Yards Lost Rushing	68	20
NET YARDS PASSING	333	275
Completions-Attempts-Int	18-34-2	27-42-1
Average Per Attempt	9.8	6.5
Average Per Completion	18.5	10.2
Passing Touchdowns	1	2
TOTAL OFFENSE YARDS	468	356
Total offense plays	70	63
Average Gain Per Play	6.7	5.7
Fumbles: Number-Lost	1-0	1-0
Penalties: Number-Yards	13-101	8-75
PUNTS-YARDS	5-180	6-233
Average Yards Per Punt	36.0	38.8
Net Yards Per Punt	36	35.5
Inside 20	0	3
50+ Yards	0	1
Touchbacks	0	1
Fair catch	4	3
KICKOFF-YARDS	4-243	5-303
Average Yards Per Kickoff	60.8	60.6
Net Yards Per Kickoff	43	40.6
Touchbacks	1	3
Fair Catch Yards	23	0
Punt returns: Number-Yards-TD	1-0-0	0-0-0
Average Per Return	0.0	0.0
Kickoff returns: Number-Yds-TD	2-25-0	2-23-0
Average Per Return	12.5	11.5
Interceptions: Number-Yds-TD	1-0-0	2-8-0
Fumble Returns: Number-Yds-TD	0-0-0	0-0-0
Miscellaneous Yards	0	0
Possession Time	33:22	26:38
1st Quarter	06:48	08:12
2nd Quarter	09:40	05:20
3rd Quarter	06:32	08:28
4th Quarter	10:22	04:38
Third-Down Conversions	5-15	3-12
Fourth-Down Conversions Red-Zone Scores-Chances	2-3 1-4	2-2 3-3
Touchdowns	0-4	3-3
Field goals	1-4	0-3
Sacks By: Number-Yards	2-14	9-58
PAT Kicks	1-1	4-4
2Pts Conversions	0-1	0-0
Field Goals	1-1	0-0
Points off Turnover	0	0



Date: Nov 12, 2022 Site: San Diego, California Stadium: Snapdragon Stadium Attendance: 28406

SCORE BY QUARTERS

Team	1st	2nd	3rd	4th	Total
San Jose State	14	0	6	7	27
San Diego State	7	17	14	5	43

SCORING SUMMARY

Qtr	Time	Scoring Play	V-H
1st	11:23	SJSU - #4 E.Cooks 4 yd pass from #2 C.Cordeiro (#49 T.Schive kick), 11-73, 03:32	7-0
1st	04:58	SJSU - #2 C.Cordeiro 3 yd rush (#49 T.Schive kick), 8-31, 03:03	14-0
1st	04:45	SDSU - #15 J.Byrd 95 yd kickoff return (#13 J.Browning kick), 00:00	14-7
2nd	14:49	SDSU - #13 J.Browning 22 yd FG, 10-37, 03:29	14-10
2nd	12:15	SDSU - #14 T.Shavers 66 yd pass from #18 J.Mayden (#13 J.Browning kick), 2-72, 00:50	14-17
2nd	06:15	SDSU - #83 M.Shaw 17 yd pass from #18 J.Mayden (#13 J.Browning kick), 8-67, 04:48	14-24
3rd	09:40	SDSU - #45 J.Matthews 20 yd pass from #18 J.Mayden (#13 J.Browning kick), 9-74, 05:16	14-31
3rd	03:15	SDSU - #38 J.Armstead 2 yd rush (#13 J.Browning kick), 9-61, 05:04	14-38
3rd	00:44	SJSU - #86 S.Loving-Black 32 yd pass from #2 C.Cordeiro (#13 J.Braddock pass from #2 C.Cordeiro failed), 7-75, 02:31	20-38
4th	06:55	SDSU - #13 J.Browning 31 yd FG, 7-30, 04:26	20-41
4th	02:59	SJSU - #9 I.Hamilton 21 yd pass from #2 C.Cordeiro (#49 T.Schive kick), 10-75, 03:56	27-41
4th	00:42	SDSU - #66 J.Tavai SAFETY, 00:06	27-43

TIME DETAILS

Kickoff time: 07:40 PM End of Game: 10:43 PM Total elapsed: 03:03

OFFICIALS

Referee: Timothy Davis Umpire: Rico Orsot Linesman: Henrietta Powell Line judge: Steve Hoslett Back judge: Robert Lewis Field judge: Eric McNally Side judge: Keith Claiborne Center judge: Kevin Kiley Replay Official: Bill Scott

WEATHER

Weather: Clear 55 F Wind: 0 mph



Date: Nov 12, 2022 Site: San Diego, California Stadium: Snapdragon Stadium Attendance: 28406

FULL GAME

SAN JOSE STATE

RUSHING	No.	Gain	Loss	Net	TD	Lg	Avg
Kairee Robinson	9	37	5	32	0	11	3.6
Chevan Cordeiro	11	36	37	-1	1	16	-0.1
Nick Nash	1	0	3	-3	0	0	-3.0
Totals:	21	73	45	28	1	16	1.3

PASSING	C-A-I	Yds	TD	Long	Sack
Chevan Cordeiro	19-33-1	195	3	32	5
Totals:	19-33-1	195	3	32	5

RECEIVING			TAR	No.	Yards	s Y/	AC	TD	Long
Kairee Robinson			4	4	24	3	3	0	8
Isaiah Hamilton			3	3	39	1	4	1	21
Elijah Cooks			8	3	36	į	5	1	27
Jermaine Braddock			4	3	23	1	4	0	14
Skylar Loving-Black			2	2	35	2	7	1	32
Jackson Canaan			4	2	21	()	0	14
Isaac Jernagin			1	1	12	1	3	0	12
Nick Nash			1	1	5	()	0	5
Justin Lockhart			5	0	0	()	0	0
	Tot	als:	32	19	195	10	06	3	32
PUNTING			No.	Yds	Avg	Lo	ng	In20	ТВ
Alex Weir			5	184	36.8	4	2	0	0
	Tot	als:	5	184	36.8	4	2	0	0
RETURNS		Pun	t	ı	Kickof	f		Inter	cept
	No	Yds	Lg	No	Yds	Lg	No	Yd	s Lg
Shamar Garrett	0	0	0	4	84	25	0	0	0
Michael Dansby	0	0	0	0	0	0	1	3	3
Totals:	0	0	0	4	84	25	1	3	3

FIELD GOALS	Qtr	Time	Dist	Result

KICKOFFS	No.	Yards		Avg	ТВ	ОВ
Taren Schive	5	221		44.2	0	0
Alex Weir	1	44		44.0	0	0
ALL-PURPOSE	Rush	Rcv	KR	PR	IR	Total
Shamar Garrett	0	0	84	0	0	84
Kairee Robinson	32	24	0	0	0	56
Isaiah Hamilton	0	39	0	0	0	39
Elijah Cooks	0	36	0	0	0	36

FUMBLES

San Jose State - None

San Diego State - Jalen Mayden 3-0,TEAM 1-0

SAN DIEGO STATE

RUSHING		No.	Gain	Loss	Net	TD	Lç	Avg
Jalen Mayden		13	78	17	61	0	21	4.7
Jaylon Armstead		15	48	2	46	1	9	3.1
Kenan Christon		5	30	2	28	0	18	5.6
Cam Davis		6	15	1	14	0	6	2.3
Mekhi Shaw		1	7	0	7	0	7	7.0
Jordan Byrd		3	4	3	1	0	4	0.3
Chance Bell		1	1	0	1	0	1	1.0
TEAM		1	0	1	-1	0	0	-1.0
	Totals:	45	183	26	157	1	21	3.5
PASSING	•	С	-A-I	Yds	TD	Lo	ng	Sack
Jalen Mayden		17	17-22-1		3	6	6	2
Jordan Byrd		0-1-0		0	0	C)	0
	Totals:	17	-23-1	268	3		6	2
RECEIVING		TA	R No.	Yard	s Y	AC	TD	Long
Mekhi Shaw		5	5	64	3	4	1	18
Tyrell Shavers		4	4	111	6	2	1	66
Jesse Matthews		6	4	57	1	5	1	20
Jordan Byrd		2	2	22	2	28	0	16
Jay Rudolph		3	1	9	-	3	0	9
Mark Redman		2	1	5	-)	0	5
	Totals:	22	17	268	14	45	3	66

PUNTING			No.	Yds	Avg	Lo	ng	In20	ТВ
Jack Browning			2	76	38.0	3	9	2	0
	Tot	Totals:		76	38.0	3	9	2	0
RETURNS		Puni		ŀ	Cickof	f		Interce	ept
	No	Yds	Lg	No	Yds	Lg	No	Yds	Lg
Jordan Byrd	0	0	0	2	112	95	0	0	0
Kenan Christon	0	0	0	1	13	13	0	0	0
Mekhi Shaw	0	0	0	1	0	0	0	0	0
Dallas Branch	0	0	0	0	0	0	1	0	0
Totals:	0	0	0	4	125	95	1	0	0
FIELD GOALS			Qtr	Т	ime	Dist		Res	ult
Jack Browning			2nd	1-	4:49	2	2	GO	OD
Jack Browning			4th	0	6:55	31		GO	OD
KICKOFFS			No.	Ya	rds	Avg	l	ТВ	ОВ
Jack Browning	•		8	50	04	63.0)	3	0

ALL-PURPOSE	Rush	Rcv	KR	PR	IR	Total
Jordan Byrd	1	22	112	0	0	135
Tyrell Shavers	0	111	0	0	0	111
Mekhi Shaw	7	64	0	0	0	71
Jalen Mayden	61	0	0	0	0	61



Date: Nov 12, 2022 Site: San Diego, California Stadium: Snapdragon Stadium Attendance: 28406

FULL GAME	SJSU	SDSU
FIRST DOWNS	14	23
Rushing	4	11
Passing	7	12
Penalty	3	0
NET YARDS RUSHING	28	157
Rushing Attempts	21	45
Average Per Rush	1.3	3.5
Rushing Touchdowns	1	1
Yards Gained Rushing	73	183
Yards Lost Rushing	45	26
NET YARDS PASSING	195	268
Completions-Attempts-Int	19-33-1	17-23-1
Average Per Attempt	5.9	11.7
Average Per Completion	10.3	15.8
Passing Touchdowns	3	3
TOTAL OFFENSE YARDS	223	425
Total offense plays	54	68
Average Gain Per Play	4.1	6.2
Fumbles: Number-Lost	0-0	4-0
Penalties: Number-Yards	1-5	7-65
PUNTS-YARDS	5-184	2-76
Average Yards Per Punt	36.8	38.0
Net Yards Per Punt	36.8	38
Inside 20	0	2
50+ Yards	0	0
Touchbacks	0	0
Fair catch	5	1
KICKOFF-YARDS	6-265	8-504
Average Yards Per Kickoff	44.2	63.0
Net Yards Per Kickoff	23.3	40.5
Touchbacks	0	3
Fair Catch Yards	0	21
Punt returns: Number-Yards-TD	0-0-0	0-0-0
Average Per Return	0.0	0.0
Kickoff returns: Number-Yds-TD	4-84-0	4-125-1
Average Per Return	21.0	31.2
nterceptions: Number-Yds-TD	1-3-0	1-0-0
Fumble Returns: Number-Yds-TD	0-0-0	0-0-0
Miscellaneous Yards	0	0
Possession Time	20:30	39:30
1st Quarter	08:07	06:53
2nd Quarter	04:23	
3rd Quarter	03:52	10:37
4th Quarter		11:08
	04:08	10:52
Third-Down Conversions	6-12	6-13
Fourth-Down Conversions	0-0	1-1
Red-Zone Scores-Chances	2-2	5-5
Touchdowns	2-2	3-5
Field goals	0-2	2-5
Sacks By: Number-Yards	2-8	5-37
PAT Kicks	3-3	5-5
2Pts Conversions	0-1	0-0
Field Goals	0-0	2-2
Points off Turnover	7	3



Date: Nov 19, 2022 Site: Logan, Utah Stadium: Merlin Olsen Field at Maverik Stadium

Attendance: 13677

SCORE BY QUARTERS

Team	1st	2nd	3rd	4th	Total
San Jose St.	6	7	10	8	31
Utah St.	7	14	7	7	35

SCORING SUMMARY

Qtr	Time	Scoring Play	V-H
1st	12:18	SJSU - #4 E.Cooks 36 yd pass from #2 C.Cordeiro (#49 T.Schive kick blocked), 5-81, 02:37	6-0
1st	00:59	USU - #4 C.Tyler Jr. 14 yd rush (#59 C.Coles kick), 15-96, 06:06	6-7
2nd	05:29	USU - #4 C.Tyler Jr. 2 yd rush (#59 C.Coles kick), 12-61, 05:23	6-14
2nd	01:25	USU - #39 J.Smith 56 yd blocked punt return (#59 C.Coles kick), 01:31	6-21
2nd	01:01	SJSU - #4 E.Cooks 29 yd pass from #2 C.Cordeiro (#49 T.Schive kick), 4-65, 00:24	13-21
3rd	09:22	SJSU - #49 T.Schive 41 yd FG, 7-22, 04:13	16-21
3rd	05:11	USU - #10 J.McGriff 19 yd pass from #5 C.Legas (#59 C.Coles kick), 11-81, 04:05	16-28
3rd	02:11	SJSU - #4 E.Cooks 9 yd pass from #2 C.Cordeiro (#49 T.Schive kick), 7-60, 03:00	23-28
4th	06:42	SJSU - #85 J.Canaan 1 yd pass from #2 C.Cordeiro (#4 E.Cooks pass from #2 C.Cordeiro), 10-56, 04:48	31-28
4th	02:49	USU - #4 C.Tyler Jr. 3 yd rush (#59 C.Coles kick), 9-75, 03:53	31-35

TIME DETAILS

Kickoff time: 08:00 PM End of Game: 11:27 PM Total elapsed: 03:26

OFFICIALS

Referee: Cal McNeill Umpire: David Williams Linesman: George Shoup Line judge: Jack Kuntz Back judge: Alvin Moore Field judge: Brian Wirfel Side judge: Tom Bessant Center judge: Charlie Hurd Replay Official: Bruce Bayne

WEATHER

Weather: Clear 21 F Wind: South East 1 mph



Date: Nov 19, 2022 Site: Logan, Utah Stadium: Merlin Olsen Field at Maverik Stadium Attendance: 13677

FULL GAME

SAN JOSE ST.

RUSHING	No.	Gain	Loss	Net	TD	Lg	Avg
Kairee Robinson	12	70	1	69	0	16	5.8
Chevan Cordeiro	16	42	27	15	0	8	0.9
Totals	28	112	28	84	0	16	3.0

PASSING			C-A	- I	Yds	TD	L	ong	Sack
Chevan Cordeiro			20-3	0-0	257	4		36	5
	Tot	als:	20-3	0-0	257	4		36	5
RECEIVING			TAR	No.	Yard	s Y	AC	TD	Long
Elijah Cooks			9	7	125	;	38	3	36
Justin Lockhart			9	6	87	;	31	0	30
Jackson Canaan			5	3	13		5	1	8
Jermaine Braddock			3	2	22		7	0	12
Malikhi Miller			1	1	7		0	0	7
Kairee Robinson			1	1	3		2	0	3
Isaac Jernagin			1	0	0		0	0	0
Nick Nash			1	0	0		0	0	0
	Totals:		30	20	257		33	4	36
PUNTING			No.	Yds	Avg	Lo	ng	In20) TB
Alex Weir			4	132	33.0	4	1	1	0
Travis Benham			1	36	36.0	3	86	1	0
TEAM			1	0	0.0		0	0	0
	Tot	als:	6	168	28.0	4	1	2	0
RETURNS		Pun	t		Kicko	ff		Inter	cept
	No	Yds	Lg	No	Yds	Lg	No	y Yo	ls Lg
Isaac Jernagin	0	0	0	2	32	17	0	C	0
Tre Jenkins	0	0	0	0	0	0	1	2	2 22
Chase Williams	0	0	0	0	0	0	1	C	0
Totals:	0	0	0	2	32	17	2	2	2 22

FIELD GOALS	Qtr	Time		Dist	R	esult		
Taren Schive	3rd	09:22		09:22		41	G	OOD
KICKOFFS	No.	Yards		Avg	ТВ	ОВ		
Taren Schive	6	262		43.7	0	0		
ALL-PURPOSE	Rush	Rcv	KR	PR	IR	Total		
Elijah Cooks	0	125	0	0	0	125		
Justin Lockhart	0	87	0	0	0	87		
Kairee Robinson	69	3	0	0	0	72		
Isaac Jernagin	0	0	32	0	0	32		

FUMBLES

San Jose St. - Kairee Robinson 1-0 Utah St. - Cooper Legas 1-0,Calvin Tyler Jr. 1-1,Cooper Jones 1-0

UTAH ST.

RUSHING		No.	Gain	Loss	Net	TD	Lg	Avg
Calvin Tyler Jr.		30	126	1	125	3	14	4.2
Cooper Legas		14	49	13	36	0	8	2.6
Jordan Wilmore		3	12	0	12	0	5	4.0
NyNy Davis		1	9	0	9	0	9	9.0
Terrell Vaughn		1	6	0	6	0	6	6.0
TEAM		1	0	2	-2	0	0	-2.0
	Totals:	50	202	16	186	3	14	3.7
PASSING		С	-A-I	Yds	TD	Lor	ıg	Sack
Cooper Legas		23-35-2		244	1	31		2
	Totals:	23	23-35-2		1	31		2
RECEIVING		TA	R No.	Yard	s Y	C .	ΓD	Long
Brian Cobbs		15	10	122	: 3	9	0	31
Terrell Vaughn		9	6	50	1	2	0	16
Josh Sterzer		3	3	14	-	1	0	6
Justin McGriff		5	2	42	3	1	1	23
Calvin Tyler Jr.		1	1	9	9	Э	0	9
Broc Lane		1	1	7	()	0	7
NyNy Davis		1	0	0	()	0	0
	Totals:	35	23	244	9	2	1	31
					•	•		

PUNTING	No.	Yds	Avg	Long	In20	ТВ
Stephen Kotsanlee	2	84	42.0	47	0	0
Totals:	2	84	42.0	47	0	0

RETURNS	Punt			Kickoff			Intercept			
	No	Yds	Lg	No	Yds	Lg	No	Yds	Lg	
Jaden Smith	1	56	56	0	0	0	0	0	0	
Cooper Jones	2	15	16	0	0	0	0	0	0	
Broc Lane	0	0	0	4	24	13	0	0	0	
Terrell Vaughn	0	0	0	0	6	6	0	0	0	
Max Alford	0	0	0	1	11	11	0	0	0	
Totals:	3	71	56	5	41	13	0	0	0	
FIELD GOALS		•	Qtr	Т	me	Dis	st	Resi	ult	

KICKOFFS	No.	Yard	s	Avg	ТВ	ОВ
Elliott Nimrod	6	342		57.0	0	2
ALL-PURPOSE	Rush	Rcv	KR	PR	IR	Total
Calvin Tyler Jr.	125	9	0	0	0	134
Brian Cobbs	0	122	0	0	0	122
Terrell Vaughn	6	50	6	0	0	62
Jaden Smith	0	0	0	56	0	56



Date: Nov 19, 2022 Site: Logan, Utah Stadium: Merlin Olsen Field at Maverik Stadium Attendance: 13677

FULL GAME	SJSU	USU
FIRST DOWNS	17	25
Rushing	5	11
Passing	10	13
Penalty	2	1
NET YARDS RUSHING	84	186
Rushing Attempts	28	50
Average Per Rush	3.0	3.7
Rushing Touchdowns	0	3
Yards Gained Rushing	112	202
Yards Lost Rushing	28	16
NET YARDS PASSING	257	244
Completions-Attempts-Int	20-30-0	23-35-2
Average Per Attempt	8.6	7.0
Average Per Completion	12.8	10.6
Passing Touchdowns	4	1
TOTAL OFFENSE YARDS	341	430
Total offense plays	58	85
Average Gain Per Play	5.9	5.1
Fumbles: Number-Lost	1-0	3-1
Penalties: Number-Yards	5-40	8-100
PUNTS-YARDS	6-168	2-84
Average Yards Per Punt	28.0	42.0
Net Yards Per Punt	25.5	42
Inside 20	2	0
50+ Yards	0	0
Touchbacks	0	0
Fair catch	1	2
KICKOFF-YARDS	6-262	6-342
Average Yards Per Kickoff	43.7	57.0
Net Yards Per Kickoff	33.8	38.8
Touchbacks	0	0
Fair Catch Yards	18	36
Punt returns: Number-Yards-TD	0-0-0	3-71-1
Average Per Return	0.0	23.7
Cickoff returns: Number-Yds-TD	2-32-0	5-41-0
Average Per Return	16.0	8.2
nterceptions: Number-Yds-TD	2-22-0	0-0-0
Fumble Returns: Number-Yds-TD	1-0-0	0-0-0
Aiscellaneous Yards	0	0
Possession Time	26:19	33:41
1st Quarter	05:44	09:16
2nd Quarter	05:52	09:08
3rd Quarter	08:02	06:58
4th Quarter	06:41	08:19
Third-Down Conversions	5-13	10-17
Fourth-Down Conversions	0-1	2-3
Red-Zone Scores-Chances	3-3	4-5
Touchdowns	2-3	4-5
Field goals	1-3	0-5
Sacks By: Number-Yards	2-13	5-24
PAT Kicks	2-3	5-5
Pts Conversions	1-1	0-0
Field Goals	1-1	0-0
Points off Turnover	3	0
onto on Turnovoi	J	U



Date: Nov 26, 2022 Site: San Jose, California Stadium: CEFCU Stadium - Home of the Spartans

Attendance: 15012

SCORE BY QUARTERS

Team	1st	2nd	3rd	4th	Total
Hawaii	0	6	0	8	14
San Jose St.	7	7	7	6	27

SCORING SUMMARY

Qtr	Time	Scoring Play	V-H
1st	04:17	SJSU - #4 E.Cooks 5 yd pass from #2 C.Cordeiro (#49 T.Schive kick), 8-59, 04:11	0-7
2nd	07:36	UH - #2 M.Shipley 46 yd FG, 10-30, 04:21	3-7
2nd	05:56	UH - #2 M.Shipley 27 yd FG, 4-7, 01:27	6-7
2nd	01:09	SJSU - #4 E.Cooks 7 yd pass from #2 C.Cordeiro (#49 T.Schive kick), 4-53, 01:01	6-14
3rd	09:46	SJSU - #32 K.Robinson 1 yd rush (#49 T.Schive kick), 10-75, 05:14	6-21
4th	14:51	SJSU - #49 T.Schive 26 yd FG, 11-48, 04:47	6-24
4th	12:41	UH - #88 S.Fiso 22 yd pass from #13 B.Schager (#6 Z.Bowens pass from #13 B.Schager), 7-75, 02:10	14-24
4th	07:08	SJSU - #49 T.Schive 21 yd FG, 10-71, 05:33	14-27

TIME DETAILS

Kickoff time: 12:37 PM End of Game: 03:37 PM Total elapsed: 03:00

OFFICIALS

Referee: Jon Noli Umpire: Rod Tucker Linesman: Tony Wright Line judge: John Kilmer Back judge: Dave Baldwin Field judge: Brendon Barnes Side judge: Duane Moku Center judge: Chris Booker Replay Official: Clair Gausman

<u>WEATHER</u>

Weather: Sunny 63 F Wind: South East 4 mph



Date: Nov 26, 2022 Site: San Jose, California Stadium: CEFCU Stadium - Home of the Spartans Attendance: 15012

FULL GAME

HAWAII

RUSHING	No.	Gain	Loss	Net	TD	Lç	J Avg
Dedrick Parson	12	34	6	28	0	8	2.3
Tylan Hines	4	13	0	13	0	7	3.2
Nasjzae Bryant-Lelei	2	5	0	5	0	5	2.5
Brayden Schager	8	21	24	-3	0	8	-0.4
Totals:	26	73	30	43	0	8	1.7
PASSING	С	-A-I	Yds	TD	Lo	ng	Sack
Brayden Schager	25	-45-0	230	1	2	27	3
Totals	: 25	-45-0	230	1	2	27	3
RECEIVING	TA	R No	. Yard	s Y	AC	TD	Long
Zion Bowens	12	2 6	48	1	7	0	12
Caleb Phillips	8	5	38		5	0	17
Jonah Panoke	8	5	33	1	1	0	9
Jalen Walthall	4	3	33	;	3	0	16
Steven Fiso	3	2	49		1	1	27
Dedrick Parson	3	2	15	-	6	0	8
Tamatoa Mokiao-Atimalala	6	2	14		2	0	7
Jordan Murray	1	0	0	-	0	0	0
Totals	: 45	25	230) 4	15	1	27
PUNTING	No	. Yd	s Avg	Lo	ng	In20) TB
Matthew Shipley	4	152	38.0) 4	2	1	0
Totals	: 4	152	38.0) 4	2	1	0

RETURNS		Punt		ŀ	Cickot	f	lı	nterce	pt
	No	Yds	Lg	No	Yds	Lg	No	Yds	Lg
Nick Cenacle	0	0	0	3	25	13	0	0	0
Tylan Hines	0	0	0	1	3	3	0	0	0
Jalen Perdue	0	0	0	1	15	15	0	0	0
Virdel Edwards	0	0	0	0	0	0	1	10	10
Totals:	0	0	0	5	43	15	1	10	10
FIELD GOALS	•	•	Qtr	Ti	me	Dist		Resu	ılt
Matthew Shipley			2nd	13	:23	44		MISS	ED
Matthew Shipley			2nd	07	:36	46		GOOD	
Matthew Shipley			2nd	05	:56	27		GOO	D
KICKOFFS		·	No.	Ya	rds	Avg	1	ГВ	ОВ
Kyler Halvorsen			4	25	51	62.8	3	2	0
ALL-PURPOSE		·	Rush	Rc	v KF	R P	R I	R 1	Total
Steven Fiso			0	49	0	C)	0	49
Zion Bowens			0	48	0	C)	0	48
Dedrick Parson			28	15	0	C)	0	43
Caleb Phillips			0	38	0	C)	0	38
FUMBLES									

FUMBLES Hawaii - None San Jose St. - None

SAN JOSE ST.

RUSHING		No.	Gain	Loss	Net	TD	Lg	Avg
Kairee Robinson		24	150	2	148	1	35	6.2
Isaac Jernagin		4	27	0	27	0	13	6.8
Chevan Cordeiro		10	27	8	19	0	13	1.9
TEAM		2	0	3	-3	0	0	-1.5
	Totals:	40	204	13	191	1	35	4.8
PASSING		С	-A-I	Yds	TD	Lor	ıg	Sack
Chevan Cordeiro		17	-26-1	208	2	44	ļ	1
	Totals:	17	-26-1	208	2	44	ļ.	1
RECEIVING		TAI	R No.	Yard	s YA	\C 1	ΓD	Long
HECEIVING				iaiu	3 17	10	טו	Long
Elijah Cooks		12	_	121		1	2	29
			_		1		1	
Elijah Cooks		12	10	121	1 2	1	2	29
Elijah Cooks Justin Lockhart		12	10	121 51	1 2	1 4	2	29 44
Elijah Cooks Justin Lockhart Jackson Canaan		12 4 4	10 2 2	121 51 20	1 2	1 4 5	2 0 0	29 44 17
Elijah Cooks Justin Lockhart Jackson Canaan Isaac Jernagin		12 4 4 2	10 2 2 2	121 51 20 17	1 2 5	1 4 5 7	2 0 0	29 44 17 14
Elijah Cooks Justin Lockhart Jackson Canaan Isaac Jernagin Kairee Robinson		12 4 4 2 1	10 2 2 2 2	121 51 20 17 -1	1 2 5 1 2 1 2 1 1 2 1 1 1 1 1 1 1 1 1 1	1 4 5 7	2 0 0 0	29 44 17 14 0

PUNTING			No.	Yds	Avg	Lo	ng	In20	TB		
Alex Weir			1	34	34.0	3	4	0	0		
Travis Benham			1	35	35.0	3	5	1	0		
	Tot	als:	2	69	34.5	3	5	1	0		
RETURNS		Puni		ı	Kickoff			Intercept			
	No	Yds	Lg	No	Yds	Lg	No	Yds	Lg		
Isaac Jernagin	0	0	0	1	15	15	0	0	0		
Totals:	0	0	0	1	15	15	0	0	0		

FIELD GOALS	Qtr	Time	Dist	Result
Taren Schive	4th	14:51	26	GOOD
Taren Schive	4th	07:08	21	GOOD

KICKOFFS	No.	Yard	S	Avg	ТВ	ОВ
Taren Schive	6	294		49.0	1	0
ALL-PURPOSE	Rush	Rcv	KR	PR	IR	Total
Kairee Robinson	148	-1	0	0	0	147
Elijah Cooks	0	121	0	0	0	121
Isaac Jernagin	27	17	15	0	0	59
Justin Lockhart	0	51	0	0	0	51



Date: Nov 26, 2022 Site: San Jose, California Stadium: CEFCU Stadium - Home of the Spartans Attendance: 15012

FULL GAME	UH	SJSU
FIRST DOWNS	17	19
Rushing	5	9
Passing	11	9
Penalty	1	1
NET YARDS RUSHING	43	191
Rushing Attempts	26	40
Average Per Rush	1.7	4.8
Rushing Touchdowns	0	1
Yards Gained Rushing	73	204
Yards Lost Rushing	30	13
NET YARDS PASSING	230	208
Completions-Attempts-Int	25-45-0	17-26-1
Average Per Attempt	5.1	8.0
Average Per Completion	9.2	12.2
Passing Touchdowns	1	2
TOTAL OFFENSE YARDS	273	399
Total offense plays	71	66
Average Gain Per Play	3.8	6.0
Fumbles: Number-Lost	0-0	0-0
Penalties: Number-Yards	4-35	6-42
PUNTS-YARDS	4-152	2-69
Average Yards Per Punt	38.0	34.5
Net Yards Per Punt	38	34.5
Inside 20	1	1
50+ Yards	0	0
Touchbacks	0	0
Fair catch	3	2
KICKOFF-YARDS	4-251	6-294
Average Yards Per Kickoff	62.8	49.0
Net Yards Per Kickoff	41.5	37.7
Touchbacks	2	1
Fair Catch Yards	20	0
Punt returns: Number-Yards-TD	0-0-0	0-0-0
Average Per Return	0.0	0.0
Kickoff returns: Number-Yds-TD	5-43-0	1-15-0
Average Per Return		
	8.6 1-10-0	15.0 0-0-0
Interceptions: Number-Yds-TD Fumble Returns: Number-Yds-TD	0-0-0	0-0-0
Miscellaneous Yards		
Possession Time	0	0
	27:44	32:16
1st Quarter	06:00	09:00
2nd Quarter	09:34	05:26
3rd Quarter	05:08	09:52
4th Quarter	07:02	07:58
Third-Down Conversions	5-17	6-12
Fourth-Down Conversions	2-4	1-2
Red-Zone Scores-Chances	1-2	5-5
Touchdowns	0-2	3-5
Field goals	1-2	2-5
Sacks By: Number-Yards	1-5	3-22
PAT Kicks	0-0	3-3
2Pts Conversions	1-1	0-0
Field Goals	2-3	2-2
Points off Turnover	3	0







131 Teams 10 Conferences 42 Bowls 25 Awards

collegepressbox is the official media website for Division I football

Access and download game notes, quotes, statistics, media guides, headshots, logos and more for all FBS schools, conferences, postseason games, awards and the College Football Playoff

For access, please register for an account at: collegepressbox.com/register



