

UTAH STATE FOOTB

13 Conference Championships • 16 Bowl Games • 13 NFL Draft Picks Since 2011 • 108 All-Mountain West Selections (2013-22)

/// 2022 SCHEDULE / RESULTS /// TV TIME/RESULT **DATE OPPONENT** FS₁ W, 31-20

A 27 UCONN L, 0-55 S 3 SEC at #1 Alabama S 10 **WEBER STATE** MWN L, 7-35 S 24 **UNLV* CBSSN** L, 24-34 L, 26-38 S 29 at #19 BYU **ESPN** 08 AIR FORCE* FS₁ W, 34-27 W, 17-13 O 15 at Colorado State* **CBSSN** L, 14-28 0 22 at Wyoming* FS2 **NEW MEXICO* CBSSN** W, 27-10 N 5 at Hawai'i* W, 41-34 N 12 Spectrum N 19 SAN JOSÉ STATE* W, 35-31 FS1 **CBS** N 25 at Boise State* L, 23-42

SERVPRO First Responder Bowl (Dallas, Texas)

D 27 vs. Memphis **ESPN** 1:15 pm

* Mountain West Game

/// GAME 13 INFORMATION ///

TV: ESPN	
• Play-by-Play	Mike Monaco
Analyst	Charles Arbuckle
• Sideline Reporte	r Nicole Rigoni
Xfinity (Utah)	Ch. 35 / 668HD
DISH / DirecTV	Ch. 140 / 206
RADIO: Aggie Spo	orts Network
• Play-by-Play	Scott Garrard
Analyst	Kevin White
• Online	kslsports.com/kslsportszone
National	. Sirius XM 382 / SXM App 972
NATIONAL RADI	O: ESPN
• Play-by-Play	Brian Estridge

Online Sirius XM 84 / SXM App 84 **SOCIAL MEDIA: #AGGIESALLTHEWAY**

• Twitter/Instagram	@USUFootball
Facebook	USUFootball
YouTube	UtahStateFootball

Analyst Justin Fuente

• Reporter Chris Mykoskie

/// TEAM COMPARISONS ///

MEMPHIS	CATEGORY	UTAH STATE
35.1	Scoring Offense	23.3
27.3	Scoring Defense	30.6
22.3	First Downs	20.3
141.9	Rushing Offense	162.1
121.8	Rushing Defense	198.2
278.8	Passing Offense	200.2
250.2	Passing Defense	198.4
420.7	Total Offense	362.3
371.9	Total Defense	396.6
4.0/35.3	Penalties/YPG	8.6/79.4
40.0	Net Punting	39.1
30:08	Time of Possession	29:12
45.6	3rd Down %	32.5
54.2	4th Down %	52.9
17-103	Sacks-Yards	23-126
32-197	Sacks Allowed	26-133
56-183	Tackles for Loss-Yards	80-252
73-280	Tackles for Loss Allowed	66-235

UTAH STATE FACES MEMPHIS IN SERVPRO FIRST RESPONDER BOWL

Game will be televised live on ESPN on Tuesday, Dec. 27, at 1:15 p.m. (MT)



 Utah State and Memphis will be meeting for the eighth time in series history and for the first time since the 1977 campaign. The Tigers have won four of the seven games played against the Aggies, including each of the last two. Overall, three of the last four games in the series have been decided by one score.

/// THE MATCHUP ///

MEMPHIS (6-6, 3-5 AAC) **vs. UTAH STATE** (6-6, 5-3 MW)

Tuesday, Dec. 27, 2022 • 1:15 p.m. (MT) • Dallas, Texas • Gerald J. Ford Stadium (32,000)

MEMPHIS TIGERS

2022 Record: 6-6, 3-5 American Athletic

Last Game: Nov. 26, 2022

• L, 31-34 at SMU

Head Coach: Ryan Silverfield

• School Record: 20-16 (3rd year)

• Career Record: 20-16 (3rd year)

• American Athletic Record: 11-13 (3rd year)

• Conference Record: 11-13 (3rd year)

• Bowl Record: 1-1

• vs. Utah State: 0-0

Active Statistical Leaders

• Pass: Seth Henigan (265-416, 3,275, 19TD, 8 INT)

• Rush: Jevyon Ducker (97-461, 5TD)

• Rec.: Caden Prieskorn (46-593, 6TD)

• Def.: Xavier Cullens (104TKL, 7.5TFL, 4 FR)

UTAH STATE AGGIES

2022 Record: 6-6, 5-3 Mountain West

Last Game: Nov. 25, 2022

. L, 23-42 at Boise State

Head Coach: Blake Anderson

• School Record: 17-9 (2nd year) • Career Record: 68-46 (9th year)

• Mountain West Record: 11-5 (2nd year)

• Conference Record: 49-23 (9th year)

• Bowl Record: 3-4 • vs. Memphis: 0-1

Active Statistical Leaders

• Pass: Cooper Legas (128-209, 1,465, 11 TD, 9 INT)

• Rush: Calvin Tyler Jr. (237-1,043, 7TD)

• Rec.: Brian Cobbs (70-844, 4TD)

• Def.: AJ Vongphachanh (92TKL, 8.0TFL, 2 FF)

/// KICKOFF COVERAGE ///

- Utah State (6-6, 5-3 MW) is playing in a bowl game for the 10th time in the last 12 seasons and for the 16th time in school history, as it faces Memphis (6-6, 3-5 AAC) in the SERVPRO First Responder Bowl on Tuesday, Dec. 27, at 1:15 p.m. (MT). USU is 6-9 in its previous 15 bowl games, which includes an 0-1 record against current members of the American Athletic Conference.
- Utah State posted a 24-13 win against Oregon State in the 2021 Jimmy Kimmel LA Bowl and will be looking to win back-to-back bowl games for just the second time in school history, joining the 2012-14 teams that won a school-record three-straight bowls. USU also played in five-straight bowl games from 2011-15, which is a school record, as well.
- Utah State's Blake Anderson is just the second head coach in school history, along with Matt Wells (2013-14), to lead the Aggies to bowl games in each of his first two seasons. Overall, Anderson is the fifth head coach in school history to coach in multiple bowls, along with E. Lowell Romney (1946-47), John Ralston (1960-61), Gary Andersen (2011-12, 2019) and Wells (2013-15, '17). Anderson could also join Wells as the only head coaches in school history to win consecutive bowl games in their first two seasons.
- Utah State graduate senior RB Calvin Tyler Jr. has rushed for 2,051 yards in his collegiate career, which includes 1,927 yards in his two seasons as an Aggie, and is just 73 yards shy of becoming the 11th player in school history to rush for 2,000 yards in a USU career. Tyler, who has rushed for 1,043 yards this season, is one of 15 players in school history to rush for 1,000 yards in a season 19 total times.
- Utah State graduate senior OL Alfred Edwards will be starting his 53rd career game this week, which will set the school record, breaking the previous mark of 52 career starts by Tyler Larsen (2009-13). Edwards will also be starting in his school-record fourth bowl game, breaking the previous record of three bowl game starts by Kyler Fackrell (2012-13, '15), Nick Vigil (2013-15), Zach Vigil (2012-14), Nevin Lawson (2011-13) and Larsen (2011-13). Edwards will also join Jordan Nielsen (2012-15) and Frankie Sutera (2011-14) as the only Aggies to ever play in four bowl games.













STATE 2022 UTAH STATE ROSTERS

ΔI	PHABETICAL		MIII	MERICAL						
	Name	Pos.		Name	Dee	LIA	\A/+	CL	Eve	Hamataum (High Cabaal/Last Cabaal)
	Alford, Max	ILB	No . 0	Patrick Joyner Jr.	Pos. DE	Ht . 6-3	Wt . 245	CI . Jr.	EXP.	Hometown (High School/Last School) Homestead, Florida (South Dade HS/Miami)
	Alo, Falepule	OL	0	Terrell Vaughn	WR	5-7	170	Jr. Jr.	JC	Oxnard, California (Westlake HS/Ventura JC)
	Andersen, Teague	OL	1	Logan Bonner	QB	6-1	230	G-Sr.		Rowlett, Texas (Rowlett HS/Arkansas State)
	Anyanwu, Michael	CB	1	Anthony Switzer	OLB	6-0	210	Jr.	TR	Augusta, Arkansas (Marion HS/Arkansas State)
	Barnett, Ty	CB	2	MJ Tafisi	ILB	6-0	235	Jr.	TR	West Jordan, Utah (Alta HS/Washington)
	Bonner, Logan	QB	4	Dominic Tatum	S	6-3	180	R-Jr.*		Culver City, California (Culver City HS)
	Bowles, Wyatt	OL	4	Calvin Tyler Jr.	RB	5-8	210	G-Sr.		Beaumont, Texas (Silsbee HS/Oregon State)
	Briggs, Robert	RB	5	Cooper Legas	QB	6-1	215	Jr.*	SQ	Orem, Utah (Orem HS)
	Buchanan, Parker	TE	5	Omari Okeke	OLB	6-2	190	Jr.	JC	Bellflower, California (Bellflower HS/Cerritos JC)
	Carter, Ajani	СВ	6	NyNy Davis	WR	5-8	155	Fr.	RS	Attalla, Alabama (Etowah HS)
	Cobbs, Brian	WR	7	Bishop Davenport	QB	6-2	180	Fr.	HS	Spring, Texas (Spring HS)
94	Coleman, Tavian	DT	7	Xavion Steele	СВ	5-9	170	R-Sr.		Hemet, California (Orange Luthern HS/Fullerton JC)
59	Coles, Connor	PK	8	Brian Cobbs	WR	6-2	210	G-Sr.	TR	Alexandria, Virginia (Hayfield HS/Maryland)
24	Davenport, Bailee	RB	8	Hale Motu'apuaka	DT	6-1	280	Sr.*	3L	Honolulu, Hawaii (Punahou HS)
7	Davenport, Bishop	QB	9	Daniel Grzesiak	DE	6-1	245	G-Jr	TR	Los Angeles, California (Crenshaw HS/Nevada)
	Davis, Josh	WR	9	Kyle Van Leeuwen	WR	5-9	175	Jr.*	1L	Provo, Utah (Timpview HS)
	Davis, NyNy	WR	10	Justin McGriff	WR	6-6	215	Sr.*	2L	Tampa, Florida (Jefferson HS/ASA College of Miami)
	Dolphin, Chandler	OL	10	AJ Vongphachanh	ILB	6-2	230	Sr.*	3L	Pasco, Washington (Chiawana HS)
	Drew, JD	СВ	11	Byron Vaughns	DE	6-4	225	Jr.	1L	Fort Worth, Texas (Eastern Hills HS/Texas)
	Edwards, Alfred	OL	12	Ajani Carter	СВ	6-0	195	Sr.*	3L	Houston, Texas (North Shore HS)
	Fitzgerald, Paul	DE	12	ChaseTuatagaloa	QB	6-4	215	Fr.	HS	Orem, Utah (Orem HS)
	Fonoti-Maikui, Lofa	OLB	13	Quinton Hadnot	WR	6-0	185	R-So.		San Marcos, California (Mission Hills HS)
	Garcia, Jacob	LS	14	Bronson Olevao	ILB	6-1	215	Fr.	HS	Salt Lake City, Utah (Highland HS)
	Gonzalez, Rock	DE	15	OttoTia	WR	6-4	220	Fr.	RS	Layton, Utah (Northridge HS)
	Grzesiak, Daniel	DE	16	Jamie Nance	CB	6-1	165	So.	1L	Blanchard, Oklahoma (Blanchard HS/Nebraska)
	Hadnot, Quinton	WR	16	Levi Williams	QB	6-5	230	So.	TR	Canyon Lake, Texas (Smithson Valley HS/Wyoming)
	Hansen, Johnson	DT	18	JD Drew	CB	6-0	150	Fr.	HS	Tulsa, Oklahoma (Booker T. Washington HS)
	Holliday, Kingsley	OL	18	Malachi Keels	WR	6-2	190	Fr.	HS	Escondido, California (Orange Glen HS)
	luferov, Nikita	OL	19	Ike Larsen	S	5-10	175	Fr.	RS	Smithfield, Utah (Sky View HS)
	Jolley, Kaden Jones, Cooper	DE RB	<u>19</u> 20	Austin Okerwa	WR	6-1 6-0	185 225	Fr. R-Fr.	HS TR	Salt Lake City, Utah (Skyline HS)
	Joyce, Cole	ILB	20	Cole Joyce Timm Van Leeuwen	ILB WR	6-0 6-2	170	r-rr. Fr.	RS	Bentonville, Arkansas (Bentonville HS/UCF)
	Joyner Jr., Patrick	DE	21	Josh Davis	WR	6-2 6-1	185	Fr. Fr.	HS	Logan, Utah (Logan HS) Carlsbad, California (Carlsbad HS)
	Keels, Malachi	WR	22	Michael Anyanwu	CB	5-9	165	Sr.*	3L	Covina, California (Charter Oak HS)
	Kellow, Caden	LS	22	Robert Briggs	RB	5-6	175	Fr.	HS	Bellville, Texas (Bellville HS)
	Knapp, Calvin	OL	23	Kaleo Neves	OLB	6-1	195	Jr.*	2L	Honolulu, Hawaii (Timpview (UT) HS)
	Kotsanlee, Stephen	P	23	Jordan Wilmore	RB	5-8	200	Jr.	TR	Inglewood, California (Lawndale HS/Fresno State)
	Lane, Broc	TE	24	Ty Barnett	СВ	5-11	165		TR	North Ogden, Utah (Weber HS/Weber State)
	Lapuaho, Weylin	OL	24	Bailee Davenport	RB	6-0	200	So.	JC	Spring, Texas (Spring HS/Kilgore JC)
	Larsen, Ike	S	25	Quentin Riley	WR	6-1	185	Fr.	HS	Meridian, Idaho (Meridian HS)
	Legas, Cooper	QB	25	Jett Solomon	S	5-10	190	Fr.	HS	Las Vegas, Nevada (Desert Pines HS)
	MacGillivray, Ryder	WR	26	Kyrese Rowan	WR	5-10	175	So.	TR	Ogden, Utah (Roy HS/Utah)
	Maile, Bo	DT	27	Hunter Reynolds	S	6-0	200	G-Sr.	1L	South Orange, New Jersey (Choate Rosemary Hall/Michigan)
47	Marks, Ryan	Р	28	Lofa Fonoti-Maikui	OLB	6-1	190	Fr.	HS	Layton, Utah (Northridge HS)
	McGriff, Justin	WR	30	Josh Williams	ILB	6-1	200	Fr.	HS	Mesquite, Texas (Mesquite HS)
	Meacham, Wade	OL	31	Cooper Jones	RB	5-6	170	Sr.*	1L	Elko, Nevada (Elko HS/Butte CC)
	Migao, Elia	OL	32	Paul Fitzgerald	DE	6-3	230	Fr.	HS	Idaho Falls, Idaho (Thunder Ridge HS)
	Migao, Enoka	DE	33	Max Alford	ILB	6-1	230	Fr.	HS	Park City, Utah (Park City HS)
	Moa, Sione	ILB	36	Dusten Ramseyer-Burdet		5-11	180	Jr.	RS	Anahola, Hawaii (Kapaa HS/Linfield)
_	Motes, Cole	OL	37	Wes Wright	OLB	6-1	200	Jr.	TR	Manti, Utah (Manti HS/BYU)
	Motu'apuaka, Hale	DT	39	Jaden Smith	CB	5-9	170	Jr.	1L	Richmond, Texas (Foster HS/Incarnate Word)
	Motu'apuaka, Tavo	OL	40	Sione Moa	ILB	6-1	220	Fr.	RS	Ogden, Utah (Weber HS)
	Nance, Jamie	СВ	42	John Ward	DE	6-4	245	So.	TR	Palmdale, California (Palmdale HS/UCLA)
	Neves, Kaleo Nimrod, Elliott	ILB PK	44	Bo Maile	DT	6-2	275	Fr.	RS	South Jordan, Utah (Bingham HS)
	Okeke, Omari	OLB	45	Enoka Migao	DE	6-4	245	Fr.	RS	Temecula, California (Chaparral HS)
	Okerwa, Austin	WR	47 48	Ryan Marks Seni Tuiaki	P DT	5-11	225 270	Fr. Fr.	HS RS	Farmington, Utah (Farmington HS) Salt Lake City, Utah (East HS)
	Olevao, Bronson	ILB	49	Jacob Garcia	LS	6-1 6-0	250	So.	no 1L	Anaheim, California (Servite HS)
	Owens, Jackson	OL	50	Caden Kellow	LS	5-11	220	Fr.	HS	Brentwood, Tennessee (Ravenwood HS)
	Paea, Phillip	DT	56	Johnson Hansen	DT	6-3	295	Fr.	RS	Salt Lake City, Utah (East HS)
	Peoples, Aurion	DT	56	Cole Motes	OL	6-5	295	So.	1L	Thatcher, Arizona (Thatcher HS)
	Pond, Adam	OL	59	Connor Coles	PK	6-0	220	G-Sr.		Bozeman, Montana (Bozeman HS)
	Radford, Bryce	OL	60	Wyatt Bowles	OL	6-5	290	Sr.*	1L	West Point, Utah (Syracuse HS)
	Ramseyer-Burdett, Dusten	S	61	Weylin Lapuaho	OL	6-4	310	Fr.	HS	South Jordan, Utah (Bingham HS)
	Reynolds, Hunter	S	63	Stephen Kotsanlee	P	6-1	215	Jr.*	2L	Melbourne, Australia (Box Hill HS)
	Riley, Quentin	WR	64	Nikita luferov	OL	6-6	295	Jr.	JC	Petrozavodsk, Russia (Attestat O Srednow/San Mateo JC)
	Rowan, Kyrese	WR	65	Tavo Motu'apuaka	OL	6-5	280	Fr.	HS	Honolulu, Hawaii (Radford HS)
	Royals, Jalen	WR	67	Adam Pond	OL	6-5	245	Fr.	HS	Lehi, Utah (Skyridge HS)
	Smith, Jaden	СВ	68	Kingsley Holliday	OL	6-2	295	So.	JC	Draper, Utah (Corner Canyon HS/Snow College)
25	Solomon, Jett	S	69	Falepule Alo	OL	6-2	285	Jr.*	1L	Gonzales, Louisiana (West (UT) HS)

2022 UTAH STATE ROSTERS



NUI	MERICAL							AL	PHABETICAL	
No.	Name	Pos.	Ht.	Wt.	CI.	Ехр.	Hometown (High School/Last School)	No.	Name	Pos
70	Teague Andersen	OL	6-5	280	Fr.	HS	Lehi, Utah (Lehi HS)	78	South, Jacob	OL
72	Alfred Edwards	OL	6-7	325	G-Sr.	4L	Redlands, California (Redlands Senior HS)	7	Steele, Xavion	CB
73	Elia Migao	OL	6-2	330	Fr.	RS	Temecula, California (Chaparral HS)	83	Sterzer, Josh	TE
74	Chandler Dolphin	OL	6-3	310	G-Sr.	2L	Sandy, Utah (Alta HS)	1	Switzer, Anthony	OLB
75	Bryce Radford	OL	6-6	305	Fr.	HS	Hyde Park, Utah (Green Canyon HS)	2	Tafisi, MJ	ILB
76	Jackson Owens	OL	6-5	325	Jr.*	1L	Sandy, Utah (East HS)	4	Tatum, Dominic	S
77	Calvin Knapp	OL	6-4	280	Jr.	1L	Jackson, Wisconsin (Germantown HS/Iowa Western CC)	15	Tia, Otto	WR
78	Jacob South	OL	6-6	290	G-Sr.		Anacortes, Washington (Anacortes HS)	95	Tomczyk, Adam	DT
79	Wade Meacham	OL	6-5	310	G-Sr.	*2L	Layton, Utah (Layton HS)	12	Tuatagaloa, Chase	QB
81	Jalen Royals	WR	6-0	190	So.	JC	Powder Springs, Georgia (Hillgrove HS/Georgia Military College)	48	Tuiaki, Seni	DT
83	Josh Sterzer	TE	6-3	235	Jr.*	2L	Salt Lake City, Utah (Taylorsville HS)	91	Turpin, Tom	DE
84	Ryder MacGillivray	WR	6-1	180	Fr.	RS	Provo, Utah (Provo HS)	4	Tyler Jr., Calvin	RB
85	Parker Buchanan	TE	6-5	240	Fr.	RS	Brigham City, Utah (Box Elder HS)	96	Vakauta, Poukesi	DT
87	Broc Lane	TE	6-4	240	R-So.		Chandler, Arizona (Perry HS)	9	Van Leeuwen, Kyle	WR
88	Garrett Walchli	WR	5-8	160	So.	SQ	Hermiston, Oregon (Hermiston HS)	20	Van Leeuwen, Timm	WR
89	Elliott Nimrod	PK	6-0	180	So.	1L	Bentonville, Arkansas (Bentonville HS/Arkansas State)	0	Vaughn, Terrell	WR
90	Phillip Paea	DT	6-4	305	G-Sr.		Berrien Springs, Michigan (Berrien Springs HS/Michigan)	11	Vaughns, Byron	DE
91	Tom Turpin	DE	6-3	230	Fr.	HS	Washington Terrace, Utah (Bonneville HS)	10	Vongphachanh, AJ	ILB
94	Tavian Coleman	DT	6-1	280	So.	JC	Humble, Texas (Humble HS/Trinity Valley CC)	88	Walchli, Garrett	WR
94	Kaden Jolley	DE	6-1	220	Fr.	RS	Fruita, Colorado (Fruita Monument HS)	42	Ward, John	DE
95	Adam Tomczyk	DT	6-3	230	Fr.	HS	Los Alamitos, California (Los Alamitos HS)	30	Williams, Josh	ILB
96	Poukesi Vakauta	DT	6-0	290	Jr.*	1L	Euless, Texas (Trinity HS)	16	Williams, Levi	QB
97	Rock Gonzalez	DE	6-2	250	Jr.	JC	Chula Vista, California (Olympian HS/Grossmont JC)		Wilmore, Jordan	RB
99	Aurion Peoples	DT	6-2	305	Sr.	SQ	Compton, California (Lancaster HS/College of the Canyons)	37	Wright, Wes	OLB

^{*-} Has a super senior season available.

/// COACHES / SUPPORT STAFF ///

Head Coach: Blake Anderson (Sam Houston State, 1992), Second Year; Offensive Coordinator (Quarterbacks): Anthony Tucker (Fresno State, 1999), Second Year; Defensive Coordinator (Safeties): Ephraim Banda (Incarnate Word, 2011), Second Year; Special Teams Coordinator (Outside Linebackers): Nick Paremski (Wisconsin-La Crosse, 2003), Second Year; Passing Game Coordinator (Wide Receivers): Kyle Cefalo (Colorado, 2012), Second Year; Assistant Coach (Running Backs): Chuckie Keeton (Utah State, 2015), Second Year; Assistant Coach (Tight Ends): DJ Tialavea (Utah State, 2013), Second Year; Assistant Coach (Offensive Line): Micah James (Middle Tennessee, 2012), Second Year; Assistant Coach (Inside Linebackers): Mike Zuckerman (Miami, Florida, 2012), Second Year; Assistant Coach (Cornerbacks): LaMarcus Hicks (Iowa State, 2006), First Year; Assistant Coach (Defensive Line): Alex Devine (Mississippi State, 2015), First Year; Director of Athletic Development for Football: Paul Jackson (Montclair State, 2006), Second Year; Assistant Strength Coach: Julian Whitehead (Mississippi, 2011), Second Year; Assistant Strength Coach: Thomas Gilson (Massachusetts, 2011), Second Year; Strength Graduate Assistant: Andy Koch (Utah State, 2022), First Year; Senior Offensive Analyst: Michael Gibbs (Delta State, 2016), Second Year; Senior Defensive Analyst: Ethan Morriss (West Texas A&M, 2015), Second Year; Defensive Analyst: Tim Burmeister (Wisconsin-Stevens Point, 2015), Third Year; Defensive Graduate Assistant: BJ Edmunds (Arkansas State, 2019), Second Year; Offensive Graduate Assistant: Hayden Kingston (UCF, 2020), Second Year; Offensive Graduate Assistant: Mac Dieudonne (Webber International, 2016), First Year; Offensive Analyst: Francisco Llanos (Southern Miss, 2013), First Year; Special Teams Quality Control: Bobby Dodd (Arkansas State, 2016), Second Year; Director of Player Development: Austin Albrecht (Utah State, 2016), Second Year; Defensive Recruiting Analyst: Monay Swafford (Minnesota State-Moorehead, 2017), First Year; Offensive Recruiting Analyst: Patrick Allen (Texas A&M, 2019), First Year; Director of Operations: Scotty Conley (Texas A&M-Commerce, 1970), Second Year; Director of Player Personnel: Dave Roberson (Wilmington, 2003), Second Year; On-Campus Recruiting: Rachel Harris (Louisville, 2014), Second Year; Assistant Director of Operations: Mitch Hardy (Arkansas State, 2017), Second Year; Assistant Director of Operations: Mitch Hardy (Arkansas State, 2017), Second Year; Assistant Director of Operations: Mitch Hardy (Arkansas State, 2017), Second Year; Assistant Director of Operations: Mitch Hardy (Arkansas State, 2017), Second Year; Assistant Director of Operations: Mitch Hardy (Arkansas State, 2017), Second Year; Assistant Director of Operations: Mitch Hardy (Arkansas State, 2017), Second Year; Assistant Director of Operations: Mitch Hardy (Arkansas State, 2017), Second Year; Assistant Director of Operations: Mitch Hardy (Arkansas State, 2017), Second Year; Assistant Director of Operations: Mitch Hardy (Arkansas State, 2017), Second Year; Assistant Director of Operations: Mitch Hardy (Arkansas State, 2017), Second Year; Assistant Director of Operations: Mitch Hardy (Arkansas State, 2017), Mitch Hardy (Arkansas State sociate Athletics Director for Sports Medicine: Mike Williams (Utah State, 1996), 24th Year; Assistant Athletics Director for Video Operations: Bill Garren (Idaho State, 2002), 17th Year; Assistant Equipment Manager: Bo Bates (Oregon, 2017), Fourth Year.

/// ON THE SIDELINES ///



Blake Anderson Head Coach



Ephraim Banda Def Coord / Safeties



Nick **Paremski SpecialTeams** Coord./OLB



Cefalo Passing Game Coord./WR



Chuckie Keeton Runnina Backs



DJ Tialavea Tight Ends



Micah James Offensive

Line



Devine Defensive



Tucker

Off. Coord./



LaMarcus **Hicks** Cornerbacks

/// IN THE PRESS BOX ///



Mike Zuckerman Inside Linebackers





2022 UTAH STATE DEPTH CHART

		/// OFFENSE ///
WR	10	Justin McGriff (6-6, 215, Sr., 2L)
	81	Jaylen Royals (6-0, 190, So., JC)
SLOT	0	Terrell Vaughn (5-7, 170, Jr., JC)
	6	NyNy Davis (5-8, 155, Fr., RS)
	84	Ryder McGillivray (6-1, 180, Fr., RS)
LT	72	Alfred Edwards (6-7, 325, G-Sr., 4L)
	77	Calvin Knapp (6-4, 280, Jr., 1L)
	60	Wyatt Bowles (6-5, 290, Sr., 1L)
LG	79	Wade Meacham (6-5, 310, G-Sr., 2L)
	69	Falepule Alo (6-2, 285, Jr., 1L)
	65	Tavo Motu'apuaka (6-5, 280, Fr., HS)
С	74	Chandler Dolphin (6-3, 310, G-Sr., 2L)
	69	Falepule Alo (6-2, 285, Jr., 1L)
	70	Teague Andersen (6-5, 280, Fr., HS)
RG	61	Weylin Lapuaho (6-4, 310, Fr., HS)
	69	Falepule Alo (6-2, 285, Jr., 1L)
	73	Elia Migao (6-2, 330, Fr., RS)
RT	78	Jacob South (6-6, 290, G-Sr., 3L)
	56	Cole Motes (6-5, 295, So., 1L)
	60	Wyatt Bowles (6-5, 290, Sr., 1L)
TE	83	Josh Sterzer (6-3, 235, Jr., 2L)
	87	Broc Lane (6-4, 240, R-So., 1L)
WR	8	Brian Cobbs (6-2, 210, G-Sr., TR)
	15	Otto Tia (6-4, 220, Fr., RS)
	13	Quinton Hadnot (6-0, 185, R-So., SQ)
RB	4	Calvin Tyler Jr. (5-8, 210, G-Sr., 1L)
	23	Jordan Wilmore (5-8, 200, Jr., TR)
	31	Cooper Jones (5-6, 170, Sr., 1L)
QB	5	Cooper Legas (6-1, 215, Jr., SQ)
	16	Levi Williams (6-5, 230, So., TR)
	7	Bishop Davenport (6-2, 180, Fr., HS)

		/// DEFENSE ///
DE	11	Byron Vaughns (6-4, 225, Jr., 1L)
	45	Enoka Migao (6-4, 245, Fr., RS)
DT	96	Poukesi Vakauta (6-0, 290, Jr., 1L)
	94	Tavian Coleman (6-1, 280, So., JC)
DT	8	Hale Motu'apuaka (6-1, 280, Sr., 3L)
	44	Bo Maile (6-2, 275, Fr., RS)
DE	9	Daniel Grzesiak (6-1, 245, G-Jr., TR)
-or-	0	Patrick Joyner Jr. (6-3, 245, Jr., 1L)
	42	John Ward (6-4, 245, So., TR)
ILB	10	AJ Vongphachanh (6-2, 230, Sr., 3L)
	40	Sione Moa (6-1, 220, Fr., RS)
ILB	2	MJ Tafisi (6-0, 235, Jr., TR)
	33	Max Alford (6-1, 230, Fr., HS)
OLB	23	Kaleo Neves (6-1, 195, Jr., 2L)
	5	Omari Okeke (6-2, 190, Jr., JC)
СВ	12	Ajani Carter (6-0, 195, Sr., 3L)
	7	Xavion Steele (5-9, 170, R-Sr., 1L)
S	27	Hunter Reynolds (6-0, 200, G-Sr., 1L)
	36	Dusten Ramseyer-Burdett (5-11, 180, Jr., R
S	19	Ike Larsen (5-10, 175, Fr., RS)
	4	Dominic Tatum (6-3, 180, R-Jr., 2L)
СВ	22	Michael Anyanwu (5-9, 165, Sr., 3L)

18 JD Drew (6-0, 150, Fr., HS)

		/// SPECIALIST ///
P	63	Stephen Kotsanlee (6-1, 215, Jr., 2L)
	47	Ryan Marks (5-11, 225, Fr., HS)
PK	59	Connor Coles (6-0, 220, G-Sr., 2L)
	89	Elliott Nimrod (6-0, 180, So., 1L)
ко	89	Elliott Nimrod (6-0, 180, So., 1L)
	47	Ryan Marks (5-11, 225, Fr., HS)
LS	49	Jacob Garcia (6-0, 250, So., 1L)
	50	Caden Kellow (5-11, 220, Fr., HS)
HLD	63	Stephen Kotsanlee (6-1, 215, Jr., 2L)
	89	Elliott Nimrod (6-0, 180, So., 1L)
PR	31	Cooper Jones (5-6, 170, Sr., 1L)
	0	Terrell Vaughn (5-7, 170, Jr., JC)
KOR	0	Terrell Vaughn (5-7, 170, Jr., JC)
	23	Jordan Wilmore (5-8, 200, Jr., TR)
	31	Cooper Jones (5-6, 170, Sr., 1L)

Bold -- denotes 2021 starter



69	Falepule Alo Fuh-lay-poo-lay Ah-low
70	Teague AndersenTeeg
22	Michael Anyanwu Aun-yawn-wu
12	Ajani Carter Ah-jah-knee
94	Tavin Coleman Tay-vee-in
6	NyNy Davis Nah-Nah
28	Lofa Fonoti-Maikui
	Low-fuh Phone-owe-tee My-koo-ee
9	Daniel Grzesiak Gresh-ick
64	Nikita luferov Nuh-key-tuh U-for-off
18	Malachi Keels Mal-uh-kye Kills
63	Stephen Kotsanlee Kot-sun-lee
61	Weylin Lapuaho Lah-poo-ah-ho
5	Cooper Legas Luh-gah
44	Bo Maile My-lay

79	Wade Meacham Me-chum
73	Elia Migao Eh-lee-uh Ming-ow
45	Enoka Migao Eh-no-kuh Ming-ow
40	Sione Moa See-oh-neh Mo-ah
56	Cole Motes Mow-ts
8	Hale Motu'apuaka
	Huh-lay Mow-too-uh-poo-uh-kuh
65	Tavo Motu'apuaka
	Tah-vo Mow-too-uh-poo-uh-kuh
23	Kaleo Neves Kuh-lay-o Nev-s
5	Omari Okeke Oh-mar-ee Oh-kay-kay
19	Austin Okerwa Oh-kay-ru-wa
14	Bronson Olevao Oh-leh-vow
90	Phillip Paea Pie-uh
99	Aurion Peoples Are-e-on

/// PRONUNCIATION GUIDE ///

Xavion Steele	Za-vee-on
MJ Tafisi	Tuh-fee-cee
Otto Tia	Ah-toe Tee-uh
Adam Tomczyk	Tom-check
Chase Tuatagaloa	. Too-uh-tung-uh-low-uh
SeniTuiaki	Sen-ee Too-ee-uh-kee
Poukesi Vakauta	Poe-kes-e Va-ka-oo-ta
Kyle Van Leeuwen	Van Lou-en
Timm Van Leeuwen .	Van Lou-en
Terrell Vaughn	Tuh-rell
AJ Vongphachanh	Vong-puh-chawn
Garrett Walchli	Wall-cha-lee
	MJ Tafisi



2022 UTAH STATE ROSTER BREAKDOWN



/// SQUAD BREAKDOWN (94) ///	/// REDSHIRTS RETURNING (18) ///	/// NEWCOMERS (cont.) ///
Freshmen 38	OFFENSE (8)	John Ward (So., 6-4, 245, TR) DE
Sophomores 14	Parker Buchanan (Fr., 6-5, 240, HS)TE	Josh Williams (Fr., 6-1, 200, HS) ILB
Juniors	NyNy Davis (Fr., 5-8, 155, HS) WR	Wes Wright (Jr., 6-1, 200, TR) OLB
Seniors 19	Quinton Hadnot (So., 6-0, 185, SQ) WR	SPECIALISTS (2)
	Broc Lane (So., 6-4, 240, 1L)TE	Caden Kellow (Fr., 5-11, 220, HS) LS
/// LETTERMEN RETURNING (29) ///	Ryder MacGillivray (Fr., 6-1, 180, HS) WR Elia Migao (Fr., 6-2, 330, HS) OL	Ryan Marks (Fr., 5-11, 225, HS) F
OFFENSE (13)	Otto Tia (Fr., 6-4, 220, HS)	
Logan Bonner (G-Sr., 6-1, 230, 1L) QB	Timm Van Leeuwen (Fr., 6-2, 170, HS) WR	/// LETTERMEN LOST (28) ///
Wyatt Bowles (Sr., 6-5, 290, 1L) OL	DEFENSE (10)	OFFENSE (13)
Chandler Dolphin (G-Sr., 6-3, 310, 2L) OL	Johnson Hansen (Fr., 6-3, 295, HS) DT	Demytrick Ali'ifua (G-Sr., 6-3, 320, 5L) OL
Alfred Edwards (G-Sr., 6-7, 325, 4L) OL	Kaden Jolley (Fr., 6-1, 220, HS) DE	Brandon Bowling (G-Sr., 5-9, 185, 1L) WR
Cooper Jones (Sr., 5-6, 170, 1L)	Ike Larsen (Fr., 5-10, 175, HS) S	John Gentry (Jr., 5-10, 195, 2L) RB
Justin McGriff (Sr., 6-6, 215, 2L)	Bo Maile (Fr., 6-2, 275, HS)	Maisen Knight (G-Sr., 6-5, 315, 1L) OL
Wade Meacham (G-Sr., 6-5, 310, 2L) OL	Enoka Migao (Fr., 6-4, 245, HS) DE Sione Moa (Fr., 6-1, 220, HS) ILB	Pailate Makakona (Sr., 5-10, 210, 2L) RE Jordan Nathan (G-Sr., 5-9, 185, 5L) WR
Cole Motes (So., 6-5, 295, 1L) OL	Dusten Ramseyer-Burdett (5-11, 180, HS) S	Elelyon Noa (So., 5-8, 200, 2L)
Jacob South (Sr., 6-6, 290, 3L)	Xavion Steele (Sr., 5-9, 170, 1L) CB	Andrew Peasley (Jr., 6-2, 200, 2L) QB
Josh Sterzer (Jr., 6-3, 235, 2L)TE	DominicTatum (Jr., 6-3, 180, 2L) S	Savon Scarver (Sr., 5-11, 175, 5L) WR
CalvinTyler Jr. (G-Sr., 5-8, 210, 1L) RB Kyle Van Leeuwen (Jr., 5-9, 175, 1L) WR	Seni Tuiaki (Fr., 6-1, 270, HS) DT	Carson Terrell (Sr., 6-5, 240, 5L)TE
,		Deven Thompkins (Sr., 5-8, 155, 4L) WR
DEFENSE (12)	/// SQUADMEN RETURNING (5) ///	Quazzel White (Jr., 6-3, 310, TR) OL Derek Wright (Sr., 6-1, 195, 3L)
Michael Anyanwu (Sr., 5-9, 165, 3L) CB Ajani Carter (Sr., 6-0, 195, 3L)	OFFENSE (4)	
Patrick Joyner Jr. (Jr., 6-3, 245, 1L) DE	Falepule Alo (Ĵr., 6-2, 285, 1L) OL	DEFENSE (15)
Hale Motu'apuaka (Sr., 6-1, 280, 3L)	Cooper Legas (Jr., 6-1, 215, SQ) QB	Jaylin Bannerman (G-Sr., 6-5, 230, 3L) DE Shaq Bond (G-Sr., 5-11, 185, 4L) S
Jamie Nance (So., 6-1, 165, 1L) CB	Jackson Owens (Jr., 6-5, 325, 1L)	Cash Gilliam (G-Sr., 6-0, 200, 3L) OLB
Kaleo Neves (Jr., 6-1, 195, 2L) OLB	Garrett Walchli (So., 5-8, 160, SQ) WR	Andre Grayson (G-Sr., 5-8, 160, 4L) CB
Phillip Paea (G-Sr., 6-4, 305, 1L)	DEFENSE (1)	Nick Heninger (G-Sr., 6-2, 235, 3L) DE
Jaden Smith (Jr., 5-9, 170, 1L) CB	Aurion Peoples (Sr., 6-2, 305, SQ) DT	Zahodri Jackson (Sr., 5-10, 185, 4L) CB
Poukesi Vakauta (Jr., 6-0, 290, 1L) DT	//	Cam Lampkin (Sr., 5-10, 170, 3L) CB Patrick Maddox (Jr., 5-10, 205, 2L) OLB
Byron Vaughns (Jr., 6-4, 225, 1L) DE	/// NEWCOMERS (42) ///	Kina Maile (Jr., 6-1, 235, 2L) ILB
AJ Vongphachanh (Sr., 6-2, 230, 3L) ILB	OFFENSE (21)	Kyle Mayberry (G-Sr., 5-10, 180, 1L) CB
SPECIALISTS (4)	Teague Andersen (Fr., 6-5, 280, HS) OL	Monte McGary (G-Sr., 6-0, 180, 1L) S
Connor Coles (G-Sr., 6-0, 220, 2L) PK	Robert Briggs (Fr., 5-6, 175, HS)	Kevin Meitzenheimer (Sr., 6-0, 245, 5L) ILB
Jacob Garcia (So., 6-0, 250, 1L) LS	Bailee Davenport (So., 6-0, 200, JC)	Marcus Moore (G-Sr., 6-2, 270, 2L)
Stephen Kotsanlee (Jr., 6-1, 215, 2L)	Bishop Davenport (Fr., 6-2, 180, HS) QB	Jaymason Willingham (Jr., 6-1, 220, 1L) ILB
2	Josh Davis (Fr., 6-1, 185, HS)	oayassga (o, o ., ==o, .=,
" STARTERS RETURNING (42) "	Kingsley Holliday (So., 6-2, 295, JC) OL Nikita luferov (Jr., 6-6, 295, JC) OL	// 074 PTTP0 / 00T // \ //
/// STARTERS RETURNING (12) ///	Malachi Keels (Fr., 6-2, 190, HS)	/// STARTERS LOST (11) ///
OFFENSE (7) Logan Bonner (G-Sr., 6-1, 230, 1L) QB	Weylin Lapuaho (Fr., 6-4, 310, HS) OL	OFFENSE (5)
Chandler Dolphin (G-Sr., 6-3, 310, 2L) OL	Sione Motu'apuaka (Fr., 6-5, 280, HS) OL	Demytrick Ali'ifua (G-Sr., 6-3, 320, 5L) OL
Alfred Edwards (G-Sr., 6-7, 325, 4L) OL	Austin Okerwa (Fr., 6-1, 185, HS)	CarsonTerrell (Sr., 6-5, 240, 5L)TE DevenThompkins (Sr., 5-8, 155, 4L)WR
Justin McGriff (Sr., 6-6, 215, 2L) WR	Adam Pond (Fr., 6-5, 245, HS) OL Bryce Radford (Fr., 6-6, 305, HS)	Quazzel White (Jr., 6-3, 310, 1L) OL
Cole Motes (So., 6-5, 295, 1L) OL	Quentin Riley (Fr., 6-1, 185, HS)	Derek Wright (Sr., 6-1, 195, 3L) WR
Jacob South (Sr., 6-6, 290, 3L)	Kyrese Rowan (So., 5-10, 175, TR)	DEFENSE (6)
CalvinTyler Jr. (G-Sr., 5-8, 210, 1L) RB	Jalen Royals (So., 6-0, 190, JC) WR	Shaq Bond (G-Sr., 5-11, 185, 4L)
DEFENSE (5)	Chase Tuatagaloa (Fr., 6-4, 215, HS) QB	Cash Gilliam (G-Sr., 6-0, 200, 3L) OLB
Michael Anyanwu (Sr., 5-9, 165, 3L) CB	Terrell Vaughn (Jr., 5-7, 170, JC)	Nick Heninger (G-Sr., 6-2, 235, 3L) DE
Hale Motu'apuaka (Sr., 6-1, 280, 3L) DT Hunter Reynolds (G-Sr., 6-0, 200, 1L) S	Levi Williams (So., 6-5, 230,TR)	Cam Lampkin (Sr., 5-10, 170, 3L) CB
Byron Vaughns (Jr., 6-4, 225, 1L) DE		Marcus Moore (G-Sr., 6-2, 270, 2L)
AJ Vongphachanh (Sr., 6-2, 230, 3L) ILB	DEFENSE (19) Max Alford (Fr., 6-1, 230, HS) ILB	Justin Nice (G-31., 0-2, 223, 12)
	Ty Barnett (R-Fr., 5-11, 165, TR)	
	Tavian Coleman (So., 6-1, 280, JC)	
	Jordan Drew (Fr., 6-0, 150, HS) CB	
	Paul Fitzgerald (Fr., 6-3, 230, HS) DE	
	Lofa Fonoti-Maikui (Fr., 6-1, 190, HS) OLB Rock Gonzales (Jr., 6-2, 250, JC) DE	
	Daniel Grzesiak (G-Jr., 6-1, 245,TR) DE	
	Cole Joyce (R-Fr., 6-0, 225, TR) ILB	
	Omari Okeke (Jr., 6-2, 190, JC) OLB	
	Bronson Olevao (Fr., 6-1, 215, HS) ILB	
	Jett Solomon (Fr., 5-10, 190, HS)	
	Anthony Switzer (Jr., 6-0, 210,TR) OLB MJTafisi (Jr., 6-0, 235,TR) ILB	
	Adam Tomczyk (Fr., 6-4, 230, HS) DT	
	Tom Turpin (Fr., 6-3, 230, HS) DE	



2022 UTAH STATE MEDIA INFORMATION

/// 0040UNG 074FF ///
/// COACHING STAFF ///
Head Coach Blake Anderson
Alma Mater Sam Houston State, 1992
Overall Record 68-46 (9th yr)
School Record 17-9 (2nd yr)
Conference Record 49-23 (9th yr)
Mountain West Record 11-5 (2nd yr)
Bowl Record 3-4
Offensive Coordinator/QB Anthony Tucker
Defensive Coordinator/S Ephraim Banda
• Special Teams Coordinator/OLB Nick Paremski
Passing Game Coordinator/WR Kyle Cefalo
Running Backs Chuckie Keeton
•Tight EndsDJTialavea
Offensive Line Micah James
• Inside Linebackers Mike Zuckerman
Cornerbacks LaMarcus Hicks
Defensive Line Alex Devine
• Senior Offensive Analyst Michael Gibbs
• Senior Defensive Analyst Ethan Morriss
Defensive AnalystTim Burmeister
Defensive Graduate Assistant BJ Edmonds
Offensive Graduate Assistant Hayden Kingston
Offensive Graduate AssistantMac Dieudonne
Offensive Analyst Francisco Llanos
Special Teams Quality Control Bobby Dodd
Head Football Strength Coach Paul Jackson
Assistant Strength Coach Julian Whitehead
Assistant Strength CoachThomas Gilson
• Strength Graduate Assistant Andy Koch

/// TEAM	HNI-761-		
/// 115/5/19/		11//-	

• 2022 Record 6-6	
• MW Record 5-3	
RankingNA	
• Lettermen Returning 30 (O-13, D-13, S-4)	
• Lettermen Lost	
• Starters Returning 12 (O-7, D-5)	
• Starters Lost 11 (O-5, D-6)	
Offensive Starters Returning: 7	
Logan Bonner (QB), Chandler Dolphin (OL), Alfred Ed-	
wards (OL), Justin McGriff (WR), Cole Motes (OL), Ja-	
cob South (OL), Calvin Tyler Jr. (RB).	
Defensive Starters Returning: 5	
Michael Anyanwu (CB), Hale Motu'apuaka (DT), Hunter	
Reynolds (S), Byron Vaughns (DE), AJ Vongphachanh	
(ILB).	
	MW Record

/// TEAM HISTORY ///

First Year of Football			1892
Record (Years)	576-562	-31	(124)
• Mountain West Record (Years)		48-3	30 (9)
• Conference Championships (Last)	1	13 (2	2021)
All-Time Bowl Record			6-9

/// STADIUM INFORMATION ///

Name Merlin Olsen Field at Maverik Stadium Capacity
• Capacity
Surface FieldTurf
• Record 159-115
•Year Built

/// MEDIA SCHEDULE - BOWL WEEK ///									
WEDNESDAY	THURSDAY	FRIDAY	SATURDAY	SUNDAY	TUESDAY				
Noon - Head Coach 12:30 pm - Players	Closed Practice Requested players and assistant coaches available after practice.	Travel Day No Availability.	Closed Practice Requested players and coaches available after practice.	Closed Practice No Availability.	vs. Memphis 1:15 pm MT ESPN				
Closed Practice Requested players and assistant coaches available after practice.				MONDAY Closed Practice No Availability.	Post Game Coach Anderson and requested players available in designated media area.				

UTAH STATE MEDIA RELATIONS CONTACTS

- Associate Athletics Director for Media Relations **Doug Hoffman** (435-797-3714 office, 435-881-8011 cell, doug.hoffman@usu.edu) handles all media requests for the Utah State football program, along with Assistant Media Relations Coordinator **Wade Denniston** (435-797-1361 office, 435-787-8587 cell, wade.denniston@usu.edu).
- For updated statistics, rosters, game notes and all Aggie news, go to the official Utah State Athletics website at UtahStateAggies.com.

AGGIE RADIO NETWORK

• Utah State football games are broadcast on the Aggie Radio Network, which includes the following stations: KZNS (1280 AM/97.5 FM) in Salt Lake City, KBLU-LP (92.3 FM) in Logan, KRPX (102.7 FM) in Green River, KRPX (100.3 FM) in Moab, KVSI (1450 AM/104.5 FM) in Montpelier, KRPX (95.9 FM) in Orangeville and KRPX (95.3 FM) in Price, as well as on the internet at www.UtahStateAggies.com. Scott Garrard serves as the play-by-play announcer, while former USU guarterback Kevin White (1988-89) serves as the analyst.

WEEKLY PRESS CONFERENCE

• Utah State head coach **Blake Anderson** will hold his weekly press conference every Monday during the season at noon MT. Selected players will also be available. There will not be a live stream, but the press conference will be posted on USU's website at UtahStateAggies.com.

PRACTICE SCHEDULE / INTERVIEW REQUESTS

• Practices are closed to the media. Requested coaches and players will be available for postpractice phone interviews on Tuesdays each week. All player and assistant coaching staff interview requests should be directed to **Doug Hoffman**. Personal phone numbers will not be made available to media. Players have been instructed not to conduct interviews when contacted without prior approval from the media relations staff.

POST-GAME INTERVIEW POLICY

• The Utah State locker room is closed at all times. Head coach **Blake Anderson** and requested players will be available in the Spetman Auditorium on the second floor of the Jim & Carol Laub Athletics-Academics Complex after a brief cooling off period. Video of each post-game press conference will be made available at UtahStateAggies.com. Post-game interviews on the road will be held in accordance with the host school's procedures.

PRESS BOX AND GAMEDAY SERVICES

- Access to the press level (fifth floor) of the West Stadium Center is located on the northwest side of Maverik Stadium. A pregame meal will be served one hour prior to kickoff. Packets with pregame information will be distributed in advance of kickoff on game day. Stat monitors with live, updated statistics are provided for radio and television, while print media can access the same information utilizing StatBroadcast.
- Photographers have access to both the press level (fifth floor) of the West Stadium Center and the Spetman Auditorium on the second floor of the Jim & Carol Laub Athletics-Academics Complex. The Spetman Auditorium is not available until one hour prior to kickoff each game day.
- Requests for working credentials for the 2022 Utah State football season must be sent to Doug Hoffman. Media parking is located in the C lot on the north side of Maverik Stadium.

TWITTER

• Follow all of the Aggie coaches and the program on Twitter: Blake Anderson @CHbanderson; Anthony Tucker @AnthonyJTucker; Ephraim Banda @CoachBanda; Nick Paremski @CoachP_UtahSt; Kyle Cefalo @kcef35; Chuckie Keeton @CoachKeeton; DJ Tialavea @DjTialavea_86; Micah James @CoachMicahJames; Mike Zuckerman @Coach_Zuck; LaMarcus Hicks @LaMarcusHicks; Alex Devine @CoachAlexDevine; and Utah State Football @USUFootball.

COLLEGEPRESSBOX.COM

• Collegepressbox.com is the official media website for Division I football. Access and download game notes, quotes, statistics, media guides, headshots, logos and more for all FBS schools, conferences, postseason games, awards and the College Football Playoff. For access, please register for an account at collegepressbox.com/register.



2022 UTAH STATE POSTSEASON HONORS







REYNOLDS NAMED PROFOOTBALLFOCUS HONORABLE MENTION ALL-AMERICAN

• Utah State graduate senior safety **Hunter Reynolds** was named a ProFootballFocus (PFF) Honorable Mention All-American, becoming the first Aggie defensive back to be named an All-American since **Jalen Davis** in 2017, and only the sixth defensive back to earn All-America honors in school history, along with **Nevin Lawson** (2013), **Will Davis** (2012), **Travis Clark** (1988) and **Henry King** (1966).

LARSEN NAMED COLLEGE FOOTBALL NEWS FRESHMAN ALL-AMERICAN

• Utah State redshirt freshman safety Ike Larsen was named a College Football News (CFN) Honorable Mention Freshman All-American, becoming just the fourth player in school history to earn Freshman All-America honors, along with defensive back Jalen Davis (2014), linebacker Kyler Fackrell (2012) and kickoff returner Kevin Robinson (2004).

REYNOLDS AND LARSEN ARE FIRST ALL-AMERICAN TANDEM IN SCHOOL HISTORY

•The 2022 season marks the first time in school history that Utah State has had a pair of defensive backs earn All-America honors in the same season in graduate senior safety **Hunter Reynolds** and redshirt freshman safety **Ike Larsen**.

UTAH STATE HAS NINE PLAYERS NAMED ALL-MOUNTAIN WEST

- Utah State had nine football players earn various all-Mountain West accolades, including graduate senior OL Alfred Edwards, who earned first-team honors. USU also had three players earn second-team all-MW accolades in graduate senior WR Brian Cobbs, graduate senior RB CalvinTyler Jr. and redshirt freshman S Ike Larsen, while five Aggies garnered honorable mention honors in graduate senior OL Chandler Dolphin, graduate senior S Hunter Reynolds, graduate junior DE Daniel Grzesiak, junior ILB MJTafisi and junior WR Terrell Vaughn.
- Edwards is the only Aggie to earn all-conference honors multiple times as he was named an honorable mention selection following the 2021 season.

UTAH STATE SIXTH IN THE MOUNTAIN WEST IN ALL-CONFERENCE HONORS

• Utah State had five offensive and four defensive players recognized for a total of nine all-conference awards, to rank as the sixth-most in the league. San Diego State had a league-best 16 all-conference players and Fresno State was second with 13. Boise State was third (12), followed by Air Force (10), San José State (10), Utah State (9), Colorado State (8), Hawai'i (8), New Mexico (8), UNLV (8), Nevada (7) and Wyoming (7).

UTAH STATE NOTABLES ON ALL-CONFERENCE PLAYERS

- Graduate senior OL **Alfred Edwards** is just the fourth Aggie offensive lineman to earn first-team all-Mountain West honors since Utah State joined the league in 2013, joining **Tyler Larsen** (2013), **Kevin Whimpey** (2014) and **Quin Ficklin** (2018).
- Graduate senior WR **Brian Cobbs** is just the fourth Aggie wide receiver to earn first- or second-team all-MW honors as **Deven Thompkins** was named to the first team last year, while **Hunter Sharp** and **Siaosi Mariner** were both named to the second team in 2015 and 2019, respectively.
- Graduate senior RB **CalvinTyler Jr.** is just the second Aggie running back to earn first- or second-team all-MW honors, as **DarwinThompson** was also named to the second team in 2018.
- Redshirt freshman S **Ike Larsen** is one of just three freshmen and one of just seven underclassmen in the MW to earn first- or second-team all-conference honors this year. **Larsen** is the first USU freshman since **Kyler Fackrell** in 2012, and just the 12th freshman in school history, to earn first- or second-team all-conference accolades. **Larsen** is also just the fifth Aggie defensive back to earn first- or second-team all-MW honors and first since **Jontrell Rocquemore** was also named to the second team in 2018.

SIX AGGIES EARN MOUNTAIN WEST PLAYER OF THE WEEK HONORS IN 2022

• Utah State had six players recognized by the Mountain West this year, led by redshirt freshman S Ike Larsen, who was named the MW Defensive Player of the Week and Freshman of the Week following his performance at Hawai'i. Graduate senior PK Connor Coles and junior P Stephen Kotsanlee were both named the MW SpecialTeams Player of the Week, while true freshman ILB Max Alford, true freshman RB Robert Briggs and true freshman QB Bishop Davenport were all named the MW Freshman of the Week.

FOUR AGGIES INVITED TO COLLEGE GRIDIRON SHOWCASE

- Utah State has four players that have been invited to the 2023 College Gridiron Showcase in Fort Worth, Texas, from Jan. 7-11, 2023, in graduate senior QB **Logan Bonner**, graduate senior PK **Connor Coles**, graduate senior safety **Hunter Reynolds** and graduate senior RB **CalvinTyler Jr**.
- Bonner was also invited to the Tropical Bowl, which will be held from Jan. 16-23, 2023, in Orlanda, Florida.

/// POSTSEASON HONORS ///

The following is a listing of Utah State players who have garnered post-season honors during the 2022 season.

ProFootballFocus

Honorable Mention All-American

- S Hunter Reynolds (6-0, 200, G-Sr., 1L)

College Football News

Honorable Mention Freshman All-American

- S Ike Larsen (5-10, 175, R-Fr., 1L)

First-Team All-Mountain West

- OL Alfred Edwards (6-7, 325, G-Sr., 5L)

Second-Team All-Mountain West

- -WR Brian Cobbs (6-2, 210, G-Sr., 1L)
- S Ike Larsen (5-10, 175, R-Fr., 1L)
- RB Calvin Tyler Jr. (5-8, 210, G-Sr., 2L)

Honorable Mention All-Mountain West

- OL Chandler Dolphin (6-3, 310, G-Sr., 3L)
- DE Daniel Grzesiak (6-1, 245, G-Jr., 1L)
- S Hunter Reynolds (6-0, 200, G-Sr., 1L)
- ILB MJ Tafisi (6-0, 235, Jr., 1L)
- WR Terrell Vaughn (5-7, 170, Jr., 1L)



Graduate Senior OL Alfred Edwards



Graduate Senior WR Brian Cobbs



Graduate Senior RB Calvin Tyler Jr.



Graduate Senior OL Chandler Dolphin



Graduate Junior DE Daniel Grzesiak



Junior ILB M.ITafici



Junior WR Terrell Vaughn





/// MEMPHIS vs. UTAH STATE ///





/// SERIES HISTORY ///

Overall	USU trails, 3-4-0
In Logan	Series tied, 1-1-0
In Memphis	USU trails, 1-3-0
Neutral Site	USU leads, 1-0
Longest USU Win Streak	2, 1970-71
Longest UM Win Streak	2, 1972-77
Largest USU Margin of Victory .	(14) 28-14 10/7/67
Largest UM Margin of Victory	(40) 40-0 10/25/69

/// GAME-BY-GAME RESULTS ///

11-06-65	L	0-7	Α
10-07-67	W	28-14	Ν
10-25-69	L	0-40	Н
11-21-70	W	15-12	Α
10-16-71	W	7-6	Н
10-14-72	L	29-38	Α
09-17-77	L	26-31	Α

/// TOP AGGIES vs. MEMPHIS ///

_	
	Tony Adams (1972) 290 yards on 20-of-35 passing
	Tom Forzani (1972)
Tackles	

/// AGGIE CONNECTIONS ///

- Utah State has one player on its roster from Tennessee in freshman LS Caden Kellow (Brentwood/Ravenwood HS).
- Utah State junior OL Nikita luferov and Memphis redshirt sophomore TE Anthony Landphere both attended College of San Mateo in California.
- Utah State offensive coordinator and quarterbacks coach Anthony Tucker spent two years (2016-17) on staff at Maryland with Memphis defensive coordinator Matt Barnes. USU special teams coordinator and outside linebackers coach Nick Paremski spent one year (2009) on staff at West Texas A&M with Memphis running backs coach Sean Dawkins.

/// **DID YOU KNOW?** ///

- Utah State is 4-5 all-time against teams from the state of Tennessee with a 3-4 record against Memphis, a 1-0 record against Tennessee Tech and an 0-1 record vs. Tennessee. USU last played a team from the Volunteer State in 2018 when it posted a 73-12 home win against the Golden Eagles.
- Utah State has 33 players on its roster from the state of Utah and Memphis has 39 players on its roster from the state of Tennessee.

SCOUTING MEMPHIS

• Memphis is 6-6 on the season and tied for eighth in the American Athletic Conference with a 3-5 record. The Tigers enter the bowl game after losing their season finale at SMU, 34-31. The Tigers are led by sophomore QB Seth Henigan, who is 265-of-416 (.637) passing for 3,275 yards (272.9 ypg) with 19 touchdowns and eight interceptions. Redshirt sophomore RB Jevyon Ducker leads the team in rushing with 461 yards on 97 carries (4.8 ypc/38.4 ypg) with five touchdowns, and redshirt junior TE Caden Prieskorn has 46 receptions for 593 yards (12.9 ypr/49.4 ypg) with six touchdowns. Defensively, senior LB Xavier Cullens has a teambest 104 tackles, which includes 7.5 tackles for loss, to go along with four fumble recoveries. As a team, UM is averaging 35.1 points and 420.7 yards of offense per game (278.8 passing, 141.9 rushing), and allowing 27.3 points and 371.9 yards of offense (250.2 passing, 121.8 rushing). Ryan Silverfield is 20-16 in his third season as a collegiate head coach.

AGGIES AND TIGERS SERIES HISTORY

• Utah State trails 4-3 in the all-time series against Memphis. The first meeting in the series was in 1965 with UM winning at home 7-0. USU then won three of the next four games, followed by consecutive wins by the Tigers in the last two matchups. This will be the first meeting between the two teams since Memphis posted a 31-26 home win in 1977. This will be the second neutral-site game in the series as USU posted a 28-14 win in Salt Lake City in 1967.

UTAH STATE vs. THE AMERICAN ATHLETIC CONFERENCE

- Utah State is 4-7 all-time against current members of the American Athletic Conference (AAC) with a 3-4 record against Memphis, a 1-0 record against UCF, and 0-1 records against Cincinnati, Houston and South Florida.
- •The last time Utah State played a current member of the AAC was during the 2001 season when it lost at South Florida 34-13, and defeated UCF at home, 30-27.
- This will be Utah State's second meeting against a current AAC team in a bowl game as it lost to Cincinnati 35-19 in the 1997 Humanitarian Bowl, in Boise, Idaho. The Bearcats were a member of Conference USA at the time, while USU played in the Big West Conference.

ANDERSON vs. THE AMERICAN ATHLETIC CONFERENCE

• Utah State head coach Blake Anderson is 0-1 all-time against Memphis and 2-3 all-time against current members of the American Athletic Conference, which includes a 31-13 win against UCF in the 2016 Cure Bowl. In 2020, Anderson's Arkansas State team opend the season with a 37-24 loss at Memphis.

THE MOUNTAIN WEST vs. THE AMERICAN ATHLETIC CONFERENCE

•The Mountain West is 15-11 all-time against current members of the American Athletic Conference, including a 6-0 record in bowl games. In the 2020 Famous Idaho Potato Bowl, Nevada defeated Tulane, 38-27. In the 2020 New Mexico Bowl, Hawai'i defeated Houston, 28-14. In the 2017 Hawaii Bowl, Fresno State defeated Houston, 33-27. In the 2016 Las Vegas Bowl, San Diego State defeated Houston, 34-10. In the 2015 Hawaii Bowl, San Diego State defeated Cincinnati, 42-7. And in the 2009 Armed Forces Bowl, Air Force defeated Houston, 47-27.

AGGIE PLAYERS FROM TEXAS

• Utah State has 12 players on its roster from the state of Texas in graduate senior QB Logan Bonner (Rowlett/Rowlett HS), graduate senior RB Calvin Tyler Jr. (Beaumont/Silsbee HS), senior CB Ajani Carter (Houston/North Shore HS), junior CB Jaden Smith (Richmond/Foster HS), junior DT Poukesi Vakauta (Euless/Trinity HS), junior DE Byron Vaughns (Fort Worth/ Eastern Hills HS), sophomore DT Tavian Coleman (Humble/Humble HS), sophomore RB Bailee Davenport (Spring/Spring HS), sophomore QB Levi Williams (Canyon Lake/Smithson Valley HS), freshman RB Robert Briggs (Bellville/Bellville HS), freshman QB Bishop Davenport (Spring/Spring HS) and freshman ILB Josh Williams (Mesquite/Mesquite HS).

AGGIE COACHES FROM TEXAS

- Utah State has four coaches on its staff that are from Texas in head coach Blake Anderson (Hubbard/Hubbard HS), defensive coordinator/safeties coach Ephraim Banda (San Antonio/ Taft HS), running backs coach Chuckie Keeton (Houston/Cypress Creek HS) and senior defensive analyst Ethan Morriss (Sonora/Sonora HS).
- Anderson was a quarterback and wide receiver at Baylor (1988-89) and Sam Houston State (1990-91), and coached at both Howard Payne College (1994) in Brownwood, and at Trinity Valley CC (1995-98) in Athens.
- Banda played safety at Incarnate Word (2008-10), and coached at both Incarnate Word (2011) and Texas (2012-14) as a student assistant and graduate assistant, respectively.
- Morris was a defensive back at West Texas A&M (2011-15).
- Utah State director of football operations Scotty Conley is from Winnsboro. He played at Texas A&M (1966) and graduated from EastTexas State (1970). Conley served as the head football coach at Trinity Valley CC in Athens (1996-99) and Texas A&M University-Commerce (2004-08). At Trinity Valley CC, he won a NJCAA National Football Championship and was named NJCAA National Coach of the Year in 1997.





$/\!/\!/$ UTAH STATE STATS vs. MEMPHIS STATS IN LAST SEVEN MEETINGS $/\!/\!/$

Score	Total Yds. (Rush-Pass)	TOP	TO	Pen.	3rd Downs	FD
L, 0-7 (A)	237 (134-103) / 250 (171-79)	NA	6/4	4/6	NA	15/14
W, 28-14 (N)	423 (268-155) / 219 (88-131)	NA	5/4	12/7	NA	19/10
L, 0-40 (H)	194 (126-68) / 418 (203-215)	NA	4/1	6/9	NA	10/18
W, 15-12 (A)	327 (271-56) / 385 (285-100)	NA	5/3	6/2	NA	17/12
W, 7-6 (H)	NA	NA	NA	NA	NA	NA
L, 29-38 (A)	411 (121-290) / 496 (316-180)	NA	3/1	2/7	NA	25/30
L, 26-31 (A)	454 (202-252) / 287 (147-140)	NA	1/1	6/5	NA	24/14
L L	, 0-7 (A) N, 28-14 (N) -, 0-40 (H) N, 15-12 (A) N, 7-6 (H) -, 29-38 (A)	., 0-7 (A) 237 (134-103) / 250 (171-79) N, 28-14 (N) 423 (268-155) / 219 (88-131) ., 0-40 (H) 194 (126-68) / 418 (203-215) N, 15-12 (A) 327 (271-56) / 385 (285-100) N, 7-6 (H) NA ., 29-38 (A) 411 (121-290) / 496 (316-180)	., 0-7 (A) 237 (134-103) / 250 (171-79) NA N, 28-14 (N) 423 (268-155) / 219 (88-131) NA ., 0-40 (H) 194 (126-68) / 418 (203-215) NA N, 15-12 (A) 327 (271-56) / 385 (285-100) NA N, 7-6 (H) NA NA ., 29-38 (A) 411 (121-290) / 496 (316-180) NA	., 0-7 (A) 237 (134-103) / 250 (171-79) NA 6/4 N, 28-14 (N) 423 (268-155) / 219 (88-131) NA 5/4 ., 0-40 (H) 194 (126-68) / 418 (203-215) NA 4/1 N, 15-12 (A) 327 (271-56) / 385 (285-100) NA 5/3 N, 7-6 (H) NA NA NA NA ., 29-38 (A) 411 (121-290) / 496 (316-180) NA 3/1	., 0-7 (A) 237 (134-103) / 250 (171-79) NA 6/4 4/6 N, 28-14 (N) 423 (268-155) / 219 (88-131) NA 5/4 12/7 ., 0-40 (H) 194 (126-68) / 418 (203-215) NA 4/1 6/9 N, 15-12 (A) 327 (271-56) / 385 (285-100) NA 5/3 6/2 N, 7-6 (H) NA NA NA NA NA NA NA ., 29-38 (A) 411 (121-290) / 496 (316-180) NA 3/1 2/7	., 0-7 (A) 237 (134-103) / 250 (171-79) NA 6/4 4/6 NA N, 28-14 (N) 423 (268-155) / 219 (88-131) NA 5/4 12/7 NA ., 0-40 (H) 194 (126-68) / 418 (203-215) NA 4/1 6/9 NA N, 15-12 (A) 327 (271-56) / 385 (285-100) NA 5/3 6/2 NA N, 7-6 (H) NA NA NA NA NA ., 29-38 (A) 411 (121-290) / 496 (316-180) NA 3/1 2/7 NA

Note: Utah State numbers are listed first.

/// SERIES NOTABLES BETWEEN UTAH STATE AND MEMPHIS ///

- Memphis has outscored Utah State 148-105, for an average score of 21.4 to 15.0.
- •The team that scores first is 4-2 in the series, as USU has a 2-2 record and UM has a 2-0 record. Furthermore, the team that leads at the half is 6-0 in the series as USU is 2-0 and UM is 4-0.
- •The team with more rushing yards and more yards of total offense has won four of the six games in the series where stats are available.
- •The team with more penalties has won five of the six games in the series where stats are available.
- Utah State has committed more turnovers in all but one game in the series.
- Utah State has had two 100-yard rushers, one 100-yard receiver and two 200-yard passers in series history, and Memphis has had three 100-yard rushers, one 100-yard receiver and no 200-yard passers.

/// AGGIES WITH BOWL GAME EXPERIENCE ///

- Utah State has 37 players on its roster that have played in at least one bowl game in graduate senior QB Logan Bonner, graduate senior WR Brian Cobbs, graduate senior PK Connor Coles, graduate senior OL Alfred Edwards, graduate senior OL Chandler Dolphin, graduate senior OL Wade Meacham, graduate senior DT Phillip Paea, graduate senior S Hunter Reynolds, graduate senior OL Jacob South, graduate senior RB Calvin Tyler Jr., senior CB Michael Anyanwu, senior OL Wyatt Bowles, senior CB Ajani Carter, senior RB Cooper Jones, senior DT Hale Motu'apuaka, senior WR Justin McGriff, senior ILB AJ Vongphachanh, graduate junior DE Daniel Grzesiak, junior DE Patrick Joyner Jr., junior P Stephen Kotsanlee, junior OL Calvin Knapp, junior QB Cooper Legas, junior ILB Kaleo Neves, junior OL Jackson Owens, junior CB Jaden Smith, juniorTE Josh Sterzer, junior OLB Anthony Switzer, junior DT Poukesi Vakauta, junior WR Kyle Van Leeuwen, junior DE Byron Vaughns, junior RB Jordan Wilmore, sophomore LS Jacob Garcia, sophomore OL Cole Motes, sophomore CB Jamie Nance, sophomore PK Elliott Nimrod, sophomore WR Kyrese Rowan and sophomore QB Levi Williams.
- Of the 37 players that have played in bowl games for Utah State, nine have appeared in multiple bowl games (Carter, Edwards, Grzesiak, Joyner, Motu'apuaka, Neves, Reynolds, Rowan, Williams) and one has played in three bowls (Edwards).
- Utah State also has 13 players that have started in bowl games (Anyanwu, Bonner, Dolphin, Edwards, McGriff, Motes, Motu'apuaka, Reynolds, Tyler, Vaughns, Vongphachanh), while Edwards is the only player that has started in two bowl games. In fact, Edwards has started in all three bowl games he has played in during his career.

					D 0101100	<u> </u>				
L. Williams*	28	253	9.0	5	A. Carter	4-4-8				
C. Tyler Jr.	26	120	4.6	1	D. Grzesiak~	3-1-4	1.0	sacks,	1.0TFLs	
C. Legas	7	-10	0.0	0	B. Vaughns	1-2-3	1 P	3U		
L. Bonner	1	0	0.0	0	H. Motu'apuaka	2-0-2	1.0	sacks,	1.0TFLs	
Passing	C-A-I	Yds.	TD	Eff.	H. Reynolds	2-0-2	1 IN	IT, 1 PB	3U	
L. Williams*	20-37-1	361	4	166.28	M. Anyanwu	1-1-2				
C. Legas	11-20-1	171	2	149.82	A. Vongphachanh	1-1-2	1 FF	₹		
L. Bonner	6-10-1	68	0	97.12	P. Joyner	0-1-1				
					J. Nance	0-1-1				
Receiving	No.	Yds.	Avg		K. Neves	0-1-1				
B. Cobbs [^]	4	62	15.5	0	P. Paea	1-0-1				
C. Legas	1	34	34.0	0	J. Smith	1-0-1				
J. McGriff	1	4	4.0	0						
Kickoff Returns	No.	Yds.	Avq	. TD	Kicking	FG-FGA	Lon	g PAT	-PATA	
na					C.Coles	1-1	25	3-3		
Punt Returns	No.	Yds.	Avg	. TD	Punting		No.	Avg.	Long	ı
na	140.	ius.	Avg	. 10	S. Kotsanlee		4	41.0	51	2
KEY										
* at Wyoming; ^ at	Maryland, ~	at Nev	/ada							

/// AGGIES IN OVERTIME ///

• Utah State is 6-6 all-time in overtime, winning three of its last five. USU is 4-3 in one overtime, 2-2 in double overtime, and 0-1 in triple overtime. USU's last overtime game was a 26-20 loss against New Mexico State in the NOVA Home Loans Arizona Bowl on Dec. 29, 2017.

/// MEMPHIS vs. UTAH STATE ///





/// OFFENSIVE COMPARISON ///

Avg.	FBS Rk	Statistic	FBS Rk	Avg.
35.1	22nd	Scoring Offense	99th	23.2
141.9	81st	Rushing Offense	59th	161.9
278.8	22nd	Passing Offense	105th	200.2
420.7	42nd	Total Offense	92nd	362.1
22.3	44th	First Downs	80th	20.3
63.5	44th	Completion %	98th	57.5
2.67	92nd	Sacks Allowed	71st	2.17
6.08	83rd . Tad	ckles for Loss Allow	ed . 63rd	5.50
45.6	26th	3rd Down Offense	115th	32.4
54.2	54th	4th Down Offense	58th	52.9
0.58	51st	Fumbles Lost	30th	0.50
0.67	43rd I	nterceptions Throw	n 129th	1.50
1.25	36th	Turnovers Lost	120th	2.00
88.1	29th	. Red Zone Offense	128th	70.3

/// DEFENSIVE COMPARISON ///

Avg. FBS Rk Statistic FBS Rk Avg.
27.3 75th Scoring Defense 103rd 30.6
121.8 26th Rushing Defense 119th 198.2
250.2 98th Passing Defense 25th 198.4
371.9 63rd Total Defense 84th 396.6
19.8 51st First Downs Allowed 78th 21.0
0.25 10th Defensive TD 29th 0.17
1.42
4.7 110th Tackles for Loss 31st 6.7
41.6 94th 3rd Down Defense 84th 40.5
45.8 44th 4th Down Defense 91st 57.1
0.50 87th Fumbles Gained 87th 0.50
1.08 20th Interceptions Gained 43rd 0.92
1.58 45th Turnovers Gained 62nd 1.42
83.3 64th Red Zone Defense 125th 93.0

/// SPECIAL TEAMS COMPARISON ///

Avg.	FBS Rk	Statistic	FBS Rk	Avg.
0.00	NA	Blocked Punts	7th	0.25
0.08	33rd	Blocked Kicks	9th	0.33
39.76	41st	Net Punting	53rd	39.08
9.88	32nd .	Punt Return	40th	9.30
14.77	124th .	Punt Return Defense	43rd	5.57
23.11	12th	Kickoff Return	96th	18.42
24.22	122nd	Kickoff Return Defense	e 56th	19.41

/// TEAM COMPARISON ///

Avg.	FBS Rk	Statistic	FBS Rk	Avg.
4.00	5th	Penalties	130th	8.58
35.33	9th	Penalty Yards	131st	79.42
+0.33	38th	Turnover Margin	113th	0.58
30:08	61st T	ime of Possession	n 79th	29:12



/// MOUNTAIN WEST STANDINGS ///

MOUNTAIN	MW	Overall
Boise State	8-0	10-3
Air Force	5-3	9-3
Wyoming	5-3	7-5
Utah State	5-3	6-6
Colorado State	3-5	3-9
New Mexico	0-8	2-10

WEST	MW	Overall
Fresno State	7-1	10-4
San José State	5-3	7-4
San Diego State	5-3	7-5
UNLV	3-5	5-7
Hawai'i	2-6	3-10
Nevada	0-8	2-10
	0 0	2.10

BOWL GAMES (ALL TIMES MOUNTAIN)

Saturday, Dec. 17

Jimmy Kimmel LA Bowl

• Fresno State 29, Washington State 6

Frisco Bowl

• Boise State 35, North Texas 32

Tuesday, Dec. 20

Famous Idaho Potato Bowl

• San José St. vs. Eastern Michigan (ESPN) 1:30 pm

Thursday, Dec. 22

Lockheed Martin Armed Forces Bowl

• Air Force vs. Baylor (ESPN) 5:30 pm

Saturday, Dec. 24

EasyPost Hawaii Bowl

• San Diego St. vs. Middle Tennessee (ESPN) 6 pm

Tuesday, Dec. 27

SERVPRO First Responder Bowl

Utah State vs. Memphis (ESPN)
 1:15 pm

Friday, Dec. 30

Barstool Sports Arizona Bowl

• Wyoming vs. Ohio (Barstool) 2:30 pm

/// MOUNTAIN WEST PRESEASON POLLS ///

• Utah State was picked third in the Mountain Division of the 2022 Mountain West preseason polls.

MOUNTAIN DIVISION

Team (First-Place Votes)	Points
1. Boise State (14)	151
2. Air Force (10)	136
3. UTAH STATE (3)	122
4. Colorado State (1)	90
5. Wyoming	60
6. New Mexico	29

WEST DIVISION

Team (First-Place Votes)	Points
1. Fresno State (20)	160
2. San Diego State (8)	148
3. San José State	105
4. UNLV	66
5. Nevada	58
6. Hawai'i	51

/// TEAM NOTABLES ///

UTAH STATE FACES MEMPHIS IN SERVPRO FIRST RESPONDER BOWL

• Utah State (6-6, 5-3 MW) will play Memphis (6-6, 3-5 AAC) in the SERVPRO First Responder Bowl on Tuesday, Dec. 27, at 1:15 p.m. (MT). The game will be nationally televised on ESPN (Xfinity Ch. 35/668HD, DISH Ch. 140, DirecTV Ch. 206) with Mike Monaco (play-by-play), Charles Arbuckle (analyst) and Nicole Rigoni (reporter) on the call. The game can also be heard nationally on ESPN radio with Brian Estridge (play-by-play), Justin Fuente (analyst) and Chris Mykoskie (reporter).

UTAH STATE NOTABLES HEADING INTO THE BOWL GAME

- Utah State is playing a 13th game for the 10th time in the past 12 seasons after not playing in more than 12 games prior to its current run. The school record for games played in a season is 14 set in 2013, and tied in 2014 and 2021.
- Utah State is 18-19 (.486) all-time in games played during the month of December and 0-0 all-time in known games played on Dec. 27.
- Utah State will be playing on a Tuesday for the first time since the 2015 Famous Idaho Potato Bowl, when it lost to Akron, 23-21.
- Utah State is playing a game in the state of Texas for the first time since 2019 when it lost to Kent State in the Frisco Bowl, 51-41.

A LOOK AT UTAH STATE

• Utah State is 6-6 on the season and finished tied for second place in the Mountain Division of the Mountain West with a 5-3 league record following its 42-23 loss at Boise State in its regular season finale. Offensively, USU is led by junior QB Cooper Legas, who is 128-of-209 (.612) passing for 1,465 yards (162.8 ypg) with 11 touchdowns and nine interceptions. Graduate senior RB CalvinTyler Jr. leads the team in rushing with 1,043 yards on 237 carries (4.4 ypc/86.9 ypg) with seven touchdowns, and graduate senior WR Brian Cobbs has a team-best 70 receptions for 844 yards (12.1 ypr/70.3 ypg) and four touchdowns. Defensively, senior LB AJ Vongphachanh leads the team with 92 tackles, which includes 8.0 tackles for loss, while graduate senior S Hunter Reynolds has 88 tackles, which includes 2.5 tackles for loss. As a team, USU is averaging 23.3 points and 362.3 yards of total offense (200.2 passing, 162.1 rushing), and allowing 30.6 points and 396.6 yards (198.4 passing, 198.2 rushing).

UTAH STATE WINS SIX GAMES FOR 39TH TIME IN SCHOOL HISTORY

- Utah State has won at least six games 39 times in school history and 10 times in the past 12 seasons. With a victory in its bowl game, USU will finish the season with seven or more wins for the eighth time in the past 12 years, joining the 2011 (7 wins), 2012 (11 wins), 2013 (9 wins), 2014 (10 wins), 2018 (11 wins), 2019 (7 wins) and 2021 (11 wins) teams, and for the 28th time in school history.
- Utah State also finished Mountain West play with a 5-3 record, marking the ninth time in the last 12 years that it has won at least five league games. Overall, USU has now won five or more conference games 19 times in school history.

UTAH STATE MILESTONES THAT EQUAL SUCCESS

• Utah State has won 43 of its last 53 games when it has a 100-yard rusher, including a 5-1 record this year, and 49 of its last 57 contests when rushing at least 40 times in a game, including a 5-2 record this year. USU has also won 66 of its last 71 games when scoring at least 30 points, including a 4-0 record this season.

LOOKING AHEAD TO 2023

• Heading into the 2023 season, Utah State will return 15 starters (O-5, D-10) and 45 letterwinners (O-20, D-22, S-3) from this year's team. USU will lose seven starters (O-6, D-1) and 11 letterwinners (O-6, D-4, S-1).

CONFERENCE CHAMPIONSHIP HISTORY

Utah State has won or shared 13 league titles in school history (1921, 1935, 1936, 1946, 1960, 1961, 1978, 1978, 1993, 1996, 1997, 2012, 2021).

DID YOU KNOW?

 Utah State has only had eight players (5 offense, 3 defense) start all 12 games this year in graduate senior WR Brian Cobbs, graduate senior OL Chandler Dolphin, graduate senior OL Wade Meacham, graduate senior S Hunter Reynolds, graduate senior RB Calvin Tyler Jr., senior ILB AJ Vongphachanh, graduate junior DE Daniel Grzesiak and freshman OL Weylin Lapuaho.





/// UTAH STATE CONNECTIONS WITH THE DALLAS COWBOYS AND THE NFL ///

MERLIN OLSEN - LOS ANGELES RAMS (NFL)

• A native of Logan, Utah, **Merlin Olsen** was a two-time All-American (1960-61) as a defensive lineman at Utah State and won the 1961 OutlandTrophy as the nation's outstanding interior lineman. In his final two seasons, USU went 19-3-1, played in the Sun Bowl (1960) and Gotham Bowl (1961) and was nationally ranked both years. In fact, Olsen's 1961 team finished 10th in the nation, which is the highest-ever ranking for a USU team. As the second player selected in the 1962 NFL Draft, Olsen became a charter member of the Los Angeles Rams, and the famed "Fearsome Foursome." In 15 pro seasons, he was named to an NFL record 14 Pro Bowls. Olsen was named the NFL's Defensive Rookie of the Year in 1962 and was the league's Most Valuable Lineman in 1973. He was enshrined in the Pro Football Hall of Fame in 1982 and earned a spot on Sports Illustrated's all-time NFL team.

CORNELL GREEN - DALLAS COWBOYS (NFL)

• Cornell Green was a two-time All-American basketball player for Utah State (1961-62) that spent 13 seasons in the NFL with the Dallas Cowboys as a defensive back as an undrafted free agent. Green, who never played football in college, set the Aggie career rebounding record with 1,067, which still stands today, and is still the fifth-leading scorer in USU history with 1,890 points. His 745 points in 1962 are the second-most in school history, while his 403 rebounds in 1960 remain a school record for a season. He was the Skyline Conference MVP as a sophomore in 1960. In his three seasons with the Aggies, USU went to the National Invitation Tournament in 1960 and to the NCAATournament in 1962. The 1960 team finished eighth in the Associated Press Poll and seventh in the Coaches' Poll, which remains the highest year-end basketball ranking in school history. For the Cowboys, Green was a five-time Pro Bowl selection and a three-time first-team All-Pro. He helped the Cowboys to back-to-back Super Bowls (1970-71) and a Super Bowl Championship in 1971. Green never missed a game in 13 seasons as he played 168 games, including 145 consecutive starts for the Cowboys (1962–1974). In 1985, he was named to the Dallas Cowboys 25th Anniversary Team.

MIKE CONNELLY - DALLAS COWBOYS (NFL)

• Mike Connelly played in the NFL for 10 seasons, including eight years with the Dallas Cowboys (1960-67). Connelly spent his first season at guard and then was the starting center the next four years. Connelly also started for the Cowboys in 1967, which included the championship game against the Green Bay Packers, popularly known as the Ice Bowl.

OTHER AGGIE CONNECTIONS WITH THE DALLAS COWBOYS

- Along with **Cornell Green** and **Mike Connelly**, Utah State football has had six other players that have been associated with the Dallas Cowboys.
- Tyrone Couey (DB) was selected in the 14th round of the 1971 NFL Draft with the 363rd overall pick. Couey is the President of the National Historically Black Colleges and Universities Alumni Associations Foundation. Clyde Brock (DT) spent two seasons with the Dallas Cowboys (1962-63). Mike Childers (P) spent one season with the Dallas Cowboys (1975). Micah Knorr (P) spent three seasons with the Dallas Cowboys (2000-02). Chris Randle (S) spent one season with the Dallas Cowboys (2011). And, RobertTurbin (RB) spent one season with the Dallas Cowboys (2015).


DICK MOTTA - DALLAS MAVERICKS (NBA)

• Dick Motta, a native of Midvale, Utah, graduated from Utah State University in 1953 and earned his master's degree from USU in 1960. Motta, who spent 25 years as a head coach in the NBA, was the first head coach of the Dallas Mavericks, hired by the team on July 16, 1980. In his eight seasons in Dallas, he led the Mavericks to the playoffs four times, including the 1987 season, as the team went 55-27 and finished second in the Western Conference, winning their first Midwest Division title (the Mavericks did not win a division title again for 20 seasons). Motta also coached the Washington Bullets to the 1978 NBA Championship and he won the 1971 NBA Coach of the Year Award with the Chicago Bulls. Overall, Motta is eighth all-time with 1,952 games as coach, while ranking 13th with 935 wins.


/// UTAH STATE BOWL HISTORY ///

• Utah State has a 6-9 bowl record all-time as it lost to San José State, 20-0, in the 1946 Raisin Bowl (Fresno, Calif.); lost to Pacific, 35-21, in the 1947 Grape Bowl (Lodi, Calif.); lost to New Mexico State, 20-13, in the 1960 Sun Bowl (El Paso, Texas); lost to Baylor, 24-9, in the 1961 Gotham Bowl (New York City); defeated Ball State, 42-33, in the 1993 Las Vegas Bowl II; lost to Cincinnati, 35-19, in the 1997 Humanitarian Bowl; lost to Ohio, 24-23, in the 2011 Famous Idaho Potato Bowl; defeated Toledo, 41-15, in the 2012 Famous Idaho Potato Bowl; defeated No. 24 Northern Illinois, 21-14, in the 2013 San Diego County Credit Union Poinsettia Bowl; defeated UTEP, 21-6, in the 2014 Gildan New Mexico Bowl; lost to Akron, 23-21, in the 2015 Famous Idaho Potato Bowl; lost to New Mexico State, 26-20 in overtime, in the 2017 NOVA Home Loans Arizona Bowl; defeated North Texas, 52-13, in the 2018 New Mexico Bowl; lost to Kent State, 51-41, in the 2019 Tropical Smoothie Cafe Frisco Bowl; and defeated Oregon State, 24-13, in the 2021 Jimmy Kimmel LA Bowl.

/// FAMOUS ALUMNI ///



Merlin Olsen



Cornell Green



Dick Motta







/// RANKINGS FOR 2022 SEASON ///

/// RANKINGS FOR	2022 S	EASON ///
TEAM	MW	
• Rushing Offense (161.9) 4	59
•Total Offense (362.1)		
 Passing Offense (200.2 		
 Sacks Allowed (2.17) 		
• Scoring Offense (23.2)	6	99
• Completion % (.575)	6	98
• Pass Efficiency (116.5)	8	113
•Tackles for Loss (6.7)	2	31
 Passing Defense (198.4) 		
• Pass Eff. Defense (128.6		
Sacks (1.92)		
• Scoring Defense (30.6)		
•Total Defense (396.6)		
 Rushing Defense (198.2) 		
• Punt Returns (9.3)		
• Punt Return Def. (5.6) .		
• Net Punting (39.1)		
Kickoff Return Def. (19.		
• Kickoff Returns (18.4) .		
•TO Margin (-0.58)	11	113
INDIVIDUAL A	VG. M	IW NCAA
Brian Cobbs (WR)		
Receptions		
Receiving		
ReceivingTD	0.33	. 7
Connor Coles (PK)		
Scoring		
Field Goal %		
Field Goals	1.0	10 73
Daniel Grzesiak (DE)	. = 4	40
Sacks	J.54	10 69
Cooper Jones (RB)	0.0	
Punt Returns	6.8	. 1 30
 Stephen Kotsanlee (P) Punting 	12.7	1 24
• Ike Larsen (S)	-3.7	. 4 34
Blocked Kicks	0.27	. 1 1
Interceptions		
Cooper Legas (QB)		17
Pts. Res. For	8.7	. 4
Completion %		
Yds per Comp 1	1.45	. 5 77
Total Offense 19		
Completions	14.2	. 5 90
Passing TD	1.22	. 5 93
Passing 1		
Yds per Att		
Passing Eff 1:		
Justin McGriff (WR)		
ReceivingTD		
Yds per Rec	14.5	. 8
Jamie Nance (CB)		
Fumbles Rec	0.25	. 1 3
Hunter Reynods (S)		
Interceptions	0.25	. 5 38
Jaden Smith (CB)		
Punt Return TD	0.08	. 2 6
• Calvin Tyler Jr. (RB)		_
Rushing		
All-Purpose	97.6	. 7 77
•Terrell Vaughn (WR)		
KO ReturnTD		
KO Return		
ReceivingTD		
Receptions	4.3	. 7
Receiving	49.2	. 9
AJ Vongphachanh (LB)		
Tackles	7.7	. 8 89

/// MOUNTAIN WEST AND NATIONAL RANKINGS ///

UTAH STATE 59TH IN THE NATION IN RUSHING

- Utah State's offense is fourth in the MW and 59th in the nation in rushing (161.9 ypg), fourth in the MW and 92nd in the nation in total offense (362.1 ypg), fifth in the MW and 105th in the nation in passing offense (200.2 ypg), sixth in the MW and 71st in the nation in sacks allowed with 26 (2.17 pg), sixth in the MW and 98th in the nation in completion percentage (.575), sixth in the MW and 99th in the nation in scoring offense (23.2 ppg), and eighth in the MW and 113th in the nation in passing efficiency (116.5).
- Utah State's offense is also fourth in the MW and 58th in the nation in fourth down conversions at 52.9 percent (18-of-34), and sixth in the MW and 63rd in the nation in tackles for loss allowed with 66 (5.50 pg).

UTAH STATE 25TH IN THE NATION IN PASSING DEFENSE

• Utah State is fifth in the Mountain West and 25th in the nation in passing defense (198.4 ypg), second in the MW and 31st in the nation in tackles for loss with 80 (6.7 pg), eighth in the MW and 63rd in the nation in passing efficiency defense (128.6), ninth in the MW and 89th in the nation in sacks with 23 (1.92 pg), 10th in the MW and 103rd in the nation in scoring defense (30.6 ppg), 11th in the MW and 84th in the nation in total defense (396.6 ypg), and 11th in the MW and 119th in the nation in rushing defense (198.2 ypg).

UTAH STATE HAS TWO DEFENSIVE TOUCHDOWNS ON THE SEASON

• Utah State has scored two defensive touchdowns on the season, both coming in its last four games, to rank second in the Mountain West and 29th in the nation.

UTAH STATE HAS FORCED 17 TURNOVERS ON THE SEASON

• Utah State has forced 17 turnovers (11 interceptions, 6 fumbles) this year to rank seventh in the Mountain West and 62nd in the nation. USU is also fifth in the MW and 43rd in the nation with 11 interceptions (0.9 pg), and seventh in the MW and 87th in the nation in fumbles recovered with six (0.50 pg). Conversely, USU is fifth in the MW and 30th in the nation in fumbles lost with six (0.50 pg), and 12th in the MW and 129th in the nation in interceptions thrown with 18 (1.50 pg).

UTAH STATE SEVENTH IN THE NATION WITH THREE BLOCKED PUNTS

- Utah State is one of 12 teams in the nation that has blocked three punts this season (vs. Alabama, vs. UNLV, vs. San José State) as it is tied for seventh in the nation. USU also blocked an extra point against San José State as it ranks ninth in the nation in blocked kicks this year with four. In all, USU has blocked five punts in its last 14 games dating back to the 2021 season.
- Utah State is third in the Mountain West and 40th in the nation in punt returns (9.3 ypr), third in the MW and 43rd in the nation in punt return defense (5.6 ypr), third in the MW and 53rd in the nation in net punting (39.1 ypp), eighth in the MW and 56th in the nation in kickoff return defense (19.4 ypr), and eighth in the MW and 96th in the nation in kickoff returns (18.4 ypr).

AGGIES IN THE MOUNTAIN WEST AND NCAA RANKINGS

• Redshirt freshman S Ike Larsen is tied for first in the nation with three blocked kicks (0.27 pg), and is third in the MW and 17th in the nation with four interceptions (0.36 pg). Junior WR Terrell Vaughn is tied for second in the nation with his one kickoff return for touchdown (0.08 pg), and is third in the MW and 12th in the nation in kickoff returns (25.5 ypr), third in the MW in receiving touchdowns with five (0.42 pg), seventh in the MW in receptions (4.3 pg) and ninth in the MW in receiving (49.2 ypg). Senior RB Cooper Jones is first in the MW and 30th in the nation in punt returns (6.8 ypr). Junior CB Jamie Nance is third in the nation in fumbles recovered with three (0.25 pg). Junior CB Jaden Smith is second in the MW and sixth in the nation with one punt return for touchdown (0.08 pg). Graduate senior WR Brian Cobbs is third in the MW and 31st in the nation in receptions (5.8 pg), fourth in the MW and 59th in the nation in receiving (70.3 ypg), and seventh in the MW in receiving touchdowns with four (0.33 pg). Junior P Stephen Kotsanlee is fourth in the MW and 34th in the nation in punting (43.7 ypp). Junior QB Cooper Legas is fourth in the MW in points responsible for (8.7 pg), fourth in the MW and 68th in the nation in completion percentage (.615), fifth in the MW and 77th in the nation in yards per completion (11.45), fifth in the MW and 89th in the nation in total offense (193.7 ypg), fifth in the MW and 90th in the nation in completions (14.2 pg), fifth in the MW and 93rd in the nation with 11 passing touchdowns (1.22 pg), fifth in the MW and 93rd in the nation in passing (162.8 ypg), sixth in the MW and 71st in the nation in yards per attempt (7.01), and sixth in the MW and 82nd in the nation in passing efficiency (128.9). Graduate senior RB Calvin Tyler Jr. is fifth in the MW and 35th in the nation in rushing (86.9 ypg), and seventh in the MW and 77th in the nation in all-purpose yards (97.6 ypg). Graduate senior S Hunter Reynolds is fifth in the MW and 38th in the nation with three interceptions (0.25 pg). Senior WR Justin McGriff is seventh in the MW in receiving touchdowns with four (0.33 pg), and eighth in the MW in yards per reception (14.5). Graduate senior PK Connor Coles is ninth in the MW in scoring (6.5 ppg), ninth in the MW and 88th in the nation in field goal percentage (.688), and 10th in the MW and 73rd in the nation in field goals made with 10 (1.0 pg). Senior ILB AJ Vongphachanh is eighth in the MW and 89th in the nation in tackles (7.7 pg). And, graduate junior DE Daniel Grzesiak is 10th in the MW and 69th in the nation in sacks with 6.5 (0.54 pg).

DID YOU KNOW?

- Utah State is one of just five Football Bowl Subdivision (FBS) teams with multiple kick returns for a touchdown this year as USU has returned a kickoff and a punt for a touchdown. Indiana has two kickoff returns for a touchdown, while Mississippi State, Oklahoma State and South Carolina have all returned one kickoff and one punt for a touchdown this season.
- Utah State is one of just 27 Football Bowl Subdivision (FBS) teams that has returned a kickoff for a touchdown this season and one of 28 teams that have returned a punt for a touchdown.





313 vs. UNI V

108 vs. UConn

306 vs. Boise State

/// TEAM NOTABLES ///

UTAH STATE WINS FIVE OF ITS FINAL SEVEN GAMES TO GET BOWL ELIGIBLE

- After starting the season with a 1-4 record, including four-straight losses, Utah State finished the regular season by winning five of its final seven games. One of the main reasons for USU's recent success has been turnovers. During its first five games, USU was minus eight in turnovers as it committed 15 turnovers and forced seven. During its last seven games, USU is plus one in turnovers as it has committed nine turnovers and forced 10.
- •This year's team is just the third in school history to play in a bowl game after starting the season with a losing record. USU's 1993 team started the year with a 1-5 record before winning its final six games, including its first-ever bowl win with a 42-33 victory against Ball State in the Las Vegas Bowl II. And, the 2011 team had a 2-5 record before winning five-straight games to snap a 14-year bowl drought as it played in the Famous Idaho Potato Bowl.

UTAH STATE BLOCKS TWO KICKS AGAINST THE SPARTANS

• For the second time under head coach **Blake Anderson**, Utah State blocked two kicks in a game as it blocked an extra point and punt against San José State (11/19), returning the blocked punt 56 yards for a touchdown. USU also blocked two punts at No. 19 San Diego State in the 2021 Mountain West Championship Game. Overall, USU has blocked four kicks this year (3 punts, 1 extra point) and seven kicks (5 punts, 1 field goal, 1 extra point) under **Anderson**. The school record for blocked kicks in a season is six set in 2012.

UTAH STATE WINNING GAMES IN ALL THREE PHASES

• Utah State has definitely maximized all three phases of its football team this year as it has scored three special teams touchdowns and two defensive touchdowns, to go along with its 30 offensive touchdowns. In fact, Utah State has scored four non-offensive touchdowns in its last four games as it had a special teams and defensive touchdown against New Mexico (fake field goal and fumble), a defensive touchdown against Hawai'i (interception), and a special teams touchdown against San José State (blocked punt).

UTAH STATE'S DEFENSE LIMITING POINTS FOLLOWING TURNOVERS

• Utah State's opponents have scored just 46 points on 24 Aggie turnovers this season. If you take away three pick-sixes, USU's defense has allowed just 25 points on 21 turnovers.

UTAH STATE WINS 11TH STRAIGHT ONE-SCORE GAME

• Utah State improved to 4-0 on the season in one-score games following its 35-31 victory against San José State (11/19). In fact, USU has won eight-straight one-score games under head coach **Blake Anderson** and 11 straight overall as its last loss in a one-score game was at Wake Forest (L, 35-38) to begin the 2019 campaign.

UTAH STATE HAS FIVE COME-FROM-BEHIND WINS THIS SEASON

- Utah State has had to come-from-behind to win five of its six games this year as it trailed UConn 14-0 in the first quarter before posting a 31-20 win, trailed Air Force 24-20 in the fourth quarter before posting a 34-27 win, scored 10 of the final 13 points to defeat Colorado State 17-13, after trailing 10-7 at halftime, scored the final 20 points to post a 27-10 home win against New Mexico, after trailing 10-7 at halftime, and scored a touchdown in the final three minutes against San José State for a 35-31 win.
- Overall, Utah State has won 12 games under head coach **Blake Anderson** when it has trailed at some point in the contest, which includes rallying from double-digit deficits in seven games.
- Utah State has won five games under **Anderson** when trailing in the fourth quarter, as it rallied to defeat Washington State, Air Force and UNLV last year, and Air Force and San José State this year.
- And, Utah State is a perfect 14-0 under **Anderson**, including a 5-0 record this year, when it has the lead heading into the fourth quarter.

AGGIES BITTEN BY INJURY BUG

- Utah State has had 15 starters miss a combined 53 games this season due to injury in graduate senior DT **Phillip Paea** (9), junior WR **Kyle Van Leeuwen** (9), graduate senior QB **Logan Bonner** (8), redshirt freshman DT **Seni Tuiaki** (8), junior ILB **MJ Tafisi** (4), senior CB **Ajani Carter** (3), senior CB **Michael Anyanwu** (2), junior QB **Cooper Legas** (2), junior DE **Byron Vaughns** (2), graduate senior OL **Alfred Edwards** (1), graduate senior OL **Jacob South** (1), senior DT **Hale Motu'apuaka** (1), junior TE **Josh Sterzer** (1), junior DT **Poukesi Vakauta** (1) and redshirt freshman S **Ike Larsen** (1).
- Utah State has had 39 different players make at least one start this season, which is tied for the 14th-most in the nation. USU has also had 22 players make their first-career start this year, while 30 players have made their Aggie debut this season.

DID YOU KNOW?

• Utah State has played four different quarterbacks this year due to injury, including three different starters. First, graduate senior **Logan Bonner** suffered a season-ending injury against UNLV (9/24). Then, USU had to play three quarterbacks against Colorado State (10/15), as junior **Cooper Legas** and sophomore **Levi Williams** were both hurt in the game, which forced true freshman **Bishop Davenport** into action. **Davenport** also started the following weekend at Wyoming (10/22).

/// 2022 SEASON SUPERLATIVES ///

TOP INDIVIDUAL PERFORMANCES

Rushing

1.	Calvin Tyler Jr.	161 vs. UConn
2.	Calvin Tyler Jr.	129 vs. Colorado State
3.	Calvin Tyler Jr.	125 vs. San José State
4.	Calvin Tyler Jr.	113 at Hawai'i
5.	Calvin Tyler Jr.	109 vs. Air Force
6.	Calvin Tyler Jr.	104 vs. BYU

Passing

1. Logan Bonner

2. Cooper Legas

3.	Logan Bonner	281 vs. UConn
Re	ceiving	
1.	Terrell Vaughn	148 vs. Boise State
2.	Brian Cobbs	136 vs. Air Force
3.	Brian Cobbs	122 vs. San José State

Tackles

4. Brian Cobbs

1.	MJTafisi	13 vs. Air Force
1.	AJ Vongphachanh	13 vs. Air Force
3.	AJ Vongphachanh	11 vs. Weber State
4.	MJTafisi	10 vs. UConn
4.	MFTafisi	10 vs. UNLV
4.	AJ Vongphachanh	10 vs. UNLV
4.	AJ Vongphachanh	10 vs. Wyoming
4.	Hunter Reynolds	10 vs. New Mexico
4.	Hunter Reynolds	10 vs. Boise State

TOP TEAM PERFORMANCES - OFFENSE

Rushing

- 1. 261 vs. UConn
- 2. 252 vs. Colorado State
- 3. 204 vs. BYU

Passing

- 1. 325 vs. UNLV
- 2. 306 vs. Boise State
- 3. 281 vs. UConn

Total Offense

- 1. 542 vs. UConn
- 2. 468 vs. Boise State
- 3. 430 vs. San José State

TOP TEAM PERFORMANCES - DEFENSE

Rushing

- 1. 84 by San José State
- 2. 103 by UNLV
- 3. 117 by BYU

Passing

- 1. 42 by New Mexico
- 2. 95 by Air Force
- 3. 119 by UConn

Total Offense

- 1. 258 by New Mexico
- 2. 262 by Colorado State
- 3. 320 by UNLV





/// USU RECORDS ///					
CAREER RU	SHING	YEARS	YDS.		
1. Demario	Brown	1996-1999	4,053		
2. Abu Wils	son	1992, 94-96	3,933		
3. Rick Pari	ros	1976-79	3,537		
4. Louie Gi	ammona	1973-75	3,499		
5. RobertT		2007-09,11	3,315		
6. Emmett		1998-01	2,791		
	Williams	2009-12	2,515		
8. Roger G 9. Tom Lar		1990-91	2,387		
9. Tom Lar		1959-61 2016-19	2,206		
10. Geroid E	-	1966-68	2,145 1,959		
12. Calvin Ty		2021-	1,959		
13. LaJuan I		2014-17	1,846		
14. Maurice		1979-82	1,549		
15. Derrvin		2007, 09-10	1,493		
16. Roy Shiv		1964-65	1,468		
17. Chuckie		2011-15	1,415		
18. John Str	ycula	1969-71	1,412		
19. Kent My	ers	2014-17	1,406		
20. Diondre	Borel	2007-10	1,398		
21. Joey De		2010-13	1,378		
22. Michael		2009-11	1,313		
23. Demetri		1986-89	1,252		
24. Archie G		1972-73	1,235		
25. Devante	•	2015-16	1,225		
26. Profail G		1993-94	1,194		
27. David Fig		2000-03 1971-72	1,193		
28. Jerry Hu 29. Marc Wh	_	1983-84	1,144 1,103		
30. Melvin E		1958-59	1,103		
31. Buddy A		1958-59	1,068		
32. Joe Hill		2011-14	1,052		
33. DarwinT	hompson	2018	1,044		
SEASON RU	ISHING	YEAR	YDS.		
	Brown, Sr.	1999	1,536		
	ammona, Jr.	1974	1,534		
3. RobertT		2011	1,517		
4. Kerwynr	Williams, Sr.	2012	1,512		
5. Abu Wils	son, Jr.	1995	1,476		
6. Louie Gi	ammona, Sr.	1975	1,454		
7. Roger G	rant, Jr.	1990	1,370		
	White, Sr.	2001	1,361		
	White, Jr.	2000	1,322		
10. RobertTi		2009	1,296		
11. Rick Pari		1979	1,236		
12. Joey De		2013	1,221		
13. Archie G 14. Roy Shiv		1973	1,150		
15. Rick Pari		1965 1977	1,138 1,135		
	hompson, Jr.		1,044		
	scheid, Jr.	1960	1,044		
18. Calvin Ty		2022	1,043		
19. Roger G		1991	1,017		
SEASON RE	CEPTIONS	VEAD	NO.		
	nompkins, Sr.	<u>YEAR</u> 2021	102		
2. Kevin Cu		2021	102		
	exander, Sr.	1995	92		
4. Tom For		1972	85		
	nkins, Jr.	1996	82		
6. Kevin Cu		2002	74		
	nkins, Sr.	1997	73		
8. Hunter S	Sharp, Sr.	2015	71		
9. Brian Co	bbs, Sr.	2022	70		
Mike Lee		1993	70		
10. Kendal S	Smith, Sr.	1987	67		

/// OFFENSIVE PLAYER NOTABLES ///

VAUGHN HAS CAREER GAME AGAINST BOISE STATE IN REGULAR SEASON FINALE

• Junior WR **Terrell Vaughn** had a career game in his last outing as he caught a career-high eight passes for a career-high 148 yards, including a career-long 75-yard reception for a touchdown. Overall, it was his first-career 100-yard receiving game. **Vaughn** also scored his first-career rushing touchdown on a 3-yard run as he had a career-high four carries for a career-best 22 yards, to go along with three kickoff returns for 44 yards as he finished the game with a career-high 214 all-purpose yards.

LEGAS HAS CAREER OUTING IN BOISE STATE GAME

- Junior QB **Cooper Legas** had a career game in his last outing at Boise State as he was 23-of-40 passing, both of which are career highs, for a career-best 306 yards with one touchdown and two interceptions. He also carried the ball 15 times for 51 yards as he finished with 357 yards of total offense. Overall, it was his first-career 300-yard passing game and his fourth-career 200-yard passing game.
- In seven games as USU's starting quarterback this year, **Legas** is 121-of-192 (.630) passing for 1,425 yards (203.6 ypg) with 11 touchdowns and eight interceptions, and has rushed for 258 yards on 89 carries (2.9 ypc) and two touchdowns. Overall, USU is 5-2 with **Legas** as its starting quarterback.
- In the only other game where **Legas** saw significant playing time, he was 11-of-20 passing for 171 yards with two touchdowns (62, 5) and one interception in Utah State's 24-13 win against Oregon State in the 2021 Jimmy Kimmel LA Bowl. Against the Beavers, **Legas** became the first FBS quarterback ever to throw a touchdown on his first collegiate pass in a bowl game.

TYLER HAS 10-CAREER 100-YARD RUSHING GAMES

- Graduate senior RB **CalvinTyler Jr.** recorded his sixth 100-yard rushing game of the season and the 10th of his career against San José State (11/19), as he carried the ball 30 times for 125 yards and scored a career-high three touchdowns, which are the most by an Aggie since **DarwinThompson** and **Gerold Bright** both had three rushing touchdowns at Hawai'i in 2018.
- In his previous game at Hawai'i (11/12), **Tyler** carried the ball 25 times for 113 yards and one touchdown, and tied his career high with three receptions for a career-best 50 yards, including a career-long reception of 35 yards, for his first receiving touchdown this year and the second of his career.
- **Tyler** also rushed for 100 yards in three-straight games earlier this season with 104 yards against BYU (9/29)), 109 yards vs. Air Force (10/8) and 129 yards at Colorado State (10/15), and gained a career-high 162 yards on a career-best 33 carries against UConn (8/27) in the season opener.
- Tyler's six 100-yard rushing games this year are the most by an Aggie since Joey DeMartino had seven 100-yard rushing games in 2013.
- **Tyler's** six 100-yard rushing games this year are tied for the second-most in the Mountain West as Brad Roberts (Air Force) has 10, while George Holani (Boise State) and **Tyler** both have six.

TYLER 12TH ALL-TIME AT UTAH STATE IN RUSHING

- Graduate senior RB **Calvin Tyler Jr.** has rushed for 1,927 yards on 433 attempts (4.45 ypc) and 13 touchdowns in his Utah State career, which ranks 12th all-time in school history. Overall, **Tyler** is one of 33 Aggies to rush for 1,000 yards in a career and one of 14 Aggies to rush for 1,500 yards.
- During his collegiate career, which includes four years at Oregon State, **Tyler** has now rushed for 2,051 yards on 463 carries (4.43 ypc) and 15 touchdowns.

TYLER GOES OVER 1,000 RUSHING YARDS FOR THE SEASON

• Graduate senior RB **Calvin Tyler Jr.** has rushed for 1,043 yards on 237 attempts (4.4 ypc) and seven touchdowns this year, becoming just the 15th player in school history to rush for 1,000 yards in a season for the 19th time, and the first to do so since **Darwin Thompson** gained 1,044 yards in 2018. His 1,043 yards are the 18th-most in a single season in school history.

COBBS HAS THREE 100-YARD RECEIVING GAMES THIS SEASON

- Graduate senior WR **Brian Cobbs** posted his third 100-yard receiving game this season and of his career as he tied his career high with 10 receptions for 122 yards on 15 targets against San José State (11/19). **Cobbs** also had eight receptions for a career-high 136 yards, including a 31-yard touchdown, against Air Force (10/8), and eight receptions for 108 yards and a touchdown against UConn (8/27). **Cobbs** also had a career-high 10 receptions for 96 yards and a career-high two touchdowns at No. 19 BYU (9/29). In his last nine games, **Cobbs** has 58 catches for 686 yards (11.8 ypr/76.2 ypg) and three touchdowns.
- Cobbs' three 100-yard receiving games this year are tied for the third-most in the Mountain West as Tory Horton (Colorado St.) and Elijah Cooks (San José St.) both have five 100-yard receiving games, while Nikko Remigio (Fresno St.), Jalen Moreno-Cropper (Fresno State) and Cobbs all have three.

COBBS NINTH IN SINGLE-SEASON RECEPTIONS IN SCHOOL HISTORY

• Graduate senior WR **Brian Cobbs** has 70 catches for 844 yards this year and is tied with **Mike Lee** (1993) for the ninth-most receptions in a single season in school history.

McGRIFF GOES OVER 1,000 CAREER RECEIVING YARDS

• Senior WR **Justin McGriff** had six receptions for 76 yards in his last game at Boise State (11/25) and has now caught 80 passes for 1,037 yards in his career, becoming the 37th player in school history with 1,000 career receiving yards.





/// DEFENSIVE PLAYER NOTABLES ///

VAUGHNS HAS CAREER GAME AGAINST BOISE STATE

• Junior DE **Byron Vaughns** had a career game in his last outing at Boise State (11/25) as he had a career-high 3.5 tackles for loss, which included 1.0 sacks, as part of his six total tackles.

ALFORD HAS TEAM-HIGH SIX TACKLES AGAINST SAN JOSÉ STATE

- •True freshman ILB **Max Alford** had a team-high six tackles in his second-career start against San José State (11/19) and is the first true freshman to lead the Aggies in tackles in a game since **Paul Igboeli** did so during the 2007 season.
- Alford was named the Mountain West Freshman of the Week following his performance against New Mexico (11/5), as he had a career-high eight tackles, which included a career-best 1.5 tackles for loss.

GRZESIAK TIES CAREER HIGH WITH SIX TACKLES AGAINST SPARTANS

• Graduate junior DE **Daniel Grzesiak** tied his career high with six tackles, which included 1.5 sacks and 2.0 tackles for loss, against San José State (11/19). Overall, **Grzesiak** has tied his career high with six tackles in three of his last five games. In his last six games, **Grzesiak** has 30 tackles, which includes 5.5 sacks and 7.5 tackles for loss.

MOTU'APUAKA TIES CAREER HIGHS AGAINST SAN JOSÉ STATE

• Senior DT **Hale Motu'apuaka** tied his career high with 2.0 sacks and 2.5 tackles for loss as part of his five total tackles against San José State (11/19). **Motu'apuaka** also had 2.0 sacks and 2.5 tackles for loss as part of his career-high seven tackles against UNLV (9/24) earlier this year.

CARTER PLAYS WELL IN FIRST GAME BACK IN A MONTH

• Senior CB **Ajani Carter** had four tackles and a career-high two pass breakups against San José State (11/19) as he had missed the previous three games with an injury suffered at Colorado State. **Carter** also had a pass breakup at Boise State (11/25) in his first start since the CSU game.

LARSEN NAMED MOUNTAIN WEST DEFENSIVE PLAYER OF THE WEEK

- Redshirt freshman S Ike Larsen was named the Mountain West Defensive Player of the Week and the MW Freshman of the Week following his performance at Hawai'i (11/12), as he had six tackles, which included a career-high-tying 1.0 sacks and a career-best 2.0 tackles for loss, to go along with a career-high two interceptions, one of which he returned 36 yards for his first-career touchdown. Larsen is the first Aggie to have two interceptions in a game since Shaq Bond did so at UNLV last year, and he is the first USU player to return an interception for a touchdown since Bond did so at San Diego State in 2019.
- Larsen was also named the MW Freshman of the Week after recording a then-career-high seven tackles, to go along with an interception, and his first-career blocked punt at No. 1 Alabama.

INSIDE THE NUMBERS WITH LARSEN

- Redshirt freshman S **Ike Larsen** is the only player in the nation that has four interceptions, three blocked kicks and a defensive touchdown.
- Larsen is the highest-rated defensive back in the Mountain West and No. 7 nationally with an overall grade of 89.9% (ProFootballFocus). In fact, that grade is the second-highest among any player in the MW. He also ranks as the best pass coverage defensive back in the MW with a grade of 87.2%.
- Has allowed just nine receptions for 56 yards on 22 targets this year with no touchdowns and four interceptions, and quarterbacks have a QB rating of 9.1 when throwing at him.
- Larsen is the only freshman, and one of just 23 players in the nation at the FBS level, with four interceptions. Is one of just two players in the MW with at least four interceptions.
- Larsen is the only freshman, and one of just four players in the nation at the FBS level, with four blocked kicks. Is the only player in the MW with four blocked kicks.
- Larsen is one of just eight freshmen in the nation to return an interception for a touchdown.

/// AGGIE TO KEEP YOUR EYES ON ///

#27 | Hunter Reynolds | S | 6-0 | 200 | G-SR | South Orange, New Jersey | Michigan



- Was named a ProFootballFocus Honorable Mention All-American this fall.
- Tied his season high with 10 tackles in his last game at Boise State (11/25), as he now has three double-digit tackle outings this year and four in his career.
- Tied his season high with 10 tackles against New Mexico (11/5), to go along with his first-career touchdown, as he returned a fumble 55 yards for the score.
- Has started all 12 games this year and ranks fourth in the Mountain West and 35th in the nation with three interceptions, which is second on the team. Is also second on the team with

seven pass breakups and 88 tackles.

- Has recorded at least four tackles in every game this year, including a season-high 10 against Weber State (9/10), New Mexico (11/5) and Boise State (11/25). Also had a career-high two pass breakups vs. Air Force (10/8).
- Played in all 14 games, making 12 starts, in his first season at Utah State in 2021 and was second on the team with 83 tackles.
- Spent four years at Michigan (2017-20) and appeared in 20 games as he recorded 22 tackles.

/// UTAH STATE'S RECORD... ///

	Under Anderson	2022
Overall	17-9	6-6
MW	11-5	5-3
Non-Conference		
Home		
Away	9-4	2-4
Neutral	1-0	0-0
Current Streak	I 1	I1
Current Home Streak		
Current Away Streak .	L1	L1
Day Game	6-2	2-1
Night Game	11-7	4-5
September		
October		
November		
December		
vs. top-25 teams	1-3	0-2
vs. non-ranked teams	16-6	6-4
vs. FCS (I-AA)	1-1	0-1
On natural grass		
·		
On artificial surface	16-7	6-4
Scoring first	8-2	3-2
Coming-from-behind		
Leading after 1st quar		
Behind after 1st quart		
Tied after 1st quarter	2-0	0-0
Leading at halftime	9-0	3-0
Behind at halftime	8-8	3-5
Tied at halftime	0-1	0-1
Leading after 3rd quar		
Behind after 3rd quart		
Tied after 3rd quarter	0-0	0-0
Overtime	0-0	0-0
Scoring less than 20 p	nints 1-5	1-3
Scoring 20 + points		
Scoring 30 + points		
Allowing 20 points or		
Allowing 10 points or	less 2-0	1-0
With 100-yard rusher	8-3	5-1
Allowing 100-yard rus		
· ·		
With 300-yard passer		
Allowing 300-yard pas	sser 2-0	1-0
Outgain opponent	14-3	4-2
Total offense + 400 ya	rds 10-2	3-1
Allowing + 400 yards of		
7 moving 1 400 yaras c	71101100 0 7	
NI	0.4	0.4
No turnovers		
Less than three turnov	/ers 15-4	5-3
Three or more turnove	ers 2-5	1-3
No takeaways	2-4	1-3
Three or more takeaw		
Fewer turnovers		
Equal turnovers		
More turnovers		
Control time of posses	ssion 8-2	3-2
Opponent controlsTO		

	/// USU RECORDS ///			
Ī	CAREE	R POINTS	YEARS	PTS.
		minik Eberle	2016-19	359
	2. Ro	bertTurbin	2007-09,11	308
		ad Bohn	1997-2000	284
		ck Diaz	2010-14	253 248
	5. 10 6 Δh	m Larscheid u Wilson	1959-61 1992, 94-96	
	7. De	mario Brown	1996-99	234
	8. Ste	eve Steinke	1996-99 1977-80	204
		nnor Coles	2018-22	202
		cah Knorr	1993-96	197
		R FG MADE minik Eberle	YEARS 2016-19	NO. 64
		ad Bohn	1997-2000	59
		ck Diaz	2010-14	39
		cah Knorr	1993-96	39
		eve Steinke	1977-80	38
	6. VVI	llie Beecher ne Garner	1981-84 1985-87	36 35
	8. Co	nnor Coles	2018-22	34
		ter Caldwell	2007-10	33
	10. Al	Knapp	1973-74	26
		R FG ATT	YEARS	NO.
		ad Bohn	1997-2000	89
		minik Eberle	2016-19 1993-96	81 62
	4. Ste	cah Knorr eve Steinke	1977-80	60
	5. Wi	Ilie Beecher	1981-84	54
	6. Nic	ck Diaz	2010-14	53
		ne Garner nnor Coles	1985-87 2018-22	53 48
		ter Caldwell	2018-22	48
		Knapp	1973-74	42
	CAREE	R FG PCT	YEARS	PCT.
		ss Moody	1988-89	.846
	2. Do	minik Eberle	2016-19	.790
	4. Nic	ug Beach	1990-92 2010-14	.759 .736
		ne Kidman	1999-2002	.710
	6. Co	nnor Coles	2018-22	.708
	Bro 8. Na	ock Warren than Morreale	2012-16 1993-94	.708 .704
		ter Caldwell	2007-10	.688
	10. Wi	Ilie Beecher	1981-84	.667
	EXTRA	POINTS MADE		NO.
	1. Do	minik Eberle	2016-19	167
		ck Diaz ad Bohn	2010-14 1997-2000	136 107
		nnor Coles	2018-22	94
		eve Steinke	1977-80	90
		ter Caldwell	2007-10	85
		cah Knorr ock Warren	1993-96 2012-16	80 79
		shThompson	2012-10	79
		ne Kidman	1999-2002	68
	EXTRA	POINTS ATT	YEARS	NO.
		minik Eberle	2016-19	167
		ck Diaz ad Bohn	2010-2014	140 119
		nnor Coles	1997-2000 2018-22	97
		eve Steinke	1977-80	95
		ter Caldwell	2007-10	86
		ock Warren cah Knorr	2012-16 1993-96	84 84
		ne Kidman	1999-2002	74
		shThompson	2011-13	72
	10. Ch	ris Pella	1963-64	67
		MINITS PCT Minik Eberle	YEARS 2016-19	PCT. 1.000
		ss Moody	1988-89	1.000
	Wi	Ilie Beecher	1981-84	1.000
		ter Caldwell	2007-10	.988
		shThompson ck Diaz	2011-13 2010-14	.972 .971
		than Morreale	1993-94	.971
		nnor Coles	2018-pres.	.969
		ne Garner eve Steinke	1985-87 1977-80	.960 .947
	10. 316	SVE STEILINE	1377-00	.54/

/// SPECIALIST PLAYER NOTABLES ///

LARSEN SETS SCHOOL RECORD WITH THIRD BLOCKED PUNT OF THE SEASON

• Utah State S **Ike Larsen** blocked his third punt of the season against San José State (11/19), which was returned 56 yards for a touchdown. Larsen also blocked a punt against UNLV (9/24), which resulted in a safety. **Larsen's** first blocked punt of the year was at No. 1 Alabama. **Larsen's** three blocked kicks are the most in a single season in school history. The previous record is two blocked kicks, done most recently by **Louy Compton** and **DJ Nelson** in 2017.

NANCE HAS RECOVERED THREE MUFFED PUNTS THIS SEASON

• Junior CB **Jamie Nance** has recovered three muffed punts this season against Hawai'i (11/12), New Mexico (11/5) and Wyoming (10/22), and all three of those recoveries have led to points as USU scored a touchdown following the muffed punt at Wyoming, and converted field goals following the muffed punt against both New Mexico and Hawai'i.

SMITH RETURNS BLOCKED PUNT FOR A TOUCHDOWN AGAINST SPARTANS

• Utah State junior CB **Jaden Smith** returned a blocked punt 56 yards for a touchdown against San José State (11/19) for his first-career score. Overall, it was USU's first touchdown following a blocked punt since doing so against UNLV in 2018.

COLES NAMED MOUNTAIN WEST SPECIAL TEAMS PLAYER OF THE WEEK

• Graduate senior PK Connor Coles was named the Mountain West Special Teams Player of the Week as he scored a career-high-tying 15 points in Utah State's 27-10 Mountain West home win against New Mexico (11/5). Coles, who was 2-of-3 on field goals (49, 27) and 3-for-3 on extra points, scored his first-career touchdown on a 6-yard run on a fake field goal. Coles was also named the Mountain West Special Teams Player of the Week against New Mexico in 2020 and against Washington State in 2021.

COLES IN THE UTAH STATE RECORD BOOKS

• Graduate senior PK **Connor Coles** is 11-of-16 this year and 34-of-48 (.708) in his career on field goals and ranks sixth all-time in career field goal percentage. **Coles**, who is eighth all-time at USU in field goals made and attempted, is 94-of-97 (.969) all-time in extra points and that percentage ranks as the eighth-best all-time at USU. He is also fourth all-time in both extra points made and attempted.

KOTSANLEE NAMED MOUNTAIN WEST SPECIAL TEAMS PLAYER OF THE WEEK

- Junior P **Stephen Kotsanlee** was named the Mountain West Special Teams Player of the Week for the first time in his career following his performance at Colorado State (10/15), as he punted five times for an average of 47.2 yards with three 50-yard punts (58, 55, 59), to go along with one punt being downed inside the 20-yard line.
- Kotsanlee has 22 punts this year and 35 in his career of at least 50 yards, to go along with 23 punts this year and 59 in his career that have been downed inside the 20-yard line. His 43.8 average this season is the fifth-best in school history for a single season.
- Overall, **Kotsanlee** has punted 152 times in his career for an average of 42.6 yards, which is the fourth-best average in school history. This year, Kotsanlee has punted 62 times for an average of 43.8 yards, which is tied for the fifth-best average in school history. Last season, **Kotsanlee** punted 53 times for an average of 42.5 yards, which is the 10th-best single-season average in school history.
- As a freshman in 2020, **Kotsanlee** earned honorable mention all-Mountain West honors as he punted 37 times for an average of 40.7 yards.

VAUGHN SCORES FIRST-CAREER TOUCHDOWN ON KICKOFF RETURN

• Junior WR **Terrell Vaughn** returned a kickoff 100 yards for a touchdown against Weber State (9/10), which is the first of his career, and tied for the third-longest in school history. It is also one of eight kickoff returns in school history that have gone at least 100 yards.

/// ADDITIONAL PLAYER NOTABLES ///

AGGIES WHO HAVE SERVED LDS CHURCH MISSIONS

• Utah State has 11 players on its 2022 roster who have served missions for The Church of Jesus Christ of Latter-day Saints in senior OL Wade Meacham, junior TE Josh Sterzer, junior WR Kyle Van Leeuwen, redshirt freshman CB Ty Barnett, redshirt freshman DT Johnson Hansen, redshirt freshman ILB Sione Moa, redshirt freshman DT Seni Tuiaki, redshirt freshman WR Timm Van Leeuwen, freshman P Ryan Marks, freshman ILB Bronson Olevao and freshman OL Adam Pond.

AGGIES WHO ARE MARRIED

• Utah State has three players on its 2022 roster who are married in senior OL **Wade Meacham**, junior TE **Josh Sterzer** and sophomore OL **Cole Motes**.

ACADEMICALLY SPEAKING

• Utah State has 21 players on its roster that have already received their bachelor's degree and or graduate degree in senior CB Michael Anyanwu, senior QB Logan Bonner, senior WR Brian Cobbs, senior PK Connor Coles, senior OL Chandler Dolphin, senior OL Alfred Edwards, senior WR Justin McGriff, senior OL Wade Meacham, senior DT Phillip Paea, senior S Hunter Reynolds, senior OL Jacob South, senior CB Xavion Steele, senior RB Calvin Tyler Jr., junior DE Daniel Grzesiak, junior DE Patrick Joyner, junior OL Calvin Knapp, junior QB Cooper Legas, junior LB MJTafisi, junior DE Byron Vaughns, sophomore CB Jamie Nance and sophomore QB Levi Williams.





/// 2022 UTAH STATE OPPONENT SCHEDULE / RESULTS ///

UCONN (6-6)		
A 27	at Utah State	L, 20-31
S 3	CENTRAL CONNECTICUT	W, 28-3
S 10	SYRACUSE	L, 14-48
S 17	at #4 Michigan	L, 0-59
S 24	at #12 NC State	L, 10-41
01	FRESNO STATE	W, 19-14
8 0	at FIU	W, 33-12
<u>O 15</u>	at Ball State	L, 21-25
O 29	BOSTON COLLEGE	W, 13-3
N 4	UMASS	W, 27-10
N 12	LIBERTY	W, 36-33
N 19	at ARMY	L, 17-34
D 19	vs. Marshall	12:30 pm

#1 ALABAMA (10-2, 6-2 SEC)

	•	,
S 3	UTAH STATE	W, 55-0
S 10	at Texas	W, 20-19
S 17	UL Monroe	W, 63-7
S 24	VANDERBILT*	W, 55-3
01	at Arkansas*	W, 49-26
<u>0 8</u>	TEXAS A&M*	W, 24-20
O 15	at Tennessee*	L, 49-52
O 22	MISSISSIPPI STATE*	W, 30-6
<u>N 5</u>	at LSU*	L, 31-32 (OT)
N 12	at Ole Miss*	W, 30-24
N 19	AUSTIN PEAY*	W, 34-0
N 26	AUBURN*	W, 49-27
D 31	vs. Kansas State	10 am

WEBER STATE (10-3, 6-2 BIG SKY)

	01A1 = (10 0, 0 = D10 0	,
S 1	WESTERN OREGON	W, 41-5
S 10	at Utah State	W, 35-7
S 17	UTAH TECH	W, 44-14
S 24	at UC Davis*	W, 17-12
8 0	EASTERN WASHINGTON*	W, 45-21
O 15	at Portland State*	W, 42-7
O 22	at Montana State*	L, 38-43
O 29	MONTANA*	W, 24-21
N 5	SACRAMENTO STATE*	L, 30-33
N 12	at Idaho State*	W, 45-7
N 19	at Northern Arizona*	W, 33-31
N 26	NORTH DAKOTA	W, 38-31
D 3	at Montana State	L, 25-33

UNLV (5-7, 3-5 MW)

A 27	IDAHO STATE	W, 52-21
S 10	at California	L, 14-20
S 17	NORTHTEXAS	W, 58-27
S 24	at Utah State*	W, 34-24
S 30	NEW MEXICO*	W, 31-20
07	at San José State	L, 7-40
<u>O 15</u>	AIR FORCE*	L, 7-42
O 22	at Notre Dame	L, 21-44
N 5	at San Diego State*	L, 10-14
<u>N 11</u>	FRESNO STATE*	L, 30-37
N 19	at Hawai'i*	L, 25-31
N 26	NEVADA*	W, 27-22

#19 BYU (8-5)

S 3	at USF	W, 50-21
S 10	#9 BAYLOR	W, 26-20 (OT)
S 17	at #25 Oregon	L, 20-41
S 24	WYOMING	W, 38-24
S 29	UTAH STATE	W, 38-26
8 0	vs. Notre Dame	L, 20-28
O 15	ARKANSAS	L, 35-52
O 22	at Liberty	L, 14-41
O 28	EAST CAROLINA	L, 24-27
N 5	at Boise State	W, 31-28
N 19	UTAHTECH	W, 52-26
N 26	at Stanford	W, 35-26
D 17	vs. SMU	W, 24-23

AIR FORCE (9-3, 5-3 MW)

S 3	NORTHERN IOWA	W, 48-17
S 10	COLORADO	W, 41-10
S 16	at Wyoming*	L, 14-17
S 23	NEVADA*	W, 48-20
0 1	NAVY	W, 13-10
0 8	at Utah State*	L, 27-34
O 15	at UNLV*	W, 42-7
O 22	BOISE STATE*	L, 14-19
N 5	at ARMY	W, 13-7
N 12	NEW MEXICO*	W, 35-3
N 19	COLORADO STATE*	W, 24-12
N 26	at San Diego State*	W, 13-3
D 22	vs. Baylor	5:30 pm

COLORADO STATE (3-9, 3-5 MW)

S 3	at #8 Michigan	L, 7-51
S 10	MIDDLETENNESSEE	L, 19-34
S 17	at Washington State	L, 7-38
S 24	SACRAMENTO STATE	L, 10-41
07	at Nevada*	W, 17-14
<u>O 15</u>	UTAH STATE*	L, 13-17
O 22	HAWAI'I*	W, 17-13
O 29	at Boise State*	L, 10-49
N 5	at San José State*	L, 16-28
N 12	WYOMING*	L, 13-14
N 19	at Air Force*	L, 12-24
N 25	NEW MEXICO*	W, 17-0

WYOMING (7-5, 5-3 MW)

<u>A 27</u>	at Illinois	L, 6-38
S 3	TULSA	W, 40-37 (OT)
S 10	NORTHERN COLORA	DO W, 33-10
S 16	AIR FORCE	W, 17-14
S 24	at #19 BYU	L, 24-38
8 0	SAN JOSÉ STATE*	L, 16-33
<u>O 15</u>	at New Mexico*	W, 27-14
O 22	UTAH STATE*	W, 28-14
O 29	at Hawai'i*	W, 27-20
N 12	at Colorado State*	W, 14-13
N 19	BOISE STATE*	L, 17-20
N 25	at Fresno State*	L, 0-30
D 30	vs. Ohio	2:30 pm
		-

NEW MEXICO (2-10, 0-8 MW)

<u>A 28</u>	MAINE	VV, 41-0
S 4	BOISE STATE*	L, 14-31
S 11	UTEP	W, 27-10
S 18	at LSU	L, 0-38
S 25	at UNLV*	L, 20-31
8 0	WYOMING*	L, 14-27
<u>O 15</u>	at New Mexico State	L, 9-21
O 22	FRESNO STATE*	L, 9-41
<u>N 5</u>	at Utah State*	L, 10-27
N 12	at Air Force*	L, 3-35
N 19	SAN DIEGO STATE*	L, 10-34
N 25	at Colorado State*	L, 0-17

HAWAI'I (3-10, 2-6 MW)

A 28	VANDERBILT	L, 10-63
S 3	WESTERN KY	L, 17-49
S 10	at #4 Michigan	L, 10-56
S 17	DUQUESNE	W, 24-14
S 24	at New Mexico State	L, 26-45
8 0	at San Diego State*	L, 14-16
<u>O 15</u>	NEVADA*	W, 31-16
O 22	at Colorado State*	L, 13-17
O 29	WYOMING*	L, 20-27
N 5	at Fresno State*	L, 13-55
N 12	UTAH STATE*	L, 34-41
N 19	UNLV*	W, 31-25
N 26	at San José State*	L, 14-27

SAN JOSÉ STATE (7-4, 5-3 MW)

<u>S 1</u>	PORTLAND STATE	W, 21-17
S 10	at Auburn	L, 16-24
S 24	WESTERN MICHIGAN	W, 34-6
<u>0 1</u>	at Wyoming	W, 33-16
07	UNLV*	W, 40-7
O 15	at Fresno State*	L, 10-17
O 22	at New Mexico State	Postponed
O 29	NEVADA*	W 35-28
N 5	COLORADO STATE*	W, 28-16
N 12	at San Diego State*	L, 27-43
N 19	at Utah State*	L, 31-35
N 26	HAWAI'I*	W, 27-14
D 20	vs. Eastern Michigan	1:30 pm

BOISE STATE (10-4, 8-0 MW)

<u>S 3</u>	at Oregon State	L, 17-34
S 9	at New Mexico*	W, 31-14
S 17	UT MARTIN	W, 30-7
S 23	at UTEP	L, 10-27
S 30	SAN DIEGO STATE*	W, 35-13
8 0	FRESNO STATE*	W, 40-20
O 22	at Air Force*	W, 19-14
O 29	COLORADO STATE*	W, 49-10
N 5	BYU	L, 28-31
N 12	at Nevada*	W, 41-3
N 19	at Wyoming*	W, 20-17
N 25	UTAH STATE*	W, 42-23
D 3	FRESNO STATE	L, 16-28
D 17	vs. North Texas	W, 35-32



2022 UTAH STATE HEAD COACH

or/QB



/// THE ANDERSON FILE ///

2021-	Utah State – Head Coach
2014-20	Arkansas State – Head Coach
2012-13	North Carolina - Offensive Coordinat

2010-11 Southern Miss - Offensive Coordinator/QB 2008-09 Southern Miss - Run Game Coordinator/QB 2007 Louisiana - Offensive Coordinator/QB

2002-04 Middle Tennessee - Co.Off. Coordinator/QB New Mexico - Wide Receivers 2001 1999-00 New Mexico - Running Backs

Trinity Valley CC – Offensive Coordinator 1998 Trinity Valley CC - Recruiting Coordinator 1995-97 OB/WR/DB

1994 Howard Payne - Wide Receivers Eastern New Mexico - Wide Receivers 1993 Eastern New Mexico - Graduate Assistant 1992

BOWL GAMES (12)

Utah State (1) - 2021 LA

COACHING EXPERIENCE

Arkansas State (6) - 2019 Camellia; 2018 Arizona; 2017 Camellia; 2016 Cure; 2015 New Orleans; 2014 GoDaddv.com

North Carolina (1) - 2013 Belk

Southern Miss (4) - 2011 Hawaii; 2010 Beef 'O' Brady's; 2009 New Orleans; 2008 R+L Carriers

NATIONAL CHAMPIONSHIPS (1)

Trinity Valley Community College (1) - NJCAA, 1997

CONFERENCE CHAMPIONSHIPS (6)

Utah State (1) - Mountain West, 2021 Arkansas State (2) - Sun Belt, 2016, 2015 Southern Miss (1) - Conference USA, 2011 Trinity Valley CC (1) -Texas JC, 1997 Howard Payne (1) -Texas IA, 1994

DIVISIONAL CHAMPIONSHIPS (2)

Utah State (1) -- MW Mountain, 2021 North Carolina (1) -- ACC Coastal, 2012

PLAYING EXPERIENCE

Sam Houston State - Wide Receiver 1990-91 1988-89 Baylor - Quarterback / Wide Receiver

EDUCATION

1994 E. New Mexico - Sports Administration (M.S.) 1992 Sam Houston State - Kinesiology (B.S.)

18

Wife, Brittany; Sons, Coleton, Cason; Daughters, Callie, Collins, Ellison

BLAKE ANDERSON

- Sam Houston State, 1992
- Ninth Year as Division I Head Coach (68-46 Record)
- Second Year at Utah State (17-9 Record)
- Blake Anderson (hired on Dec. 12, 2020) is in his second year as Utah State's head coach and is the 29th head coach in program history. He has a 68-46 overall record, including a 49-23 conference mark. He has posted a 17-9 record at USU, including a 11-5 Mountain West record.
- Anderson has 29 years of coaching experience and has been part of six conference championships. This will be his 12th bowl game as a coach and he won a national championship at the junior college level.
- In his first season at Utah State, Anderson led the Aggies to their first-ever Mountain West Championship with a 46-13 win at No. 19 San Diego State, their sixth bowl win in school history with a 24-13 victory against Oregon State in the Jimmy Kimmel LA Bowl, and a school-record-tying 11 wins as USU was picked to finish fifth in the Mountain Division of the MW in the preseason polls.
- Under Anderson, Utah State tied for the best turnaround in the nation in 2021 as the Aggies became the first FBS program ever to go from zero or one win to 11 wins the following season.
- During the 2021 season, Utah State set 10 school records, including 4,248 passing yards and 41 touchdown passes, and tied four more as it became the first FBS program in eight years to go 7-0 on the road. USU also ranked 15th in the nation in passing offense (303.4 ypg) and 23rd in total offense (445.6 ypg), and was top three in the MW in passing offense, total offense and scoring offense (32.6 ppg).
- Anderson, who was named the AFCA Region 5 Coach of the Year in 2021 at Utah State, mentored a pair of Aggies that broke several single-season school records in quarterback Logan Bonner and wide receiver Deven Thompkins. Bonner set school records in passing touchdowns (36) and passing yards (3,628), while Thompkins set school records for receptions (102) and receiving yards (1,704).
- Overall, Anderson saw nine of his players earn all-Mountain West honors, including Thompkins, who was named a third-team All-American by The Associated Press.
- Anderson came to Utah State after spending seven years as the head coach at Arkansas State, leading ASU to six-consecutive winning seasons and six-straight bowl games from 2014-19, including a 31-13 win against UCF in the 2016 Cure Bowl and a 34-26 win against FIU in the 2019 Camellia Bowl. ASU also won back-to-back Sun Belt Conference Championships under Anderson in 2015 and 2016, and competed for another in 2017.
- During that six-year stretch, the Red Wolves broke 12 school records, including 494.8 yards of total offense per game, 4,106 passing yards and 38 touchdown passes in 2017, 520 points scored and 69 total touchdowns in 2015, and 6,174 yards of total offense and 1,024 total plays in 2014.
- •The Red Wolves won at least seven games, including at least five league games, six-straight years under Anderson, including a nine-victory campaign in 2015 and eight-win seasons in 2016, 2018 and 2019. In all, Anderson posted a 51-37 (.580) record at ASU, including a 38-18 (.679) mark in the Sun Belt Conference. Those 51 wins, 40 of which were by double digits, are tied for the third-most in school history.
- Statistically, Arkansas State annually ranked as one of the top offensive teams in the nation under Anderson. In 2020, the Red Wolves led the Sun Belt Conference and ranked 15th nationally in total offense at 489.7 yards per game. ASU also led the Sun Belt in total offense in 2018 (466.2 ypg), 2017 (494.8 ypg) and 2014 (476.5 ypg), and ranked second in 2015 (438.5 ypg). Furthermore, the 2017 team ranked 10th in the nation in total offense, while the 2018 team was 17th and the 2014 team was 20th nationally.
- As for passing offense, Arkansas State led the Sun Belt Conference and ranked third in the nation in 2020 at 364.4 yards per game. In 2019, the Red Wolves finished second in the conference and 10th in the nation with 312.1 passing yards per game. ASU also led the Sun Belt in passing offense in both 2017 and 2018 with 342.2 and 281.5 passing yards per game, respectively. The 2017 team also ranked fifth nationally in that category, while the 2018 team was 21st in the nation.
- Arkansas State also led the Sun Belt Conference in scoring offense three times under Anderson as the 2017 team averaged 37.8 points per game to rank 13th nationally, while the 2015 team averaged 40.0 points per game to rank 12th in the nation, and the 2014 team averaged 36.7 points per game to rank 18th nationally. In fact, six of Anderson's seven Red Wolves' teams averaged over 30 points per game.
- Overall, each of Anderson's first six squads at Arkansas State ranked among the top-45 teams in the nation in at least 23 combined offensive, defensive and special teams categories, including the 2018 team that led the nation in punt return defense (-1.9 yards per return), the 2016 team that led the nation in tackles for loss (9.6 per game) and the 2015 squad that led the nation in both defensive touchdowns (8) and passes intercepted (26).
- Following the 2019 campaign, Anderson received the Capital One Orange Bowl-FWAA Courage Award and was named the Grant Teaff Coach of the Year, presented annually by the Fellowship of Christian Athletes, as he guided the Red Wolves to an 8-5 record and Camellia Bowl championship after his wife, Wendy, passed away prior to the start of the season following a courageous battle with cancer.
- A two-year letterwinner at wide receiver for Sam Houston State from 1990-91, Anderson was named Southland Conference all-academic as a senior. He also played for two years as a quarterback and receiver at Baylor (1988-89). Anderson graduated with his bachelor's degree in kinesiology from SHSU in 1992. He also attained his master's degree in sports administration from Eastern New Mexico in 1994.





/// COACHING NOTABLES ///

BLAKE ANDERSON CONCLUDING SECOND SEASON AT UTAH STATE

- Blake Anderson is concluding his second season as Utah State's head coach after leading the Aggies to their best-ever season in his first year in 2021 as USU tied the school record with 11 wins (11-3, 6-2 MW), won its first-ever Mountain West Championship with a 46-13 victory at No. 19 San Diego State, posted a 24-13 win against Oregon State in the Jimmy Kimmel LA Bowl and finished the season ranked 24th in the nation in both polls.
- Anderson was one of 19 first-year head coaches at the FBS level in 2021 and was the only one to win nine or more games. Anderson is also the only first-year head coach in school history to win double-digit games. The previous record was nine wins set by Matt Wells in 2013.
- Anderson was named the American Football Coaches Association (AFCA) Region 5 Coach of the Year in 2021 and was a finalist for the Eddie Robinson Coach of the Year Award.
- Anderson has won three conference championships as a head coach with two Sun Belt titles at Arkansas State (2015, 2016), along with one Mountain West title at Utah State (2021). Anderson coached in his seventh bowl game in eight seasons last year and has a 3-4 bowl record.

UTAH STATE RETURNS MAJORITY OF ITS COACHING STAFF

- Utah State is returning eight of its 10 full-time assistants, as only cornerbacks coach **Ray Brown** (Washington State) and defensive line coach **Al Lapuaho** (Nevada) did not return. Those eight returning assistants are the most since the 2010 staff returned all nine of its assistant coaches from the previous season.
- Utah State is returning all three of its coordinators in **AnthonyTucker** (offense), **Ephraim Banda** (defense) and **Nick Paremski** (special teams) for the first time since 2013, when **Kevin McGiven** (offense), **Todd Orlando** (defense) and **Dave Ungerer** (special teams) were each in their second seasons, respectively.
- Utah State head coach **Blake Anderson** has three former Aggies on staff in running backs coach **Chuckie Keeton** (2011-15), tight ends coach **DJTialavea** (2010-13) and director of player personnel **Austin Albrecht** (2014-16).

BANDA ONE OF TWO HISPANIC DEFENSIVE COORDINATORS IN THE NATION

- Utah State defensive coordinator and safeties coach **Ephraim Banda** is one of only two hispanic defensive coordinators in the nation at the Football Bowl Subdivision (FBS) level along with Penn State's Manny Diaz. Overall, Banda is one of 13 hispanic coaches at the FBS level, which includes five head coaches.
- Banda was also named one of the top 25 recruiters in the nation in January of 2021, by Rivals. com.

CEFALO HAS COACHED THREE-STRAIGHT BILETNIKOFF SEMIFINALISTS

• Utah State passing game coordinator and wide receivers coach **Kyle Cefalo** had coached a Biletnikoff Award Semifinalist in each of his last three seasons prior to this year. In his first year at USU in 2021, Cefalo coached **Deven Thompkins**, who set school records with 102 receptions for 1,704 yards. At Arkansas State, Cefalo coached Jonathan Adams in 2020 and Omar Bayless in 2019, as both players were named Sun Belt Conference Offensive Players of the Year.

UTAH STATE HAS MOST DIVERSE COACHING STAFF IN THE NATION

- For the second straight year, Utah State is the only staff in the nation that has minority coaches serving in the roles of offensive coordinator (**Anthony Tucker**), defensive coordinator (**Ephraim Banda**) and head strength and conditioning coach (**Paul Jackson**).
- Of Utah State's 10 full-time assistant coaches, six are minorities, which is tied for the fifth-most minorities on a staff in the nation behind Hawai'i (8), Miami, Fla. (8), Northern Illinois (7) and Virginia (7), and tied with Arizona State, Colorado, Florida, Florida State, Georgia State, Illinois, LSU, Michigan State, Missouri, Penn State, Rice and Texas A&M.

UTAH STATE HAS THE THIRD-YOUNGEST COACHING STAFF IN THE NATION

• Of Utah State's 10 full-time assistant coaches, two are in their 20s, five are in their 30s and three are in their 40s. The average age of those 10 assistants is 35.1 years, which ranks as the third-youngest staff in the nation behind Old Dominion (33.5) and Georgia State (35.0).

DID YOU KNOW?

• For just the second time in program history, Utah State is returning its head coach, **Blake Anderson**, after finishing the previous season nationally ranked. **John Ralston** is the only other Aggie head coach to return as his 1961 team finished that season ranked 10th in the nation in both the AP and UPI polls with a 9-1-1 record. The three other times USU concluded a season nationally ranked, its head coach left for another head coaching position. **Chuck Mills** went to Wake Forest after the 1972 team went 8-3 record and was 19th in the final UPI poll. **Gary Andersen** went to Wisconsin after the 2012 team finished the year 16th in the AP poll and 17th in the Coaches poll as it went 11-2 and set the school record for wins. And, **Matt Wells** went to Texas Tech after the 2018 team finished the year 21st in the Coaches poll and 22nd in the AP poll as it went 11-2 and tied the school record for wins.

/// AGGIES IN THE NFL ///

Jalen Davis (CB)	Cincinnati Bengals
Tipa Galeai (LB)	Green Bay Packers
Tyler Larsen (OG) W	ashington Commanders
Dallin Leavitt (S)	Green Bay Packers
Jordan Love (QB)	Green Bay Packers
Patrick Scales (LS)	Chicago Bears
DevinThompkins (WR)	Tampa Bay Buccaneers
DarwinThompson (RB)	Seattle Seahawks
Nick Vigil (LB)	Arizona Cardinals
Bobby Wagner (LB)	Los Angeles Rams
Derick Wright (WR)	Carolina Panthers

/// AGGIES IN THE NFL DRAFT ///

2011 NFL DRAFT	
Curtis Marsh, Philadelphia	3rd Round
2012 NFL DRAFT	
Bobby Wagner, Seattle	2nd Round
Robert Turbin, Seattle	4th Round
Michael Smith, Tampa Bay	7th Round
2013 NFL DRAFT	
Will Davis, Miami	3rd Round
Kerwynn Williams, Indianapolis	7th Round
2014 NFL DRAFT	
Maurice Alexander, St. Louis	4th Round
Nevin Lawson, Detroit	4th Round
2016 NFL DRAFT	
Nick Vigil, Cincinnati	3rd Round
Kyler Fackrell, Green Bay	3rd Round
2017 NFL DRAFT	
Devante Mays, Green Bay	7th Round
2019 NFL DRAFT	
DarwinThompson, Kansas City	6th Round
2020 NFL DRAFT	
Jordan Love, Green Bay	1st Round









0 - PATRICK JOYNER JR. DE • 6-3 • 245 • JR-1L Homestead, Florida (South Dade HS)

CAREER STATS - DEFENSE									
Year	G/GS	UA-AT-TT	TFL	Sack	INT I	В	FF	FR	
2018	5/0	2-3-5	2.5-6	0.0-0	0-0	0	0	0	
2019	1/0	0-0-0	0.0-0	0.0-0	0-0	0	0	0	
2020	5/0	0-1-1	0.0-0	0.0-0	0-0	0	0	0	
2021	14/8	18-11-29	7.5-39	3.5-29	0-0	1	0	0	
2022	12/4	11-16-27	2.5-9	1.0-4	0-0	1	0	0	
TOTAL	37/12	31-31-621	12.5-54	4.5-33	0-0	2	0	0	

CAREER HIGHS - DEFENSE

(Miami)

Tackles: 4, vs. four opponents TFL: 2.0, vs. two opponents

Sacks: 1.5, at New Mexico State (11/6/21)

PBU: 1, vs. two opponents QBH: 1, vs. seven opponents

Safety: 1, at Washington State (9/4/21)

GAME-	BY-C	AME	DEFEN	ISE				
2022 G	/GS	U-A-T	TFL	Sack	INT	PB	QH	F/R
UCONN	1/0	0-1-1	0.5-1	0.0-0	0	0	1	0/0
at ALA	1/0	0-1-1	0.0-0	0.0-0	0	0	0	0/0
WSU	1/0	0-1-1	0.5-2	0.0-0	0	0	0	0/0
UNLV	1/1	1-3-4	0.0-0	0.0-0	0	0	0	0/0
at BYU	1/1	2-1-3	0.0-0	0.0-0	0	0	0	0/0
AFA	1/1	1-2-3	0.5-2	0.0-0	0	0	0	0/0
at CSU	1/0	1-2-3	0.0-0	0.0-0	0	0	0	0/0
at WYO	1/1	2-2-4	0.0-0	0.0-0	0	1	1	0/0
UNM	1/0	1-2-3	1.0-4	1.0-4	0	0	0	0/0
at UH	1/0	2-0-2	0.0-0	0.0-0	0	0	0	0/0
SJSU	1/0	0-0-0	0.0-0	0.0-0	0	0	0	0/0
at BSU	1/0	1-1-2	0.0-0	0.0-0	0	0	0	0/0
vs. MEM	0/0	0-0-0	0.0-0	0.0-0	0	0	0	0/0
2021 G	/GS	U-A-T	TFL	Sack	INT	РΒ	ΩН	F/R
2021 Gat WSU	1/1	U-A-T 2-1-3	TFL 2.0-7	Sack 1.0-6	INT 0	PB	QΗ 0	F/R 0/0
at WSU UND	1/1 1/1							0/0
at WSU	1/1	2-1-3	2.0-7	1.0-6	0	0	0	0/0
at WSU UND at AFA BSU	1/1 1/1 1/1 1/1	2-1-3 1-0-1	2.0-7 0.0-0	1.0-6 0.0-0	0	0	0	0/0
at WSU UND at AFA BSU BYU	1/1 1/1 1/1 1/1 1/1	2-1-3 1-0-1 2-2-4 2-2-4 3-0-3	2.0-7 0.0-0 0.0-0 1.5-2 0.0-0	1.0-6 0.0-0 0.0-0 0.0-0 0.0-0	0 0 0 0	0 0 0 0	0 1 0 1	0/0 0/0 0/0 0/0 0/0
at WSU UND at AFA BSU BYU at UNLV	1/1 1/1 1/1 1/1 1/1 1/1	2-1-3 1-0-1 2-2-4 2-2-4 3-0-3 0-0-0	2.0-7 0.0-0 0.0-0 1.5-2 0.0-0 0.0-0	1.0-6 0.0-0 0.0-0 0.0-0 0.0-0 0.0-0	0 0 0 0	0 0 0 0 0	0 1 0 1 1	0/0 0/0 0/0 0/0 0/0 0/0
at WSU UND at AFA BSU BYU at UNLV CSU	1/1 1/1 1/1 1/1 1/1 1/1 1/1	2-1-3 1-0-1 2-2-4 2-2-4 3-0-3 0-0-0 2-0-2	2.0-7 0.0-0 0.0-0 1.5-2 0.0-0 0.0-0 1.0-7	1.0-6 0.0-0 0.0-0 0.0-0 0.0-0 0.0-0 1.0-7	0 0 0 0 0	0 0 0 0 0	0 1 0 1 1 0 0	0/0 0/0 0/0 0/0 0/0 0/0 0/0
at WSU UND at AFA BSU BYU at UNLV CSU UH	1/1 1/1 1/1 1/1 1/1 1/1 1/1 1/1	2-1-3 1-0-1 2-2-4 2-2-4 3-0-3 0-0-0 2-0-2 0-0-0	2.0-7 0.0-0 0.0-0 1.5-2 0.0-0 0.0-0 1.0-7 0.0-0	1.0-6 0.0-0 0.0-0 0.0-0 0.0-0 0.0-0 1.0-7 0.0-0	0 0 0 0 0 0	0 0 0 0 0 0	0 1 0 1 1 0 0 0	0/0 0/0 0/0 0/0 0/0 0/0 0/0 0/0
at WSU UND at AFA BSU BYU at UNLV CSU UH at NMSU	1/1 1/1 1/1 1/1 1/1 1/1 1/1 1/1 1/0	2-1-3 1-0-1 2-2-4 2-2-4 3-0-3 0-0-0 2-0-2 0-0-0 1-1-2	2.0-7 0.0-0 0.0-0 1.5-2 0.0-0 0.0-0 1.0-7 0.0-0 1.5-16	1.0-6 0.0-0 0.0-0 0.0-0 0.0-0 1.0-7 0.0-0 1.5-16	0 0 0 0 0 0 0	0 0 0 0 0 0 0	0 1 0 1 1 0 0 0	0/0 0/0 0/0 0/0 0/0 0/0 0/0 0/0
at WSU UND at AFA BSU BYU at UNLV CSU UH at NMSU at SJSU	1/1 1/1 1/1 1/1 1/1 1/1 1/1 1/1 1/0 1/0	2-1-3 1-0-1 2-2-4 2-2-4 3-0-3 0-0-0 2-0-2 0-0-0 1-1-2 2-0-2	2.0-7 0.0-0 0.0-0 1.5-2 0.0-0 0.0-0 1.0-7 0.0-0 1.5-16 0.0-0	1.0-6 0.0-0 0.0-0 0.0-0 0.0-0 1.0-7 0.0-0 1.5-16 0.0-0	0 0 0 0 0 0 0	0 0 0 0 0 0 0	0 1 0 1 1 0 0 0 0	0/0 0/0 0/0 0/0 0/0 0/0 0/0 0/0 0/0
at WSU UND at AFA BSU BYU at UNLV CSU UH at NMSU at SJSU WYO	1/1 1/1 1/1 1/1 1/1 1/1 1/1 1/1 1/0 1/0	2-1-3 1-0-1 2-2-4 2-2-4 3-0-3 0-0-0 2-0-2 0-0-0 1-1-2 2-0-2 1-2-3	2.0-7 0.0-0 0.0-0 1.5-2 0.0-0 0.0-0 1.0-7 0.0-0 1.5-16 0.0-0 1.0-5	1.0-6 0.0-0 0.0-0 0.0-0 0.0-0 1.0-7 0.0-0 1.5-16 0.0-0	0 0 0 0 0 0 0 0	0 0 0 0 0 0 0 0	0 1 0 1 1 0 0 0 0 1 0	0/0 0/0 0/0 0/0 0/0 0/0 0/0 0/0 0/0 0/0
at WSU UND at AFA BSU BYU at UNLV CSU UH at NMSU at SJSU WYO at UNM	1/1 1/1 1/1 1/1 1/1 1/1 1/1 1/1 1/0 1/0	2-1-3 1-0-1 2-2-4 2-2-4 3-0-3 0-0-0 2-0-2 0-0-0 1-1-2 2-0-2 1-2-3 1-2-3	2.0-7 0.0-0 0.0-0 1.5-2 0.0-0 0.0-0 1.0-7 0.0-0 1.5-16 0.0-0 1.0-5 0.0-0	1.0-6 0.0-0 0.0-0 0.0-0 0.0-0 1.0-7 0.0-0 1.5-16 0.0-0 0.0-0	0 0 0 0 0 0 0 0	0 0 0 0 0 0 0 0 0 0	0 1 0 1 1 0 0 0 1 0	0/0 0/0 0/0 0/0 0/0 0/0 0/0 0/0 0/0 0/0
at WSU UND at AFA BSU BYU at UNLV CSU UH at NMSU at SJSU WYO	1/1 1/1 1/1 1/1 1/1 1/1 1/1 1/1 1/0 1/0	2-1-3 1-0-1 2-2-4 2-2-4 3-0-3 0-0-0 2-0-2 0-0-0 1-1-2 2-0-2 1-2-3	2.0-7 0.0-0 0.0-0 1.5-2 0.0-0 0.0-0 1.0-7 0.0-0 1.5-16 0.0-0 1.0-5	1.0-6 0.0-0 0.0-0 0.0-0 0.0-0 1.0-7 0.0-0 1.5-16 0.0-0	0 0 0 0 0 0 0 0	0 0 0 0 0 0 0 0	0 1 0 1 1 0 0 0 0 1 0	0/0 0/0 0/0 0/0 0/0 0/0 0/0 0/0 0/0 0/0



0 - TERRELL VAUGHN WR • 5-7 • 170 • JR-JC

Oxnard, California (Westlake HS) (Ventura JC)

CAREER STATS - RECEIVING								
Year	G/GS	Rec	Yds	Avg	TD	Long		
2022	12/9	52	590	11.4	5	75		

CAREER HIGHS - RECEIVING

Receptions: 8, at Boise State (11/25/22) Yards: 148, at Boise State (11/25/22) TD: 2, vs. UNLV (9/24/22)

Long Catch: 75, at Boise State (11/25/22)

CAREER STATS - RUSHING								
Year	Rush	Yds	Avg	TD	Long			
2022	11	66	6.0	1	15			

CAREER HIGHS - RUSHING

Rushes: 4, at Boise State (11/25/22) Yards: 22, at Boise State (11/25/22) TD: 1, at Boise State (11/25/22) Long Rush: 15, vs. Air Force (10/8/22)

CAREER STATS - PASSING								
Year	Cmp	Att	Int	Pct	Yds	TD	LG	EFF
2022	0	2	0	.000	0	0	0	0.0

CAREER HIGHS - PASSING

Attempts: 1, vs. two opponents

CAREER STATS - KICKOFF RETURNS							
Year	Ret	Yds	Avg	TD	LG		
2022	15	382	25.5	1	100		

CAREER HIGHS - KICKOFF RETURNS

Returns: 4, vs. Weber State (9/10/22) Yards: 140, vs. Weber State (9/10/22) Long Return: 100, vs. Weber State (9/10/22) TD: 1, vs. Weber State (9/10/22)

GAME-BY	-GAME	REC	EIVIN	G		
2022	G/GS	Rec	Yds	Avg	TD	LG
UCONN	1/0	1	11	11.0	0	11
at ALA	1/0	1	6	6.0	0	6
WSU	1/0	4	36	9.0	0	16
UNLV	1/1	6	74	12.3	2	39
at BYU	1/1	5	46	9.2	0	24
AFA	1/1	4	52	13.0	1	34
at CSU	1/1	6	48	8.0	0	15
at WYO	1/1	5	21	4.2	0	9
UNM	1/1	5	83	16.6	1	38
at UH	1/1	1	15	15.0	0	15
SJSU	1/1	6	50	8.3	0	16
at BSU	1/1	8	148	18.5	1	75
vs. MEM	0/0	0	0	0.0	0	0

GAME-BY-G	AME RU	JS	HING			
2022	At	t	Yds	Avg	TD	LG
UCONN		0	0	0.0	0	0
at ALA		1	10	10.0	0	10
WSU		0	0	0.0	0	0
UNLV		0	0	0.0	0	0
at BYU		0	0	0.0	0	0
AFA		1	15	15.0	0	15
at CSU		2	1	0.5	0	2
at WYO		1	5	5.0	0	5
UNM		0	0	0.0	0	0
at UH		1	7	7.0	0	7
SJSU		1	6	6.0	0	6
at BSU		4	22	5.5	1	10
vs. MEM		0	0	0.0	0	0
CAME BY O			CINC			

GAME-BY	-GAME	PAS.	SING				
2022	Cmp	Att	Pct	Yds	TD	INT	LG
UCONN	0	0	.000	0	0	0	0
at ALA	0	0	.000	0	0	0	0
WSU	0	0	.000	0	0	0	0
UNLV	0	0	.000	0	0	0	0
at BYU	0	0	.000	0	0	0	0
AFA	0	0	.000	0	0	0	0
at CSU	0	1	.000	0	0	0	0
at WYO	0	0	.000	0	0	0	0
UNM	0	0	.000	0	0	0	0
at UH	0	0	.000	0	0	0	0
SJSU	0	0	.000	0	0	0	0
at BSU	0	1	.000	0	0	0	0
vs. MEM	0	0	.000	0	0	0	0

GAME-BY-GAME KICKOFF RETURNS										
2022	Ret	Yds	Avg	TD	LG					
UCONN	0	0	0.0	0	0					
at ALA	0	0	0.0	0	0					
WSU	4	140	35.0	1	100					
UNLV	1	37	37.0	0	37					
at BYU	1	17	17.0	0	17					

AFA	3	51	17.0	0	20
at CSU	0	0	0.0	0	0
at WYO	2	57	28.5	0	36
UNM	1	30	30.0	0	30
at UH	0	0	0.0	0	0
SJSU	0	6	6.0	0	6
at BSU	3	44	14.7	0	20
vs. MEM	0	0	0.0	0	0



1 - LOGAN BONNER QB • 6-1 • 230 • G-SR-1L

Rowlett, Texas (Rowlett HS) (Arkansas State)

CARE	ER S	TATS	5 - P/	155	ING	i			
Year	G/GS	Cmp	Att	Int	Pct	Yds	TD	LG	EFF
2017	4/0	9	21	1	.429	70	1	12	77.0
2018	5/0	15	32	1	.469	181	1	54	98.4
2019	4/4	91	154	1	.591	1,052	10	89	136.6
2020	11/11	156	262	6	.595	1,863	18	69	137.4
2021	14/14	263	429	12	.613	3,628	36	76	154.4
2022	4/4	62	110	8	.564	753	6	44	117.3
TOTAL	42/33	596	1,008	29	.591	7,547	72	89	139.8

CAREER HIGHS - PASSING

Attempts: 50, vs. SMU (8/31/19) Completions: 32, vs. SMU (8/31/19)

Passing Yards: 390, vs. North Dakota (9/10/21) Long Pass: 89, vs. Southern Illinois (9/21/19)

TD: 5, at New Mexico (11/26/21)

CAREER S	STATS - R	USHIN	IG		
Year	Rush	Yds	Avg	TD	Long
2017	7	11	1.6	0	8
2018	5	33	6.6	0	11
2019	20	-7	-0.3	1	28
2020	34	25	0.7	0	23
2021	69	66	1.0	0	21
2022	12	17	1.4	0	6
TOTAL	147	145	0.99	1	28

CAREER HIGHS - RUSHING

Rushes: 10, vs. North Dakota (9/10/21) Yards: 46, vs. Wyoming (11/20/21)

Long Rush: 28, vs. Southern Illinois (9/21/19) TD: 1, vs. UNLV (9/7/19)

CAREER ST				
Year	Rush	Pass	Total	Avg/G
2017	11	70	81	20.3
2018	33	181	214	42.8
2019	-7	1,052	1,045	261.3
2020	25	1,863	1,888	171.6
2021	66	3,628	3,694	263.9
2022	17	753	770	192.5
TOTAL	147	7,547	7,694	183.2

				- ,	-	.,		
GAME-	BY-G	AME	PAS	SING				
2022	G/GS	Cmp	Att	Pct	Yds	TD	INT	LG
UCONN	1/1	20	29	.690	281	3	0	31
at ALA	1/1	3	9	.333	39	0	0	23
WSU	1/1	12	31	.387	120	0	3	19
UNLV	1/1	27	41	.659	313	3	5	44
at BYU	0/0	0	0	.000	0	0	0	0
AFA	0/0	0	0	.000	0	0	0	0
at CSU	0/0	0	0	.000	0	0	0	0
at WYO	0/0	0	0	.000	0	0	0	0
UNM	0/0	0	0	.000	0	0	0	0
at UH	0/0	0	0	.000	0	0	0	0
SJSU	0/0	0	0	.000	0	0	0	0
at BSU	0/0	0	0	.000	0	0	0	0
vs. MEM	0/0	0	0	.000	0	0	0	0
2021	G/GS	Cmp	Att	Pct	Yds	TD	INT	LG
at WSU	1/1	17	24	.708	143	1	1	19
UND	1/1	21	33	.636	390	4	1	75





at AFA	1/1	21	34	.618	253	2	1	45
BSU	1/1	11	25	.440	173	0	2	44
BYU	1/1	21	41	.512	276	2	1	32
at UNLV	1/1	21	32	.656	298	2	1	37
CSU	1/1	17	31	.548	233	2	1	38
UH	1/1	21	30	.700	361	4	0	46
at NMSU	1/1	23	32	.719	359	4	1	54
at SJSU	1/1	20	33	.606	263	4	1	53
WYO	1/1	19	40	.475	181	2	0	41
at UNM	1/1	16	23	.696	306	5	0	76
at SDSU	1/1	29	42	.690	318	4	1	58
vs. OSU	1/1	6	10	.600	68	0	1	19

	1/ 1	0 10	.000	00	0 1	13
GAME-I	BY-GAM	E RUS	HING			
2022		Att	Yds	Avg	TD	LG
UCONN		4	6	1.5	0	4
at ALA		1	-2	-2.0	0	0
WSU		1	-1	-1.0	0	0
UNLV		6	14	2.3	0	6
at BYU		0	0	0.0	0	0
AFA		0	0	0.0	0	0
at CSU		0	0	0.0	0	0
at WYO		0	0	0.0	0	0
UNM		0	0	0.0	0	0
at UH		0	0	0.0	0	0
SJSU		0	0	0.0	0	0
at BSU		0	0	0.0	0	0
vs. MEM		0	0	0.0	0	0
		•	-			
2021		Att	Yds	Avg	TD	LG
			Yds 15		TD 0	
2021		Att		Avg		LG 7
2021 at WSU		Att 3	15	Avg 5.0	0	LG 7
2021 at WSU UND at AFA BSU		Att 3 10	15 14	Avg 5.0 1.4	0	LG 7
2021 at WSU UND at AFA		Att 3 10 4	15 14 -2	Avg 5.0 1.4 -0.5	0 0 0	LG 7 11 3
at WSU UND at AFA BSU BYU at UNLV		Att 3 10 4 3	15 14 -2 -1	5.0 1.4 -0.5 -0.3	0 0 0 0	LG 7 11 3 2 10 9
at WSU UND at AFA BSU BYU at UNLV		Att 3 10 4 3 8	15 14 -2 -1 13	5.0 1.4 -0.5 -0.3 1.6	0 0 0 0	LG 7 11 3 2 10
at WSU UND at AFA BSU BYU at UNLV CSU UH		Att 3 10 4 3 8 6 9 5	15 14 -2 -1 13 5	5.0 1.4 -0.5 -0.3 1.6 1.2	0 0 0 0 0	LG 7 111 3 2 10 9 13 5
2021 at WSU UND at AFA BSU BYU at UNLV CSU UH at NMSU		Att 3 10 4 3 8 6 9 5 3	15 14 -2 -1 13 5 -39	5.0 1.4 -0.5 -0.3 1.6 1.2 -4.3	0 0 0 0 0 0	LG 7 11 3 2 10 9 13 5
2021 at WSU UND at AFA BSU BYU at UNLV CSU UH at NMSU at SJSU		Att 3 10 4 3 8 6 9 5 3 5	15 14 -2 -1 13 5 -39 25 -9 5	Avg 5.0 1.4 -0.5 -0.3 1.6 1.2 -4.3 5.0 -3.0	0 0 0 0 0 0	LG 7 11 3 2 10 9 13 5 1
at WSU UND at AFA BSU BYU at UNLV CSU UH at NMSU at SJSU WYO		Att 3 10 4 3 8 6 9 5 3 5 6	15 14 -2 -1 13 5 -39 25 -9 5 46	Avg 5.0 1.4 -0.5 -0.3 1.6 1.2 -4.3 5.0 -3.0 1.0 7.7	0 0 0 0 0 0 0 0	LG 7 111 3 2 10 9 13 5 1 12 21
at WSU UND at AFA BSU BYU at UNLV CSU UH at NMSU at SJSU WYO at UNM		Att 3 10 4 3 8 6 9 5 3 5 6 3	15 14 -2 -1 13 5 -39 25 -9 5 46 -4	Avg 5.0 1.4 -0.5 -0.3 1.6 1.2 -4.3 5.0 -3.0 1.0 7.7 -1.3	0 0 0 0 0 0 0 0 0	LG 7 111 3 2 10 9 13 5 1 1 12 21
at WSU UND at AFA BSU BYU at UNLV CSU UH at NMSU at SJSU WYO		Att 3 10 4 3 8 6 9 5 3 5 6	15 14 -2 -1 13 5 -39 25 -9 5 46	Avg 5.0 1.4 -0.5 -0.3 1.6 1.2 -4.3 5.0 -3.0 1.0 7.7	0 0 0 0 0 0 0 0	LG 7 111 3 2 10 9 13 5 1 12 21



2 - MJ TAFISI ILB • 6-0 • 235 • JR-TR West Jordan, Utah (Alta HS) (Washington)

CAR	EER S	IAIƏ - I	JEFER	19E				
Year	G/GS	UA-AT-TT	TFL	Sack	INT	PB	FF	FR
2018	3/0	2-1-3	0.0-0	0.0-0	0-0	0	0	0
2019	7/0	10-3-13	0.0-0	0.0-0	0-0	0	0	0
2020	4/0	3-1-4	1.0-11	1.0-11	0-0	0	0	0
2021	8/0	12-8-20	0.5-0	0.0-0	0-0	1	0	0

8/8 27-42-69 9.0-25 1.0-9 0-0 1 0

NEV

at AFA

1/0

1/0

0/0

0-0-0

1-0-1

0-0-0

TOTAL 30/8 54-55-10910.5-36 2.0-20 0-0 2 0 0 CAREER HIGHS - DEFENSE

Tackles: 13, vs. Air Force (10/8/22) Sacks: 1.0, vs. two opponents TFL: 2.0 vs. two opponents PBU: 1, vs. two opponents

GAMI	E-BY-(GAME .	DEFEN	ISE				
2022	G/GS	U-A-T	TFL	Sack	INT	PB	QH	F/R
UCONN	N 1/1	4-6-10	2.0-2	0.0-0	0	0	0	0/0
at ALA	1/1	1-2-3	0.0-0	0.0-0	0	0	0	0/0
WSU	1/1	3-7-10	2.0-4	0.0-0	0	1	0	0/0
UNLV	1/1	4-6-10	1.5-5	0.0-0	0	0	0	0/0
at BYU	1/1	3-5-8	1.0-9	1.0-9	0	0	0	0/0
AFA	1/1	4-9-13	0.0-0	0.0-0	0	0	0	0/0
at CSU	1/1	7-5-12	1.5-4	0.0-0	0	0	0	0/0
at WYO	1/1	1-2-3	1.0-1	0.0-0	0	0	0	0/0

UNM	0/0	0-0-0	0.0-0	0.0-0	0	0	0	0/0
at UH	0/0	0-0-0	0.0-0	0.0-0	0	0	0	0/0
SJSU	0/0	0-0-0	1.0-5	0.0-0	0	0	0	0/0
at BSU	0/0	0-0-0	0.0-0	0.0-0	0	0	0	0/0
vs. MEM	0/0	0-0-0	1.0-5	0.0-0	0	0	0	0/0



4 - DOMINIC TATUM S • 6-3 • 180 • R-JR-2L Culver City, California (Culver City HS)

_ A								
CARE	ER S	TATS - L	DEFEN	SE				
Year	G/GS	UA-AT-TT	TFL	Sack	INT	PB	FF	FR
2019	5/0	3-0-3	0.0-0	0.0-0	0-0	2	0	0
2020	6/2	13-6-19	0.5-2	0.0-0	0-0	2	0	0
2021	3/3	7-14-21	0.5-2	0.0-0	0-0	2	0	0
2022	12/3	17-6-23	2.0-7	1.0-3	0-0	0	0	0
TOTAL	26/8	40-26-66	3.0-11	1.0-3	0-0	6	0	0

CAREER HIGHS - DEFENSE

Tackles: 8, vs. two opponents TFL: 2.0, vs. UNLV (9/24/22) Sacks: 1.0. vs. UNIV (9/24/22)

	PBU: 1, vs. six opponents										
GAME-	BY-G	AME L	DEFEN	SE							
2022 G	/GS	U-A-T	TFL	Sack	INT	PB	QH	F/R			
UCONN	1/0	0-0-0	0.0-0	0.0-0	0	0	0	0/0			
at ALA	1/0	1-0-1	0.0-0	0.0-0	0	0	0	0/0			
WSU	1/0	1-0-1	0.0-0	0.0-0	0	0	0	0/0			
UNLV	1/1	2-0-2	2.0-7	1.0-3	0	0	0	0/0			
at BYU	1/0	0-0-0	0.0-0	0.0-0	0	0	0	0/0			
AFA	1/1	2-2-4	0.0-0	0.0-0	0	0	0	0/0			
at CSU	1/0	1-0-1	0.0-0	0.0-0	0	0	0	0/0			
at WYO	1/0	0-0-0	0.0-0	0.0-0	0	0	0	0/0			
UNM	1/0	3-3-6	0.0-0	0.0-0	0	0	0	0/0			
at UH	1/0	3-0-3	0.0-0	0.0-0	0	0	0	0/0			
SJSU	1/0	1-0-1	0.0-0	0.0-0	0	0	0	0/0			
at BSU	1/1	3-1-4	0.0-0	0.0-0	0	0	0	0/0			
vs. MEM	0/0	0-0-0	0.0-0	0.0-0	0	0	0	0/0			
2021 G	/GS	U-A-T	TFL	Sack	INT	PB	QH	F/R			
at WSU	1/1	2-5-7	0.5-2	0.0-0	0	1	0	0/0			
UND	1/1	3-3-6	0.0-0	0.0-0	0	1	0	0/0			
at AFA	1/1	2-6-8	0.0-0	0.0-0	0	0	0	0/0			
BSU	0/0	0-0-0	0.0-0	0.0-0	0	0	0	0/0			
BYU	0/0	0-0-0	0.0-0	0.0-0	0	0	0	0/0			
at UNLV	0/0	0-0-0	0.0-0	0.0-0	0	0	0	0/0			
CSU	0/0	0-0-0	0.0-0	0.0-0	0	0	0	0/0			
UH	0/0	0-0-0	0.0-0	0.0-0	0	0	0	0/0			
at NMSU	0/0	0-0-0	0.0-0	0.0-0	0	0	0	0/0			
at SJSU	0/0	0-0-0	0.0-0	0.0-0	0	0	0	0/0			
WYO	0/0	0-0-0	0.0-0	0.0-0	0	0	0	0/0			
at UNM	0/0	0-0-0	0.0-0	0.0-0	0	0	0	0/0			
at SDSU	0/0	0-0-0	0.0-0	0.0-0	0	0	0	0/0			

	0,0		0.0 0	0.00	•	•	•	0,0
at SDSL	J 0/0	0-0-0	0.0-0	0.0-0	0	0	0	0/0
vs. OSU	0/0	0-0-0	0.0-0	0.0-0	0	0	0	0/0
2020	G/GS	U-A-T	TFL	Sack	INT	PB	QH	F/R
at BSU	1/0	0-0-0	0.0-0	0.0-0	0	0	0	0/0
SDSU	1/0	0-0-0	0.0-0	0.0-0	0	0	0	0/0
at NEV	1/0	0-0-0	0.0-0	0.0-0	0	0	0	0/0
FS	1/1	6-2-8	0.5-2	0.0-0	0	1	0	0/0
at WYO	0/0	0-0-0	0.0-0	0.0-0	0	0	0	0/0
UNM	1/1	4-1-5	0.0-0	0.0-0	0	1	0	0/0
AFA	1/0	2-3-5	0.0-0	0.0-0	0	0	0	0/0
at CSU	0/0	0-0-0	0.0-0	0.0-0	0	0	0	0/0
2019	G/GS	U-A-T	TFL	Sack	INT	PB	QH	F/R
at WF	0/0	0-0-0	0.0-0	0.0-0	0	0	0	0/0
SB	1/0	2-0-2	0.0-0	0.0-0	0	1	0	0/0
at SDSL	J 0/0	0-0-0	0.0-0	0.0-0	0	0	0	0/0
CSU	0/0	0-0-0	0.0-0	0.0-0	0	0	0	0/0
at LSU	0/0	0-0-0	0.0-0	0.0-0	0	0	0	0/0

at FS	1/0	0-0-0	0.0-0	0.0-0	0	0	0	0/0
WYO	0/0	0-0-0	0.0-0	0.0-0	0	0	0	0/0
BSU	1/0	0-0-0	0.0-0	0.0-0	0	0	0	0/0
at UNM	0/0	0-0-0	0.0-0	0.0-0	0	0	0	0/0
vs. KSU	0/0	0-0-0	0.0-0	0.0-0	0	0	0	0/0



4 - CALVIN TYLER JR. RB • 5-8 • 210 • G-SR-1L Beaumont, Texas (Silsbee HS) (Oregon State)

CARE	ER STA	TS - R	USHIN	G		
Year	G/GS	Rush	Yds	Avg	TD	Long
2017	8/0	3	11	3.7	0	10
2018	0/0	0	0	0.0	0	0
2019	3/0	12	68	5.7	0	11
2020	3/0	15	45	3.0	2	11
2021	12/11	196	884	4.5	7	61
2022	12/12	237	1,043	4.4	7	31
TOTAL	38/23	463	2,051	4.4	16	61

CAREER HIGHS - RUSHING

Rushes: 33, vs. UConn (8/27/22) Yards: 162, vs. UConn (8/27/22) Long Rush: 61, at Air Force (9/18/21) TD: 3, vs. San José State (11/19/22)

CAREER ST	CAREER STATS - RECEIVING										
Year	Rec	Yds	Avg	TD	Long						
2017	0	0	0.0	0	0						
2018	0	0	0.0	0	0						
2019	1	15	15.0	1	15						
2020	2	9	4.5	0	7						
2021	11	50	4.6	0	11						
2022	13	128	9.9	1	35						
TOTAL	27	202	7.5	2	35						

CAREER HIGHS - RECEIVING

Receptions: 3, vs. two opponents Yards: 50, at Hawai'i (11/12/22) Long Catch: 35, at Hawai'i (11/12/22) TDs: 1, vs. two opponents

CAREER ST	ATS - K	ICKO	F RET	URNS	5
Year	Ret	Yds	Avg	TD	LG
2017	9	182	20.2	0	24
2018	0	0	0.0	0	0
2019	0	0	0.0	0	0
2020	0	0	0.0	0	0
2021	0	0	0.0	0	0
2022	0	0	0.0	0	0
TOTAL	9	182	20.2	0	24

CAREER HIGHS - KICKOFF RETURNS

Returns: 5, at Colorado State (8/26/17) Yards: 109, at Colorado State (8/26/17) Long Return: 24, at Colorado State (8/26/17)

GAME-BY		RUS	HING			
2022	G/GS	Att	Yds	Avg	TD	LG
UCONN	1/1	33	162	4.9	0	22
at ALA	1/1	12	13	1.1	0	7
WSU	1/1	18	64	3.6	0	20
UNLV	1/1	15	54	3.6	0	9
at BYU	1/1	18	104	5.8	0	23
AFA	1/1	19	109	5.7	1	26
at CSU	1/1	24	129	5.4	0	20
at WYO	1/1	15	83	5.5	1	31
UNM	1/1	10	23	2.3	0	6
at UH	1/1	25	113	4.5	1	20
SJSU	1/1	30	125	4.2	3	14
at BSU	1/1	18	65	3.6	1	11
vs. MEM	0/0	0	0	0.0	0	0
2021	G/GS	Att	Yds	Avg	TD	LG
at WSU	1/1	14	84	6.0	1	23
UND	1/1	14	72	5.1	1	19

0.0-0

0.0-0

0.0-0

0.0-0 0

0.0-0

0.0-0

0

0 0/0

0 0 0/0

0 0 0 0/0



at AFA	1/1	19	132	6.9	2	61
BSU	1/1	20	126	6.3	0	22
BYU	1/1	12	3	0.2	0	4
at UNLV	1/1	17	60	3.5	0	27
CSU	0/0	0	0	0.0	0	0
UH	0/0	0	0	0.0	0	0
at NMSU	1/0	8	39	4.9	0	18
at SJSU	1/1	21	61	2.9	1	7
WYO	1/1	18	109	6.1	0	34
at UNM	1/1	10	37	3.7	0	9
at SDSU	1/1	17	41	2.4	1	17
vs. OSU	1/1	26	120	4.6	1	15

		120			
GAME-E	Y-GAME RE	CEIVII	NG		
2022	Rec	Yds	Avg	TD	LG
UCONN	2	33	16.5	0	22
at ALA	1	2	2.0	0	2
WSU	0	0	0.0	0	0
UNLV	0	0	0.0	0	0
at BYU	2	18	9.0	0	16
AFA	2	1	0.5	0	6
at CSU	0	0	0.0	0	0
at WYO	2	15	7.5	0	15
UNM	0	0	0.0	0	0
at UH	3	50	16.7	1	35
SJSU	1	9	9.0	0	9
at BSU	0	0	0.0	0	0
vs. MEM	0	0	0.0	0	0
VO. IVILIVI	U	U	0.0	U	U
2021	Rec	Yds	Avg	TD	LG
2021	Rec	Yds	Avg	TD	LG
2021 at WSU	Rec 3	Yds 10	Avg 3.3	TD 0	LG 7
2021 at WSU UND	Rec 3	Yds 10 0	Avg 3.3 0.0	TD 0	LG 7
2021 at WSU UND at AFA	Rec 3 0	Yds 10 0	Avg 3.3 0.0 0.0	TD 0 0 0	LG 7 0 0
2021 at WSU UND at AFA BSU	Rec 3 0 0	Yds 10 0 0	Avg 3.3 0.0 0.0 0.0	TD 0 0 0 0 0	LG 7 0 0
2021 at WSU UND at AFA BSU BYU	Rec 3 0 0 0 2	Yds 10 0 0 0	Avg 3.3 0.0 0.0 0.0 7.5	TD 0 0 0 0 0 0	LG 7 0 0 0
at WSU UND at AFA BSU BYU at UNLV	Rec 3 0 0 0 0 2 2 0 0	Yds 10 0 0 0 15	Avg 3.3 0.0 0.0 0.0 7.5 0.0	TD 0 0 0 0 0 0 0 0	LG 7 0 0 0 11
at WSU UND at AFA BSU BYU at UNLV	Rec 3 0 0 0 0 2 2 0 0 0 0	Yds 10 0 0 0 15 0	Avg 3.3 0.0 0.0 0.0 7.5 0.0	TD 0 0 0 0 0 0 0 0 0 0 0 0 0 0 0 0 0 0 0	LG 7 0 0 0 11 0
at WSU UND at AFA BSU BYU at UNLV CSU UH	Rec 3 0 0 0 0 0 0 0 0 0 0 0 0 0 0 0 0 0 0	Yds 10 0 0 0 15 0 0 0 0 0	Avg 3.3 0.0 0.0 0.0 7.5 0.0 0.0	TD 0 0 0 0 0 0 0 0 0 0 0 0 0 0 0 0 0 0 0	LG 7 0 0 0 11 0 0 0 0 0 9
at WSU UND at AFA BSU BYU at UNLV CSU UH at NMSU	Rec 3 0 0 0 0 0 0 0 0 0 0 0 0 0 0 0 0 0 0	Yds 10 0 0 0 15 0 0 0 0 0 0 0	Avg 3.3 0.0 0.0 0.0 0.0 0.0 0.0 0.0 0.0 0.0	TD 0 0 0 0 0 0 0 0 0 0 0 0 0 0 0 0 0 0 0	LG 7 0 0 0 11 0 0 0 0
at WSU UND at AFA BSU at UNLV CSU UH at NMSU at SJSU	Rec 3 0 0 0 0 0 0 0 0 0 0 0 0 0 2 2 2 2 1 1	Yds 10 0 0 0 15 0 0 0 0 12 4 2	Avg 3.3 0.0 0.0 0.0 7.5 0.0 0.0 0.0 0.0 0.0 6.0	TD 0 0 0 0 0 0 0 0 0 0 0 0 0 0 0 0 0 0 0	LG 7 0 0 0 11 0 0 0 0 0
at WSU UND at AFA BSU at UNLV CSU UH at NMSU at SJSU WYO	Rec 3 0 0 0 0 0 0 0 0 0 0 0 0 0 2 2 2 2 2	Yds 10 0 0 0 15 0 0 0 0 12 4	Avg 3.3 0.0 0.0 0.0 7.5 0.0 0.0 0.0 0.0 0.0 0.0 2.0	TD 0 0 0 0 0 0 0 0 0 0 0 0 0 0 0 0 0 0 0	LG 7 0 0 0 11 0 0 0 0



5 - COOPER LEGAS QB • 6-1 • 215 • JR-SQ Orem, Utah (Orem HS)

CAR	CAREER STATS - PASSING											
Year	G/GS	Cmp	Att	Int	Pct	Yds	TD	LG E	FF			
2021	2/0	11	20	1	.550	171	2	62 149	9.8			
2022	9/7	128	209	9	.6121	,465	11	75 128	3.9			
ΤΩΤΔΙ	11/7	139	229	10	607 1	636	12	75 130	17			

CAREER HIGHS - PASSING Attempts: 40, at Boise State (11/25/22) Completions: 23, vs. two opponents Passing Yards: 306, at Boise State (11/25/22) Long Pass: 75, at Boise State (11/25/22)

TD: 3, at Hawai'i (11/12/22)

CAREER STATS - RUSHING								
Year	Rush	Yds	Avg	TD	Long			
2021	8	-14	-1.8	0	2			
2022	96	278	2.9	2	32			
TOTAL	104	264	2.5	2	32			

CAR	EER HIG	GHS - R	USHING

Rushes: 20, at BYU (9/29/22) Yards: 76, vs. Air Force (10/8/22) TD: 1, vs. two opponents

22

Long Rush: 32, vs. Air Force (10/8/22)

CAREER STATS - RECEIVING								
Year	Rec	Yds	Avg	TD	Long			
2021	1	34	34.0	0	34			
2022	0	0	0.0	0	0			
TOTAL	1	34	34.0	0	34			

CAREER HIGHS - RECEIVING

Receptions: 1, vs. Oregon State (12/18/21) Yards: 34, vs. Oregon State (12/18/21) Long Catch: 23, vs. Oregon State (12/18/21)

CAREER STATS - TOTAL OFFENSE								
Year	Rush	Rec	Pass	Total	Avg/G			
2021	-14	34	171	191	95.5			
2022	278	0	1,465	1,743	193.7			
TOTAL	264	34	1,636	1,943	175.8			

		204	34	1,03	0	1,343	,	175.6
GAME-		AME	PAS	SING				
2022	G/GS	Cmp	Att	Pct	Yds	TD	INT	LG
UCONN	0/0	0	0	.000	0	0	0	0
at ALA	1/0	3	8	.375	3	0	0	3
WSU	1/0	4	9	.444	37	0	1	15
UNLV	0/0	0	0	.000	0	0	0	0
at BYU	1/1	19	31	.613	188	2	2	28
AFA	1/1	18	23	.783	215	2	1	36
at CSU	1/1	9	12	.750	85	1	1	32
at WYO	0/0	0	0	.000	0	0	0	0
UNM	1/1	13	27	.481	149	1	0	38
at UH	1/1	16	24	.667	238	3	0	68
SJSU	1/1	23	35	.657	244	1	2	31
at BSU	1/1	23	40	.575	306	1	2	75
vs. MEM	0/0	0	0	.000	0	0	0	0
2021	G/GS	Cmp	Att	Pct	Yds	TD	INT	LG
2021 at WSU	G/GS 0/0	Cmp 0	Att 0	Pct .000	Yds 0	TD 0	INT 0	LG 0
at WSU	0/0	0	0	.000	0	0	0	0
at WSU UND	0/0 0/0	0	0	.000	0	0	0	0
at WSU UND at AFA	0/0 0/0 0/0	0 0	0 0 0	.000 .000	0 0	0 0 0	0 0	0 0 0
at WSU UND at AFA BSU	0/0 0/0 0/0 0/0	0 0 0	0 0 0	.000 .000 .000	0 0 0	0 0 0	0 0 0	0 0 0
at WSU UND at AFA BSU BYU	0/0 0/0 0/0 0/0 0/0 0/0	0 0 0 0	0 0 0 0	.000 .000 .000 .000	0 0 0 0	0 0 0 0	0 0 0 0	0 0 0 0
at WSU UND at AFA BSU BYU at UNLV	0/0 0/0 0/0 0/0 0/0 0/0	0 0 0 0 0	0 0 0 0 0	.000 .000 .000 .000 .000	0 0 0 0 0	0 0 0 0 0	0 0 0 0	0 0 0 0 0
at WSU UND at AFA BSU BYU at UNLV CSU	0/0 0/0 0/0 0/0 0/0 0/0 0/0 0/0	0 0 0 0 0 0	0 0 0 0 0	.000 .000 .000 .000 .000	0 0 0 0 0	0 0 0 0 0	0 0 0 0 0	0 0 0 0 0
at WSU UND at AFA BSU BYU at UNLV CSU UH	0/0 0/0 0/0 0/0 0/0 0/0 0/0 0/0	0 0 0 0 0 0	0 0 0 0 0 0	.000 .000 .000 .000 .000 .000	0 0 0 0 0 0	0 0 0 0 0 0	0 0 0 0 0 0	0 0 0 0 0 0
at WSU UND at AFA BSU BYU at UNLV CSU UH at NMSU	0/0 0/0 0/0 0/0 0/0 0/0 0/0 0/0 0/0	0 0 0 0 0 0	0 0 0 0 0 0 0	.000 .000 .000 .000 .000 .000 .000	0 0 0 0 0 0 0	0 0 0 0 0 0 0	0 0 0 0 0 0 0	0 0 0 0 0 0 0
at WSU UND at AFA BSU BYU at UNLV CSU UH at NMSU at SJSU	0/0 0/0 0/0 0/0 0/0 0/0 0/0 0/0 0/0 0/0	0 0 0 0 0 0 0	0 0 0 0 0 0 0	.000 .000 .000 .000 .000 .000 .000 .00	0 0 0 0 0 0 0	0 0 0 0 0 0 0 0	0 0 0 0 0 0 0	0 0 0 0 0 0 0 0
at WSU UND at AFA BSU BYU at UNLV CSU UH at NMSU at SJSU WYO	0/0 0/0 0/0 0/0 0/0 0/0 0/0 0/0 0/0 0/0	0 0 0 0 0 0 0	0 0 0 0 0 0 0 0	.000 .000 .000 .000 .000 .000 .000 .00	0 0 0 0 0 0 0 0	0 0 0 0 0 0 0 0 0	0 0 0 0 0 0 0 0	0 0 0 0 0 0 0 0

vs. 050	1/0	11 20	.550	171	2 1	02
GAME-E	Y-GAI	ME RUS	HING	;		
2022		Att	Yds	Avg	TD	LG
UCONN		0	0	0.0	0	0
at ALA		2	8	4.0	0	9
WSU		5	12	2.4	0	9
UNLV		0	0	0.0	0	0
at BYU		20	52	2.6	1	10
AFA		13	76	5.8	1	32
at CSU		4	27	6.8	0	9
at WYO		0	0	0.0	0	0
UNM		13	14	1.1	0	12
at UH		10	2	0.2	0	14
SJSU		14	36	2.6	0	8
at BSU		15	51	3.4	0	20
vs. MEM		0	0	0.0	0	0
2021		Att	Yds	Avg	TD	LG
at WSU		0	0	0.0	0	0
UND		0	0	0.0	0	0
at AFA		0	0	0.0	0	0
BSU		0	0	0.0	0	0
BYU		0	0	0.0	0	0
at UNLV		0	0	0.0	0	0
CSU		0	0	0.0	0	0
UH		0	0	0.0	0	0
at NMSU		0	0	0.0	0	0
at SJSU		0	0	0.0	0	0
WYO		0	0	0.0	0	0

at UNM	1	-4	-4.0	0	0
at SDSU	0	0	0.0	0	0
vs. OSU	7	-10	-1.4	0	3



5 - OMARI OKEKE OLB • 6-2 • 190 • JR-JC Bellflower, California (Bellflower HS) (Cerritos JC)

CAREER STATS - DEFENSE

G/GS UA-AT-TT TFL Sack INT PB FF FR 2022 9/1 8-8-16 2.0-4 0.0-0 0-0 1 0 0

CAREER HIGHS - DEFENSE

Tackles: 4, vs. two opponents TFL: 1.0, vs. two opponents PBU: 1, vs. San José State (11/19/22)

GAME	-BY-C	AME	DEFE	ISE				
2022	G/GS	U-A-T	TFL	Sack	INT	PB	QH	F/R
UCONN	1/0	0-0-0	0.0-0	0.0-0	0	0	0	0/0
at ALA	1/0	1-3-4	0.0-0	0.0-0	0	0	0	0/0
WSU	1/0	1-2-3	0.0-0	0.0-0	0	0	0	0/0
UNLV	1/0	3-1-4	1.0-2	0.0-0	0	0	0	0/0
at BYU	0/0	0-0-0	0.0-0	0.0-0	0	0	0	0/0
AFA	1/1	1-0-1	0.0-0	0.0-0	0	0	0	0/0
at CSU	0/0	0-0-0	0.0-0	0.0-0	0	0	0	0/0
at WYO	1/0	1-0-1	0.0-0	0.0-0	0	0	0	0/0
UNM	0/0	0-0-0	0.0-0	0.0-0	0	0	0	0/0
at UH	1/0	1-1-2	1.0-2	0.0-0	0	0	0	0/0
SJSU	1/0	0-1-1	0.0-0	0.0-0	0	1	0	0/0
at BSU	1/0	0-0-0	0.0-0	0.0-0	0	0	0	0/0
vs. MEN	1 0/0	0-0-0	0.0-0	0.0-0	0	0	0	0/0



6 - NYNY DAVIS WR • 5-8 • 155 • FR-RS Attalla, Alabama (Etowah HS)

CAREER STATS - RECEIVING Yds TD Rec Long 2022 12/1 14 97 6.9 0 14

CAREER HIGHS - RECEIVING

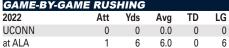
Receptions: 6, vs. UNLV (9/24/22) Yards: 49, vs. UNLV (9/24/22) Long Catch: 14, vs. UNLV (9/24/22)

CAREER STATS - RUSHING								
Year	Rush	Yds	Avg	TD	Long			
2022	2	15	7.5	0	9			

CAREER HIGHS - RUSHING

Rushes: 1, vs. two opponents Yards: 9, vs. San José State (11/19/22) Long Rush: 9, vs. San José State (11/19/22)

GAME-BY	-GAME	REC	EIVIN	G		
2022	G/GS	Rec	Yds	Avg	TD	LG
UCONN	1/0	1	-2	-2.0	0	0
at ALA	1/0	1	9	9.0	0	9
WSU	1/0	0	0	0.0	0	0
UNLV	1/0	6	49	8.2	0	14
at BYU	1/0	0	0	0.0	0	0
AFA	1/0	3	20	6.7	0	10
at CSU	1/1	0	0	0.0	0	0
at WYO	1/0	1	10	10.0	0	10
UNM	1/0	2	11	5.5	0	7
at UH	1/0	0	0	0.0	0	0
SJSU	1/0	0	0	0.0	0	0
at BSU	1/0	0	0	0.0	0	0
vs. MEM	0/0	0	0	0.0	0	0











7 - BISHOP DAVENPORT QB • 6-2 • 180 • FR-HS Spring, Texas

CAREER STATS - PASSING

(Spring HS)

 Year
 G/GS
 Cmp
 Att
 Int
 Pct
 Yds
 TD
 LG
 EFF

 2022
 2/1
 20
 35
 1
 .571
 145
 0
 16
 71.6

CAREER HIGHS - PASSING

Attempts: 26, at Wyoming (10/22/22) Completions: 17, at Wyoming (10/22/22) Passing Yards: 104, at Wyoming (10/22/22) Long Pass: 16, at Wyoming (10/22/22)

CAREER STATS - RUSHING								
Year	Rush	Yds	Avg	TD	Long			
2022	29	48	1.7	2	19			

CAREER HIGHS - RUSHING

Rushes: 18, at Wyoming (10/22/22) Yards: 29, at Colorado State (10/15/22)

TD: 1, vs. two opponents

Long Rush: 19, at Colorado State (10/15/22)

CAREER STATS - RECEIVING							
Year	Rec	Yds	Avg	TD	Long		
2022	1	0	0.0	0	0		

CAREER HIGHS - RECEIVING

Receptions: 1, at Wyoming (10/22/22)

CAREER STATS - TOTAL OFFENSE

Year		R	ush	Pas	SS	Total	I A	vg/G
2022			48	14	15	70)	96.5
GAME	-BY-G	AME	PAS	SING	i			
2022	G/GS	Cmp	Att	Pct	Yds	TD	INT	LG
UCONN	0/0	0	0	.000	0	0	0	0
at ALA	0/0	0	0	.000	0	0	0	0
WSU	0/0	0	0	.000	0	0	0	0
UNLV	0/0	0	0	.000	0	0	0	0
at BYU	0/0	0	0	.000	0	0	0	0
AFA	0/0	0	0	.000	0	0	0	0
at CSU	1/0	3	9	.333	41	0	0	15
at WYO	1/1	17	26	.654	104	0	1	16
UNM	0/0	0	0	.000	0	0	0	0
at UH	0/0	0	0	.000	0	0	0	0
SJSU	0/0	0	0	.000	0	0	0	0
at BSU	0/0	0	0	.000	0	0	0	0
vs. MEM	0/0	0	0	.000	0	0	0	0

GAME-BY-GAME	RUS	HING			
2022	Att	Yds	Avg	TD	LG
UCONN	0	0	0.0	0	0
at ALA	0	0	0.0	0	0
WSU	0	0	0.0	0	0
UNLV	0	0	0.0	0	0
at BYU	0	0	0.0	0	0
AFA	0	0	0.0	0	0
at CSU	11	29	2.6	1	19
at WYO	18	19	1.1	1	14
UNM	0	0	0.0	0	0
at UH	0	0	0.0	0	0
SJSU	0	0	0.0	0	0
at BSU	0	0	0.0	0	0
vs. MEM	0	0	0.0	0	0



7 - XAVION STEELE CB • 5-9 • 170 • R-SR-1L

Hemet, California (Orange Lutheron HS) (Fullerton JC)

CARE	ER S	TATS - DE	FENS	E				
Year	G/GS	UA-AT-TT	TFL	Sack	INT	PB	FF	FR
2020	6/1	2-0-2	0.0-0	0.0-0	0-0	0	0	0
2021	4/0	1-0-1	0.0-0	0.0-0	0-0	0	0	0
2022	12/0	4-5-9	0.0-0	0.0-0	0-0	2	0	0
TOTAL	22/1	7-5-12	0.0-0	0.0-0	0-0	2	0	0

CAREER HIGHS - DEFENSE

Tackles: 4, at Boise State (11/25/22) PBU: 1, vs. two opponents

1 00. 1,		o oppo						
GAME								
2022	G/GS	U-A-T	TFL	Sack	INT		QH	F/R
UCONN	1/0	0-1-1	0.0-0	0.0-0	0	0	0	0/0
at ALA	1/0	0-1-1	0.0-0	0.0-0	0	0	0	0/0
WSU	1/0	0-1-1	0.0-0	0.0-0	0	0	0	0/0
UNLV	1/0	0-0-0	0.0-0	0.0-0	0	0	0	0/0
at BYU	1/0	1-0-1	0.0-0	0.0-0	0	0	0	0/0
AFA	1/0	0-0-0	0.0-0	0.0-0	0	0	0	0/0
at CSU	1/0	0-1-1	0.0-0	0.0-0	0	0	0	0/0
at WYO	1/0	0-0-0	0.0-0	0.0-0	0	1	0	0/0
UNM	1/0	0-0-0	0.0-0	0.0-0	0	0	0	0/0
at UH	1/0	0-0-0	0.0-0	0.0-0	0	0	0	0/0
SJSU	1/0	0-0-0	0.0-0	0.0-0	0	1	0	0/0
at BSU	1/0	3-1-4	0.0-0	0.0-0	0	0	0	0/0
vs. MEN	1 0/0	0-0-0	0.0-0	0.0-0	0	0	0	0/0
2021	G/GS	U-A-T	TFL	Sack	INT	РΒ	QΗ	F/R
at WSU	1/0	0-0-0	0.0-0	0.0-0	0	0	0	0/0
UND	0/0	0-0-0	0.0-0	0.0-0	0	0	0	0/0
at AFA	0/0	0-0-0	0.0-0	0.0-0	0	0	0	0/0
BSU	0/0	0-0-0	0.0-0	0.0-0	0	0	0	0/0
BYU	0/0	0-0-0	0.0-0	0.0-0	0	0	0	0/0
at UNLV	0/0	0-0-0	0.0-0	0.0-0	0	0	0	0/0
CSU	1/0	1-0-1	0.0-0	0.0-0	0	0	0	0/0
UH	0/0	0-0-0	0.0-0	0.0-0	0	0	0	0/0
at NMSU	J 0/0	0-0-0	0.0-0	0.0-0	0	0	0	0/0
at SJSU	1/0	0-0-0	0.0-0	0.0-0	0	0	0	0/0
WYO	0/0	0-0-0	0.0-0	0.0-0	0	0	0	0/0
at UNM	0/0	0-0-0	0.0-0	0.0-0	0	0	0	0/0
at SDSU	1/0	0-0-0	0.0-0	0.0-0	0	0	0	0/0
vs. OSU	0/0	0-0-0	0.0-0	0.0-0	0	0	0	0/0
2020	G/GS	U-A-T	TFL	Sack	INT	РΒ	QΗ	F/R
at BSU	1/0	1-0-1	0.0-0	0.0-0	0	0	0	0/0
SDSU	1/0	1-0-1	0.0-0	0.0-0	0	0	0	0/0
at NEV	1/0	0-0-0	0.0-0	0.0-0	0	0	0	0/0
FS	1/1	0-0-0	0.0-0	0.0-0	0	0	0	0/0
at WYO	0/0	0-0-0	0.0-0	0.0-0	0	0	0	0/0
UNM	1/0	0-0-0	0.0-0	0.0-0	0	0	0	0/0
AFA	1/0	0-0-0	0.0-0	0.0-0	0	0	0	0/0
at CSU	0/0	0-0-0	0.0-0	0.0-0	0	0	0	0/0
-	Ann.							



8 - BRIAN COBBS WR • 6-2 • 210 • G-SR-TR Alexandria, Virginia (Hayfield HS) (Maryland)

CARE	er stat	rs - Ri	ECEIVI	ING		
Year	G/GS	Rec	Yds	Avg	TD	Long
2018	12/2	5	108	21.6	0	48
2019	11/3	16	243	15.2	0	39
2020	5/5	13	188	14.5	1	52
2021	13/2	25	319	12.8	1	38
2022	12/12	70	844	12.1	4	44
TOTAL	53/24	129	1,702	13.2	6	52

CAREER HIGHS - RECEIVING

Receptions: 10, vs. two opponents Yards: 136, vs. Air Force (10/8/22) Long Catch: 52, vs. Rutgers (12/12/20) TD: 2, at BYU (9/29/22)

CAREER ST	ATS - RU	ISHING	G		
Year	Rush	Yds	Avg	TD	Long
2022	2	6	3.0	0	3

CAREER HIGHS - RUSHING

Rushes: 1, vs. two opponents Yards: 3, vs. two opponents Long Rush: 3, vs. two opponents

CAREE	R STATS	5 - P	AS	SING				
Year	Cmp	Att	Int	Pct	Yds	TD	LG	EFF
2022	0	2	0	.000	0	0	0	0.0

CAREER HIGHS - PASSING

Attempts: 1, vs. two opponents

GAME-BY	-GAME	REC	EIVIN	G		
2022	G/GS	Rec	Yds	Avg	TD	LG
UCONN	1/1	8	108	13.5	1	30
at ALA	1/1	2	33	16.5	0	23
WSU	1/1	2	17	8.5	0	13
UNLV	1/1	6	83	13.8	0	44
at BYU	1/1	10	96	9.6	2	27
AFA	1/1	8	136	17.0	1	36
at CSU	1/1	3	24	8.0	0	11
at WYO	1/1	5	45	9.0	0	16
UNM	1/1	4	31	7.8	0	11
at UH	1/1	5	74	14.8	0	34
SJSU	1/1	10	122	12.2	0	31
at BSU	1/1	7	75	10.7	0	21
vs. MEM	0/0	0	0	0.0	0	0

GAME-BY-GA	AME RUS	HING	i		
2022	Att	Yds	Avg	TD	LG
UCONN	0	0	0.0	0	0
at ALA	0	0	0.0	0	0
WSU	1	3	3.0	0	3
UNLV	0	0	0.0	0	0
at BYU	0	0	0.0	0	0
AFA	0	0	0.0	0	0
at CSU	0	0	0.0	0	0
at WYO	0	0	0.0	0	0
UNM	0	0	0.0	0	0
at UH	1	3	3.0	0	3
SJSU	0	0	0.0	0	0
at BSU	0	0	0.0	0	0
vs. MEM	0	0	0.0	0	0

GAME-BY-	GAME	PAS	SING	i			
2022	Cmp	Att	Pct	Yds	TD	INT	LG
UCONN	0	1	.000	0	0	0	0
at ALA	0	0	.000	0	0	0	0
WSU	0	0	.000	0	0	0	0
UNLV	0	0	.000	0	0	0	0
at BYU	0	0	.000	0	0	0	0
AFA	0	0	.000	0	0	0	0
at CSU	0	0	.000	0	0	0	0
at WYO	0	0	.000	0	0	0	0
UNM	0	0	.000	0	0	0	0
at UH	0	0	.000	0	0	0	0
SJSU	0	0	.000	0	0	0	0
at BSU	0	1	.000	0	0	0	0
vs. MEM	0	0	.000	0	0	0	0





8 - HALE MOTU'APUAKA DT • 6-1 • 280 • SR-3L Honolulu, Hawai'i (Punahou HS)

CAR	EER S	STATS - L	DEFEN	ISE				
Year	G/GS	UA-AT-TT	TFL	Sack	INT	PB	FF	FR
2018	2/0	0-0-0	0.0-0	0.0-0	0-0	0	0	0
2019	12/0	5-8-13	0.5-0	0.0-0	0-0	0	0	0
2020	6/2	2-6-8	0.0-0	0.0-0	0-0	0	0	0
2021	14/14	10-16-26	8.0-36	2.5-19	0-0	0	0	0
2022	11/11	13-19-32	6.5-28	4.0-23	0-0	0	0	0

TOTAL 45/27 30-49-79 14.5-64 6.5-42 0-0 0 0 0

CAREER HIGHS - DEFENSE

Tackles: 7, vs. UNLV (9/24/22) TFL: 2.5, vs. two opponents Sacks: 2.0, vs. two opponents QBH: 1, vs. four opponents

Blocked Kick: 1, vs. San Diego State (10/31/20)									
GAME-	BY-C								
	/GS	U-A-T	TFL	Sack	INT		QH	F/R	
UCONN	1/1	0-1-1	0.5-1	0.0-0	0	0	0	0/0	
at ALA	1/1	0-1-1	0.0-0	0.0-0	0	0	0	0/0	
WSU	0/0	0-0-0	0.0-0	0.0-0	0	0	0	0/0	
UNLV	1/1	4-3-7	2.5-9	2.0-8	0	0	0	0/0	
at BYU	1/1	0-0-0	0.0-0	0.0-0	0	0	0	0/0	
AFA	1/1	1-2-3	0.0-0	0.0-0	0	0	0	0/0	
at CSU	1/1	3-2-5	0.0-0	0.0-0	0	0	0	0/0	
at WYO	1/1	1-2-3	0.0-0	0.0-0	0	0	0	0/0	
UNM	1/1	1-3-4	0.5-1	0.0-0	0	0	0	0/0	
at UH	1/1	0-1-1	0.0-0	0.0-0	0	0	1	0/0	
SJSU	1/1	2-3-5	2.5-17	2.0-15	0	0	0	0/0	
at BSU	1/1	1-1-2	0.5-0	0.0-0	0	0	0	0/0	
vs. MEM	0/0	0-0-0	0.0-0	0.0-0	0	0	0	0/0	
2021 G	/GS	U-A-T	TFL	Sack	INT	РΒ	QH	F/R	
at WSU	1/1	1-1-2	0.5-1	0.0-0	0	0	0	0/0	
UND	1/1	1-3-4	1.0-3	0.0-0	0	0	0	0/0	
at AFA	1/1	0-2-2	0.0-0	0.0-0	0	0	0	0/0	
BSU	1/1	1-1-2	0.0-0	0.0-0	0	0	0	0/0	
BYU	1/1	0-1-1	0.5-0	0.0-0	0	0	0	0/0	
at UNLV	1/1	0-1-1	0.0-0	0.0-0	0	0	0	0/0	
CSU	1/1	0-0-0	0.0-0	0.0-0	0	0	0	0/0	
UH	1/1	1-1-2	1.5-8	1.5-8	0	0	0	0/0	
at NMSU	0/0	0-0-0	0.0-0	0.0-0	0	0	1	0/0	
at SJSU	1/1	2-0-2	1.0-3	0.0-0	0	0	0	0/0	
WYO	1/1	0-1-1	0.0-0	0.0-0	0	0	0	0/0	
at UNM	1/1	1-2-3	1.0-5	0.0-0	0	0	0	0/0	
at SDSU	1/1	0-2-2	0.5-2	0.0-0	0	0	0	0/0	
vs. OSU	1/1	1-0-1	1.0-11	1.0-11	0	0	0	0/0	
	/GS	U-A-T	TFL	Sack	INT	PB	OΗ	F/R	
at BSU	1/0	1-0-1	0.0-0	0.0-0	0	0	0	0/0	
SDSU	1/0	1-2-3	0.0-0	0.0-0	0	0	0	0/0	
at NEV FS	1/1	0-0-0	0.0-0	0.0-0	0	0	0	0/0	
at WYO	1/0	0-0-0	0.0-0	0.0-0	0	0	0		
UNM	0/0 1/0	0-0-0	0.0-0	0.0-0	0	0	0	0/0	
AFA	1/1	0-0-0	0.0-0	0.0-0	0	0	0	0/0	
at CSU	0/0	0-0-0	0.0-0	0.0-0	0	0	0	0/0	
	/GS	U-A-T	TFL	Sack	INT	PB	QH	F/R	
at WF	1/0	1-1-2	0.0-0	0.0-0	0	0	0	0/0	
SB	1/0	1-2-3	0.0-0	0.0-0	0	0	0	0/0	
at SDSU	1/0	0-0-0	0.0-0	0.0-0	0	0	0	0/0	
CSU	1/0	0-1-1	0.0-0	0.0-0	0	0	0	0/0	
at LSU NEV	0/0	0-0-0	0.0-0	0.0-0	0	0	0	0/0	
at AFA	1/0	1-0-1	0.0-0	0.0-0	0	0	0	0/0	
BYU	1/0	0-1-1	0.0-0	0.0-0	0	0	1	0/0	
at FS	1/0	0-0-0	0.0-0	0.0-0	0	0	0	0/0	
WYO	1/0	1-0-1	0.0-0	0.0-0	0	0	0	0/0	
BSU	1/0	0-3-3	0.0-0	0.0-0	0	0	0	0/0	
at UNM	1/0	0-3-3	0.0-0		0	0	0	0/0	
at UIVIVI	1/0	0-0-0	0.0-0	0.0-0	U	U	U	0/0	

2018	G/GS	U-A-T	TFL	Sack	INT	PB	QH	F/R
at MSU	0/0	0-0-0	0.0-0	0.0-0	0	0	0	0/0
NMSU	0/0	0-0-0	0.0-0	0.0-0	0	0	0	0/0
TTU	0/0	0-0-0	0.0-0	0.0-0	0	0	0	0/0
AFA	0/0	0-0-0	0.0-0	0.0-0	0	0	0	0/0
at BYU	0/0	0-0-0	0.0-0	0.0-0	0	0	0	0/0
UNLV	0/0	0-0-0	0.0-0	0.0-0	0	0	0	0/0
at WYO	0/0	0-0-0	0.0-0	0.0-0	0	0	0	0/0
UNM	0/0	0-0-0	0.0-0	0.0-0	0	0	0	0/0
at UH	1/0	0-0-0	0.0-0	0.0-0	0	0	0	0/0
SJSU	1/0	0-0-0	0.0-0	0.0-0	0	0	0	0/0
at CSU	0/0	0-0-0	0.0-0	0.0-0	0	0	0	0/0
at BSU	0/0	0-0-0	0.0-0	0.0-0	0	0	0	0/0
vs. UNT	0/0	0-0-0	0.0-0	0.0-0	0	0	0	0/0



9 - DANIEL GRZESIAK DE • 6-1 • 245 • G-JR-TR Los Angeles, California (Crenshaw HS) (Nevada)

CAR	EER S	STATS - I	DEFEN	ISE				
Year	G/GS	UA-AT-TT	TFL	Sack	INT	PB	FF	FR
2019	13/0	4-3-7	0.0-0	0.0-0	0-0	0	0	0
2020	9/0	11-5-16	3.0-26	2.0-20	0-0	0	0	0
2021	12/0	14-5-19	6.5-32	5.5-28	0-0	1	1	1
2022	12/12	22-26-48	10.5-47	6.5-40	0-0	1	1	1
ΤΟΤΔΙ	46/12	51-39-90	20 0-95	14 0-88	0-0	2	2	2

CAREER HIGHS - DEFENSE

Tackles: 6, vs. four opponents TFL: 3.5, at Colorado St. (10/15/22) Sacks: 3.0, at Colorado St. (10/15/22) FF: 1, vs. two opponents FR: 1, vs. two opponents

PBU: 1, vs. two opponents QBH: 3, vs. UConn (8/27/22)

BLK: 1, vs. New Mexico St. (10/9/21)

GAME	-BY-(SAME	DEFER	ISE				
2022	G/GS	U-A-T	TFL	Sack	INT	PB	QH	F/R
UCONN	1/1	2-1-3	1.0-1	0.0-0	0	0	3	0/1
at ALA	1/1	1-1-2	1.0-7	1.0-7	0	0	0	0/0
WSU	1/1	0-5-5	1.0-2	0.0-0	0	0	1	0/0
UNLV	1/1	1-1-2	0.0-0	0.0-0	0	0	0	0/0
at BYU	1/1	2-1-3	0.0-0	0.0-0	0	0	0	0/0
AFA	1/1	0-3-3	0.0-0	0.0-0	0	0	0	0/0
at CSU	1/1	3-2-5	3.5-19	3.0-18	0	1	1	1/0
at WYO	1/1	3-3-6	0.5-1	0.0-0	0	0	0	0/0
UNM	1/1	3-3-6	1.0-9	1.0-9	0	0	1	0/0
at UH	1/1	3-1-4	0.0-0	0.0-0	0	0	2	0/0
SJSU	1/1	2-4-6	2.0-7	1.5-6	0	0	0	0/0
at BSU	1/1	2-1-3	0.5-1	0.0-0	0	0	0	0/0
vs. MEN	1 0/0	0-0-0	0.0-0	0.0-0	0	0	0	0/0



9 - KYLE VAN LEEUWEN WR • 5-9 • 175 • JR-1L Provo, Utah (Timpview HS)

CARE	ER STAT	rs - Re	CEIVI	NG		
Year	G/GS	Rec	Yds	Avg	TD	Long
2020	2/0	0	0	0.0	0	0
2021	14/0	8	63	7.9	0	15
2022	3/3	8	88	11.0	1	31
TOTAL	19/3	16	151	9.4	1	31

CAREER HIGHS - RECEIVING

Receptions: 3, vs. three opponents Yards: 54, vs. UConn (8/27/22) Long Catch: 31, vs. UConn (8/27/22) TD: 1, vs. UConn (8/27/22)

GAME-BY-	GAME	REC	EIVIN	G		
2022	G/GS	Rec	Yds	Avg	TD	LG
UCONN	1/1	3	54	18.0	1	31
at ALA	1/1	2	1	0.5	0	3
WSU	1/1	3	33	11.0	0	19
UNLV	0/0	0	0	0.0	0	0
at BYU	0/0	0	0	0.0	0	0
AFA	0/0	0	0	0.0	0	0
at CSU	0/0	0	0	0.0	0	0
at WYO	0/0	0	0	0.0	0	0
UNM	0/0	0	0	0.0	0	0
at UH	0/0	0	0	0.0	0	0
SJSU	0/0	0	0	0.0	0	0
at BSU	0/0	0	0	0.0	0	0
vs. MEM	0/0	0	0	0.0	0	0
2021	G/GS	Rec	Yds	Avg	TD	LG
at WSU	1/0	1	13	13.0	0	13
UND	1/0	0	0	0.0	0	0
at AFA	1/0	0	0	0.0	0	0
BSU	1/0	0	0	0.0	0	0
BYU	1/0	3	28	9.3	0	10
at UNLV	1/0	0	0	0.0	0	0
CSU	1/0	0	0	0.0	0	0
UH	1/0	0	0	0.0	0	0
at NMSU	1/0	2	19	9.5	0	15
at SJSU	1/0	0	0	0.0	0	0
WYO	1/0	2	3	1.5	0	6
UNM	1/0	0	0	0.0	0	0
at SDSU	1/0	0	0	0.0	0	0
vs. OSU	1/0	0	0	0.0	0	0
2020	G/GS	Rec	Yds	Avg	TD	LG
at BSU	0/0	0	0	0.0	0	0
SDSU	0/0	0	0	0.0	0	0
at NEV	0/0	0	0	0.0	0	0
FS	0/0	0	0	0.0	0	0
at WYO	0/0	0	0	0.0	0	0
UNM	1/0	0	0	0.0	0	0
AFA	1/0	0	0	0.0	0	0
at CSU	0/0	0	0	0.0	0	0
10000						



10 - JUSTIN McGRIFF WR • 6-6 • 215 • SR-2L Tampa, Florida (Jefferson HS) (ASA College of Miami)

CARE	ER STAT	rs - Ri	ECEIVI	NG		
Year	G/GS	Rec	Yds	Avg	TD	Long
2020	6/6	15	185	12.3	2	36
2021	14/14	35	414	11.8	6	45
2022	12/11	30	438	14.6	4	41
TOTAL	32/31	80	1,037	12.9	12	45

CAREER HIGHS - RECEIVING

Receptions: 6, vs. two opponents Yards: 99, vs. New Mexico (11/26/20) Long Catch: 45, vs. Hawai'i (10/30/21) TD: 1, vs. 12 opponents

GAME-BY	/-GAME	REC	EIVIN	G		
2022	G/GS	Rec	Yds	Avg	TD	LG
UCONN	1/1	3	53	17.7	1	29
at ALA	1/1	1	6	6.0	0	6
WSU	1/1	3	42	14.0	0	17
UNLV	1/1	5	91	18.2	1	40
at BYU	1/1	1	28	28.0	0	28
AFA	1/1	1	6	6.0	0	6
at CSU	1/1	4	63	15.8	1	32
at WYO	1/1	0	0	0.0	0	0
UNM	1/1	1	16	16.0	0	16
at UH	1/1	3	15	5.0	0	7
SJSU	1/1	2	42	21.0	1	23
at BSU	1/0	6	76	12.7	0	41
vs. MEM	0/0	0	0	0.0	0	0



0 0/0

0.0-0

1-0-1

vs. KSU

24

1/0

0.0-0 0



2021	G/GS	Rec	Yds	Avg	TD	LG
at WSU	1/1	4	47	11.8	0	19
UND	1/1	2	23	11.5	0	16
at AFA	1/1	6	60	10.0	1	24
BSU	1/1	2	29	14.5	0	28
BYU	1/1	2	26	13.0	1	21
at UNLV	1/1	1	11	11.0	0	11
CSU	1/1	2	6	3.0	0	7
UH	1/1	5	90	18.0	1	45
at NMSU	1/1	2	20	10.0	1	19
at SJSU	1/1	3	29	9.7	0	11
WYO	1/1	1	17	17.0	0	17
UNM	1/1	1	10	10.0	1	10
at SDSU	1/1	3	42	14.0	1	24
vs. OSU	1/1	1	4	4.0	0	4
2020	G/GS	Rec	Yds	Avg	TD	LG
at BSU	1/1	4	29	7.3	0	10
SDSU	1/1	4	27	6.8	0	8
at NEV	1/1	2	24	12.0	1	20
FS	1/1	0	0	0.0	0	0
at WYO	0/0	0	0	0.0	0	0
UNM	1/1	4	99	24.8	1	36
AFA	1/1	1	6	6.0	0	6
at CSU	0/0	0	0	0.0	0	0



10 - AJ VONGPHACHANH ILB • 6-2 • 230 • SR-3L

Pasco, Washington (Chiawana HS)

CARE	EER S	TATS -	DEFE	NSE
7-141				

Year	G/GS	UA-AT-TT	TFL	Sack	INT	PB	FF	FR
2019	7/1	7-10-17	0.0-0	0.0-0	0-0	0	0	0
2020	6/5	27-23-50	3.5-20	3.0-19	0-0	1	1	0
2021	14/14	18-37-55	7.0-25	2.0-13	0-0	0	0	1
2022	12/12	33-59-92	8.0-18	2.0-5	0-0	3	2	0
TOTAL	39/32	85-129-214	18.5-63	7.0-37	0-0	4	3	1

CAREER HIGHS - DEFENSE

Tackles: 17, at Nevada (11/5/20) Sacks: 1.0, vs. seven opponents TFLs: 2.0, vs. UNLV (9/24/22) PBU: 1, vs. four opponents FF: 1, vs. three opponents FR: 1, vs. Oregon State (12/18/21) **QBH: 2, vs. Connecticut (8/27/22)** Safety: 1, at Nevada (11/5/20)

CAREER STATS - RECEIVING

Year	Rec	Yds	Avg	TD	Long
2022	1	12	12.0	0	12

CAREER HIGHS - RECEIVING

Receptions: 1, vs. UNLV (9/24/22) Yards: 12, vs. UNLV (9/24/22) Long Catch: 12, vs. UNLV (9/24/22)

CAREER STATS - KICKOFF RETURNS

Year	Ret	Yds	Avg	TD	LG
2020	1	16	16.0	0	16
2021	0	0	0.0	0	0
2022	0	0	0.0	0	0
TOTAL	1	16	16.0	0	16

CAREER HIGHS - KICKOFF RETURNS

Returns: 1, vs. New Mexico (11/26/20) Yards: 16, vs. New Mexico (11/26/20) Long Return: 16, vs. New Mexico (11/26/20)

GAM				

9-11/1		2-1111	7717					
2022	G/GS	U-A-T	TFL	Sack	INT	PB	QH	F/R
UCONN	1/1	1-6-7	1.0-5	0.0-0	0	0	2	0/0
at ALA	1/1	1-1-2	0.0-0	0.0-0	0	0	0	0/0
WSU	1/1	5-6-11	1.0-1	0.0-0	0	0	0	1/0
UNLV	1/1	7-3-10	1.0-3	2.0-4	0	1	0	0/0
at BYU	1/1	3-6-9	0.5-1	0.0-0	0	0	0	0/0

A F A	4 /4	4 40 40	000	000	^	_	^	0.10
AFA		1-12-13	0.0-0	0.0-0	0	0	0	0/0
at CSU	1/1	0-9-9	0.5-1	0.0-0	0	1	1	0/0
at WYO	1/1	6-4-10	1.5-2	1.0-2	0	0	0	0/0
UNM	1/1	2-4-6	0.0-0	0.0-0	0	0	0	1/0
at UH	1/1	2-1-3	0.0-0	0.0-0	0	0	0	0/0
SJSU	1/1	3-2-5	0.0-0	0.0-0	0	0	0	0/0
at BSU	1/1	2-5-7	1.5-4	0.0-0	0	1	0	0/0
vs. MEM	0/0	0-0-0	0.0-0	0.0-0	0	0	0	0/0
2021 G	/GS	U-A-T	TFL	Sack	INT	РΒ	QH	F/R
at WSU	1/1	1-4-5	0.0-0	0.0-0	0	0	0	0/0
UND	1/1	0-1-1	0.0-0	0.0-0	0	0	0	0/0
at AFA	1/1	3-4-7	0.0-0	0.0-0	0	0	0	0/0
BSU	1/1	4-5-9	1.0-2	0.0-0	0	0	0	0/0
BYU	1/1	1-3-4	1.5-2	0.0-0	0	0	0	0/0
at UNLV	1/1	2-4-6	0.0-0	0.0-0	0	0	0	0/0
CSU	1/1	3-1-4	0.0-0	0.0-0	0	0	0	0/0
UH	1/1	1-1-2	1.0-2	0.0-0	0	0	1	0/0
at NMSU	1/1	0-4-4	1.0-2	1.0-8	0	0	1	0/0
at SJSU	1/1	1-1-2	1.0-5	0.0-0	0	0	0	0/0
WYO	1/1	0-3-3	0.5-1	0.0-0	0	0	0	0/0
at UNM	1/1	0-3-3	0.0-0	0.0-0	0	0	0	0/0
at SDSU	1/1	1-1-2	1.0-5	1.0-5	0	0	0	0/0
vs. OSU	1/1	1-1-2	0.0-0	0.0-0	0	0	0	1/0
vs. 030	1/1	1-1-2	0.0-0	0.0-0	U	U	U	1/0
2020 G	/GS	U-A-T	TFL	Sack	INT	PB	QΗ	F/R
at BSU	1/0	2-0-2	1.0-7	1.0-7	0	0	0	0/0
SDSU	1/1	2-3-5	0.0-0	0.0-0	0	0	0	0/0
at NEV	1/1	10-7-17	1.0-5	1.0-5	0	0	0	0/0
FS	1/1	5-4-9	0.5-1	0.0-0	0	0	0	0/0
at WYO	0/0	0-0-0	0.0-0	0.0-0	0	0	0	0/0
UNM	1/1	5-4-9	1.0-7	1.0-7	0	1	1	0/0
AFA	1/1	3-5-8	0.0-0	0.0-0	0	0	0	0/0
at CSU	0/0	0-0-0	0.0-0	0.0-0	0	0	0	0/0
2019 G	/GS	U-A-T	TFL	Sack	INT	РΒ	ΩН	F/R
at WF	0/0	0-0-0	0.0-0	0.0-0	0	0	0	0/0
SB	1/0	1-1-2	0.0-0	0.0-0	0	0	0	0/0
at SDSU	0/0	0-0-0	0.0-0	0.0-0	0	0	0	0/0
CSU	0/0	0-0-0	0.0-0	0.0-0	0	0	0	0/0
at LSU	1/0	2-3-5	0.0-0	0.0-0	0	0	0	0/0
NEV					0	0	0	0/0
	0/0	0-0-0	0.0-0	0.0-0			0	
at AFA	1/0	2-3-5	0.0-0	0.0-0	0	0	-	0/0
BYU	1/0	0-0-0	0.0-0	0.0-0	0	0	0	0/0
at FS	1/1	2-3-5	0.0-0	0.0-0	0	0	0	0/0
WYO	0/0	0-0-0	0.0-0	0.0-0	0	0	0	0/0
BSU	1/0	0-0-0	0.0-0	0.0-0	0	0	0	0/0
at UNM	1/0	0-0-0	0.0-0	0.0-0	0	0	0	0/0
VC KCII								
vs. KSU	0/0	0-0-0	0.0-0	0.0-0	0	0	0	0/0



DE • 6-4 • 225 • JR-1L

Forth Worth, Texas (Eastern Hills HS) (Texas)

CAREER STATS - DEFENSE

Year	G/GS	UA-AT-TT	TFL	Sack	INT	PB	FF	FR
2019	10/0	10-4-14	0.0-0	0.0-0	0-0	0	1	0
2020	0/0	0-0-0	0.0-0	0.0-0	0-0	0	0	0
2021	14/5	20-23-43	10.5-53	4.0-35	0-0	6	1	0
2022	10/9	19-30-49	6.5-22	1.0-8	0-0	0	1	0
TOTAL	34/14	49-57-106	17.0-75	5.0-43	0-0	6	3	0

CAREER HIGHS - DEFENSE

Tackles: 8, vs. two opponents Sacks: 2.0, vs. Hawai'i (10/30/21) TFL: 3.5, at Boise State (11/25/22) PBU: 1, vs. six opponents FF: 1, vs. three opponents QBH: 3, vs. UConn (8/27/22)

GAME-BY-GAME DEFENSE

2022	G/GS	U-A-T	TFL	Sack	INT	PB	QH	F/R
UCONN	J 1/1	1-3-4	1.0-4	0.0-0	0	0	3	0/0
at ALA	1/1	1-1-2	0.0-0	0.0-0	0	0	0	0/0
WSII	1/1	2-1-6	0.0-0	0.0-0	Λ	Λ	1	0/0





12 - AJANI CARTER

CB • 6-0 • 195 • SR-3L Houston, Texas (North Shore HS)

CARE	EER S	STATS - E	EFE	NSE				
Year	G/GS	UA-AT-TT	TFL	Sack	INT	PB	FF	FR
2019	12/0	8-4-12	0.0-0	0.0-0	0-0	0	0	0
2020	5/0	3-4-7	0.0-0	0.0-0	0-0	0	0	0
2021	13/0	23-22-45	3.0-22	2.0-21	3-45	1	1	1
2022	9/8	23-13-36	1.0-3	0.0-0	1-8	5	2	0
TOTAL	39/8	57-43-100	4.0-25	2.0-21	4-53	6	3	1

CAREER HIGHS - DEFENSE

Tackles: 7, vs. four opponents Sacks: 1.0, vs. two opponents TFLs: 1.0, vs. two opponents INT: 1, vs. four opponents PBU: 2, vs. San José State (11/19/22)

FF: 1, vs. two opponents

FR: 1, at San José State (11/13/21)

QBH: 1, vs. four opponents										
GAME-	BY-C	AME	DEFEN	ISE						
2022 G	/GS	U-A-T	TFL	Sack	INT	PB	QH	F/R		
UCONN	1/1	7-0-7	0.0-0	0.0-0	0	0	1	1/0		
at ALA	1/1	3-2-5	0.0-0	0.0-0	0	1	0	0/0		
WSU	1/1	1-2-3	0.0-0	0.0-0	0	0	0	0/0		
UNLV	1/1	2-2-4	0.5-2	0.0-0	0	0	0	0/0		
at BYU	1/1	2-1-3	0.0-0	0.0-0	0	0	0	0/0		
AFA	1/1	4-3-7	0.0-0	0.0-0	1	0	0	1/0		
at CSU	1/1	0-3-3	0.5-1	0.0-0	0	1	0	0/0		
at WYO	0/0	0-0-0	0.0-0	0.0-0	0	0	0	0/0		
UNM	0/0	0-0-0	0.0-0	0.0-0	0	0	0	0/0		
at UH	0/0	0-0-0	0.0-0	0.0-0	0	0	0	0/0		
SJSU	1/0	4-0-4	0.0-0	0.0-0	0	2	0	0/0		
at BSU	1/1	0-0-0	0.0-0	0.0-0	0	1	0	0/0		
vs. MEM	0/0	0-0-0	0.0-0	0.0-0	0	0	0	0/0		
2021 G	/GS	U-A-T	TFL	Sack	INT	РΒ	QΗ	F/R		
at WSU	1/0	0-0-0	0.0-0	0.0-0	0	0	0	0/0		
UND	1/0	0-0-0	0.0-0	0.0-0	0	0	0	0/0		
at AFA	0/0	0-0-0	0.0-0	0.0-0	0	0	0	0/0		
BSU	1/0	3-2-5	0.0-0	0.0-0	1	0	1	0/0		
BYU	1/0	1-4-5	0.0-0	0.0-0	0	0	0	0/0		
at UNLV	1/0	1-2-3	0.5-0	0.0-0	0	0	0	0/0		
CSU	1/0	1-0-1	0.0-0	0.0-0	1	0	0	0/0		
UH	1/0	3-3-6	1.0-0	1.0-0	0	0	0	0/0		
at NMSU	1/0	1-0-1	0.0-0	0.0-0	0	0	0	0/0		



at SJSU	1/0	2-2-4	1.0-21	1.0-21	1	1	0	1/1
WYO	1/0	1-1-2	0.0-0	0.0-0	0	0	0	0/0
at UNM	1/0	1-3-4	0.5-1	0.0-0	0	0	0	0/0
at SDSU	1/0	5-2-7	0.0-0	0.0-0	0	0	1	0/0
vs. OSU	1/0	4-3-7	0.0-0	0.0-0	0	0	0	0/0
2020	G/GS	U-A-T	TFL	Sack	INT	РΒ	QΗ	F/R
at BSU	1/0	1-0-1	0.0-0	0.0-0	0	0	0	0/0
SDSU	1/0	0-1-1	0.0-0	0.0-0	0	0	0	0/0
at NEV	1/0	1-0-1	0.0-0	0.0-0	0	0	0	0/0
FS	0/0	0-0-0	0.0-0	0.0-0	0	0	0	0/0
at WYO	0/0	0-0-0	0.0-0	0.0-0	0	0	0	0/0
UNM	1/0	1-1-2	0.0-0	0.0-0	0	0	0	0/0
AFA	1/0	0-2-2	0.0-0	0.0-0	0	0	0	0/0
at CSU	0/0	0-0-0	0.0-0	0.0-0	0	0	0	0/0
2019	G/GS	U-A-T	TFL	Sack	INT	PB	ΩН	F/R
2019 at WF	G/GS 0/0	U-A-T 0-0-0	TFL 0.0-0	Sack 0.0-0	INT 0	PB 0	QH 0	F/R 0/0
at WF	0/0	0-0-0	0.0-0	0.0-0	0	0	0	0/0
at WF SB	0/0 1/0	0-0-0 0-0-0	0.0-0	0.0-0	0	0	0	0/0
at WF SB at SDSU	0/0 1/0 1/0	0-0-0 0-0-0 3-0-3	0.0-0 0.0-0 0.0-0	0.0-0 0.0-0 0.0-0	0 0	0 0	0 0	0/0 0/0 0/0
at WF SB at SDSU CSU	0/0 1/0 1/0 1/0	0-0-0 0-0-0 3-0-3 0-0-0	0.0-0 0.0-0 0.0-0 0.0-0	0.0-0 0.0-0 0.0-0 0.0-0	0 0 0	0 0 0	0 0 0	0/0 0/0 0/0 0/0
at WF SB at SDSU CSU at LSU	0/0 1/0 1/0 1/0 1/0	0-0-0 0-0-0 3-0-3 0-0-0 0-0-0	0.0-0 0.0-0 0.0-0 0.0-0 0.0-0	0.0-0 0.0-0 0.0-0 0.0-0 0.0-0	0 0 0 0	0 0 0 0	0 0 0 0	0/0 0/0 0/0 0/0 0/0
at WF SB at SDSU CSU at LSU NEV	0/0 1/0 1/0 1/0 1/0 1/0	0-0-0 0-0-0 3-0-3 0-0-0 0-0-0 1-1-2	0.0-0 0.0-0 0.0-0 0.0-0 0.0-0 0.0-0	0.0-0 0.0-0 0.0-0 0.0-0 0.0-0	0 0 0 0	0 0 0 0 0	0 0 0 0 0	0/0 0/0 0/0 0/0 0/0 0/0
at WF SB at SDSU CSU at LSU NEV at AFA	0/0 1/0 1/0 1/0 1/0 1/0 1/0	0-0-0 0-0-0 3-0-3 0-0-0 0-0-0 1-1-2 0-0-0	0.0-0 0.0-0 0.0-0 0.0-0 0.0-0 0.0-0 0.0-0	0.0-0 0.0-0 0.0-0 0.0-0 0.0-0 0.0-0	0 0 0 0 0	0 0 0 0 0	0 0 0 0 0 0	0/0 0/0 0/0 0/0 0/0 0/0 0/0
at WF SB at SDSU CSU at LSU NEV at AFA BYU at FS WYO	0/0 1/0 1/0 1/0 1/0 1/0 1/0 1/0	0-0-0 0-0-0 3-0-3 0-0-0 0-0-0 1-1-2 0-0-0 0-1-1	0.0-0 0.0-0 0.0-0 0.0-0 0.0-0 0.0-0 0.0-0	0.0-0 0.0-0 0.0-0 0.0-0 0.0-0 0.0-0 0.0-0	0 0 0 0 0 0	0 0 0 0 0 0	0 0 0 0 0 0	0/0 0/0 0/0 0/0 0/0 0/0 0/0 0/0
at WF SB at SDSU CSU at LSU NEV at AFA BYU at FS WYO BSU	0/0 1/0 1/0 1/0 1/0 1/0 1/0 1/0 1/0 1/0	0-0-0 0-0-0 3-0-3 0-0-0 0-0-0 1-1-2 0-0-0 0-1-1 2-0-2	0.0-0 0.0-0 0.0-0 0.0-0 0.0-0 0.0-0 0.0-0 0.0-0	0.0-0 0.0-0 0.0-0 0.0-0 0.0-0 0.0-0 0.0-0 0.0-0	0 0 0 0 0 0 0	0 0 0 0 0 0	0 0 0 0 0 0 0	0/0 0/0 0/0 0/0 0/0 0/0 0/0 0/0 0/0 0/0
at WF SB at SDSU CSU at LSU NEV at AFA BYU at FS WYO BSU at UNM	0/0 1/0 1/0 1/0 1/0 1/0 1/0 1/0 1/0 1/0	0-0-0 0-0-0 3-0-3 0-0-0 0-0-0 1-1-2 0-0-0 0-1-1 2-0-2 1-0-1	0.0-0 0.0-0 0.0-0 0.0-0 0.0-0 0.0-0 0.0-0 0.0-0 0.0-0	0.0-0 0.0-0 0.0-0 0.0-0 0.0-0 0.0-0 0.0-0 0.0-0	0 0 0 0 0 0 0	0 0 0 0 0 0 0	0 0 0 0 0 0 0 0	0/0 0/0 0/0 0/0 0/0 0/0 0/0 0/0 0/0 0/0
at WF SB at SDSU CSU at LSU NEV at AFA BYU at FS WYO BSU	0/0 1/0 1/0 1/0 1/0 1/0 1/0 1/0 1/0 1/0	0-0-0 0-0-0 3-0-3 0-0-0 0-0-0 1-1-2 0-0-0 0-1-1 2-0-2 1-0-1 0-0-0	0.0-0 0.0-0 0.0-0 0.0-0 0.0-0 0.0-0 0.0-0 0.0-0 0.0-0	0.0-0 0.0-0 0.0-0 0.0-0 0.0-0 0.0-0 0.0-0 0.0-0 0.0-0	0 0 0 0 0 0 0 0	0 0 0 0 0 0 0 0	0 0 0 0 0 0 0 0	0/0 0/0 0/0 0/0 0/0 0/0 0/0 0/0 0/0 0/0



13 - QUINTON HADNOT WR • 6-0 • 185 • R-SO-SQ

San Marcos, California (Mission Hills HS)

CAREER STATS - RECEIVING									
Year	G/GS	Rec	Yds	Avg	TD	Long			
2020	2/0	1	2	2.0	0	2			
2021	0/0	0	0	0.0	0	0			
2022	11/0	0	0	0.0	0	0			
TOTAL	13/0	1	2	2.0	0	2			

CAREER HIGHS - RECEIVING

Receptions: 1, vs. New Mexico (11/26/20) Yards: 2, vs. New Mexico (11/26/20) Long Catch: 2, vs. New Mexico (11/26/20)

GAME-BY		REC	EIVIN			
2022	G/GS	Rec	Yds	Avg	TD	LG
UCONN	1/0	0	0	0.0	0	0
at ALA	1/0	0	0	0.0	0	0
WSU	1/0	0	0	0.0	0	0
UNLV	1/0	0	0	0.0	0	0
at BYU	1/0	0	0	0.0	0	0
AFA	1/0	0	0	0.0	0	0
at CSU	1/0	0	0	0.0	0	0
at WYO	1/0	0	0	0.0	0	0
UNM	1/0	0	0	0.0	0	0
at UH	1/0	0	0	0.0	0	0
SJSU	1/0	0	0	0.0	0	0
at BSU	0/0	0	0	0.0	0	0
vs. MEM	0/0	0	0	0.0	0	0
2021	G/GS	Rec	Yds	Avg	TD	LG
at WSU	0/0	0	0	0.0	0	0
UND	0/0	0	0	0.0	0	0
at AFA	0/0	0	0	0.0	0	0
BSU	0/0	0	0	0.0	0	0
BYU	0/0	0	0	0.0	0	0
at UNLV	0/0	0	0	0.0	0	0
CSU	0/0	0	0	0.0	0	0
UH	0/0	0	0	0.0	0	0
at NMSU	0/0	0	0	0.0	0	0
at SJSU	0/0	0	0	0.0	0	0
WYO	0/0	0	0	0.0	0	0

at UNM	0/0	0	0	0.0	0	0
at SDSU	0/0	0	0	0.0	0	0
vs. OSU	0/0	0	0	0.0	0	0
2020	G/GS	Rec	Yds	Avg	TD	LG
at BSU	0/0	0	0	0.0	0	0
SDSU	0/0	0	0	0.0	0	0
at NEV	0/0	0	0	0.0	0	0
FS	0/0	0	0	0.0	0	0
at WYO	0/0	0	0	0.0	0	0
UNM	1/0	1	2	2.0	0	2
AFA	1/0	0	0	0.0	0	0
at CSU	0/0	0	0	0.0	0	0



15 - OTTO TIA WR • 6-4 • 220 • FR-RS Layton, Utah (Northridge HS)

CAREER STATS - RECEIVING									
Year	G/GS	Rec	Yds	Avg	TD	Long			
2021	2/0	0	0	0.0	0	0			
2022	12/0	0	0	0.0	0	0			
TOTAL	14/0	0	0	0.0	0	0			

CAREER HIGHS - RECEIVING

GAME-BY	-GAME	REC	EIVING	G _	_	
2022	G/GS	Rec	Yds	Avg	TD	LG
UCONN	1/0	0	0	0.0	0	0
at ALA	1/0	0	0	0.0	0	0
WSU	1/0	0	0	0.0	0	0
UNLV	1/0	0	0	0.0	0	0
at BYU	1/0	0	0	0.0	0	0
AFA	1/0	0	0	0.0	0	0
at CSU	1/0	0	0	0.0	0	0
at WYO	1/0	0	0	0.0	0	0
UNM	1/0	0	0	0.0	0	0
at UH	1/0	0	0	0.0	0	0
SJSU	1/0	0	0	0.0	0	0
at BSU	1/0	0	0	0.0	0	0
vs. MEM	0/0	0	0	0.0	0	0
2021	G/GS	Rec	Yds	Avg	TD	LG
2021 at WSU	G/GS 1/0	Rec 0	Yds 0	Avg 0.0	TD 0	LG 0
				_		
at WSU	1/0	0	0	0.0	0	0
at WSU UND at AFA BSU	1/0 1/0	0	0	0.0	0	0
at WSU UND at AFA	1/0 1/0 0/0	0 0 0	0 0 0	0.0 0.0 0.0	0 0 0	0 0
at WSU UND at AFA BSU	1/0 1/0 0/0 0/0	0 0 0 0	0 0 0	0.0 0.0 0.0 0.0	0 0 0	0 0 0
at WSU UND at AFA BSU BYU	1/0 1/0 0/0 0/0 0/0	0 0 0 0	0 0 0 0	0.0 0.0 0.0 0.0 0.0	0 0 0 0	0 0 0 0
at WSU UND at AFA BSU BYU at UNLV CSU UH	1/0 1/0 0/0 0/0 0/0 0/0	0 0 0 0 0	0 0 0 0 0	0.0 0.0 0.0 0.0 0.0 0.0	0 0 0 0 0	0 0 0 0 0
at WSU UND at AFA BSU BYU at UNLV CSU	1/0 1/0 0/0 0/0 0/0 0/0 0/0	0 0 0 0 0 0	0 0 0 0 0 0	0.0 0.0 0.0 0.0 0.0 0.0 0.0	0 0 0 0 0 0	0 0 0 0 0
at WSU UND at AFA BSU BYU at UNLV CSU UH at NMSU at SJSU	1/0 1/0 0/0 0/0 0/0 0/0 0/0 0/0	0 0 0 0 0 0	0 0 0 0 0 0	0.0 0.0 0.0 0.0 0.0 0.0 0.0	0 0 0 0 0 0	0 0 0 0 0 0
at WSU UND at AFA BSU BYU at UNLV CSU UH at NMSU at SJSU WYO	1/0 1/0 0/0 0/0 0/0 0/0 0/0 0/0 0/0	0 0 0 0 0 0 0	0 0 0 0 0 0 0	0.0 0.0 0.0 0.0 0.0 0.0 0.0 0.0	0 0 0 0 0 0 0	0 0 0 0 0 0 0
at WSU UND at AFA BSU BYU at UNLV CSU UH at NMSU at SJSU WYO UNM	1/0 1/0 0/0 0/0 0/0 0/0 0/0 0/0 0/0 0/0	0 0 0 0 0 0 0	0 0 0 0 0 0 0	0.0 0.0 0.0 0.0 0.0 0.0 0.0 0.0 0.0	0 0 0 0 0 0 0	0 0 0 0 0 0 0
at WSU UND at AFA BSU BYU at UNLV CSU UH at NMSU at SJSU WYO	1/0 1/0 0/0 0/0 0/0 0/0 0/0 0/0 0/0 0/0	0 0 0 0 0 0 0 0	0 0 0 0 0 0 0 0	0.0 0.0 0.0 0.0 0.0 0.0 0.0 0.0 0.0 0.0	0 0 0 0 0 0 0 0	0 0 0 0 0 0 0 0



16 - JAMIE NANCE CB • 6-1 • 165 • SO-1L

Blanchard, Oklahoma (Blanchard HS) (Nebraska)

CAR	EER S	STATS - D	EFEN	ISE				
Year	G/GS	UA-AT-TT	TFL	Sack	INT	PB	FF	FR
2019	1/0	0-0-0	0.0-0	0.0-0	0-0	0	0	0
2020	0/0	0-0-0	0.0-0	0.0-0	0-0	0	0	0
2021	11/0	0-5-5	0.0-0	0.0-0	0-0	0	0	0
2022	12/0	2-1-3	0.0-0	0.0-0	0-0	0	0	3
TOTAL	24/0	2-6-8	0.0-0	0.0-0	0-0	0	0	3

CAREER HIGHS - DEFENSE

Tackles: 1, vs. eight opponents FR: 1, vs. three opponents

GAME-L	BY-C	SAME I	DEFEN	ISE				
2022 G	/GS	U-A-T	TFL	Sack	INT	PB	QH	F/R
UCONN	1/0	0-0-0	0.0-0	0.0-0	0	0	0	0/0
at ALA	1/0	1-0-1	0.0-0	0.0-0	0	0	0	0/0
WSU	1/0	0-1-1	0.0-0	0.0-0	0	0	0	0/0
UNLV	1/0	1-0-1	0.0-0	0.0-0	0	0	0	0/0
at BYU	1/0	0-0-0	0.0-0	0.0-0	0	0	0	0/0
AFA	1/0	0-0-0	0.0-0	0.0-0	0	0	0	0/0
at CSU	1/0	0-0-0	0.0-0	0.0-0	0	0	0	0/0
at WYO	1/0	0-0-0	0.0-0	0.0-0	0	0	0	0/1
UNM	1/0	0-0-0	0.0-0	0.0-0	0	0	0	0/1
at UH	1/0	0-0-0	0.0-0	0.0-0	0	0	0	0/1
SJSU	1/0	0-0-0	0.0-0	0.0-0	0	0	0	0/0
at BSU	1/0	0-0-0	0.0-0	0.0-0	0	0	0	0/0
vs. MEM	0/0	0-0-0	0.0-0	0.0-0	0	0	0	0/0
2021 G	/GS	U-A-T	TFL	Sack	INT	РΒ	QH	F/R
2021 G at WSU	/ GS 1/0	U-A-T 0-0-0	TFL 0.0-0	Sack 0.0-0	INT 0	PB 0	QH 0	F/R 0/0
at WSU	1/0	0-0-0	0.0-0	0.0-0	0	0	0	0/0
at WSU UND	1/0 1/0	0-0-0 0-0-0	0.0-0	0.0-0	0	0	0	0/0
at WSU UND at AFA	1/0 1/0 1/0	0-0-0 0-0-0 0-0-0	0.0-0 0.0-0 0.0-0	0.0-0 0.0-0 0.0-0	0 0	0 0	0 0	0/0 0/0 0/0
at WSU UND at AFA BSU	1/0 1/0 1/0 1/0	0-0-0 0-0-0 0-0-0 0-0-0	0.0-0 0.0-0 0.0-0 0.0-0	0.0-0 0.0-0 0.0-0 0.0-0	0 0 0	0 0 0	0 0 0	0/0 0/0 0/0 0/0
at WSU UND at AFA BSU BYU	1/0 1/0 1/0 1/0 1/0 0/0	0-0-0 0-0-0 0-0-0 0-0-0 0-0-0	0.0-0 0.0-0 0.0-0 0.0-0 0.0-0	0.0-0 0.0-0 0.0-0 0.0-0 0.0-0	0 0 0 0	0 0 0 0	0 0 0 0	0/0 0/0 0/0 0/0 0/0
at WSU UND at AFA BSU BYU at UNLV CSU UH	1/0 1/0 1/0 1/0 1/0 0/0 0/0	0-0-0 0-0-0 0-0-0 0-0-0 0-0-0 0-0-0	0.0-0 0.0-0 0.0-0 0.0-0 0.0-0 0.0-0	0.0-0 0.0-0 0.0-0 0.0-0 0.0-0	0 0 0 0	0 0 0 0 0	0 0 0 0 0	0/0 0/0 0/0 0/0 0/0 0/0
at WSU UND at AFA BSU BYU at UNLV CSU	1/0 1/0 1/0 1/0 1/0 0/0 0/0 1/0	0-0-0 0-0-0 0-0-0 0-0-0 0-0-0 0-0-0 0-1-1	0.0-0 0.0-0 0.0-0 0.0-0 0.0-0 0.0-0 0.0-0	0.0-0 0.0-0 0.0-0 0.0-0 0.0-0 0.0-0	0 0 0 0 0	0 0 0 0 0	0 0 0 0 0 0	0/0 0/0 0/0 0/0 0/0 0/0 0/0 0/0 0/0
at WSU UND at AFA BSU BYU at UNLV CSU UH	1/0 1/0 1/0 1/0 0/0 0/0 1/0 1/0	0-0-0 0-0-0 0-0-0 0-0-0 0-0-0 0-0-0 0-1-1 0-0-0	0.0-0 0.0-0 0.0-0 0.0-0 0.0-0 0.0-0 0.0-0	0.0-0 0.0-0 0.0-0 0.0-0 0.0-0 0.0-0 0.0-0	0 0 0 0 0 0	0 0 0 0 0 0	0 0 0 0 0 0	0/0 0/0 0/0 0/0 0/0 0/0 0/0 0/0
at WSU UND at AFA BSU BYU at UNLV CSU UH at NMSU at SJSU WYO	1/0 1/0 1/0 1/0 0/0 0/0 1/0 1/0 1/0	0-0-0 0-0-0 0-0-0 0-0-0 0-0-0 0-0-0 0-1-1 0-0-0 0-1-1	0.0-0 0.0-0 0.0-0 0.0-0 0.0-0 0.0-0 0.0-0 0.0-0	0.0-0 0.0-0 0.0-0 0.0-0 0.0-0 0.0-0 0.0-0 0.0-0	0 0 0 0 0 0 0	0 0 0 0 0 0	0 0 0 0 0 0 0	0/0 0/0 0/0 0/0 0/0 0/0 0/0 0/0 0/0
at WSU UND at AFA BSU BYU at UNLV CSU UH at NMSU at SJSU	1/0 1/0 1/0 1/0 0/0 0/0 1/0 1/0 1/0	0-0-0 0-0-0 0-0-0 0-0-0 0-0-0 0-1-1 0-0-0 0-1-1 0-1-1	0.0-0 0.0-0 0.0-0 0.0-0 0.0-0 0.0-0 0.0-0 0.0-0 0.0-0	0.0-0 0.0-0 0.0-0 0.0-0 0.0-0 0.0-0 0.0-0 0.0-0 0.0-0	0 0 0 0 0 0 0	0 0 0 0 0 0 0	0 0 0 0 0 0 0 0	0/0 0/0 0/0 0/0 0/0 0/0 0/0 0/0 0/0
at WSU UND at AFA BSU BYU at UNLV CSU UH at NMSU at SJSU WYO	1/0 1/0 1/0 1/0 0/0 0/0 1/0 1/0 1/0 1/0	0-0-0 0-0-0 0-0-0 0-0-0 0-0-0 0-0-0 0-1-1 0-0-0 0-1-1 0-1-1	0.0-0 0.0-0 0.0-0 0.0-0 0.0-0 0.0-0 0.0-0 0.0-0 0.0-0 0.0-0	0.0-0 0.0-0 0.0-0 0.0-0 0.0-0 0.0-0 0.0-0 0.0-0 0.0-0	0 0 0 0 0 0 0 0	0 0 0 0 0 0 0 0 0	0 0 0 0 0 0 0 0	0/0 0/0 0/0 0/0 0/0 0/0 0/0 0/0 0/0 0/0



16 - LEVI WILLIAMS QB • 6-5 • 230 • SO-TR

Canyon Lake, Texas (Smithson Valley HS) (Wyoming)

CARE	ER S	TAT	5 - P.	AS:	SING	;			
Year	G/GS	Cmp	Att	Int	Pct	Yds	TD	LG	EFF
2019	3/1	19	39	2	.487	343	3	63	137.7
2020	6/5	59	119	3	.496	877	1	56	109.2
2021	9/6	72	120	5	.600	990	9	74	145.7
2022	5/0	4	15	0	.267	27	0	11	41.8
TOTAL	23/12	154	293	10	.526	2,237	13	74	124.5

CAREER HIGHS - PASSING

Attempts: 31, at Colorado St. (11/5/20) Completions: 19, at Colorado St. (11/5/20) Passing Yards: 321, at Colorado St. (11/5/20) Long Pass: 74, at Boise St. (11/12/21) TD: 3, vs. Georgia St. (12/31/19)

CAREER S	TATS - RL	JSHING	G		
Year	Rush	Yds	Avg	TD	Long
2019	40	181	4.5	2	38
2020	56	100	1.8	6	21
2021	72	482	6.7	5	80
2022	8	36	4.5	0	25
TOTAL	176	799	4.5	13	80

CAREER HIGHS - RUSHING

Rushes: 17, at San José St. (10/13/21) Yards: 200, vs. Kent St. (12/21/21) Long Rush: 80, vs. Kent St. (12/21/21) TD: 4, vs. Kent St. (12/21/21)

CAREER S	TATS - TOT	AL OFF	ENSE	
Year	Rush	Pass	Total	Avg/G
2019	181	343	524	174.7
2020	100	877	977	162.8
2021	482	990	1,472	163.6
2022	36	27	63	12.6
TOTAL	799	2.237	3.036	132.0

GAME-BY-GAME PASSING								
2022	G/GS	Cmp	Att	Pct	Yds	TD	INT	LG
UCONN	1/0	0	0	.000	0	0	0	0





at ALA	1/0	2	5	.400	15	0	0	9
WSU	0/0	0	0	.000	0	0	0	0
UNLV	1/0	0	0	.000	0	0	0	0
at BYU	1/0	0	0	.000	0	0	0	0
AFA	0/0	0	0	.000	0	0	0	0
at CSU	1/0	2	9	.222	12	0	0	11
at WYO	0/0	0	0	.000	0	0	0	0
UNM	0/0	0	0	.000	0	0	0	0
at UH	0/0	0	0	.000	0	0	0	0
SJSU	0/0	0	0	.000	0	0	0	0
at BSU	0/0	0	0	.000	0	0	0	0
vs. MEM	0/0	0	0	.000	0	0	0	0

GAME-BY-G	AME RU	SHING	;		
2022	Att	Yds	Avg	TD	LG
UCONN	1	4	4.0	0	4
at ALA	4	2	0.5	0	9
WSU	0	0	0.0	0	0
UNLV	0	0	0.0	0	0
at BYU	1	2	2.0	0	2
AFA	0	0	0.0	0	0
at CSU	2	28	14.0	0	25
at WYO	0	0	0.0	0	0
UNM	0	0	0.0	0	0
at UH	0	0	0.0	0	0
SJSU	0	0	0.0	0	0
at BSU	0	0	0.0	0	0
vs. MEM	0	0	0.0	0	0



18 - JD DREW CB • 6-0 • 150 • FR-HS Tulsa, Oklahoma (Booker T. Washington HS)

CAREER STATS - DEFENSE Year G/GS UA-AT-TT TFL Sack INT I

 Year
 G/GS
 UA-AT-TT
 TFL
 Sack
 INT
 PB
 FF
 FR

 2022
 4/0
 3-0-4
 0.0-0
 0.0-0
 0-0
 0
 0
 0
 0

CAREER HIGHS - DEFENSE Tackles: 2, at Boise State (11/25/22)

GAME	-BY-(SAME	DEFEI	ISE				
2022	G/GS	U-A-T	TFL	Sack	INT	PB	ΩН	F/R
UCONN	0/0	0-0-0	0.0-0	0.0-0	0	0	0	0/0
at ALA	1/0	1-0-1	0.0-0	0.0-0	0	0	0	0/0
WSU	0/0	0-0-0	0.0-0	0.0-0	0	0	0	0/0
UNLV	0/0	0-0-0	0.0-0	0.0-0	0	0	0	0/0
at BYU	0/0	0-0-0	0.0-0	0.0-0	0	0	0	0/0
AFA	1/0	0-0-0	0.0-0	0.0-0	0	0	0	0/0
at CSU	1/0	0-0-0	0.0-0	0.0-0	0	0	0	0/0
at WYO	0/0	0-0-0	0.0-0	0.0-0	0	0	0	0/0
UNM	0/0	0-0-0	0.0-0	0.0-0	0	0	0	0/0
at UH	0/0	0-0-0	0.0-0	0.0-0	0	0	0	0/0
SJSU	0/0	0-0-0	0.0-0	0.0-0	0	0	0	0/0
at BSU	1/0	2-0-2	0.0-0	0.0-0	0	0	0	0/0
vs. MEN	0/0	0-0-0	0.0-0	0.0-0	0	0	0	0/0



19 - IKE LARSEN S • 5-10 • 175 • FR-RS Smithfield, Utah (Sky View HS)

CAREER STATS - DEFENSE										
Year	G/GS	UA-AT-TT	TFL	Sack	INT	PB	FF	FR		
2021	2/0	0-0-0	0.0-0	0.0-0	0-0	0	0	0		
2022	11/4	19-15-34	3.0-18	2.0-17	4-60	2	0	0		
TOTAL	13/4	19-15-34	3.0-18	2.0-17	4-60	2	0	0		

CAREER HIGHS - DEFENSE

Tackles: 8, vs. New Mexico (11/5/22) TFL: 2.0, at Hawai'i (11/12/22) Sacks: 1.0, vs. two opponents INT: 2, at Hawai'i (11/12/22)

PBU: 2, vs. two opponents QBH: 1, vs. two opponents

Blocked Punt: 1 vs. three opponents

TD: 1, at Hawai'i (11/12/22)

CAREER STATS - PUNT RETURNS

 Year
 Ret
 Yds
 Avg
 TD
 LG

 2022
 1
 10
 10.0
 0
 10

CAREER HIGHS - PUNT RETURNS

Returns: 1, at Alabama (9/3/22) Yards: 10, at Alabama (9/3/22) Long Return: 10, at Alabama (9/3/22)

GAME	-BY-C	AME	DEFE	ISE				
	G/GS	U-A-T	TFL	Sack	INT	PB	QH	F/R
UCONN	1/0	0-0-0	0.0-0	0.0-0	1	1	1	0/0
at ALA	1/0	3-4-7	0.0-0	0.0-0	1	0	1	0/0
WSU	1/0	0-3-3	0.0-0	0.0-0	0	0	0	0/0
UNLV	1/0	0-0-0	0.0-0	0.0-0	0	0	0	0/0
at BYU	1/0	1-3-4	1.0-6	1.0-6	0	0	0	0/0
AFA	1/0	0-0-0	0.0-0	0.0-0	0	0	0	0/0
at CSU	1/1	2-1-3	0.0-0	0.0-0	0	0	0	0/0
at WYO	1/0	1-0-1	0.0-0	0.0-0	0	1	0	0/0
UNM	1/1	6-2-8	0.0-0	0.0-0	0	0	0	0/0
at UH	1/1	5-1-6	2.0-12	1.0-11	2	0	0	0/0
SJSU	1/1	1-0-1	0.0-0	0.0-0	0	0	0	0/0
at BSU	0/0	0-0-0	0.0-0	0.0-0	0	0	0	0/0
D A IT D A								
vs. MEN	1 0/0	0-0-0	0.0-0	0.0-0	0	0	0	0/0
	G/GS	0-0-0 U-A-T	0.0-0 TFL	0.0-0 Sack	0 INT		0 QH	0/0 F/R
2021	G/GS	U-A-T	TFL	Sack	INT	РВ	QH	F/R
2021 at WSU	G/GS 0/0	U-A-T 0-0-0	TFL 0.0-0	Sack 0.0-0	INT 0	PB	QH 0	F/R 0/0
2021 at WSU UND	G/GS 0/0 0/0	U-A-T 0-0-0 0-0-0	TFL 0.0-0 0.0-0	Sack 0.0-0 0.0-0	INT 0 0	PB 0 0	QH 0 0	F/R 0/0 0/0
2021 at WSU UND at AFA	G/GS 0/0 0/0 0/0	U-A-T 0-0-0 0-0-0 0-0-0	TFL 0.0-0 0.0-0 0.0-0	Sack 0.0-0 0.0-0 0.0-0	INT 0 0 0	PB 0 0 0	QH 0 0 0	F/R 0/0 0/0 0/0
2021 at WSU UND at AFA BSU	G/GS 0/0 0/0 0/0 0/0 0/0	U-A-T 0-0-0 0-0-0 0-0-0 0-0-0	TFL 0.0-0 0.0-0 0.0-0 0.0-0	Sack 0.0-0 0.0-0 0.0-0 0.0-0	0 0 0 0	PB 0 0 0 0	QH 0 0 0 0	F/R 0/0 0/0 0/0 0/0
2021 at WSU UND at AFA BSU BYU	G/GS 0/0 0/0 0/0 0/0 0/0	U-A-T 0-0-0 0-0-0 0-0-0 0-0-0 0-0-0	TFL 0.0-0 0.0-0 0.0-0 0.0-0 0.0-0	Sack 0.0-0 0.0-0 0.0-0 0.0-0 0.0-0	INT 0 0 0 0 0 0 0	PB 0 0 0 0 0 0 0 0	ΩH 0 0 0 0 0	F/R 0/0 0/0 0/0 0/0 0/0 0/0
at WSU UND at AFA BSU BYU at UNLV	G/GS 0/0 0/0 0/0 0/0 0/0 0/0 1/0	U-A-T 0-0-0 0-0-0 0-0-0 0-0-0 0-0-0	TFL 0.0-0 0.0-0 0.0-0 0.0-0 0.0-0	Sack 0.0-0 0.0-0 0.0-0 0.0-0 0.0-0	INT 0 0 0 0 0 0 0 0 0	PB 0 0 0 0 0 0 0 0 0	QH 0 0 0 0 0 0	F/R 0/0 0/0 0/0 0/0 0/0 0/0
at WSU UND at AFA BSU BYU at UNLV CSU	G/GS 0/0 0/0 0/0 0/0 0/0 1/0 0/0 0/0	U-A-T 0-0-0 0-0-0 0-0-0 0-0-0 0-0-0 0-0-0	TFL 0.0-0 0.0-0 0.0-0 0.0-0 0.0-0 0.0-0 0.0-0	Sack 0.0-0 0.0-0 0.0-0 0.0-0 0.0-0 0.0-0	INT 0 0 0 0 0 0 0 0 0 0 0	PB 0 0 0 0 0 0 0 0 0 0 0	ΩH 0 0 0 0 0 0 0 0	F/R 0/0 0/0 0/0 0/0 0/0 0/0 0/0
at WSU UND at AFA BSU BYU at UNLV CSU UH	G/GS 0/0 0/0 0/0 0/0 0/0 1/0 0/0 0/0 0/0 J 0/0	U-A-T 0-0-0 0-0-0 0-0-0 0-0-0 0-0-0 0-0-0 0-0-0	TFL 0.0-0 0.0-0 0.0-0 0.0-0 0.0-0 0.0-0 0.0-0 0.0-0	Sack 0.0-0 0.0-0 0.0-0 0.0-0 0.0-0 0.0-0 0.0-0	INT 0 0 0 0 0 0 0 0 0 0 0 0 0	PB 0 0 0 0 0 0 0 0 0 0 0 0	ΩH 0 0 0 0 0 0 0 0 0	F/R 0/0 0/0 0/0 0/0 0/0 0/0 0/0 0/0
at WSU UND at AFA BSU BYU at UNLV CSU UH at NMSU	G/GS 0/0 0/0 0/0 0/0 0/0 1/0 0/0 0/0 0/0 J 0/0	U-A-T 0-0-0 0-0-0 0-0-0 0-0-0 0-0-0 0-0-0 0-0-0 0-0-0	TFL 0.0-0 0.0-0 0.0-0 0.0-0 0.0-0 0.0-0 0.0-0 0.0-0 0.0-0 0.0-0	Sack 0.0-0 0.0-0 0.0-0 0.0-0 0.0-0 0.0-0 0.0-0	INT 0 0 0 0 0 0 0 0 0 0 0 0 0 0 0 0 0 0 0	PB 0 0 0 0 0 0 0 0 0 0 0 0 0 0	QH 0 0 0 0 0 0 0 0 0 0	F/R 0/0 0/0 0/0 0/0 0/0 0/0 0/0 0/0

GAME-BY-G	AME PU	NT RE	TURNS	5	
2022	Ret	Yds	Avg	TD	LG
UCONN	0	0	0.0	0	0
at ALA	1	10	10.0	0	10
WSU	0	0	0.0	0	0
UNLV	0	0	0.0	0	0
at BYU	0	0	0.0	0	0
AFA	0	0	0.0	0	0
at CSU	0	0	0.0	0	0
at WYO	0	0	0.0	0	0
UNM	0	0	0.0	0	0
at UH	0	0	0.0	0	0
SJSU	0	0	0.0	0	0
at BSU	0	0	0.0	0	0

0.0-0

0.0-0

0.0-0

0.0-0

0 0

0 0

0 0/0

0 0/0



at SDSU 1/0 0-0-0

vs. OSU 0/0 0-0-0

20 - COLE JOYCE ILB • 6-0 • 225 • R-FR-TR Bentonville, Arkansas (Bentonville HS) (UCF)

CAR	CAREER STATS - DEFENSE										
Year	G/GS	UA-AT-TT	TFL	Sack	INT	PB	FF	FR			
2021	1/0	0-0-0	0.0-0	0.0-0	0-0	0	0	0			
2022	12/0	0-1-1	0.0-0	0.0-0	0-0	0	0	0			
TOTAL	13/0	0-1-1	0.0-0	0.0-0	0-0	0	0	0			

CAREER HIGHS - DEFENSE

Tackles: 1, vs. New Mexico (11/5/22)

GAME-BY-GAME DEFENSE									
2022	G/GS	U-A-T	TFL	Sack	INT	PB	QH	F/R	
UCONN	1/0	0-0-0	0.0-0	0.0-0	0	0	0	0/0	
at ALA	1/0	0-0-0	0.0-0	0.0-0	0	0	0	0/0	
WSU	1/0	0-0-0	0.0-0	0.0-0	0	0	0	0/0	
UNLV	1/0	0-0-0	0.0-0	0.0-0	0	0	0	0/0	
at BYU	1/0	0-0-0	0.0-0	0.0-0	0	0	0	0/0	
AFA	1/0	0-0-0	0.0-0	0.0-0	0	0	0	0/0	
at CSU	1/0	0-0-0	0.0-0	0.0-0	0	0	0	0/0	
at WYO	1/0	0-0-0	0.0-0	0.0-0	0	0	0	0/0	
UNM	1/0	0-1-1	0.0-0	0.0-0	0	0	0	0/0	
at UH	1/0	0-0-0	0.0-0	0.0-0	0	0	0	0/0	
SJSU	1/0	0-0-0	0.0-0	0.0-0	0	0	0	0/0	
at BSU	1/0	0-0-0	0.0-0	0.0-0	0	0	0	0/0	
vs. MEN	1 0/0	0-0-0	0.0-0	0.0-0	0	0	0	0/0	



22 - MICHAEL ANYANWU CB • 5-9 • 165 • SR-3L Covina, California (Charter Oak HS)

CAR	CAREER STATS - DEFENSE											
Year	G/GS	UA-AT-TT	TFL	Sack	INT	PB	FF	FR				
2019	5/0	1-0-1	0.0-0	0.0-0	0-0	0	0	0				
2020	6/1	2-1-3	0.0-0	0.0-0	0-0	0	0	0				
2021	14/10	33-11-44	1.0-2	0.0-0	0-0	2	2	1				
2022	10/9	31-12-43	2.0-5	0.0-0	1-0	10	0	0				
TOTAI	35/20	67-24-91	3.0-7	0.0-0	1-0	12	2	1				

CAREER HIGHS - DEFENSE

Tackles: 9, vs. Weber State (9/10/22)

TFL: 1.0, vs. two opponents INT: 1, vs. Weber State (9/10/22)

FF: 1, vs. two opponents

FR: 1, at Washington State (9/4/21) PBU: 3, at Colorado St. (10/15/22)

FBO. 3, at Colorado 3t. (10/15/22)											
GAME	-BY-C	AME	DEFEN	ISE							
2022	G/GS	U-A-T	TFL	Sack	INT	PB	ΩН	F/R			
UCONN	1/1	2-1-3	0.0-0	0.0-0	0	1	0	0/0			
at ALA	1/1	4-1-5	1.0-3	0.0-0	0	0	0	0/0			
WSU	1/1	6-3-9	0.5-2	0.0-0	1	0	0	0/0			
UNLV	1/1	3-1-4	0.5-0	0.0-0	0	2	0	0/0			
at BYU	1/1	2-0-2	0.0-0	0.0-0	0	0	0	0/0			
AFA	0/0	0-0-0	0.0-0	0.0-0	0	0	0	0/0			
at CSU	1/0	1-1-2	0.0-0	0.0-0	0	3	0	0/0			
at WYO	1/1	3-0-3	0.0-0	0.0-0	0	0	0	0/0			
UNM	1/1	3-2-5	0.0-0	0.0-0	0	1	0	0/0			
at UH	1/1	5-2-7	0.0-0	0.0-0	0	1	0	0/0			
SJSU	1/1	2-1-3	0.0-0	0.0-0	0	2	0	0/0			
at BSU	0/0	0-0-0	0.0-0	0.0-0	0	0	0	0/0			
vs. MEN	<i>I</i> 0/0	0-0-0	0.0-0	0.0-0	0	0	0	0/0			
2021	G/GS	U-A-T	TFL	Sack	INT	РΒ	ΩН	F/R			
at WSU	1/0	4-0-4	0.0-0	0.0-0	0	0	0	1/1			
LIND	1/0	2-0-2	0.0-0	0.0-0	Ω	Λ	Ω	0/0			

2021	G/GS	U-A-T	TFL	Sack	INT	PB	QH	F/R
at WSU	1/0	4-0-4	0.0-0	0.0-0	0	0	0	1/1
UND	1/0	2-0-2	0.0-0	0.0-0	0	0	0	0/0
at AFA	1/0	2-0-2	0.0-0	0.0-0	0	0	0	0/0
BSU	1/0	1-0-1	0.0-0	0.0-0	0	0	0	0/0
BYU	1/1	5-1-6	0.0-0	0.0-0	0	0	0	0/0
at UNLV	1/1	1-0-1	0.0-0	0.0-0	0	1	0	0/0
CSU	1/1	3-2-5	0.0-0	0.0-0	0	0	0	1/0
UH	1/1	4-1-5	0.0-0	0.0-0	0	0	0	0/0
at NMS	U 1/1	4-1-5	1.0-2	0.0-0	0	0	0	0/0
at SJSU	1/1	3-3-6	0.0-0	0.0-0	0	0	0	0/0
WYO	1/1	1-0-1	0.0-0	0.0-0	0	0	0	0/0
at UNM	1/1	2-1-3	0.0-0	0.0-0	0	0	0	0/0
at SDSL	J 1/1	0-1-1	0.0-0	0.0-0	0	1	0	0/0
vs. OSU	1/1	1-1-2	0.0-0	0.0-0	0	0	0	0/0
2020	G/GS	U-A-T	TFL	Sack	INT	PB	QH	F/R



SDSU

at BSU 1/0 0-0-0 0.0-0

0-0-0 0.0-0

1/0

0.0-0

0 0/0

0.0-0 0 0 0 0/0



at NEV	1/0	0-1-1	0.0-0	0.0-0	0	0	0	0/0
FS	1/0	0-0-0	0.0-0	0.0-0	0	0	0	0/0
at WYO	0/0	0-0-0	0.0-0	0.0-0	0	0	0	0/0
UNM	1/1	2-0-2	0.0-0	0.0-0	0	0	0	0/0
AFA	1/0	0-0-0	0.0-0	0.0-0	0	0	0	0/0
at CSU	0/0	0-0-0	0.0-0	0.0-0	0	0	0	0/0
2019	G/GS	U-A-T	TFL	Sack	INT	PB	QH	F/R
at WF	1/0	0-0-0	0.0-0	0.0-0	0	0	0	0/0
SB	1/0	0-0-0	0.0-0	0.0-0	0	0	0	0/0
at SDSL	J 1/0	1-0-1	0.0-0	0.0-0	0	0	0	0/0
CSU	1/0	0-0-0	0.0-0	0.0-0	0	0	0	0/0
at LSU	1/0	0-0-0	0.0-0	0.0-0	0	0	0	0/0
NEV	0/0	0-0-0	0.0-0	0.0-0	0	0	0	0/0
at AFA	0/0	0-0-0	0.0-0	0.0-0	0	0	0	0/0
BYU	0/0	0-0-0	0.0-0	0.0-0	0	0	0	0/0
at FS	0/0	0-0-0	0.0-0	0.0-0	0	0	0	0/0
WYO	0/0	0-0-0	0.0-0	0.0-0	0	0	0	0/0
BSU	0/0	0-0-0	0.0-0	0.0-0	0	0	0	0/0
at UNM	0/0	0-0-0	0.0-0	0.0-0	0	0	0	0/0
vs. KSU	0/0	0-0-0	0.0-0	0.0-0	0	0	0	0/0



22 - ROBERT BRIGGS RB • 5-6 • 175 • FR-HS Bellville, Texas (Bellville HS)

CAREE	R STA	TS - RU	JSHING	,
V	0/00	D 1	V-I-	

Year	G/GS	Rush	Yds	Avg	TD	Long
2022	10/0	74	353	4.8	1	24

CAREER HIGHS - RUSHING

Rushes: 19, vs. New Mexico (11/5/22) Yards: 85, vs. UConn (8/27/22) Long Rush: 24, vs. New Mexico (11/5/22)

TD: 1, vs. UConn (8/27/22)

CAREER STATS - RECEIVING								
Year	Rec	Yds	Avg	TD	Long			
2022	7	31	4.4	0	16			

CAREER HIGHS - RECEIVING

Receptions: 2, at Hawai'i (11/12/22) Yards: 16, vs. UConn (8/27/22) Long Catch: 16, vs. UConn (8/27/22)

CAREER STATS - KICKOFF RETURNS

Year	Ret	Yds	Avg	TD	LG
2022	1	9	9.0	0	9

CAREER HIGHS - KICKOFF RETURNS

Returns: 1, vs. UNLV (9/24/22) Yards: 9, vs. UNLV (9/24/22) Long Return: 9, vs. UNLV (9/24/22)

GAME-BY-GAME RUSHING								
2022	G/GS	Att	Yds	Avg	TD	LG		
UCONN	1/0	10	85	8.5	1	23		
at ALA	1/0	10	28	2.8	0	6		
WSU	1/0	2	21	10.5	0	16		
UNLV	1/0	7	33	4.7	0	15		
at BYU	1/0	10	46	4.6	0	9		
AFA	1/0	2	2	1.0	0	7		
at CSU	1/0	6	38	6.3	0	12		
at WYO	1/0	2	6	3.0	0	7		
UNM	1/0	19	87	4.6	0	24		
at UH	1/0	6	12	2.0	0	4		
SJSU	0/0	0	0	0.0	0	0		
at BSU	0/0	0	0	0.0	0	0		
vs. MEM	0/0	0	0	0.0	0	0		

GAME-BY-GAME RECEIVING								
2022	Rec	Yds	Avg	TD	LG			
UCONN	1	16	16.0	0	16			
at ALA	0	0	0.0	0	0			
WSU	1	15	15.0	0	15			
UNLV	1	2	2.0	0	2			

at BYU	1	0	0.0	0	0
AFA	0	0	0.0	0	0
at CSU	0	0	0.0	0	0
at WYO	1	-2	-2.0	0	0
UNM	0	0	0.0	0	0
at UH	2	0	0.0	0	0
SJSU	0	0	0.0	0	0
at BSU	0	0	0.0	0	0
vs. MEM	0	0	0.0	0	0

GAME-BY-GA	ME KIC	KOFF	RETU	RNS	
2022	Ret	Yds	Avg	TD	LG
UCONN	0	0	0.0	0	0
at ALA	0	0	0.0	0	0
WSU	0	0	0.0	0	0
UNLV	1	9	9.0	0	9
at BYU	0	0	0.0	0	0
AFA	0	0	0.0	0	0
at CSU	0	0	0.0	0	0
at WYO	0	0	0.0	0	0
UNM	0	0	0.0	0	0
at UH	0	0	0.0	0	0
SJSU	0	0	0.0	0	0
at BSU	0	0	0.0	0	0
vs. MEM	0	0	0.0	0	0



23 - KALEO NEVES OLB • 6-1 • 195 • JR-2L Honolulu, Hawaii (Timpview (UT) HS)

CAREER STATS - DEFENSE

Year	G/GS	UA-AT-TT	TFL	Sack	INT	PB	FF	FR
2019	4/0	1-1-2	0.0-0	0.0-0	0-0	0	0	0
2020	6/1	2-3-5	0.0-0	0.0-0	0-0	0	0	0
2021	13/0	0-0-0	0.0-0	0.0-0	0-0	0	0	0
2022	12/11	28-25-53	6.5-22	1.5-9	0-0	2	1	0
TOTAL	35/12	31-29-60	6.5-22	1.5-9	0-0	2	1	0

CAREER HIGHS - DEFENSE

QBH: 1, at Boise State (11/25/22)

Tackles: 8, at Wyoming (10/22/22) TFL: 1.5, vs. two opponents Sacks: 1.0, vs. New Mexico (11/5/22) PBU: 1, vs. two opponents FF: 1, vs. New Mexico (11/5/22)

GAME	BY-C	AME	DEFEN	ISE				
2022	G/GS	U-A-T	TFL	Sack	INT	PB	QH	F/R
UCONN	1/1	2-5-7	1.5-6	0.0-0	0	0	0	0/0
at ALA	1/1	1-2-3	0.0-0	0.0-0	0	0	0	0/0
WSU	1/1	3-2-5	0.5-0	0.0-0	0	0	0	0/0
UNLV	1/1	1-1-2	0.0-0	0.0-0	0	1	0	0/0
at BYU	1/1	2-2-4	1.5-4	0.0-0	0	0	0	0/0
AFA	1/0	0-0-0	0.0-0	0.0-0	0	0	0	0/0
at CSU	1/1	4-1-5	0.0-0	0.0-0	0	0	0	0/0
at WYO	1/1	5-3-8	0.0-0	0.0-0	0	0	0	0/0
UNM	1/1	2-4-6	1.0-7	1.0-7	0	1	0	1/0
at UH	1/1	3-0-3	1.0-2	0.0-0	0	0	0	0/0
SJSU	1/1	2-2-4	0.5-2	0.5-2	0	0	0	0/0
at BSU	1/1	3-3-6	0.5-1	0.0-0	0	0	1	0/0
vs. MEM	0/0	0-0-0	0.0-0	0.0-0	0	0	0	0/0
2021	G/GS	U-A-T	TFL	Sack	INT	PB	QH	F/R
at WSU	1/0	0-0-0	0.0-0	0.0-0	0	0	0	0/0
UND	1/0	0-0-0	0.0-0	0.0-0	0	0	0	0/0
at AFA	0/0	0-0-0	0.0-0	0.0-0	0	0	0	0/0
BSU	1/0	0-0-0	0.0-0	0.0-0	0	0	0	0/0
BYU	1/0	0-0-0	0.0-0	0.0-0	0	0	0	0/0
at UNLV	1/0	0-0-0	0.0-0	0.0-0	0	0	0	0/0
CSU	1/0	0-0-0	0.0-0	0.0-0	0	0	0	0/0
UH	1/0	0-0-0	0.0-0	0.0-0	0	0	0	0/0
at NMSU	J 1/0	0-0-0	0.0-0	0.0-0	0	0	0	0/0
at SJSU	1/0	0-0-0	0.0-0	0.0-0	0	0	0	0/0
WYO	1/0	0-0-0	0.0-0	0.0-0	0	0	0	0/0

at UNM	1/0	0-0-0	0.0-0	0.0-0	0	0	0	0/0
at SDSU	1/0	0-0-0	0.0-0	0.0-0	0	0	0	0/0
vs. OSU	1/0	0-0-0	0.0-0	0.0-0	0	0	0	0/0
2020	G/GS	U-A-T	TFL	Sack	INT	PB	QH	F/R
at BSU	1/0	0-0-0	0.0-0	0.0-0	0	0	0	0/0
SDSU	1/0	0-0-0	0.0-0	0.0-0	0	0	0	0/0
at NEV	1/0	0-0-0	0.0-0	0.0-0	0	0	0	0/0
FS	1/0	0-0-0	0.0-0	0.0-0	0	0	0	0/0
at WYO	0/0	0-0-0	0.0-0	0.0-0	0	0	0	0/0
UNM	1/0	0-1-1	0.0-0	0.0-0	0	0	0	0/0
AFA	1/1	2-2-4	0.0-0	0.0-0	0	0	0	0/0
at CSU	0/0	0-0-0	0.0-0	0.0-0	0	0	0	0/0
2019 (G/GS	U-A-T	TFL	Sack	INT	DD	QH	F/R
2013	3/03	0-A-1	ILL	Sack	1141	ГD	uп	r/n
at WF	0/0	0-0-0	0.0-0	0.0-0	0	0	0	0/0
at WF	0/0	0-0-0	0.0-0	0.0-0	0	0	0	0/0
at WF SB	0/0 0/0	0-0-0 0-0-0	0.0-0 0.0-0	0.0-0 0.0-0	0	0	0	0/0
at WF SB at SDSU	0/0 0/0 0/0	0-0-0 0-0-0 0-0-0	0.0-0 0.0-0 0.0-0	0.0-0 0.0-0 0.0-0	0 0 0	0 1 0	0 0 0	0/0 0/0 0/0
at WF SB at SDSU CSU	0/0 0/0 0/0 0/0	0-0-0 0-0-0 0-0-0 0-0-0	0.0-0 0.0-0 0.0-0 0.0-0	0.0-0 0.0-0 0.0-0 0.0-0	0 0 0	0 1 0 0	0 0 0	0/0 0/0 0/0 0/0
at WF SB at SDSU CSU at LSU	0/0 0/0 0/0 0/0 0/0	0-0-0 0-0-0 0-0-0 0-0-0 0-0-0	0.0-0 0.0-0 0.0-0 0.0-0 0.0-0	0.0-0 0.0-0 0.0-0 0.0-0 0.0-0	0 0 0 0	0 1 0 0	0 0 0 0	0/0 0/0 0/0 0/0 0/0
at WF SB at SDSU CSU at LSU NEV	0/0 0/0 0/0 0/0 0/0 0/0 0/0	0-0-0 0-0-0 0-0-0 0-0-0 0-0-0 0-0-0	0.0-0 0.0-0 0.0-0 0.0-0 0.0-0 0.0-0	0.0-0 0.0-0 0.0-0 0.0-0 0.0-0	0 0 0 0	0 1 0 0 0	0 0 0 0 0	0/0 0/0 0/0 0/0 0/0 0/0
at WF SB at SDSU CSU at LSU NEV at AFA	0/0 0/0 0/0 0/0 0/0 0/0 0/0	0-0-0 0-0-0 0-0-0 0-0-0 0-0-0 0-0-0	0.0-0 0.0-0 0.0-0 0.0-0 0.0-0 0.0-0	0.0-0 0.0-0 0.0-0 0.0-0 0.0-0 0.0-0	0 0 0 0 0	0 1 0 0 0	0 0 0 0 0 0	0/0 0/0 0/0 0/0 0/0 0/0 0/0
at WF SB at SDSU CSU at LSU NEV at AFA BYU	0/0 0/0 0/0 0/0 0/0 0/0 0/0 0/0	0-0-0 0-0-0 0-0-0 0-0-0 0-0-0 0-0-0 0-0-0	0.0-0 0.0-0 0.0-0 0.0-0 0.0-0 0.0-0 0.0-0	0.0-0 0.0-0 0.0-0 0.0-0 0.0-0 0.0-0 0.0-0	0 0 0 0 0 0	0 1 0 0 0 0	0 0 0 0 0 0	0/0 0/0 0/0 0/0 0/0 0/0 0/0 0/0
at WF SB at SDSU CSU at LSU NEV at AFA BYU at FS	0/0 0/0 0/0 0/0 0/0 0/0 0/0 0/0 1/0	0-0-0 0-0-0 0-0-0 0-0-0 0-0-0 0-0-0 0-0-0 1-0-1	0.0-0 0.0-0 0.0-0 0.0-0 0.0-0 0.0-0 0.0-0 0.0-0	0.0-0 0.0-0 0.0-0 0.0-0 0.0-0 0.0-0 0.0-0 0.0-0	0 0 0 0 0 0 0	0 1 0 0 0 0 0	0 0 0 0 0 0 0	0/0 0/0 0/0 0/0 0/0 0/0 0/0 0/0
at WF SB at SDSU CSU at LSU NEV at AFA BYU at FS WYO	0/0 0/0 0/0 0/0 0/0 0/0 0/0 0/0 1/0	0-0-0 0-0-0 0-0-0 0-0-0 0-0-0 0-0-0 0-0-0 1-0-1 0-0-0	0.0-0 0.0-0 0.0-0 0.0-0 0.0-0 0.0-0 0.0-0 0.0-0 0.0-0	0.0-0 0.0-0 0.0-0 0.0-0 0.0-0 0.0-0 0.0-0 0.0-0 0.0-0	0 0 0 0 0 0 0	0 1 0 0 0 0 0 0	0 0 0 0 0 0 0	0/0 0/0 0/0 0/0 0/0 0/0 0/0 0/0 0/0



23 - JORDAN WILMORE RB • 5-8 • 20 • JR-TR Inglewood, California (Lawndale HS)

CAREER STATS - RUSHING							
Year	G/GS	Rush	Yds	Avg	TD	Long	
2019	12/0	49	194	4.0	1	23	
2020	2/1	18	54	3.0	0	21	
2021	6/0	14	77	5.5	1	14	
2022	11/0	11	36	3.3	0	7	
TOTAL	31/1	92	361	3.9	2	23	

(Fresno State)

CAREER HIGHS - RUSHING

Rushes: 12, at Oregon St. (10/12/19) Yards: 59, at Oregon St. (10/12/19) Long Rush: 23, vs. Idaho St. (9/14/19) TD: 1, vs. two opponents

CAREER STATS - RECEIVING								
Year	Rec	Yds	Avg	TD	Long			
2019	2	13	6.5	0	7			
2020	0	0	0.0	0	0			
2021	2	15	7.5	0	10			
2022	0	0	0.0	0	0			
TOTAL	4	28	7.0	0	10			

CAREER HIGHS - RECEIVING

Receptions: 2, vs. UConn (8/28/21) Yards: 15, vs. UConn (8/28/21) Long Catch: 10, vs. UConn (8/28/21)

GAME-B	Y-GAME	RUS	HING			
2022	G/GS	Att	Yds	Avg	TD	LG
UCONN	1/0	0	0	0.0	0	0
at ALA	0/0	0	0	0.0	0	0
WSU	1/0	0	0	0.0	0	0
UNLV	1/0	0	0	0.0	0	0
at BYU	1/0	0	0	0.0	0	0
AFA	1/0	0	0	0.0	0	0
at CSU	1/0	0	0	0.0	0	0
at WYO	1/0	0	0	0.0	0	0
UNM	1/0	1	0	0.0	0	0
at UH	1/0	0	0	0.0	0	0
SJSU	1/0	3	12	4.0	0	5
at BSU	1/0	7	24	3.4	0	7
vs. MEM	0/0	0	0	0.0	0	0





GAME-BY-GAME RECEIVING								
2022	Rec	Yds	Avg	TD	LG			
UCONN	0	0	0.0	0	0			
at ALA	0	0	0.0	0	0			
WSU	0	0	0.0	0	0			
UNLV	0	0	0.0	0	0			
at BYU	0	0	0.0	0	0			
AFA	0	0	0.0	0	0			
at CSU	0	0	0.0	0	0			
at WYO	0	0	0.0	0	0			
UNM	0	0	0.0	0	0			
at UH	0	0	0.0	0	0			
SJSU	0	0	0.0	0	0			
at BSU	0	0	0.0	0	0			
vs. MEM	0	0	0.0	0	0			



26 - KYRESE ROWANWR • 5-10 • 175 • SO-TR
Ogden, Utah
(Roy HS)
(Utah)

CAREER STATS - RECEIVING								
Year	G/GS	Rec	Yds	Avg	TD	Long		
2019	1/0	0	0	0.0	0	0		
2020	4/0	0	0	0.0	0	0		
2021	13/0	0	0	0.0	0	0		
2022	7/0	1	2	2.0	0	2		
TOTAL	25/0	1	2	2.0	0	2		

CAREER HIGHS - RECEIVING

Receptions: 1, at Wyoming (10/22/22) Yards: 2, at Wyoming (10/22/22) Long Catch: 2, at Wyoming (10/22/22)

9AWE	REC	EIVIN	3		
G/GS	Rec	Yds	Avg	TD	LG
0/0	0	0	0.0	0	0
0/0	0	0	0.0	0	0
1/0	0	0	0.0	0	0
1/0	0	0	0.0	0	0
1/0	0	0	0.0	0	0
1/0	0	0	0.0	0	0
1/0	0	0	0.0	0	0
1/0	1	2	2.0	0	2
1/0	0	0	0.0	0	0
0/0	0	0	0.0	0	0
0/0	0	0	0.0	0	0
0/0	0	0	0.0	0	0
0/0	0	0	0.0	0	0
	G/GS 0/0 0/0 1/0 1/0 1/0 1/0 1/0 1/0 1/0 0/0 0	G/GS Rec 0/0 0 1/0 0 1/0 0 1/0 0 1/0 0 1/0 0 1/0 0 1/0 1 1/0 0 1/0 0 0/0 0 0/0 0 0/0 0	G/GS Rec Yds 0/0 0 0 0/0 0 0 1/0 0 0 1/0 0 0 1/0 0 0 1/0 0 0 1/0 1 2 1/0 0 0 0/0 0 0 0/0 0 0 0/0 0 0 0/0 0 0 0/0 0 0	0/0 0 0.0 0/0 0 0.0 1/0 0 0.0 1/0 0 0.0 1/0 0 0.0 1/0 0 0.0 1/0 0 0.0 1/0 0 0.0 1/0 1 2 2.0 1/0 0 0.0 0.0 0/0 0 0.0 0.0 0/0 0 0.0 0.0 0/0 0 0.0 0.0 0/0 0 0.0 0.0	G/GS Rec Yds Avg TD 0/0 0 0 0.0 0 0/0 0 0 0.0 0 1/0 0 0 0.0 0 1/0 0 0 0.0 0 1/0 0 0 0.0 0 1/0 0 0 0.0 0 1/0 1 2 2.0 0 1/0 0 0 0.0 0 0/0 0 0.0 0 0 0/0 0 0 0.0 0 0/0 0 0 0 0 0/0 0 0 0 0 0/0 0 0 0 0 0/0 0 0 0 0 0/0 0 0 0 0 0/0 0 0 0 0 0/0 0<



27 - HUNTER REYNOLDS \$ • 6-0 • 200 • G-SR-1L South Orange, New Jersey (Choate Rosemary Hall)

CAR	EER S	STATS - E	DEFEN	SE				
Year	G/GS	UA-AT-TT	TFL	Sack	INT	PB	FF	FR
2018	2/0	1-0-1	0.0-0	0.0-0	0-0	0	0	0
2019	12/0	2-3-5	1.0-3	0.0-0	0-0	0	0	0
2020	6/0	9-7-16	1.0-3	0.0-0	0-0	0	0	0
2021	14/12	48-35-83	4.0-12	1.0-7	1-0	2	0	1
2022	12/12	53-35-88	2.5-6	0.0-0	3-6	7	0	_1
TOTAL	46/24	113-80-193	8.5-24	1.0-7	4-6	9	0	2

(Michigan)

CAREER HIGHS - DEFENSE

Tackles: 11, vs. Penn State (11/28/20)
TFL: 1.0, vs. seven opponents
Sacks: 1.0, at UNLV (10/16/21)
FR: 1, vs. two opponents
INT: 1, vs. four opponents
PBU: 2, vs. Air Force (10/8/22)

TD: 1, vs. New Mexico (11/5/22)

GAME-	9V (2AME I	DEFEN	ICE				
-	/GS	U-A-T	TFL	Sack	INT	PB	QH	F/R
UCONN	1/1	5-1-6	0.0-0	0.0-0	1	0	0	0/0
at ALA	1/1	4-0-4	0.0-0	0.0-0	0	1	0	0/0
WSU	1/1	5-5-10	0.5-2	0.0-0	1	1	0	0/0
UNLV	1/1	4-3-7	0.0-0	0.0-0	0	0	0	0/0
at BYU	1/1	4-5-9	1.0-2	0.0-0	0	1	0	0/0
AFA	1/1	3-3-6	0.0-0	0.0-0	0	2	0	0/0
at CSU	1/1	3-1-4	0.0-0	0.0-0	0	1	0	0/0
at WYO	1/1	8-0-8	0.0-0	0.0-0	0	0	0	0/0
UNM	1/1	1-9-10	0.0-0	0.0-0	0	0	0	0/1
at UH	1/1	8-1-9	1.0-2	0.0-0	1	1	0	0/0
SJSU	1/1	1-4-5	0.0-0	0.0-0	0	0	0	0/0
at BSU	1/1	7-3-10	0.0-0	0.0-0	0	0	0	0/0
vs. MEM	0/0	0-0-0	0.0-0	0.0-0	0	0	0	0/0
2021 G	/GS	U-A-T	TFL	Sack	INT	РΒ	ΩН	F/R
2021 G at WSU	/ GS	U-A-T 1-0-1	TFL 0.0-0	Sack 0.0-0	INT 0	PB 0	QH 0	F/R 0/0
at WSU	1/0	1-0-1	0.0-0	0.0-0	0	0	0	0/0
at WSU UND	1/0 1/1	1-0-1 5-4-9	0.0-0 0.5-0	0.0-0 0.0-0	0	0	0	0/0
at WSU UND at AFA	1/0 1/1 1/1	1-0-1 5-4-9 2-1-3	0.0-0 0.5-0 0.0-0	0.0-0 0.0-0 0.0-0	0 0	0 0	0 0	0/0 0/0 0/0
at WSU UND at AFA BSU	1/0 1/1 1/1 1/1	1-0-1 5-4-9 2-1-3 2-1-3	0.0-0 0.5-0 0.0-0 0.0-0	0.0-0 0.0-0 0.0-0 0.0-0	0 0 0	0 0 0	0 0 0	0/0 0/0 0/0 0/0
at WSU UND at AFA BSU BYU	1/0 1/1 1/1 1/1 1/0	1-0-1 5-4-9 2-1-3 2-1-3 5-4-9	0.0-0 0.5-0 0.0-0 0.0-0 1.0-4	0.0-0 0.0-0 0.0-0 0.0-0 0.0-0	0 0 0 0	0 0 0 0	0 0 0 0	0/0 0/0 0/0 0/0 0/0
at WSU UND at AFA BSU BYU at UNLV	1/0 1/1 1/1 1/1 1/0 1/1	1-0-1 5-4-9 2-1-3 2-1-3 5-4-9 4-3-7	0.0-0 0.5-0 0.0-0 0.0-0 1.0-4 1.0-7	0.0-0 0.0-0 0.0-0 0.0-0 0.0-0 1.0-7	0 0 0 0 0	0 0 0 0 1	0 0 0 0 0	0/0 0/0 0/0 0/0 0/0 0/0
at WSU UND at AFA BSU BYU at UNLV CSU	1/0 1/1 1/1 1/1 1/0 1/1 1/1	1-0-1 5-4-9 2-1-3 2-1-3 5-4-9 4-3-7 3-3-6	0.0-0 0.5-0 0.0-0 0.0-0 1.0-4 1.0-7 0.0-0	0.0-0 0.0-0 0.0-0 0.0-0 0.0-0 1.0-7 0.0-0	0 0 0 0 0	0 0 0 0 1 0	0 0 0 0 0 0	0/0 0/0 0/0 0/0 0/0 0/0 0/0
at WSU UND at AFA BSU BYU at UNLV CSU UH at NMSU at SJSU	1/0 1/1 1/1 1/1 1/0 1/1 1/1 1/1	1-0-1 5-4-9 2-1-3 2-1-3 5-4-9 4-3-7 3-3-6 3-2-5	0.0-0 0.5-0 0.0-0 0.0-0 1.0-4 1.0-7 0.0-0	0.0-0 0.0-0 0.0-0 0.0-0 1.0-7 0.0-0 0.0-0	0 0 0 0 0 0	0 0 0 0 1 0 0	0 0 0 0 0 0	0/0 0/0 0/0 0/0 0/0 0/0 0/0 0/0
at WSU UND at AFA BSU BYU at UNLV CSU UH at NMSU at SJSU WYO	1/0 1/1 1/1 1/1 1/0 1/1 1/1 1/1 1/1	1-0-1 5-4-9 2-1-3 2-1-3 5-4-9 4-3-7 3-3-6 3-2-5 5-3-8	0.0-0 0.5-0 0.0-0 1.0-4 1.0-7 0.0-0 0.0-0	0.0-0 0.0-0 0.0-0 0.0-0 0.0-0 1.0-7 0.0-0 0.0-0	0 0 0 0 0 0 0	0 0 0 0 1 0 0 0	0 0 0 0 0 0 0	0/0 0/0 0/0 0/0 0/0 0/0 0/0 0/0 0/0
at WSU UND at AFA BSU BYU at UNLV CSU UH at NMSU at SJSU WYO at UNM	1/0 1/1 1/1 1/1 1/0 1/1 1/1 1/1 1/1	1-0-1 5-4-9 2-1-3 2-1-3 5-4-9 4-3-7 3-3-6 3-2-5 5-3-8 4-2-6	0.0-0 0.5-0 0.0-0 0.0-0 1.0-4 1.0-7 0.0-0 0.0-0 0.0-0	0.0-0 0.0-0 0.0-0 0.0-0 1.0-7 0.0-0 0.0-0 0.0-0	0 0 0 0 0 0 0	0 0 0 0 1 0 0 0	0 0 0 0 0 0 0 0	0/0 0/0 0/0 0/0 0/0 0/0 0/0 0/0 0/0
at WSU UND at AFA BSU BYU at UNLV CSU UH at NMSU at SJSU WYO	1/0 1/1 1/1 1/1 1/0 1/1 1/1 1/1 1/1 1/1	1-0-1 5-4-9 2-1-3 2-1-3 5-4-9 4-3-7 3-3-6 3-2-5 5-3-8 4-2-6 3-7-10	0.0-0 0.5-0 0.0-0 0.0-0 1.0-4 1.0-7 0.0-0 0.0-0 0.0-0 0.0-0	0.0-0 0.0-0 0.0-0 0.0-0 1.0-7 0.0-0 0.0-0 0.0-0 0.0-0	0 0 0 0 0 0 0 0	0 0 0 0 1 0 0 0 0	0 0 0 0 0 0 0 0	0/0 0/0 0/0 0/0 0/0 0/0 0/0 0/0 0/0 0/0



30 - JOSH WILLIAMS ILB • 6-1 • 200 • FR-HS Mesquite, Texas (Mesquite HS)

CAREER STATS - DEFENSE								
Year	G/GS	UA-AT-TT	TFL	Sack	INT	PB	FF	FR
2022	3/0	0-0-0	0.0-0	0.0-0	0-0	0	0	0

CARE NA	ER H	IGHS -	DEFE	NSE				
GAME	-BY-C	SAME	DEFE	ISE				
2022	G/GS	U-A-T	TFL	Sack	INT	PB	QH	F/R
UCONN	0/0	0-0-0	0.0-0	0.0-0	0	0	0	0/0
at ALA	1/0	0-0-0	0.0-0	0.0-0	0	0	0	0/0
WSU	0/0	0-0-0	0.0-0	0.0-0	0	0	0	0/0
UNLV	0/0	0-0-0	0.0-0	0.0-0	0	0	0	0/0
at BYU	0/0	0-0-0	0.0-0	0.0-0	0	0	0	0/0
AFA	0/0	0-0-0	0.0-0	0.0-0	0	0	0	0/0
at CSU	0/0	0-0-0	0.0-0	0.0-0	0	0	0	0/0
at WYO	0/0	0-0-0	0.0-0	0.0-0	0	0	0	0/0
UNM	0/0	0-0-0	0.0-0	0.0-0	0	0	0	0/0
at UH	0/0	0-0-0	0.0-0	0.0-0	0	0	0	0/0



vs. MEM 0/0

1/0

0-0-0

0-0-0

SJSU

at BSU

31 - COOPER JONES
RB • 5-6 • 170 • SR-1L
Elko, Nevada
(Elko HS)
(Butte CC)

0.0-0

0-0-0 0.0-0 0.0-0 0 0 0/0

0.0-0 0 0 0 0/0

0.0-0 0.0-0 0 0 0/0

CAREL	CAREER STATS - RUSHING							
Year	G/GS	Rush	Yds	Avg	TD	Long		
2020	1/0	0	0	0.0	0	0		
2021	8/0	0	0	0.0	0	0		
2022	12/0	0	0	0.0	0	0		
TOTAL	21/0	0	0	0.0	0	0		

CAREER HIGHS - RUSHING

NA

CAREER ST	TATS - P	UNT R	RETUR	NS	
Year	Ret	Yds	Avg	TD	LG
2020	0	0	0.0	0	0
2021	0	0	0.0	0	0
2022	19	130	6.8	0	18
TOTAL	19	130	6.8	0	18

CAREER HIGHS - PUNT RETURNS

Returns: 4, vs. UNLV (9/24/22) Yards: 40, vs. UNLV (9/24/22) Long Return: 18, at BYU (9/29/22)

CAREER S	AREER STATS - KICKOFF RETURNS						
Year	Ret	Yds	Avg	TD	LG		
2022	3	39	13.0	0	20		

CAREER HIGHS - KICKOFF RETURNS

Returns: 3, vs. UNLV (9/24/22) Yards: 39, vs. UNLV (9/24/22) Long Return: 20, vs. UNLV (9/24/22)

GAME-BY	-GAME	RUS	HING			
2022	G/GS	Att	Yds	Avg	TD	LG
UCONN	1/0	0	0	0.0	0	0
at ALA	1/0	0	0	0.0	0	0
WSU	1/0	0	0	0.0	0	0
UNLV	1/0	0	0	0.0	0	0
at BYU	1/0	0	0	0.0	0	0
AFA	1/0	0	0	0.0	0	0
at CSU	1/0	0	0	0.0	0	0
at WYO	1/0	0	0	0.0	0	0
UNM	1/0	0	0	0.0	0	0
at UH	1/0	0	0	0.0	0	0
SJSU	1/0	0	0	0.0	0	0
at BSU	1/0	0	0	0.0	0	0
vs. MEM	0/0	0	0	0.0	0	0
2021	G/GS	Att	Yds	Avg	TD	LG
at WSU	0/0	0	0	0.0	0	0
UND	0/0	0	0	0.0	0	0
at AFA	0/0	0	0	0.0	0	0
BSU	0/0	0	0	0.0	0	0
BYU	0/0	0	0	0.0	0	0
at UNLV	0/0	0	0	0.0	0	0
CSU	1/0	0	0	0.0	0	0
UH	1/0	0	0	0.0	0	0
at NMSU	1/0	0	0	0.0	0	0
at SJSU	1/0	0	0	0.0	0	0
WYO	1/0	0	0	0.0	0	0
at UNM	1/0	0	0	0.0	0	0
at SDSU	1/0	0	0	0.0	0	0
vs. OSU	0/0	0	0	0.0	0	0
2020	G/GS	Att	Yds	Avg	TD	LG
at BSU	0/0	0	0	0.0	0	0
SDSU	0/0	0	0	0.0	0	0
at NEV	0/0	0	0	0.0	0	0
FS	0/0	0	0	0.0	0	0
at WYO	0/0	0	0	0.0	0	0
UNM	0/0	0	0	0	0	0
AFA	1/0	0	0	0.0	0	0
at CSU	0/0	0	0	0.0	0	0
GAME-BY	-GAME	PUN	T RET	URNS		

GAME-BY-GA	AME PU	NT RE	TURNS	5	
2022	Ret	Yds	Avg	TD	LG
UCONN	2	0	0.0	0	2
at ALA	0	0	0.0	0	0
WSU	2	17	8.5	0	16
UNLV	4	40	10.0	0	14
at BYU	3	25	8.3	0	18
AFA	2	15	7.5	0	15
at CSU	1	3	3.0	0	3
at WYO	0	0	0.0	0	0
UNM	2	8	4.0	0	8
at UH	0	0	0.0	0	0
SJSU	2	15	7.5	0	15
at BSU	1	7	7.0	0	7
vs. MEM	0	0	0.0	0	0





GAME-BY-G	AME KI	CKOF	F RETU	JRNS	
2022	Ret	Yds	Avg	TD	LG
UCONN	0	0	0.0	0	0
at ALA	0	0	0.0	0	0
WSU	0	0	0.0	0	0
UNLV	3	39	13.0	0	20
at BYU	0	0	0.0	0	0
AFA	0	0	0.0	0	0
at CSU	0	0	0.0	0	0
at WYO	0	0	0.0	0	0
UNM	0	0	0.0	0	0
at UH	0	0	0.0	0	0
SJSU	0	0	0.0	0	0
at BSU	0	0	0.0	0	0
vs. MEM	0	0	0.0	0	0
VS. IVIEIVI	U	U	0.0	U	U



32 - PAUL FITZGERALD
DE • 6-3 • 230 • FR-HS

Idaho Falls, Idaho (Thunder Ridge HS)

CAREER STATS - DEFENSE

 Year
 G/GS UA-AT-TT
 TFL
 Sack
 INT
 PB
 FF
 FR

 2022
 2/0
 0-0-0
 0.0-0
 0.0-0
 0-0
 0
 0
 0
 0
 0
 0
 0

CAREER HIGHS - DEFENSE

NA

GAME	-BY-C	AME	DEFEN	ISE				
2022	G/GS	U-A-T	TFL	Sack	INT	PB	QH	F/R
UCONN	0/0	0-0-0	0.0-0	0.0-0	0	0	0	0/0
at ALA	1/0	0-0-0	0.0-0	0.0-0	0	0	0	0/0
WSU	0/0	0-0-0	0.0-0	0.0-0	0	0	0	0/0
UNLV	0/0	0-0-0	0.0-0	0.0-0	0	0	0	0/0
at BYU	0/0	0-0-0	0.0-0	0.0-0	0	0	0	0/0
AFA	0/0	0-0-0	0.0-0	0.0-0	0	0	0	0/0
at CSU	0/0	0-0-0	0.0-0	0.0-0	0	0	0	0/0
at WYO	0/0	0-0-0	0.0-0	0.0-0	0	0	0	0/0
UNM	0/0	0-0-0	0.0-0	0.0-0	0	0	0	0/0
at UH	1/0	0-0-0	0.0-0	0.0-0	0	0	0	0/0
SJSU	0/0	0-0-0	0.0-0	0.0-0	0	0	0	0/0
at BSU	0/0	0-0-0	0.0-0	0.0-0	0	0	0	0/0
vs. MEN	1 0/0	0-0-0	0.0-0	0.0-0	0	0	0	0/0



33 - MAX ALFORD ILB • 6-1 • 230 • FR-HS Park City, Utah (Park City HS)

CAREER STATS - DEFENSE

 Year
 G/GS UA-AT-TT
 TFL
 Sack
 INT
 PB
 FF
 FR

 2022
 12/3
 18-13-31
 2.0-6
 0.0-0
 0-0
 0
 0
 0
 0

CAREER HIGHS - DEFENSE

Tackles: 8, vs. New Mexico (11/5/22) TFLs: 1.5, vs. New Mexico (11/5/22)

CAREER STATS - KICKOFF RETURNS

 Year
 Ret
 Yds
 Avg
 TD
 LG

 2022
 1
 11
 11.0
 0
 11

CAREER HIGHS - KICKOFF RETURNS

Returns: 1, vs. San José State (11/19/22) Yards: 11, vs. San José State (11/19/22) Long Return: 11, vs. San José State (11/19/22)

GAME	-BY-(SAME	DEFE	NSE				
2022	G/GS	U-A-T	TFL	Sack	INT	PB	QH	F/R
UCONN	J 1/0	1-0-1	0.0-0	0.0-0	0	0	0	0/0
at ALA	1/0	1-0-1	0.0-0	0.0-0	0	0	0	0/0
WSU	1/0	1-0-1	0.0-0	0.0-0	0	0	0	0/0
UNLV	1/0	0-1-1	0.0-0	0.0-0	0	0	0	0/0
at BYU	1/0	1-0-1	0.0-0	0.0-0	0	0	0	0/0
AFA	1/0	0-0-0	0.0-0	0.0-0	0	0	0	0/0
at CSU	1/0	0-0-0	0.0-0	0.0-0	0	0	0	0/0
at WYO	1/0	4-2-6	0.0-0	0.0-0	0	0	0	0/0

UNM	1/0	4-4-8	1.5-6	0.0-0	0	0	0	0/0
at UH	1/1	1-0-1	0.0-0	0.0-0	0	0	0	0/0
SJSU	1/1	3-4-7	0.0-0	0.0-0	0	0	0	0/0
at BSU	1/1	2-2-4	0.0-0	0.0-0	0	0	0	0/0
vs. MEM	0/0	0-0-0	0.0-0	0.0-0	0	0	0	0/0



36 - PAUL FITZGERALD S • 5-11 • 180 • JR-RS

Anahola, Hawaii (Kapaa HS) (Linfield College)

CAREER STATS - DEFENSE

 Year
 G/GS UA-AT-TT
 TFL
 Sack
 INT
 PB
 FF
 FR

 2022
 1/0
 0-0-0
 0.0-0
 0.0-0
 0-0
 0
 0
 0
 0
 0

CAREER HIGHS - DEFENSE

NA

GAME	-BY-C	SAME	DEFEI	NSE				
2022	G/GS	U-A-T	TFL	Sack	INT	PB	QH	F/R
UCONN	0/0	0-0-0	0.0-0	0.0-0	0	0	0	0/0
at ALA	0/0	0-0-0	0.0-0	0.0-0	0	0	0	0/0
WSU	0/0	0-0-0	0.0-0	0.0-0	0	0	0	0/0
UNLV	0/0	0-0-0	0.0-0	0.0-0	0	0	0	0/0
at BYU	0/0	0-0-0	0.0-0	0.0-0	0	0	0	0/0
AFA	0/0	0-0-0	0.0-0	0.0-0	0	0	0	0/0
at CSU	0/0	0-0-0	0.0-0	0.0-0	0	0	0	0/0
at WYO	0/0	0-0-0	0.0-0	0.0-0	0	0	0	0/0
UNM	0/0	0-0-0	0.0-0	0.0-0	0	0	0	0/0
at UH	0/0	0-0-0	0.0-0	0.0-0	0	0	0	0/0
SJSU	0/0	0-0-0	0.0-0	0.0-0	0	0	0	0/0
at BSU	1/0	0-0-0	0.0-0	0.0-0	0	0	0	0/0
vs. MEN	<i>I</i> 0/0	0-0-0	0.0-0	0.0-0	0	0	0	0/0



39 - JADEN SMITH

CB • 5-9 • 170 • JR-1L Richmond, Texas (Foster HS) (Incarnate Word)

CAREER STATS - DEFENSE

Year	G/GS (JA-AT-TT	TFL	Sack	INT	PB	FF	FR	
2020	11/1	8-2-10	1.0-2	0.0-0	0-0	1	0	0	
2021	12/0	5-1-6	0.0-0	0.0-0	0-0	0	0	1	
2022	11/0	3-1-4	0.0-0	0.0-0	0-0	0	0	0	
ΤΩΤΔΙ	24/1	16-4-20	1 0-2	0.0-0	0-0	1	٥	1	

CAREER HIGHS - DEFENSE

Tackles: 4, at Sam Houston St. (9/21/19) TFL: 1.0, at Sam Houston St. (9/21/19) PBU: 1, at UTSA (8/31/19) FR: 1, at San Diego State (12/4/21)

CAREER STATS - PUNT RETURNS

 Year
 Ret
 Yds
 Avg
 TD
 LG

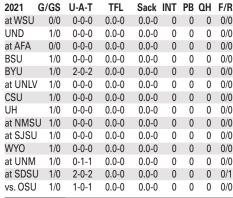
 2022
 1
 56
 56.0
 1
 56

CAREER HIGHS - PUNT RETURNS

Returns: 1, vs. San José State (11/19/22) Yards: 56, vs. San José State (11/19/22) Long Return: 56, vs. San José State (11/19/22) TD: 1, vs. San José State (11/19/22)

GAME-BY-GAME DEFENSE

2022	G/GS	U-A-T	TFL	Sack	INT	PB	QH	F/R
UCONN	0/0	0-0-0	0.0-0	0.0-0	0	0	0	0/0
at ALA	1/0	1-0-1	0.0-0	0.0-0	0	0	0	0/0
WSU	1/0	0-0-0	0.0-0	0.0-0	0	0	0	0/0
UNLV	1/0	0-0-0	0.0-0	0.0-0	0	0	0	0/0
at BYU	1/0	0-0-0	0.0-0	0.0-0	0	0	0	0/0
AFA	0/0	0-0-0	0.0-0	0.0-0	0	0	0	0/0
at CSU	1/0	1-0-1	0.0-0	0.0-0	0	0	0	0/0
at WYO	1/0	0-0-0	0.0-0	0.0-0	0	0	0	0/0
UNM	1/0	0-1-1	0.0-0	0.0-0	0	0	0	0/0
at UH	1/0	1-0-1	0.0-0	0.0-0	0	0	0	0/0
SJSU	1/0	0-0-0	0.0-0	0.0-0	0	0	0	0/0
at BSU	1/0	0-0-0	0.0-0	0.0-0	0	0	0	0/0
vs. MEN	1 0/0	0-0-0	0.0-0	0.0-0	0	0	0	0/0





40 - SIONE MOA ILB • 6-1 • 220 • FR-RS Ogden, Utah (Weber HS)

CAREER STATS - DEFENSE

 Year
 G/GS UA-AT-TT
 TFL
 Sack
 INT
 PB
 FF
 FR

 2022
 10/1
 5-7-12
 1.0-6
 1.0-6
 0-0
 0
 0
 0

CAREER HIGHS - DEFENSE

Tackles: 4, at Wyoming (10/22/22) TFL: 1.0. at Wyoming (10/22/22) Sacks: 1.0, at Wyoming (10/22/22)

GAME	-BY-C	SAME	DEFE	NSE				
2022	G/GS	U-A-T	TFL	Sack	INT	PB	QH	F/R
UCONN	1/0	0-0-0	0.0-0	0.0-0	0	0	0	0/0
at ALA	1/0	1-2-3	0.0-0	0.0-0	0	0	0	0/0
WSU	1/0	0-2-2	0.0-0	0.0-0	0	0	0	0/0
UNLV	1/0	0-0-0	0.0-0	0.0-0	0	0	0	0/0
at BYU	0/0	0-0-0	0.0-0	0.0-0	0	0	0	0/0
AFA	0/0	0-0-0	0.0-0	0.0-0	0	0	0	0/0
at CSU	1/0	0-0-0	0.0-0	0.0-0	0	0	0	0/0
at WYO	1/1	3-1-4	1.0-6	1.0-6	0	0	0	0/0
UNM	1/0	0-0-0	0.0-0	0.0-0	0	0	0	0/0
at UH	1/0	1-0-1	0.0-0	0.0-0	0	0	0	0/0
SJSU	1/0	0-1-1	0.0-0	0.0-0	0	0	0	0/0
at BSU	1/0	0-1-1	0.0-0	0.0-0	0	0	0	0/0
vs. MEN	1 0/0	0-0-0	0.0-0	0.0-0	0	0	0	0/0



42 - JOHN WARD DE • 6-4 • 245 • SO-TR Palmdale, California (Palmdale HS) (UCLA)

CARE	CAREER STATS - DEFENSE											
Year	G/GS	UA-AT-TT	TFL	Sack	INT	PB	FF	FR				
2019	2/0	0-0-0	0.0-0	0.0-0	0-0	0	0	0				
2020	0/0	0-0-0	0.0-0	0.0-0	0-0	0	0	0				
2021	1/0	0-0-0	0.0-0	0.0-0	0-0	0	0	0				
2022	9/0	3-7-10	3.0-4	0.0-0	0-0	0	0	0				
TOTAL	12/0	3-7-10	3.0.4	0.0-0	0-0	0	0	0				

CAREER HIGHS - DEFENSE

Tackles: 3, vs. two opponents TFL: 1.5, at Colorado State (10/15/22)

GAME	-BY-C	SAME	DEFEN	ISE				
2022	G/GS	U-A-T	TFL	Sack	INT	PB	ΩН	F/R
UCONN	1/0	0-0-0	0.0-0	0.0-0	0	0	0	0/0
at ALA	1/0	1-1-2	1.0-2	0.0-0	0	0	0	0/0
WSU	1/0	0-0-0	0.0-0	0.0-0	0	0	0	0/0
UNLV	1/0	0-1-1	0.5-1	0.0-0	0	0	0	0/0
at BYU	0/0	0-0-0	0.0-0	0.0-0	0	0	0	0/0
AFA	1/0	0-1-1	0.0-0	0.0-0	0	0	0	0/0
at CSU	1/0	0-3-3	1.5-1	0.0-0	0	0	0	0/0
at WYO	1/0	2-1-3	0.0-0	0.0-0	0	0	0	0/0
UNM	1/0	0-0-0	0.0-0	0.0-0	0	0	0	0/0
at UH	1/0	0-0-0	0.0-0	0.0-0	0	0	0	0/0
SJSU	0/0	0-0-0	0.0-0	0.0-0	0	0	0	0/0





at BSU 0/0 0-0-0 0.0-0 0.0-0 0 0 0 0/0 vs. MEM 0/0 0-0-0 0.0-0 0.0-0 0 0 0 0/0



44 - BO MAILE DT • 6-2 • 275 • FR-RS South Jordan, Utah (Bingham HS)

CAREER STATS - DEFENSE

 Year
 G/GS UA-AT-TT
 TFL
 Sack
 INT
 PB
 FF
 FR

 2022
 11/0
 5-2-7
 1.0-1
 1.0-1
 0-0
 0
 0
 0

CAREER HIGHS - DEFENSE

Tackles: 2, vs. two opponents TFL: 1.0, vs. San José State (11/19/22) Sacks: 1.0, vs. San José State (11/19/22)

GAME	-BY-C	SAME	DEFEN	ISE				
2022	G/GS	U-A-T	TFL	Sack	INT	PB	QH	F/R
UCONN	0/0	0-0-0	0.0-0	0.0-0	0	0	0	0/0
at ALA	1/0	1-0-1	0.0-0	0.0-0	0	0	0	0/0
WSU	1/0	0-0-0	0.0-0	0.0-0	0	0	0	0/0
UNLV	1/0	0-0-0	0.0-0	0.0-0	0	0	0	0/0
at BYU	1/0	0-0-0	0.0-0	0.0-0	0	0	0	0/0
AFA	1/0	1-0-1	0.0-0	0.0-0	0	0	0	0/0
at CSU	1/0	0-0-0	0.0-0	0.0-0	0	0	0	0/0
at WYO	1/0	0-0-0	0.0-0	0.0-0	0	0	0	0/0
UNM	1/0	0-0-0	0.0-0	0.0-0	0	0	0	0/0
at UH	1/0	1-1-2	0.0-0	0.0-0	0	0	0	0/0
SJSU	1/0	1-1-2	1.0-1	1.0-1	0	0	0	0/0
at BSU	1/0	1-0-1	0.0-0	0.0-0	0	0	0	0/0
vs. MEN	<i>I</i> 0/0	0-0-0	0.0-0	0.0-0	0	0	0	0/0



45 - ENOKA MIGAO DE • 6-4 • 245 • FR-RS Temecula, California (Chaparral HS)

CAREER STATS - DEFENSE

 Year
 G/GS UA-AT-TT
 TFL
 Sack
 INT
 PB
 FF
 FR

 2022
 7/0
 1-2-3
 0.0-0
 0.0-0
 0-0
 0
 0
 0
 0
 0
 0
 0

CAREER HIGHS - DEFENSE

Tackles: 1, vs. three opponents

GAME	-BY-C	AME	DEFEN	ISE				
2022	G/GS	U-A-T	TFL	Sack	INT	PB	QΗ	F/R
UCONN	1/0	0-0-0	0.0-0	0.0-0	0	0	0	0/0
at ALA	1/0	1-0-1	0.0-0	0.0-0	0	0	0	0/0
WSU	1/0	0-0-0	0.0-0	0.0-0	0	0	0	0/0
UNLV	1/0	0-1-1	0.0-0	0.0-0	0	0	0	0/0
at BYU	0/0	0-0-0	0.0-0	0.0-0	0	0	0	0/0
AFA	1/0	0-1-1	0.0-0	0.0-0	0	0	0	0/0
at CSU	0/0	0-0-0	0.0-0	0.0-0	0	0	0	0/0
at WYO	1/0	0-0-0	0.0-0	0.0-0	0	0	0	0/0
UNM	0/0	0-0-0	0.0-0	0.0-0	0	0	0	0/0
at UH	1/0	0-0-0	0.0-0	0.0-0	0	0	0	0/0
SJSU	0/0	0-0-0	0.0-0	0.0-0	0	0	0	0/0
at BSU	0/0	0-0-0	0.0-0	0.0-0	0	0	0	0/0
vs. MEN	<i>l</i> 0/0	0-0-0	0.0-0	0.0-0	0	0	0	0/0



48 - SENI TUIAKI DT • 6-1 • 270 • FR-RS Salt Lake City, Utah (East HS)

CAREER STATS - DEFENSE

 Year
 G/GS UA-AT-TT
 TFL
 Sack
 INT
 PB
 FF
 FR

 2021
 3/0
 0-2-2
 0.0-0
 0.0-0
 0
 0
 0
 0
 0
 0
 0
 0
 0
 0
 0
 0
 0
 0
 0
 0
 0
 0
 0
 0
 0
 0
 0
 0
 0
 0
 0
 0
 0
 0
 0
 0
 0
 0
 0
 0
 0
 0
 0
 0
 0
 0
 0
 0
 0
 0
 0
 0
 0
 0
 0
 0
 0
 0
 0
 0
 0
 0
 0
 0
 0
 0
 0
 0
 0
 0
 0
 0
 0
 0
 0
 0
 0
 0
 0
 0
 0
 0
 0
 0
 0
 0
 0
 0
 0
 0
 0
 0
 0
 0
 0</td

CAREER HIGHS - DEFENSE

Tackles: 8, vs. Weber State (9/10/22) TFL: 1.0, vs. two opponents PBU: 1, vs. UConn (8/27/22)

GAME	-BY-C	AME	DEFEN	ISE				
2022	G/GS	U-A-T	TFL	Sack	INT	PB	QH	F/R
UCONN	1/0	0-2-2	1.0-2	0.0-0	0	1	0	0/0
at ALA	1/0	2-0-2	1.0-2	0.0-0	0	0	0	0/0
WSU	1/0	2-6-8	0.5-1	0.0-0	0	0	0	0/0
UNLV	1/1	1-2-3	0.0-0	0.0-0	0	0	0	0/0
at BYU	0/0	0-0-0	0.0-0	0.0-0	0	0	0	0/0
AFA	0/0	0-0-0	0.0-0	0.0-0	0	0	0	0/0
at CSU	0/0	0-0-0	0.0-0	0.0-0	0	0	0	0/0
at WYO	0/0	0-0-0	0.0-0	0.0-0	0	0	0	0/0
UNM	0/0	0-0-0	0.0-0	0.0-0	0	0	0	0/0
at UH	0/0	0-0-0	0.0-0	0.0-0	0	0	0	0/0
SJSU	0/0	0-0-0	0.0-0	0.0-0	0	0	0	0/0
at BSU	0/0	0-0-0	0.0-0	0.0-0	0	0	0	0/0
vs. MEM	0/0	0-0-0	0.0-0	0.0-0	0	0	0	0/0
2021	G/GS	U-A-T	TFL	Sack	INT	РΒ	QH	F/R
at WSU	0/0	0-0-0	0.0-0	0.0-0	0	0	0	0/0
UND	1/0	0-1-1	0.0-0	0.0-0	0	0	0	0/0
at AFA	0/0	0-0-0	0.0-0	0.0-0	0	0	0	0/0
BSU	0/0	0-0-0	0.0-0	0.0-0	0	0	0	0/0
BYU	0/0	0-0-0	0.0-0	0.0-0	0	0	0	0/0
at UNLV	1/0	0-0-0	0.0-0	0.0-0	0	0	0	0/0
CSU	0/0	0-0-0	0.0-0	0.0-0	0	0	0	0/0
UH	0/0	0-0-0	0.0-0	0.0-0	0	0	0	0/0



at NMSU 0/0

0/0

0/0

1/0

0/0

0/0

at SJSU

at UNM

at SDSU

vs. OSU

CSU

at SJSU

at UNM

WYO

at NMSU 1/0

UH

1/0

1/0

1/0

1/0 0-0-0

1/0

0-0-0

0-0-0

0-0-0

0-0-0

0-0-0

WYO

49 - JACOB GARCIA LS • 6-0 • 250 • SO-1L Anaheim, California (Servite HS)

0.0-0

0.0-0

0.0-0

0.0-0

0.0-0

0.0-0

0.0-0

0.0-0

0.0-0

0.0-0

0.0-0

0.0-0

0 0

0 0 0 0/0

0 0 0 0/0

0 0 0 0/0

0 0 0/0

0 0 0 0/0

0 0/0

CA	REE	R STA	TS - D	FFFNSF

0-0-0

0-0-0

0-0-0

0-1-1

0-0-0

0-0-0

 Year
 G/GS UA-AT-TT
 TFL
 Sack
 INT
 PB
 FF
 FR

 2021
 14/0
 0-0-0
 0.0-0
 0.0-0
 0
 0
 0
 0
 0
 0
 0
 0
 0
 0
 0
 0
 0
 0
 0
 0
 0
 0
 0
 0
 0
 0
 0
 0
 0
 0
 0
 0
 0
 0
 0
 0
 0
 0
 0
 0
 0
 0
 0
 0
 0
 0
 0
 0
 0
 0
 0
 0
 0
 0
 0
 0
 0
 0
 0
 0
 0
 0
 0
 0
 0
 0
 0
 0
 0
 0
 0
 0
 0
 0
 0
 0
 0
 0
 0
 0
 0
 0
 0
 0
 0
 0
 0
 0
 0
 0
 0
 0
 0
 0
 0</t

CAREER HIGHS - DEFENSE

GAME-RY-GAME DEFENSE

Tackles: 1, at Colorado State (10/15/22)

GAIVIE	-B1-C	JAIVIE	DEFE	ASE				
2022	G/GS	U-A-T	TFL	Sack	INT	PB	QH	F/R
UCONN	1/0	0-0-0	0.0-0	0.0-0	0	0	0	0/0
at ALA	1/0	0-0-0	0.0-0	0.0-0	0	0	0	0/0
WSU	1/0	0-0-0	0.0-0	0.0-0	0	0	0	0/0
UNLV	1/0	0-0-0	0.0-0	0.0-0	0	0	0	0/0
at BYU	1/0	0-0-0	0.0-0	0.0-0	0	0	0	0/0
AFA	1/0	0-0-0	0.0-0	0.0-0	0	0	0	0/0
at CSU	1/0	0-1-1	0.0-0	0.0-0	0	0	0	0/0
at WYO	1/0	0-0-0	0.0-0	0.0-0	0	0	0	0/0
UNM	1/0	0-0-0	0.0-0	0.0-0	0	0	0	0/0
at UH	1/0	0-0-0	0.0-0	0.0-0	0	0	0	0/0
SJSU	1/0	0-0-0	0.0-0	0.0-0	0	0	0	0/0
at BSU	1/0	0-0-0	0.0-0	0.0-0	0	0	0	0/0
vs. MEN	<i>I</i> 0/0	0-0-0	0.0-0	0.0-0	0	0	0	0/0
2021	G/GS	U-A-T	TFL	Sack	INT	РΒ	QH	F/R
at WSU	1/0	0-0-0	0.0-0	0.0-0	0	0	0	0/0
UND	1/0	0-0-0	0.0-0	0.0-0	0	0	0	0/0
at AFA	1/0	0-0-0	0.0-0	0.0-0	0	0	0	0/0
BSU	1/0	0-0-0	0.0-0	0.0-0	0	0	0	0/0
BYU	1/0	0-0-0	0.0-0	0.0-0	0	0	0	0/0
at UNL\	/ 1/0	0-0-0	0.0-0	0.0-0	0	0	0	0/0
					-	-	-	

at SDSU 1/0 0-0-0 0.0-0 0.0-0 0 0 0 0/0 vs. OSU 0/0 0-0-0 0.0-0 0.0-0 0 0 0 0/0



56 - JOHNSON HANSEN DT • 6-3 • 295 • FR-RSSalt Lake City, Utah (East HS)

CARI	CAREER STATS - DEFENSE								
Year	G/GS	UA-AT-TT	TFL	Sack	INT	PB	FF	FR	
2021	1/0	0-0-0	0.0-0	0.0-0	0-0	0	0	0	
2022	0/0	0-0-0	0.0-0	0.0-0	0-0	0	0	0	
TOTAL	1/0	0-0-0	0.0-0	0.0-0	0-0	0	0	0	

CAREER HIGHS - DEFENSE

Y-C	AME	DEFEN	ISE				
GS	U-A-T	TFL	Sack	INT	PB	QH	F/R
0/0	0-0-0	0.0-0	0.0-0	0	0	0	0/0
0/0	0-0-0	0.0-0	0.0-0	0	0	0	0/0
0/0	0-0-0	0.0-0	0.0-0	0	0	0	0/0
0/0	0-0-0	0.0-0	0.0-0	0	0	0	0/0
0/0	0-0-0	0.0-0	0.0-0	0	0	0	0/0
0/0	0-0-0	0.0-0	0.0-0	0	0	0	0/0
0/0	0-0-0	0.0-0	0.0-0	0	0	0	0/0
0/0	0-0-0	0.0-0	0.0-0	0	0	0	0/0
0/0	0-0-0	0.0-0	0.0-0	0	0	0	0/0
0/0	0-0-0	0.0-0	0.0-0	0	0	0	0/0
0/0	0-0-0	0.0-0	0.0-0	0	0	0	0/0
0/0	0-0-0	0.0-0	0.0-0	0	0	0	0/0
0/0	0-0-0	0.0-0	0.0-0	0	0	0	0/0
0/0 GS	0-0-0 U-A-T	0.0-0 TFL	0.0-0 Sack	0 INT		0 QH	0/0 F/R
GS	U-A-T	TFL	Sack	INT	РВ	QH	F/R
GS 0/0	U-A-T 0-0-0	TFL 0.0-0	Sack 0.0-0	INT 0	PB 0	QH 0	F/R 0/0
GS 0/0 1/0	U-A-T 0-0-0 0-0-0	TFL 0.0-0 0.0-0	Sack 0.0-0 0.0-0	INT 0 0	PB 0 0	QH 0 0	F/R 0/0 0/0
GS 0/0 1/0 0/0	U-A-T 0-0-0 0-0-0 0-0-0	TFL 0.0-0 0.0-0 0.0-0	Sack 0.0-0 0.0-0 0.0-0	INT 0 0 0	PB 0 0 0	ΩH 0 0 0	F/R 0/0 0/0 0/0
GS 0/0 1/0 0/0 0/0	U-A-T 0-0-0 0-0-0 0-0-0 0-0-0	TFL 0.0-0 0.0-0 0.0-0 0.0-0	Sack 0.0-0 0.0-0 0.0-0 0.0-0	0 0 0 0	PB 0 0 0 0	ΩH 0 0 0 0	F/R 0/0 0/0 0/0 0/0
GS 0/0 1/0 0/0 0/0 0/0	U-A-T 0-0-0 0-0-0 0-0-0 0-0-0 0-0-0	TFL 0.0-0 0.0-0 0.0-0 0.0-0 0.0-0	Sack 0.0-0 0.0-0 0.0-0 0.0-0	INT 0 0 0 0 0 0 0	PB 0 0 0 0 0 0 0 0	QH 0 0 0 0 0	F/R 0/0 0/0 0/0 0/0 0/0 0/0
0/0 1/0 0/0 0/0 0/0 0/0 0/0	U-A-T 0-0-0 0-0-0 0-0-0 0-0-0 0-0-0	TFL 0.0-0 0.0-0 0.0-0 0.0-0 0.0-0 0.0-0	Sack 0.0-0 0.0-0 0.0-0 0.0-0 0.0-0	INT 0 0 0 0 0 0 0 0 0	PB 0 0 0 0 0 0 0 0 0	QH 0 0 0 0 0 0	F/R 0/0 0/0 0/0 0/0 0/0 0/0
0/0 1/0 0/0 0/0 0/0 0/0 0/0	U-A-T 0-0-0 0-0-0 0-0-0 0-0-0 0-0-0 0-0-0	TFL 0.0-0 0.0-0 0.0-0 0.0-0 0.0-0 0.0-0 0.0-0 0.0-0	Sack 0.0-0 0.0-0 0.0-0 0.0-0 0.0-0 0.0-0	INT 0 0 0 0 0 0 0 0 0 0 0	PB 0 0 0 0 0 0 0 0 0 0 0	ΩH 0 0 0 0 0 0 0 0	F/R 0/0 0/0 0/0 0/0 0/0 0/0 0/0
GS 0/0 1/0 0/0 0/0 0/0 0/0 0/0 0/0	U-A-T 0-0-0 0-0-0 0-0-0 0-0-0 0-0-0 0-0-0 0-0-0	TFL 0.0-0 0.0-0 0.0-0 0.0-0 0.0-0 0.0-0 0.0-0	Sack 0.0-0 0.0-0 0.0-0 0.0-0 0.0-0 0.0-0 0.0-0	INT 0 0 0 0 0 0 0 0 0 0 0 0 0 0	PB 0 0 0 0 0 0 0 0 0 0 0 0	ΩH 0 0 0 0 0 0 0 0 0	F/R 0/0 0/0 0/0 0/0 0/0 0/0 0/0 0/0
GS 0/0 1/0 0/0 0/0 0/0 0/0 0/0 0/0 0/0	U-A-T 0-0-0 0-0-0 0-0-0 0-0-0 0-0-0 0-0-0 0-0-0 0-0-0	TFL 0.0-0 0.0-0 0.0-0 0.0-0 0.0-0 0.0-0 0.0-0 0.0-0 0.0-0 0.0-0	Sack 0.0-0 0.0-0 0.0-0 0.0-0 0.0-0 0.0-0 0.0-0	INT 0 0 0 0 0 0 0 0 0 0 0 0 0 0 0 0 0 0 0	PB 0 0 0 0 0 0 0 0 0 0 0 0 0 0	QH 0 0 0 0 0 0 0 0 0 0	F/R 0/0 0/0 0/0 0/0 0/0 0/0 0/0 0/0 0/0
GS 0/0 1/0 0/0 0/0 0/0 0/0 0/0 0/0 0/0 0/0	U-A-T 0-0-0 0-0-0 0-0-0 0-0-0 0-0-0 0-0-0 0-0-0 0-0-0 0-0-0	TFL 0.0-0 0.0-0 0.0-0 0.0-0 0.0-0 0.0-0 0.0-0 0.0-0 0.0-0 0.0-0 0.0-0	Sack 0.0-0 0.0-0 0.0-0 0.0-0 0.0-0 0.0-0 0.0-0 0.0-0	INT 0 0 0 0 0 0 0 0 0 0 0 0 0 0 0 0 0 0 0	PB 0 0 0 0 0 0 0 0 0 0 0 0 0 0 0 0 0 0 0	QH 0 0 0 0 0 0 0 0	F/R 0/0 0/0 0/0 0/0 0/0 0/0 0/0 0/0 0/0 0
	GS 0/0 0/0 0/0 0/0 0/0 0/0 0/0 0/0 0/0 0/	GS U-A-T 0/0 0-0-0 0/0 0-0-0 0/0 0-0-0 0/0 0-0-0 0/0 0-0-0 0/0 0-0-0 0/0 0-0-0 0/0 0-0-0 0/0 0-0-0 0/0 0-0-0 0/0 0-0-0 0/0 0-0-0 0/0 0-0-0	GS U-A-T TFL 0/0 0-0-0 0.0-0 0/0 0-0-0 0.0-0 0/0 0-0-0 0.0-0 0/0 0-0-0 0.0-0 0/0 0-0-0 0.0-0 0/0 0-0-0 0.0-0 0/0 0-0-0 0.0-0 0/0 0-0-0 0.0-0 0/0 0-0-0 0.0-0 0/0 0-0-0 0.0-0 0/0 0-0-0 0.0-0 0/0 0-0-0 0.0-0 0/0 0-0-0 0.0-0	GS U-A-T TFL Sack 0/0 0-0-0 0.0-0 0.0-0 0/0 0-0-0 0.0-0 0.0-0 0/0 0-0-0 0.0-0 0.0-0 0/0 0-0-0 0.0-0 0.0-0 0/0 0-0-0 0.0-0 0.0-0 0/0 0-0-0 0.0-0 0.0-0 0/0 0-0-0 0.0-0 0.0-0 0/0 0-0-0 0.0-0 0.0-0 0/0 0-0-0 0.0-0 0.0-0 0/0 0-0-0 0.0-0 0.0-0 0/0 0-0-0 0.0-0 0.0-0 0/0 0-0-0 0.0-0 0.0-0 0/0 0-0-0 0.0-0 0.0-0	GS U-A-T TFL Sack INT 0/0 0-0-0 0.0-0 0.0-0 0 0/0 0-0-0 0.0-0 0.0-0 0 0/0 0-0-0 0.0-0 0.0-0 0 0/0 0-0-0 0.0-0 0.0-0 0 0/0 0-0-0 0.0-0 0.0-0 0 0/0 0-0-0 0.0-0 0.0-0 0 0/0 0-0-0 0.0-0 0.0-0 0 0/0 0-0-0 0.0-0 0.0-0 0 0/0 0-0-0 0.0-0 0.0-0 0 0/0 0-0-0 0.0-0 0.0-0 0 0/0 0-0-0 0.0-0 0.0-0 0 0/0 0-0-0 0.0-0 0.0-0 0 0/0 0-0-0 0.0-0 0.0-0 0 0/0 0-0-0 0.0-0 0.0-0 0 0/0 0-0-0 0.0-0 0.0-0 0	GS U-A-T TFL Sack INT PB 0/0 0-0-0 0.0-0 0.0-0 0 0 0/0 0-0-0 0.0-0 0.0-0 0 0 0/0 0-0-0 0.0-0 0.0-0 0 0 0/0 0-0-0 0.0-0 0.0-0 0 0 0/0 0-0-0 0.0-0 0.0-0 0 0 0/0 0-0-0 0.0-0 0.0-0 0 0 0/0 0-0-0 0.0-0 0.0-0 0 0 0/0 0-0-0 0.0-0 0.0-0 0 0 0/0 0-0-0 0.0-0 0.0-0 0 0 0/0 0-0-0 0.0-0 0.0-0 0 0 0/0 0-0-0 0.0-0 0.0-0 0 0 0/0 0-0-0 0.0-0 0.0-0 0 0 0/0 0-0-0 0.0-0 0.0-0 0 0 0/0 0-0-0 0.0-0 0.0-0 0 0	GS U-A-T TFL Sack INT PB OH 0/0 0-0-0 0.0-0 0.0-0 0 0 0 0/0 0-0-0 0.0-0 0.0-0 0 0 0 0/0 0-0-0 0.0-0 0.0-0 0 0 0 0/0 0-0-0 0.0-0 0.0-0 0 0 0 0/0 0-0-0 0.0-0 0.0-0 0 0 0 0/0 0-0-0 0.0-0 0.0-0 0 0 0 0/0 0-0-0 0.0-0 0.0-0 0 0 0 0/0 0-0-0 0.0-0 0.0-0 0 0 0 0/0 0-0-0 0.0-0 0.0-0 0 0 0 0/0 0-0-0 0.0-0 0.0-0 0 0 0 0/0 0-0-0 0.0-0 0.0-0 0 0 0 0/0 0-0-0



vs. OSU 0/0

56 - COLE MOTES OL • 6-5 • 295 • SO-1L Thatcher, Arizona (Thatcher HS)

0-0-0 0.0-0 0.0-0 0 0 0/0

CAREER STATS - OFFENSIVE LINE								
Year	G/GS	Snp	Grd	Tch	Eff.	Ass. KD		
2021	9/8	646	80	NA	NA	NA 31.0		
2022	12/4	412	84	NA	NA	NA 11.0		
TOTAL	21/12	1,058	82	NA	NA	NA 42.0		

GAME-	BY-GA	ME O	FFEN.	SIVE	LINE	7	
2022	G/GS	Snp	Grd	Tch	Eff.	Ass.	KD
UCONN	1/0	26	82	NA	NA	NA	2.0
at ALA	1/0	30	81	NA	NA	NA	2.0
WSU	1/1	56	NA	NA	NA	NA	0.0
UNLV	1/0	23	82	NA	NA	NA	0.0
at BYU	1/1	87	NA	NA	NA	NA	5.0
AFA	1/1	33	80	NA	NA	NA	0.0
at CSU	1/0	22	96	NA	NA	NA	1.0
at WYO	1/0	14	NA	NA	NA	NA	0.0
UNM	1/0	25	NA	NA	NA	NA	0.0
at UH	1/1	71	NA	NA	NA	NA	1.0
SJSU	0/0	0	NA	NA	NA	NA	0.0
at BSU	1/0	25	NA	NA	NA	NA	0.0
vs. MEM	0/0	0	NA	NA	NA	NA	0



0.0-0

0.0-0

0.0-0

0.0 - 0

0.0-0

0.0-0

0.0-0

0.0-0 0 0 0 0/0

0.0 - 0

0.0-0

0.0-0

0.0-0

0 0

0

0 0 0 0/0

0 0 0 0/0

0 0/0

0 0/0

0 0/0



2021	G/GS	Snp	Grd	Tch	Eff.	Ass.	KD
at WSU	0/0	NA	NA	NA	NA	NA	NA
UND	0/0	NA	NA	NA	NA	NA	NA
at AFA	0/0	NA	NA	NA	NA	NA	NA
BSU	0/0	NA	NA	NA	NA	NA	NA
BYU	0/0	NA	NA	NA	NA	NA	NA
at UNLV	1/1	NA	NA	NA	NA	NA	NA
CSU	1/1	NA	NA	NA	NA	NA	NA
UH	1/1	NA	NA	NA	NA	NA	NA
at NMSU	1/1	NA	NA	NA	NA	NA	NA
at SJSU	1/0	NA	NA	NA	NA	NA	NA
WYO	1/1	NA	NA	NA	NA	NA	NA
at UNM	1/1	NA	NA	NA	NA	NA	NA
at SDSU	1/1	NA	NA	NA	NA	NA	NA
vs. OSU	1/1	NA	NA	NA	NA	NA	NA



59 - CONNOR COLES PK • 6-0 • 220 • G-SR-2L Bozeman, Montana (Bozeman HS)

CARE	ER ST	ATS -	- KIC	KING			
Year	FGM-A	PCT	10-19	20-29	30-39	40-49	50+
2018	0-0	.000	0-0	0-0	0-0	0-0	0-0
2019	0-0	.000	0-0	0-0	0-0	0-0	0-0
2020	3-3	1.000	0-0	1-1	1-1	1-1	0-0
2021	20-29	.690	0-0	8-9	6-7	5-10	1-3
2022	11-16	.688	0-0	3-3	3-4	4-6	1-3
TOTAL	34-48	.708	0-0	12-13	10-12	10-17	2-6

CAREER HIGHS - KICKING

FG: 4, vs. Colorado State (10/22/21) FG Att: 4, vs. Colorado State (10/22/21) Long: 52, vs. BYU (10/1/21)

CAREER STATS - KICKOFFS									
Year	GP	No.	Yds	Avg	TB				
2017	2	3	165	55.0	0				
2018	1	1	64	64.0	0				
2019	1	3	145	48.3	1				
2020	4	0	0	0.0	0				
2021	14	1	43	43.0	0				
2022	11	11	11	11.0	0				
TOTAL	33	9	428	47.6	1				

CAREER HIGHS - KICKOFFS

Kickoffs: 3, vs. Stony Brook (9/7/19) Avg: 64.0, vs. Tennessee Tech (9/13/18) Touchbacks: 1, vs. Stony Brook (9/7/19)

CAREER STATS - RUSHING

Year	Rush	Yds	Avg	TD	Long
2022	1	6	6.0	1	6

CAREER HIGHS - RUSHING

Rushes: 1, vs. New Mexico (11/5/22) Yards: 6, vs. New Mexico (11/5/22) Long Rush: 6, vs. New Mexico (11/5/22) TD: 1, vs. New Mexico (11/5/22)

CAREER	CAREER STATS - SCORING								
Year	PAT	FG	TD	Total	AVG/G				
2018	2	0	0	2	2.0				
2019	0	0	0	0	0.0				
2020	8	3	0	17	4.3				
2021	52	20	0	112	8.0				
2022	32	11	1	71	6.5				
TOTAL	94	34	1	202	6.1				

CAREER STATS - POINTS

PATs: 6, vs. two opponents PATs Att: 6, vs. two opponents Points: 15, vs. two opponents

GAME-BY-GAM			Δ	TD	OD
2022 UCONN	No	Yds 0	Avg 0.0	TB	OB
at ALA	0	0	0.0	0	0
WSU	0	0	0.0	0	0
UNLV	0	0	0.0	0	0
at BYU	1	11	11.0	0	0
AFA	0	0	0.0	0	0
at CSU	0	0	0.0	0	0
at WYO	0	0	0.0	0	0
UNM	0	0	0.0	0	0
at UH	0	0	0.0	0	0
SJSU	0	0	0.0	0	0
at BSU vs. MEM	0	0	0.0	0	0
2021	No	Yds	Avg	TB	OB
at WSU	0	0	0.0	0	0
UND at AFA	0	0	0.0	0	0
BSU	0	0	0.0	0	0
BYU	0	0	0.0	0	0
at UNLV	0	0	0.0	0	0
CSU	0	0	0.0	0	0
UH	0	0	0.0	0	0
at NMSU	0	0	0.0	0	0
at SJSU	1	43	43.0	0	0
WYO	0	0	0.0	0	0
at UNM	0	0	0.0	0	0
at SDSU vs. OSU	0	0	0.0	0	0
vs. 030			0.0	U	U
2020	No	Yds	Avg	TB	OB
at BSU	0	0	0.0	0	0
SDSU	0	0	0.0	0	0
at NEV FS	0	0	0.0	0	0
at WYO	0	0	0.0	0	0
UNM	0	0	0.0	0	0
AFA	0	0	0.0	0	0
at CSU	0	0	0.0	0	0
2019	No	Yds	Avg	ТВ	ОВ
at WF	0	0	0.0	0	0
SB	3	145	48.3	1	0
at SDSU	0	0	0.0	0	0
CSU	0	0	0.0	0	0
at LSU	0	0	0.0	0	0
NEV	0	0	0.0	0	0
at AFA BYU	0	0	0.0	0	0
at FS	0	0	0.0	0	0
WYO	0	0	0.0	0	0
BSU	0	0	0.0	0	0
at UNM	0	0	0.0	0	0
vs. KSU	0	0	0.0	0	0
2018	No	Yds	Avg	ТВ	ОВ
at MSU	0	0	0.0	0	0
NMSU	0	0	0.0	0	0
TTU	1	64	64.0	0	0
AFA	0	0	0.0	0	0
at BYU	0	0	0.0	0	0
UNLV	0	0	0.0	0	0
at WYO UNM	0	0	0.0	0	0
at UH	0	0	0.0	0	0
SJSU	0	0	0.0	0	0
at CSU	0	0	0.0	0	0
at BSU	0	0	0.0	0	0
vs. UNT	0	0	0.0	0	0
2017	No	Yds	Avg	ТВ	ОВ
at WIS	0	0	0.0	0	0
ISU	2	130	65.0	0	0
at WF	0	0	0.0	0	0

at SJSU	1	35	35.0	0	0
BYU	0	0	0.0	0	0
CSU	0	0	0.0	0	0
WYO	0	0	0.0	0	0
at UNLV	0	0	0.0	0	0
BSU	0	0	0.0	0	0
at UNM	0	0	0.0	0	0
UH	0	0	0.0	0	0
at AFA	0	0	0.0	0	0
vs NMSU	0	0	0.0	0	0



60 - WYATT BOWLES OL • 6-5 • 290 • SR-1L West Point, Utah (Syracuse HS)

CARE	CAREER STATS - OFFENSIVE LINE											
Year	G/GS	Snp	Grd	Tch	Eff.	Ass.	KD					
2018	4/0	47	NA	NA	NA	NA	0					
2019	0/0	0	0	0	0	0	0					
2020	0/0	0	0	0	0	0	0					
2021	11/0	NA	NA	NA	NA	NA	0					
2022	12/0	8	88	NA	NA	NA	0					
TOTAL	27/0	55	NA	NA	NA	NA	0					

TOTAL	27/0	55	NA	NA	NA	NA	0
GAME-I	BY-GA	ME O	FFEN	SIVE	LINE		
2022	G/GS	Snp	Grd	Tch	Eff.	Ass.	KD
UCONN	1/0	NA	NA	NA	NA	NA	0
at ALA	1/0	8	88	NA	NA	NA	0
WSU	1/0	NA	NA	NA	NA	NA	0
UNLV	1/0	NA	NA	NA	NA	NA	0
at BYU	1/0	NA	NA	NA	NA	NA	0
AFA	1/0	NA	NA	NA	NA	NA	0
at CSU	1/0	NA	NA	NA	NA	NA	0
at WYO	1/0	NA	NA	NA	NA	NA	0
UNM	1/0	NA	NA	NA	NA	NA	0
at UH	1/0	NA	NA	NA	NA	NA	0
SJSU	1/0	NA	NA	NA	NA	NA	0
at BSU	1/0	NA	NA	NA	NA	NA	0
vs. MEM	0/0	0	NA	NA	NA	NA	0
2024	0.000	C	01	T.L	F#	۸	VD.
2021	G/GS	Snp	Grd	Tch	Eff.	Ass.	KD
at WSU	1/0	NA NA	NA	NA	NA	NA	NA NA
UND	1/0		NA	NA	NA	NA	
at AFA	0/0	0	NA	NA	NA	NA	0
BSU	0/0	0	NA	NA	NA	NA	0
BYU	0/0	0	NA	NA	NA	NA	0
at UNLV	1/0	NA	NA	NA	NA	NA	NA
CSU	1/0	NA	NA	NA	NA	NA	NA
UH	1/0	NA	NA	NA	NA	NA	NA
at NMSU	1/0	NA	NA	NA	NA	NA	NA
at SJSU	1/0	NA	NA	NA	NA	NA	NA
WYO	1/0	NA	NA	NA	NA	NA	NA
at UNM	1/0	NA	NA	NA	NA	NA	NA
at SDSU	1/0	NA	NA	NA	NA	NA	NA
vs. OSU	1/0	NA	NA	NA	NA	NA	NA
2020	G/GS	Snp	Grd	Tch	Eff.	Ass.	KD
at BSU	0/0	0	NA	NA	NA	NA	0
SDSU	0/0	0	NA	NA	NA	NA	0
at NEV	0/0	0	NA	NA	NA	NA	0
FS	0/0	0	NA	NA	NA	NA	0
at WYO	0/0	0	NA	NA	NA	NA	0
UNM	0/0	0	NA	NA	NA	NA	0
AFA	0/0	0	NA	NA	NA	NA	0
at CSU	0/0	0	NA	NA	NA	NA	0
2019	G/GS	Snp	Grd	Tch	Eff.	Ass.	KD
at WF	0/0	0	NA	NA	NA	NA	0
SB	0/0	0	NA	NA	NA	NA	0
at SDSU	0/0	0	NA	NA	NA	NA	0
CSU	0/0	0	NA	NA	NA	NA	0
at LSU	0/0	0	NA	NA	NA	NA	0
NEV	0/0	0	NA	NA	NA	NA	0
at AFA	0/0	0	NA	NA	NA	NA	0
utAlA	0/0	U	IVA	IVA	IVA	TVA	U



BYU	0/0	0	NA	NA	NA	NA	0
at FS	0/0	0	NA	NA	NA	NA	0
WYO	0/0	0	NA	NA	NA	NA	0
BSU	0/0	0	NA	NA	NA	NA	0
at UNM	0/0	0	NA	NA	NA	NA	0
vs. KSU	0/0	0	NA	NA	NA	NA	0
2018	G/GS	Snp	Grd	Tch	Eff.	Ass.	KD
at MSU	0/0	0	NA	NA	NA	NA	0
NMSU	1/0	7	NA	NA	NA	NA	0
TTU	1/0	7	NA	NA	NA	NA	0
AFA	0/0	0	NA	NA	NA	NA	0
at BYU	0/0	0	NA	NA	NA	NA	0
UNLV	1/0	9	NA	NA	NA	NA	0
at WYO	0/0	0	NA	NA	NA	NA	0
UNM	0/0	0	NA	NA	NA	NA	0
at UH	0/0	0	NA	NA	NA	NA	0
SJSU	1/0	24	NA	NA	NA	NA	0
at CSU	0/0	0	NA	NA	NA	NA	0
at BSU	0/0	0	NA	NA	NA	NA	0
vs. UNT	0/0	0	NA	NA	NA	NA	0



61 - WEYLIN LAPUAHO OL • 6-4 • 310 • FR-HS South Jordan, Utah (Bingham HS)

CARE	CAREER STATS - OFFENSIVE LINE											
Year	G/GS	Snp	Grd	Tch	Eff.	Ass.	KD					
2022	12/12	580	83	0	0	0	14.0					

GAME-E	Y-GA	ME O	FFEN	SIVE	LINE		
2022	G/GS	Snp	Grd	Tch	Eff.	Ass.	KD
UCONN	1/1	60	81	NA	NA	NA	3.0
at ALA	1/1	28	NA	NA	NA	NA	0.0
WSU	1/1	43	NA	NA	NA	NA	0.0
UNLV	1/1	51	87	NA	NA	NA	2.0
at BYU	1/1	70	85	NA	NA	NA	3.0
AFA	1/1	38	83	NA	NA	NA	3.0
at CSU	1/1	52	NA	NA	NA	NA	0.0
at WYO	1/1	63	NA	NA	NA	NA	0.0
UNM	1/1	39	NA	NA	NA	NA	0.0
at UH	1/1	46	NA	NA	NA	NA	1.0
SJSU	1/1	46	81	NA	NA	NA	2.0
at BSU	1/1	44	NA	NA	NA	NA	0.0
vs. MEM	0/0	0	NA	NA	NA	NA	0



63 - STEPHEN KOTSANLEE P • 6-1 • 215 • JR-2L Melbourne, Australia (Box Hill HS)

CARE	CAREER STATS - PUNTS											
Year	GP	No.	Yds	Avg	LG	50+	120					
2020	6	37	1,507	40.7	63	4	17					
2021	14	53	2,251	42.5	54	9	19					
2022	12	62	2,718	43.8	60	22	23					
TOTAL	32	152	6.476	42.6	63	35	59					

CAREER HIGHS - PUNTS

Punts: 10, vs. two opponents Avg: 52.0, at New Mexico State (11/6/21) Long: 63, vs. Fresno State (11/14/20) 50 + Punts: 5, at Wyoming (10/22/22) I20: 5, vs. two opponents

CAREER STATS - PASSING

Year Cmp Att Int Pct Yds TD LG EFF 2022 1 0 1.000 12 0 12 200.8

CAREER HIGHS - PASSING

Attempts: 1, vs. UNLV (9/24/22) Completions: 1, vs. UNLV (9/24/22) Passing Yards: 12, vs. UNLV (9/24/22) Long Pass: 12, vs. UNLV (9/24/22)

CAREER STATS - RUSHING									
Year	G	Rush	Yds	Avg	TD	Long			
2022	9	1	10	10.0	0	10			

CAREER HIGHS - RUSHING

Rushes: 1, vs. New Mexico (11/5/22) Yards: 10, vs. New Mexico (11/5/22) Long Rush: 10, vs. New Mexico (11/5/22)

GAME-BY-0	AME PU	INTING	;		
2022	No.	Yds	Avg	LG	120
UCONN	5	241	48.2	59	1
at ALA	10	383	38.3	60	4
WSU	7	320	45.7	58	5
UNLV	2	81	40.5	42	1
at BYU	4	151	37.8	52	2
AFA	2	85	42.5	44	0
at CSU	5	236	47.2	59	1
at WYO	8	405	50.6	59	3
UNM	6	267	44.5	58	1
at UH	6	263	43.8	54	2
SJSU	2	84	42.0	47	0
at BSU	5	202	40.4	47	3
vs. MEM	0	0	0.0	0	0
2021	No.	Yds	Avg	LG	120
at WSU	3	120	40.0	42	1
UND	3	122	40.7	52	2
at AFA	3	137	45.7	48	0
BSU	5	238	47.6	54	2
BYU	4	176	44.0	47	0
at UNLV	2	79	39.5	40	0
CSU	6	259	43.2	46	3
UH	2	71	35.5	37	2
at NMSU	2	104	52.0	53	0
at SJSU	4	143	35.8	46	2
WYO	5	219	43.8	51	3
at UNM	6	264	44.0	52	2
at SDSU	4	156	39.0	45	0
vs. OSU	4	164	41.0	51	2
2020	No.	Yds	Avg	LG	120
at BSU	7	240	34.3	39	1
SDSU	7	285	40.7	56	3
at NEV	10	425	42.5	52	5
FS	8	339	42.4	63	3
at WYO	0	0	0.0	0	0
UNM	2	85	42.5	47	2
AFA	3	133	44.3	46	3
at CSU	0	0	0.0	0	0



G/GS

5/4

5/3

Year

2020

2021

69 - FALEPULE ALO OL • 6-2 • 285 • JR-1L Salt Lake City, Utah (West HS)

Grd

NA NA

78 NA

Tch

Eff.

NA

NA

Ass. KD

NA 9.5

NA 7.0

CAREER STATS - OFFENSIVE LINE Snp

185

238

2022	11/0	520	81	NA	NA	NA	22.0
TOTAL	21/7	943	80	NA	NA	NA	38.5
GAME-	BY-GA	ME O	FFEN	SIVE	LINE	-	
2022	G/GS	Snp	Grd	Tch	Eff.	Ass.	KD
UCONN	1/0	53	80	NA	NA	NA	3.0
at ALA	1/0	46	NA	NA	NA	NA	3.0
WSU	1/0	50	81	NA	NA	NA	3.0
UNLV	1/0	52	83	NA	NA	NA	1.0
at BYU	1/0	50	80	NA	NA	NA	2.0
AFA	1/0	45	NA	NA	NA	NA	2.0
at CSU	1/0	54	88	NA	NA	NA	4.0
at WYO	0/0	0	NA	NA	NA	NA	0.0
UNM	1/0	47	NA	NA	NA	NA	0.0
at UH	1/0	33	NA	NA	NA	NA	1.0
SISH	1/0	33	NΔ	NΔ	NΔ	NΔ	3.0

at BSU	1/0	57	NA	NA	NA	NA	0.0
vs. MEM	0/0	0	NA	NA	NA	NA	0
2021	G/GS	Snp	Grd	Tch	Eff.	Ass.	KD
at WSU	1/0	NA	NA	NA	NA	NA	NA
UND	1/0	NA	NA	NA	NA	NA	NA
at AFA	1/1	NA	NA	NA	NA	NA	NA
BSU	1/1	NA	NA	NA	NA	NA	NA
BYU	1/1	NA	NA	NA	NA	NA	NA
at UNLV	0/0	0	NA	NA	NA	NA	0
CSU	0/0	0	NA	NA	NA	NA	0
UH	0/0	0	NA	NA	NA	NA	0
at NMSU	0/0	0	NA	NA	NA	NA	0
at SJSU	0/0	0	NA	NA	NA	NA	0
WYO	0/0	0	NA	NA	NA	NA	0
at UNM	0/0	0	NA	NA	NA	NA	0
at SDSU	0/0	0	NA	NA	NA	NA	0
vs. OSU	0/0	0	NA	NA	NA	NA	0
2020	G/GS	Snp	Grd	Tch	Eff.	Ass.	KD
at BSU	0/0	0	NA	NA	NA	NA	0
SDSU	1/0	2	NA	NA	NA	NA	1
at NEV	1/1	63	NA	NA	NA	NA	1
FS	1/1	NA	NA	NA	NA	NA	NA
at WYO	0/0	0	NA	NA	NA	NA	0
UNM	1/1	60	NA	NA	NA	NA	3.5
AFA	1/1	60	NA	NA	NA	NA	3
at CSU	0/0	0	NA	NA	NA	NA	0



72 - ALFRED EDWARDS OL • 6-7 • 325 • G-SR-4L Redlands, California (Redlands Senior HS)

CARE	ER ST	ATS - C	FFEN	ISIVE	LIN	E	
Year	G/GS	Snp	Grd	Tch	Eff.	Ass.	KD
2018	12/11	662	NA	NA	NA	NA	10.0
2019	12/12	843	NA	NA	NA	NA	7.0
2020	6/6	275	NA	NA	NA	NA	1.0
2021	13/13	830	88	NA	NA	NA	12.0
2022	11/10	804	87	NA	NA	NA	11.0
TOTAL	54/52	3,414	88	NA	NA	NA	41.0

GAME-	BY-GA	ME O	FFEN	SIVE	LINE		_
2022	G/GS	Snp	Grd	Tch	Eff.	Ass.	KD
UCONN	1/1	86	84	NA	NA	NA	1.0
at ALA	1/1	53	88	NA	NA	NA	0.0
WSU	1/1	80	86	NA	NA	NA	3.0
UNLV	1/1	78	87	NA	NA	NA	1.0
at BYU	0/0	0	0	0	0	0	0.0
AFA	1/0	31	94	NA	NA	NA	2.0
at CSU	1/1	87	84	NA	NA	NA	1.0
at WYO	1/1	63	NA	NA	NA	NA	0.0
UNM	1/1	78	87	NA	NA	NA	0.0
at UH	1/1	70	90	NA	NA	NA	2.0
SJSU	1/1	88	88	NA	NA	NA	1.0
at BSU	1/1	90	NA	NA	NA	NA	0.0
vs. MEM	0/0	0	0	NA	NA	NA	0
2021	G/GS	Snp	Grd	Tch	Eff.	Ass.	KD
at WSU	1/1	NA	NA	NA	NA	NA	NA
UND	1/1	NA	NA	NA	NA	NA	NA
at AFA	1/1	NA	NA	NA	NA	NA	NA
BSU	1/1	NA	NA	NA	NA	NA	NA
BYU	1/1	NA	NA	NA	NA	NA	NA
at UNLV	1/1	NA	NA	NA	NA	NA	NA
CSU	1/1	NA	NA	NA	NA	NA	NA
UH	1/1	NA	NA	NA	NA	NA	NA
at NMSU	0/0	0	NA	NA	NA	NA	0
at SJSU	1/1	NA	NA	NA	NA	NA	NA
WYO	1/1	NA	NA	NA	NA	NA	NA
at UNM	1/1	NA	NA	NA	NA	NA	NA
at SDSU	1/1	NA	NA	NA	NA	NA	NA
vs. OSU	1/1	NA	NA	NA	NA	NA	NA





2020	G/GS	Snp	Grd	Tch	Eff.	Ass.	KD
at BSU	1/1	64	NA	NA	NA	NA	0
SDSU	1/1	56	NA	NA	NA	NA	0
at NEV	1/1	62	NA	NA	NA	NA	0
FS	1/1	NA	NA	NA	NA	NA	NA
at WYO	0/0	0	NA	NA	NA	NA	0
UNM	1/1	59	NA	NA	NA	NA	0
AFA	1/1	34	NA	NA	NA	NA	1
at CSU	0/0	0	NA	NA	NA	NA	0
2019	G/GS	Snp	Grd	Tch	Eff.	Ass.	KD
at WF	1/1	81	NA	NA	NA	NA	1.0
SB	0/0	0	NA	NA	NA	NA	0
at SDSU	1/1	71	NA	NA	NA	NA	0
CSU	1/1	56	NA	NA	NA	NA	0
at LSU	1/1	54	NA	NA	NA	NA	0
NEV	1/1	70	NA	NA	NA	NA	3.0
at AFA	1/1	37	NA	NA	NA	NA	0
BYU	1/1	85	NA	NA	NA	NA	0
at FS	1/1	78	NA	NA	NA	NA	0
WYO	1/1	85	NA	NA	NA	NA	1.0
BSU	1/1	70	NA	NA	NA	NA	0
at UNM	1/1	77	NA	NA	NA	NA	1.0
vs. KSU	1/1	79	NA	NA	NA	NA	0
2018	G/GS	Snp	Grd	Tch	Eff.	Ass.	KD
at MSU	1/1	68	NA	NA	NA	NA	2.0
NMSU	1/1	51	NA	NA	NA	NA	1.0
TTU	1/1	50	NA	NA	NA	NA	0
AFA	1/1	64	NA	NA	NA	NA	1.0
at BYU	1/1	4	NA	NA	NA	NA	0
UNLV	0/0	0	NA	NA	NA	NA	0
at WYO	1/0	40	NA	NA	NA	NA	1.0
UNM	1/1	58	NA	NA	NA	NA	1.0
at UH	1/1	61	NA	NA	NA	NA	0
SJSU	1/1	73	NA	NA	NA	NA	3.0
at CSU	1/1	54	NA	NA	NA	NA	1.0
at BSU	1/1	69	NA	NA	NA	NA	1.0
vs. UNT	1/1	70	NA	NA	NA	NA	1.0



73 - ELIA MIGAO OL • 6-2 • 330 • FR-RS Temecula, California (Chaparral HS)

CAREER STATS - OFFENSIVE LINE

Year	G/GS	Snp	Grd	Tch	Eff.	Ass.	KD
2022	11/0	0	NA	NA	NA	NA	0
GAME	-BY-GA	ME O	EEEN	SIVE	LINE		
2022	G/GS	Snp	Grd	Tch	Eff.	Ass.	KD
UCONN	1/0	NA	NA	NA	NA	NA	0
at ALA	0/0	NA	NA	NA	NA	NA	0
WSU	1/0	NA	NA	NA	NA	NA	0
UNLV	1/0	NA	NA	NA	NA	NA	0
at BYU	1/0	NA	NA	NA	NA	NA	0
AFA	1/0	NA	NA	NA	NA	NA	0
at CSU	1/0	NA	NA	NA	NA	NA	0
at WYO	1/0	NA	NA	NA	NA	NA	0
UNM	1/0	NA	NA	NA	NA	NA	0
at UH	1/0	NA	NA	NA	NA	NA	0
SJSU	1/0	NA	NA	NA	NA	NA	0
at BSU	1/0	NA	NA	NA	NA	NA	0
vs. MEM	0/0	0	0	NA	NA	NA	0



74 - CHANDLER DOLPHIN OL • 6-3 • 310 • G-SR-2L Sandy, Utah (Alta HS)

CAREER STATS - OFFENSIVE LINE											
Year	G/GS	Snp	Grd	Tch	Eff.	Ass.	KD				
2018	4/0	26	NA	NA	NA	NA	2.0				
2019	1/0	17	NA	NA	NA	NA	0				
2020	2/0	NA	NA	NA	NA	NA	0				
2021	12/11	819	82	NA	NA	NA	31.0				
2022	12/12	908	87	NA	NA	NA	29.0				
TOTAL	31/23	1,770	85	NA	NA	NA	62.0				

2021	12/11	819	82	NA	NA	NA	31.0
2022	12/12	908	87	NA	NA	NA	29.0
TOTAL	31/23	1,770	85	NA	NA	NA	62.0
GAME-	BY-GA	ME O	FFEN	SIVE	LINE		
2022	G/GS	Snp	Grd	Tch	Eff.	Ass.	KD
UCONN	1/1	72	90	NA	NA	NA	6.0
at ALA	1/1	53	83	NA	NA	NA	2.0
WSU	1/1	74	82	NA	NA	NA	3.0
UNLV	1/1	78	90	NA	NA	NA	5.0
at BYU	1/1	89	91	NA	NA	NA	4.0
AFA	1/1	65	81	NA	NA	NA	1.0
at CSU	1/1	87	NA	NA	NA	NA	1.0
at WYO	1/1	63	NA	NA	NA	NA	0.0
UNM	1/1	78	98	NA	NA	NA	3.0
at UH	1/1	71	87	NA	NA	NA	2.0
SJSU	1/1	88	94	NA	NA	NA	2.0
at BSU	1/1	90	NA	NA	NA	NA	0.0
vs. MEM	0/0	0	NA	NA	NA	NA	0
2021	G/GS	Snp	Grd	Tch	Eff.	Ass.	KD
at WSU	1/1	NA	NA	NA	NA	NA	NA
UND	1/1	NA	NA	NA	NA	NA	NA
at AFA	0/0	0	NA	NA	NA	NA	0
BSU	1/0	NA	NA	NA	NA	NA	NA
BYU	0/0	0	NA	NA	NA	NA	0
at UNLV	1/1	NA	NA	NA	NA	NA	NA
CSU	1/1	NA	NA	NA	NA	NA	NA
UH	1/1	NA	NA	NA	NA	NA	NA
at NMSU	1/1	NA	NA	NA	NA	NA	NA
at SJSU	1/1	NA	NA	NA	NA	NA	NA
WYO	1/1	NA	NA	NA	NA	NA	NA
at UNM	1/1	NA	NA	NA	NA	NA	NA
at SDSU	1/1	NA	NA	NA	NA	NA	NA
vs. OSU	1/1	NA	NA	NA	NA	NA	NA
2020	G/GS	Snp	Grd	Tch	Eff.	Ass.	KD
at BSU	0/0	0	NA	NA	NA	NA	0
SDSU	0/0	0	NA	NA	NA	NA	0
at NEV	0/0	0	NA	NA	NA	NA	0
FS	0/0	0	NA	NA	NA	NA	0
at WYO	0/0	0	NA	NA	NA	NA	0
UNM	1/0	NA	NA	NA	NA	NA	NA
AFA	1/0	NA	NA	NA	NA	NA	NA
at CSU	0/0	0	NA	NA	NA	NA	0
2019	G/GS	Snp	Grd	Tch	Eff.	Ass.	KD
at WF	0/0	0	NA	NA	NA	NA	0
SB	1/0	17	NA	NA	NA	NA	0
at SDSU	0/0	0	NA	NA	NA	NA	0
CSU	0/0	0	NA	NA	NA	NA	0
at LSU	0/0	0	NA	NA	NA	NA	0
NEV	0/0	0	NA	NA	NA	NA	0
at AFA	0/0	0	NA	NA	NA	NA	0
BYU	0/0	0	NA	NA	NA	NA	0
at FS	0/0	0	NA	NA	NA	NA	0
WYO	0/0	0	NA	NA	NA	NA	0
BSU	0/0	0	NA	NA	NA	NA	0
at UNM	0/0	0	NA	NA	NA	NA	0
vs. KSU	0/0	0	NA	NA	NA	NA	0
2018	G/GS	Snp	Grd	Tch	Eff.	Ass.	KD
at MSU	0/0	0	NA	NA	NA	NA	0
NMSU	0/0	0	NA	NA	NA	NA	0
TTU	1/0	8	NA	NA	NA	NA	2.0

AFA	0/0	0	NA	NA	NA	NA	0
at BYU	0/0	0	NA	NA	NA	NA	0
UNLV	1/0	11	NA	NA	NA	NA	0
at WYO	0/0	0	NA	NA	NA	NA	0
UNM	1/0	4	NA	NA	NA	NA	0
at UH	0/0	0	NA	NA	NA	NA	0
SJSU	1/0	6	NA	NA	NA	NA	0
at CSU	0/0	0	NA	NA	NA	NA	0
at BSU	0/0	0	NA	NA	NA	NA	0
vs. UNT	0/0	0	NA	NA	NA	NA	0



Year

76 - JACKSON OWENS OL • 6-5 • 325 • JR-1L Sandy, Utah (East HS)

G/GS Snp Grd Tch Eff. Ass. KD

2020	2019	3/0	65	NA	NA	NA	NA	1
2022		4/0	NA	NA	NA	NA	NA	0
TOTAL 10/0 65 NA		3/0	NA	NA	NA	NA	NA	0
CAIME-BY-GAME OFFENSIVE LINE 2022 G/GS Snp Grd Tch Eff. Ass. KD UCONN 0/0 0 0 0 0 0 0 0 0	2022	0/0	NA	NA	NA	NA	NA	0
2022 G/GS Snp Grd Tch Eff. Ass. KD UCONN 0/0 0 0 0 0 0 0 0 WSU 0/0 0 0 0 0 0 0 0 UNLV 0/0 0 0 0 0 0 0 0 AFA 0/0 0	TOTAL	10/0	65	NA	NA	NA	NA	1
UCONN 0/0 0 </td <td>GAME-E</td> <td>BY-GA</td> <td>ME O</td> <td>FFEN</td> <td>SIVE</td> <td>LINE</td> <td></td> <td></td>	GAME-E	BY-GA	ME O	FFEN	SIVE	LINE		
at ALA 0/0 0<	2022	G/GS	Snp	Grd	Tch	Eff.	Ass.	KD
WSU	UCONN	0/0	0	0	0	0	0	0
UNLV	at ALA	0/0	0	0	0	0	0	0
at BYU 0/0 0<	WSU	0/0	0	0	0	0	0	0
AFA 0/0 0 <td>UNLV</td> <td>0/0</td> <td>0</td> <td>0</td> <td>0</td> <td>0</td> <td>0</td> <td>0</td>	UNLV	0/0	0	0	0	0	0	0
at CSU 0/0 0<	at BYU	0/0	0	0	0	0	0	0
at WYO 0/0 0<		0/0	0	0	0	0	0	0
UNM 0/0 0 0 0 0 0 0 0 at UH 0/0 0 0 0 0 0 0 0 SJSU 0/0 0 0 0 0 0 0 0 at BSU 0/0 0 0 0 0 0 0 0 2021 G/GS Snp Grd Tch Eff. Ass. KD at WSU 0/0 0 NA NA NA NA NA 0 UND 0/0 0 NA NA NA NA NA 0 at WSU 0/0 0 NA NA NA NA NA 0 at AFA 1/0 NA NA NA NA NA NA 0 at UNLV 0/0 0 NA NA NA NA NA 0 CSU 0/0 <td< td=""><td>at CSU</td><td>0/0</td><td>0</td><td>0</td><td>0</td><td>0</td><td>0</td><td>0</td></td<>	at CSU	0/0	0	0	0	0	0	0
at UH 0/0 0 </td <td>at WYO</td> <td>0/0</td> <td>0</td> <td>0</td> <td>0</td> <td>0</td> <td>0</td> <td>0</td>	at WYO	0/0	0	0	0	0	0	0
SJSU 0/0 0 <td>UNM</td> <td>0/0</td> <td>0</td> <td>0</td> <td>0</td> <td>0</td> <td>0</td> <td>0</td>	UNM	0/0	0	0	0	0	0	0
at BSU 0/0 0<		0/0	0	0	0	0	0	0
VS. MEM 0/0 0 0 0 0 0 0 2021 G/GS Snp Grd Tch Eff. Ass. KD at WSU 0/0 0 NA NA NA NA 0 UND 0/0 0 NA NA NA NA 0 at AFA 1/0 NA NA NA NA NA NA BYU 0/0 0 NA NA NA NA NA 0 at UNLV 0/0 0 NA NA NA NA NA 0 cSU 0/0 0 NA NA NA NA 0 at UNLV 0/0 0 NA NA NA NA 0 at MSU 0/0 0 NA NA NA NA NA 0 at UNH 0/0 0 NA NA NA NA <td< td=""><td>SJSU</td><td>0/0</td><td>0</td><td>0</td><td>0</td><td>0</td><td>0</td><td>0</td></td<>	SJSU	0/0	0	0	0	0	0	0
2021 G/GS Snp Grd Tch Eff. Ass. KD at WSU 0/0 0 NA NA NA NA NA O UND 0/0 0 NA NA NA NA NA O at AFA 1/0 NA NA NA NA NA NA NA BYU 0/0 0 NA NA NA NA NA O at UNLV 0/0 0 NA NA NA NA NA O CSU 0/0 0 NA NA NA NA O UH 0/0 0 NA NA NA NA O at NMSU 0/0 0 NA NA NA NA NA WYO 0/0 0 NA NA NA NA NA at SJSU 1/0 NA NA NA <td< td=""><td>at BSU</td><td>0/0</td><td>0</td><td>0</td><td>0</td><td>0</td><td>0</td><td>0</td></td<>	at BSU	0/0	0	0	0	0	0	0
at WSU 0/0 0 NA NA NA NA O UND 0/0 0 NA NA NA NA NA NA O at AFA 1/0 NA <	vs. MEM	0/0	0	0	0	0	0	0
at WSU 0/0 0 NA NA NA NA O UND 0/0 0 NA NA NA NA NA NA O at AFA 1/0 NA <	2021	G/GS	Snp	Grd	Tch	Eff.	Ass.	KD
at AFA 1/0 NA NA <t< td=""><td>at WSU</td><td>0/0</td><td></td><td>NA</td><td>NA</td><td>NA</td><td>NA</td><td>0</td></t<>	at WSU	0/0		NA	NA	NA	NA	0
BSU 0/0 0 NA NA NA NA NA 0 0 BYU 0/0 0 NA NA NA NA NA 0 0 at UNLV 0/0 0 NA NA NA NA NA NA 0 0 CSU 0/0 0 NA NA NA NA NA NA 0 0 UH 0/0 0 NA NA NA NA NA 0 0 at NMSU 0/0 0 NA NA NA NA NA NA 0 at SJSU 1/0 NA	UND	0/0	0	NA	NA	NA	NA	0
BYU 0/0 0 NA NA NA NA NA 0 at NBU 0/0 0 NA	at AFA	1/0	NA	NA	NA	NA	NA	NA
at UNLV 0/0 0 NA NA NA NA O CSU 0/0 0 NA NA NA NA NA 0 UH 0/0 0 NA NA NA NA NA 0 at NMSU 0/0 0 NA NA <t< td=""><td>BSU</td><td>0/0</td><td>0</td><td>NA</td><td>NA</td><td>NA</td><td>NA</td><td>0</td></t<>	BSU	0/0	0	NA	NA	NA	NA	0
CSU 0/0 0 NA NA NA NA NA O UH 0/0 0 NA NA NA NA NA 0 at NMSU 0/0 0 NA NA NA NA NA 0 at SJSU 1/0 NA <	BYU	0/0	0	NA	NA	NA	NA	0
UH 0/0 0 NA NA NA NA NA 0 at NMSU 0/0 0 NA NA NA NA NA 0 at SJSU 1/0 NA NA NA NA NA NA NA WYO 0/0 0 NA NA NA NA NA NA WYO 0/0 0 NA	at UNLV	0/0	0	NA	NA	NA	NA	0
at NMSU 0/0 0 NA NA NA NA NA 0 at SJSU 1/0 NA	CSU	0/0	0	NA	NA	NA	NA	0
at SJSU 1/0 NA <	UH	0/0	0	NA	NA	NA	NA	0
WYO 0/0 0 NA	at NMSU	0/0		NA	NA	NA	NA	0
at UNM 1/0 NA NA <t< td=""><td>at SJSU</td><td>1/0</td><td>NA</td><td>NA</td><td>NA</td><td>NA</td><td>NA</td><td>NA</td></t<>	at SJSU	1/0	NA	NA	NA	NA	NA	NA
at SDSU 0/0 0 NA NA NA NA O 2020 G/GS Snp Grd Tch Eff. Ass. KD at BSU 0/0 0 NA NA NA NA 0 SDSU 0/0 0 NA NA NA NA NA 0 at NEV 1/0 NA NA<	WYO	0/0	0	NA	NA	NA	NA	0
2020 G/GS Snp Grd Tch Eff. Ass. KD at BSU 0/0 0 NA NA NA NA 0 SDSU 0/0 0 NA NA NA NA NA 0 at NEV 1/0 NA NA NA NA NA NA FS 1/0 NA NA NA NA NA NA at WYO 0/0 0 NA NA NA NA NA AFA 1/0 NA NA NA NA NA NA AFA 1/0 NA NA NA NA NA NA AFA 1/0 NA NA NA NA NA NA at CSU 0/0 0 NA NA NA NA NA SB 1/0 17 NA NA NA NA NA <t< td=""><td>at UNM</td><td>1/0</td><td>NA</td><td>NA</td><td>NA</td><td>NA</td><td>NA</td><td>NA</td></t<>	at UNM	1/0	NA	NA	NA	NA	NA	NA
at BSU 0/0 0 NA NA NA NA 0 SDSU 0/0 0 NA NA NA NA NA 0 at NEV 1/0 NA	at SDSU	0/0	0	NA	NA	NA	NA	0
SDSU 0/0 0 NA NA NA NA O at NEV 1/0 NA NA <t< td=""><td>2020</td><td>G/GS</td><td>Snp</td><td>Grd</td><td>Tch</td><td>Eff.</td><td>Ass.</td><td>KD</td></t<>	2020	G/GS	Snp	Grd	Tch	Eff.	Ass.	KD
at NEV 1/0 NA NA <t< td=""><td>at BSU</td><td>0/0</td><td>0</td><td>NA</td><td>NA</td><td>NA</td><td>NA</td><td>0</td></t<>	at BSU	0/0	0	NA	NA	NA	NA	0
FS 1/0 NA NA NA NA NA NA NA NA A NA NA A NA	SDSU	0/0	0	NA	NA	NA	NA	0
at WYO 0/0 0 NA NA NA NA 0 UNM 1/0 NA NA <td< td=""><td>at NEV</td><td>1/0</td><td>NA</td><td>NA</td><td>NA</td><td>NA</td><td>NA</td><td>NA</td></td<>	at NEV	1/0	NA	NA	NA	NA	NA	NA
UNM 1/0 NA O 2019 G/GS Snp Grd Tch Eff. Ass. KD at WF 0/0 0 NA NA NA NA NA 0 SB 1/0 17 NA NA NA NA NA 1 at SDSU 0/0 0 NA NA NA NA NA 0 CSU 0/0 0 NA NA NA NA NA 0 NEV 0/0 0 NA NA NA NA NA 0 at AFA 0/0	FS	1/0	NA	NA	NA	NA	NA	NA
AFA 1/0 NA N	at WYO	0/0	0	NA	NA	NA	NA	0
at CSU 0/0 0 NA NA NA NA 0 2019 G/GS Snp Grd Tch Eff. Ass. KD at WF 0/0 0 NA NA NA NA 0 SB 1/0 17 NA NA NA NA 1 at SDSU 0/0 0 NA NA NA NA 0 CSU 0/0 0 NA NA NA NA 0 at LSU 0/0 0 NA NA NA NA 0 NEV 0/0 0 NA NA NA NA 0 at AFA 0/0 0 NA NA NA NA 0 BYU 0/0 0 NA NA NA NA 0	UNM	1/0	NA	NA	NA	NA	NA	NA
2019 G/GS Snp Grd Tch Eff. Ass. KD at WF 0/0 0 NA NA NA NA O SB 1/0 17 NA NA NA NA 1 at SDSU 0/0 0 NA NA NA NA 0 CSU 0/0 0 NA NA NA NA NA 0 at LSU 0/0 0 NA NA NA NA NA 0 NEV 0/0 0 NA NA NA NA 0 at AFA 0/0 0 NA NA NA NA NA BYU 0/0 0 NA NA NA NA NA	AFA	1/0	NA	NA	NA	NA	NA	NA
at WF 0/0 0 NA NA NA NA 0 SB 1/0 17 NA NA NA NA 1 at SDSU 0/0 0 NA NA NA NA 0 CSU 0/0 0 NA NA NA NA 0 at LSU 0/0 0 NA NA NA NA 0 NEV 0/0 0 NA NA NA NA 0 at AFA 0/0 0 NA NA NA NA 0 BYU 0/0 0 NA NA NA NA 0	at CSU	0/0	0	NA	NA	NA	NA	0
at WF 0/0 0 NA NA NA NA 0 SB 1/0 17 NA NA NA NA 1 at SDSU 0/0 0 NA NA NA NA 0 CSU 0/0 0 NA NA NA NA 0 at LSU 0/0 0 NA NA NA NA 0 NEV 0/0 0 NA NA NA NA 0 at AFA 0/0 0 NA NA NA NA 0 BYU 0/0 0 NA NA NA NA 0	2019	G/GS	Snp	Grd	Tch	Eff.	Ass.	KD
SB 1/0 17 NA NA NA NA 1 at SDSU 0/0 0 NA NA NA NA 0 CSU 0/0 0 NA NA NA NA 0 at LSU 0/0 0 NA NA NA NA 0 NEV 0/0 0 NA NA NA NA 0 at AFA 0/0 0 NA NA NA NA 0 BYU 0/0 0 NA NA NA NA 0	at WF	0/0		NA	NA	NA		0
CSU 0/0 0 NA NA NA NA 0 at LSU 0/0 0 NA NA NA NA 0 NA NA NA NA NA 0 NEV 0/0 0 NA NA NA NA NA 0 at AFA 0/0 0 NA NA NA NA NA 0 BYU 0/0 0 NA NA NA NA NA 0								
CSU 0/0 0 NA NA NA NA 0 at LSU 0/0 0 NA NA NA NA 0 NEV 0/0 0 NA NA NA NA 0 at AFA 0/0 0 NA NA NA NA 0 BYU 0/0 0 NA NA NA NA 0	at SDSU	0/0	0	NA	NA	NA	NA	0
NEV 0/0 0 NA NA NA NA 0 at AFA 0/0 0 NA NA NA NA 0 BYU 0/0 0 NA NA NA NA NA	CSU	0/0	0		NA	NA		0
at AFA 0/0 0 NA NA NA NA 0 BYU 0/0 0 NA NA NA NA 0	at LSU	0/0	0	NA	NA	NA	NA	0
BYU 0/0 0 NA NA NA NA 0	NEV	0/0	0	NA	NA	NA	NA	0
	at AFA	0/0	0	NA	NA	NA	NA	0
at FS 0/0 0 NA NA NA NA 0	BYU	0/0	0	NA	NA	NA	NA	0
	at FS	0/0	0	NA	NA	NA	NA	0



WYO	0/0	0	NA	NA	NA	NA	0
BSU	1/0	13	NA	NA	NA	NA	0
at UNM	0/0	0	NA	NA	NA	NA	0
vs. KSU	1/0	35	NA	NA	NA	NA	0



Year

G/GS

77 - CALVIN KNAPP OL • 6-4 • 280 • JR-1L Jackson, Wisconsin (Germantown HS) (Iowa Western CC)

Snp Grd Tch Eff. Ass. KD

2021	12/0	NA	NA	NA	NA	NA	NA
2022	12/0	9	87	NA	NA	NA	0.0
TOTAL	24/0	9	87	NA	NA	NA	0.0
GAME-I							
2022	G/GS	Snp	Grd	Tch	Eff.	Ass.	KD
UCONN	1/0	NA	NA	NA	NA	NA	0
at ALA	1/0	8	87	NA	NA	NA	0
WSU	1/0	NA	NA	NA	NA	NA	0
UNLV	1/0	NA	NA	NA	NA	NA	0
at BYU	1/0	NA	NA	NA	NA	NA	0
AFA	1/0	NA	NA	NA	NA	NA	0
at CSU	1/0	NA	NA	NA	NA	NA	0
at WYO	1/0	NA	NA	NA	NA	NA	0
UNM	1/0	NA	NA	NA	NA	NA	0
at UH	1/0	1	NA	NA	NA	NA	0
SJSU	1/0	0	NA	NA	NA	NA	0
at BSU	1/0	0	NA	NA	NA	NA	0
vs. MEM	0/0	0	0	0	0	0	0
2021	G/GS	Snp	Grd	Tch	Eff.	Ass.	KD
at WSU	0/0	0	NA	NA	NA	NA	0
UND	0/0	0	NA	NA	NA	NA	0
at AFA	1/0	NA	NA	NA	NA	NA	NA
BSU	1/0	NA	NA	NA	NA	NA	NA
BYU	1/0	NA	NA	NA	NA	NA	NA
at UNLV	1/0	NA	NA	NA	NA	NA	NA
CSU	1/0	NA	NA	NA	NA	NA	NA
UH	1/0	NA	NA	NA	NA	NA	NA
at NMSU	1/0	NA	NA	NA	NA	NA	NA
at SJSU	1/0	NA	NA	NA	NA	NA	NA
WYO	1/0	NA	NA	NA	NA	NA	NA
at UNM	1/0	NA	NA	NA	NA	NA	NA
at SDSU	1/0	NA	NA	NA	NA	NA	NA
0011	4 /0	B I A	BIA	N I A	N I A	B I A	N I A



vs. OSU

78 - JACOB SOUTH OL • 6-6 • 290 • G-SR-3L Anacortes, Washington (Anacortes HS)

1/0 NA NA NA NA NA

CAREER STATS- OFFENSIVE LINE											
Year	G/GS	Snp	Grd	Tch	Eff.	Ass.	KD				
2018	2/0	37	NA	NA	NA	NA	1.0				
2019	10/3	210	NA	NA	NA	NA	2.0				
2020	4/4	248	NA	NA	NA	NA	11.0				
2021	7/7	512	91	NA	NA	NA	15.0				
2022	11/10	642	89	NA	NA	NA	12.0				
TOTAL	34/24	1,649	90	NA	NA	NA	41.0				

GAME-	BY-GA	ME O	FFEN	SIVE	LINE	₹	
2022	G/GS	Snp	Grd	Tch	Eff.	Ass.	KD
UCONN	1/1	60	97	NA	NA	NA	6.0
at ALA	1/1	34	NA	NA	NA	NA	0.0
WSU	1/0	24	95	NA	NA	NA	0.0
UNLV	1/1	53	89	NA	NA	NA	1.0
at BYU	1/1	87	94	NA	NA	NA	3.0
AFA	1/1	65	82	NA	NA	NA	1.0
at CSU	1/1	64	97	NA	NA	NA	1.0
at WYO	1/1	49	NA	NA	NA	NA	0.0
UNM	1/1	53	82	NA	NA	NA	0.0
at UH	0/0	0	0	0	0	0	0.0

SJSU	1/1	88	90	NA	NA	NA	0.0
at BSU	1/1	65	NA	NA	NA	NA	0.0
vs. MEM	0/0	0	0	0	0	0	0
0004		_		. .	-"		1/D
2021	G/GS	Snp	Grd	Tch	Eff.	Ass.	KD
at WSU	1/1	NA	NA	NA	NA	NA	NA
UND	1/1	NA	NA	NA	NA	NA	NA
at AFA	1/1	NA	NA	NA	NA	NA	NA
BSU	1/1	NA	NA	NA	NA	NA	NA
BYU	1/1	NA	NA NA	NA	NA	NA NA	NA
at UNLV	0/0	0		NA	NA		0
CSU	0/0	0	NA	NA	NA	NA	0
UH	0/0	0 NA	NA	NA	NA	NA	0 NA
at NMSU	1/1 1/1	NA	NA	NA NA	NA	NA NA	
at SJSU WYO		NA 0	NA	NA NA	NA		NA
at UNM	0/0 0/0	0	NA NA	NA	NA NA	NA NA	0
		0		NA		NA	0
at SDSU vs. OSU	0/0 0/0	0	NA NA	NA	NA NA	NA	0
vs. 030	0/0	U	IVA	IVA	IVA	INA	U
2020	G/GS	Snp	Grd	Tch	Eff.	Ass.	KD
at BSU	1/1	71	NA	NA	NA	NA	2
SDSU	1/1	58	NA	NA	NA	NA	1
at NEV	0/0	0	NA	NA	NA	NA	0
FS	0/0	0	NA	NA	NA	NA	0
at WYO	0/0	0	NA	NA	NA	NA	0
UNM	1/1	59	NA	NA	NA	NA	3
AFA	1/1	60	NA	NA	NA	NA	5
at CSU	0/0	0	NA	NA	NA	NA	0
2019	G/GS	Snp	Grd	Tch	Eff.	Ass.	KD
2019 at WF	G/GS 0/0	Snp 0	Grd NA	Tch NA	Eff.	Ass.	KD
at WF	0/0	0	NA	NA	NA	NA	0
at WF SB	0/0 1/0	0 17	NA NA	NA NA	NA NA	NA NA	0
at WF SB at SDSU	0/0 1/0 0/0	0 17 0	NA NA NA	NA NA NA	NA NA NA	NA NA NA	0 0
at WF SB at SDSU CSU	0/0 1/0 0/0 1/0 1/0 1/0	0 17 0 34	NA NA NA	NA NA NA NA NA	NA NA NA	NA NA NA NA NA	0 0 0
at WF SB at SDSU CSU at LSU	0/0 1/0 0/0 1/0 1/0	0 17 0 34 51	NA NA NA NA	NA NA NA NA	NA NA NA NA	NA NA NA NA	0 0 0 0
at WF SB at SDSU CSU at LSU NEV at AFA BYU	0/0 1/0 0/0 1/0 1/0 1/0 1/1 1/1	0 17 0 34 51 7 6	NA NA NA NA NA	NA NA NA NA NA NA	NA NA NA NA NA	NA NA NA NA NA	0 0 0 0 1.0
at WF SB at SDSU CSU at LSU NEV at AFA	0/0 1/0 0/0 1/0 1/0 1/0 1/1	0 17 0 34 51 7 6	NA NA NA NA NA NA NA	NA NA NA NA NA NA	NA NA NA NA NA NA	NA NA NA NA NA NA	0 0 0 1.0 0
at WF SB at SDSU CSU at LSU NEV at AFA BYU at FS WYO	0/0 1/0 0/0 1/0 1/0 1/0 1/1 1/0 1/0 1/0	0 17 0 34 51 7 6 	NA NA NA NA NA NA NA NA	NA	NA NA NA NA NA NA NA NA	NA NA NA NA NA NA NA	0 0 0 1.0 0 0 0
at WF SB at SDSU CSU at LSU NEV at AFA BYU at FS WYO BSU	0/0 1/0 0/0 1/0 1/0 1/0 1/1 1/0 1/0 1/0	0 17 0 34 51 7 6 12 83	NA NA NA NA NA NA NA NA	NA	NA NA NA NA NA NA NA NA	NA NA NA NA NA NA NA NA	0 0 0 1.0 0 0
at WF SB at SDSU CSU at LSU NEV at AFA BYU at FS WYO BSU at UNM	0/0 1/0 0/0 1/0 1/0 1/0 1/1 1/0 1/0 1/0	0 17 0 34 51 7 6 12 83 0	NA N	NA N	NA N	NA NA NA NA NA NA NA NA	0 0 0 1.0 0 0 0 0 1.0
at WF SB at SDSU CSU at LSU NEV at AFA BYU at FS WYO BSU	0/0 1/0 0/0 1/0 1/0 1/0 1/1 1/0 1/0 1/0	0 17 0 34 51 7 6 12 83	NA NA NA NA NA NA NA NA	NA	NA NA NA NA NA NA NA NA	NA NA NA NA NA NA NA NA	0 0 0 1.0 0 0 0 0 1.0
at WF SB at SDSU CSU at LSU NEV at AFA BYU at FS WYO BSU at UNM vs. KSU	0/0 1/0 0/0 1/0 1/0 1/0 1/1 1/0 1/0 1/1 0/0 1/1	0 17 0 34 51 7 6 12 83 0	NA N	NA N	NA	NA N	0 0 0 1.0 0 0 0 0 0 0 1.0 0
at WF SB at SDSU CSU at LSU NEV at AFA BYU at FS WYO BSU at UNM vs. KSU	0/0 1/0 0/0 1/0 1/0 1/0 1/0 1/0 1/1 1/0 1/0	0 17 0 34 51 7 6 12 83 0	NA N	NA N	NA N	NA N	0 0 0 0 1.0 0 0 0 0 0 0 0 0 0 0 0 0 0 0
at WF SB at SDSU CSU at LSU NEV at AFA BYU at FS WYO BSU at UNM vs. KSU 2018 at MSU	0/0 1/0 0/0 1/0 1/0 1/0 1/0 1/0 1/1 1/0 1/0	0 17 0 34 51 7 6 12 83 0 Snp	NA N	NA N	NA N	NA N	0 0 0 1.0 0 0 0 0 0 1.0 0 0 0 0 0 0 0 0
at WF SB at SDSU CSU at LSU NEV at AFA BYU at FS WYO BSU at UNM vs. KSU 2018 at MSU NMSU	0/0 1/0 0/0 1/0 1/0 1/0 1/0 1/0 1/1 1/0 1/0	0 17 0 34 51 7 6 12 83 0 Snp 0	NA N	NA N	NA N	NA N	0 0 0 1.0 0 0 0 0 1.0 0 0 0 0 0 0 0 0 0
at WF SB at SDSU CSU at LSU NEV at AFA BYU at FS WYO BSU at UNM vs. KSU 2018 at MSU	0/0 1/0 0/0 1/0 1/0 1/0 1/0 1/0 1/1 1/0 1/0	0 17 0 34 51 7 6 12 83 0 Snp 0 14 23	NA N	NA N	NA N	NA N	0 0 0 1.0 0 0 0 0 0 1.0 0 0 0 0 0 0 0 0
at WF SB at SDSU CSU at LSU NEV at AFA BYU at FS WYO BSU at UNM vs. KSU 2018 at MSU NMSU TTU	0/0 1/0 0/0 1/0 1/0 1/0 1/0 1/0 1/1 1/0 1/0	0 17 0 34 51 7 6 12 83 0 Snp 0	NA N	NA N	NA N	NA N	0 0 0 1.0 0 0 0 0 0 0 0 0 0 0 0 0 0 0 0
at WF SB at SDSU CSU at LSU NEV at AFA BYU at FS WYO BSU at UNM vs. KSU 2018 at MSU NMSU TTU AFA	0/0 1/0 0/0 1/0 1/0 1/0 1/0 1/0 1/1 1/0 1/0	0 17 0 34 51 7 6 12 83 0 Snp 0 14 23 0	NA N	NA N	NA N	NA N	0 0 0 1.0 0 0 0 0 1.0 0 0 0 0 0 0 0 0 0
at WF SB at SDSU CSU at LSU NEV at AFA BYU at FS WYO BSU at UNM vs. KSU 2018 at MSU NMSU TTU AFA at BYU	0/0 1/0 0/0 1/0 1/0 1/0 1/0 1/1 1/0 1/0	0 17 0 34 51 7 6 12 83 0 Snp 0 14 23 0	NA N	NA N	NA N	NA N	0 0 0 1.0 0 0 0 0 1.0 0 0 0 0 0 0 0 0 0
at WF SB at SDSU CSU at LSU NEV at AFA BYU at FS WYO BSU at UNM vs. KSU 2018 at MSU NMSU TTU AFA at BYU UNLV	0/0 1/0 0/0 1/0 1/0 1/0 1/0 1/0 1/1 1/0 1/0	0 17 0 34 51 7 6 12 83 0 Snp 0 14 23 0	NA N	NA N	NA N	NA N	0 0 0 0 1.0 0 0 0 0 0 0 0 0 0 0 0 0 0 0
at WF SB at SDSU CSU at LSU NEV at AFA BYU at FS WYO BSU at UNM vs. KSU 2018 at MSU NMSU TTU AFA at BYU UNLV at WYO	0/0 1/0 0/0 1/0 1/0 1/0 1/0 1/0 1/1 1/0 1/0	0 17 0 34 51 7 6 12 83 0 Snp 0 14 23 0 0	NA N	NA N	NA N	NA N	0 0 0 0 1.0 0 0 0 0 0 0 0 0 0 0 0 0 0 0
at WF SB at SDSU CSU at LSU NEV at AFA BYU at FS WYO BSU at UNM vs. KSU 2018 at MSU NMSU TTU AFA at BYU UNLV at WYO UNM	0/0 1/0 0/0 1/0 1/0 1/0 1/0 1/0 1/1 1/0 1/0	0 17 0 34 51 7 6 12 83 0 Snp 0 14 23 0 0 0	NA N	NA N	NA N	NA N	0 0 0 0 0 0 0 0 0 0 0 0 0 0 0 0 0 0 0
at WF SB at SDSU CSU at LSU NEV at AFA BYU at FS WYO BSU at UNM vs. KSU 2018 at MSU NMSU TTTU AFA at BYU UNLV at WYO UNM at UH	0/0 1/0 0/0 1/0 1/0 1/0 1/0 1/0 1/1 1/0 1/0	0 17 0 34 51 7 6 12 83 0 Snp 0 14 23 0 0 0 0	NA N	NA N	NA N	NA N	0 0 0 0 0 0 0 0 0 0 0 0 0 0 0 0 0 0 0
at WF SB at SDSU CSU at LSU NEV at AFA BYU at FS WYO BSU at UNM vs. KSU 2018 at MSU NMSU TTU AFA at BYU UNLV at WYO UNM at UH SJSU	0/0 1/0 0/0 1/0 1/0 1/0 1/0 1/0 1/1 1/0 1/0	0 17 0 34 51 7 6 12 83 0 Snp 0 14 23 0 0 0 0	NA N	NA N	NA N	NA N	0 0 0 0 0 0 0 0 0 0 0 0 0 0 0 0 0 0 0
at WF SB at SDSU CSU at LSU NEV at AFA BYU at FS WYO BSU at UNM vs. KSU 2018 at MSU NMSU TTU AFA at BYU UNLV at WYO UNM at UH SJSU at CSU	0/0 1/0 0/0 1/0 1/0 1/0 1/0 1/0 1/1 1/0 1/0	0 17 0 34 51 7 6 12 83 0 Snp 0 14 23 0 0 0 0 0	NA N	NA N	NA N	NA N	0 0 0 0 0 0 0 0 0 0 0 0 0 0 0 0 0 0 0



79 - WADE MEACHAM OL • 6-5 • 310 • SR-2L Layton, Utah (Layton HS)

CAREER STATS- OFFENSIVE LINE												
Year	G/GS	Snp	Grd	Tch	Eff.	Ass.	KD					
2018	4/0	68	NA	NA	NA	NA	0.0					
2019	1/0	15	NA	NA	NA	NA	0.0					
2020	4/0	8	NA	NA	NA	NA	0.0					
2021	14/0	139	76	NA	NA	NA	5.0					
2022	12/12	775	88	NA	NA	NA	12.0					
TOTAL	35/12	1,005	84	NA	NA	NA	17.0					

GAME-E	PVGA	ME O	EEEN	SIVE	LINE		
2022	G/GS	Snp	Grd	Tch	Eff.	Ass.	KD
UCONN	1/1	77	NA	NA	NA	NA	1.0
at ALA	1/1	46	NA	NA	NA	NA	1.0
WSU	1/1	73	85	NA	NA	NA	1.0
UNLV	1/1	55	89	NA	NA	NA	1.0
at BYU	1/1	58	85	NA	NA	NA	1.0
AFA at CSU	1/1	45	NA	NA	NA NA	NA NA	0.0
at USU at WYO	1/1	67 63	92 NA	NA NA	NA	NA	0.0
UNM	1/1	70	91	NA	NA	NA	4.0
at UH	1/1	63	NA	NA	NA	NA	2.0
SJSU	1/1	79	NA	NA	NA	NA	1.0
at BSU	1/1	79	NA	NA	NA	NA	0.0
vs. MEM	0/0	0	0	0	0	0	0
2021	G/GS	Snp	Grd	Tch	Eff.	Ass.	KD
at WSU UND	1/0 1/0	NA NA	NA NA	NA NA	NA NA	NA NA	NA NA
at AFA	1/0	NA	NA	NA	NA	NA	NA
BSU	1/0	NA	NA	NA	NA	NA	NA
BYU	1/0	NA	NA	NA	NA	NA	NA
at UNLV	1/0	NA	NA	NA	NA	NA	NA
CSU	1/0	NA	NA	NA	NA	NA	NA
UH	1/0	NA	NA	NA	NA	NA	NA
at NMSU	1/0	NA	NA	NA	NA	NA	NA
at SJSU	1/0	NA	NA	NA	NA	NA	NA
WYO	1/0	NA	NA	NA	NA	NA	NA
at UNM at SDSU	1/0	NA NA	NA NA	NA NA	NA NA	NA NA	NA NA
vs. OSU	1/0	NA	NA	NA	NA	NA	NA
2020	G/GS	Snp	Grd	Tch	Eff.	Ass.	KD
at BSU SDSU	1/0 1/0	7 1	NA NA	NA NA	NA NA	NA NA	0
at NEV	1/0	NA	NA	NA	NA	NA	NA
FS	1/0	NA	NA	NA	NA	NA	NA
at WYO	0/0	0	NA	NA	NA	NA	0
UNM	0/0	0	NA	NA	NA	NA	0
AFA	0/0	0	NA	NA	NA	NA	0
at CSU	0/0	0	NA	NA	NA	NA	0
2019	G/GS	Snp	Grd	Tch	Eff.	Ass.	KD
at WF	0/0	0	NA	NA	NA	NA	0
SB	1/0	15	NA	NA	NA	NA	0
at SDSU CSU	0/0	0	NA NA	NA NA	NA NA	NA NA	0
at LSU	0/0	0	NA	NA	NA	NA	0
NEV	0/0	0	NA	NA	NA	NA	0
at AFA	0/0	0	NA	NA	NA	NA	0
BYU	0/0	0	NA	NA	NA	NA	0
at FS	0/0	0	NA	NA	NA	NA	0
WYO	0/0	0	NA	NA	NA	NA	0
BSU	0/0	0	0	0	0	0	0
at UNM vs. KSU	0/0	0	0	0	0	0	0
				Tch			KD
2018 at MSU	G/GS 0/0	Snp 0	Grd NA	NA	Eff.	Ass.	0
NMSU	1/0	10	NA	NA	NA	NA	0
TTU	1/0	8	NA	NA	NA	NA	0
AFA	0/0	0	NA	NA	NA	NA	0
at BYU	0/0	0	NA	NA	NA	NA	0
UNLV	1/0	17	NA	NA	NA	NA	0
at WYO	0/0	0	NA	NA	NA	NA	0
UNM	1/0	33	NA	NA	NA	NA	0
at UH	0/0	0	NA	NA	NA	NA	0
SJSU at CSU	0/0	0	NA NA	NA	NA	NA NA	0
at CSU at BSU	0/0	0	NA NA	NA NA	NA NA	NA NA	0
vs. UNT	0/0	0	NA	NA	NA	NA	0
0111	0/0	U	14/1	. 17 1	. 4/ 1	14/1	U





81 - JALEN ROYALS WR • 6-0 • 190 • SO-JC Powder Springs, Georgia (Hillgrove HS)

(Georgia Military College)

CAREER STATS - RECEIVING								
Year	G/GS	Rec	Yds	Avg	TD	Long		
2022	11/1	0	0	0.0	0	0		

CAREER HIGHS - RECEIVING

GAME-BY	Y-GAME	REC	EIVIN	G		
2022	G/GS	Rec	Yds	Avg	TD	LG
UCONN	1/0	0	0	0.0	0	0
at ALA	1/0	0	0	0.0	0	0
WSU	1/0	0	0	0.0	0	0
UNLV	1/0	0	0	0.0	0	0
at BYU	1/0	0	0	0.0	0	0
AFA	0/0	0	0	0.0	0	0
at CSU	1/0	0	0	0.0	0	0
at WYO	1/0	0	0	0.0	0	0
UNM	1/0	0	0	0.0	0	0
at UH	1/0	0	0	0.0	0	0
SJSU	1/0	0	0	0.0	0	0
at BSU	1/1	0	0	0.0	0	0
vs. MEM	0/0	0	0	0.0	0	0



83 - JOSH STERZER TE • 6-3 • 235 • JR-2L Salt Lake City, Utah (Taylorsville HS)

CAREER STATS - RECEIVING								
Year	G/GS	Rec	Yds	Avg	TD	Long		
2020	2/1	0	0	0.0	0	0		
2021	13/0	4	21	5.3	0	18		
2022	10/10	9	117	13.0	1	68		
TOTAL	25/11	13	138	10.6	1	68		

CAREER HIGHS - RECEIVING

Receptions: 3, vs. two opponents Yards: 68, at Hawai'i (11/12/22) Long Catch: 68, at Hawai'i (11/12/22) TD: 1, at Hawai'i (11/12/22)

GAME-BY-GAME RECEIVING								
2022	G/GS	Rec	Yds	Avg	TD	LG		
UCONN	1/1	1	8	8.0	0	8		
at ALA	1/1	0	0	0.0	0	0		
WSU	1/1	1	1	1.0	0	1		
UNLV	0/0	0	0	0.0	0	0		
at BYU	1/1	0	0	0.0	0	0		
AFA	1/1	0	0	0.0	0	0		
at CSU	0/0	0	0	0.0	0	0		
at WYO	1/1	1	13	13.0	0	13		
UNM	1/1	1	8	8.0	0	8		
at UH	1/1	1	68	68.0	1	68		
SJSU	1/1	3	14	4.7	0	6		
at BSU	1/1	1	5	5.0	0	5		
vs. MEM	0/0	0	0	0.0	0	0		
2021		_						
202 I	G/GS	Rec	Yds	Avg	TD	LG		
at WSU	G/GS 1/0	Rec 1	Yds 0	0.0	0	LG 0		
				_				
at WSU	1/0	1	0	0.0	0	0		
at WSU UND	1/0 1/0	1	0	0.0	0	0		
at WSU UND at AFA	1/0 1/0 1/0	1 0 3	0 0 21	0.0 0.0 7.0	0 0 0	0 0 18		
at WSU UND at AFA BSU	1/0 1/0 1/0 1/0	1 0 3 0	0 0 21 0	0.0 0.0 7.0 0.0	0 0 0 0	0 0 18 0		
at WSU UND at AFA BSU BYU	1/0 1/0 1/0 1/0 1/0	1 0 3 0	0 0 21 0	0.0 0.0 7.0 0.0 0.0	0 0 0 0	0 0 18 0		
at WSU UND at AFA BSU BYU at UNLV	1/0 1/0 1/0 1/0 1/0 1/0	1 0 3 0 0	0 0 21 0 0	0.0 0.0 7.0 0.0 0.0 0.0	0 0 0 0 0	0 0 18 0 0		
at WSU UND at AFA BSU BYU at UNLV CSU	1/0 1/0 1/0 1/0 1/0 1/0 1/0	1 0 3 0 0 0	0 0 21 0 0 0	0.0 0.0 7.0 0.0 0.0 0.0 0.0	0 0 0 0 0 0	0 0 18 0 0 0		
at WSU UND at AFA BSU BYU at UNLV CSU UH	1/0 1/0 1/0 1/0 1/0 1/0 1/0 1/0	1 0 3 0 0 0	0 0 21 0 0 0	0.0 0.0 7.0 0.0 0.0 0.0 0.0 0.0	0 0 0 0 0 0	0 0 18 0 0 0 0		
at WSU UND at AFA BSU BYU at UNLV CSU UH at NMSU	1/0 1/0 1/0 1/0 1/0 1/0 1/0 1/0 1/0	1 0 3 0 0 0 0	0 0 21 0 0 0 0	0.0 0.0 7.0 0.0 0.0 0.0 0.0 0.0	0 0 0 0 0 0 0	0 0 18 0 0 0 0		

at SDSU	1/0	0	0	0.0	0	0
vs. OSU	1/0	0	0	0.0	0	0
2020	G/GS	Rec	Yds	Avg	TD	LG
at BSU	0/0	0	0	0.0	0	0
SDSU	0/0	0	0	0.0	0	0
at NEV	0/0	0	0	0.0	0	0
FS	0/0	0	0	0.0	0	0
at WYO	0/0	0	0	0.0	0	0
UNM	1/0	0	0	0.0	0	0
AFA	1/1	0	0	0.0	0	0
at CSU	0/0	0	0	0.0	0	0



84 - RYDER MACGILLIVRAY WR • 6-1 • 180 • FR-RS Provo, Utah (Provo HS)

CAREER STATS - RECEIVING								
Year	G/GS	Rec	Yds	Avg	TD	Long		
2022	8/0	0	0	0.0	0	0		

CAREER HIGHS - RECEIVING

GAME-BY	-GAME	REC	EIVIN	3		
2022	G/GS	Rec	Yds	Avg	TD	LG
UCONN	0/0	0	0	0.0	0	0
at ALA	0/0	0	0	0.0	0	0
WSU	0/0	0	0	0.0	0	0
UNLV	1/0	0	0	0.0	0	0
at BYU	0/0	0	0	0.0	0	0
AFA	1/0	0	0	0.0	0	0
at CSU	1/0	0	0	0.0	0	0
at WYO	1/0	0	0	0.0	0	0
UNM	1/0	0	0	0.0	0	0
at UH	1/0	0	0	0.0	0	0
SJSU	1/0	0	0	0.0	0	0
at BSU	1/0	0	0	0.0	0	0
vs. MEM	0/0	0	0	0.0	0	0



85 - PARKER BUCHANAN TE • 6-5 • 240 • FR-RS Brigham City, Utah (Box Elder HS)

CAREER STATS - RECEIVING								
Year	G/GS	Rec	Yds	Avg	TD	Long		
2021	4/0	0	0	0.0	0	0		
2022	5/0	2	9	4.5	0	6		
TOTAL	9/0	2	9	4.5	0	6		

CAREER HIGHS - RECEIVING

Receptions: 1, vs. two opponents Yards: 6, vs. Weber State (9/10/22) Long Catch: 6, vs. Weber State (9/10/22)

GAME-B	Y-GAME	REC	EIVIN	G		
2022	G/GS	Rec	Yds	Avg	TD	LG
UCONN	1/0	0	0	0.0	0	0
at ALA	1/0	0	0	0.0	0	0
WSU	1/0	1	6	6.0	0	6
UNLV	0/0	0	0	0.0	0	0
at BYU	0/0	0	0	0.0	0	0
AFA	1/0	0	0	0.0	0	0
at CSU	1/0	1	3	3.0	0	3
at WYO	0/0	0	0	0.0	0	0
UNM	0/0	0	0	0.0	0	0
at UH	0/0	0	0	0.0	0	0
SJSU	0/0	0	0	0.0	0	0
at BSU	0/0	0	0	0.0	0	0
vs. MEM	0/0	0	0	0.0	0	0
2021	G/GS	Rec	Yds	Avg	TD	LG
at WSU	1/0	0	0	0.0	0	0
UND	0/0	0	0	0.0	0	0

at AFA	0/0	0	0	0.0	0	0
BSU	0/0	0	0	0.0	0	0
BYU	0/0	0	0	0.0	0	0
at UNLV	0/0	0	0	0.0	0	0
CSU	0/0	0	0	0.0	0	0
UH	1/0	0	0	0.0	0	0
at NMSU	0/0	0	0	0.0	0	0
at SJSU	0/0	0	0	0.0	0	0
WYO	1/0	0	0	0.0	0	0
at UNM	1/0	0	0	0.0	0	0
at SDSU	0/0	0	0	0.0	0	0
vs. OSU	0/0	0	0	0.0	0	0



87 - BROC LANE TE • 6-4 • 240 • R-SO-1L Gilbert, Arizona (Perry HS)

CAREER STATS - RECEIVING									
Year	G/GS	Rec	Yds	Avg	TD	Long			
2020	6/0	2	9	4.5	0	5			
2021	0/0	0	0	0.0	0	0			
2022	8/0	6	39	6.5	1	16			
TOTAL	14/0	8	48	6.0	1	16			

CAREER HIGHS - RECEIVING

Receptions: 3, vs. UNLV (9/24/22) Yards: 16, at Hawai'i (11/12/22) Long Catch: 16, at Hawai'i (11/12/22) TD: 1, at Hawai'i (11/12/22)

CAREER STATS - KICKOFF RETURNS										
Year	Ret	Yds	Avg	TD	LG					
2022	5	38	7.6	1	14					

CAREER HIGHS - KICKOFF RETURNS

Returns: 4, vs. San José State (11/19/22) Yards: 24, vs. San José State (11/19/22) Long Return: 14, at Boise State (11/25/22)

GAME-BY	/.GAME	REC	=IVIN	G		
2022	G/GS	Rec	Yds	Avg	TD	LG
UCONN	0/0	0	0	0.0	0	0
at ALA	0/0	0	0	0.0	0	0
WSU	1/0	0	0	0.0	0	0
UNLV	1/0	3	14	4.7	0	8
at BYU	1/0	0	0	0.0	0	0
AFA	0/0	0	0	0.0	0	0
at CSU	0/0	0	0	0.0	0	0
at WYO	1/0	0	0	0.0	0	0
UNM	1/0	0	0	0.0	0	0
at UH	1/0	1	16	16.0	1	16
SJSU	1/0	1	7	7.0	0	7
at BSU	1/0	1	2	2.0	0	2
vs. MEM	0/0	0	0	0.0	0	0
2021	G/GS	Rec	Yds	Avg	TD	LG
at WSU	0/0	0	0	0.0	0	0
UND	0/0	0	0	0.0	0	0
at AFA	0/0	0	0	0.0	0	0
BSU	0/0	0	0	0.0	0	0
BYU	0/0	0	0	0.0	0	0
at UNLV	0/0	0	0	0.0	0	0
CSU	0/0	0	0	0.0	0	0
UH	0/0	0	0	0.0	0	0
at NMSU	0/0	0	0	0.0	0	0
at SJSU	0/0	0	0	0.0	0	0
WYO	0/0	0	0	0.0	0	0
at UNM	0/0	0	0	0.0	0	0
at SDSU	0/0	0	0	0.0	0	0
vs. OSU	0/0	0	0	0.0	0	0
2020	G/GS	Rec	Yds	Avg	TD	LG
at BSU	1/0	0	0	0.0	0	0
SDSU	1/0	2	9	4.5	0	5
at NEV	1/0	0	0	0.0	0	0



2022 UTAH STATE PLAYER STATS



FS	1/0	0	0	0.0	0	0
at WYO	0/0	0	0	0.0	0	0
UNM	1/0	0	0	0.0	0	0
AFA	1/0	0	0	0.0	0	0
at CSU	0/0	0	0	0.0	0	0



89 - ELLIOTT NIMROD
PK • 6-0 • 180 • SO-1L
Bentonville, Arkansas

(Deliterivine 110)	
(Arkansas State)	

CAREER STATS - KICKOFFS									
GP	No.	Yds	Avg	TB					
7	35	1,752	50.1	8					
14	85	4,909	57.8	31					
12	56	3,364	60.1	21					
33	176	10,025	56.9	60					
	GP 7 14 12	GP No . 7 35 14 85 12 56	GP No. Yds 7 35 1,752 14 85 4,909 12 56 3,364	GP No. Yds Avg 7 35 1,752 50.1 14 85 4,909 57.8 12 56 3,364 60.1					

CAREER HIGHS - KICKOFFS

Kickoffs: 10, vs. Georgia State (10/15/20) Avg: 65.2, vs. Hawai'i (10/30/21) Touchbacks: 7, vs. Hawaii (10/30/21)

GAME-BY-GAI	NE KIC	KOFFS	;		
2022	No	Yds	Avg	TB	OB
UCONN	6	367	61.2	2	0
at ALA	1	48	48.0	0	0
WSU	2	122	61.0	0	0
UNLV	4	193	48.2	1	1
at BYU	5	324	64.0	1	0
AFA	7	440	62.9	3	0
at CSU	4	228	57.0	2	0
at WYO	3	195	65.0	2	0
UNM	6	390	65.0	5	0
at UH	8	493	61.6	5	1
SJSU	6	342	57.0	0	2
at BSU	4	222	55.0	0	2
vs. MEM	0	0	0.0	0	0
2021	No	Yds	Avg	ТВ	ОВ
2021 at WSU	No 6	Yds 358	Avg 59.7	TB 3	OB 0
at WSU	6	358	59.7	3	0
at WSU UND	6 9 7 2	358 508	59.7 56.4	3	0
at WSU UND at AFA BSU BYU	6 9 7	358 508 423	59.7 56.4 60.4	3 2 3	0 1 0
at WSU UND at AFA BSU	6 9 7 2	358 508 423 100	59.7 56.4 60.4 50.0	3 2 3 1	0 1 0 0
at WSU UND at AFA BSU BYU	6 9 7 2 5	358 508 423 100 306	59.7 56.4 60.4 50.0 61.2	3 2 3 1 2	0 1 0 0
at WSU UND at AFA BSU BYU at UNLV	6 9 7 2 5 5	358 508 423 100 306 295	59.7 56.4 60.4 50.0 61.2 59.0	3 2 3 1 2 3	0 1 0 0 0
at WSU UND at AFA BSU BYU at UNLV CSU UH at NMSU	6 9 7 2 5 5	358 508 423 100 306 295 369	59.7 56.4 60.4 50.0 61.2 59.0 61.5	3 2 3 1 2 3 2	0 1 0 0 0 0
at WSU UND at AFA BSU BYU at UNLV CSU UH at NMSU at SJSU	6 9 7 2 5 5 6 9	358 508 423 100 306 295 369 587	59.7 56.4 60.4 50.0 61.2 59.0 61.5 65.2	3 2 3 1 2 3 2 7	0 1 0 0 0 0 0
at WSU UND at AFA BSU BYU at UNLV CSU UH at NMSU	6 9 7 2 5 5 6 9	358 508 423 100 306 295 369 587 390	59.7 56.4 60.4 50.0 61.2 59.0 61.5 65.2 65.0	3 2 3 1 2 3 2 7 6	0 1 0 0 0 0 0 0
at WSU UND at AFA BSU BYU at UNLV CSU UH at NMSU at SJSU WYO at UNM	6 9 7 2 5 5 6 9 6 8	358 508 423 100 306 295 369 587 390 442	59.7 56.4 60.4 50.0 61.2 59.0 61.5 65.2 65.0 55.3	3 2 3 1 2 3 2 7 6	0 1 0 0 0 0 0 0
at WSU UND at AFA BSU BYU at UNLV CSU UH at NMSU at SJSU WYO	6 9 7 2 5 5 6 9 6 8	358 508 423 100 306 295 369 587 390 442 241	59.7 56.4 60.4 50.0 61.2 59.0 61.5 65.2 65.0 55.3 60.2	3 2 3 1 2 3 2 7 6 0	0 1 0 0 0 0 0 0 0



90 - PHILLIP PAEA DT • 6-4 • 305 • G-SR-1L Berrien Springs, Michigan (Berrien Springs HS)

CAREER STATS - DEFENSE									
Year	G/GS L	JA-AT-TT	TFL	Sack	INT	PB	FF	FR	
2018	2/0	0-0-0	0.0-0	0.0-0	0-0	0	0	0	
2019	0/0	0-0-0	0.0-0	0.0-0	0-0	0	0	0	
2020	1/0	0-0-0	0.0-0	0.0-0	0-0	0	0	0	
2021	14/0	4-10-14	2.0-6	0.0-0	0-0	0	0	0	
2022	3/3	1-1-2	0.0-0	0.0-0	1-16	_1	0	0	
TOTAL	L 20/3	5-11-16	2.0-6	0.0-0	1-16	1	0	0	

(Michigan)

CAREER HIGHS - DEFENSE

Tackles: 4, at Air Force (9/18/21) TFL: 1.5, at San José State (11/13/21) INT: 1, vs. Weber State (9/10/22) PBU: 1, vs. UConn (8/27/22)

GAME-I	BY-C	AME I	DEFEN	ISE				
2022 G	/GS	U-A-T	TFL	Sack	INT	PB	QH	F/R
UCONN	1/1	1-0-1	0.0-0	0.0-0	0	1	0	0/0
at ALA	1/1	0-1-1	0.0-0	0.0-0	0	0	0	0/0
WSU	1/1	0-0-0	0.0-0	0.0-0	1	0	0	0/0
UNLV	0/0	0-0-0	0.0-0	0.0-0	0	0	0	0/0
at BYU	0/0	0-0-0	0.0-0	0.0-0	0	0	0	0/0
AFA	0/0	0-0-0	0.0-0	0.0-0	0	0	0	0/0
at CSU	0/0	0-0-0	0.0-0	0.0-0	0	0	0	0/0
at WYO	0/0	0-0-0	0.0-0	0.0-0	0	0	0	0/0
UNM	0/0	0-0-0	0.0-0	0.0-0	0	0	0	0/0
at UH	0/0	0-0-0	0.0-0	0.0-0	0	0	0	0/0
SJSU	0/0	0-0-0	1.0-5	0.0-0	0	0	0	0/0
at BSU	0/0	0-0-0	0.0-0	0.0-0	0	0	0	0/0
vs. MEM	0/0	0-0-0	0.0-0	0.0-0	0	0	0	0/0
2021 G	/GS	U-A-T	TFL	Sack	INT	PB	ΩН	F/R
2021 G at WSU	/ GS 1/0	U-A-T 0-0-0	TFL 0.0-0	Sack 0.0-0	INT 0	PB 0	QH 0	F/R 0/0
at WSU	1/0	0-0-0	0.0-0	0.0-0	0	0	0	0/0
at WSU UND	1/0 1/0	0-0-0	0.0-0	0.0-0 0.0-0	0	0	0	0/0
at WSU UND at AFA	1/0 1/0 1/0	0-0-0 0-0-0 1-3-4	0.0-0 0.0-0 0.0-0	0.0-0 0.0-0 0.0-0	0 0	0 0	0 0	0/0 0/0 0/0
at WSU UND at AFA BSU	1/0 1/0 1/0 1/0	0-0-0 0-0-0 1-3-4 0-1-1	0.0-0 0.0-0 0.0-0 0.0-0	0.0-0 0.0-0 0.0-0 0.0-0	0 0 0	0 0 0	0 0 0	0/0 0/0 0/0 0/0
at WSU UND at AFA BSU BYU	1/0 1/0 1/0 1/0 1/0	0-0-0 0-0-0 1-3-4 0-1-1 0-0-0	0.0-0 0.0-0 0.0-0 0.0-0 0.0-0	0.0-0 0.0-0 0.0-0 0.0-0 0.0-0	0 0 0 0	0 0 0 0	0 0 0 0	0/0 0/0 0/0 0/0 0/0
at WSU UND at AFA BSU BYU at UNLV	1/0 1/0 1/0 1/0 1/0 1/0	0-0-0 0-0-0 1-3-4 0-1-1 0-0-0 0-1-1	0.0-0 0.0-0 0.0-0 0.0-0 0.0-0 0.0-0	0.0-0 0.0-0 0.0-0 0.0-0 0.0-0	0 0 0 0	0 0 0 0 0	0 0 0 0 0	0/0 0/0 0/0 0/0 0/0 0/0
at WSU UND at AFA BSU BYU at UNLV CSU	1/0 1/0 1/0 1/0 1/0 1/0 1/0	0-0-0 0-0-0 1-3-4 0-1-1 0-0-0 0-1-1 0-2-2	0.0-0 0.0-0 0.0-0 0.0-0 0.0-0 0.0-0 0.0-0	0.0-0 0.0-0 0.0-0 0.0-0 0.0-0 0.0-0	0 0 0 0 0	0 0 0 0 0	0 0 0 0 0 0	0/0 0/0 0/0 0/0 0/0 0/0 0/0
at WSU UND at AFA BSU BYU at UNLV CSU UH	1/0 1/0 1/0 1/0 1/0 1/0 1/0 1/0	0-0-0 0-0-0 1-3-4 0-1-1 0-0-0 0-1-1 0-2-2 0-0-0	0.0-0 0.0-0 0.0-0 0.0-0 0.0-0 0.0-0 0.0-0 0.0-0	0.0-0 0.0-0 0.0-0 0.0-0 0.0-0 0.0-0 0.0-0	0 0 0 0 0 0	0 0 0 0 0 0	0 0 0 0 0 0	0/0 0/0 0/0 0/0 0/0 0/0 0/0 0/0
at WSU UND at AFA BSU BYU at UNLV CSU UH at NMSU	1/0 1/0 1/0 1/0 1/0 1/0 1/0 1/0 1/0	0-0-0 0-0-0 1-3-4 0-1-1 0-0-0 0-1-1 0-2-2 0-0-0 0-0-0	0.0-0 0.0-0 0.0-0 0.0-0 0.0-0 0.0-0 0.0-0 0.0-0	0.0-0 0.0-0 0.0-0 0.0-0 0.0-0 0.0-0 0.0-0 0.0-0	0 0 0 0 0 0 0	0 0 0 0 0 0	0 0 0 0 0 0 0	0/0 0/0 0/0 0/0 0/0 0/0 0/0 0/0 0/0
at WSU UND at AFA BSU BYU at UNLV CSU UH at NMSU at SJSU WYO at UNM	1/0 1/0 1/0 1/0 1/0 1/0 1/0 1/0 1/0 1/0	0-0-0 0-0-0 1-3-4 0-1-1 0-0-0 0-1-1 0-2-2 0-0-0 0-0-0 1-1-2	0.0-0 0.0-0 0.0-0 0.0-0 0.0-0 0.0-0 0.0-0 0.0-0 1.5-5	0.0-0 0.0-0 0.0-0 0.0-0 0.0-0 0.0-0 0.0-0 0.0-0	0 0 0 0 0 0 0 0	0 0 0 0 0 0 0	0 0 0 0 0 0 0 0	0/0 0/0 0/0 0/0 0/0 0/0 0/0 0/0 0/0
at WSU UND at AFA BSU BYU at UNLV CSU UH at NMSU at SJSU WYO	1/0 1/0 1/0 1/0 1/0 1/0 1/0 1/0 1/0 1/0	0-0-0 0-0-0 1-3-4 0-1-1 0-0-0 0-1-1 0-2-2 0-0-0 0-0-0 1-1-2 0-1-1	0.0-0 0.0-0 0.0-0 0.0-0 0.0-0 0.0-0 0.0-0 0.0-0 1.5-5 0.0-0	0.0-0 0.0-0 0.0-0 0.0-0 0.0-0 0.0-0 0.0-0 0.0-0 0.0-0	0 0 0 0 0 0 0 0	0 0 0 0 0 0 0 0	0 0 0 0 0 0 0 0	0/0 0/0 0/0 0/0 0/0 0/0 0/0 0/0 0/0 0/0



94 - TAVIAN COLEMAN DT • 6-1 • 280 • SO-JC Humble, Texas

Humble, Iexas (Humble HS) (Trinity Valley CC)

CAREER STATS - DEFENSE

 Year
 G/GS UA-AT-TT
 TFL
 Sack
 INT
 PB
 FF
 FR

 2022
 12/3
 10-13-23
 3.5-5
 1.0-1
 0-0
 0
 0
 0

CAREER HIGHS - DEFENSE

Tackles: 5, vs. Air Force (10/8/22) TFL: 1.0, vs. two opponents Sacks: 1.0, at Hawai'i (11/12/22) QBH: 1, at Hawai'i (11/12/22)

Blocked Kick: 1, vs. San José State (11/19/22)

GAME	-BY-C	SAME	DEFEI	NSE				
2022	G/GS	U-A-T	TFL	Sack	INT	PB	QH	F/R
UCONN	1/0	0-0-0	0.0-0	0.0-0	0	0	0	0/0
at ALA	1/0	2-0-2	1.0-2	0.0-0	0	0	0	0/0
WSU	1/0	0-1-1	0.5-1	0.0-0	0	0	0	0/0
UNLV	1/0	0-3-3	0.5-1	0.0-0	0	0	0	0/0
at BYU	1/0	0-0-0	0.0-0	0.0-0	0	0	0	0/0
AFA	1/1	3-2-5	0.0-0	0.0-0	0	0	0	0/0
at CSU	1/1	1-2-3	0.5-0	0.0-0	0	0	0	0/0
at WYO	1/0	1-2-3	0.0-0	0.0-0	0	0	0	0/0
UNM	1/0	0-3-3	0.0-0	0.0-0	0	0	0	0/0
at UH	1/0	2-0-2	1.0-1	1.0-1	0	0	1	0/0
SJSU	1/1	1-0-1	0.0-0	0.0-0	0	0	0	0/0
at BSU	1/0	0-0-0	0.0-0	0.0-0	0	0	0	0/0
vs. MEN	<i>I</i> 0/0	0-0-0	0.0-0	0.0-0	0	0	0	0/0



96 - POUKESI VAKAUTA DT • 6-0 • 290 • JR-1L

Euless, Texas (Trinity HS)

CAREER STATS - DEFENSE

Year	G/GS L	JA-AT-TT	TFL	Sack	INT	PB	FF	FR
2020	1/0	0-1-1	0.5-1	0.0-0	0-0	0	0	0
2021	14/0	6-5-11	4.0-13	0.5-3	0-0	0	1	2
2022	11/6	3-7-10	1.5-2	0.0-0	0-0	0	0	0
TOTAL	26/6	0-12-22	6.0-16	U E-3	0-0	٨	1	2

CAREER HIGHS - DEFENSE

GAME-BY-GAME DEFENSE

Tackles: 3, vs. two opponents TFL: 1.0, vs. three opponents Sacks: 0.5, at New Mexico State (11/6/21) FR: 1, vs. two opponents

GAME-		AIVIE	DEFER	3E				
2022 G	GS/	U-A-T	TFL	Sack	INT	PB	QH	F/R
UCONN	0/0	0-0-0	0.0-0	0.0-0	0	0	0	0/0
at ALA	1/0	0-0-0	0.0-0	0.0-0	0	0	0	0/0
WSU	1/1	0-0-0	0.0-0	0.0-0	0	0	0	0/0
UNLV	1/0	1-0-1	0.0-0	0.0-0	0	0	0	0/0
at BYU	1/1	0-1-1	0.0-0	0.0-0	0	0	0	0/0
AFA	1/0	0-1-1	0.0-0	0.0-0	0	0	0	0/0
at CSU	1/0	0-0-0	0.0-0	0.0-0	0	0	0	0/0
at WYO	1/0	0-0-0	0.0-0	0.0-0	0	0	0	0/0
UNM	1/1	0-3-3	0.0-0	0.0-0	0	0	0	0/0
at UH	1/1	1-0-1	1.0-2	0.0-0	0	0	0	0/0
SJSU	1/0	1-0-1	0.0-0	0.0-0	0	0	0	0/0
at BSU	1/1	0-0-0	0.0-0	0.0-0	0	0	0	0/0
vs. MEM	0/0	0-0-0	0.0-0	0.0-0	0	0	0	0/0
2021 G	G/GS	U-A-T	TFL	Sack	INT	РΒ	ΩН	F/R
at WSU	1/0	0-0-0	0.0-0	0.0-0	0	0	0	0/0
UND	1/0	1-1-2	1.0-3	0.0-0	0	0	0	0/0
at AFA	1/0	1-0-1	1.0-1	0.0-0	0	0	0	0/0
BSU	1/0	1-0-1	0.0-0	0.0-0	0	0	0	0/0
BYU	1/0	0-0-0	0.0-0	0.0-0	0	0	0	0/0
at UNLV	1/0	0-0-0	0.0-0	0.0-0	0	0	0	0/0
CSU	1/0	0-3-3	0.5-3	0.0-0	0	0	0	0/1
UH	1/0	0-0-0	0.0-0	0.0-0	0	0	1	0/1
at NMSU	1/0	1-1-2	0.5-3	0.5-3	0	0	0	1/0
at SJSU	1/0	0-0-0	0.0-0	0.0-0	0	0	0	0/0
WYO	1/0	0-0-0	0.0-0	0.0-0	0	0	0	0/0
at UNM	1/0	0-0-0	0.0-0	0.0-0	0	0	0	0/0
at SDSU	1/0	2-0-2	1.0-3	0.0-0	0	0	0	0/0
vs. OSU	0/0	0-0-0	0.0-0	0.0-0	0	0	0	0/0
	G/GS	U-A-T	TFL	Sack	INT		QH	F/R
at BSU	0/0	0-0-0	0.0-0	0.0-0	0	0	0	0/0
SDSU	0/0	0-0-0	0.0-0	0.0-0	0	0	0	0/0
at NEV	1/0	0-1-1	0.5-0	0.0-0	0	0	0	0/0
FS	0/0	0-0-0	0.0-0	0.0-0	0	0	0	0/0
at WYO	0/0	0-0-0	0.0-0	0.0-0	0	0	0	0/0
UNM	0/0	0-0-0	0.0-0	0.0-0	0	0	0	0/0
AFA	0/0	0-0-0	0.0-0	0.0-0	0	0	0	0/0
at CSU	0/0	0-0-0	0.0-0	0.0-0	0	0	0	0/0



99 - AURION PEOPLES DT • 6-2 • 305 • SR-SQ

Compton, California (Lancaster HS) (College of the Canyons)

CAREER STATS - DEFENSE

 Year
 G/GS UA-AT-TT
 TFL
 Sack
 INT
 PB
 FF
 FR

 2021
 0/0
 0-0-0
 0.0-0
 0.0-0
 0.0-0
 0
 0
 0
 0
 0
 0
 0
 0
 0
 0
 0
 0
 0
 0
 0
 0
 0
 0
 0
 0
 0
 0
 0
 0
 0
 0
 0
 0
 0
 0
 0
 0
 0
 0
 0
 0
 0
 0
 0
 0
 0
 0
 0
 0
 0
 0
 0
 0
 0
 0
 0
 0
 0
 0
 0
 0
 0
 0
 0
 0
 0
 0
 0
 0
 0
 0
 0
 0
 0
 0
 0
 0
 0
 0
 0
 0
 0
 0
 0
 0
 0
 0
 0
 0
 0
 0
 0
 0
 0
 0

CAREER HIGHS - DEFENSE

NΑ

GAME	-RV-0	AME	DEEEN	ISE				
2022	G/GS	U-A-T	TFL	Sack	INT	PB	QH	F/R
UCONN	0/0	0-0-0	0.0-0	0.0-0	0	0	0	0/0
at ALA	1/0	0-0-0	0.0-0	0.0-0	0	0	0	0/0
WSU	0/0	0-0-0	0.0-0	0.0-0	0	0	0	0/0
UNLV	0/0	0-0-0	0.0-0	0.0-0	0	0	0	0/0
at BYU	0/0	0-0-0	0.0-0	0.0-0	0	0	0	0/0
AFA	1/0	0-0-0	0.0-0	0.0-0	0	0	0	0/0
at CSU	0/0	0-0-0	0.0-0	0.0-0	0	0	0	0/0
at WYO	0/0	0-0-0	0.0-0	0.0-0	0	0	0	0/0
UNM	0/0	0-0-0	0.0-0	0.0-0	0	0	0	0/0
at UH	0/0	0-0-0	0.0-0	0.0-0	0	0	0	0/0
SJSU	0/0	0-0-0	0.0-0	0.0-0	0	0	0	0/0
at BSU	0/0	0-0-0	0.0-0	0.0-0	0	0	0	0/0
vs. MEN	1 0/0	0-0-0	0.0-0	0.0-0	0	0	0	0/0



2022 UTAH STATE GAME RECAPS

/// GAME 12 RECAP vs. BOISE STATE ///





NOVEMBER 25, 2022 ALBERTSONS STADIUM

SCORING SUMMARY

	1	2	3	4	FINAL
Utah State	0	7	10	6	23
Boise State	0	21	7	14	42

Second Quarter

BSU- McAlister 6 yd pass from Green (Dalmas kick, 14:17)

BSU-Caples 50 yd pass from Green (Dalmas kick, 10:54)

BSU- McAlister 25 yd pass from Green (Dalmas kick, 4:37)

USU-Vaughn 3 yd run (Coles kick, 0:00)

Third Quarter

USU-Coles 22 yd FG (10:22)

BSU- Matlock 1 yd pass from Green (Dalmas kick, 5:59)

USU-Vaughn 75 yd pass from Legas (Coles kick, 0:10)

Fourth Quarter

USU-Tyler 8 yd run (pass failed, 7:59)

BSU- Green 91 yd run (Dalmas kick, 1:09)

BSU-Oladipo 48 yd interception return (Dalmas kick, 0:31)

Attendance: 13,677

TEAM STATISTICS

	USU	BSU
First Downs	24	<u>15</u>
Rushing	162	208
Passing	306	220
Total Offense	468	428
Fumbles: Number-Lost	0-0	0-0
Penalties: Number-Yards	8-60	8-80
Punts-Yards/Avg.	5-202/40.4	7-244/34.9
Punt returns: No-Yds-TD/Avg.	0-7-0/7.0	1-(-1)-0/-1.0
Kickoff Returns: No-Yds-TD/Avg.	4-58-0/14.5	2-53-0/26.5
Interceptions: No-Yds-TD	0-0-0	2-50-1
Fumble Returns: No-Yds-TD	0-0-0	0-0-0
PossessionTime	34:04	25:56
Third-Down Conversions	6-of-19	8-of-15

INDIVIDUAL RUSHING

USU: Tyler Jr., 18-65, TD; Legas, 15-51; Wilmore, 7-24; Vaughn, 4-22, TD.

BSU: Green, 6-91, TD; Holani, 16-82; Jeanty, 14-35.

INDIVIDUAL PASSING (C-A-I, Yds, TD)

USU: Legas, 23-40-2, 306, 1; Vaughn, 0-1-0, 0, 0; Cobbs, 0-1-0, 0, 0.

BSU: Green, 14-23-0, 220, 4,

INDIVIDUAL RECEIVING

USU: Vaughn, 8-148, TD; McGriff, 6-76; Cobbs, 7-75; Sterzer, 1-5: Lane, 1-2.

BSU: Caples, 4-78, TD; Bowens, 1-41; McAlister, 3-40, 2TD; Lauter, 3-38; Jeanty, 1-15; Koetter, 1-7; Matlock, 1-1, TD.

USU Punt Returns: Jones, 1-7.

USU KO Returns: Vaughn, 3-44; Lane, 1-14.

USU Interception Returns: None.

USU Fumble Returns: None

USUTackle Leaders: Reynolds, 10; Vongphachanh, 7; Vaughns, 6; Neves, 6; Tatum, 4; Steele, 4; Alford, 4.

DEFENSE

UTAH STATE STARTERS

OFFEINS)L	DEFEIN)L
LT	South	DE	Grzesiak
LG	Meacham	DT	Poukesi
С	Dolphin	DT	Motu'apuaka
RG	Lapuaho	DE	Vaughns
RT	Edwards	OLB	Neves
WR	Cobbs	ILB	Vongphachanh
WR	Vaughn	ILB	Alford
WR	Royals	S	Tatum
TE	Sterzer	CB	Grayson
RB	Tyler Jr.	CB	Carter
QB	Legas	S	Reynolds



Junior WRTerrell Vaughn (9) had 214 all-purpose yards, including a career-high 148 receiving yards, and scored two touchdowns in Utah State's 42-23 Mountain West road loss at Boise State.

BOISE, Idaho - Junior QB Cooper Legas passed for a career-high 306 yards, while junior WR Terrell Vaughn had a career-best 214 all-purpose yards and scored a pair of touchdowns in Utah State's 42-23 Mountain West loss at Boise State on Friday, Nov. 25, 2022.

Following a 41-yard pass from Legas to senior WR Justin McGriff, Utah State had it firstand-10 at Boise State's 15-yard line only down 28-23. A 4-yard run on first down by graduate senior RB Calvin Tyler Jr. moved the ball to the 11, but that's as close as the Aggies would get the rest of the way.

An incomplete pass on second down, followed by a loss of three yards on a quarterback keeper on third down, had Utah State facing a fourth-and-9 play with 1:33 to go. One play later, the drive ended when Legas was intercepted by Boise State's Gabe Hunter, giving the ball to the Broncos at their own 10 with 1:28 remaining.

The Broncos (9-3, 8-0 Mountain West) then proceeded to score two touchdowns within a span of 38 seconds on a 91-yard run by QBTaylen Green and a 48-yard interception return by Seyi Oladipo.

Green accounted for five total touchdowns as he also completed 14-of-23 passes for 220 yards and four touchdowns.

Legas was 23-of-40 for 306 yards with one touchdown and two interceptions as he had career highs in completions, attempts and yards. His favorite target on the day was Vaughn, who caught a career-high eight passes for a career-best 148 yards, including a career-long 75-yard touchdown that pulled Utah State to within 28-17 with 10 seconds remaining in the third quarter.

Vaughn also rushed for a career-high 22 yards on a career-best four carries and scored on a 3-yard run for his first-career rushing touchdown at the end of the first half, sending the Aggies (6-6, 5-3) into the locker room trailing 21-7.

A 22-yard field goal by graduate senior PK Connor Coles with 10:22 left in the third made it 21-10. After Vaughn pulled Utah State to within 11 with his second touchdown of the day, Tyler scored on an 8-yard run to make it 28-23 with 7:59 left in the fourth. The Aggies attempted a two-point conversion, but were unsuccessful.

Tyler rushed for 65 yards on 18 carries to give him 1,043 yards in his career, becoming just the 16th player in school history to rush for 1,000 yards in a single season.

Vaughn finished with a career-best 214 all-purpose yards - the most by an Aggie since Deven Thompkins had 242 at New Mexico State last season.

Cobbs added seven receptions for 75 yards, while McGriff finished the game with a career-high-tying six receptions for 76 yards.

Utah State finished with 468 yards of total offense (306 passing, 162 rushing) - 40 more than Boise State (208 rushing, 220 passing) - and had nine more first downs (24-15). The Aggies also possessed the ball for more than 34 minutes on the day.

Defensively, Utah State was paced by graduate senior S Hunter Reynolds, who had 10 tackles, while senior ILB AJ Vongphachanh had seven tackles. Junior DE Byron Vaughns added six tackles, including a career-best 3.5 tackles for loss and 1.0 sacks.

Utah State finished the game with 1.0 sacks and 7.0 tackles for loss, to and two quarterback hurries.



go along with three pass breakups Junior DE Byron Vaughns (11) had six tackles, which included 1.0 sacks and a career-high 3.5 tackles for loss, against the Broncos.



2022 UTAH STATE GAME RECAPS



/// GAME 11 RECAP vs. SAN JOSÉ STATE ///





NOVEMBER 19, 2022 MERLIN OLSEN FIELD AT MAVERIK STADIUM

SCORING SUMMARY

	1	2	3	4	FINAL
San José State	6	7	10	8	31
Utah State	7	14	7	7	35

First Quarter

SJSU-Cooks 36 yd pass from Cordeiro (kick blocked, 12:18) USU-Tyler Jr. 14 yd run (Coles kick, 0:59)

Second Quarter

USU-Tyler Jr. 2 yd run (Coles kick, 5:29)

USU-Smith 56 yd blocked punt return (Coles kick, 1:25)

SJSU-Cooks 29 yd pass from Cordeiro (Schive kick, 1:01)

Third Quarter

SJSU - Schive 41 yd FG (9:22)

USU- McGriff 19 yd pass from Legas (Coles kick, 5:11)

SJSU - Cooks 9 yd pass from Cordeiro (Schive kick, 2:11)

Fourth Quarter

SJSU- Canaan 1 yd pass from Cordeiro (Cooks pass from Cordeiro, 6:42)

USU-Tyler Jr. 3 yd run (Coles kick, 2:49)

Attendance: 13,677

TEAM STATISTICS

	SJSU	USU
First Downs	17	25
Rushing	84	186
Passing	257	244
Total Offense	341	430
Fumbles: Number-Lost	1-0	3-1
Penalties: Number-Yards	5-40	8-100
Punts-Yards/Avg.	6-168/28.0	2-84/42.0
Punt returns: No-Yds-TD/Avg.	0-0-0/0.0	3-71-1/23.7
Kickoff Returns: No-Yds-TD/Avg.	2-32-0/16.0	5-41/8.2
Interceptions: No-Yds-TD	2-22-0	0-0-0
Fumble Returns: No-Yds-TD	1-0-0	0-0-0
PossessionTime	26:19	33:41
Third-Down Conversions	5-of-13	10-of-17

INDIVIDUAL RUSHING

SJSU: Robinson, 12-69; Cordeiro, 16-15.

USU: Tyler Jr., 30-125, 3TD; Legas, 14-36; Wilmore, 3-12; Davis, 1-9; Vaughn, 1-6; TEAM, 1-(-2).

INDIVIDUAL PASSING (C-A-I, Yds, TD) SJSU: Cordeiro, 20-30-0, 257, 4.

USU: Legas, 23-35-2, 244, 1.

INDIVIDUAL RECEIVING

SJSU: Cooks, 7-125, 3TD; Lockhart, 6-87; Canaan, 3-13, TD; Braddock, 2-22; Miller, 1-7; Robinson, 1-3.

USU: Cobbs, 10-122; Vaughn, 6-50; Sterzer, 3-14; McGriff, 2-42; Tyler Jr., 1-9; Lane, 1-7.

USU Punt Returns: Jones, 2-15; Smith, 1-56, TD.

USU KO Returns: Lane, 4-24; Alford, 1-11; Vaughn, 0-6.

USU Interception Returns: None.

USU Fumble Returns: None.

USUTackle Leaders: Alford, 7; Grzesiak, 6; Vongphachanh, 5; Vaughns, 5; Motu'apuaka, 5; Reynolds, 5.

UTAH STATE STARTERS

OFFENSE		DEFEN	SE
LT	South	DE	Grzesiak
LG	Meacham	DT	Coleman
С	Dolphin	DT	Motu'apuaka
RG	Lapuaho	DE	Vaughns
RT	Edwards	OLB	Neves
WR	Cobbs	ILB	Vongphachanh
WR	Vaughn	ILB	Alford
WR	McGriff	S	Larsen
TE	Sterzer	CB	Grayson
RB	Tyler Jr.	CB	Anyanwu
QB	Legas	S	Revnolds

Graduate senior RB Calvin Tyler Jr. (4) rushed for 125 yards on 30 carries, including a career-high three touchdowns, in Utah State's 35-31 Mountain West home win against San José State.

LOGAN, Utah - Graduate senior RB **Calvin Tyler Jr.** scored on a 3-yard run with 2:49 left in the game to lift Utah State to a thrilling 35-31 Senior Night win against San José State on Saturday, Nov. 19, 2022, on Merlin Olsen Field at Maverik Stadium.

With the win, the Aggies (6-5, 5-2 Mountain West) became bowl eligible for the 10th time in the last 12 years.

Utah State extended its winning streak to 10 in a row against San José State and is now 20-20-1 all-time against the Spartans, including 12-8 at home.

Tyler led Utah State's rushing attack as he gained 125 yards and a career-high three touchdowns on 30 carries. As a team, the Aggies finished with 186 yards rushing. Junior OB **Cooper Legas** was 23-of-35 for a career-high 244 yards and one touchdown, to go along with two interceptions. Legas also had career highs in both completions and attempts.

Utah State graduate senior WR **Brian Cobbs** caught a career-high-tying 10 passes for 122 yards as the Aggies finished with 430 yards of offense and held the Spartans to 341 yards (257 passing, 84 rushing).

True freshman ILB **Max Alford** paced the Aggies' defense with seven tackles, including 0.5 tackles for loss. Graduate junior DE **Daniel Grzesiak** added six stops, including 2.0 tackles for loss and 1.5 sacks, while senior DT **Hale Motu'apuaka** had a career-high-tying 2.0 sacks and 2.5 tackles for loss as part of his five total stops.

After the Spartans (6-4, 4-3 MW) opened the scoring courtesy of a 36-yard touchdown pass from Chevan Cordeiro to Elijah Cooks, Utah State reeled off 21 unanswered points and was seemingly in control.

Tyler scored on a 14-yard touchdown run to give the Aggies a 7-6 lead late in the first quarter, then found the end zone from two yards out to make it 14-6 with 5:29 left in the second quarter.

Utah State went up 21-6 just before the half when junior CB **Jaden Smith** fielded a blocked SJSU punt by redshirt freshman S **Ike Larsen** and returned it 56 yards for a touchdown.

However, the Spartans answered back just before intermission when Cordeiro found Cooks again, this time from 29 yards out, to make it a 21-13 ballgame.

San José State's Taren Schive kicked a 41-yard field goal with 9:22 to go in the third quarter to pare the deficit to 21-16, but Utah State seemingly regained control four minutes later when senior WR **Justin McGriff** hauled in a 19-yard touchdown pass from Legas, giving the hosts a 28-16 lead.

The Spartans wouldn't go away, though. They scored the next 15 points of the game to move in front for the first time since the first quarter, 31-28 with 6:42 remaining in the contest.

That's when Tyler took over.

On Utah State's go-ahead possession, Tyler touched the ball on six of the team's nine-play drive, accounting for 25 yards, one first down and the game-winning touchdown.

The game wasn't cemented in the Aggies favor, though, until Utah State's defense forced the Spartans to turn the ball over on downs after just four plays on the ensuing possession. USU ran out the remainder of the clock and was aided by a roughing the kicker penalty on a successful field goal.

Utah State's defense finished the game with a season-high five sacks to go along with six pass breakups.



Graduate junior DE Daniel Grzesiak (9) tied his career-high with six tackles, which included 1.5 sacks and 2.0 tackles for loss, against the Spartans.





/// GAME 10 RECAP vs. HAWAI'I ///





NOVEMBER 12, 2022 CLARENCET.C. CHING COMPLEX

SCORING SUMMARY

	1	2	3	4	FINAL
Utah State	10	14	10	7	41
Hawai'i	0	10	7	17	34

First Quarter

USU - Sterzer 68 yd pass from Legas (Coles kick, 10:44)

USU - Coles 21 yd FG (1:43)

Second Quarter

UH- Panoke 11 yd pass from Schager (Shipley kick, 14:39) USU- Lane 16 yd pass from Legas (Coles kick, 11:35)

UH- Shipley 49 yd FG (8:08)

USU-Tyler Jr. 35 yd pass from Legas (Coles kick, 1:26)

Third Quarter
UH- Bryant-Lelei 4 yd run (Shipley kick, 9:01)

USU-Tyler Jr. 4 yd run (Coles kick, 3:18)

USU - Coles 42 yd FG (0:42)

Fourth Quarter

UH- Phillips 31 yd pass from Schager (Shipley kick, 12:26)

USU-Larsen 36 yd interception return (Coles kick, 4:33)

UH- Hines 69 yd run (Shipley kick, 3:33)

UH- Shipley 19 yd FG (0:18) Attendance: 8,862

TEAM STATISTICS

	USU	UH
First Downs	17	27
Rushing	136	235
Passing	238	306
Total Offense	374	541
Fumbles: Number-Lost	0-0	1-1
Penalties: Number-Yards	9-80	10-115
Punts-Yards/Avg.	6-263/43.8	4-128/32.0
Punt returns: No-Yds-TD/Avg.	0-0-0/0.0	2-(-3)-0/0.0
Kickoff Returns: No-Yds-TD/Avg.	0-0-0/0.0	1-10-0/10.0
Interceptions: No-Yds-TD	3-38-1	0-0-0
Fumble Returns: No-Yds-TD	0-0-0	0-0-0
PossessionTime	30:11	29:49
Third-Down Conversions	6-of-16	4-of-14

INDIVIDUAL RUSHING

USU: Tyler Jr., 25-113, TD; Briggs, 6-12; Vaughn, 1-7; Cobbs, 1-3; Legas, 10-2; TEAM, 1-(-1). UH: Parson, 16-101; Hines, 9-97, TD; Bryant-Lelei, 6-48, TD; Schager, 3-(-11).

INDIVIDUAL PASSING (C-A-I, Yds, TD)

USU: Legas, 16-24-0, 238, 3. **UH**: Schager, 23-46-3, 306, 2; TEAM, 0-1-0, 0, 0.

INDIVIDUAL RECEIVING

USU: Cobbs, 5-74; Tyler Jr., 3-50, TD; McGriff, 3-15; Briggs, 2-0; Sterzer, 1-68, TD; Lane, 1-16, TD; Vaughn, 1-15. UH: Bowens, 5-97; Panoke, 5-70, TD; Walthall, 3-40; Parson, 3-6; Phillips, 2-30, TD; Nishigaya, 2-30; Hines, 1-29; Mokiao-Atimalala, 1-3; Murray, 1-1

USU Punt Returns: None USU KO Returns: None.

USU Interception Returns: Larsen, 2-38, TD; Reynolds,

USU Fumble Returns: None.

USUTackle Leaders: Reynolds, 9; Larsen, 6; Anyanwu, 6.

UTAH STATE STARTERS

OFFENS	i L	DEFENS	i E
LT	Motes	DE	Grzesiak
LG	Meacham	DT	Vakauta
С	Dolphin	DT	Motu'apuaka
RG	Lapuaho	DE	Vaughns
RT	Edwards	OLB	Neves
WR	Cobbs	ILB	Vongphachanh
WR	Vaughn	ILB	Alford
WR	McGriff	S	Larsen
TE	Sterzer	CB	Grayson
RB	Tyler Jr.	CB	Anyanwu
QB	Legas	S	Reynolds



Graduate senior RB Calvin Tyler Jr. (4) rushed for 113 yards on 25 carries and caught three passes for 50 yards as he scored a pair of touchdowns in Utah State's 41-34 Mountain West win at Hawai'i.

HONOLULU, O'ahu - Junior QB Cooper Legas had a career-high 238 passing yards and a career-best three touchdowns, graduate senior RB Calvin Tyler Jr., had 163 all-purpose yards and two scores, and redshirt freshman S Ike Larsen intercepted a career-high two passes, returning one for a touchdown, in Utah State's 41-34 Mountain West win at Hawai'i on Saturday, Nov. 12, 2022.

Legas was 16-of-24 passing and threw all three of his touchdowns in the first half as Utah State held a 24-10 lead at the break.

Tyler posted his fifth 100-yard rushing game of the season and the ninth of his career as he gained 113 yards on 25 carries and scored on a 4-yard run in the third quarter to give the visitors a 31-17 lead. Tyler also had a career-high-tying three receptions for a career-best 50 yards, including a 35-yard touchdown in the second quarter.

Utah State finished the game with 374 yards of total offense (136 rushing, 238 passing), but managed just 74 yards in the second half, including negative four yards in the fourth quarter. Graduate senior WR Brian Cobbs led USU with 74 receiving yards on five catches.

Hawai'i had 541 yards of offense (235 rushing, 306 passing), including 275 yards in the fourth quarter alone. However, the Rainbow Warriors committed four turnovers in the game with three interceptions and a fumble, and were penalized 10 times for 115 yards.

The Aggies (5-5, 4-2 MW) took less than 30 seconds to score in their first drive of the game as Legas connected with junior TE Josh Sterzer on a 68-yard touchdown with 10:44 to go in the first quarter.

A 21-yard field goal from graduate senior PK Connor Coles with just under two minutes left in the period extended the USU lead to 10-0.

Hawai'i (2-9, 1-5 MW) scored a touchdown in the opening minute of the second guarter, to trim the margin to 10-7. However, Legas connected with yet another tight end, finding redshirt sophomore Broc Lane in the end zone for the 16-yard touchdown on its next drive.

With just over a minute and a half to play in the second quarter, Legas connected with Tyler on fourth-and-two for the 35-yard touchdown that gave Utah State the 24-10 lead heading into the half.

Hawai'i forced a three-and-out on the Aggies opening drive of the third quarter before making it a one-score game with a four-yard touchdown run to trim the USU lead to 24-17.

Utah State responded by scoring on both of its next two drives as Tyler scored on a fouryard run and Coles booted a 42-yard field goal to give the Aggies the 34-17 lead.

A Hawai'i touchdown early in the fourth trimmed the margin to 34-24.

Larsen then intercepted his second pass of the game and returned it 36 yards for his first-career touchdown to give the visitors a 41-24 lead with 4:33 to play.

The Rainbow Warriors scored twice more on a 69-yard rushing touchdown and 19-yard field goal, but USU held on for the 41-34 win.

Defensively, graduate senior S Hunter Reynolds had a team-high nine tackles and an interception. Larsen finished with six tackles, including a game-high 2.0 tackles for loss, one of which was a sack, and two interceptions. And, senior CB Michael Anyanwu had seven tackles. Junior CB Jamie as many games, all via muffed punts, which led to a USU field goal.



Nance recovered his third fumble in Redshirt freshman S lke Larsen (19) had six tackles, including 1.0 sacks and 2.0 tackles for loss, to go along with a career-high two interceptions, returning one for a touchdown against the Rainbow Warriors.



2022 UTAH STATE GAME RECAPS

STATE

/// GAME 9 RECAP vs. NEW MEXICO ///





NOVEMBER 5, 2022 MERLIN OLSEN FIELD AT MAVERIK STADIUM

SCORING SUMMARY

	1	2	3	4	FINAL
New Mexico	3	7	0	0	10
Utah State	7	0	10	10	27

First Quarter

USU-Vaughn 38 yd pass from Legas (Coles kick, 13:02)

UNM - Drzewiecki 31 yd FG (0:26)

Second Quarter

UNM-Jones 24 yd run (Drzewiecki kick, 9:39)

Third Quarter

USU-Coles 6 yd run (Coles kick, 10:51)

USU-Coles 49 yd FG (4:32)

Fourth Quarter

USU-Coles 27 yd FG (7:44)

USU-Reynolds 55 yd fumble return (Coles kick, 3:00)

Attendance: 14,154

TEAM STATISTICS

	UNM	USU
First Downs	17	17
Rushing	216	131
Passing	42	149
Total Offense	258	280
Fumbles: Number-Lost	3-2	0-0
Penalties: Number-Yards	5-55	12-113
Punts-Yards/Avg.	7-221/31.6	6-267/44.5
Punt returns: No-Yds-TD/Avg.	1-0-0/0.0	2-8-0/4.0
Kickoff Returns: No-Yds-TD/Avg.	1-1-0/1.0	1-30-0/30.0
Interceptions: No-Yds-TD	0-0-0	0-0-0
Fumble Returns: No-Yds-TD	0-0-0	2-55-1
PossessionTime	30:24	29:36
Third-Down Conversions	6-of-16	3-of-17

INDIVIDUAL RUSHING

UNM: Jones, 21-146, TD; Holaday, 20-63; Wooden, 1-6; Alexander, 2-3; Wysong, 1-3; Vigil, 1-(-5). **USU**: Briggs, 19-82; Tyler Jr., 10-23; Legas, 13-14; Kotsanlee, 1-10; Coles, 1-6, TD; Wilmore, 1-0; TEAM, 2-(-4).

INDIVIDUAL PASSING (C-A-I, Yds, TD)

UNM: Holaday, 7-18-0, 42, 0. **USU**: Legas, 13-27-0, 149, 1.

INDIVIDUAL RECEIVING

UNM: Wysong, 3-36; Erickson, 1-5; Alexander, 1-1; Wooden, 1-0; Hall, 1-0.

USU: Vaughn, 5-83, TD; Cobbs, 4-31; Davis, 2-11; McGriff,

1-16; Sterzer, 1-8.

USU Punt Returns: Jones, 2-8. USU KO Returns: Vaughn, 1-30. USU Interception Returns: None.

USU Fumble Returns: Reynolds, 1-55, TD.

USU Tackle Leaders: Reynolds, 10; Larsen, 8; Alford, 8; Tatum, 6; Grzesiak, 6; Neves, 6; Vongphachanh, 6; Vaughns, 6.

UTAH STATE STARTERS

OLLEIN	, <u> </u>	DELLING	, <u> </u>
LT	South	DE	Grzesiak
LG	Meacham	DT	Vakauta
С	Dolphin	DT	Motu'apuaka
RG	Lapuaho	DE	Vaughns
RT	Edwards	OLB	Neves
WR	Cobbs	ILB	Vongphachanh
WR	Vaughn	ILB	Moa
WR	McGriff	S	Larsen
TE	Sterzer	CB	Grayson
RB	Tyler Jr.	CB	Anyanwu
QB	Legas	S	Reynolds

DEEENISE



Graduate senior PK Connor Coles (59) had a career-high-tying 15 points as he scored his first-career touchdown on a 6-yard run on a fake field goal. He was also 2-of-3 on field goals and 3-for-3 on extra points in Utah State's 27-10 Mountain West home win against New Mexico.

LOGAN, Utah - Utah State successfully orchestrated both a fake punt and fake field, the latter resulting in the go-ahead touchdown in the third quarter, as the Aggies scored the final 20 points in a 27-10 Mountain West win against New Mexico on Saturday, Nov. 5, 2022, on Merlin Olsen Field at Maverik Stadium.

New Mexico (2-7, 0-5 MW) was leading Utah State (4-5, 3-2 MW) 10-7 with 10:51 remaining in the third quarter when graduate senior PK **Connor Coles** lined up for a 23-yard field goal attempt. Once junior P/H **Stephen Kotsanlee** fielded the ball from sophomore LS **Jacob Garcia**, he wasted little time flipping the pigskin to Coles, who ran untouched into the end zone from six yards out, putting the Aggies on top 14-10.

Not only did Coles score his first-career touchdown on the cold and rainy day, but he also booted a pair of field goals from 49 and 27 yards out, respectively, and made good on all three of his extra points as he tied his career-high with 15 points scored.

Kotsanlee also converted a first down on a fake punt as he rushed for 10 yards on a fourth-and-3 play from USU's own 41-yard line in the second quarter.

Utah State finished the game converting all four of its fourth down attempts, which is a season high. USU was just 3-of-17 on third down, while New Mexico was 6-of-16.

Kotsanlee punted six times on the day for an average of 44.5 yards, including a long of 58. He also had one punt downed inside the 20-yard line.

Utah State's defense also found the end zone as graduate senior S **Hunter Reynolds** returned a fumble 55 yards for a touchdown, giving the hosts a 27-10 lead with 3:00 left in the game.

Reynolds finished with a game-high 10 tackles as the Aggies limited the Lobos to just 258 yards of total offense – a season low for a USU opponent, which included just 42 passing yards. It was Reynolds second double-digit tackle outing of the season and the third of his career, and his second-career fumble recovery.

Junior CB **Jamie Nance** recovered his second fumble in as many games on a muffed punt in the third quarter that led to Coles' 49-yard field goal to extend USU's lead to 17-10.

The Aggies' lone offensive touchdown came on their opening possession courtesy of a 38-yard pass from junior QB **Cooper Legas** to junior WR **Terrell Vaughn**, making it 7-0.

Legas was 13-of-27 passing for 149 yards and the one touchdown as Utah State totaled 280 yards of total offense. Vaughn finished with five catches for a career-high 83 yards, while

freshman RB **Robert Briggs** led the Aggies' ground game with 82 yards rushing on a season-high 19 carries. Graduate senior WR **Brian Cobbs** added four receptions for 31 yards.

Freshman ILB **Max Alford** had a career-high eight tackles, including a career-best 1.5 tackles for loss, while redshirt freshman S **Ike Larsen** also recorded a career-high eight stops.

Graduate junior DE **Daniel Grzesiak** tied his career-high with six tackles, which included 1.0 sacks, while junior DT **Poukesi Vakauta** tied his career-high with three stops. Redshirt junior S **DominikTatum** added a season-high six tackles.

Utah State finished the game with 3.0 sacks and 6.0 tackles for loss, while New Mexico had 4.0 sacks and 8.0 tackles for loss.



Graduate senior S Hunter Reynolds (27) had a game-high 10 tackles and returned a fumble 55 yards for his first-career touchdown against the Lobos.





/// GAME 8 RECAP vs. WYOMING ///





October 22, 2022 WAR MEMORIAL STADIUM

SCORING SUMMARY

	1	2	3	4	FINAL
Utah State	0	7	7	0	14
Wyoming	7	10	3	8	28

First Quarter

WYO - Swen 30 yd run (Hoyland kick, 5:02)

Second Quarter

WYO-Swen 5 yd run (Hoyland kick, 8:01) USU-Davenport 5 yd run (Coles kick, 3:48) WYO-Hoyland 43 yd FG (0:00)

Third Quarter

USU-Tyler Jr. 31 yd run (Coles kick, 7:09)

WYO-Hoyland 51 yd FG (3:06)

Fourth Quarter

WYO- Swen 6 yd run (Swen run, 4:11)

Attendance: 21,420

TEAM STATISTICS

	USU	WYO
First Downs	13	28
Rushing	113	330
Passing	104	199
Total Offense	217	529
Fumbles: Number-Lost	0-0	1-1
Penalties: Number-Yards	1-10	5-25
Punts-Yards/Avg.	8-405/50.6	5-197/39.4
Punt returns: No-Yds-TD/Avg.	0-0-0/0.0	1-0-0/0.0
Kickoff Returns: No-Yds-TD/Avg.	2-57-0/28.5	1-14-0/14.0
Interceptions: No-Yds-TD	0-0-0	1-(-2)-0
Fumble Returns: No-Yds-TD	0-0-0	0-0-0
PossessionTime	24:51	35:09
Third-Down Conversions	5-of-15	7-of-14

INDIVIDUAL RUSHING

USU: Tyler Jr., 15-83, TD; Davenport, 18-19, TD; Briggs, 2-6; Vaughn, 1-5.

WYO: Swen, 28-160, 3TD; James, 10-120; Peasley, 6-29; Pelissier, 1-13; Braasch, 4-9; TEAM, 1-(-1).

INDIVIDUAL PASSING (C-A-I, Yds, TD)

USU: Davenport, 17-26-1, 104, 0. **WYO:** Peasley, 13-26-0, 199, 0.

INDIVIDUAL RECEIVING

USU: Cobbs, 5-45; Vaughn, 5-21; Tyler Jr., 2-15; Sterzer, 1-13; Davis, 1-10; Rowan, 1-2; Davenport, 1-0; Briggs, 1-(-2).

WYO: Wieland, 6-94; Welch, 3-39; O'Brien, 1-46; Cobbs, 1-11; Swen, 1-5; Marcotte, 1-4.

USU Punt Returns: None. USU KO Returns: Vaughn, 2-57. USU Interception Returns: None. USU Fumble Returns: None.

USUTackle Leaders: Vongphachanh, 10; Reynolds, 8, Neves, 8; Alford, 6; Grzesiak, 6; Hall Jr., 5.

UTAH STATE STARTERS

OFFENSE		DEFENS	SE
LT	South	DE	Grzesiak
LG	Meacham	DT	Vakauta
С	Dolphin	DT	Motu'apuaka
RG	Lapuaho	DE	Joyner Jr.
RT	Edwards	OLB	Neves
WR	Cobbs	ILB	Vongphachanh
WR	Vaughn	ILB	Tafisi
WR	McGriff	S	Hall Jr.
TE	Sterzer	CB	Grayson
RB	Tyler Jr.	CB	Anyanwu
QB	Davenport	S	Reynolds



Freshman QB Bishop Davenport (7) was 17-of-26 passing for 104 yards and rushed for 19 yards and a touchdown in Utah State's 28-14 Mountain West loss at Wyoming.

LARAMIE, Wyoming - Graduate senior RB Calvin Tyler Jr. rushed for 83 yards and a touchdown, while true freshman QB Bishop Davenport added a rushing touchdown of his own, but it wasn't enough as Wyoming beat the Aggies 28-14, on Saturday, Oct. 22, 2022, at War Memorial Stadium.

Former Utah State QB Andrew Peasley, now in his first season with the Cowboys, was 13-of-26 passing for 199 yards through air, to go along with 29 yards rushing on six carries.

Wyoming RBTitus Swen led all rushers in the game with 160 yards and three touchdowns on 28 carries.

Wyoming finished with 529 yards of total offense (330 rushing, 199 passing) and held USU to just 217 yards (113 rushing, 104 passing). Both teams also had one turnover in the game as the Aggies recovered a muffed punt that set up Davenport's touchdown, while the Cowboys intercepted a pass early in the third quarter.

Tyler finished the game with 98 all-purpose yards as he had two receptions for 15 yards to go along with his 15 carries for 83 yards, while Davenport was 17-of-26 passing for 104 yards and rushed for 19 yards on 18 carries.

Graduate seniorWR **Brian Cobbs** had five catches for 45 yards for the Aggies, while junior WR **Terrell Vaughn** had five receptions for 21 yards.

The Cowboys scored the first 14 points of the game before Davenport scored on a fiveyard run to make it 14-7 with 3:48 to go in the second quarter.

Wyoming led 17-7 at the break, though, after John Hoyland kicked a 43-yard field goal.

Utah State pulled to within 17-14 with 7:09 remaining in the third quarter after Tyler scored on a 31-yard run. Unfortunately for the injury-riddled Aggies, that's as close as they would get the rest of the way.

Hoyland kicked his second field goal of the game, this time from 51 yards out, to make it 20-14 with 3:06 left in the third, and Swen cemented the win with his third rushing touchdown of the night, a six-yarder with 4:11 remaining in the fourth.

The Cowboys had possession of the ball for more than 35 minutes on the night, and tallied 28 first downs – more than double the Aggies' 13.

Utah State senior ILB **AJ Vongphachanh** finished with a game-high 10 tackles, which included a career-high-tying 1.0 sacks and 1.5 tackles for loss, while graduate senior S **Hunter Reynolds** and junior OLB **Kaleo Neves** added eight stops apiece. Those eight tackles for Neves were a career high.

Graduate junior DE Daniel Grzesiak also tied his career high in tackles with six, while freshman ILB Max Alford had a career-high six stops and redshirt freshman ILB Sione Moe had a career-high four tackles, including his first-career sack. Junior DE Patrick Joyner Jr. tied his career high with four tackles and sophomore DE John Ward tied his career high with three stops.

Graduate senior S Gurvan Hall Jr. tied his career high with two pass breakups, and junior CB Jamie Nance recovered his first-career fumble following a muffed punt.

Junior P **Stephen Kotsanlee** had a career high five punts of at least 50 yards, to go along with three punts that were downed inside the 20-yard line



that were downed inside the 20-yard Senior ILB AJ Vongphachanh (10) had a team-high 10 tack-les, which included a career-high-tying 1.0 sacks and 1.5 tackles for loss, against the Cowboys.



42

2022 UTAH STATE GAME RECAPS



/// GAME 7 RECAP vs. COLORADO STATE ///





October 15, 2022 **CANVAS STADIUM**

SCORING SUMMARY

	1	2	3	4	FINAL
Utah State	7	0	10	0	17
Colorado State	3	7	0	3	13

First Quarter

CSU - Boyle 23 yd FG (11:45)

USU- McGriff 32 yd pass from Legas (Coles kick, 1:54)

Second Quarter

CSU- Morrow 26 yd run (Boyle kick, 14:21)

Third Quarter

USU-Coles 48 vd FG (10:57)

USU- Davenport 4 yd run (Coles kick, 7:34)

Fourth Quarter

CSU-Boyle 35 yd FG (14:08) Attendance: 35,009

TEAM STATISTICS

	USU	CSU
First Downs	24	14
Rushing	252	99
Passing	138	163
Total Offense	390	262
Fumbles: Number-Lost	2-1	1-0
Penalties: Number-Yards	10-93	10-90
Punts-Yards/Avg.	6-236/39.3	7-282/40.3
Punt returns: No-Yds-TD/Avg.	1-3-0/3.0	2-15-0/7.5
Kickoff Returns: No-Yds-TD/Avg.	1-23-0/23.0	3-50-0/16.7
Interceptions: No-Yds-TD	1-0-0	1-39-0
Fumble Returns: No-Yds-TD	0-0-0	0-0-0
Possession Time	29:30	30:30
Third-Down Conversions	6-of-16	2-of-15

INDIVIDUAL RUSHING

USU: Tyler Jr., 24-129; Briggs, 6-38; Davenport, 11-29, TD; Williams, 2-28; Legas, 4-27; Vaughn, 2-1.

CSU: Morrow, 27-116, TD; Vivens, 2-(-3); Pooler, 5-(-14).

INDIVIDUAL PASSING (C-A-I, Yds, TD)

USU: Legas, 9-12-1, 85, 1; Williams, 2-9-0, 12, 0; Davenport, 3-9-0, 41, 0; Vaughn, 0-1-0, 0, 0.

CSU: Pooler, 11-32-1, 144, 0; Horton, 1-1-0, 19, 0.

INDIVIDUAL RECEIVING

USU: Vaughn, 6-48; McGriff, 4-63, TD; Cobbs, 3-24; Bu-

CSU: Brown, 4-52: Arkin, 3-29: Montini, 1-25: Williams, 1-23; Vivens, 1-19; Olson, 1-15.

USU Punt Returns: Jones, 1-3.

USU KO Returns: None.

USU Interception Returns: Hall Jr., 1-0.

USU Fumble Returns: None.

USU Tackle Leaders: Tafisi 12; Vongphachanh, 9; Neves,

DEFENSE

5; Motu'apuaka, 5; Grzesiak, 5; Reynolds, 4.

UTAH STATE STARTERS OFFENSE

LT	South	DE	Grzesiak
LG	Meacham	DT	Coleman
С	Dolphin	DT	Motu'apuaka
RG	Lapuaho	DE	Vaughns
RT	Edwards	ILB	Tafisi
WR	Cobbs	ILB	Vongphachanh
WR	Vaughn	OLB	Neves
WR	Davis	S	Larsen
WR	McGriff	CB	Grayson
RB	Tyler Jr.	CB	Carter
QB	Legas	S	Reynolds



Graduate senior RB Calvin Tyler Jr. (4) posted his third-straight 100-yard game as he rushed for 129 yards on 24 carries in Utah State's 17-13 Mountain West road win at Colorado State.

FORT COLLINS, Colorado - Utah State true freshman QB Bishop Davenport passed for 41 yards and rushed for 29 more, including a 4-yard touchdown, to help the Aggies rally for a 17-13 win at Colorado State on Saturday, Oct. 15, 2022.

Davenport, the Aggies' fourth-string quarterback at the start of the season, was on the field after junior Cooper Legas, who started against the Rams (1-5, 1-1 Mountain West), left the game due to injury, as did his backup, sophomore Levi Williams.

Davenport's touchdown with 7:34 to go in the third quarter proved to be the game-winner and gave Utah State (3-4, 2-1 MW) a 17-10 lead.

The Aggies, who have won two straight after having lost four in a row, finished with 390 yards of total offense, including 252 on the ground. Graduate senior RB Calvin Tyler Jr. led all rushers in the game with 129 yards on 24 carries for his third-straight 100-yard game.

Legas was 9-of-12 passing for 85 yards and a 32-yard touchdown to senior WR Justin McGriff that gave Utah State a 7-3 lead with 1:54 to go in the first quarter.

McGriff finished with a game-high 63 yards on four receptions, while junior WR Terrell Vaughn had a game-best six catches for 48 yards.

Defensively, junior ILB MJ Tafisi had a team-high 12 tackles, including 1.5 tackles for loss, while graduate junior DE Daniel Grzesiak had five stops, including 3.5 tackles for loss and 3.0 sacks - both career highs - to go along with a forced fumble, pass breakup and quarterback hurry. Senior ILB AJ Vongphachanh added nine tackles, including 0.5 tackles for loss, one pass breakup and one quarterback hurry.

Colorado State struck first courtesy of a 23-yard field goal by Michael Boyle with 11:45 to go in the opening quarter. The points came after Cam'Ron Carter intercepted a pass by Legas and returned it 39 yards to the Aggies' 29-yard line.

Colorado State led 10-7 at the break following a 26-yard touchdown run by Avery Morrow, who gained 92 yards on the ground in the first half alone.

Graduate senior PK Connor Coles made a 48-yard field goal with 10:57 remaining in the third quarter to tie the game at 10-apiece. Coles also missed a pair of field goals from 45 and 52 yards.

Boyle's final field goal of the night, a 35-yarder, pulled the Rams to within 17-13 with 14:08 to go in the game, following an Aggie fumble inside the 20-yard line.

Colorado State's final offensive possession of the night ended when Utah State graduate

senior S Gurvan Hall Jr. intercepted a pass by Rams quarterback Giles Pooler. Davenport and the Aggies ran the final 5:16 off the clock from there to preserve the road victory.

Colorado State managed just 262 yards of total offense (99 rushing, 163 passing) and scored six of its points off Aggie turnovers. USU also held CSU to 2-of-15 on third down and 1-for-3 on fourth down attempts.

Colorado State also blocked an Aggie punt that was recovered at the USU 20-yard line, but the Rams ended that possession with a missed field goal.

Defensively, Utah State finished the game with 3.0 sacks and 8.0 tackles for loss to go along with a seasonhigh seven pass breakups. The Aggies interception.



also had three quarterback hurries to Graduate junior DE Daniel Grzesiak (9) had five stops, go along with a forced fumble and including 3.5 tackles for loss and 3.0 sacks - both career highs, to go along with a forced fumble, pass breakup and quarterback hurry against the Rams.





/// GAME 6 RECAP vs. AIR FORCE ///





October 8, 2022 MERLIN OLSEN FIELD AT MAVERIK STADIUM

SCORING SUMMARY

	1	2	3	4	FINAL
Air Force	7	7	3	10	27
Utah State	10	3	17	14	34

First Quarter

USU - Cobbs 31 yd pass from Legas (Coles kick, 9:29)

AFA - Roberts 1 yd run (Dapore kick, 4:51)

USU - Coles 30 yd FG (1:18)

Second Quarter

AFA- Daniels 1 yd run (Dapore kick, 7:02)

USU-Coles 30 yd FG (2:41)

Third Quarter

AFA - Dapore 40 yd FG (7:59)

USU-Tyler Jr. 21 yd run (Coles kick, 1:45)

Fourth Quarter

AFA-Terry 40 yd pass from Daniels (Dapore kick, 13:33)

USU-Vaughn 34 yd pass from Legas (Coles kick, 10:15)

USU-Legas 32 yd run (Coles kick, 7:00)

AFA- Dapore 51 yd FG (1:42) Attendance: 19,105

TEAM STATISTICS

	AFA	USU
First Downs	20	21
Rushing	264	199
Passing	95	215
Total Offense	359	414
Fumbles: Number-Lost	1-1	0-0
Penalties: Number-Yards	7-58	8-65
Punts-Yards/Avg.	2-89/44.5	2-85/42.5
Punt returns: No-Yds-TD/Avg.	0-0-0/0.0	2-15-0/7.5
Kickoff Returns: No-Yds-TD/Avg.	1-23-0/23.0	4-51-0/12.8
Interceptions: No-Yds-TD	1-14-0	1-8-0
Fumble Returns: No-Yds-TD	0-0-0	1-0-0
PossessionTime	34:16	25:44
Third-Down Conversions	7-of-13	5-of-12

INDIVIDUAL RUSHING

AFA: Roberts, 29-136, TD; Eldridge III, 9-52; Daniels, 10-34, TD; Johnson, 1-22; Michel, 3-12; Fattah, 2-9; TEAM, 1-(-1). USU: Tyler Jr., 19-109, TD; Legas, 13-76, TD; Vaughn, 1-15; Briggs, 2-2; TEAM, 3-(-3).

INDIVIDUAL PASSING (C-A-I, Yds, TD)

AFA: Daniels, 5-12-1, 95, 1. USU: Legas, 18-23-1, 215, 2.

INDIVIDUAL RECEIVING

AFA: Engel, 2-25; Terry, 1-40, TD; Cormier, 1-15; Rillos,

USU: Cobbs, 8-136, TD; Vaughn, 4-52, TD; Davis, 3-20; Tyler Jr., 2-1; McGriff, 1-6.

USU Punt Returns: Jones, 2-15. USU KO Returns: Vaughn, 3-51.

USU Interception Returns: Carter, 1-8.

USU Fumble Returns: None.

USU Tackle Leaders: Tafisi 13; Vongphachanh, 13; Grayson, 7; Carter, 7; Vaughns, 7; Reynolds, 6.

UTAH STATE STARTERS

OFFENS	SE	DEFENS	SE
LT	South	DE	Grzesiak
LG	Meacham	DT	Coleman
С	Dolphin	DT	Motu'apuaka
RG	Lapuaho	DE	Joyner Jr.
RT	Motes	ILB	Tafisi
WR	Cobbs	ILB	Vongphachanh
WR	Vaughn	OLB	Okeke
WR	McGriff	S	Tatum
TE	Sterzer	CB	Grayson
RB	Tyler Jr.	CB	Carter
QB	Legas	S	Reynolds



Junior QB Cooper Legas (5) was 18-of-23 passing for 215 yards with two touchdowns in Utah State's 34-27 Mountain West home win against Air Force. Legas also rushed for 76 yards and another score.

LOGAN, Utah - Defending Mountain West champion Utah State kept its hopes alive of repeating with a 34-27 Homecoming victory against Air Force on Merlin Olsen Field at Maverik Stadium on Saturday, Oct. 8, 2022.

Junior QB Cooper Legas passed for a career-high 215 yards and a career-high-tying two touchdowns and ran for another score as the Aggies snapped a four-game losing streak.

Legas completed 18 of his 23 pass attempts, and rushed for a career-high 76 yards on 13 carries. His 32-yard touchdown run with 7:00 remaining in the game gave Utah State (2-4, 1-1 Mountain West) a 34-24 lead.

Air Force (4-2, 1-2 MW) cut it to 34-27 with 1:42 remaining to after Matthew Dapore drilled a 51-yard field goal. The Falcons attempted an onside kick, but senior WR Justin McGriff recovered it for Utah State, which improved to 57-33-2 all-time in Homecoming games.

Legas and the Aggies finished with 414 yards of total offense, including 199 on the ground. Graduate senior RB Calvin Tyler Jr. led Utah State with 109 yards rushing on 19 carries. He scored on a 21-yard touchdown run to give the hosts a 20-17 lead late in the

Defensively, Utah State limited Air Force to 359 yards of total offense, including 264 on the ground on 55 carries.

Utah State senior CB Ajani Carter tied his career-high with seven tackles, and forced two fourth quarter turnovers with a fumble and interception, while senior ILB AJ Vongphachanh and junior ILB MJTafisi had 13 stops apiece. Graduate senior CB Andre Grayson also had seven tackles and he recovered Carter's forced fumble. Junior DE Byron Vaughns added a season-high seven tackles, while sophomore DT Tavian Coleman had a career-high five

Air Force QB Haaziq Daniels passed for 95 yards and a touchdown. He also rushed for 34 yards and a score. Brad Roberts led the Falcons in rushing with 136 yards and a touchdown on 29 carries.

Daniels' 40-yard touchdown pass to Amari Terry put Air Force in front 24-20 with 13:33 left in the game, but USU scored the next 14 points to rally for the win.

The Aggies went back in front for good, 34-27, on a 34-yard touchdown pass from Legas to junior WR Terrell Vaughn with 10:15 to go.

The Aggies scored on their first three possessions of the game, including a 31-yard touch-

down pass from Legas to graduate seniorWR Brian Cobbs that gave Utah State a 7-0 lead with 9:29 remaining in the first quarter.

Cobbs finished with a career-high 136 yards on eight catches, while Vaughn caught four passes for 52

Air Force tied it at 7-all on a 1-yard touchdown run by Roberts, but graduate senior PK Connor Coles regained the lead for Utah State courtesy of a 30-yard field goal with 1:18 left in the

The Falcons grabbed their first lead of the nightwhen Daniels scored from a yard out on a quarterback keeper on fourth down, making it 14-10 with 7:02 remaining in the half.

13 with 2:41 to go in the half.



Another 30-yard field goal from Senior CB Ajani Carter (12) tied his career-high with seven Coles pulled the Aggies to within 14- tackles and forced a pair of fourth quarter turnovers with an interception and fumble against the Falcons.



2022 UTAH STATE GAME RECAPS

/// GAME 5 RECAP vs. BYU ///





September 29, 2022 LAVELL EDWARDS STADIUM

SCORING SUMMARY

	1	2	3	4	FINAL
Utah State	7	10	3	6	26
BYU	14	3	14	7	38

First Quarter

USU-Legas 7 yd run (Coles kick, 10:39)

BYU- Hill 31 yd pass from Hall (Oldroyd kick, 9:56) UNLV-Tooley 34 yd interception return (Oldroyd kick, 8:35)

Second Quarter

USU-Coles 50 yd FG (9:34)

USU - Cobbs 14 yd pass from Legas (Coles kick, 5:04)

BYU-Oldroyd 45 yd FG (2:32)

Third Quarter

BYU- Erickson 14 yd pass from Hall (Oldroyd kick, 12:19)

USU-Coles 33 yd FG (10:03)

BYU- Epps 8 yd pass from Hall (Oldroyd kick, 6:12)

Fourth Quarter

BYU- Brooks 18 yd run (Oldroyd kick, 8:18)

USU-Cobbs 27 yd pass from Legas (Run failed, 1:09)

Attendance: 17.454

TEAM STATISTICS

	080	RAO
First Downs	24	20
Rushing	204	117
Passing	188	280
Total Offense	392	397
Fumbles: Number-Lost	1-1	1-0
Penalties: Number-Yards	8-68	10-82
Punts-Yards/Avg.	4-151/37.8	3-132/44.0
Punt returns: No-Yds-TD/Avg.	3-25-0/8.3	1-12-0/12.0
Kickoff Returns: No-Yds-TD/Avg.	1-17-0/17.0	3-82-0/27.3
Interceptions: No-Yds-TD	0-0-0	2-48-1
Fumble Returns: No-Yds-TD	1-0-0	0-0-0
PossessionTime	33:21	26:39
Third-Down Conversions	6-of-17	4-of-12

INDIVIDUAL RUSHING

USU: Tyler Jr., 18-104; Legas, 20-52, TD; Briggs, 10-46; Williams, 1-2.

BYU: Brooks, 11-90, TD; Davis, 8-39; Jackson, 2-4; Romney, 1-2; Katoa, 4-0; Team, 3-(-3); Hall, 3-(-15).

INDIVIDUAL PASSING (C-A-I, Yds, TD)

USU: Legas, 19-31-2, 188, 2

BYU: Hall, 17-27-0, 274, 3; Hill, 1-1-0, 6, 0.

INDIVIDUAL RECEIVING

USU: Cobbs, 10-96, 2TD; Vaughn, 5-46; McGriff, 1-28; Tyler Jr., 2-18; Briggs, 1-0.

BYU: Epps, 5-86, TD; Cosper, 3-56; Romney, 4-51; Hill, 2-46, TD; Rex, 2-21; Erickson, 1-14, TD: Hall, 1-6.

USU Punt Returns: Jones, 3-25. USU KO Returns: Vaughn, 1-17. USU Interception Returns: None. USU Fumble Returns: None.

USU Tackle Leaders: Vongphachanh, 9; Reynolds, 9; Tafisi, 8; Vaughns, 5; Larsen, 4; Neves, 4.

UTAH STATE STARTERS

OFFENSE		DEFENS	E	
	LT	South	DE	Grzesiak
	LG	Meacham	DT	Vakauta
	С	Dolphin	DT	Motu'apuaka
	RG	Lapuaho	DE	Joyner Jr.
	RT	Motes	ILB	Tafisi
	WR	Cobbs	ILB	Vongphachan
	WR	Vaughn	OLB	Neves
	WR	McGriff	S	Hall Jr.
	TE	Sterzer	CB	Anyanwu
	RB	Tyler Jr.	CB	Carter
	QB	Legas	S	Reynolds

DEEENICE



Junior QB Cooper Legas (5) was 19-of-31 passing for 188 yards with two touchdowns and two interceptions in Utah State's 38-26 loss at No. 19 BYU. Legas also rushed for 52 yards, including a touchdown.

PROVO, Utah - Junior QB Cooper Legas passed for 188 yards and two touchdowns, and ran for another score, but it wasn't enough as Utah State wrapped up non-conference play with a 38-26 loss at No. 19 BYU on Thursday, Sept. 29, 2022.

Legas, playing in place of the injured Logan Bonner, made his first-career start for the Aggies (1-4) and completed 19-of-31 passes. He also threw two interceptions. His favorite target on the night was graduate senior WR Brian Cobbs, who caught a career-high 10 passes for 96 yards and a career-best two touchdowns.

Jaren Hall was 17-of-27 for 273 yards and three touchdowns for the Cougars (4-1), who outscored Utah State 21-9 in the second half.

BYU finished with 396 yards of total offense, while Utah State tallied 394 total yards, including 206 on the ground.

The Aggies scored on their opening possession for the first time this season when Legas led them on a 12-play, 75-yard drive that he capped with a 7-yard touchdown run, the first of his career. The native of Orem, Utah, finished with a career-high 54 yards rushing on a career-best 20 carries.

Graduate senior RB CalvinTyler Jr. led all rushers in the game with 104 yards on 18 carries for his second 100-yard rushing game this season and the sixth of his career. Freshman RB Robert Briggs added 10 carries for 46 yards for USU.

Tyler also caught two passes for 18 yards, while junior WR Terrell Vaughn had five catches for 46 yards.

BYU tied the game at 7-all with 9:56 remaining in the first quarter, then grabbed a 14-7 lead less than two minutes later when MaxTooley intercepted a pass from Legas and returned it 34 yards for a touchdown.

A season-long 50-yard field goal from graduate senior PK Connor Coles cut the deficit to 14-10 with 9:34 left in the second quarter. Utah State moved back in front 17-14 when Cobbs caught the first of his two touchdowns, a 14-yarder from Legas with 5:04 remaining.

Coles also made a 33-yard field goal in the third quarter as he finished the game scoring eight points.

The two teams went into the halftime break knotted at 17-apiece after Jake Oldroyd made a 45-yard field goal with 2:32 left in the quarter.

BYU scored 21 of the first 24 points in the second half to pull away from the Aggies, who fought until the very end. Cobbs caught a 27-yard touchdown pass from Legas

with 1:09 to go in the game, making it

Utah State elected to go for a twopoint conversion, but did not get it. The Aggies also tried an onside kick, but the Cougars recovered and ran out the remainder of the clock.

Senior ILB AJ Vongphachanh and graduate senior S Hunter Reynolds had nine tackles apiece for the Aggies, while junior ILB MJTafisi added eight stops.

Reynolds also had a tackle for loss and pass breakup for the Aggies, while Tafisi had 1.0 sacks and Vongphachanh had 0.5TFLs.

Redshirt freshman Sike Larsen also had a sack for USU, while junior OLB Kaleo Neves tied his career-high with 1.5 tackles for loss.



Graduate senior S Hunter Reynolds (27) had nine tackles, which included 1.0 tackles for loss, to go along with one pass breakup against the Cougars.





/// GAME 4 RECAP vs. UNLV ///





September 24, 2022 MERLIN OLSEN FIELD AT MAVERIK STADIUM

SCORING SUMMARY

	1	2	3	4	FINAL
UNLV	14	13	7	0	34
Utah State	7	9	0	8	24

First Quarter

USU- McGriff 12 yd pass from Bonner (Coles kick, 6:00)

UNLV - Brumfield 4 yd run (Gutierrez kick, 3:01) UNLV - Brumfield 1 yd run (Gutierrez kick, 0:32)

Second Quarter

UNLV-Williams 6 yd pass from Brumfield (Gutierrez kick, 11:31)

USU-Team safety (8:55)

UNLV - Gutierrez 23 yd FG (5:22)

USU-Vaughn 10 yd pass from Bonner (Coles kick, 2:05)

UNLV - Gutierrez 26 yd FG (0:36)

Third Quarter

UNLV - Robbins 5 yd run (Gutierrez kick, 7:17)

Fourth Quarter

USU-Vaughn 39 yd pass from Bonner (McGriff pass from Cobbs,

Attendance: 17,454

TEAM STATISTICS

UNLV	USU
21	22
103	96
217	325
320	421
0-0	1-1
7-75	11-93
7-240/34.3	2-81/40.5
1-12-0/12.0	4-40-0/10.0
2-44-0/22.0	5-85-0/17.0
5-71-0	0-0-0
1-0-0	0-0-0
34:30	25:30
5-of-16	4-of-13
	21 103 217 320 0-0 7-75 7-240/34.3 1-12-0/12.0 2-44-0/22.0 5-71-0 1-0-0 34:30

INDIVIDUAL RUSHING

UNLV: Robbins, 28-81, TD; Reese, 3-16; Brumfield, 10-3, 2 TD; White, 1-3.

USU: Tyler Jr., 15-54; Briggs, 7-33; Bonner, 6-14; Makakona, 3-8.

INDIVIDUAL PASSING (C-A-I, Yds, TD)

UNLV: Brumfield, 21-31-0, 217, 1.

USU: Bonner, 27-41-5, 313, 3; Kotsanlee, 1-1-0, 12, 0.

INDIVIDUAL RECEIVING

UNLV: Weimer, 5-57; Zeon III, 4-43; N. Williams, 3-53; K. Williams, 3-46; Reese, 3-15; Robbins, 2-(-8); McKie, 1-11. USU: Cobbs, 6-83; Vaughn, 6-74, 2TD; Davis, 6-49; McGriff, 5-91, TD; Lane, 3-14; Briggs, 1-2.

USU Punt Returns: Jones, 4-40.

USU KO Returns: Jones, 3-39; Vaughn, 1-37; Anyanwu,

USU Interception Returns: None.

USU Fumble Returns: None.

USU Tackle Leaders: Vongphachanh, 10; Tafisi, 10; Motu'apuaka, 7, Reynolds, 7; Hall Jr., 6.

UTAH STATE STARTERS

OFFEINSE		DEFENSE		
LT	Edwards	DE	Grzesiak	
LG	Meacham	DT	Tuiaki	
С	Dolphin	DT	Motu'apuaka	
RG	Lapuaho	DE	Joyner Jr.	
RT	South	ILB	Tafisi	
WR	Cobbs	ILB	Vongphachanh	
WR	Vaughn	OLB	Neves	
WR	McGriff	S	Tatum	
TE	Tiavaasue	CB	Anyanwu	
RB	Tyler Jr.	CB	Carter	
QB	Bonner	S	Reynolds	



Graduate senior QB Logan Bonner (1) was 27-of-41 passing for 313 yards with three touchdowns and five interceptions in Utah State's 34-24 Mountain West home loss to UNLV.

LOGAN, Utah - UNLV QB Doug Brumfield passed for one touchdown and ran for two others to lead the Rebels past Utah State 34-24 in the Mountain West opener for both teams on Saturday, Sept. 24, 2022, on Merlin Olsen Field at Maverik Stadium.

Brumfield completed 21-of-31 passes for 217 yards and the one touchdown, to go along with touchdown runs of 4 and 1 yards, respectively.

Utah State graduate senior QB Logan Bonner was 27-of-41 for a season-best 313 yards and a season-high-tying three touchdowns, to go along with five interceptions. Bonner's 39-yard touchdown pass to junior WR Terrell Vaughn pulled the Aggies (1-3, 0-1 MW) to within 34-24 with 6:15 remaining in the game, but that's as close as they would get the rest

Vaughn was one of three different Aggies to catch six passes in the game as he finished with a career-high 49 yards and a career-best two touchdowns on his career-high six receptions. Senior WR Justin McGriff had five receptions for 91 yards and one touchdown.

McGriff and the Aggies scored first when he hauled in a 12-yard touchdown pass from Bonner with 7:21 to go in the opening quarter.

However, Brumfield's two touchdown runs gave the Rebels (3-1, 1-0 MW) a 14-7 lead late in the first quarter. UNLV never trailed after that.

Redshirt freshman WR NyNy Davis also had a career-high six catches for Utah State as he finished with a career-high 49 yards, while graduate senior WR Brian Cobbs had six catches for 83 vards.

Redshirt sophomoreTE Broc Lane, who was seeing his first significant action of the season after missing last year due to injury, caught a career-high three passes for a career-best 14

Utah State finished the game with 101 more yards of total offense as it had 421 yards (325 passing, 96 rushing) as compared to 320 (217 passing, 103 rushing) for UNLV, but USU committed six turnovers in the game with five interceptions and one fumble, while the Rebels did not turn it over once during the game. The Aggies also gave UNLV the ball at the USU 5-yard line following a bad snap on a punt as it failed to convert three of its five fourth-down attempts.

JeffWeimer led the Rebels in receiving with five catches for 57 yards, while Aidan Robbins had 81 yards rushing and a touchdown on 28 carries.

Junior ILB MJ Tafisi and senior ILB AJ Vongphachanh led the Aggies on the defensive side of the ball with 10 tackles apiece.

Vongphachanh also had one catch for 12 yards on a fake punt, which led to a first down. Junior P Stephen Kotsanlee completed the pass to Vongphachanh.

Utah State senior DT Hale Motu'apuaka added seven tackles, including 2.0 sacks and 2.5 tackles for loss, for the Aggies, all of which were career highs.

The Aggie defense finished the game with a season-high 4.0 sacks and a season-best 12.0 tackles for loss, and tied its season high with four pass breakups.

Redshirt freshman S Ike Larsen also blocked his second punt of the season, which resulted in a safety for Utah State.



Senior ILB AJ Vongphachanh (10) had 10 tackles, including 1.0 sacks and 2.0 tackles for loss, to go along with a pass breakup against the Rebels.



2022 UTAH STATE GAME RECAPS



/// GAME 3 RECAP vs. WEBER STATE ///





September 10, 2022 MERLIN OLSEN FIELD AT MAVERIK STADIUM

SCORING SUMMARY

	1	2	3	4	FINAL
Weber State	13	0	15	7	35
Utah State	7	0	0	0	7

First Quarter

WSU-Thompson 32 vd FG (6:09)

USU-Vaughn 100 yd kickoff return (Coles kick, 5:53)

WSU - Davis 17 yd run (Thompson kick, 5:04)

WSU-Thompson 20 yd FG (3:02)

Third Quarter

WSU - MacPherson 9 yd pass from Barron (Burgess rush, 3:18) WSU-Williams 33 yd interception return (Thompson kick, 2:43) **Fourth Quarter**

WSU- MacPherson 18 yd pass from Barron (Thompson kick, 6:42) Attendance: 17,781

TEAM STATISTICS

	WSU	USU
First Downs	22	18
Rushing	199	126
Passing	202	157
Total Offense	401	283
Fumbles: Number-Lost	1-0	0-0
Penalties: Number-Yards	8-56	11-101
Punts-Yards/Avg.	4-195/48.8	7-320/45.7
Punt returns: No-Yds-TD/Avg.	2-7-0/3.5	2-17-0/8.5
Kickoff Returns: No-Yds-TD/Avg.	2-39-0/19.5	4-140-1/35.0
Interceptions: No-Yds-TD	4-68-1	3-16-0
Fumble Returns: No-Yds-TD	0-0-0	0-0-0
PossessionTime	35:54	24:06
Third-Down Conversions	10-of-19	2-of-15

INDIVIDUAL RUSHING

WSU: Davis, 18-94, TD; Bankston, 18-53; Barron, 5-37; McMillan, 7-14; Cooper, 4-4; Jackson, 1-(-1); TEAM 2-(-2). USU: Tyler Jr., 18-64; Makakona, 8-27; Briggs, 2-21; Legas, 5-12; Cobbs, 1-3; Bonner, 1-(-1).

INDIVIDUAL PASSING (C-A-I, Yds, TD)

WSU: Barron, 11-22-3, 202, 2.

USU: Bonner, 12-31-3, 120, 0; Legas, 4-9-1, 37, 0.

INDIVIDUAL RECEIVING

WSU: Sharp, 4-87; MacPherson, 3-89, 2TD; Malone, 2-8; Hadley, 1-10: Davis 1-8.

USU: Vaughn, 4-36; McGriff, 3-42; Van Leeuwen, 3-33; Cobbs, 2-17; Briggs, 1-15; Williams, 1-7; Buchanan, 1-6;

USU Punt Returns: Jones. 2-17.

USU KO Returns: Vaughn, 4-140, TD.

USU Interception Returns: Paea, 1-16; Anyanwu, 1-0; Reynolds, 1-0.

USU Fumble Returns: None.

USU Tackle Leaders: Vongphachanh, 11; Reynolds, 10; Tafisi, 10; Anyanwu, 9; Tuiaki, 8; Hall Jr., 7.

UTAH STATE STARTERS

OFFENSE		DEFEN	SE
LT	Edwards	DE	Grzesiak
LG	Meacham	DT	Paea
С	Dolphin	DT	Vakauta
RG	Lapuaho	DE	Vaughns
RT	Motes	ILB	Tafisi
WR	Cobbs	ILB	Vongphachanh
WR	Van Leeuwen	OLB	Neves
WR	McGriff	S	Hall Jr.
TE	Sterzer	CB	Anyanwu
RB	Tyler Jr.	CB	Carter
QB	Bonner	S	Reynolds



Junior WR Terrell Vaughn (0) scored his first-career touchdown on a 100-yard kickoff return in Utah State's 35-7 home loss to Weber State. Vaughn finished the game with 176 all-purpose yards.

LOGAN, Utah - Weber State QB Bronson Barron passed for 202 yards and two touchdowns to help the Wildcats beat Utah State 35-7 in the Aggies' final non-conference home game on Saturday, Sept. 10, 2022, on Merlin Olsen Field at Maverik Stadium. Ranked No. 17 at the Football Championship Subdivision (FCS) level, the Wildcats (2-0) snapped an eight-game losing streak to Utah State (1-2).

Junior WR Terrell Vaughn provided the only points for the Aggies when he returned a kickoff 100 yards for a touchdown, giving the hosts a brief 7-3 lead with 5:53 remaining in the first quarter. That kickoff return is tied for the third-longest in school history and is one of eight for at least 100 yards.

Vaughn finished with 176 all-purpose yards on the night as he also hauled in a team- and career-high four catches for career-best 36 yards.

Senior WR Justin McGriff added three receptions for 42 yards, while junior WR Kyle Van Leeuwen tied his career-high with three receptions for 33 yards.

Weber State regained the lead for good less than a minute later when Josh Davis scored on a 17-yard touchdown run to make it 10-7. The Wildcats never looked back from there, but the Aggies had their chances.

Down 13-7 late in the first half, Utah State drove to the WSU 3-yard line, where it faced third-and-goal. The drive ended unsuccessfully when graduate senior QB Logan Bonner was intercepted in the end zone by the Wildcats' Maxwell Anderson.

Bonner finished the game just 12-of-31 passing for 120 yards and three interceptions, while junior QB Cooper Legas was 4-of-9 passing for 37 yards and one pick.

Utah State finished with 283 yards of total offense (157 passing, 126 rushing), while Weber State produced 401 yards (202 passing, 199 rushing). The Wildcats also possessed the ball for 35:54 and limited the Aggies to just 2-of-15 on third downs.

Senior ILB AJ Vongphachanh led Utah State's defensive effort as he had a season-high 11 tackles for his first double-digit tackle outing of the season and the second of his career. He also forced a fumble and had 1.0 tackles for loss.

Graduate senior S Hunter Reynolds had a season-high 10 tackles for the Aggies, which is the fourth double-digit tackle outing of his career. He also intercepted his second pass of the season and the third of his career, to go along with one pass breakup.

Junior ILB MJ Tafisi also had double-digit tackles for the Aggies as he tied his career-

high with 10 stops, to go along with a career-high-tying 2.0 tackles for loss, and a career-high-tying one pass breakup.

Senior CB Michael Anyanwu and graduate senior DT Phillip Paea each had an interception for Utah State, which was the first of their careers. Anyanwu also had a career-high nine tackles in the game, including 0.5 tackles for loss, while redshirt freshman DT SeniTuiaki added a career-best eight stops, which included 0.5 tackles for loss.

Junior P Stephen Kotsanlee had another career day for the Aggies as he had three punts of at least 50 yards (51, 51, 58) and a career-high-tying five punts downed inside the 20-yard line as he punted seven times for an Senior ILB AJ Vongphachanh (10) had a season-high 11 average of 45.7 yards.



tackles, including 1.0 tackles for loss, to go along with a forced fumble against the Wildcats.

STATE

/// GAME 2 RECAP vs. ALABAMA ///





September 3, 2022 BRYANT-DENNY STADIUM

SCORING SUMMARY

	1	2	3	4	FINAL
Utah State	0	0	0	0	0
Alabama	17	24	14	0	55

First Quarter

ALA- Reichard 45 yd FG (9:56)

ALA- Burton 5 yd pass from Young (Reichard kick, 5:55) ALA- Holden 9 yd pass from Young (Reichard kick, 3:06) Second Quarter

ALA- Burton 2 yd pass from Young (Reichard kick, 12:19) ALA- Holden 14 yd pass from Young (Reichard kick, 10:14)

ALA-Reichard 33 yd FG (2:56)

ALA- McClellan 8 yd pass from Young (Reichard kick, 0:15)

Third Quarter

ALA-Young 4 yd run (Reichard kick, 13:37)

ALA- McClellan 16 yd pass from Milroe (Reichard kick, 10:18) Attendance: 98.321

TEAM STATISTICS

	080	ALA
First Downs	7	30
Rushing	79	278
Passing	57	281
Total Offense	136	559
Fumbles: Number-Lost	3-0	0-0
Penalties: Number-Yards	11-110	6-40
Punts-Yards/Avg.	10-383/38.3	2-51/25.5
Punt returns: No-Yds-TD/Avg.	1-10-0/10.0	3-20-0/6.7
Kickoff Returns: No-Yds-TD/Avg.	0-0-0/0.0	1-18-0/18.0
Interceptions: No-Yds-TD	1-18-0	0-0-0
Fumble Returns: No-Yds-TD	0-0-0	0-0-0
<u>Possession Time</u>	28:09	31:51
Third-Down Conversions	3-of-17	6-of-10

INDIVIDUAL RUSHING

USU: Briggs, 10-28; Makakona, 6-14; Tyler Jr., 12-13; Vaughn, 1-10; Legas, 2-8; Davis, 1-6; Williams, 4-2; Bonner, 1-(-2).

ALA: Young, 5-100, TD; Gibbs, 9-93; Miller, 7-32; McClellan, 5-23; Williams, 3-15; Milroe, 2-10; Sanders, 1-5. INDIVIDUAL PASSING (C-A-I, Yds, TD)

USU: Bonner, 3-9-0, 39, 0; Legas, 3-8-0, 3, 0; Williams,

ALA: Young, 18-28-0, 195, 5; Milroe, 8-10-1, 76, 1; Simpson, 1-2-0, 10, 0.

INDIVIDUAL RECEIVING

USU: Cobbs, 2-33; Van Leeuwen, 2-1; Davis, 1-9; McGriff, 1-6; Vaughn, 1-6; Tyler Jr., 1-2.

ALA: Holden, 5-70, 2TD; Prentice, 5-60; Burton, 5-35, 2TD; McClellan, 2-25, 2TD; Bond, 2-23; Law, 2-22; Kitselman, 2-18; Sanders, 1-10; Williams, 1-7; Leary, 1-6; Gibbs, 1-5. USU Punt Returns: Larsen, 1-10.

USU KO Returns: None.

USU Interception Returns: Larsen, 1-18.

USU Fumble Returns: None.

USU Tackle Leaders: Larsen, 7; Hall Jr., 6; Anyanwu, 5; Carter, 5; Reynolds, 4; Okeke, 4; Neves, 3; Tafisi, 3; Moa, 3.

UTAH STATE STARTERS

OFFENS	SE .	DEFENS	Ε
LT	Edwards	DE	Grzesiak
LG	Mecham	DT	Paea
С	Dolphin	DT	Motu'apuaka
RG	Lapuaho	DE	Vaughns
RT	South	ILB	Tafisi
WR	Cobbs	ILB	Vongphachan
WR	Van Leeuwen	OLB	Neves
WR	McGriff	S	Hall Jr.
TE	Sterzer	CB	Anyanwu
RB	Tyler Jr.	CB	Carter
QB	Bonner	S	Reynolds



Redshirt freshman S lke Larsen (19) had a career-high seven tackles, to go along with his second-career interception, and a his first-career blocked punt in Utah State's 55-0 loss at No. 1 Alabama.

TUSCALOOSA, **Alabama** - Reigning HeismanTrophy winner Bryce Young threw five first-half touchdown passes as No. 1 Alabama handed Utah State its first road loss since the 2020 season, 55-0 in front of more than 98,000 fans on Saturday, Sept. 3, 2022, at Bryant-Denney Stadium.

The Aggies (1-1) began the game on offense and started with a bang as graduate senior QB **Logan Bonner** completed a 23-yard pass to graduate senior WR **Brian Cobbs** down the Utah State sideline. The CrimsonTide (1-0) defense stiffened after that, limiting the Aggies to just 35 yards and one first down the rest of the half. Meanwhile, Alabama racked up 350 yards and 22 first downs during the first 30 minutes of play, opening up a 41-0 advantage by the break.

Prior to Saturday night, the Aggies had won their last eight games away from home (seven road, one neutral site), which was the longest active streak in the nation.

Redshirt freshman S **Ike Larsen** shined for the Aggies on defense as he led the team with both a game- and career-high seven tackles, to go along with his second interception in as many games, and a blocked punt late in the fourth quarter, which was the first of his career. For USU, it was its third blocked punt in its last four games as it set a school record with two blocked punts at No. 19 San Diego State in the 2021 Mountain West Championship game.

In limited action, **Bonner** finished 3-of-9 passing for 39 yards, while junior QB **Cooper Legas** was 3-of-8 passing for three yards and sophomore QB **Levi Williams** was 2-of-5 passing for 15 yards.

Cobbs finished with two receptions on the night for 33 yards. Ground-wise, freshman RB Robert Briggs led Utah State with 28 yards on a career-high-tying 10 carries, while graduate senior RB Calvin Tyler Jr. carried the ball 12 times for 13 yards.

The Aggies, who were shut out for the first time since 2007 against No. 19 Boise State, a 52-0 result, finished with 136 yards and only seven first downs.

For just the second time under head coach **Blake Anderson**, USU did not commit a turnover in the game, while intercepting a pass and blocking a punt.

Alabama racked up 559 yards of total offense and 30 first downs. Young, who played into the third quarter, was 18-of-28 passing for 195 yards and those five touchdowns. He also led the Tide on the ground with 100 yards and a touchdown on five carries.

Defensively, Utah State had 5.0 tackles for loss, including 1.0 sacks, to go along with two

pass breakups and the one interception. Graduate junior DE Daniel Grzesiak had the lone sack for USU, while graduate senior S Hunter Reynolds and senior CB Ajani Carter both had pass breakups. Other Aggies with tackles for loss included senior CB Michael Anyanwu, who finished the game with five tackles, sophomore DT Tavian Coleman, sophomore DE John Ward and redshirt freshman DT Seni Tuiaki, who tied his career high with two tackles.

Junior P **Stephen Kotsanlee** made the most of his opportunities as he tied his career high of 10 punts for an average of 38.3 yards. He also had a career-high four punts of at least 50 yards (51, 52, 53, 60), including a season long of 60, and he had four of his punts downed inside the 20-yard line.



season long of 60, and he had four of his punts downed inside the 20-yard line.

Junior P Stephen Kotsanlee (63) tied his career-high with 10 punts against the Crimson Tide. He also had a career-high four punts of at least 50 yards and had four punts downed inside the 20-yard line.



2022 UTAH STATE GAME RECAPS



/// GAME 1 RECAP vs. UCONN ///





August 27, 2022

MERLIN OLSEN FIELD AT MAVERIK STADIUM

SCORING SUMMARY

	1	2	3	4	HINAL
UConn	14	0	0	6	20
Utah State	0	24	0	7	31

First Quarter

UCONN - Roberson 1 yd rush (Ruelas kick, 10:05)

UCONN - Marion 13 yd pass from Turner (Ruelas kick, 1:38)

Second Quarter

USU-Van Leewuen 11 yd pass from Bonner (Coles kick, 12:28

USU- Briggs 23 yd rush (Coles kick, 3:42)

USU- McGriff 14 yd pass from Bonner (Coles kick, 1:48)

USU- Coles 45 yd FG (0:01)

Third Quarter

None

Fourth Quarter

UCONN - 47 yd FG Ruelas (13:28)

UCONN - 54 yd FG Ruelas (10:09)

USU- Cobbs 11 yd pass from Bonner (Coles kick, 6:00)

Attendance: 19,553

TEAM STATISTICS

	UCONN	USU
First Downs	21	31
Rushing	245	261
Passing	119	281
Total Offense	364	542
Fumbles: Number-Lost	1-1	2-2
Penalties: Number-Yards	4-35	6-60
Punts-Yards/Avg.	6-246/41.0	5-241/48.2
Punt returns: No-Yds-TD/Avg.	0-0-0/20.0	0-0-0/0.0
Kickoff Returns: No-Yds-TD/Avg.	4-88-0/22.0	0-0-0/0.0
Interceptions: No-Yds-TD	0-0-0	2-10-0
Fumble Returns: No-Yds-TD	2-0-0	1-0-0
<u>PossessionTime</u>	28:17	31:43
Third-Down Conversions	6-of-15	6-of-15

INDIVIDUAL RUSHING

UCONN: Carter, 20-190; Millen 2-22; Brewton, 5-18; Roberson, 3-8, TD; Z. Turner, 3-4; Houston, 2-3; Harrison, 1-3; Burns, 1-1; Team, 1-0; A. Turner1-(-4).

USU: Tyler Jr., 33-161; Briggs, 10-85, TD; Makakona, 3-11;

Bonner, 4-6; L. Williams, 1-4.

INDIVIDUAL PASSING (C-A-I, Yds, TD)

UCONN: Turner, 12-31-2, 109, 1; Roberson, 1-2-0, 10, 0. **USU:** Bonner, 20-29-0, 281, 3; L. Williams, 0-1-0, 0, 0; Cobbs, 0-1-0, 0, 0.

INDIVIDUAL RECEIVING

UCONN: A. Turner, 3-32; Clercius, 3-28; Dixon, 2-29; Houston, 2-(-3); Marion, 1-13, TD; Carter, 1-10; Brewton, 1-10. USU: Cobbs, 8-108, TD; Van Leeuwen, 3-54, TD; McGriff, 3-53, TD; Tyler Jr., 2-33; Briggs, 1-16; Vaughn, 1-11; Sterzer, 1-8; Davis, 1-(-2).

USU Punt Returns: Jones, 2-0.

USU KO Returns: None.

USU Interception Returns: Reynolds, 1-6; Larsen, 1-4.

USU Fumble Returns: None.

USU Tackle Leaders: Tafisi 10, Carter 7, Neves 7, Vongphachanh 7, Reynolds 6, Hall Jr. 6.

UTAH STATE STARTERS

OFFENSE			DEFENSE			
	LT	Edwards	DE	Grzesiak		
	LG	Mecham	DT	Paea		
	С	Dolphin	DT	Motu'apuaka		
	RG	Lapuaho	DE	Vaughns		
	RT	South	ILB	Tafisi		
	WR	Cobbs	ILB	Vongphachanh		
	WR	Van Leeuwen	OLB	Neves		
	WR	Vaughns	S	Hall Jr.		
	WR	McGriff	CB	Anyanwu		
	RB	Tyler	CB	Carter		
	QB	Bonner	S	Reynolds		



Graduate senior QB Logan Bonner (1) was 20-of-29 passing for 281 yards and three touchdowns in Utah State's 31-20 season-opening home win against UConn.

LOGAN, Utah- Utah State graduate senior QB Logan Bonner was 20-of-29 passing for 281 yards and three touchdowns, while graduate senior RB CalvinTyler Jr. gained a career-high 161 yards on a career-best 33 carries to lead Utah State to a season-opening 31-20 home win against UConn on Merlin Olsen Field at Maverik Stadium on Saturday, Aug. 27, 2022.

Utah State, who scored 24 unanswered points to rally back from a 14-point first quarter deficit, made it a habit of rallying from double-digit deficits during the 2021 campaign, as it has now won seven games when trailing by 10 or more points under head coach **Blake Anderson**.

Utah State had seven players start their first-career game, while 20 players made their Aggie debut on Saturday.

Graduate senior WR **Brian Cobbs** made his Aggie debut by leading all receivers in the game with a career-high eight catches for a career-best 108 yards and a touchdown. Overall, it was his first-career 100-yard game.

Bonner also threw touchdown passes to junior WR **Kyle Van Leeuwen** and senior WR **Justin McGriff** as that duo caught three passes each for 54 and 53 yards, respectively. For Van Leeuwen, his receiving yards are a career-best and his three receptions tied his career high. Junior college transfer **Terrell Vaughn** added two receptions for 41 yards in his first game for USU.

In all, Utah State amassed 542 yards of total offense, including 261 on the ground.

The Huskies led 14-0 at the end of the first quarter following a 1-yard touchdown run by Ta'Quan Roberson and a 13-yard touchdown pass from ZionTurner to Keelan Marion. Turner was 12-of-31 passing for 109 yards and one touchdown to go along with two interceptions. UConn's Nate Carter led all rushers in the game with 190 yards on 20 carries.

Utah State began its comeback in the second quarter when Bonner found Van Leeuwen from 11 yards to cut the deficit to 14-7 with 12:28 left until the half. The Aggies then scored 17 more points in the final 3:42 of the quarter on a 23-yard touchdown run by freshman RB **Robert Briggs**, a 14-yard touchdown pass from Bonner to McGriff and a 45-yard field goal by graduate senior PK **Connor Coles**. Briggs finished the game with 85 yards on 10 carries.

The Huskies pulled within 24-20 with 10:09 left in the fourth quarter following a pair of 47- and 54-yard field goals from Noe Ruelas, but Cobbs' 11-yard touchdown reception with six minutes to go cemented the win.

UConn's final series of the game ended with 4:46 left after redshirt freshman S Ike Larsen

intercepted a pass by Turner. Graduate senior S **Hunter Reynolds** also had an interception for the Aggies.

Junior ILB MJTafisi led Utah State in tackles with a career-high 10, including a career-best 2.0 tackles for loss in his Aggie debut, while senior CB Ajani Cater tied his career-high with seven stops and a forced fumble that was recovered by graduate junior DE Daniel Grzesiak in his first game for USU. Junior OLB Kaleo Neves also had a career-high in tackles with seven.

UConn's Jackson Mitchell had a game-high 16 tackles, including 1.0 sacks, to go along with a forced fumble and fumble recovery.

Utah State racked up 11.0 tackles for loss, 11 quarterback hurries and four pass breakups.



Junior ILB MJTafisi (2) had a career-high 10 tackles, including a career-best 2.0 tackles for loss, in his Aggie debut against the Huskies.





2022 TEAM STATISTICS

Team Statistics	USU	OPP
SCORING	279	367
Points Per Game	23.25	30.58
FIRST DOWNS	243	252
Rushing	108	119
Passing	109	106
Penalty	26	27
RUSHING YARDAGE	1945	2378
Yards gained	2193	2613
Yards lost	248	235
Attempts	515	483
Avg Per Attempt	3.8	4.9
Avg Per Game	162.1	198.2
TDs Rushing	14	17
PASSING YARDAGE	2402	2381
Att-Comp-Int	375-215-18	343-184-11
Avg Per Attempt	6.41	6.94
Avg Per Catch	11.17	12.94
Avg Per Game	200.17	198.42
TDs Passing	17	24
TOTAL OFFENSE	4347	4759
Total Plays	890	826
Avg Per Play	4.9	5.8
Avg Per Game	362.3	396.6
KICK RETURNS: #-YARDS	26-479	22-427
PUNT RETURNS: #-YARDS	21-196	15-97
INT RETURNS: #-YARDS	11-90	18-310
KICK RETURN AVERAGE	18.42	19.41
PUNT RETURN AVERAGE		
INT RETURN AVERAGE	9.33 8.18	6.47 17.22
FUMBLES-LOST	12-6	11-6
PENALTIES-YARDS	103-953	85-751
Avg Per Game	79.42	62.58
PUNTS-YARDS	63-2718	60-2193
Avg Per Punt	43.14	36.55
Net Punt Avg	39.06	32.95
KICKOFFS-YARDS	56-3364	71-4299
Avg Per Kick	60.07	60.55
Net Kick Avg	44.95	42.82
TIME OF POSSESSION	05:50:26	06:09:34
Per Game	29:12	30:48
3RD-DOWN CONVERSIONS	61-188	70-172
3rd-Down Pct	32.45 %	40.70 %
4TH-DOWN CONVERSIONS	18-34	8-14
4th-Down Pct	52.94 %	57.14 %
SACKS BY-YARDS	23-126	26-133
MISC YARDS	0	14
TOUCHDOWNS SCORED	35	44
FIELD GOALS-ATTEMPTS	11-16	19-25
ON-SIDE KICKS	0-1	0-4
RED-ZONE SCORES	26-37	40-43
RED-ZONE TOUCHDOWNS	18-37	29-43
PAT-ATTEMPTS	32-32	40-41
ATTENDANCE	101,724	254,431
Dates-Avg Per Date	6-16,954	6-42,405

Conf	Date	Opponent	WL	Score	Record	Time	Attend
	08/27/2022	UCONN	W	31-20	1-0 , 0-0	03:34	19,553
	09/03/2022	at Alabama	L	0-55	1-1 , 0-0	03:40	98,321
	09/10/2022	WEBER ST.	L	7-35	1-2 , 0-0	03:14	17,781
*	09/24/2022	UNLV	L	24-34	1-3 , 0-1	03:42	17,454
	09/29/2022	at BYU	L	26-38	1-4 , 0-1	03:37	59,417
*	10/08/2022	AIR FORCE	W	34-27	2-4 , 1-1	03:10	19,105
*	10/15/2022	at Colorado St.	W	17-13	3-4 , 2-1	03:29	35,009
*	10/22/2022	at Wyoming	L	14-28	3-5 , 2-2	03:06	21,420
*	11/05/2022	NEW MEXICO	W	27-10	4-5 , 3-2	03:16	14,154
*	11/12/2022	at Hawaii	W	41-34	5-5 , 4-2	03:24	8,862
*	11/19/2022	SAN JOSE ST.	W	35-31	6-5 , 5-2	03:26	13,677
*	11/25/2022	at Boise St.	L	23-42	6-6 , 5-3	03:32	31,402

^{*} = Conference game

Score by Quarters	1st	2nd	3rd	4th	Total
Utah St.	62	88	64	65	279
Opponents	98	109	80	80	367

0-0

Neutral Site #-Avg

2022 INDIVIDUAL STATS



#	Rushing	GP	ATT	GAIN	LOSS	NET	AVG	TD	LG	AVG/G
4	Tyler Jr., Calvin	12	237	1071	28	1043	4.4	7	31	86.92
22	Briggs, Robert	10	74	368	15	353	4.8	1	24	35.30
5	Legas, Cooper	9	96	396	118	278	2.9	2	32	30.89
0	Vaughn, Terrell	12	11	67	1	66	6.0	1	15	5.50
	Makakona, Pailate	4	20	64	4	60	3.0	0	9	15.00
7	Davenport, Bishop	2	29	86	38	48	1.7	2	19	24.00
16	Williams, Levi	5	8	46	10	36	4.5	0	25	7.20
23	Wilmore, Jordan	11	11	36	0	36	3.3	0	7	3.27
1	Bonner, Logan	4	12	22	5	17	1.4	0	6	4.25
6	Davis, NyNy	12	2	15	0	15	7.5	0	9	1.25
63	Kotsanlee, Stephen	12	1	10	0	10	10.0	0	10	0.83
8	Cobbs, Brian	12	2	6	0	6	3.0	0	3	0.50
59	Coles, Connor	11	1	6	0	6	6.0	1	6	0.55
	Team	12	11	0	29	-29	-2.6	0	0	-2.42
	Total	12	515	2193	248	1945	3.8	14	32	162.08
	Opponents	12	483	2613	235	2378	4.9	17	91	198.17

#	Passing	GP	Rating	COMP-ATT-INT	PCT	YDS	TD	LG	AVG/G
5	Legas, Cooper	9	128.88	128-209-9	61.24 %	1465	11	75	162.78
1	Bonner, Logan	4	117.32	62-110-8	56.36 %	753	6	44	188.25
7	Davenport, Bishop	2	86.23	20-35-1	57.14 %	145	0	16	72.50
16	Williams, Levi	5	41.79	4-15-0	26.67 %	27	0	11	5.40
63	Kotsanlee, Stephen	12	200.80	1-1-0	100.00 %	12	0	12	1.00
8	Cobbs, Brian	12	0.00	0-2-0	0.00 %	0	0	0	0.00
	Team	12	0.00	0-1-0	0.00 %	0	0	0	0.00
0	Vaughn, Terrell	12	0.00	0-2-0	0.00 %	0	0	0	0.00
	Total	12	116.50	215-375-18	57.33 %	2402	17	75	200.17
	Opponents	12	128.63	184-343-11	53.64 %	2381	24	62	198.42

#	Receiving	GP	NO	YDS	AVG	TD	LG	AVG/G
8	Cobbs, Brian	12	70	844	12.06	4	44	70.33
0	Vaughn, Terrell	12	52	590	11.35	5	75	49.17
10	McGriff, Justin	12	30	438	14.60	4	41	36.50
4	Tyler Jr., Calvin	12	13	128	9.85	1	35	10.67
83	Sterzer, Josh	10	9	117	13.00	1	68	11.70
6	Davis, NyNy	12	14	97	6.93	0	14	8.08
9	Van Leeuwen, Kyle	3	8	88	11.00	1	31	29.33
87	Lane, Broc	8	6	39	6.50	1	16	4.88
22	Briggs, Robert	10	7	31	4.43	0	16	3.10
10	Vongphachanh, AJ	12	1	12	12.00	0	12	1.00
85	Buchanan, Parker	5	2	9	4.50	0	6	1.80
	Williams, Xavier	4	1	7	7.00	0	7	1.75
26	Rowan, Kyrese	7	1	2	2.00	0	2	0.29
7	Davenport, Bishop	2	1	0	0.00	0	0	0.00
84	MacGillivray, Ryder	8	0	0	NaN	0	0	0.00
81	Royals, Jalen	11	0	0	NaN	0	0	0.00
15	Tia, Otto	12	0	0	NaN	0	0	0.00
16	Williams, Levi	5	0	0	NaN	0	0	0.00
	Total	12	215	2402	11.17	17	75	200.17

#	Punt Returns	NO	YRDS	AVG	TD	LG
31	Jones, Cooper	19	130	6.84	0	18
39	Smith, Jaden	1	56	56.00	1	56
19	Larsen, Ike	1	10	10.00	0	10
	Total	21	196	9.33	1	56
	Opponents	15	97	6.47	0	20

#	Interceptions	NO	YRDS	AVG	TD	LG
19	Larsen, Ike	4	60	15.00	1	36
27	Reynolds, Hunter	3	6	2.00	0	6
90	Paea, Phillip	1	16	16.00	0	16
12	Carter, Ajani	1	8	8.00	0	8
22	Anyanwu, Michael	1	0	0.00	0	0
	Hall, jr., Gurvan	1	0	0.00	0	0
	Total	11	90	8.18	1	36
	Opponents	18	310	17.22	3	54

#	Kick Returns	NO	YRDS	AVG	TD	LG
0	Vaughn, Terrell	15	382	25.47	1	100
31	Jones, Cooper	3	39	13.00	0	20
87	Lane, Broc	5	38	7.60	0	14
33	Alford, Max	1	11	11.00	0	11
22	Briggs, Robert	1	9	9.00	0	9
10	McGriff, Justin	1	0	0.00	0	0
	Total	26	479	18.42	1	100
	Opponents	22	427	19.41	0	37

#	Fumble Returns	NO	YRDS	AVG	TD	LG
27	Reynolds, Hunter	1	55	55.00	1	55
21	Grayson, Andre	1	0	0.00	0	0
9	Grzesiak, Daniel	1	0	0.00	0	0
16	Nance, Jamie	1	0	0.00	0	0
	Total	4	55	13.75	1	55
	Opponents	4	0	0.00	0	0



						PAT				
#	Scoring	TD	FG	KICK	RUSH	RCV	PASS	DXP	SAF	PTS
59	Coles, Connor	1	11	32-32	_	_	_	_	_	71
4	Tyler Jr., Calvin	8	-	_	_	_	_	-	_	48
0	Vaughn, Terrell	7	_	_	0-1	_	_	_	_	42
8	Cobbs, Brian	4	-	_	_	1	1-1	-	_	26
10	McGriff, Justin	4	_	-	_	_	_	_	_	24
7	Davenport, Bishop	2	_	_	_	_	_	_	_	12
5	Legas, Cooper	2	_	_	_	_	0-1	_	_	12
22	Briggs, Robert	1	-	_	_	_	_	-	_	6
87	Lane, Broc	1	_	_	_	_	_	_	_	6
19	Larsen, Ike	1	_	_	_	_	_	_	_	6
27	Reynolds, Hunter	1	_	_	_	_	_	_	_	6
39	Smith, Jaden	1	-	_	_	_	_	-	_	6
83	Sterzer, Josh	1	_	_	_	_	_	_	_	6
9	Van Leeuwen, Kyle	1	-	_	_	_	_	-	_	6
	Team		_	_		_			1	2
	Total	35	11	32-32	0-1	1	1-2	_	1	279
	Opponents	44	19	40-41	2-2	1	1-1	_	-	367

#	Fleid Goals	FGM-FGA	PCT	120	20-29	30-39	40-49	50+	LG	BLK
59	Coles, Connor	11-16	68.75 %	0-0	3-3	3-4	4-6	1-3	50	1
	Total	11-16	68.75 %	0-0	3-3	3-4	4-6	1-3	50	1
	Opponents	19-25	76.00 %	0-0	2-2	5-8	6-8	6-7	54	0

FG Sequence	Utah St.	Opponents
UConn	(45)	(47),(54)
Alabama	-	(45),(33)
Weber St.	-	(32),(20),47
UNLV	-	(23),(26)
BYU	(50),(33)	(45),33,35
Air Force	(30),(30)	(40),(51)
Colorado St.	45,52,(48)	(23),39,(35)
Wyoming	-	(43),55,(51)
New Mexico	41,(49),(27)	(31),53
Hawaii	(21),39,(42)	(49),(19)
San Jose St.	-	(41)
Boise St.	52,(22)	-

#	All Purpose	G	RUSH	RCV	PR	KR	IR	Total	AVG/G
4	Tyler Jr., Calvin	12	1043	128	0	0	0	1171	97.58
0	Vaughn, Terrell	12	66	590	0	382	0	1038	86.50
8	Cobbs, Brian	12	6	844	0	0	0	850	70.83
10	McGriff, Justin	12	0	438	0	0	0	438	36.50
22	Briggs, Robert	10	353	31	0	9	0	393	39.30
5	Legas, Cooper	9	278	0	0	0	0	278	30.89
31	Jones, Cooper	12	0	0	130	39	0	169	14.08
83	Sterzer, Josh	10	0	117	0	0	0	117	11.70
6	Davis, NyNy	12	15	97	0	0	0	112	9.33
9	Van Leeuwen, Kyle	3	0	88	0	0	0	88	29.33
87	Lane, Broc	8	0	39	0	38	0	77	9.63
19	Larsen, Ike	11	0	0	10	0	60	70	6.36
	Makakona, Pailate	4	60	0	0	0	0	60	15.00
39	Smith, Jaden	11	0	0	56	0	0	56	5.09
7	Davenport, Bishop	2	48	0	0	0	0	48	24.00
16	Williams, Levi	5	36	0	0	0	0	36	7.20
23	Wilmore, Jordan	11	36	0	0	0	0	36	3.27
1	Bonner, Logan	4	17	0	0	0	0	17	4.25
90	Paea, Phillip	3	0	0	0	0	16	16	5.33
10	Vongphachanh, AJ	12	0	12	0	0	0	12	1.00
33	Alford, Max	12	0	0	0	11	0	11	0.92
63	Kotsanlee, Stephen	12	10	0	0	0	0	10	0.83
85	Buchanan, Parker	5	0	9	0	0	0	9	1.80
12	Carter, Ajani	9	0	0	0	0	8	8	0.89
	Williams, Xavier	4	0	7	0	0	0	7	1.75
59	Coles, Connor	11	6	0	0	0	0	6	0.55
27	Reynolds, Hunter	12	0	0	0	0	6	6	0.50
26	Rowan, Kyrese	7	0	2	0	0	0	2	0.29
	Team	12	-29	0	0	0	0	-29	-2.42
	Total	12	1945	2402	196	479	90	5112	426.00
	Opponents	12	2378	2381	97	427	310	5593	466.08

#	Total Offense	G	Plays	Rush	Pass	Total	AVG/G
5	Legas, Cooper	9	305	278	1465	1743	193.67
4	Tyler Jr., Calvin	12	237	1043	0	1043	86.92
1	Bonner, Logan	4	122	17	753	770	192.50
22	Briggs, Robert	10	74	353	0	353	35.30
7	Davenport, Bishop	2	64	48	145	193	96.50
0	Vaughn, Terrell	12	13	66	0	66	5.50
16	Williams, Levi	5	23	36	27	63	12.60
	Makakona, Pailate	4	20	60	0	60	15.00
23	Wilmore, Jordan	11	11	36	0	36	3.27
63	Kotsanlee, Stephen	12	2	10	12	22	1.83
6	Davis, NyNy	12	2	15	0	15	1.25
8	Cobbs, Brian	12	4	6	0	6	0.50
59	Coles, Connor	11	1	6	0	6	0.55
	Team	12	12	-29	0	-29	-2.42
	Total	12	890	1945	2402	4347	362.25
	Opponents	12	826	2378	2381	4759	396.58

#	Punting	NO	YDS	AVG	LG	ТВ	FC	i20	50+	BLK
63	Kotsanlee, Stephen	62	2718	43.84	60	8	16	23	22	0
	Team	1	0	0.00	0	0	0	0	0	1
	Total	63	2718	43.14	60	8	16	23	22	1
	Opponents	59	2153	36.49	53	1	21	19	4	3

#	Kickoffs	NO	YDS	AVG	ТВ	ОВ
89	Nimrod, Elliott	56	3364	60.1	21	6
	Total	56	3364	60.1	21	6
	Opponents	71	4299	60.5	39	0

52

2022 INDIVIDUAL STATISTICS



				٦	Tackles		Sacks	Pass I	Defens	e	Fumble	es	Bloc	:ked
#	Defensive Leaders	GP	Solo	ASST	TOT	TFL-YDS	NO-YDS	INT-YDS	BU	QBH	RCV-YDS	FF	KICK	SAF
10	Vongphachanh, AJ	12	33	59	92.0	8.0-18	2.0-5	_	3	3	_	2	_	_
27	Reynolds, Hunter	12	53	35	88.0	2.5-6	_	3-6	7	_	1-55	_	_	_
2	Tafisi, MJ	8	27	42	69.0	9.0-25	1.0-9	_	1	_	_	_	-	_
23	Neves, Kaleo	12	28	25	53.0	6.5-22	1.5-9	_	2	1	_	1	_	_
11	Vaughns, Byron	10	19	30	49.0	6.5-22	1.0-8	_	_	9	_	1	-	_
9	Grzesiak, Daniel	12	22	26	48.0	10.5-47	6.5-40	_	1	8	1-0	1	_	_
22	Anyanwu, Michael	10	31	12	43.0	2.0-5	_	1-0	10	_	_	_	-	_
12	Carter, Ajani	9	23	13	36.0	1.0-3	_	1-8	5	1	_	2	_	_
6	Hall, jr., Gurvan	8	23	13	36.0	1.5-3	_	1-0	2	_	_	_	_	_
19	Larsen, Ike	11	19	14	33.0	3.0-18	2.0-17	4-60	2	2	_	_	3	_
8	Motu'apuaka, Hale	11	13	19	32.0	6.5-28	4.0-23	_	_	1	_	_	-	_
33	Alford, Max	12	18	13	31.0	2.0-6	_	_	_	_	_	_	_	_
21	Grayson, Andre	12	16	11	27.0	_	_	_	3	_	1-0	_	_	_
0	Joyner Jr., Patrick	12	11	16	27.0	2.5-9	1.0-4	_	1	2	_	_	_	_
94	Coleman, Tavian	12	10	13	23.0	3.5-5	1.0-1	_	_	1	_	_	1	_
4	Tatum, Dominic	12	17	6	23.0	2.0-7	1.0-3	_	_	_	_	_	l –	_
5	Okeke, Omari	9	8	8	16.0	2.0-4	_	_	1	_	_	_	l –	_
48	Tuiaki, Seni	4	5	10	15.0	2.5-5	_	_	1	_	_	_	_	_
40	Moa, Sione	10	5	7	12.0	1.0-6	1.0-6	_	_	_	_	_	_	_
96	Vakauta, Poukesi	10	3	7	10.0	1.5-2	_	_	_	_	_	_	_	_
42	Ward, John	9	3	7	10.0	3.0-4	_	_	_	_	_	_	_	_
7	Steele, Xavion	12	4	5	9.0	_	_	_	2	_	_	_	_	_
44	Maile, Bo	10	5	2	7.0	1.0-1	1.0-1	_	_	_	_	_	_	_
18	Drew, Jordan	5	3	1	4.0	_	_	_	_	_	_	_	_	_
87	Lane, Broc	8	3	1	4.0	_	_	_	_	_	_	_	_	_
39	Smith, Jaden	11	3	1	4.0	_	_	_	_	_	_	_	_	_
15	Tia, Otto	12	2	2	4.0	_	_	_	_	_	_	_	_	_
6	Davis, NyNy	12	3	_	3.0	_	_	_	_	_	_	_	_	_
45	Migao, Enoka	7	1	2	3.0	_	_	_	_	_	_	_	_	_
16	Nance, Jamie	12	2	1	3.0	_	_	_	_	_	1-0	_	_	_
10	McGriff, Justin	12	2	_	2.0	_	_	_	_	_	_	_	_	_
90	Paea, Phillip	3	1	1	2.0	_	_	1-16	1	_	_	_		_
TM	Team	12	2	_	2.0	2.0-6	_	_	_	_	_	_	_	1
1	Bonner, Logan	4	1	_	1.0		_	_		_	_		_	_
8	Cobbs, Brian	12	1	_	1.0	_	_	_	_	_	_	_	_	
59	Coles, Connor	11	1	_	1.0	_	_	_		_	_		_	_
49	Garcia, Jacob	12	_	1	1.0		_	_			_			
20		12	_	1	1.0	_	_	_	_	_	_	_	_	_
	Joyce, Cole	7	1	_		_	_	_					_	
17	Marion, Luke				1.0		_		_	_	_	_		_
79	Meacham, Wade	12 12	1	_	1.0	_	_	_	_	_	_	_	_	_
89	Nimrod, Elliott			_	1.0	_	_	_	_	_	_	_	_	_
83	Sterzer, Josh	10	1	_	1.0	_	_	_	_	_	_	_		_
11	Tiavaasue, Ron	4	1	_	1.0	_	_	_	_	_	_	_	_	_
9	Van Leeuwen, Kyle	3	1	_	1.0	_	_	_	_	_	_	_	_	_
0	Vaughn, Terrell	12	1	_	1.0	_	_	_	_	_	_	_	_	_
23	Wilmore, Jordan	11	1	_	1.0	_	_	_	_	_	_	_	_	_
22	Briggs, Robert	10	_	_	_	_	_	_	_	_	_	_	_	_
7	Davenport, Bishop	2	_	_		_	_	_		_	_	_	_	_
5	Legas, Cooper	9	_	_	_	_	_	_	_	_	_	_	_	_
4	Tyler Jr., Calvin	12	_					_						
	Total	12	429	404	833.0	80.0-252	23.0-126	11-90	42	28	4-55	7	4	1



			/// OFFE	ENSIVE ST	TARTERS	GAME-BY	-GAME	///			
OFFENSE	WR	WR	LT	LG	ос	RG	RT	WR/TE*	WR	RB	QB
Connecticut	McGriff H	K. Van Leeuwen	Edwards	Meacham	Dolphin	Lapuaho	South	Sterzer*	Cobbs	Tyler Jr.	Bonner
at Alabama	McGriff I	K.Van Leeuwen	Edwards	Meacham	Dolphin	Lapuaho	South	Sterzer*	Cobbs	Tyler Jr.	Bonner
Weber State	McGriff I	K. Van Leeuwen	Edwards	Meacham	Dolphin	Lapuaho	Motes	Sterzer*	Cobbs	Tyler Jr.	Bonner
UNLV	McGriff	Vaughn	Edwards	Meacham	Dolphin	Lapuaho	South	Tiavaasue*	Cobbs	Tyler Jr.	Bonner
at BYU	McGriff	Vaughn	South	Meacham	Dolphin	Lapuaho	Motes	Sterzer*	Cobbs	Tyler Jr.	Legas
Air Force	McGriff	Vaughn	South	Meacham	Dolphin	Lapuaho	Motes	Sterzer*	Cobbs	Tyler Jr.	Legas
at Colorado State	McGriff	Vaughn	Edwards	Meacham	Dolphin	Lapuaho	South	Davis	Cobbs	Tyler Jr.	Legas
at Wyoming	McGriff	Vaughn	Edwards	Meacham	Dolphin	Lapuaho	South	Sterzer*	Cobbs	Tyler Jr.	Davenport
New Mexico	McGriff	Vaughn	Edwards	Meacham	Dolphin	Lapuaho	South	Sterzer*	Cobbs	Tyler Jr.	Legas
at Hawai'i	McGriff	Vaughn	Edwards	Meacham	Dolphin	Lapuaho	Motes	Sterzer*	Cobbs	Tyler Jr.	Legas
San José State	McGriff	Vaughn	Edwards	Meacham	Dolphin	Lapuaho	South	Sterzer*	Cobbs	Tyler Jr.	Legas
at Boise State	Royals	Vaughn	Edwards	Meacham	Dolphin	Lapuaho	South	Sterzer*	Cobbs	Tyler Jr.	Legas
vs. Memphis											

			/// DEFEN	SIVE ST	ARTERS	GAME-BY-GAN	NE ///				
DEFENSE	DE	DT	DT	DE	ILB	ILB	STR	СВ	S	S	СВ
Connecticut	Vaughns	Paea	Motu'apuaka	Grzesiak	Tafisi	Vongphachanh	Neves	Carter	Reynolds	Hall Jr.	Anyanwu
at Alabama	Vaughns	Paea	Motu'apuaka	Grzesiak	Tafisi	Vongphachanh	Neves	Carter	Reynolds	Hall Jr.	Anyanwu
Weber State	Vaughns	Paea	Vakauta	Grzesiak	Tafisi	Vongphachanh	Neves	Carter	Reynolds	Hall Jr.	Anyanwu
UNLV	Joyner Jr.	Tuiaki	Motu'apuaka	Grzesiak	Tafisi	Vongphachanh	Neves	Carter	Reynolds	Tatum	Anyanwu
at BYU	Joyner Jr.	Vakauta	Motu'apuaka	Grzesiak	Tafisi	Vongphachanh	Neves	Carter	Reynolds	Hall Jr.	Anyanwu
Air Force	Joyner Jr.	Coleman	Motu'apuaka	Grzesiak	Tafisi	Vongphachanh	Okeke	Carter	Reynolds	Tatum	Grayson
at Colorado State	Vaughns	Coleman	Motu'apuaka	Grzesiak	Tafisi	Vongphachanh	Neves	Carter	Reynolds	Larsen	Grayson
at Wyoming	Joyner Jr.	Vakauta	Motu'apuaka	Grzesiak	Tafisi	Vongphachanh	Neves	Grayson	Reynolds	Hall Jr.	Anyanwu
New Mexico	Vaughns	Vakauta	Motu'apuaka	Grzesiak	Moa	Vongphachanh	Neves	Grayson	Reynolds	Larsen	Anyanwu
at Hawai'i	Joyner Jr.	Vakauta	Motu'apuaka	Grzesiak	Alford	Vongphachanh	Neves	Grayson	Reynolds	Larsen	Anyanwu
San José State	Vaughns	Coleman	Motu'apuaka	Grzesiak	Alford	Vongphachanh	Neves	Grayson	Reynolds	Larsen	Anyanwu
at Boise State	Vaughns	Vakauta	Motu'apuaka	Grzesiak	Alford	Vongphachanh	Neves	Carter	Reynolds	Tatum	Grayson

					/// CAREER GAI	MES PI	LAYED	/STAR	RTED ///					
	Career	Career	Consec	Consec		Career	Career	Consec	Consec		Career	Career	Consec	Consec
Player	Games	Starts	Games	Starts	Player	Games	Starts	Games	Starts	Player	Games	Starts	Games	Starts
A. Edwards, OL	54	52	7	6	P. Vakauta, DT	26	6	11	1	J. Ward, DE	12	0	0	0
B. Cobbs, WR	53	24	35	13	J. Garcia, LS	26	0	26	0	C. Legas, QB	11	7	4	4
H. Reynolds, S	46	24	42	21	J. Sterzer,TE	25	11	8	5	J. Royals, WR	11	1	6	1
D. Grzesiak, DE	46	12	12	12	K. Rowan, WR	25	0	0	0	B. Maile, DT	11	0	11	0
H. Motu'apuaka, D	T 45	27	9	9	C. Knapp, OL	24	0	24	0	El. Migao, OL	11	0	10	0
L. Bonner, QB	42	33	0	0	J. Nance, CB	24	0	13	0	S. Moa, LB	10	1	6	0
A. Vongphachanh,	LB 39	32	32	31	A. Switzer, LB	24	15	0	0	R. Briggs, RB	10	0	0	0
A. Carter, LB	39	8	2	1	L. Williams, QB	23	12	0	0	J. Owens, OL	10	0	0	0
C.Tyler Jr., RB	38	23	18	17	X. Steele, CB	22	1	12	0	O. Okeke, LB	9	1	3	0
P. Joyner Jr., DE	37	12	28	0	S. Tuiaki, DT	7	1	0	0	P. Buchanan, TE	9	0	0	0
M. Anyanwu, CB	35	20	0	0	F. Alo, OL	21	7	4	0	R. MacGillivray, WR	8	0	8	0
W. Meacham, OL	35	12	26	12	C. Jones, RB	21	0	13	0	S. Tuiaki, DT	7	1	0	0
K. Neves, LB	35	12	34	6	P. Paea, DT	20	3	0	0	En. Migao, DE	7	0	0	0
J. South, OL	34	24	2	2	S. Tuiaki, DT	7	1	0	0	JD Drew, CB	4	0	1	0
B. Vaughns, DE	34	14	4	4	K. Van Leeuwen, W	R 19	3	0	0	J. Williams, LB	3	0	2	0
J. Smith, CB	34	1	11	0	O.Tia, WR	14	0	12	0	Bi. Davenport, QB	2	1	0	0
C. Coles, PK	33	0	10	0	B. Lane,TE	14	0	5	0	P. Fitzgerald, DE	2	0	0	0
E. Nimrod, PK	33	0	26	0	I. Larsen, S	13	4	0	0	A. Peoples, DT	2	0	0	0
J. McGriff, WR	32	31	32	0	C. Joyce, LB	13	0	12	0	D. Ramseyer-Burdett,	S 1	0	1	0
S. Kotsanlee, P	32	0	32	0	Q. Hadnot, WR	13	0	0	0	T. Barnett, CB	1	0	0	0
C. Dolphin, OL	31	23	21	21	W. Lapuaho, OL	12	12	12	12	J. Hansen, DT	1	0	0	0
J. Wilmore, RB	31	1	10	0	T. Vaughn, WR	12	9	12	9					
M. Tafisi, LB	30	8	0	0	T. Coleman, DT	12	3	12	0					
W. Bowles, OL	27	0	21	0	M. Alford, LB	12	3	12	3					
D. Tatum, S	26	8	12	1	N. Davis, WR	12	1	12	0					

vs. Memphis



/// GAME-BY-GAME STATISTICS ///

			First	Rushing	Passing	Total Offense				
UTAH STATE	Points	TOP	Downs	(No-Yds-TD-LG)	(Cmp-Att-Int-Yds-TD-LG)	(Plays-Yds-TD-LG)	Penalties	Punts	3rd Down	то
Connecticut	31	31:43	31	54-261-1-23	20-31-281-3-31	85-542-4-31	6-60	5-241	6-15	2
at Alabama	0	28:09	7	37-79-0-10	8-22-0-57-0-23	59-136-0-23	11-110	10-383	3-17	0
Weber State	7	24:06	18	35-126-0-20	16-40-4-157-0-19	75-283-0-20	11-101	7-320	2-15	4
UNLV	24	25:30	22	32-96-0-15	28-42-5-325-3-44	74-421-2-44	11-93	2-81	4-13	6
at BYU	26	29:26	24	49-204-1-23	19-32-2-188-2-28	81-392-3-28	8-68	4-151	6-17	3
Air Force	34	25:44	21	38-199-2-32	18-23-1-215-2-36	61-414-4-36	8-65	2-85	5-12	1
at Colorado State	17	29:30	24	49-252-1-25	14-31-1-138-1-32	80-390-2-32	10-93	6-236	6-16	2
at Wyoming	14	24:51	13	36-113-2-31	17-26-1-104-0-16	62-217-2-31	1-10	8-405	5-15	1
New Mexico	27	29:36	17	47-131-1-24	13-27-0-149-1-38	74-280-1-38	12-113	6-267	3-17	0
at Hawai'i	41	30:11	17	44-136-1-20	16-24-0-238-3-68	68-3744-68	9-80	6-263	5-15	0
San José State	35	33:41	25	50-186-3-14	23-35-2-244-1-31	85-430-4-31	8-100	2-84	10-17	3
at Boise State	23	34:04	24	44-162-2-20	23-42-2-306-1-75	86-468-3-75	8-60	5-202	6-19	2
vs. Memphis										

OPPONENTS	Points	ТОР	First Downs	Rushing (No-Yds-TD-LG)	Passing (Cmp-Att-Int-Yds-TD-LG)	Total Offense (Plays-Yds-TD-LG)	Penalties	Punts	3rd Down	то
Connecticut	20	28:17	21	39-245-1-52	13-33-2-119-1-19	72-364-2-52	4-35	6-246	6-15	3
at Alabama	55	31:51	30	32-278-1-63	27-40-1-281-6-25	72-559-7-63	6-40	2-51	6-10	1
Weber State	35	35:54	22	55-199-1-25	11-22-3-202-2-62	77-401-3-62	8-56	4-195	10-19	3
UNLV	34	34:30	21	42-103-3-26	21-31-0-217-1-40	73-320-4-40	7-75	7-240	5-16	0
at BYU	38	26:39	20	32-117-1-34	18-28-0-280-3-40	60-397-4-40	10-82	3-132	4-12	0
Air Force	27	34:16	20	55-264-2-30	5-12-1-95-1-40	67-359-3-40	7-58	2-89	7-13	2
at Colorado State	13	30:30	14	34-99-1-26	12-33-1-163-0-25	67-262-1-26	10-90	7-282	2-15	1
at Wyoming	28	35:09	28	50-330-3-30	13-26-0-199-0-46	76-529-3-46	5-25	5-197	7-14	1
New Mexico	10	30:24	17	46-216-1-43	7-18-0-42-0-18	64-258-1-43	5-55	7-221	6-16	2
at Hawai'i	34	29:49	27	34-235-2-69	23-47-3-306-2-31	81-541-4-69	10-115	4-128	4-14	4
San José State	31	26:19	17	28-84-0-16	20-30-0-257-4-36	58-341-4-36	5-40	6-168	5-13	0
at Boise State	42	25:56	15	36-208-1-91	14-23-0-220-4-50	59-428-5-91	8-80	7-244	8-15	0

vs. Memphis



	/// GAM	E-BY-C	AME	PASSING	G ///					
COOPER LEGAS	Comp	Att	Int	Pct.	Yards	TD	Long	Sacks	Yards	Efficiency
Connecticut	0	0	0	.000	0	0	0	0	0	
at Alabama	3	8	0	.375	3	0	3	0	0	40.6
Weber State	4	9	1	.444	37	0	15	2	9	56.8
UNLV	0	0	0	.000	0	0	0	0	0	
at BYU	19	31	2	.613	188	2	28	2	7	120.6
Air Force	18	23	1	.782	215	2	36	1	8	176.8
at Colorado State	9	12	1	.750	85	1	32	0	0	145.3
at Wyoming	0	0	0	.000	0	0	0	0	0	
New Mexico	13	27	0	.481	149	1	38	4	21	106.7
at Hawai'i	16	24	0	.667	238	3	68	4	30	191.2
San José State	23	35	2	.657	244	1	31	2	13	122.3
at Boise State	23	40	2	.575	306	1	75	2	11	120.0
vs. Memphis										
TOTALS	128	209	9	.612	1,465	11	75	16	99	128.9
LEVI WILLIAMS	Comp	Att	Int	Pct.	Yards	TD	Long	Sacks	Yards	Efficiency
Connecticut	0	1	0	.000	0	0	0	3acks 0	1 arus 0	0.0
at Alabama	2	5	0	.400	15	0	9	0	0	65.2
Weber State	0	0	0	.000	0	0	0	0	0	0.0
UNLV		0	0		0			0	0	
	0			.000		0	0			
at BYU	0	0	0	.000	0	0	0	0	0	
Air Force	0	0	0	.000	0	0	0	0	0	
at Colorado State	2	9	0	.222	12	0	11	0	0	34.2
at Wyoming	0	0	0	.000	0	0	0	0	0	
New Mexico	0	0	0	.000	0	0	0	0	0	
at Hawai'i	0	0	0	.000	0	0	0	0	0	
San José State	0	0	0	.000	0	0	0	0	0	
at Boise State	0	0	0	.000	0	0	0	0	0	
vs. Memphis TOTALS	2	6	0	.333	15	0	9	0	0	54.3
BISHOP DAVENPORT	Comp	Att	Int	Pct.	Yards	TD	Long	Sacks	Yards	Efficiency
Connecticut	0	0	0	.000	0	0	0	0	0	
at Alabama	0	0	0	.000	0	0	0	0	0	
Weber State	0	0	0	.000	0	0	0	0	0	
UNLV	0	0	0	.000	0	0	0	0	0	
at BYU	0	0	0	.000	0	0	0	0	0	
Air Force	0	0			0		0	0	0	
	_		0	.000		0			_	74.0
at Colorado State	3	9	0	.333	41	0	15	1	8	71.6
at Wyoming	17	26	1	.654	104	0	16	6	23	91.3
New Mexico	0	0	0	.000	0	0	0	0	0	
at Hawai'i	0	0	0	.000	0	0	0	0	0	
San José State	0	0	0	.000	0	0	0	0	0	
at Boise State	0	0	0	.000	0	0	0	0	0	
vs. Memphis										
TOTALS	20	35	1	.571	145	0	16	7	31	86.2
LOGAN BONNER	Comp	Att	Int	Pct.	Yards	TD	Long	Sacks	Yards	Efficiency
Connecticut	20	29	0	.690	281	3	31	1	2	184.5
at Alabama	3	9	0	.333	39	0	23	0	0	69.7
Weber State	12	31	3	.387	120	0	19	0	0	51.8
UNLV	27	41	5	.659	313	3	44	1	1	129.7
at BYU	0	0	0	.000	0	0	0	0	0	
Air Force	0	0	0	.000	0	0	0	0	0	
at Colorado State	0	0	0	.000	0	0	0	0	0	
at Wyoming	0	0	0	.000	0	0	0	0	0	
New Mexico	0	0	0	.000	0	0	0	0	0	
I NO VY I VIGATOU	0	0	0	.000	0	0	0	0	0	
at Hawaiii	U	U	U	.000	U	U	U	U	U	
		^	^	000	^	^	^	^	^	
San José State	0	0	0	.000	0	0	0	0	0	
San José State at Boise State		0	0	.000	0	0	0	0	0	
at Hawai'i San José State at Boise State vs. Memphis TOTALS	0									109.9

56



				<i>/// 6.</i> 4	AE DV-0-1	ME DU	LING 4	IO VDO/T	De) ///					
PLAYER	NO-YDS/TDs	UCONN	ALA		ME-BY-GA UNLV	ME RUS BYU	AFA	CSU	Ds) /// WYO	UNM	UH	SJSU	BSU	MEM
yler Jr.	237-1,043/6	33-161/0	12-13/0					24-129/0	15-83/1	10-23/0	25-113		3 18-65/1	
riggs	74-353/1	10-85/1	10-28/0	2-21/0	7-33/0	10-46/0	2-2/0	6-38/0	2-6/0	19-82/0	6-12/		0-0/0	
egas	96-278/2	0-0/0	2-8/0	5-12/0	0-0/0	20-52/1	13-76/1	4-27/0	0-0/0	13-14/0	10-2/	0 14-36/0	15-51/0	
aughn	11-66/1	0-0/0	1-10/0	0-0/0	0-0/0	0-0/0	1-15/0	2-1/0	1-5/0	0-0/0	1-7/0	1-6/0	4-22/1	
akakona	20-60/0	3-11/0	6-14/0	8-27/0	3-8/0	0-0/0	0-0/0	0-0/0	0-0/0	0-0/0	0-0/0	0-0/0	0-0/0	
avenport	29-48/2	0-0/0	0-0/0	0-0/0	0-0/0	0-0/0	0-0/0	11-29/1	18-19/1	0-0/0	0-0/0	0-0/0	0-0/0	
Williams	8-36/0	1-4/0	4-2/0	0-0/0	0-0/0	1-2/0	0-0/0	2-28/0	0-0/0	0-0/0	0-0/0	0-0/0	0-0/0	
/ilmore	11-36/0	0-0/0	0-0/0	0-0/0	0-0/0	0-0/0	0-0/0	0-0/0	0-0/0	1-0/0	0-0/0	3-12/0	7-24/0	
onner	12-17/0	1-4/0	1-(-2)	1-(-1)/0	6-14/0	0-0/0	0-0/0	0-0/0	0-0/0	0-0/0	0-0/0	0-0/0	0-0/0	
avis	2-15/0	0-0/0	1-6/0	0-0/0	0-0/0	0-0/0	0-0/0	0-0/0	0-0/0	0-0/0	0-0/0	1-9/0	0-0/0	
otsanlee	1-10/0	0-0/0	0-0/0	0-0/0	0-0/0	0-0/0	0-0/0	0-0/0	0-0/0	1-10/0	0-0/0	0-0/0	0-0/0	
obbs	2-6/0	0-0/0	0-0/0	1-3/0	0-0/0	0-0/0	0-0/0	0-0/0	0-0/0	0-0/0	1-3/0	0-0/0	0-0/0	
Coles	1-6/1	0-0/0	0-0/0	0-0/0	0-0/0	0-0/0	0-0/0	0-0/0	0-0/0	1-6/1	0-0/0	0-0/0	0-0/0	
EAM	11-(-29)/0	3-(-6)/0	0-0/0	0-0/0	-(-13)/0	0-0/0	3-(-3)/0	0-0/0	0-0/0	2-(-4)/0	1-(-1)	/0 1-(-2)/0	0-0/0	
OTALS	471-1,783/12	54-261/1	37-79/0	35-126/0	32-96/0 4	19-204/1 3	38-199/2	49-252/1	36-113/2	47-131/1	44-136	6/1 50-186/	3 44-162/2	
				/// GAM	E-BY-GAI	ME RECE	EIVING (NO-YDS/	TDs) ///					
LAYER	NO-YDS/T	Ds UCON	IN ALA	WSU	UNLV	BYU	AFA	CSU	WYO	UNM	UH	SJSU	BSU	MEM
obbs	70-844/4	8-108/	1 2-33/	0 2-17/0	6-83/0	10-96/2	8-136/1	3-24/0	5-45/0	4-31/0	5-74/	0 10-122/0	7-75/0	
aughn	52-590/5	1-11/0			6-74/2	5-46/0	4-52/1	6-48/0	5-21/0	5-83/1	1-15/	0 6-50/0	8-148/1	
1cGriff	30-438/4	3-53/1			5-91/1	1-28/0	1-6/0	4-63/1	0-0/0	1-16/0	3-15/		6-76-0	
yler Jr.	13-128/1	2-33/0			0-0/0	2-18/0	2-1/0	0-0/0	2-15/0	0-0/0	3-50/		0-0/0	
terzer	9-117/1	1-8/0			0-0/0	0-0/0	0-0/0	0-0/0	1-13/0	1-8/0	1-68/		1-5/0	
avis	14-97/0	1-(-2)			6-49/0	0-0/0	3-20/0	0-0/0	1-10/0	2-11/0	0-0/0		0-0/0	
an Leeuwe		3-54/1			0-0/0	0-0/0	0-0/0	0-0/0	0-0/0	0-0/0	0-0/0		0-0/0	
ane	6-39/1	0-0/0			3-14/0	0-0/0	0-0/0	0-0/0	0-0/0	0-0/0	1-16/		1-2/0	
riggs	7-31/0	1-16/0			1-2/0	1-0/0	0-0/0	0-0/0	1-(-2)/0		2-0/0		0-0/0	
ongphach		0-0/0			1-12/0	0-0/0	0-0/0	0-0/0	0-0/0	0-0/0	0-0/0		0-0/0	
uchanan	2-9/0	0-0/0			0-0/0	0-0/0	0-0/0	1-3/0	0-0/0	0-0/0	0-0/0		0-0/0	
. Williams		0-0/0			0-0/0	0-0/0	0-0/0	0-0/0	0-0/0	0-0/0	0-0/0		0-0/0	
owan	1-7/0	0-0/0			0-0/0	0-0/0	0-0/0	0-0/0	1-2/0	0-0/0	0-0/0		0-0/0	
avenport	1-0/0	0-0/0			0-0/0	0-0/0	0-0/0	0-0/0	1-0/0	0-0/0	0-0/0		0-0/0	
OTALS	215-2,402/											3/3 23-244/1		
- 11 120	210 2,102			// GAME-E									20 0007	
PLAYER	FGM-FGA	UCONN	ALA	WSU	UNLV	BYU	AFA	CSU	WYO	UNM	UH	SJSU	BSU I	ИЕМ
coles	10-14	1-1	0-0	0-0	0-0	2-2	2-2	1-3	0-0	2-3	2-3	0-0	1-2	
OTALS	11-16	1-1	0-0	0-0	0-0	2-2	2-2	1-3	0-0	2-3	2-3	0-0	1-2	
			/// 0	AME-BY-	GAME KI	CKOFF F	RETURN	S (NO-YE	S-AVG/	TD) ///				
LAYER NO	D-YDS-AVG/TD U	CONN AL	.A WS	U UNL	V BYU	AFA	CS.	U W	YO	UNM	UH	SJSU	BSU	ME
aughn 1	15-382-25.5/1 0-	0-0.0/0 0-0-0	0.0/0 4-140-3	5.0/1 1-37-37	.0/0 1-17-17.0)/0 3-51-17	.0/0 0-0-0.	.0/0 2-57-	28.5/0 1	-30-30.0/0	0-0-0.0/0	0-6-6.0/0	3-44-14.7/0	
ones	3-39-13.0/0 0-	0-0.0/0 0-0-0	0.0/0 0-0-0.	0/0 3-39-13	.0/0 0-0-0.0/	0-0-0.0	0-0-0.	.0/0 0-0-0	0.0/0	0-0-0.0/0	0-0-0.0/0	0-0-0.0/0	0-0-0.0/0	
ane		0-0.0/0 0-0-0	0.0/0 0-0-0.	0/0 0-0-0.0	0-0-0.0/	0-0-0.0	0-0-0.	.0/0 0-0-0	0.0/0	0-0-0.0/0	0-0-0.0/0	4-24-6.0/0	1-14-14.0/0	
lford	1-11-11.0/0 0-	0-0.0/0 0-0-0	0.0/0 0-0-0.	0/0 0-0-0.0	0-0-0.0/	0-0-0.0	0-0-0.	.0/0 0-0-0	0.0/0	0-0-0.0/0	0-0-0.0/0	1-11-11.0/0	0-0-0.0/0	
riggs	1-9-9.0/9 0-	0-0.0/0 0-0-0	0.0/0 0-0-0.	0/0 1-9-9.0	0/0 0-0-0.0/	0-0-0.0	0/0 0-0-0.	.0/0 0-0-0	0.0/0	0-0-0.0/0	0-0-0.0/0	0-0-0.0/0	0-0-0.0/0	
cGriff		0-0.0/0 0-0-0								0-0-0.0/0	0-0-0.0/0	0-0-0.0/0	0-0-0.0/0	
			.0/0 4-140-3		0/0 1-17-17.0					-30-30.0/0	0-0-0.0/0	5-41-8.2/0	4-58	
			///	GAME-BY	-GAME P	UNT RE	TURNS) ///				
												SJSU	BSU	ME
LAYER N	IO-YDS-AVG/TI	D UCONN	ALA	WSU	UNLV	BYU	AFA		VYO	UNM	UH	3330		
	10-YDS-AVG/T 19-130-6.8/0		ALA					CSU I				2-15-7.5/0	1-7-7.0/0	
ones		2-0-0.0/0	ALA	WSU 2-17-8.5/0 4-	40-10.0/0 3-	25-8.3/0 2-		CSU 3-3.0/0 0-0)-0.0/0 2-	8-4.0/0 0	-0-0.0/0			
nes mith	19-130-6.8/0	2-0-0.0/0 0-0-0.0/0	ALA 0-0-0.0/0	WSU 2-17-8.5/0 4- 0-0-0.0/0 (40-10.0/0 3- 0-0-0.0/0 0	25-8.3/0 2- -0-0.0/0 0	15-7.5/0 1-	CSU 3-3.0/0 0-0)-0.0/0 2-)-0.0/0 0-	8-4.0/0 0 0-0.0/0 0	-0-0.0/0	2-15-7.5/0	1-7-7.0/0	
ones mith arsen	19-130-6.8/0 1-56-56.0/1	2-0-0.0/0 0-0-0.0/0 0-0-0.0/0	ALA 0-0-0.0/0 0-0-0.0/0 1-10-10.0/0	WSU 2-17-8.5/0 4- 0-0-0.0/0 (40-10.0/0 3- 0-0-0.0/0 0 0-0-0.0/0 0	25-8.3/0 2- -0-0.0/0 0 -0-0.0/0 0	15-7.5/0 1- -0-0.0/0 0- -0-0.0/0 0-	CSU 3-3.0/0 0-0 0-0.0/0 0-0 0-0.0/0 0-0)-0.0/0 2-)-0.0/0 0-)-0.0/0 0-	8-4.0/0 0 0-0.0/0 0 0-0.0/0 0	-0-0.0/0 -0-0.0/0 -0-0.0/0	2-15-7.5/0 1-56-56.0/1 0-0-0.0/0	1-7-7.0/0 0-0-0.0/0 0-0-0.0/0	
ones mith arsen	19-130-6.8/0 1-56-56.0/1 1-10-10.0/0 21-196-9.3/1	2-0-0.0/0 0-0-0.0/0 0-0-0.0/0 2-0-0.0/0	ALA 0-0-0.0/0 0-0-0.0/0 1-10-10.0/0 1-10-10.0/0	WSU 2-17-8.5/0 4- 0-0-0.0/0 (0-0-0.0/0 (2-17-8.5/0 4-	40-10.0/0 3- 0-0-0.0/0 0 0-0-0.0/0 0	25-8.3/0 2- -0-0.0/0 0 -0-0.0/0 0	15-7.5/0 1- -0-0.0/0 0- -0-0.0/0 0-	CSU 3-3.0/0 0-0 0-0.0/0 0-0 0-0.0/0 0-0	0-0.0/0 2- 0-0.0/0 0- 0-0.0/0 0- 0-0.0/0 2-	8-4.0/0 0 0-0.0/0 0 0-0.0/0 0 8-4.0/0 0	-0-0.0/0 -0-0.0/0 -0-0.0/0 - 0-0.0/0	2-15-7.5/0 1-56-56.0/1 0-0-0.0/0 3-71-23.7/1	1-7-7.0/0 0-0-0.0/0 0-0-0.0/0	
ones mith arsen OTALS	19-130-6.8/0 1-56-56.0/1 1-10-10.0/0 21-196-9.3/1	2-0-0.0/0 0-0-0.0/0 0-0-0.0/0 2-0-0.0/01	ALA 0-0-0.0/0 0-0-0.0/0 1-10-10.0/0 1-10-10.0/0	WSU 2-17-8.5/0 4- 0-0-0.0/0 (0-0-0.0/0 (2-17-8.5/0 4-	40-10.0/0 3- 0-0-0.0/0 0 0-0-0.0/0 0 40-10.0/0 3-	25-8.3/0 2- -0-0.0/0 0 -0-0.0/0 0 25-8.3/0 2-	15-7.5/0 1- -0-0.0/0 0- -0-0.0/0 0- 15-7.5/0 0-	CSU 3-3.0/0 0-0 0-0.0/0 0-0 0-0.0/0 0-0 0-0.0/0 0-0	0-0.0/0 2- 0-0.0/0 0- 0-0.0/0 0- 0-0.0/0 2-	8-4.0/0 0 0-0.0/0 0 0-0.0/0 0 8-4.0/0 0	-0-0.0/0 -0-0.0/0 -0-0.0/0 - 0-0.0/0	2-15-7.5/0 1-56-56.0/1 0-0-0.0/0 3-71-23.7/1 KOFFS ///	1-7-7.0/0 0-0-0.0/0 0-0-0.0/0 1-7-7.0/0	OR
ones mith orsen OTALS	19-130-6.8/0 1-56-56.0/1 1-10-10.0/0 21-196-9.3/1 /// U	2-0-0.0/0 0-0-0.0/0 0-0-0.0/0 2-0-0.0/0	ALA 0-0-0.0/0 0-0-0.0/0 1-10-10.0/0 1-10-10.0/0 YTE PUN	WSU 2-17-8.5/0 4- 0-0-0.0/0 (0-0-0.0/0 (2-17-8.5/0 4- TING /// // LG	40-10.0/0 3- 0-0-0.0/0 0 0-0-0.0/0 0 40-10.0/0 3-	25-8.3/0 2- -0-0.0/0 0 -0-0.0/0 0 25-8.3/0 2-	15-7.5/0 1- -0-0.0/0 0- -0-0.0/0 0-	CSU 13-3.0/0 0-(0-0.0/0 0-(0-0.0)/0 0-(0-0	0-0.0/0 2- 0-0.0/0 0- 0-0.0/0 0- 0-0.0/0 2-	8-4.0/0 0 0-0.0/0 0 0-0.0/0 0 8-4.0/0 0	-0-0.0/0 -0-0.0/0 -0-0.0/0 -0-0.0/0 TE KIC	2-15-7.5/0 1-56-56.0/1 0-0-0.0/0 3-71-23.7/1 KOFFS ///	1-7-7.0/0 0-0-0.0/0 0-0-0.0/0 1-7-7.0/0	ОВ
ones mith orsen OTALS TEPHEN onnecticut	19-130-6.8/0 1-56-56.0/1 1-10-10.0/0 21-196-9.3/1 /// U KOTSANLEE	2-0-0.0/0 0-0-0.0/0 0-0-0.0/0 2-0-0.0/0 TAH STA	ALA 0-0-0.0/0 0-0-0.0/0 1-10-10.0/0 1-10-10.0/0	2-17-8.5/0 4- 0-0-0.0/0 (0-0-0.0/0 (2-17-8.5/0 4- TING /// //G LG .2 59	40-10.0/0 3- 0-0-0.0/0 0 0-0-0.0/0 0 40-10.0/0 3- 120 5	25-8.3/0 2- -0-0.0/0 0 -0-0.0/0 0 25-8.3/0 2- 0+ 2	15-7.5/0 1- -0-0.0/0 0- -0-0.0/0 0- 15-7.5/0 0- ELLIOTT	CSU 13-3.0/0 0-C 0-0.0/0 0-C 0-0.0/0 0-C 0-0.0/0 0-C NIMROD	0-0.0/0 2- 0-0.0/0 0- 0-0.0/0 0- 0-0.0/0 2-	8-4.0/0 0 0-0.0/0 0 0-0.0/0 0 8-4.0/0 0	-0-0.0/0 -0-0.0/0 -0-0.0/0 - 0-0.0/0 [E KIC]	2-15-7.5/0 1-56-56.0/1 0-0-0.0/0 3-71-23.7/1 KOFFS ///	1-7-7.0/0 0-0-0.0/0 0-0-0.0/0 1-7-7.0/0 TB	
nith ursen OTALS TEPHEN onnecticut Alabama	19-130-6.8/0 1-56-56.0/1 1-10-10.0/0 21-196-9.3/1 /// U KOTSANLEE	2-0-0.0/0 0-0-0.0/0 0-0-0.0/0 2-0-0.0/0 TAH STA NO	0-0-0.0/0 0-0-0.0/0 1-10-10.0/0 1-10-10.0/0 1-10-10.0/0 YDS AV 241 48	WSU 2-17-8.5/0 4- 0-0-0.0/0 (0-0-0.0/0 (2-17-8.5/0 4- TING /// // LG .2 59 .3 60	40-10.0/0 3- 0-0-0.0/0 0 0-0-0.0/0 0 40-10.0/0 3- 120 5 1	25-8.3/0 2- -0-0.0/0 0 -0-0.0/0 0 25-8.3/0 2- 0+ 2	15-7.5/0 1- -0-0.0/0 0- -0-0.0/0 0- 15-7.5/0 0- ELLIOTT Connecticu	CSU 13-3.0/0 0-C 0-0.0/0 0	0-0.0/0 2- 0-0.0/0 0- 0-0.0/0 0- 0-0.0/0 2-	8-4.0/0 0 0-0.0/0 0 0-0.0/0 0 8-4.0/0 0	-0-0.0/0 -0-0.0/0 -0-0.0/0 - 0-0.0/0 FE KIC NO)	2-15-7.5/0 1-56-56.0/1 0-0-0.0/0 3-71-23.7/1 KOFFS /// OS AVG 367 61.2	1-7-7.0/0 0-0-0.0/0 0-0-0.0/0 1-7-7.0/0 TB 2 0	0
ones mith rsen OTALS TEPHEN onnecticut Alabama eber State	19-130-6.8/0 1-56-56.0/1 1-10-10.0/0 21-196-9.3/1 /// U KOTSANLEE	2-0-0.0/0 0-0-0.0/0 0-0-0.0/0 2-0-0.0/0 TAH STA NO 5	0-0-0.0/0 0-0-0.0/0 1-10-10.0/0 1-10-10.0/0 1-10-10.0/0 1-10-10.0/0 1-10-10.0/0 241 48 383 38	WSU 2-17-8.5/0 4- 0-0-0.0/0 (0-0-0.5/0 4- TING /// CG LG 2 59 .3 60 .7 58	40-10.0/0 3- 0-0-0.0/0 0 0-0-0.0/0 0 40-10.0/0 3- 120 5 1 4 5	25-8.3/0 2- -0-0.0/0 0 -0-0.0/0 0 25-8.3/0 2- 0+ 2 4	15-7.5/0 10-0.0/0 00-0.0/0 0- 15-7.5/0 0- ELLIOTT Connecticulat Alabama	CSU 13-3.0/0 0-C 0-0.0/0 0	0-0.0/0 2- 0-0.0/0 0- 0-0.0/0 0- 0-0.0/0 2-	8-4.0/0 0 0-0.0/0 0 0-0.0/0 0 8-4.0/0 0	-0-0.0/0 -0-0.0/0 -0-0.0/0 - 0-0.0/0 - 0-0.0/0 6 3 1 2	2-15-7.5/0 1-56-56.0/1 0-0-0.0/0 3-71-23.7/1 KOFFS /// DS AVG 367 61.2 48 48.0	1-7-7.0/0 0-0-0.0/0 0-0-0.0/0 1-7-7.0/0 TB 2 0 0	0
ones mith orsen OTALS TEPHEN Onnecticut Alabama eber State	19-130-6.8/0 1-56-56.0/1 1-10-10.0/0 21-196-9.3/1 /// U KOTSANLEE	2-0-0.0/0 0-0-0.0/0 0-0-0.0/0 2-0-0.0/0 2-0-0.0/0 5 10 7	0-0-0.0/0 0-0-0.0/0 1-10-10.0/0 1-10-10.0/0 1-10-14 1-0-10.0/0 1-1	WSU 2-17-8.5/0 4- 0-0-0.0/0 (0 0-0-0.5/0 4- TING /// CG LG 2 59 .3 60 .7 58 .5 42	40-10.0/0 3- 0-0-0.0/0 0 0-0-0.0/0 0 40-10.0/0 3- 120 5 1 4 5 1	25-8.3/0 2- -0-0.0/0 0 -0-0.0/0 0 25-8.3/0 2- 0+ 2 4 3 0	15-7.5/0 10-0.0/0 00-0.0/0 0- 15-7.5/0 0- ELLIOTT Connecticu at Alabama Weber Stat	CSU 13-3.0/0 0-C 0-0.0/0 0	0-0.0/0 2- 0-0.0/0 0- 0-0.0/0 0- 0-0.0/0 2-	8-4.0/0 0 0-0.0/0 0 0-0.0/0 0 8-4.0/0 0	-0-0.0/0 -0-0.0/0 -0-0.0/0 -0-0.0/0 FEKIC NO 1 2 4	2-15-7.5/0 1-56-56.0/1 0-0-0.0/0 3-71-23.7/1 KOFFS /// 7DS AVG 367 61.2 48 48.0 122 61.0	1-7-7.0/0 0-0-0.0/0 0-0-0.0/0 1-7-7.0/0 TB 2 0 0 1	0 0 0
ones mith ursen DTALS TEPHEN onnecticut Alabama beber State NLV BYU	19-130-6.8/0 1-56-56.0/1 1-10-10.0/0 21-196-9.3/1 /// U KOTSANLEE	2-0-0.0/0 0-0-0.0/0 0-0-0.0/0 2-0-0.0/0 2-0-0.0/0 5 10 7 2	0-0-0.0/0 0-0-0.0/0 1-10-10.0/0 1-10-10.0/0 1-10-14 1-0-10.0/0 1-1	#\$U 2-17-8.5/0 4- 0-0-0.0/0 (0 0-0-0.5/0 4- ### TING ### LG 2 59 .3 60 .7 58 .5 42 .8 52	40-10.0/0 3- 0-0-0.0/0 0 0-0-0.0/0 0 40-10.0/0 3- 120 5 1 4 5 1 1	25-8.3/0 2- -0-0.0/0 0 -0-0.0/0 0 25-8.3/0 2- 0+ 2 4 3 0 1	15-7.5/0 1- -0-0.0/0 0- -0-0.0/0 0- 15-7.5/0 0- ELLIOTT Connecticu at Alabama Weber Stat UNLV	CSU 13-3.0/0 0-C 0-0.0/0 0	0-0.0/0 2- 0-0.0/0 0- 0-0.0/0 0- 0-0.0/0 2-	8-4.0/0 0 0-0.0/0 0 0-0.0/0 0 8-4.0/0 0	-0-0.0/0 -0-0.0/0 -0-0.0/0 -0-0.0/0 FEKIC NO) 6 3 1 2 4 5 3	2-15-7.5/0 1-56-56.0/1 0-0-0.0/0 3-71-23.7/1 KOFFS /// 7DS AVG 367 61.2 48 48.0 122 61.0 193 48.2	1-7-7.0/0 0-0-0.0/0 0-0-0.0/0 1-7-7.0/0 TB 2 0 0 1 1	0 0 0 1
ones mith irsen DTALS TEPHEN onnecticut Alabama eber State NLV BYU r Force	19-130-6.8/0 1-56-56.0/1 1-10-10.0/0 21-196-9.3/1 /// U KOTSANLEE	2-0-0.0/0 0-0-0.0/0 0-0-0.0/0 2-0-0.0/0 2-0-0.0/0 5 10 7 2 4	0-0-0.0/0 0-0-0.0/0 1-10-10.0/0 1-10-10.0/0 1-10-14 1-0-10.0/0 1-1	### U 2-17-8.5/0 4- 0-0-0.0/0 (0 0-0-0.0/0 (0 2-17-8.5/0 4- ### U 5 4- ##	40-10.0/0 3- 0-0-0.0/0 0 0-0-0.0/0 0 40-10.0/0 3- 120 5 1 4 5 1 1 0	25-8.3/0 2- -0-0.0/0 0 -0-0.0/0 0 25-8.3/0 2- 0+ 2 4 3 0 1	15-7.5/0 1- -0-0.0/0 0- -0-0.0/0 0- 15-7.5/0 0- ELLIOTT Connecticulat Alabama Weber Stat UNLV at BYU	CSU 3-3.0/0 0-(0-0.0/0 0-(0-0.0/0 0-(0-0.0/0 0-(0-0.0/0 0-(0-0.0/0 0-(NIMROD It as te	0-0.0/0 2- 0-0.0/0 0- 0-0.0/0 0- 0-0.0/0 2-	8-4.0/0 0 0-0.0/0 0 0-0.0/0 0 8-4.0/0 0	-0-0.0/0 -0-0.0/0 -0-0.0/0 -0-0.0/0 -0-0.0/0 6 3 1 2 4 5 3	2-15-7.5/0 1-56-56.0/1 0-0-0.0/0 3-71-23.7/1 KOFFS /// 7DS AVG 367 61.2 48 48.0 122 61.0 193 48.2 324 64.0	1-7-7.0/0 0-0-0.0/0 0-0-0.0/0 1-7-7.0/0 TB 2 0 0 1 1 1 3	0 0 0 1
ones mith arsen DTALS TEPHEN Onnecticut Alabama eber State NLV BYU r Force Colorado	19-130-6.8/0 1-56-56.0/1 1-10-10.0/0 21-196-9.3/1 /// L KOTSANLEE t	2-0-0.0/0 0-0-0.0/0 0-0-0.0/0 2-0-0.0/0 2-0-0.0/0 5 10 7 2 4 2	### ALA 0-0-0.0/0 0-0-0.0/0 1-10-10.0/0	WSU 2-17-8.5/0 4- 0-0-0.0/0 (0-0-0.0/0 (2-17-8.5/0 4- TING /// // // // // // // // // // // // //	40-10.0/0 3- 0-0-0.0/0 0 0-0-0.0/0 0 40-10.0/0 3- 120 5 1 4 5 1 1 0 1	25-8.3/0 2- -0-0.0/0 0 -0-0.0/0 0 25-8.3/0 2- 0+ 2 4 3 0 1 0 3	15-7.5/0 1-0-0.0/0 0-0-0.0/0 0-15-7.5/0 0-15	CSU 3-3.0/0 0-(0-0.0/0 0-(0-0.0)/0 0-(0-0.	0-0.0/0 2- 0-0.0/0 0- 0-0.0/0 0- 0-0.0/0 2-	8-4.0/0 0 0-0.0/0 0 0-0.0/0 0 8-4.0/0 0	-0-0.0/0 -0-0.0/0 -0-0.0/0 -0-0.0/0 -0-0.0/0 6 1 2 4 5 7 4	2-15-7.5/0 1-56-56.0/1 0-0-0.0/0 3-71-23.7/1 KOFFS /// 7DS AVG 3867 61.2 48 48.0 122 61.0 193 48.2 324 64.0 440 62.9	1-7-7.0/0 0-0-0.0/0 0-0-0.0/0 1-7-7.0/0 TB 2 0 0 1 1 1 3 2	0 0 0 1 0
TEPHEN Onnecticut Alabama (eber State NLV BYU ir Force Colorado Wyoming	19-130-6.8/0 1-56-56.0/1 1-10-10.0/0 21-196-9.3/1 /// L KOTSANLEE t	2-0-0.0/0 0-0-0.0/0 0-0-0.0/0 2-0-0.0/0 2-0-0.0/0 5 10 7 2 4 2 5	ALA 0-0-0.0/0 0-0-0.0/0 1-10-10.0/0 1-10-10.0/0 YDS AV 241 48 383 38 320 45 81 40 151 37 85 42 236 47	WSU 2-17-8.5/0 4- 0-0-0.0/0 (0-0-0.0/0 (2-17-8.5/0 4- TING /// //G LG 2-2 59 3-3 60 .7 58 .5 42 .8 52 .5 44 .2 59 .6 59	40-10.0/0 3- 0-0-0.0/0 0 0-0-0.0/0 3- 120 5 1 4 5 1 1 0 1 3	25-8.3/0 2- -0-0.0/0 0 -0-0.0/0 0 25-8.3/0 2- 0+ 2 4 3 0 1 0 3 5	15-7.5/0 1-0-0.0/0 0-0-0.0/0 0-15-7.5/0 0-15	CSU 3-3.0/0 0-C 0-0.0/0 0-C 0-0.0/0 0-C 0-0.0/0 0-C 0-0.0/0 0-C NIMROD ut a te	0-0.0/0 2- 0-0.0/0 0- 0-0.0/0 0- 0-0.0/0 2-	8-4.0/0 0 0-0.0/0 0 0-0.0/0 0 8-4.0/0 0	-0-0.0/0 -0-0.0/0 -0-0.0/0 -0-0.0/0 IE KIGI NO) 6 3 1 2 4 5 3 7 4 4 3	2-15-7.5/0 1-56-56.0/1 0-0-0.0/0 3-71-23.7/1 KOFFS /// 7DS AVG 867 61.2 48 48.0 122 61.0 193 48.2 324 64.0 440 62.9 228 57.0	1-7-7.0/0 0-0-0.0/0 0-0-0.0/0 1-7-7.0/0 TB 2 0 0 1 1 1 3 2 2	0 0 0 1 0 0
ones mith arsen OTALS TEPHEN Onnecticut Alabama (eber State NLV BYU ir Force Colorado Wyoming ew Mexico	19-130-6.8/0 1-56-56.0/1 1-10-10.0/0 21-196-9.3/1 /// L KOTSANLEE t	2-0-0.0/0 0-0-0.0/0 0-0-0.0/0 2-0-0.0/0 2-0-0.0/0 5 10 7 2 4 2 5 8	ALA 0-0-0.0/0 0-0-0.0/0 1-10-10.0/0 1-10-10.0/0 YDS AV 241 48 383 38 320 45 81 40 151 37 85 42 236 47 405 50	#\$U 2-17-8.5/0 4- 0-0-0.0/0 (0-0-0.0/0 (2-17-8.5/0 4- ####################################	40-10.0/0 3- 0-0-0.0/0 0 0-0-0.0/0 0 40-10.0/0 3- 120 5 1 4 5 1 1 0 1 3 1	25-8.3/0 2- -0-0.0/0 0 -0-0.0/0 0 25-8.3/0 2- 0+ 2 4 3 0 1 0 3 5 2	15-7.5/0 1-0-0.0/0 0-0-0.0/0 0-15-7.5/0 0-15	CSU 3-3.0/0 0-C 0-0.0/0 0-C 0-0.0/0 0-C 0-0.0/0 0-C 0-0.0/0 0-C NIMROD ut a te	0-0.0/0 2- 0-0.0/0 0- 0-0.0/0 0- 0-0.0/0 2-	8-4.0/0 0 0-0.0/0 0 0-0.0/0 0 8-4.0/0 0	-0-0.0/0 -0-0.0/0 -0-0.0/0 -0-0.0/0 -0-0.0/0 6 3 1 2 4 5 3 4 4 3 6	2-15-7.5/0 1-56-56.0/1 0-0-0.0/0 3-71-23.7/1 KOFFS /// 7DS AVG 867 61.2 48 48.0 192 61.0 193 48.2 324 64.0 440 62.9 228 57.0 195 65.0	1-7-7.0/0 0-0-0.0/0 0-0-0.0/0 1-7-7.0/0 TB 2 0 0 1 1 1 3 2 2 5	0 0 0 1 0 0 0
ones mith arsen OTALS	19-130-6.8/0 1-56-56.0/1 1-10-10.0/0 21-196-9.3/1 /// L KOTSANLEE t e	2-0-0.0/0 0-0-0.0/0 0-0-0.0/0 2-0-0.0/0 5 10 7 2 4 2 5 8 6 6 6	### ALA 0-0-0.0/0 0-0-0.0/0 1-10-10.0/0 1-10-10.0/0 1-10-10.0/0 1-10-10.0/0 241	WSU 2-17-8.5/0 4- 0-0-0.0/0 (0-0-0.0/0 (2-17-8.5/0 4- TING /// //G LG 2-2 59 .3 60 .7 58 .5 42 .8 52 .5 44 .2 59 .6 59 .5 58 .8 54	40-10.0/0 3- 0-0-0.0/0 0 0-0-0.0/0 3- 120 5 1 4 5 1 1 0 1 3 1 2	25-8.3/0 2- -0-0.0/0 0 -0-0.0/0 0 25-8.3/0 2- 0+ 2 4 3 0 1 1 0 3 5 2 2	15-7.5/0 1-0-0.0/0 0-0-0.0/0 0-15-7.5/0 0-15	CSU 3-3-3.0/0 0-0 3-3-3.0/0 0-0 0-0.0/0 0-0 0-0.0/0 0-0 0-0.0/0 0-0 NIMROD ut a te	0-0.0/0 2- 0-0.0/0 0- 0-0.0/0 0- 0-0.0/0 2-	8-4.0/0 0 0-0.0/0 0 0-0.0/0 0 8-4.0/0 0	-0-0.0/0 -0-0.0/0 -0-0.0/0 -0-0.0/0 -0-0.0/0 6 1 2 4 5 5 7 4 3 6 8 4 6 8	2-15-7.5/0 1-56-56.0/1 0-0-0.0/0 3-71-23.7/1 KOFFS /// //DS AVG 367 61.2 48 48.0 122 61.0 129 61.0 122 62.9 57.0 195 65.0 195 65.0	1-7-7.0/0 0-0-0.0/0 0-0-0.0/0 1-7-7.0/0 TB 2 0 0 1 1 1 3 2 2 5 5	0 0 0 1 0 0 0 0
TEPHEN DONNECTICUT Alabama (eber State NLV BYU COlorado Wyoming ew Mexicu Hawai'i an José St Boise Sta	19-130-6.8/0 1-56-56.0/1 1-10-10.0/0 21-196-9.3/1 /// L KOTSANLEE t e State 0 0 tate	2-0-0.0/0 0-0-0.0/0 0-0-0.0/0 2-0-0.0/0 5 10 7 2 4 2 5 8 6 6	### ALA 0-0-0.0/0 0-0-0.0/0 1-10-10.0/	#\$U 2-17-8.5/0 4- 0-0-0.0/0 (0-0-0.0/0 (2-17-8.5/0 4- TING /// // // // // // // // // // // // //	40-10.0/0 3- 0-0-0.0/0 0 0-0-0.0/0 3- 120 5 1 4 5 1 0 1 3 1 2 0	25-8.3/0 2- -0-0.0/0 0 -0-0.0/0 0 25-8.3/0 2- 0+ 2 4 3 0 1 1 0 3 5 2 2	15-7.5/0 1-0-0.0/0 0-0-0.0/0 0-15-7.5/0 0-15	CSU 3-3-3.0/0 0-0 3-3-3.0/0 0-0 0-0.0/0 0-0 0-0.0/0 0-0 0-0.0/0 0-0 NIMROD ut a te D State g	0-0.0/0 2- 0-0.0/0 0- 0-0.0/0 0- 0-0.0/0 2-	8-4.0/0 0 0-0.0/0 0 0-0.0/0 0 8-4.0/0 0	-0-0.0/0 -0-0.0/0 -0-0.0/0 -0-0.0/0 -0-0.0/0 6 3 1 2 4 5 5 3 7 4 4 3 6 3 6 3 6 3	2-15-7.5/0 1-56-56.0/1 0-0-0.0/0 3-71-23.7/1 KOFFS /// 7DS AVG 367 61.2 48 48.0 122 61.0 193 48.2 324 64.0 440 62.9 228 57.0 195 65.0 199 65.0	1-7-7.0/0 0-0-0.0/0 0-0-0.0/0 1-7-7.0/0 TB 2 0 0 1 1 1 3 2 2 5 5 0	0 0 0 1 0 0 0 0 0
rines inith risen DTALS TEPHEN Innecticut Alabama eber State NLV BYU r Force Colorado Wyoming ew Mexicut Hawai'i in José St	19-130-6.8/0 1-56-56.0/1 1-10-10.0/0 21-196-9.3/1 /// L KOTSANLEE t e State 0 0 tate	2-0-0.0/0 0-0-0.0/0 0-0-0.0/0 2-0-0.0/0 5 10 7 2 4 2 5 8 6 6 6	### ALA 0-0-0.0/0 0-0-0.0/0 1-10-10.0/0 1-10-10.0/0 1-10-10.0/0 1-10-10.0/0 241	WSU 2-17-8.5/0 4- 0-0-0.0/0 (0-0-0.0/0 (0-0-0.0/0 (2-17-8.5/0 4- TING /// /G LG 2 59 .3 60 .7 58 .5 42 .8 52 .5 44 .5 59 .6 59 .5 58 .8 54 .0 47 .4 47	40-10.0/0 3- 0-0-0.0/0 0 0-0-0.0/0 3- 120 5 1 4 5 1 1 0 1 3 1 2 0 3	25-8.3/0 20-0.0/0 0 -0-0.0/0 0 25-8.3/0 2- 0+ 2 4 3 0 1 0 3 5 2 2 0 0 0	15-7.5/0 1-0-0.0/0 0-0-0.0/0 0-15-7.5/0 0-15	CSU 3-3-3.0/0 0-0 3-3-3.0/0 0-0 0-0.0/0 0-0 0-0.0/0 0-0 NIMROD It a te D State g Co State ate	0-0.0/0 2- 0-0.0/0 0- 0-0.0/0 0- 0-0.0/0 2-	8-4.0/0 0 0-0.0/0 0 0-0.0/0 0 8-4.0/0 0	-0-0.0/0 -0-0.0/0 -0-0.0/0 -0-0.0/0 -0-0.0/0 6 1 2 4 5 7 4 3 6 8 4 4 2 4	2-15-7.5/0 1-56-56.0/1 0-0-0.0/0 3-71-23.7/1 KOFFS /// 7DS AVG 367 61.2 48 48.0 122 61.0 193 48.2 324 64.0 440 62.9 1228 57.0 195 65.0 199 65.0 199 65.0 199 65.0	1-7-7.0/0 0-0-0.0/0 0-0-0.0/0 1-7-7.0/0 TB 2 0 0 1 1 1 3 2 2 5 5 0	0 0 0 1 0 0 0 0 0



					// GAME	BY-GA	ME TAC	KLES ///						
PLAYER	UA-AT-TT	UCONN	ALA	WSU	UNLV	BYU	AFA	CSU	WYO	UNM	UH	SJSU	BSU	MEM
Vongphachanh	33-59-52	1-6-7	1-1-2	5-6-11	7-3-10	3-6-9	1-12-13	0-9-9	6-4-10	2-4-6	2-1-3	3-2-5	2-5-7	
Reynolds	53-35-88	5-1-6	4-0-4	5-5-10	4-3-7	4-5-9	3-3-6	3-1-4	8-0-8	1-9-10	8-1-9	1-4-5	7-3-10	
Tafisi	27-42-69	4-6-10	1-2-3	3-7-10	4-6-10	3-5-8	4-9-13	7-5-12	1-2-3	0-0-0	0-0-0	0-0-0	0-0-0	
Neves	28-25-53	2-5-7	1-2-3	3-2-5	1-1-2	2-2-4	0-0-0	4-1-5	5-3-8	2-4-6	3-0-3	2-2-4	3-3-6	
Vaughns	19-30-49	1-3-4	1-1-2	2-4-6	0-0-0	0-5-5	4-3-7	0-3-3	0-0-0	0-6-6	3-2-5	3-2-5	5-1-6	
Grzesiak	22-26-48	2-1-3	1-1-2	0-5-5	1-1-2	2-1-3	0-3-3	3-2-5	3-3-6	3-3-6	3-1-4	2-4-6	2-1-3	
Anyanwu	31-12-43	2-1-3	4-1-5	6-3-9	3-1-4	2-0-2	0-0-0	1-1-2	3-0-3	3-2-5	5-2-7	2-1-3	0-0-0	
Carter	23-13-36	7-0-7	3-2-5	1-2-3	2-2-4	2-1-3	4-3-7	0-3-3	0-0-0	0-0-0	0-0-0	4-0-4	0-0-0	
Hall Jr.	23-13-36	2-4-6	5-1-6	4-3-7	5-1-6	1-2-3	1-1-2	0-1-1	5-0-5	0-0-0	0-0-0	0-0-0	0-0-0	
Larsen	19-14-33	0-0-0	3-4-7	0-3-3	0-0-0	1-3-4	0-0-0	2-1-3	1-0-1	6-2-8	5-1-6	1-0-1	0-0-0	
Motu'apuaka	13-19-32	0-1-1	0-1-1	0-0-0	4-3-7	0-0-0	1-2-3	3-2-5	1-2-3	1-3-4	0-1-1	2-3-5	1-1-2	
Alford	18-13-31	1-0-1	1-0-1	1-0-1	0-1-1	1-0-1	0-0-0	0-0-0	4-2-6	4-4-8	1-0-1	3-4-7	2-2-4	
Grayson	16-11-27	1-0-1	1-1-2	0-1-1	0-1-1	1-2-3	5-2-7	2-0-2	3-0-3	0-0-0	3-1-4	0-2-2	0-1-1	
Joyner Jr.	11-16-27	0-1-1	0-1-1	0-1-1	1-3-4	2-1-3	1-2-3	1-2-3	2-2-4	1-2-3	2-0-2	0-0-0	1-1-2	
Coleman	10-13-23	0-0-0	2-0-2	0-1-1	0-3-3	0-0-0	3-2-5	1-2-3	1-2-3	0-3-3	2-0-2	1-0-1	0-0-0	
Гatum	17-6-23	0-0-0	1-0-1	1-0-1	2-0-2	0-0-0	2-2-4	1-0-1	0-0-0	3-3-6	3-0-3	1-0-1	3-1-4	
Okeke	8-8-16	0-0-0	1-3-4	1-2-3	3-1-4	0-0-0	1-0-1	0-0-0	1-0-1	0-0-0	1-1-2	0-1-1	0-0-0	
Гuiaki	5-10-15	0-2-2	2-0-2	2-6-8	1-2-3	0-0-0	0-0-0	0-0-0	0-0-0	0-0-0	0-0-0	0-0-0	0-0-0	
И оа	5-7-12	0-0-0	1-2-3	1-1-2	0-0-0	0-0-0	0-0-0	0-0-0	3-1-4	0-0-0	1-0-1	0-1-1	0-1-1	
/akauta	3-7-10	0-0-0	0-0-0	0-0-0	1-0-1	0-1-1	0-1-1	0-0-0	0-0-0	0-3-3	1-0-1	1-0-1	0-2-2	
Vard	3-7-10	0-0-0	1-1-2	0-0-0	0-1-1	0-0-0	0-1-1	0-3-3	2-1-3	0-0-0	0-0-0	0-0-0	0-0-0	
Steele	4-5-9	0-1-1	0-1-1	0-1-1	0-0-0	1-0-1	0-0-0	0-1-1	0-0-0	0-0-0	0-0-0	0-0-0	3-1-4	
√laile	5-2-7	0-0-0	1-0-1	0-0-0	0-0-0	0-0-0	1-0-1	0-0-0	0-0-0	0-0-0	1-1-2	1-1-2	1-0-1	
Drew	3-1-4	0-0-0	1-0-1	0-0-0	0-0-0	0-0-0	0-0-0	0-0-0	0-0-0	0-0-0	0-0-0	0-0-0	2-0-2	
_ane	3-1-4	0-0-0	0-0-0	0-1-1	0-0-0	0-0-0	0-0-0	0-0-0	0-0-0	0-0-0	1-0-1	2-0-2	0-0-0	
Smith	3-1-4	0-0-0	1-0-1	0-0-0	0-0-0	0-0-0	0-0-0	1-0-1	0-0-0	0-1-1	1-0-1	0-0-0	0-0-0	
Гіа	2-2-4	0-0-0	1-0-1	1-0-1	0-0-0	0-0-0	0-1-1	0-0-0	0-0-0	0-0-0	0-0-0	0-0-0	0-1-1	
Davis	3-0-3	0-0-0	0-0-0	1-0-1	1-0-1	0-0-0	0-0-0	1-0-1	0-0-0	0-0-0	0-0-0	0-0-0	0-0-0	
E. Migao	1-2-3	0-0-0	1-0-1	0-0-0	0-1-1	0-0-0	0-1-1	0-0-0	0-0-0	0-0-0	0-0-0	0-0-0	0-0-0	
Vance	2-1-3	0-0-0	1-0-1	0-1-1	1-0-1	0-0-0	0-0-0	0-0-0	0-0-0	0-0-0	0-0-0	0-0-0	0-0-0	
McGriff	2-0-2	0-0-0	0-0-0	0-0-0	1-0-1	0-0-0	0-0-0	0-0-0	1-0-1	0-0-0	0-0-0	0-0-0	0-0-0	
Paea	1-1-2	1-0-1	0-1-1	0-0-0	0-0-0	0-0-0	0-0-0	0-0-0	0-0-0	0-0-0	0-0-0	0-0-0	0-0-0	
ГЕАМ	2-0-2	2-0-2	0-0-0	0-0-0	0-0-0	0-0-0	0-0-0	0-0-0	0-0-0	0-0-0	0-0-0	0-0-0	0-0-0	
Bonner	1-0-1	0-0-0	0-0-0	1-0-1	0-0-0	0-0-0	0-0-0	0-0-0	0-0-0	0-0-0	0-0-0	0-0-0	0-0-0	
Cobbs	1-0-1	0-0-0	0-0-0	0-0-0	1-0-1	0-0-0	0-0-0	0-0-0	0-0-0	0-0-0	0-0-0	0-0-0	0-0-0	
Coles	1-0-1	0-0-0	0-0-0	0-0-0	0-0-0	0-0-0	0-0-0	0-0-0	0-0-0	0-0-0	1-0-1	0-0-0	0-0-0	
Garcia	0-1-1	0-0-0	0-0-0	0-0-0	0-0-0	0-0-0	0-0-0	0-1-1	0-0-0	0-0-0	0-0-0	0-0-0	0-0-0	
Joyce	0-1-1	0-0-0	0-0-0	0-0-0	0-0-0	0-0-0	0-0-0	0-0-0	0-0-0	0-1-1	0-0-0	0-0-0	0-0-0	
Marion	1-0-1	0-0-0	0-0-0	0-0-0	0-0-0	0-0-0	0-0-0	0-0-0	0-0-0	1-0-1	0-0-0	0-0-0	0-0-0	
Vleacham	1-0-1	0-0-0	0-0-0	0-0-0	0-0-0	1-0-1	0-0-0	0-0-0	0-0-0	0-0-0	0-0-0	0-0-0	0-0-0	
Vimrod	1-0-1	1-0-1	0-0-0	0-0-0	0-0-0	0-0-0	0-0-0	0-0-0	0-0-0	0-0-0	0-0-0	0-0-0	0-0-0	
Fiavaasue	1-0-1	0-0-0	0-0-0	0-0-0	0-0-0	1-0-1	0-0-0	0-0-0	0-0-0	0-0-0	0-0-0	0-0-0	0-0-0	
Van Leeuwen	1-0-1	0-0-0	0-0-0	1-0-1	0-0-0	0-0-0	0-0-0	0-0-0	0-0-0	0-0-0	0-0-0	0-0-0	0-0-0	
Van Eccawen Vaughn	1-0-1	0-0-0	0-0-0	0-0-0	1-0-1	0-0-0	0-0-0	0-0-0	0-0-0	0-0-0	0-0-0	0-0-0	0-0-0	
Wilmore	1-0-1	0-0-0	0-0-0	0-0-0	0-0-0	0-0-0	0-0-0	0-0-0	0-0-0	0-0-0	0-0-0	0-0-0	1-0-1	
TOTALS	429-404-833		40-26-66				31-48-79		50-22-72					

/// GAME-BY-GAME TACKLES FOR LOSS ///														
PLAYER	TFL-YDS	UCONN	ALA	wsu	UNLV	BYU	AFA	CSU	WYO	UNM	UH	SJSU	BSU	MEM
Grzesiak	10.5-47	1.0-1	1.0-7	1.0-2	0.0-0	0.0-0	0.0-0	3.5-19	0.5-1	1.0-9	0.0-0	2.0-7	0.5-1	
Tafisi	9.0-25	2.0-2	0.0-0	2.0-4	1.5-5	1.0-9	0.0-0	1.5-4	1.0-1	0.0-0	0.0-0	0.0-0	0.0-0	
Vongphachanh	8.0-18	1.0-5	0.0-0	1.0-1	2.0-4	0.5-1	0.0-0	0.5-1	1.5-2	0.0-0	0.0-0	0.0-0	1.5-4	
Motu'apuaka	6.5-28	0.5-1	0.0-0	0.0-0	2.5-9	0.0-0	0.0-0	0.0-0	0.0-0	0.5-1	0.0-0	2.5-17	0.5-0	
Neves	6.5-22	1.5-6	0.0-0	0.5-0	0.0-0	1.5-4	0.0-0	0.0-0	0.0-0	1.0-7	1.0-2	0.5-2	0.5-1	
Vaughns	6.5-22	1.0-4	0.0-0	0.0-0	0.0-0	0.0-0	0.5-2	0.0-0	0.0-0	1.0-1	0.0-0	0.5-1	3.5-14	
Coleman	3.5-5	0.0-0	1.0-2	0.5-1	0.5-1	0.0-0	0.0-0	0.5-0	0.0-0	0.0-0	1.0-1	0.0-0	0.0-0	
Larsen	3.0-18	0.0-0	0.0-0	0.0-0	0.0-0	1.0-6	0.0-0	0.0-0	0.0-0	0.0-0	2.0-12	0.0-0	0.0-0	
Ward	3.0-4	0.0-0	1.0-2	0.0-0	0.5-1	0.0-0	0.0-0	1.5-1	0.0-0	0.0-0	0.0-0	0.0-0	0.0-0	
Joyner Jr.	2.5.9	0.5-1	0.0-0	0.5-2	0.0-0	0.0-0	0.5-2	0.0-0	0.0-0	1.0-4	0.0-0	0.0-0	0.0-0	
Reynolds	2.5-6	0.0-0	0.0-0	0.5-2	0.0-0	1.0-2	0.0-0	0.0-0	0.0-0	0.0-0	1.0-2	0.0-0	0.0-0	
Tuiaki	2.5-5	1.0-2	1.0-2	0.5-1	0.0-0	0.0-0	0.0-0	0.0-0	0.0-0	0.0-0	0.0-0	0.0-0	0.0-0	
Tatum	2.0-7	0.0-0	0.0-0	0.0-0	2.0-7	0.0-0	0.0-0	0.0-0	0.0-0	0.0-0	0.0-0	0.0-0	0.0-0	
TEAM	2.0-6	2.0-6	0.0-0	0.0-0	0.0-0	0.0-0	0.0-0	0.0-0	0.0-0	0.0-0	0.0-0	0.0-0	0.0-0	
Anyanwu	2.0-5	0.0-0	1.0-3	0.5-2	0.5-0	0.0-0	0.0-0	0.0-0	0.0-0	0.0-0	0.0-0	0.0-0	0.0-0	
Okeke	2.0-4	0.0-0	0.0-0	0.0-0	1.0-2	0.0-0	0.0-0	0.0-0	0.0-0	0.0-0	1.0-2	0.0-0	0.0-0	
Alford	1.5-6	0.0-0	0.0-0	0.0-0	0.0-0	0.0-0	0.0-0	0.0-0	0.0-0	1.5-6	0.0-0	0.0-0	0.0-0	
Hall Jr.	1.5-3	0.5-1	0.0-0	0.0-0	1.0-2	0.0-0	0.0-0	0.0-0	0.0-0	0.0-0	0.0-0	0.0-0	0.0-0	
Vakauta	1.5-2	0.0-0	0.0-0	0.0-0	0.0-0	0.0-0	0.0-0	0.0-0	0.0-0	0.0-0	1.0-2	0.0-0	0.5-0	
Maile	1.0-1	0.0-0	0.0-0	0.0-0	0.0-0	0.0-0	0.0-0	0.0-0	0.0-0	0.0-0	0.0-0	1.0-1	0.0-0	
Moa	1.0-6	0.0-0	0.0-0	0.0-0	0.0-0	0.0-0	0.0-0	0.0-0	1.0-6	0.0-0	0.0-0	0.0-0	0.0-0	
Carter	1.0-3	0.0-0	0.0-0	0.0-0	0.5-2	0.0-0	0.0-0	1.5-1	0.0-0	0.0-0	0.0-0	0.0-0	0.0-0	
TOTALS	80.0-252	11.0-29	5.0-16	7.0-15	12.0-33	5.0-22	1.0-4	8.0-26	4.0-10	6.0-28	7.0-21	7.0-28	7.0-20	



/// GAME-BY-GAME SACKS ///														
PLAYER	SACK-YDS	UCONN	ALA	WSU	UNLV	BYU	AFA	csu	WYO	UNM	UH	SJSU	BSU	MEM
Grzesiak	6.5-40	0.0-0	1.0-7	0.0-0	0.0-0	0.0-0	0.0-0	3.0-18	0.0-0	1.0-9	0.0-0	1.5-6	0.0-0	
Motu'apuaka	4.0-23	0.0-0	0.0-0	0.0-0	2.0-8	0.0-0	0.0-0	0.0-0	0.0-0	0.0-0	0.0-0	2.0-15	0.0-0	
Larsen	3.025	0.0-0	0.0-0	0.0-0	0.0-0	1.0-6	0.0-0	0.0-0	0.0-0	0.0-0	1.0-11	0.0-0	0.0-0	
Vongphachanh	2.0-5	0.0-0	0.0-0	0.0-0	1.0-3	0.0-0	0.0-0	0.0-0	1.0-2	0.0-0	0.0-0	0.0-0	0.0-0	
Neves	1.5-9	0.0-0	0.0-0	0.0-0	0.0-0	0.0-0	0.0-0	0.0-0	0.0-0	1.0-7	0.0-0	0.5-2	0.0-0	
Tafisi	1.0-9	0.0-0	0.0-0	0.0-0	0.0-0	1.0-9	0.0-0	0.0-0	0.0-0	0.0-0	0.0-0	0.0-0	0.0-0	
Moa	1.0-6	0.0-0	0.0-0	0.0-0	0.0-0	0.0-0	0.0-0	0.0-0	1.0-6	0.0-0	0.0-0	0.0-0	0.0-0	
Maile	1.0-1	0.0-0	0.0-0	0.0-0	0.0-0	0.0-0	0.0-0	0.0-0	0.0-0	0.0-0	0.0-0	1.0-1	0.0-0	
Joyner Jr.	1.0-4	0.0-0	0.0-0	0.0-0	0.0-0	0.0-0	0.0-0	0.0-0	0.0-0	1.0-4	0.0-0	0.0-0	0.0-0	
Tatum	1.0-3	0.0-0	0.0-0	0.0-0	1.0-3	0.0-0	0.0-0	0.0-0	0.0-0	0.0-0	0.0-0	0.0-0	0.0-0	
Coleman	1.0-1	0.0-0	0.0-0	0.0-0	0.0-0	0.0-0	0.0-0	0.0-0	0.0-0	0.0-0	1.0-1	0.0-0	0.0-0	
Vaughns	1.0-8	0.0-0	0.0-0	0.0-0	0.0-0	0.0-0	0.0-0	0.0-0	0.0-0	0.0-0	0.0-0	0.0-0	1.0-8	
TOTALS	23.0-126	0.0-0	1.0-7	0.0-0	4.0-14	2.0-15	0.0-0	3.0-18	2.0-8	3.0-20	2.0-12	5.0-24	1.0-8	

/// GAME-BY-GAME PASS BREAKUPS ///														
PLAYER	PBUs	UCONN	ALA	WSU	UNLV	BYU	AFA	csu	WYO	UNM	UH	SJSU	BSU	MEM
Anyanwu	10	1	0	0	2	0	0	3	0	1	1	2	0	
Reynolds	7	0	1	1	0	1	2	1	0	0	1	0	0	
Carter	5	0	1	0	0	0	0	1	0	0	0	2	1	
Vongphachanh	3	0	0	0	1	0	0	1	0	0	0	0	1	
Grayson	2	0	0	0	0	1	0	0	0	0	1	0	1	
Hall Jr.	2	0	0	0	0	0	0	0	2	0	0	0	0	
Larsen	2	1	0	0	0	0	0	0	1	0	0	0	0	
Neves	2	0	0	0	1	0	0	0	0	1	0	0	0	
Steele	2	0	0	0	0	0	0	0	1	0	0	1	0	
Grzesiak	1	0	0	0	0	0	0	1	0	0	0	0	0	
Joyner Jr.	1	0	0	0	0	0	0	0	1	0	0	0	0	
Okeke	1	0	0	0	0	0	0	0	0	0	0	1	0	
Paea	1	1	0	0	0	0	0	0	0	0	0	0	0	
Tafisi	1	0	0	1	0	0	0	0	0	0	0	0	0	
Tuiaki	1	1	0	0	0	0	0	0	0	0	0	0	0	
TOTALS	42	4	2	2	4	2	2	7	5	2	3	6	3	

/// GAME-BY-GAME FUMBLES (FORCED/RECOVERED) ///														
PLAYER	FF-FR	UCONN	ALA	wsu	UNLV	BYU	AFA	csu	WYO	UNM	UН	SJSU	BSU	MEM
Nance	0-3	0-0	0-0	0-0	0-0	0-0	0-0	0-0	0-1	0-1	0-1	0-0	0-0	
Carter	2-0	1-0	0-0	0-0	0-0	0-0	1-0	0-0	0-0	0-0	0-0	0-0	0-0	
Vongphachanh	2-0	0-0	0-0	1-0	0-0	0-0	0-0	0-0	0-0	1-0	0-0	0-0	0-0	
Grzesiak	1-1	0-1	0-0	0-0	0-0	0-0	0-0	1-0	0-0	0-0	0-0	0-0	0-0	
Grayson	0-1	0-0	0-0	0-0	0-0	0-0	0-1	0-0	0-0	0-0	0-0	0-0	0-0	
Neves	1-0	0-0	0-0	0-0	0-0	0-0	0-0	0-0	0-0	1-0	0-0	0-0	0-0	
Reynolds	0-1	0-0	0-0	0-0	0-0	0-0	0-0	0-0	0-0	0-1	0-0	0-0	0-0	
Vaughns	1-0	0-0	0-0	0-0	0-0	0-0	0-0	0-0	0-0	0-0	0-0	1-0	0-0	
TOTALS	7-6	1-1	0-0	1-0	0-0	0-0	1-1	1-0	0-1	2-2	0-1	1-0	0-0	

/// GAME-BY-GAME INTERCEPTIONS ///														
PLAYER	INT-YDS	UCONN	ALA	wsu	UNLV	BYU	AFA	csu	WYO	UNM	UH	SJSU	BSU	MEM
Larsen	4-60	1-4	1-18	0-0	0-0	0-0	0-0	0-0	0-0	0-0	2-38	0-0	0-0	
Reynolds	3-6	1-6	0-0	1-0	0-0	0-0	0-0	0-0	0-0	0-0	1-0	0-0	0-0	
Carter	1-8	0-0	0-0	0-0	0-0	0-0	1-8	0-0	0-0	0-0	0-0	0-0	0-0	
Paea	1-16	0-0	0-0	1-16	0-0	0-0	0-0	0-0	0-0	0-0	0-0	0-0	0-0	
Anyanwu	1-0	0-0	0-0	1-0	0-0	0-0	0-0	0-0	0-0	0-0	0-0	0-0	0-0	
Hall Jr.	1-0	0-0	0-0	0-0	0-0	0-0	0-0	1-0	0-0	0-0	0-0	0-0	0-0	
TOTALS	11-90	2-10	1-18	3-16	0-0	0-0	1-8	1-0	0-0	0-0	0-0	0-0	0-0	



/// UTAH STATE SCORING DRIVES ///												
Opponent	QTR	Player(s)	Play	PI	Yds	Time						
Connecticut	2	Bonner to K. Van Leeuwen		5	45	1:40						
	2	Briggs	23 yd run	7	86	2:53						
	2	Bonner to McGriff	14 yd pass	4	67	0:53						
	2	Coles	45 yd FG	6	19	0:51						
	4	Bonner to Cobbs	11 yd pass	13	75	4:09						
at Alabama	NA											
Weber State	NA											
UNLV	1	Bonner to McGriff	12 yd pass	8	52	2:53						
	2	Bonner to Vaughn	10 yd pass	8	75	3:17						
	4	Bonner to Vaughn	39 yd pass	3	47	0:41						
at BYU	1	Legas	7 yd run	12	75	4:21						
	2	Coles	50 yd FG	7	-4	2:52						
	2	Legas to Cobbs	14 yd pass	6	57	2:09						
	3	Coles	33 yd FG	6	37	2:16						
	4	Legas to Cobbs	27 yd pass	6	80	2:11						
Air Force	1	Legas to Cobbs	31 yd pass	8	72	2:30						
	1	Coles	30 yd FG	9	62	3:33						
	2	Coles	30 yd FG	7	64	4:14						
	3	Tyler Jr.	21 yd run	13	80	6:08						
	4	Legas to Vaughn	34 yd pass	10	75	3:18						
	4	Legas	32 yd run	3	56	1:09						
at Colorado State	1	Legas to McGriff	32 yd pass	9	87	2:27						
	3	Coles	48 yd FG	8	46	2:24						
	3	Davenport	4 yd run	8	59	2:28						
at Wyoming	2	Davenport	5 yd run	5	17	2:05						
	3	Tyler Jr.	31 yd run	7	62	3:06						
New Mexico	1	Legas to Vaughn	38 yd pass	2	43	0:34						
	3	Coles	6 yd run	15	88	4:09						
	3	Coles	49 yd FG	6	9	2:03						
	4	Coles	27 yd FG	12	77	4:48						
at Hawai'i	1	Legas to Sterzer	68 yd pass	2	85	0:26						
	1	Coles	21 yd FG	4	3	0:49						
	2	Legas to Lane	16 yd pass	8	75	3:04						
	2	Legas to Tyler Jr.	35 yd pass	5	63	1:30						
	3	Tyler Jr.	4 yd run	13	75	5:43						
	3	Coles	42 yd FG	6	15	2:30						
San José State	1	Tyler Jr.	14 yd run	15	96	6:06						
	2	Tyler Jr.	2 yd run	12	61	2:53						
	3	Legas to McGriff	19 yd pass	11	81	4:05						
	4	Tyler Jr.	3 yd run	9	75	3:53						
at Boise State	2	Vaughn	3 yd run	11	75	4:37						
	3	Coles	22 yd FG	11	70	4:38						
	3	Coles Legas to Vaughn	22 yd FG 75 yd pass	11 4	70 87	4:38 1:22						

NON-OFFE	NGIVE	SCODING	DI AVC

Opponent	QTR	Play
Weber State	1	Vaughn 100 yd kickoff return
UNLV	2	Safety
New Mexico	4	Reynolds 55 yd fumble return
Hawai'i	4	Larsen 36 yd interception return
San José State	2	Smith 56 yd blocked punt return

	/// UF	PPONENT SCORING	DRIVES ///			
Opponent	QTR	Player(s)	Play	PI	Yds	Time
Connecticut	1	Roberson	1 yd run	9	79	3:05
	1	Turner to Marion	13 yd pass	4	79	1:48
	4	Ruelas	47 yd FG	9	46	4:37
at Alabama	4	Ruelas	54 yd FG	6 7	16	1:51
at Alabama	1 1	Reichard Young to Burton	45 yd FG 5 yd pass	7	44 60	2:52 3:02
	1	Young to Holden	9 yd pass	3	34	1:31
	2	Young to Burton	2 yd pass	11	82	4:27
	2	Young to Holden	14 yd pass	4	77	0:55
	2	Reichard	33 yd FG	11	51	4:44
	2	Young to McClellan	8 yd pass	5	62	0:50
	3	Young	4 yd run	3	65	1:19
	3	Milroe to McClellan	17 yd pass	4	44	1:54
Weber State	1	Thompson	32 yd FG	8	42	3:07
	1	Davis	17 yd run	2	79	:44
	1	Thompson	20 yd FG	4	5	:57
	3	Barron to MacPherson	9 yd pass	18	86	9:29
	4	Barron to MacPherson	18 yd pass	5	33	2:32
UNLV	1	Brumfield	4 yd run	7	89	2:53
	1	Brumfield	1 yd run	3	5	1:02
	2	Brumfield to Williams	6 yd pass	8	62	3:29 2:59
	2	Gutierrez Gutierrez	23 yd FG 26 yd FG	6 7	27 37	1:22
	3	Robbins	5 yd run	11	57	5:10
at BYU	1	Hall to Hill	31 yd pass	2	65	:34
at BTO	2	Oldroyd	45 yd FG	8	47	2:32
	3	Hall to Erickson	14 yd pass	6	70	2:34
	3	Hall to Epps	8 yd pass	7	75	3:51
	4	Brooks	18 yd run	6	44	3:04
Air Force	1	Roberts	1 yd run	9	64	4:34
	2	Daniels	1 yd run	16	75	9:16
	3	Dapore	40 yd FG	10	29	5:32
	4	Daniels to Terry	40 yd pass	7	75	3:12
	4	Dapore	51 yd FG	5	21	1:43
at Colorado State	1	Boyle	23 yd FG	5	23	1:41
	2	Morrow	26 yd run	6	68	2:33
a+\\\.	4	Boyle Swen	35 yd FG	4	-6	1:10
at Wyoming	2	Swen	30 yd run 5 yd run	8	80 67	3:37
	2	Hoyland	43 yd FG	4	50	0:19
	3	Hoyland	51 yd FG	10	52	3:56
	4	Swen	6 yd run	9	83	4:39
New Mexico	1	Drzewiecki	31 yd FG	10	63	3:17
	2	Jones	24 yd run	9	74	4:38
at Hawai'i	2	Schager to Panoke	11 yd pass	7	75	2:04
	2	Shipley	49 yd FG	9	33	3:27
	3	Bryant-Lelei	4 yd run	8	61	4:16
	4	Schager to Phillips	31 yd pass	10	75	3:16
	4	Hines	69 yd run	3	76	0:54
	4	Shipley	19 yd FG	14	87	2:47
San José State	1	Cordeiro to Cooks	36 yd pass	5	81	2:37
	2	Cordeiro to Cooks	29 yd pass	4	65	0:24
	3	Schive	41 yd FG	7	22	4:13
	3	Cordeiro to Cooks	9 yd pass	7	60	3:00
at Roise State	4	Cordeiro to Canaan Green to McAlister	1 yd pass	10 9	56 65	4:48 4:09
at Boise State	2	Green to MicAlister Green to Caples	6 yd pass 50 yd pass	4	63	1:43
	2	Green to Caples Green to McAlister	25 yd pass	7	87	2:55
	3	Green to Matlock	1 yd pass	10	65	4:23
	4	Green	91 yd run	2	90	0:19
	+	Green	o i yu iuli	2	00	0.13

NON-OFFENSIVE SCORING PLAYS

Opponent	QTR	Play
Weber State	3	Williams 33 yd interception return
BYU	1	Tooley 34 yd interception return
Boise State	4	Oladipo 48 yd interception return

	/// DRIVE SUPERLATIVES ///	
	UTAH STATE (Game)	OPPONENT (Game)
Most Plays/Result	15/TD (2x, last San José State)	18/TD (Weber State)
MostYards/Result	96/TD (San José State)	90/TD (at Boise State)
MostTime/Result	6:10/Punt (at Hawai'i)	9:29/TD (Weber State





	/// GAME	E-OPE	NING DR	IVES ///					
	UTA	H STA	ATE	OP	OPPONENTS				
Opponent	1st Dns	Yds	Result	1st Dns	Yds	Result			
Connecticut	1	19	Punt	3	79	TD			
at Alabama	1	25	Punt	2	44	FG			
Weber State	2	26	Punt	4	63	INT			
UNLV	1	14	Punt	3	-11	Punt			
at BYU	5	75	TD	2	65	TD			
Air Force	4	72	TD	1	13	Punt			
at Colorado State	2	41	INT	1	23	FG			
at Wyoming	1	18	Punt	2	24	Punt			
New Mexico	1	43	TD	0	8	Punt			
at Hawai'i	2	85	TD	2	34	Punt			
San José State	3	34	INT	3	81	TD			
at Boise State	1	2	Punt	1	12	Punt			
vs. Memphis									

/// SECOND HALF-OPENING DRIVES ///								
	UTA	AH STA	ATE	OP	OPPONENTS			
<u>Opponent</u>	1st Dns	Yds	Result	1st Dns	Yds	Result		
Connecticut	1	37	Punt	1	18	Punt		
at Alabama	0	-1	Punt	1	65	TD		
Weber State	0	3	Punt	3	0	Punt		
UNLV	1	20	Downs	4	57	TD		
at BYU	1	37	FG	4	70	TD		
Air Force	0	-5	Punt	2	29	FG		
at Colorado State	3	46	FG	1	13	Punt		
at Wyoming	1	11	INT	3	39	FG Try		
New Mexico	5	88	TD	1	43	Punt		
at Hawai'i	0	3	Punt	5	61	TD		
San José State	1	20	Fumble	2	22	FG		
at Boise State	4	70	FG	3	65	TD		
vs. Memphis								

	/// POINTS OFF TURNOVERS ///						/// THREE-AND-OUT ///			
	UTAH ST	TATE DE	FENSE	OPPON	OPPONENT DEFENSE			UTAH STATE OFFENSE	OPPONENT OFFENSE	
<u>Opponent</u>	NO	TD	FG	NO	TD	FG	Opponent	3-and-Out/Drives	3-and-Out/Drives	
Connecticut	3	1	0	2	0	1	Connecticut	1/14	2/14	
at Alabama	1	0	0	0	0	0	at Alabama	6/13	1/13	
Weber State	3	0	0	4	1	1	Weber State	4/14	2/15	
UNLV	0	0	0	6	0	1	UNLV	1/14	4/13	
at BYU	0	0	0	3	1	0	at BYU	0/13	3/13	
Air Force	2	1	0	1	0	0	Air Force	2/10	1/10	
at Colorado State	1	0	0	2	0	2	at Colorado State	4/15	3/14	
at Wyoming	1	1	0	1	0	0	at Wyoming	3/12	1/12	
New Mexico	2	1	1	0	0	0	New Mexico	5/13	4/12	
at Hawai'i	4	1	2	0	0	0	at Hawai'i	5/15	2/14	
San José State	0	0	0	3	0	1	San José State	5/13	10/17	
at Boise State	0	0	0	2	1	0	at Boise State	4/14	5/12	
vs. Memphis							vs. Memphis			
TOTALS	17	5	3	24	3	6	TOTALS	40/157	38/159	

/// AGGIES ON COIN FLIPS ///													
COIN FLIP	UCONN	ALA	WSU	UNLV	BYU	AFA	csu	WYO	UNM	UH	SJSU	BSU	MEM
W-I /Decision	L/Receive	L/Receive	L/Receive	W/Defend	L/Receive	W/Defend	L/Receive	W/Defend	I /Defend	W/Defend	W/Defend	W/Defend	

/// RED ZONE ///														
		Inside	Times		Total	Rush	Pass	FG s	<	Failed to	score	e inside o	рр. 20	>
Opponent	Score	Орр.20	Scored	Points	TDs	TDs	TDs	Made	FGA	Downs	Int	Fumb	Half	Game
Connecticut	31	4	4	31	4	1	3	0	0	0	0	0	0	0
at Alabama	0	1	0	0	0	0	0	0	0	1	0	0	0	0
Weber State	7	2	0	0	0	0	0	0	0	1	1	0	0	0
UNLV	24	5	3	21	3	0	3	0	0	1	1	0	0	0
at BYU	26	5	4	23	3	1	2	1	0	0	0	1	0	0
Air Force	34	6	6	34	4	2	2	2	0	0	0	0	0	0
at Colorado State	17	2	2	14	2	1	1	0	0	0	0	0	0	0
at Wyoming	14	2	2	14	2	2	0	0	0	0	0	0	0	0
New Mexico	27	3	3	17	2	1	1	1	0	0	0	0	0	0
at Hawai'i	41	5	5	31	4	1	3	1	0	0	0	0	0	0
San José State	35	4	4	28	4	3	1	0	0	0	0	0	0	0
at Boise State	23	5	4	23	3	2	1	0	0	0	1	0	0	0



	/// UTAH STATE	LONG PLAYS (20-PLUS YARDS) ///
Yards	Opponent	Play (Result)
22	Connecticut	Tyler Jr. 22 yd run (1st Down)
30	Connecticut	Cobbs 30 yd pass from Bonner (1st Down)
31	Connecticut	Van Leeuwen 31 yd pass from Bonner (1st Down
23	Connecticut	Briggs 23 yd run (TD)
29	Connecticut	McGriff 29 yd pass from Bonner (1st Down)
22	Connecticut	Tyler Jr. 22 yd pass from Bonner (Fumble)
23	Alabama	Cobbs 23 yd pass from Bonner (1st Down)
20	Weber State	Tyler Jr. 20 yd run (1st Down)
44	UNLV	Cobbs 44 yd pass from Bonner (1st Down)
40	UNLV	McGriff 40 yd pass from Bonner (1st Down)
39	UNLV	Vaughn 39 yd pass from Bonner (TD)
23	UNLV	McGriff 23 yd pass from Bonner (1st Down)
24	BYU	Vaughn 24 yd pass from Legas (1st Down)
23	BYU	Tyler Jr. 23 yd run (1st Down)
28	BYU	McGriff 28 yd pass from Legas (1st Down)
27	BYU	Cobbs 27 yd pass from Legas (TD)
31	Air Force	Cobbs 31 yd pass from Legas (TD)
26	Air Force	Tyler Jr. 26 yd run (1st Down)
22	Air Force	Cobbs 22 yd pass from Legas (1st Down)
21	Air Force	Tyler Jr. 21 yd run (TD)
34	Air Force	Vaughn 34 yd pass from Legas (TD)
32	Air Force	Legas 32 yd run (TD)
32	Colorado State	McGriff 32 yd pass from Legas (TD)
25	Colorado State	L. Williams 25 yd run (1st Down)
20	Colorado State	Tyler Jr. 20 yd run (1st Down)
31	Wyoming	Tyler Jr. 31 yd run (TD)
38	New Mexico	Vaughn 38 yd pass from Legas (TD)
24	New Mexico	Briggs 24 yd run (1st Down)
28	New Mexico	Vaughn 28 yd pass from Legas (1st Down)
68	Hawai'i	Sterzer 68 yd pass from Legas (TD)
34	Hawai'i	Cobbs 34 yd pass from Legas (1st Down)
20	Hawai'i	Tyler Jr. 20 yd run (1st Down)
35	Hawai'i	Tyler Jr. 35 yd pass from Legas (TD)
24	San José State	Cobbs 24 yd pass from Legas (1st Down)
23	San José State	McGriff 23 yd pass from Legas (1st Down)
31	San José State	Cobbs 31 yd pass from Legas (1st Down)
20	Boise State	Legas 20 yd run (1st Down)
21	Boise State	Cobbs 21 yd pass from Legas (1st Down)
25	Boise State	Vaughn 25 yd pass from Legas (1st Down)
75	Boise State	Vaughn 75 yd pass from Legas (TD)
31	Boise State	Vaughn 31 yd pass from Legas (1st Down)
41	Boise State	McGriff 41 yd pass from Legas (1st Down)

	/// OPPONENT LO	ONG PLAYS (20-PLUS YARDS) ///
Yards	Opponent	Play (Result)
52	Connecticut	Carter 52 yd run (1st Down)
44	Connecticut	Carter 44 yd run (1st Down)
23	Connecticut	Millen 23 yd run (1st Down)
25	Alabama	Prentice 25 yd pass from Young (1st Down)
63	Alabama	Young 63 yd run (1st Down)
22	Alabama	Young 22 yd run (1st Down)
58	Alabama	Gibbs 58 yd run (1st Down)
23	Alabama	Miller 23 yd run (1st Down)
25	Weber State	Bankston 25 yd run (1st Down)
62	Weber State	MacPherson 62 yd pass from Barron (1st Down)
28	Weber State	Sharp 28 yd pass from Barron (1st Down)
25	Weber State	Sharp 25 yd pass from Barron (1st Down)
20	Weber State	Sharp 20 yd pass from Barron (1st Down)
40	UNLV	K. Williams 40 yd pass from Brumfield (1st Down)
27	UNLV	Weimer 27 yd pass from Brumfield (1st Down)
26	UNLV	Robbins 26 yd run (1st Down)
29	UNLV	N. Williams 29 yd pass from Brumfield (1st Down)
34	BYU	Romney 34 yd pass from Hall (1st Down)
31	BYU	Hill 31 yd pass from Hall (TD)
40	BYU	Cosper 40 yd pass from Hall (1st Down)
27 26	BYU BYU	Epps 27 yd pass from Hall (1st Down)
21	BYU	Epps 26 yd pass from Hall (1st Down) Rex 21 yd pass from Hall (1st Down)
34	BYU	Brooks 34 yd run (1st Down)
30	Air Force	Roberts 30 yd run (1st Down)
40	Air Force	Terry 40 yd pass from Daniels (TD)
22	Air Force	Johnson 22 yd run (Fumble Lost)
24	Colorado State	Brown 24 yd pass from Pooler (1st Down)
26	Colorado State	Morrow 26 yd run (TD)
23	Colorado State	Williams 23 yd pass from Pooler (1st Down)
25	Colorado State	Montini 25 yd pass from Pooler (1st Down)
46	Wyoming	O'Brien 46 yd pass from Peasley (1st Down)
30	Wyoming	Swen 30 yd run (TD)
22	Wyoming	Wieland 22 yd pass from Peasley (1st Down)
39	Wyoming	Wieland 39 yd pass from Peasley (1st Down)
29	Wyoming	James 29 yd run (1st Down)
24	Wyoming	James 24 yd run (1st Down)
23	New Mexico	Holaday 23 yd run (1st Down)
24	New Mexico	Jones 24 yd run (TD)
43	New Mexico	Jones 43 yd run (1st Down)
31	Hawai'i	Bowens 31 yd pass from Schager (1st Down)
43	Hawai'i	Bryant-Lelei 43 yd run (1st Down)
28	Hawai'i	Panoke 28 yd pass from Schager (1st Down)
31	Hawai'i Hawai'i	Phillips 31 yd pass from Schager (TD)
28 20	Hawai'i	Bowens 28 yd pass from Schager (1st Down) Walthall 20 yd pass from Schager (Out of Bounds)
29	Hawai'i	Hines 29 yd pass from Schager (1st Down)
69	Hawai'i	Hines 69 yd run (TD)
20	San José State	Lockhart 20 yd pass from Cordeiro (1st Down)
23	San José State	Lockhart 23 yd pass from Cordeiro (1st Down)
36	San José State	Cooks 36 yd pass from Cordeiro (TD)
30	San José State	Lockhart 30 yd pass from Cordeiro (1st Down)
29	San José State	Cooks 29 yd pass from Cordeiro (TD)
20	San José State	Cooks 20 yd pass from Cordeiro (1st Down)
41	Boise State	Bowens 41 yd pass from Green (1st Down)
50	Boise State	Caples 50 yd pass from Green (TD)
29	Boise State	Lauter 29 yd pass from Green (1st Down)
25	Boise State	McAlister 25 yd pass from Green (TD)
27	Boise State	Holani 27 yd run (1st Down)
91	Boise State	Green 91 yd run (TD)

UTAH STATE LAST TIME STATS



/// UTAH STATE ///

OFFENSE

- 200 Yards Rushing 252 AT COLORADO STATE, 2022
- 300 Yards Rushing 325 vs. UNLV, 2022
- 400 Yards Rushing 426 at Hawai'i, 2018
- 300 Yards Passing 306 AT BOISE STATE, 2022
- 400 Yards Passing 406 vs. Hawai'i, 2021
- 500 Yards Passing 516 vs. New Mexico, 2018
- 500 Yards Total Offense 542 VS. CONNECTICUT, 2022
- More Than 600 Yards Total Offense 628 at Air Force, 2021
- 40 Points 41 AT HAWAI'I, 2022
- 50 Points 51 vs. Hawai'i, 2021
- 60 Points 62 vs. Stony Brook, 2019
- 70 Points 73 vs. Tennessee Tech, 2018
- Safety By USU-VS. UNLV, 2022

- 200 Yards Rushing 208 AT BOISE STATE, 2022
- 300 Yards Rushing 330 AT WYOMING, 2022
- 400 Yards Rushing 437 at Air Force, 2021
- 300 Yards Passing 306 AT HAWAI'I, 2022
- 400 Yards Passing 422 vs. Fresno State, 2020
- 500 Yards Passing 505 at Texas Tech, 2000 • 500 Yards Total Offense - 541 AT HAWAI'I, 2022
- More Than 600 Yards Total Offense 604 vs. Wyoming, 2021

/// OPPONENT ///

- 40 Points 42 AT BOISE STATE, 2022
- 50 Points 55 AT ALABAMA, 2022
- 60 Points 66 at Oregon, 2008
- 70 Points 70 at Fresno State, 2001
- Safety Against USU vs. New Mexico, 2018

/// UTAH STATE INDIVIDUAL LAST TIME ///

- 100 Yards Rushing 30-125, 3TD, CALVINTYLER JR. VS. SAN JOSE STATE, 2022
- 200 Yards Rushing 18-208, 3TD, Devante Mays vs. Weber State, 2016
- 100 Yards Rushing by a Quarterback 11-118, 2TD, Andrew Peasley vs. New Mexico, 2020
- Two Players with 100 Yards Rushing Darwin Thompson (13-141, 3TD) and Gerold Bright (16-121, 3TD) at Hawai'i, 2018
- 300 Yards Passing 306 (23-40-2, TD), COOPER LEGAS AT BOISE STATE, 2022
- 400 Yards Passing 416 (33-48-3, 3TD), Jordan Love at Wake Forest, 2019
- Three TD Passes COOPER LEGAS AT HAWAI'I, 2022
- Four TD Passes Logan Bonner at San Diego State, 2021
- Five or MoreTD Passes 5, Logan Bonner at New Mexico, 2021
- Two Players with 100 Yards Passing Logan Bonner (21-FOR-34, 253) and Andrew Peasley (10-FOR-15, 195) at Air Force, 2021
- 100 Yards Receiving 8-148, TD, TERRELL VAUGHN AT BOISE STATE, 2022
- 200 Yards Receiving 9-215, DevenThompkins at New Mexico State, 2021
- Two Players with 100 Yards Receiving 9-188, TD, Deven Thompkins; 9-136, 2TD, Brandon Bowling at Air Force, 2021
- 100 Yards Receiving by a Running Back 4-115, 2TD, Darwin Thompson vs. SJSU, 2018
- 100 Yards Rushing and Receiving 140 rush, 155 rec., Darwin Thompson vs. SJSU, 2018
- 200 Yards All-Purpose 214, TERRELL VAUGHN AT BOISE STATE, 2022
- More Than Two Rushing TDs In One Game 3, CALVIN TYLER JR. VS. SAN JOSE STATE, 20
- More Than Three Rushing TDs In One Game 4, Robert Turbin vs. Colorado State, 2011
- More Than One Receiving TD In One Game 2, BRIAN COBBS AT BYU, 2022
- More Than Three Combined TDs In One Game 4, Joey DeMartino (3 rush, 1 rec), at New Mexico, 2013
- TD Pass By A Non-QB- 29, Aaren Vaughns (WR), vs. Wyoming, 2017
- 80-Yard Run For A Touchdown 86, Jaylen Warren vs. Fresno State, 2020
- 80-Yard Pass For A Touchdown 80, Siaosi Mariner from Jordan Love vs. Wyoming, 2019
- 50-Yard Field Goal 50, CONNOR COLES AT BYU, 2022
- Four or More Field Goals 4, Connor Coles vs. Colorado State, 2021
- Kickoff Return For ATouchdown 100, TERRELL VAUGHN VS. WEBER STATE, 2022
- Punt Return For ATouchdown 45, Deven Thompkins vs. Stony Brook, 2019
- 20 or More Tackles 24, David Woodward at Wake Forest, 2019
- Interception Return For A Touchdown 36, IKE LARSEN AT HAWAI'I, 2022
- Fumble Return For ATouchdown 55, HUNTER REYNOLDS VS. NEW MEXICO, 2022
- Kick Blocked For ATouchdown (PUNT) IKE LARSEN (BLOCK), JADEN SMITH (TOUCHDOWN) vs. SAN JOSE STATE, 2022
- Blocked Field Goal Justin Rice at New Mexico State, 2021
- Blocked Extra Point-TAVIAN COLEMAN VS. SAN JOSE STATE, 2022
- Blocked Punt- IKE LARSEN VS. SAN JOSE STATE, 2022
- Blocked Extra Point For A Conversion (BLOCK) David Moala, (RETURN) Torrey Green vs. Southern Utah, 2015
- Two Blocked Kicks- (EXTRA POINT) TAVIAN COLEMAN VS. SAN JOSE STATE; (EXTRA POINT) IKE LARSEN VS. SAN JOSE STATE (PUNT), 2022
- Two-Point Conversion (RUSH) Andrew Peasley at Air Force, 2021
- Safety-TEAM, VS. UNLV, 2022

/// OPPONENT INDIVIDUAL LAST TIME ///

- 100 Yards Rushing 16-101, DEDRICK PARSON (AT HAWAI'I), 2022
- 200 Yards Rushing 27-221, 3TD, Charles Williams (AT UNLV), 2021
- Two Players With 100 Yards Rushing 28-160, 3TD, TITUS SWEN; 10-120, D.Q. JAMES (AT WYOMING), 2022
- 300 Yards Passing 23-46-3, 306, 2TD, BRAYDEN SCHAGER (AT HAWAI'I), 2022
- 400 Yards Passing 29-38-1, 422, 4TD, Jake Haener (vs. Fresno State), 2020
- 100 Yards Receiving 7-125, 3TD, ELIJAH COOKS (VS. SAN JOSE STATE), 2022
- 200 Yards Receiving 10-202, 3TD, Jalen Cropper (vs. Fresno State), 2020
- Two Players With 100 Yards Receiving Calvin Turner Jr., 8-110, TD; Dedrick Parson 7-115, TD (vs. Hawai'i), 2021
- Three Players With 100 Yards Receiving C.J. Hawthorne, 9-116TD; J. Rivers 7-130TD; and R. Grice-Mullen, 5-113 (vs. Hawai'i), 2007
- 80-Yard Run For A Touchdown 91, TAYLEN GREEN (AT BOISE STATE), 2022
- 80-Yard Pass For A Touchdown 86, Lamar Jordan to Delane Hart-Johnson (New Mexico), 2015
- 50-Yard Field Goal 51, MATTHEW DAPORE (AIR FORCE), 2022
- Kickoff Return For A Touchdown 99, Cameron Stone (vs. Wyoming), 2021
- Punt Return For ATouchdown 74, Avery Williams (vs. Boise State), 2019
- Interception Return For ATouchdown 48, SEYI OLADIPO (AT BOISE STATE), 2022
- Fumble Return For ATouchdown 60, Eugene Ford (vs. Hawai'i), 2021 • Blocked Punt - COLORADO STATE, 2022
- Blocked FG AT BOISE STATE, 2022
- Blocked PAT- at San Diego State, 2021



UTAH STATE JERSEY COMBINATIONS



◀ NAVY BLUE HELMET / NAVY BLUE JERSEY / NAVY RI IIF **PANTS**

Games: 24 Wins: 17 Losses: 7

2012: vs. Southern Utah (W), vs. Idaho (W) 2013: vs. Weber St. (W), vs. Wyoming (W) 2014: vs. Idaho St. (W), vs. San José St. (W) 2015: vs. Southern Utah (W), vs. BYU (L) 2016: vs. Weber St. (W), vs. SDSU (L), UNM (L) 2017: vs. Idaho St. (W), vs. Hawai'i (W), vs. NMSU (L) 2018: vs. New Mexico St. (W), vs. San José St. (W) 2019: vs. Stony Brook (W), vs. Nevada (W) 2020: vs. Fresno St. (L), vs. Air Force (L) 2021: vs. Colorado St. (W) 2022: vs. UNLV (L), vs. Air Force (W), San José St. (W)



2014: at Colorado St. (L)

♦ WHITE HELMET / WHITE JERSEY / **BLUE PANTS**

Games: 10 Wins: 3 Losses: 7

2015: at San Diego St. (L) 2017: at Wisconsin (L) 2018: at Boise St. (L) 2019: at Fresno St. (W) 2020: at Nevada (L) 2021: at Washington St. (W); at New Mexico St. (W) 2022: at Alabama (L); at BYU (L)



■ BLACK HELMET / **BLACK JERSEY** BLACK **PANTS**

Games: 3 Wins: 0 Losses: 3

2019: vs. BYU (L) 2021: vs. BYU (L), vs. Wyoming (L)

64



Games: 22 Wins: 14

■ WHITE

HELMET /

WHITE JERSEY /

WHITE PANTS

Losses: 8 2012: vs. UNLV (W) 2013: vs. Boise St. (L) 2014: vs. Wake Forest (W), at Boise St. (L) 2015: vs. Colorado St. (W) 2016: vs. Arkansas St. (W), at BYU (L) 2017: vs. BYU (W), at Air Force (L) 2018: vs. Air Force (W), at Hawai'i (W) 2019: at Wake Forest (L), at LSU (L), at New Mexico (W) 2021: vs. North Dakota (W), at San José St. (W), at San Diego St. (W), vs. Oregon St. (W) 2022: vs. UConn (W), at Colorado St. (W), at Hawai'i (W), at Boise St. (L)



Games: 9 Wins: 7

Losses: 2

⋖ WHITE

HELMET / NAVY

BLUE JERSEY /

WHITE PANTS

2012: Texas St. (W) 2013: vs. Colorado St. (W) 2014: vs. New Mexico (W) 2015: vs. Nevada (W), vs. vs. Akron (L) 2018: vs. UNLV (W) 2019: vs. Colorado St. (W) 2020: vs. San Diego St. (L) 2022: vs. New Mexico (W)



Games: 1 Wins: 1

Losses: 0

◆ BLACK

WHITE JERSEY

HELMET /

/ BLACK PANTS

2021: at UNLV (W)



Games: 11 Wins: 5 Losses: 6

◀ NAVY BLUE

JERSEY / NAVY

BLUE PANTS

HELMET / WHITE

2012: at BYU (L) 2013: at San José St. (W), vs. No. Illinois (W) 2014: at Wyoming (W) 2015: at New Mexico (L) 2016: at Wyoming (L) 2017: at Wake Forest (L) 2018: at Michigan St. (L) 2021: at Air Force (W), at New Mexico (W) 2022: at Wyoming (L)



HELMET / WHITE JERSEY WHITE PANTS

♦ NAVY BLUE

Games: 4 Wins: 3 Losses: 1

2012: at UTSA (W) 2014: atTennessee (L) 2018: at BYU (W), vs. North Texas (W)



■ NAVY BLUE **HELMET / NAVY BLUE JERSEY** / WHITE **PANTS**

Games: 10 Wins: 7 Losses: 3

2012: New Mexico St. (W) 2013: vs. Hawai'i (W) 2014: vs. UNLV (W) 2015: vs. Boise St. (W) 2016: vs. Fresno St. (W) 2017: vs. Boise St. (L) 2018: vs. New Mexico (W) 2019: at Air Force (L) 2020: vs. New Mexico (W) 2021: vs. Boise St. (L)



♦ WHITE **HELMET / NAVY BLUE JERSEY** / NAVY BLUE **PANTS**

Games: 4 Wins: 1 Losses: 3

2017: vs. Wyoming (L) 2019: vs. Boise St. (L) 2020: vs. Hawai'i (W) 2022: vs. Weber State (L)





/// AGGIE BOWL SCOREBOARD (6-9-0) ///							
Year	Bowl	Opponent	Result	Head Coach	Final Record	Notes	
1946	Raisin	San José State	L, 0-20	Romney	7-2-1	First bowl appearance	
1947	Grape	Pacific	L, 21-35	Romney	6-5-0	First back-to-back bowl games	
1960	Sun	New Mexico State	L, 13-20	Ralston	9-2-0	Started season 9-0	
1961	Gotham	Baylor	L, 9-24	Ralston	9-1-1	Ranked 10th in final AP poll	
1993	Las Vegas II	Ball State	W, 42-33	Weatherbie	7-5-0	First bowl win	
1997	Humanitarian	Cincinnati	L, 19-35	Smith	6-6-0	Co-Big West Champion	
2011	Famous Idaho Potato	Ohio	L, 23-24	G. Andersen	7-6-0	Won five-straight games	
2012	Famous Idaho Potato	Toledo	W, 41-15	G. Andersen	11-2-0	School-record 11 wins	
2013	Poinsettia	Northern Illinois	W, 21-14	Wells	9-5-0	First back-to-back bowl wins	
2014	Gildan New Mexico	UTEP	W, 21-6	Wells	10-4-0	Third-straight bowl win	
2015	Famous Idaho Potato	Akron	L, 21-23	Wells	6-7-0	Fifth-straight bowl game	
2017	NOVA Home Loans Arizona	New Mexico State	L, 20-26 OT	Wells	6-7-0	Sixth bowl game in seven years	
2018	New Mexico	North Texas	W, 52-13	Maile (Interim)	11-2-0	Tied school-record with 11 wins	
2019	Frisco	Kent State	L, 41-51	G. Andersen	7-6-0	Eighth bowl game in nine years	
2021	Jimmy Kimmel LA	Oregon State	Ŵ, 24-13	B. Anderson	11-3-0	Ranked 24th in final AP poll	

/// INDIVIDUAL RECORDS ///

Most Carries: 33, Profail Grier vs. Ball State (1993 Las Vegas Bowl II)

Most Rushing Yards: 235, Kerwynn Williams vs. Toledo (2012 Famous Idaho Potato Bowl)

Most Rushing Touchdowns: 3, Kerwynn Williams vs. Toledo (2012 Famous Idaho Potato Bowl)

Most Pass Attempts: 44, Jordan Love vs. New Mexico State (2017 NOVA Home Loans Arizona Bowl)

Most Pass Completions: 30, Jordan Love vs. Kent State (2019 Tropical Smoothie Cafe Frisco Bowl)

Most Passing Yards: 359, Jordan Love vs. North Texas (2018 New Mexico Bowl)

Most Touchdown Passes: 4, Jordan Love vs. North Texas (2018 New Mexico Bowl)

Longest Completion: 75 yards, Matt Sauk to Steve Smith vs. Cincinnati (1997 Humanitarian Bowl)

Most Receptions: 11, Hunter Sharp vs. Akron (2015 Famous Idaho Potato Bowl)

Most Receiving Yards: 151, Jalen Greene vs. North Texas (2018 New Mexico Bowl)

Most Receiving Touchdowns: 2, Brandon Swindall vs. Akron (2015 Famous Idaho Potato Bowl); 2, Aaren Vaughns vs. North Texas (2018 New Mexico Bowl); 2, Siaosi Mariner vs. Kent State (2019 Tropical Smoothie Cafe Frisco Bowl)

Most Passes Intercepted: 2, Donald Toomer vs. Ball State (1993 Las Vegas Bowl II); 2, DJ Williams vs. North Texas (2018 New Mexico Bowl)

Longest Interception Return: 32, Donald Toomer vs. Ball State (1993 Las Vegas Bowl II)

Most Yards Total Offense: 362, Jordan Love vs. NorthTexas (2018 New Mexico Bowl)

Most Tackles: 14, Troy Lefeged Jr. vs. Kent State (2019 Tropical Smoothie Cafe Frisco Bowl)

Most Punt Returns: 6, Jordan Nathan vs. New Mexico State (2017 NOVA Home Loans Arizona Bowl)

Most Field Goals: 2, Nick Diaz vs. Toledo (2012 Famous Idaho Potato Bowl); 2, Nick Diaz vs. Northern Illinois (2013 Poinsettia Bowl); 2, Dominik Eberle vs. New Mexico State (2017 NOVA Home Loans Arizona Bowl); 2, Dominik Eberle vs. Kent State (2019 Tropical Smoothie Cafe Frisco Bowl)

Longest Field Goal: 45, Dominik Eberle vs. Kent State (2019 Tropical Smoothie Cafe Frisco Bowl)

Longest Scoring Run: 63, Michael Smith vs. Ohio (2011 Famous Idaho Potato Bowl); 63, Kerwynn Williams vs. Toledo (2012 Famous Idaho Potato Bowl)

Longest Scoring Pass: 75, Matt Sauk to Steve Smith vs. Cincinnati (1997 Humanitarian Bowl)

Most Points: 18, Kerwynn Williams vs. Toledo (2012 Famous Idaho Potato Bowl)

Most Touchdowns: 3, Kerwynn Williams vs. Toledo (2012 Famous Idaho Potato Bowl)

Longest Scoring Pass: 75, Matt Sauk to Steve Smith vs. Cincinnati (1997 Humanitarian Bowl)

Longest Kickoff Return for Touchdowns: 96 yards, Savon Scarver vs. New Mexico State (2017 NOVA Home Loans Arizona Bowl)

NOTE

-Team stats from the 1947 Lodi Grape Bowl are unavailable

- Individual stats from the 1946 and 1947 games are unavailable

/// TEAM RECORDS ///

Most First Downs: 29, vs. Kent State (2019Tropical Smoothie Cafe Frisco Bowl)

Most Rushing Yards: 353, vs. Toledo (2012 Famous Idaho Potato Bowl)

Most Rushes: 50, vs. Ohio

(2011 Famous Idaho Potato Bowl)

Most Passing Yards: 359, vs. North Texas (2018 New Mexico Bowl)

Most Pass Attempts: 45, vs. Akron (2015 Famous Idaho Potato Bowl)

Most Pass Completions: 30, vs. Kent State (2019Tropical Smoothie Cafe Frisco Bowl)

Most Interceptions Thrown: 3, vs. Baylor (1961 Gotham Bowl); 3, vs.

Cincinnati (1997 Humanitarian Bowl)

Most Touchdown Passes: 4, vs. NorthTexas

(2018 New Mexico Bowl)

Most Yards Total Offense: 582, vs. Toledo (2012 Famous Idaho Potato Bowl)

Most Penalties: 15, vs. Ball State

(1993 Las Vegas Bowl II)

Most Yards Penalized: 150, vs. Ball State

(1993 Las Vegas Bowl II)

Fewest Penalties: 2, vs. San José State (1946 Raisin Bowl); 2, vs. Baylor (1961 Gotham Bowl); 2 vs. Northern Illinois (2013 Poinsettia Bowl); 2 vs. UTEP (2014 Gildan New Mexico Bowl)

Fewest Yards Penalized: 10, vs. San José State (1946 Raisin Bowl); 10 vs. UTEP (2014 Gildan New Mexico Bowl)

Most Passes Intercepted: 4, vs. North Texas

(2018 New Mexico Bowl) **Most Points:** 52, vs. North Texas (2018 New Mexico Bowl)

Fewest Points: 0, vs. San José State (1946 Raisin Bowl)

Most Points Allowed: 51, vs. Kent State
(2019Tropical Smoothie Cafe Frisco Bowl)

Fewest Points Allowed: 6, vs. UTEP (2014 Gildan New Mexico Bowl)

/// OPPOSING TEAM RECORDS ///

Most First Downs: 26, by Kent State

(2019Tropical Smoothie Cafe Frisco Bowl)

Most Rushing Yards: 252, by Kent State (2019 Tropical Smoothie Cafe Frisco Bowl)

Most Rushes: 65, by Cincinnati

(1997 Humanitarian Bowl)

Most Passing Yards: 298, by Kent State (2019Tropical Smoothie Cafe Frisco Bowl)

Most Pass Attempts: 39, by Toledo (2012 Famous Idaho Potato Bowl)

Most Pass Completions: 22, by Kent State

(2019 Tropical Smoothie Cafe Frisco Bowl)

Most Passes Intercepted:: 4, by San José State

(1946 Raisin Bowl)

Most Touchdown Passes: 3, by Ball State (1993 Las Vegas Bowl II)

Most Yards Total Offense: 550, by Kent State (2019Tropical Smoothie Cafe Frisco Bowl)

Most Penalties: 13, by Oregon State

(2021 LA Bowl)

Most Yards Penalized: 91, by Oregon State

(2021 LA Bowl)

Fewest Penalties: 2, by Pacific (1947 Grape Bowl); 2 by North Texas (2018 New Mexico Bowl)

Fewest Yards Penalized: 16, by New Mexico State (1960 Sun Bowl); 16, by Baylor (1961 Gotham Bowl)



/// **1947 RAISIN BOWL** ///

January 1, 1947 RATCLIFFE STADIUM (Fresno, Calif.)

SCORING SUMMARY

	1	2	3	4	FINAL
San José State	0	7	13	0	20
Utah State	0	0	0	0	0

Second Quarter

SJSU- Jackson 10 yd pass from Schemmel

Third Quarter

SJSU- Jackson 11 yd pass from Schemmel

SJSU-Rhyne 2 yd run

TEAM STATISTICS

SJSU	USU
16	7
42-177	34-75
110 (9-20-2-4)	49 (7-18-0-2)
1-1	3-1
5-65	2-10
5-195/39.0	6-264/44.0
	16 42-177 110 (9-20-2-4) 1-1 5-65



Utah State's 1946 football team played in the school's first-ever bowl as it lost to San Jose State, 20-0. in the Raisin Bowl played in Fresno, Calif., on Jan. 1, 1947. USU finished the 1946 season with a 7-2-1 record and shared the Skyline Conference Championship with a 4-1-1 league mark.

FRESNO, Calif. - A powerful San José State college grid team shut out Utah State, 20-0, in the second annual Raisin Bowl at Fresno, Calif.

San José State devastated the Aggies, 16-7, in first downs, 177-74 in yards rushing, and 110-49 in yards passing.

Utah State's all-conference OC, Ralph Maughan, could not offset San Jose's HBs Bert Robinson and Babe Nomura. San Jose State did all of its scoring in the second and third quarters. Bill Schembel, a substitute halfback, passed to quarterback Bill Jackson for the opening touchdown, then took an aerial from Jackson for score number two. Bill Rhyne, another substitute halfback, crossed the goal line from the 1-yard line scoring the third touchdown.

Through the entire game, Utah State threatened to score twice, once in the first quarter when it reached the San José 1-yard line, and again at the end of the fourth quarter when the Aggies were again within a yard of the goal. Both attempts were denied and Utah State was confined to its own territory throughout most of the game.

/// 1947 LODI GRAPE BOWL ///

December 13, 1947 GRAPE BOWL STADIUM (Lodi, Calif.)

SCORING SUMMARY

	1	2	3	4	FINAL
Pacific	14	14	7	0	35
Utah State	0	0	7	14	21

First Quarter

COP- Kane 72 yd run (Hardin kick)

COP - Orvis 99 yd fumble return (Hardin kick)

Second Quarter

COP- LeBaron 1 yd run (Hardin kick)

COP-Rohde 14 yd pass from LeBaron (Hardin kick)

Third Quarter

USU- Groll 5 yd run (Williams kick) COP- Brown 53 yd run (Hardin kick)

Fourth Quarter

USU- Sutich 3 vd run (Sutich kick)

USU- Groll 42 yd interception return (Williams kick)

Attendance: 10.500



Utah State's 1947 football team made it back-to-back bowl appearances as it lost to Pacific, 35-21, in the Lodi Grape Bowl. USU went 6-5-0 during the season and finished third in the Skyline Conference with a 3-3-0 record.

LODI, Calif.- All-American quarterback Eddie LeBaron led his Pacific Tigers onto victory, defeating the Utah State Aggies, 35-21, in Lodi's inaugural Grape Bowl football game.


Only six minutes into the game, Pacific fullback Harry Kane scored on a 72-yard run. Utah State answered with a 70-yard drive to land on Pacific's 1-yard line. Right HB John Worley fumbled, allowing halfback Bruce Orvis to recover the ball and run it back 99 yards for Pacific's second score. Early in the second quarter, LeBaron scored on a quarterback sneak from the one, and then threw for a 14-yard touchdown pass to left end John Rohde a few minutes later. Sub halfback Wayne Hardin completed all five conversion attempts.

Utah State came back from halftime facing a 28-0 deficit. QBs John Caputo and John Sorensen helped the Aggies with two touchdowns, and in the final period, HB Ernie Groll intercepted a long pass by LeBaron on the Pacific 42 and ran it back into the end zone. FB Buss Williams converted two of the three attempts.

Utah State ran up 15 first downs against the College of Pacific's 17. On the ground the Tigers gained 278 yards against the Aggies' 85.







The 1960 Utah State football team finished the season with a 9-2-0 record and won its first of twostraight co-Skyline Conference Championships.

EL PASO, TEXAS - New Mexico State, in winning its 15th-straight game, overcame Utah State, 20-13, in a bruising Sun Bowl football battle. USU owned a 7-0 lead in the first quarter when HB Tom Larscheid ran for 13 yards and a touchdown. The score was set up with a 53-yard punt return by Ernie Reese, which set a Sun Bowl record.

New Mexico State answered right back in the second quarter. Quarterback Charley Johnson's 3-yard pitch to Pervis Atkins along with Atkins' subsequent kick, tied the score in the second period.

USU then regained the lead by driving 80 yards in 15 plays with Dolph Camilli scoring from the 11. New Mexico State took the lead for the first time in the third quarter when Bob Gaiters ran for a 32-yard touchdown. Johnson led the offense by completing 18-of-26 passes, including two for touchdowns.

Utah State's final effort for victory was denied in the fourth quarter when FB Doug Mayberry was stopped short of a first down on a fourth down play. New Mexico State then ran out the clock.

NMSU guarterback Charley Johnson threw for 190 yards and was tabbed the Sun Bowl's MVP for the second straight year. The NMSU defense held the nation's top offense to just 268 total vards.

Utah State's defense was equally as impressive. USU, led by future Hall of Famer Merlin Olsen, held the NMSU offense to only 224 yards, including just 44 rushing yards on 32 carries.



The 1961 Utah State football team is the last team in school history to go undefeated during the regular season as they produced a 9-0-1 mark before losing to Baylor, 24-9, in the Gotham Bowl played at the Polo Grounds in New York City. Tackle Merlin Olsen was a consensus, first-team All-America and won the 1961 Outland Trophy as the country's top lineman.

NEW YORK, N.Y. - Converting four-of-five fumble recoveries into three touchdowns provided Baylor with the win over previously unbeaten Utah State, 24-9.

Baylor's Ronnie Bull, picked up a 15-yard touchdown run in the first quarter. Quarterback Don Trull contributed a 2-yard scoring plunge and a 39-yard touchdown pass to end Tom Plumb. Carl Choate kicked all three conversions and added three points with his 22-yard field goal.

Utah State's first score came in the third quarter when Jim Turner kicked a 36-yard field goal. Midway through the final quarter, Ronnie Stanley's pass was intercepted by Utah State's Bob Novotny on the Baylor 16. In three plays, Utah State produced a touchdown with Bill Munson scoring from the four. An attempted conversion run failed.

/// 1960 SUN BOWL ///





December 31, 1960 SUN BOWL (El Paso, Texas)

SCORING SUMMARY							
	1	2	3	4	FINAL		
New Mexico State	0	7	7	6	20		
Utah State	7	6	0	0	13		

First Quarter USU- Larscheid 13 yd run (Miller kick)

Second Quarter
NMSU - Atkins 2 yd pass from Johnson (Atkins kick)
USU - Camilli 11 yd run (Miller kick failed)

Third Quarter NMSU- Gaithers

Gaithers 32 yd run (Atkins kick)

Fourth Quarter
NMSU- Sims 7 yd pass from Johnson (Atkins kick failed)
Attendance: 16,000

TEAM STATISTICS

	NMSU	USU
First Downs	18	15
Rushing	44	268
Passing (C-A-T-I)	190 (18-26-1-0)	0 (0-4-0-0)
Total Offense	234	268
Fumbles	1	1
Penalties: Number-Yards	2-16	4-52
Punts-Yards/Avg.	3-112/37.3	4-208/52.0

INDIVIDUAL RUSHING

MMSU: Gaiters 13-65, TD; Atkins 7-10; Jackson 1-4; Gonzales 1-4; Johnson 7-(-37); Alba 3-4
USU: Mayberry 19-91; Larscheid 16-83, TD; Montalbo 5-42; Reese 9-28; Camilli 3-8, TD; Howard 1-6; Claybaugh 1-5;

INDIVIDUAL PASSING (C-A-I, Yds, TD)

NMSU: Johnson 18-26-1, 190, 2TDs **USU:** Camilli 0-2-0, 0; Montalbo 0-2-0, 0

INDIVIDUAL RECEIVING
NMSU: Kelley 6-64; Sims 5-44, TD; Atkins 3-28, TD; Jackson
1-14; Gonzales 1-14; Cassell 1-11; Thompson 1-5 USU: None

/// 1961 GOTHAM BOWL ///





December 9, 1961 POLO GROUNDS (New York, N.Y.)

SCORING SUMMARY

	1	2	3	4	FINAL
Baylor	7	3	7	7	24
Utah State	0	0	3	6	9

First Quarter
BU- Bull 14 yd run (Choate kick)

Second Quarter BU- Choate 22 yd FG

Third Quarter USU-Turner 32 yd FG

BU-Trull 2 yd run (Choate kick)

Fourth Quarter

BU - Plumb 38 yd pass from Trull (Choate kick) USU - Munson 4 yd run (run failed) Attendance: 15.123

TEAM STATISTICS

	BU	USU
First Downs	14	10
Rushing	102	153
Passing (C-A-T-I)	153 (14-30-1-1)	41 (3-14-0-3)
Total Offense	255	194
Fumbles	2	5
Penalties: Number-Yards	3-16	2-32

INDIVIDUAL RUSHING

BU: Bull 13-61, TD; Whorton 6-14; Adams 4-13; Minter 3-11 **USU:** Montalbo 4-35. Prince 8-28: Mattson 5-27; Larscheid 11-25; Turner 5-17; Munson, 1-4, TD

INDIVIDUAL PASSING (C-A-I, Yds, TD) BU: Ply 2-10-0, 28;Trull 11-16-0, 116,TD USU: Munson 1-8-2, 24;Turner 1-3-1, 10; Montalbo 1-3-0, 7

INDIVIDUAL RECEIVING BU: Plumb 3-59, Bull 4-25, Lane 2-30 USU: McNaughton 3-41



/// 1993 LAS VEGAS BOWL II ///





December 17, 1993 SAM BOYD SILVER BOWL (LAS VEGAS, NEV.)

SCORING SUMMARY

	1	2	3	4	FINAL
Ball State	0	0	17	16	33
Utah State	14	7	14	7	42

First Quarter

USU- McMahon 22 yd pass from Calvillo (Morreale kick, 10:27) USU - Grier 3 yd run (Morreale kick, 2:34)

Second Quarter

USU-Thompson 3 yd pass from Calvillo (Morreale kick, 0:24)

Third Quarter

BSU- McCray 7 yd pass from Neu (Swart kick, 13:11)

BSU- Swart 31 yd FG (12:05)

USU- Grier 15 yd run (Morreale kick, 6:41)

USU- Lee 16 yd pass from Calvillo (Morreale kick, 3:32)

BSU- Neu 2 yd pass from Blair (Swart kick, 0:07)

Fourth Quarter

BSU- Safety, Calvillo forced out of end zone (12:56) USU-Toomer 32 yd INT return (Morreale kick, 11:34)

BSU- Nibbs 2 yd run (Neu pass good, 10:34)

BSU-Oliver 2 yd pass from Neu (Neu pass failed, 5:07)

Attendance: 15.508

TEAM STATISTICS

	BSU	USU
First Downs	14	27
Rushes-Yards	26-73-1	46-205-2
Passing (C-A-T-I)	241 (21-38-3-3)	286 (25-39-3-2)
Total Offense	64-314	85-491
Fumbles: Number-Lost	1-1	2-1
Penalties: Number-Yards	5-30	15-150
Punts-Yards/Avg.	5-205/41.0	3-118/39.3
Punt returns: No-Yds-TD/Avg.	0-0-0/0.0	1-4-0/4.0
Kickoff Returns: No-Yds-TD/Ave	g. 6-89-0/14.8	6-21-0/3.5
Interceptions: No-Yds-TD	2-14-0	2-39-1
Fumble Returns: No-Yds-TD	1-0-0	1-0-0
PossessionTime	24:49	35:11
Third-Down Conversions	0-of-11	10-of-16

INDIVIDUAL RUSHING

BSU: Kent 1-27; Nibbs 6-18, TD; Blair 10-11; McCray

1-10; Neu 7-4; Deede 1-3

USU: Grier 33-142, 2TDs; Calvillo 8-50; Dye 2-8; Huey 1-5; A. Thompson 1-10

INDIVIDUAL PASSING (C-A-I, Yds, TD)

BSU: Neu 20-37-2, 239, 2TDs; Blair 1-1-0, 2, TD USU: Calvillo 25-39-2, 286, 3TDs

INDIVIDUAL RECEIVING

BSU: Blair 10-66: Oliver 5-114.TD: Gorman 2-32: Mc-Cray 2-21, TD; Freeman 1-6; Neu 1-2, TD

USU: Jenkins 5-94: McMahon 4-54.TD: Lee 4-48.TD: A. Thompson 4-28, TD; Ray 3-22; Grier 2-32; Turner 1-10; G. Thompson 1-2

USU Punt Returns: Dye, 1-4

USU KO Returns: Dye, 2-19; Smith, 3-(-3); Toomer, 1-5 USU Interception Returns: Toomer, 2-39-1

USU Tackle Leaders: Gill 8; Smith 8; Younger 7; Moala 6

UTAH STATE STARTERS

OFFENSE		DEFEN	SE
LT	Maughan	DL	Moala
LG	Tylski	DL	Balls
С	Bowers	DL	Lyons
RG	Mitchell	DL	Taplin
RT	DeVries	LB	Gill
TE	Thompson	LB	Younger
WR	McMahon	CB	Haymore
WR	Jenkins	WS	Trimble
RB	Lee	FS	Schow
RB	Grier	SS	Coe
QB	Calvillo	CB	Smith



Senior QB Anthony Calvillo (13) was named the MVP of the Las Vegas Bowl II as he was 25-of-39 passing for 286 yards and three touchdowns in leading Utah State to its first-ever bowl win with a 42-33 victory against Ball State. Calvillo also rushed for 50 yards on eight carries in the game.

LASVEGAS, Nev.- Senior QB Anthony Calvillo tossed three touchdown passes and junior RB Profail Grier ran for two scores as Utah State defeated Ball State, 42-33, in Las Vegas Bowl II on Dec. 17, 1993 in Las Vegas, Nev., marking Utah State's first bowl victory in its 96-year football history. For Utah State, it was just its fifth bowl game in school history and first since playing in the 1961 Gotham Bowl.

Utah State finished the game with 491 yards of total offense (205-rushing, 286-passing) as compared to 314 yards of total offense (73-rushing, 241-passing) for Ball State. USU recorded 27 first downs in the game and was 10-of-16 on third downs, while BSU had just 14 first downs and went 0-of-11 on third downs. USU also won the possession battle, 35:11

Calvillo completed 25-of-39 passes for 286 yards to earn MVP honors. He also rushed for 50 yards on eight carries. Grier finished the game with 142 rushing yards on 33 carries to go along with his two scores, and caught two passes for 32 yards. Senior WR Tony Jenkins had five catches for 94 yards as eight different Aggies caught passes in the game.

Utah State scored on its first two possessions with drives of 73 and 82 yards, respectively. Calvillo, who completed his first seven pass attempts, hit senior WR Cotie McMahon from 22 yards out for the first score just 4:33 into the game. Eight minutes later, Grier reached the end zone on a 3-yard run capping a 13-play, 82-yard drive that took 5:26 off the clock. With 24 seconds remaining in the first half, senior WR AubreyThompson scored on a 3-yard pass from Calvillo to make the halftime score 21-0 for USU. On its last drive of the half, USU went 68-yards in 17 plays and used 7:43. The Aggie offense rolled up 329 total yards in the first half and produced 18 first downs.

Ball State scored 10 straight points to open the third guarter on a 7-yard touchdown pass and a 31-yard field goal in the first three minutes, but Utah State got a 15-yard touchdown run from Grier and another touchdown pass from Calvillo, this time to senior WR Mike Lee good for 16 yards. USU's first touchdown of the third quarter was a 12-play, 75-yard drive that took 5:24, while its second was just a 3-play, 24-yard drive in 1:26.

Junior CB Donald Toomer iced the game when he returned an interception 32 yards for a score to give the Aggies a 42-19 lead with 11:34 left in the game. In all, Toomer had two interceptions in the game that he returned 39 yards.

Ball State scored the final 14 points of the game on a 2-yard run with 10:34 to play and a 2-yard pass with 5:07 remaining in the contest.

McMahon finished the game with four catches for 54 yards, while Thompson had four catches for 28 yards and Lee added four catches for 48 yards for

Senior CB Damon Smith and freshman LB David Gill led Utah State with eight tackles apiece, while senior LB Jermaine Younger had seven tackles and senior DE Scott Moala finished with six stops.



Utah State players celebrate their Las Vegas Bowl II win with head coach Charlie Weatherbie.







Senior WR Steve Smith (4) earned Utah State MVP honors as he had four receptions for 136 yards and a 75-yard touchdown, while also returning two punts for 26 yards and two kickoffs for 58 yards in Utah State's 35-19 loss to Cincinnati in the 1997 Humanitarian Bowl.

BOISE, Idaho- Utah State spotted Cincinnati a 28-point advantage before scoring 19 of the game's final 26 points as the Aggies fell 35-19 in the first Humanitarian Bowl at Boise, Idaho on Dec. 29, 1997.

The Aggies suffered through their second-lowest offensive output of the season in both scoring (16 at Oregon State) and yardage (283 vs. New Mexico) in the game.

Utah State finished the game with just 316 yards of total offense (63-rushing, 253-passing) as compared to 411 total yards (225-rushing, 186-passing) for Cincinnati. The Bearcats also controlled the ball for 42:17 as it converted on 14-of-22 (.636) third downs, while USU had the ball for just 17:43 as it converted just 2-of-10 (.200) third downs. In all, Cincinnati ran 40 more plays (90-50) in the game as it averaged 4.6 yards per play as compared to 6.3 yards per play for USU.

Utah State did not practice outdoors until the two days prior to the game as the Aggies worked out in the USU fieldhouse for the month between the end of the regular season and the bowl game. That rustiness was evident as USU went scoreless in the first half as Cincinnati put up a 21-0 halftime advantage.

Cincinnati's first touchdown of the game was on a 14-yard pass from Chad Plummer to Cornelius Bonner with 4:03 to play in the first quarter. Bonner caught another 14-yard pass, this time from Deontey Kenner, just 48 seconds into the second quarter. The Bearcats final touchdown of the first half was on a 1-yard run.

After Cincinnati extended its lead to 28-0 with 8:39 to play in the third quarter on a 15-yard run by Plummer, Utah State warmed up, scoring three touchdowns in an eight minute span, but the Aggies were controlled by a bigger, stronger Cincinnati team. USU's first score came on a 75-yard pass from senior QB **Matt Sauk** to senior WR **Steve Smith** with 7:31 to play in the third quarter. USU scored again late in the third quarter on a 3-yard run by senior RB **Melvin Blue**, and its final touchdown of the game came with 14:18 to play in the game on a 10-yard fumble return by freshman LB **Brent Passey**.

Cincinnati's final touchdown of the game was with 2:28 to play in the third quarter on a 7-yard touchdown run by Orlando Smith to make the score 35-7, before USU scored the final 12 points of the game.

Smith earned USU MVP honors as he had four receptions for 136 yards and a 75-yard touchdown, while also returning two punts for 26 yards and two kickoffs for 58 yards. The game was the final one for head coach **John L. Smith**, who had announced that he had taken the head coaching job at Louisville immediately after the final regular season game at North Texas

Sauk finished the game 12-of-30 passing for 253 yards with one touchdown and three interceptions. Kenner passed for 124 yards as he completed 10-of-16 passes with one touchdown, while Plummer was selected as the Bearcats' MVP in the game after rushing for 53 yards, passing for 62 yards and catching four passes for 64 more yards. Sophomore RB **Demario Brown** was the Aggies' top rusher as he carried the ball 12 times for 56 yards, and senior WR **Nakia Jenkins** added 80 receiving yards on four receptions.

Junior LB **Tony D'Amato** led Utah State with 12 tackles, while junior CB **Johndale Carty** and junior LB **Craig Miller** each posted nine stops.



Junior ILB Tony D'Amato (46) had a game-high 12 tackles, including one for loss, against the Bearcats.

/// 1997 HUMANITARIAN BOWL ///





December 29, 1997 BRONCO STADIUM (Boise, Idaho)

SCORING SUMMARY

	1	2	3	4	FINAL
Cincinnati	7	14	14	0	35
Utah State	0	0	13	6	19

First Quarter

CIN-Bonner 14 yd pass from Plummer (Judge kick, 4:03)

Second Quarter

CIN-Bonner 14 yd pass from Kenner (Judge kick, 14:12)

CIN-Smith 1 yd run (Judge kick, 8:30)

Third Quarter

CIN- Plummer 15 yd run (Judge kick, 8:39)

USU- Smith 75 yd pass from Sauk (Bohn kick, 7:31)

CIN-O. Smith 7 yd run (Judge kick, 2:28)

USU- Blue 3 yd run (Bohn kick failed, 0:29)

Fourth Quarter

USU- Passey 10 yd fumble return (Sauk pass failed, 14:18) Attendance: 16,131

TEAM STATISTICS

	CIN	USU
First Downs	23	15
Rushes-Yards-TD	65-225-3	20-63-1
Passing (C-A-T-I)	186 (15-25-2-0)	253 (12-30-1-3)
Total Offense	90-411	50-316
Fumbles: Number-Lost	2-1	1-1
Penalties: Number-Yards	7-84	3-13
Punts-Yards/Avg.	5-184/36.8	6-194/32.3
Punt returns: No-Yds-TD/Avg.	4-65-0/16.3	2-26-0/13.0
Kickoff Returns: No-Yds-TD/Avg	g. 4-83-0/20.8	2-58-0/29.0
Interceptions: No-Yds-TD	3-64-0	0-0-0
Fumble Returns: No-Yds-TD	2-0-0	1-10-1
Possession Time Possession Time	42:17	17:43
Third-Down Conversions	14-of-22	2-of-10

INDIVIDUAL RUSHING

CIN: O. Smith 15-78,TD; Plummer 15-53,TD; Cooper 17-47; Smith 7-32,TD; Royal 9-24; Ison 1-1; Johnson, 1-(-10) **USU:** Brown 12-56; Smith 2-11; Blue 2-6,TD; Sauk 4-(-10)

INDIVIDUAL PASSING (C-A-I, Yds, TD)

CIN: Kenner 10-16-0, 124, 0; Plummer 5-9-0, 62, 0 **USU:** Sauk 12-30-3, 253, TD

INDIVIDUAL RECEIVING

CIN: Bonner 4-48, 2TD; Collins-Baker 4-36; Plummer 4-64; Monroe 2-26; Royal 1-12

USU: Smith 4-136, TD; Jenkins 4-80; Brown 3-29; Damuni 1-8

USU Punt Returns: Smith, 2-26 USU KO Returns: Smith, 2-58 USU Interception Returns: None

USU Tackle Leaders: D'Amato 12; Carty 9; Miller 9; Dicko 8; Sofonia 7; Smith 7





/// 2011 FAMOUS IDAHO POTATO BOWL ///





December 17, 2011 BRONCO STADIUM (Boise, Idaho)

SCORING SUMMARY

	1	2	3	4	FINAL
Ohio	0	7	10	7	24
Utah State	9	0	14	0	23

First Quarter

USU-Team Safety (8:02)

USU-Lloyd 3 yd pass from Kennedy (Thompson kick, 3:39)

Second Quarter

OHIO- Roback 26 yd pass from Tettleton (Weller kick, 4:40)

Third Quarter

USU- Smith 63 yd run (Thompson kick, 12:19)

OHIO-Weller 32 yd FG (9;52)

USU- Smith 11 yd run (Thompson kick, 5:51)

OHIO- Brazil 44 yd pass from Tettleton (Weller kick, 3:45)

Fourth Quarter

OHIO-Tettleton 1 yd run (Weller kick, 0:13) Attendance: 28,076

TEAM STATISTICS

	OHIO	USU
First Downs	22	18
Rushes-Yards-TD	42-125-1	50-345-2
Passing (C-A-T-I)	220 (19-26-2-0)	96 (12-19-1-0)
Total Offense	68-345	69-441
Fumbles: Number-Lost	2-0	1-1
Penalties: Number-Yards	6-45	4-40
Punts-Yards/Avg.	6-300/50.0	5-202/40.4
Punt returns: No-Yds-TD/Avg.	4-9-0/2.2	1-1-0/1.0
Kickoff Returns: No-Yds-TD/Av	g. 4-83-0/20.8	5-76-0/15.2
Interceptions: No-Yds-TD	0-0-0	0-0-0
Fumble Returns: No-Yds-TD	1-7-0	0-0-0
<u>PossessionTime</u>	26:48	33:12
Third-Down Conversions	5-of-14	9-of-17

INDIVIDUAL RUSHING

OHIO: Harden, 15-47; Blankenship, 11-47; Tettleton, 16-31.TD

USU: Smith, 12-157, 2TD; Turbin, 20-101; K. Williams, 9-62; Kennedy, 6-11; Keeton, 1-10; Morrison, 1-5

INDIVIDUAL PASSING (C-A-I, Yds, TD)

OHIO: Tettleton, 19-26-0, 220, 2TD

USU: Kennedy, 11-18-0, 63, TD; Morrison, 1-1-0, 33, 0

INDIVIDUAL RECEIVING

OHIO: Brazill, 8-108, TD; Harden, 4-37; Dunlop, 3-35; Roback, 1-26, TD; Thompson, 1-6; Gross, 1-6; Foster, 1-2 **USU:** Van Leeuwen, 1-26; Morrison, 4-25; Smith, 1-10; Moats, 2-9; Jacobs, 2-8; Kennedy, 0-8; Turbin, 1-7; Lloyd, 1-3,TD

USU Punt Returns: Morrison, 1-1

USU KO Returns: Jacobs, 4-65; Harris, 1-11

USU Interception Returns: None

USU Tackle Leaders: Gallagher, 9; Lawson, 8; Wagner, 7; McMillian, 6.

UTAH STATE STARTERS

OFFER	JE	DEFER	JE
LT	Molina-Sanchez	DL	C. Williams
LG	R. Hill	DL	Vaifoou
С	T. Larsen	DL	Garner
RG	Asisi	LB	Filimoeatu
RT	Schultz	LB	Gallagher
WR	Van Leeuwen	LB	Wagner
WR	Austin	LB	McMillian
WR	Morrison	CB	Lawson
RB	Smith	FS	Brady
RB	Turbin	SS	Bowden
QB	Kennedy	CB	Robertson



Senior RB Michael Smith (20) rushed for a career-high 157 yards on just 12 carries and scored two touchdowns in Utah State's 24-23 loss to Ohio in the 2011 Famous Idaho Potato Bowl. Smith, who added one reception for 10 yards, was named Utah State's MVP.

BOISE, Idaho - In a season full of close finishes, the outcome at Famous Idaho Potato Bowl was no different for Utah State (7-6, 5-3 WAC) as Ohio scored with 13 seconds remaining in the fourth guarter to earn a 24-23 win against the Aggies on Dec. 17, 2011 at Bronco Stadium in Boise.

After much deliberation on the two plays earlier to get to the goal line, Ohio quarterback Tyler Tettleton scored on a 1-yard touchdown run with 13 seconds left to tie the score at 23-23. The ensuing extra point from Matt Weller gave the Bobcats their first and only lead

In the Aggies' first bowl game since 1997, senior RB Michael Smith ran for a career-high and USU bowl record 157 yards, scoring both of Utah State's rushing touchdowns. Junior RB Robert Turbin recorded his eighth 100-yard rushing game of the season with 101 yards.

Utah State ended its historic season with a 7-6 record, which is its first seven-win season since 1993. The loss snaps the Aggies' five-game winning streak, and gave the Bobcats their first ever bowl win in their sixth bowl appearance, improving to 10-4.

The Aggies jumped out to an early 2-0 lead in the first quarter after Tettleton fumbled in the end zone with 9:23 remaining in the first quarter.

USU expanded its lead to 9-0 later in the first quarter when junior QB Adam Kennedy connected with seniorTE Tarren Lloyd for a 3-yard touchdown pass to give the Aggies the 9-0 lead after the first quarter. The USU defense pitched its fourth first-quarter shutout this season, and second in a row.

Ohio cut that lead to 9-7 early in the second quarter when Derek Roback scored on a 26-yard pass from Tettleton with 4:40 to play in the half. It would be the only score of the second quarter as USU entered the locker room with a 9-7 advantage.

Smith and the Aggies wasted no time getting on the board in the third quarter when Smith broke off a 63-yard run with 12:19 remaining to put USU up 16-7. It was the longest rush allowed by the highly-touted Ohio defense during the season.

Less than three minutes later, the USU defense was able to hold the Bobcats to a field goal when Matt Weller drilled a 32-yard field goal to cut the Blue and White lead to 16-10.

The high-scoring third quarter continued with Smith scoring his second touchdown of the game with an 11-yard scamper and sophomore PK Josh Thompson booted his third extra point of the night to put USU up 23-10 with 5:51 left in the third stanza. The frenzied third-quarter scoring wasn't done as Tettleton hit Ohio's MVP Brazill with a 44-yard scoring strike to pull the Bobcats within 23-17 at the 3:45 mark of quarter number three.

Kennedy was injured late in the third quarter, and freshman QB Chuckie Keeton returned

under center for the first time since Nov. 5 after starting USU's first eight games of the season but getting injured himself in the Hawai'i game. Keeton ran for a 10-yard gain on his first play, but the drive later stalled at midfield.

On USU's first drive of the fourth quarter, Kennedy returned and the Aggies again reached midfield, but couldn't get into scoring territory. The USU defense held Ohio, but Bobcat punter Paul Hershey boomed a 59-yard punt, pinning the Aggies at the USU 7. Utah State couldn't get a first down and had to punt it away to Ohio, and the Bobcats began their winning drive Senior LB Kyle Gallagher (43) had nine tackles, including with 2:02 left.



0.5 for loss, against the Bobcats.







Senior RB Kerwynn Williams (25) rushed for a career-high 235 yards on just 18 carries and scored three touchdowns in leading Utah State to a 41-15 win against Toledo in the 2012 Famous Idaho Potato Bowl. Williams, who added two receptions for 34 yards, was named the game's MVP.

BOISE, Idaho - Utah State (11-2, 6-0 WAC) concluded its most successful season in school history with a 41-15 rout of Toledo (9-4, 6-2 MAC) in the Famous Idaho Potato Bowl on Dec. 15, 2012 as senior RB Kerwynn Williams was named the game's Most Valuable Player as he ran for a career-best 235 yards and tied his career-high with three touchdowns on runs of 63, 5 and 25 yards, all in the fourth quarter.

Utah State led 13-6 heading into the final 15 minutes of play before Toledo cut it to 13-9 following a 29-yard field goal with 7:28 to play. From there it was all USU as Williams scored his first touchdown of the game on a 63-yard run to cap a 2-play, 70-yard drive. Following a three-and-out by the Rockets, Williams rattled off a 56-yard run and then scored from 5-yards out to give USU a 27-9 advantage. During the drive, Williams accounted for all 62-yards on three carries. Sophomore FS Brian Suite then picked off Toledo's Austin Dantin two plays later, which led to Williams' third touchdown of the quarter on a 25-yard run upping USU's lead to 34-9 following a 2-play, 39-yard drive. Toledo returned the ensuing kickoff 87-yards for a score, its only touchdown of the day, to cut the deficit to 34-15. Williams then rushed for 32 yards on USU's next offensive play and sophomore RB Joe Hill scored on the Aggies' next play with a 24-yard run for a 2-play, 56-yard drive making the final score 41-15 as the Aggies scored 28 points in just 5:15.

In the fourth quarter, Utah State gained 228 yards, including 221 on the ground, as Williams rushed for 198 yards on just seven carries to go along with his three touchdowns.

Williams, who end the game with 269 all-purpose yards, set the Western Athletic Conference record with 6,928 career all-purpose yards to rank 11th in NCAA history at the Football Bowl Subdivision (FBS) level. Overall, Williams' 235 rushing yards were the second-most in Famous Idaho Potato Bowl history and the 19th-most in a single-game in school history.

Utah State finished the game with 582 yards of total offense (353-rushing, 229-passing) to rank as the third-most during the year and 14th-most in school history. USU's 353 rushing yards were a season-high and the 19th-most in a single-game in school history, while its 28 fourth quarter points are its most in any quarter since 2011 and tied for the most in any quarter in Famous Idaho Potato Bowl history.

Toledo finished the game with 315 yards of total offense (173-passing, 142-rushing).

Sophomore QB Chuckie Keeton scored Utah State's first touchdown on a 62-yard run in the first quarter to give USU a 7-3 lead after Toledo scored the first points of the game on a 37-yard field goal on its opening series. In all, Keeton rushed for 92 yards on nine carries and added 229 yards through the air as he was 21-of-31 passing to set single season school records for both completions (275) and passing yards (3,373).

The only other points scored in the first half were on a pair of field goals as Toledo cut the lead to

7-6 early in the second quarter on another 37-yarder, while USU sophomore PK Nick Diaz connected from 27-yards out on the last play of the first half to send the Aggies into the locker room up 10-6.

Diaz added a 44-yard field goal on the Aggies' first possession of the third quarter to up its lead to 13-6 for the only score of the period, before the two teams combined for 37 fourth quarter points.

Senior LB Bojay Filimoeatu led USU's defense with 11 tackles, while redshirt freshman LB Kyler Fackrell recorded his third interception of the year in the third guarter in the red zone on a pass that was tipped by junior LB Jake Doughty.

with seven-straight wins.



In all, Utah State concluded the year Senior LB Bojay Filimoeatu (55) had 11 tackles, one sack and one pass breakup against the Rockets.

/// 2012 FAMOUS IDAHO POTATO BOWL ///





December 15, 2012 BRONCO STADIUM (Boise, Idaho)

SCORING SUMMARY

	1	2	3	4	FINAL
Toledo	3	3	0	9	15
Utah State	7	3	3	28	41

<u>First Quarter</u>

TOL- Detmer 37 yd FG (13:06) USU- Keeton 62 yd run (Diaz kick, 3:07)

Second Quarter

TOL- Detmer 37 yd FG (9:57) USU- Diaz 27 yd FG (0:00)

Third Quarter USU- Diaz 44 vd FG (11:12)

Fourth Quarter

TOL- Detmer 29 yd FG (7:28)

USU- K. Williams 63 yd run (Diaz kick, 6:57) USU- K. Williams 5 yd run (Diaz kick, 4:55)

USU - K. Williams 25 yd run (Diaz kick, 3:41) TOL- Reedy 87 yd kickoff return (Owens pass failed, 3:29)

USU- Hill 24 vd run (Diaz kick, 1:42)

TEAM STATISTICS

Attendance: 29.243

	TOL	USU
First Downs	18	22
Rushes-Yards-TD	37-142-0	31-353-5
Passing (C-A-T-I)	173 (19-39-0-2)	229 (21-31-0-0)
Total Offense	76-315	62-582
Fumbles: Number-Lost	0-0	2-2
Penalties: Number-Yards	7-54	8-89
Punts-Yards/Avg.	6-240/40.0	4-172/43.0
Punt returns: No-Yds-TD/Avg.	1-5-0/5.0	1-8-0/8.0
Kickoff Returns: No-Yds-TD/Av	g. 7-192-1/27.4	5-89-0/17.8
Interceptions: No-Yds-TD	0-0-0	2-26-0
Fumble Returns: No-Yds-TD	1-(-4)-0	0-0-0
Possession Time	35:55	24:05
Third-Down Conversions	6-of-17	5-of-11

INDIVIDUAL RUSHING

TOLEDO: Reedy 10-50; Fluellen, 7-38; McDowell, 5-21; Pasquale, 6-17; Owens, 2-14; Dantin, 6-6; Team, 1-(-4) USU: K. Williams 18-235 3TD; Keeton 9-92TD; Hill 3-26 TD; Diaz 1-0

INDIVIDUAL PASSING (C-A-I, Yds, TD)

TOLEDO: Dantin 12-21-2, 132, 0; Owens, 6-17-0, 30, 0; Macon, 1-1-0, 11, 0 USU: Keeton, 21-31-0, 229, 0

INDIVIDUAL RECEIVING

TOLEDO: Reedy 6-62; Olack, 3-17; Russell, 2-35; Scott, 2-12; Pasquale, 2-9; McDowell, 1-18; Owens, 1-11; Macon, 1-5; Davidson, 1-4

USU: Austin 6-77; Jacobs 5-58; Natson 4-16; K. Williams 2-34; Reynolds 2-27; Bartlett 1-11; Webb 1-6

USU Punt Returns: Webb, 1-8

USU KO Returns: Jacobs, 4-89

USU Interception Returns: Fackrell 1-16; Suite 1-10 USU Tackle Leaders: Filimoeatu, 11; Z. Vigil, 9; Doughty, 8; Davis, 8; Brady, 6; McMillian, 3; Fackrell, 3

UTAH STATE STARTERS

OFFE	NSE	DEFEI	NSE
LT	Markosian	DL	C. Williams
LG	Kev. Whimpey	DL	Pataiali'i
С	T. Larsen	DL	Lapuaho
RG	Ky. Whimpey	LB	Filimoeatu
RT	Schultz	LB	Doughty
WR	Webb	LB	Fackrell
WR	Van Leeuwen	LB	Z. Vigil
WR	Austin	CB	Lawson
WR	Natson	FS	Brady
RB	Williams	SS	Suite
QB	Keeton	CB	Davis



/// 2013 SDCCU POINSETTIA BOWL ///





December 26, 2013 QUALCOMM STADIUM (San Diego, Calif.)

SCORING SUMMARY

	1	2	3	4	FINAL
Utah State	3	3	7	8	21
Northern Illinois	0	7	0	7	14

First Quarter

USU - Diaz 31 yd field goal (6:56)

Second Quarter

USU- Diaz 39 yd field goal (14:09) NIU- Lynch 1 yd run (Sims kick, 8:17)

Third Quarter

USU- Swindall 5 yd pass from Garretson (Diaz kick, 11:57)

Fourth Quarter

USU- DeMartino 1 yd run (Natson pass from Garretson, 4:14) NIU- Brescacin 15 yd pass from Lynch (Sims kick, 1:44) Attendance: 23,408

TEAM STATISTICS

	USU	NIU
First Downs	17	19
Rushing	168	99
Passing	121	216
Fumbles: Number-Lost	1-0	1-1
Penalties: Number-Yards	2-20	4-46
Punts-Yards/Avg.	3-135/45.0	4-142/35.5
Punt returns: No-Yds-TD/Avg.	0-0-0/0.0	0-0-0/0.0
Kickoff Returns: No-Yds-TD/Avg.	2-38-0/19.0	4-102-0/25.5
Interceptions: No-Yds-TD	1-0-0	2-15-0
Fumble Returns: No-Yds-TD	0-0-0	0-0-0
<u>Possession Time</u>	32:21	27:39
Third-Down Conversions	7-of-17	7-of-17

INDIVIDUAL RUSHING

NIU: Lynch, 18-39TD; Stingily, 11-38; Maxwell, 1-10; Spencer, 2-6; Brown, 3-5; Turner, 1-1; Lewis, 2-0 USU: DeMartino, 23-143TD; Marshall, 6-40; Glover-Wright, 1-3; Natson, 5-3; Garretson, 6-(-6); Team, 4-(-15)

INDIVIDUAL PASSING (A-C-I, Yds, TD)

NIU: Lynch, 20-35-1, 216, TD **USU:** Garretson, 17-29-2, 121, TD

INDIVIDUAL RECEIVING

NIU: Lewis, 6-55; Brown, 4-63; Brescacin, 3-30TD; Eakes, 3-29; Maxwell, 2-23; Spencer, 1-10; Stingily, 1-6 USU: Butler 4-33; Swindall 4-28TD; Natson 3-11; Van Leeuwen 2-23; Houston 1-11; DeMartino, 1-8; Marshall 1-4; Andersen 1-3

USU Punt Returns: None

USU KO Returns: Glover-Wright, 2-38-21 USU Interception Returns: Suite, 1-0-0 USU Tackle Leaders: Suite, 11; Z. Vigil, 9; N. Vigil 8

UTAH STATE STARTERS OFFENSE

LT	Kev. Whimpey	DE	C. Williams
LG	Tauauve'a	NG	Pataiali'i
С	T. Larsen	DT	B. Larsen
RG	Markosian	LB	Fackrell
RT	Schultz	LB	Doughty
TE	Andersen	LB	Z. Vigil
WR	Natson	LB	N. Vigil
WR	Swindall	CB	Byrd
WR	Van Leeuwen	CB	Lawson
RB	DeMartino	SS	Suite
QB	Garretson	FS	Sutera



Senior RB Joey DeMartino (28) rushed for 143 yards on 23 carries and scored the eventual gamewinning touchdown on a 1-yard run in the fourth quarter to lead Utah State to a 21-14 win against No. 24 Northern Illinois in the San Diego County Credit Union Poinsettia Bowl. DeMartino, who added one reception for eight yards, was named the game's Offensive MVP.

SAN DIEGO, Calif. - Behind 143 rushing yards from senior RB **Joey DeMartino**, Utah State (9-5) posted a 21-14 win against No. 24 Northern Illinois (12-2) in the San Diego County Credit Union Poinsettia Bowl here at Qualcomm Stadium on Dec. 26, 2013.

DeMartino was named the Offensive Most Valuable Player for his efforts, which included one touchdown and a 58-yard rush which is a new Poinsettia Bowl record. It was DeMartino's seventh 100-yard outing this season.

Senior LB **Jake Doughty** was named the Defensive MVP for his eight tackle, one forced fumble outing. Doughty added 1.5 tackles for loss in the game.

Utah State ended the game with 289 total yards, on 168 rushing yards and 121 passing yards, and Northern Illinois had a season-low 315 yards of total offense, tallying 216 yards passing a being limited to 99 yards rushing, also a season-low for the Huskies. The 14 points was also a season-low for NIU.

Freshman QB **Darell Garretson** was 17-of-28 passing for 121 yards with one touchdown and two interceptions for Utah State, while junior WR **Ronald Butler** and sophomore WR **Brandon Swindall** each had four catches, with Butler tallying 33 yards and Swindall amassing 28 yards and USU's lone touchdown catch.

Junior FS **Brian Suite** led the Aggies' defensive with a game-high 11 tackles, one interception and one fumble recovery. Junior LB **ZachVigil** added nine stops, while redshirt-freshman LB **Nick Vigil** and junior SS **Frankie Sutera** had seven tackles apiece.

Utah State got on the board first with a 31-yard field goal by junior PK **Nick Diaz** for a 3-0 Aggie lead with 6:56 left in the first quarter. The field goal was set up by a fumble that was forced by Doughty and recovered by Suite.

Following a missed 37-yard field goal by Northern Illinois, Diaz connected on his second field goal of the game from 39 yards to tie the Poinsettia Bowl record for longest field goal and a 6-0 Aggie advantage just 51 seconds into the second quarter.

Northern Illinois got on the board with a 2-yard scamper by Jordan Lynch with 8:17 left in the second quarter for a 7-6 lead, which they held into halftime.

The Aggie defense made a sudden change on NIU's opening possession of the second half, as Suite intercepted Lynch on the first play from scrimmage, setting up the USU offense at the NIU 31. Later Garretson hit Swindall for a 5-yard touchdown and Diaz drilled the extra point for a 13-7 USU lead with 11:57 remaining in the third quarter.

Garretson was picked off early in the fourth quarter, giving the Huskies the ball at the USU 13, but the Aggie defense bowed up and held them to a field goal attempt, which they missed for their second miss of the night.

Utah State took over and drove 80 yards in 16 plays that culminated in a 1-yard touchdown run by DeMartino in a drive that took 7:19 off the clock. Garetson then hit sophomore WR **JoJo Natson** for the two-point conversion and a 21-7 Aggie advantage with 4:14 left

Northern Illinois pulled to within 21-14 with 1:44 left following a 15-yard touchdown pass, but the ensuing onside kick was recovered by Swindall to seal the win.

Lynch, who finished third for the HeismanTrophy, was 20-of-35 passing for 216 yards and one touchdown, but just 39 yards rushing on 18 carries, for his second-fewest rushing yards of the season. Lynch was also sacked twice by the Aggie defense, tying the most allowed by NIU on the year.



Senior LB Jake Doughty (51) had 1.5 tackles for loss as part of his eight total tackles and added a forced fumble against the Huskies as he was named the game's Defensive MVP.



DEFENSE





Freshman QB Kent Myers (2) rushed for 70 yards on a career-best 15 carries, including a 48-yard touchdown run in Utah State's 21-6 win against UTEP in the Gildan New Mexico Bowl. Myers, who was also 5-of-12 passing for 68 yards, was name the game's Offensive MVP.

ALBUQUERQUE, N.M. - Freshman QB **Kent Myers** rushed a career-high 15 times for 70 yards with one touchdown and Utah State gained 279 yards on the ground en route to its 21-6 Gildan New Mexico Bowl win against UTEP at University Stadium on Dec. 20, 2014.

With the win, Utah State has now won a school-record three-straight bowl games, and finished the season with a 10-4 record for the second-most wins in a single-season in school history. USU was playing in its fourth-straight bowl game, which is also a school-record.

Myers was named the Offensive Most Valuable Player of the game as he was 5-of-12 passing for 68 yards to go along with his 70 rushing yards and one touchdown.

Senior LB **Zach Vigil** was named the Defensive Most Valuable Player as he finished with 11 tackles, which included 1.0 tackle for loss, while adding one pass breakup and one quarterback hurry. With his 11 tackles, Vigil ends his career with 389 tackles to rank fifth all-time in school history. Vigil also ends his career as the school leader in tackles for loss with 43.5, while his 20.5 tackles for loss this season tie the Mountain West single-season record. Overall, it was Vigil's ninth double-digit tackle outing of the season and the 20th of his career.

Utah State finished the game with 347 yards of total offense, as its 279 rushing yards are its third-most in a game this season, while its 68 passing yards are a season-low.

Senior WR **Ronald Butler** rushed for a career-high 69 yards on just two carries, which including a career-long rush of 61 yards. Senior RB **Joe Hill** added 50 yards on six carries and one touchdown, while junior WR **JoJo Natson** had 40 rushing yards on five carries, and sophomore LB **Nick Vigil** gained 34 yards on eight carries with one touchdown.

Utah State had just two players make receptions in the game as junior WR **Hunter Sharp** caught three passes for 21 yards, while Natson had two catches for 47 yards. With his three receptions, Sharp finished the season tied for ninth all-time in school history with 66 catches, while Natson becomes the 32nd player in USU history with 1,000 career receiving yards.

UTEP was limited to just 275 yards of total offense, the third-fewest allowed by USU this season. The Miners finished with just 126 passing yards, which is the second-fewest allowed by Utah State this year. Aaron Jones led the Miners with 88 rushing yards on 25 carries.

UTEP scored the first points of the game on a 32-yard field goal by Jay Mattox late in the first quarter after it completed a 53-yard pass on a third-and-10 from its own 26-yard line.

Utah State answered UTEP's scoring drive on its next possession as Myers scored on a 48-yard run to cap a three-play, 75-yard drive that took just 1:18 off the clock.

Both teams had a chance to put points on the board late in the second quarter, but UTEP fumbled the snap on a 25-yard field goal attempt and USU missed a 28-yard field goal attempt on the final play of the half.

Utah State scored its second touchdown of the game on its opening drive of the third quarter as **NickVigil** scored on a 3-yard run to cap a seven-play, 75-yard drive.

UTEP's final points of the game came late in the fourth quarter on a Mattox 34-yard field goal following a 16-play, 54-yard drive that took 6:56 off the clock.

Utah State put the game away on the next series as it drove 65 yards in just four plays as Hill scored on an 11-yard run to seal the win.

Senior FS **Brian Suite** had 10 tackles for his fourth-career double-digittackle outing, while junior CB **Deshane Hines** added a career-high six tackles, and fellow junior CB **Tyler Floyd** had a career-high four tackles and recorded his first career interception.



Senior LB Zach Vigil (53) had 11 tackles, which included 1.0 tackles for loss, to go along with one pass breakup and one quarterback hurry against the Miners. Vigil was named the game's Defensive MVP.

/// 2014 GILDAN NEW MEXICO BOWL ///





December 20, 2014 UNIVERSITY STADIUM (Albuquerque, N.M.)

SCORING SUMMARY

	1	2	3	4	FINAL
Utah State	7	0	7	7	21
UTEP	3	0	0	3	6

First Quarter

UTEP- Mattox 32 yd field goal (3:10) USU- Myers 48 yd run (Diaz kick, 1:52)

Third Quarter

USU- N. Vigil 3 yd run (Diaz kick, 12:12)

Fourth Quarter

UTEP- Mattox 34 yd field goal (3:02) USU- Hill 11 yd run (Diaz kick, 1:33) Attendance: 28.725

TEAM STATISTICS

	USU	UTEP
First Downs	16	12
Rushing	279	149
Passing	68	126
Fumbles: Number-Lost	3-1	1-0
Penalties: Number-Yards	2-10	8-75
Punts-Yards/Avg.	5-191/38.2	7-270/38.6
Punt returns: No-Yds-TD/Avg.	3-25-0/8.3	3-10-0/3.3
Kickoff Returns: No-Yds-TD/Avg.	0-0-0/0.0	1-17-0/17.0
Interceptions: No-Yds-TD	1-3-0	1-0-0
Fumble Returns: No-Yds-TD	0-0-0	0-0-0
Possession Time	23:26	36:34
Third-Down Conversions	5-of-11	5-of-20

INDIVIDUAL RUSHING

UTEP: Jones, 25-88; Showers, 10-24; Jeffery, 5-18; Bell, 3-13; Banner, 1-9; Golden, 1-(-1); Team, 1-(-2).

USU: Myers, 15-79TD; Butler, 2-69; Hill, 6-50TD; Natson, 5-40; N. Vigil, 8-34TD; Hunt, 4-16.

INDIVIDUAL PASSING (A-C-I, Yds, TD)

UTEP: Showers, 24-13-1, 126, 0. **USU:** Myers, 12-5-1, 68, 0.

INDIVIDUAL RECEIVING

UTEP: Hamiltons, 4-79; Jones, 3-9; Rogers, 1-16; Tomlinson, 1-6; Laufasa, 1-5; Ford, 1-4; Shaw, 1-4; Bell, 1-3. **USU:** Sharp, 3-21; Natson, 2-47.

USU Punt Returns: Natson, 3-25

USU KO Returns: None

USU Interception Returns: Floyd, 1-3

USU Tackle Leaders: Z. Vigil 11, Suite, 10, N. Vigil 7, Nielsen 6, Hines 6, Seefeldt 5.

UTAH STATE STARTERS

OFFENSE		SE	DEFEN	SE
	LT	Whimpey	DE	Larsen
	LG	Mosley	NG	Matagi
	С	Stephens	DE	Nielsen
	RG	Fisilau	LB	Green
	RT	Simonich	LB	Z. Vigil
	WR	Sharp	LB	N. Vigil
	WR	Robinson	CB	Stewart
	TE	Houston	CB	Hines
	TE	Horne	CB	Hayes
	RB	Hill	SS	Sutera
	QB	Myers	FS	Suite

/// 2015 FAMOUS IDAHO POTATO BOWL ///





December 22, 2015 ALBERTSONS STADIUM (Boise, Idaho)

SCORING SUMMARY

	1	2	3	4	FINAL
Akron	7	6	7	3	23
Utah State	0	7	7	7	21

First Quarter

AKR-Woodson 14 yd pass from Goodman (Stein kick, 10:38)

Second Quarter

AKR- Stein 33 yd field goal (2:53)

USU- Swindall 9 yd pass from Myers (Warren kick, 1:32)

AKR- Stein 29 yd field goal (0:00)

Third Quarter

USU- Sharp 19 yd pass from Myers (Warren kick, 12:41)

AKR-Alexander 2 vd run (Stein kick, 5:43)

Fourth Quarter

AKR- Stein 46 yd field goal (8:15)

USU-Swindall 2 yd pass from Keeton (Warren kick, 1:12)

Attendance: 18,876

TEAM STATISTICS

AKR	USU
17	22
100	131
182	237
282	368
0-0	5-2
5-34	8-60
8-354/44.2	6-267/44.5
0-0-0/0.0	3-31-0/10.3
2-35-0/17.5	4-107-0/26.8
1-0-0	1-4-0
1-56-0	0-0-0
34:07	25:53
5-of-16	5-of-13
	17 100 182 282 0-0 5-34 8-354/44.2 0-0-0/0.0 2-35-0/17.5 1-0-0 1-56-0 34:07

INDIVIDUAL RUSHING

AKR: Woodson 16-47; Hundley 14-28; Alexander 9-23TD; Grice

USU: Mays 12-124; Myers 9-8; Hunt 4-7; Keeton 3-(-1); Nelson

INDIVIDUAL PASSING (A-C-I, Yds, TD)

AKR: Woodson 29-14-1, 168, 0; Goodman 1-1-0, 14, 1 **USU:** Keeton 22-14-1, 114 1; Myers 20-14-0, 123, 2

INDIVIDUAL RECEIVING

AKR: Pratt 9-94; Lane 4-32; Coney 1-42; Woodson 1-14TD **USU:** Sharp 11-89TD; Houston 4-41; Swindall 3-35 2TD; Roberts 3-26; Rodriguez 3-14; Hunt 3-6; Raymond 1-22; Keeton 0-5: Williams 0-(-1)

USU Punt Returns: Sharp 2-16; Rodriguez 1-15 USU KO Returns: Hunt 2-55; Williams 2-52 **USU Interception Returns:** Davis 1-4

USU Tackle Leaders: Filiaga 8; Moala 8; Fackrell 6; Davis

DEFENSE

5: Evans 5

UTAH STATE STARTERS

OI . L.110	/ =	DEI EIT	_
LT	Wysocki	DE	Nielsen
LG	Mosley	NG	Moala
С	Stephens	DE	Ali'ifua
RG	Albrecht	LB	Fackrell
RT	Simonich	LB	Filiaga
TE	Togiai	LB	Vigil
WR	Rodriguez	CB	Painter
WR	Roberts	CB	Davis
WR	Sharp	CB	Hines
RB	Mays	SS	Evans
QB	Keeton	FS	Floyd



Junior RB Devante Mays rushed for 124 yards on 12 carries in Utah State's 23-21 loss to Akron, including a career-long 61-yard run. Mays' 124 rushing yards are the 11th-most in Famous Idaho Potato Bowl history.

BOISE, Idaho- In his final game as an Aggie, redshirt senior QB Chuckie Keeton set another school record, but it still wasn't enough for Utah State (6-7) to overcome three turnovers and several missed opportunities in the red zone in a 23-21 loss to Akron (8-5) in the Famous Idaho Potato Bowl on Dec. 22, 2015 at Albertsons Stadium.

With the loss, the Aggies had their school-record three-game bowl winning streak snapped. Utah State was playing in its school-record fifth consecutive bowl game.

Keeton completed 14-of-25 passes for 109 yards with one touchdown and one interception. With his 108 yards of total offense against the Zips, the native of Houston, Texas, became the school's all-time leader in total offense with 8,803 career yards.

Keeton's lone touchdown pass came with 1:12 remaining in the game, a 2-yarder to senior WR Brandon Swindall that pulled Utah State to within 23-21. Overall, Keeton's 62-career touchdown passes are also a school-best.

After a failed on-side kick, Utah State forced an Akron punt and took over on their own 12-yard line with six seconds remaining in the game. Keeton completed an 8-yard pass to senior WR Hunter Sharp, but the clock ran out following a couple of backward laterals.

Sophomore QBThomas Woodson was 14-of-29 for 168 yards and one interception for Akron, which won its first-ever bowl game.

Like Keeton, sophomore QB Kent Myers also completed 14 passes on 20 attempts for 123 yards and two touchdowns as USU had two quarterbacks each throw for 100 yards in the same game for the first time since 1996.

Sharp caught a Utah State bowl record 11 passes for 93 yards and a touchdown, while Devante Mays led all rushers in the game with 124 yards on 12 carries.

Defensively, the Aggies were led by senior LB LT Filiaga and senior NG David Moala, who had eight tackles apiece. Moala, who also had a career-best 2.5 tackles for loss and 0.5 sacks, tied his career high with those eight stops. Sophomore CB Jalen Davis recorded USU's lone turnover of the day when he intercepted a pass in the second quarter.

The Aggies took their only lead of the game as they marched 64 yards to paydirt in seven plays to start the third quarter. Sharp capped the drive with a 19-yard touchdown reception from Myers, giving Utah State a 14-13 lead. Myers set up the score with a 27-yard run on third-and-17 from the Zips' 46.

Akron cashed in on USU's third turnover and went in front for good on a 2-yard touchdown run by senior RB Donnell Alexander, making it 20-14 with 5:43 to go in the third.

The Zips increased their lead to 23-14 with 8:15 to go in the fourth when Robert Stein booted a 46-yard field goal, capping a 14-play drive that ate up nearly seven minutes.

Akron struck first on a trick play when redshirt junior WRTyrell Goodman threw a 14-yard touchdown pass to Woodson for a 7-0

lead just 4:22 into the first quarter. The Zips made it 10-0 with 2:53 remaining in the second quarter courtesy of a 33-yard field goal by Stein.

However, the Aggies fought back on the ensuing possession when Myers threw a 9-yard touchdown pass to senior Swindall to pull the Aggies within 10-7 with 1:32 left in the half.

Akron added a 29-yard field goal on the last play of the half, following a USU fumble, to make the score 13-7.

In the first half, Utah State twice reached the red zone only to come away empty-handed as Keeton was intercepted and later muffed a snap on Senior NG David Moala tied his career high with eight tackles a 35-yard field goal attempt.



and had a career-high 2.5 tackles for loss, which included 0.5 sacks, to go along with one pass breakup against the Zips.







Senior RB LaJuan Hunt (21) rushed for a season-high 133 yards on 20 carries with one touchdown in Utah State's 26-20 overtime loss to New Mexico State in the NOVA Home Loans Arizona Bowl. Hunt added three receptions for 25 yards in the game.

TUCSON, Ariz. - Senior RB LaJuan Hunt capped his Utah State (6-7) career by rushing for 133 yards - the most yardage by an Aggie this season - and one touchdown on 20 carries in Utah State's 26-20 overtime loss to New Mexico State in the NOVA Home Loans Arizona Bowl, held here at Arizona Stadium on Friday, Dec. 29, 2017.

Hunt, who finished his career with 1,846 yards rushing, the 11th-most in school history, and 18 touchdowns, which is tied for the 10th-most, scored on a 1-yard run with 13:28 remaining in the fourth quarter to give the designated home team a 20-13 lead.

New Mexico State RB Larry Rose III scored the game-winning touchdown in overtime on a 21-yard run after Utah State sophomore PK Dominik Eberle hit the right upright from 29 yards out.

New Mexico State (7-6) tied it at 20-apiece on an 11-yard touchdown pass from Tyler Rogers to Jaleel Scott with 6:31 remaining. Rogers completed 29-of-54 passes for 191 yards. Rose led the NewMags in both rushing and receiving as he had 142 yards on 16 carries on the ground, to go along with six receptions for 48 yards.

New Mexico State entered the game ranked fourth in the nation averaging 352.6 passing yards per game, but Utah State limited the NewMags to 191 yards – 161.6 below their season average.

The navy-cladded Aggies shined defensively as they forced three turnovers, including interceptions by redshirt freshman LB David Woodward and senior BS Dallin Leavitt, along with a fumble recovery by junior LB Chase Christiansen. Christiansen led USU with eight tackles, including 1.0 tackles for loss. Leavitt added seven stops, while Woodward had four stops and a career-best three pass breakups.

Redshirt freshman QB Jordan Love was 25-of-44, both of which are career-highs, for 254 yards. His favorite target was junior WR Ron'quavion Tarver, who caught eight passes for 97 yards.

Utah State had numerous chances to put more points on the board, but four missed field goals and a turnover in the red zone after having a first-and-goal at the 1-yard line spelled doom.

The first half started with a bang as the two teams combined to score 17 points in less than a one-minute span, courtesy of a field goal and back-to-back kickoff returns for touchdowns.

New Mexico State's Dylan Brown opened the scoring with a 23-yard field goal to give the designated visitors a 3-0 lead with 11:15 remaining in the first quarter. On the ensuing kickoff, freshman WR Savon Scarver returned the kickoff 96 yards for a touchdown, making it 7-3 for USU just 14 seconds later.

Scarver's kickoff return for a touchdown was the first-ever in a bowl game for Utah State and tied for the sixthlongest in school history.

However, USU's lead was short-lived as NMSU returned the next kickoff 100 yards, giving the white-cladded Aggies a 10-7 lead.

Those were the only touchdowns of the first half, though. Eberle tied the score at 10-all with a 35-yard field goal, then New Mexico State regained the lead on a 33-yard field goal.

Brown booted a 33-yard field goal to give the NewMags a 13-10 lead with 11:35 left in the half, but Eberle countered with a 30-yard field goal as time expired on the second quarter, sending at 13-apiece.



the two teams into the break deadlocked Junior LB Chase Christiansen (48) had eight tackles, including 1.0 tackles for loss, and one fumble recovery

/// 2017 ARIZONA BOWL ///





December 29, 2017 ARIZONA STADIUM (Tucson, Ariz.)

SCORING SUMMARY

	1	2	3	4	OT	FINAL
New Mexico State	10	3	0	7	6	26
Utah State	7	6	0	7	0	20

First Quarter

NMSU- Brown 23 yd field goal (11:15) USU - Scarver 96 yd kickoff return (11:01) NMSU- Huntly 100 yd kickoff return (10:47)

Second Quarter

USU- Eberle 35 yd field goal (14:55) NMSU - Brown 33 yd field goal (11:35) USU - Eberle 30 vd field goal (0:00)

Fourth Quarter

USU- Hunt 1 vd run (Fherle kick, 13:28)

NMSU - Scott 11 yd pass from Rodgers (Brown kick, 6:31)

NMSU- Rose III 21 yd run Attendance: 39.132

TEAM STATISTICS

	NMSU	USU
First Downs	16	22
Rushing	174	187
Passing	191	254
Total Offense	365	441
Fumbles: Number-Lost	1-1	3-2
Penalties: Number-Yards	4-45	8-74
Punts-Yards/Avg.	11-458/41.6	9-401/44.6
Punt returns: No-Yds-TD/Avg.	0-0-0/0.0	6-16-0/2.7
Kickoff Returns: No-Yds-TD/Avg.	2-113-1/56.5	2-99-1/49.5
Interceptions: No-Yds-TD	0-0-0	2-47-0
Fumble Returns: No-Yds-TD	0-0-0	0-0-0
Possession Time Possession Time	28:58	31:02
Third-Down Conversions	4-of-22	2-of-18

INDIVIDUAL RUSHING

USU: Hunt, 20-133, TD; Bright, 11-48; Vaughns, 1-6; Miller, 1-1; Love, 11-1; Wildman, 1-(-2).

NMSU: Rose III, 16-132, TD; Huntley, 6-17; Rogers, 6-16; Lottie,

INDIVIDUAL PASSING (C-A-I, Yds. TD)

USU: Love. 25-44-0. 254. 0 NMSU: Rogers, 29-54-2, 191, 1.

INDIVIDUAL RECEIVING

USU: Tarver, 8-97; Raymond, 5-42; Vaughns, 4-37; Roberts, 3-32; Hunt, 3-25; Bright, 1-12; Nelson, 1-9.

NMSU: Rose III, 6-48; Boone, 5-48; Huntley, 5-19; Scott, 3-37, TD; Muse, 3-12; Clark, 3-8; Roberts, 1-15; Cramer, 1-2; Lottie, 1-2; Hogan, 1-0.

USU Punt Returns: Nathan, 6-16-0 USU KO Returns: Scarver, 2-99-1

USU Interception Returns: Woodward, 1-27-0;

Leavitt, 1-20-0.

USU Fumble Returns: None.

USU Tackle Leaders: Christiansen, 8; Leavitt, 7; Woodward, 4; 'Unga, 4; Ferguson, 4.

UTAH STATE STARTERS

OI I LIIOL			10L
LT	Andrus	DE	Anderson
LG	Iniguez	DE	'Unga
С	Ficklin	DE	Togiai
RG	Castaneda	LB	Te'i
RT	Taylor	LB	Tamaivena
WR	Tarver	LB	Christiansen
WR	Roberts	CB	Haney
WR	Vaughns	CB	Davis
TE	Raymond	CB	Haney
RB	Hunt	BS	Leavitt
QB	Love	FS	Ferguson



DEEENSE

/// 2018 NEW MEXICO BOWL ///





December 15. 2018 DREAMSTYLE STADIUM (Albuquerque, N.M.)

SCORING SUMMARY

	1	2	3	4	FINAL
Utah State	14	24	7	7	52
North Texas	7	0	6	0	13

First Quarter

USU-Vaughns 72 yd pass from Love (Eberle kick, 14:20)

UNT-Torrey 2 yd run (Hedlund kick, 2:52) USU - Bright 26 yd run (Eberle kick, 1:59)

Second Quarter

USU- Love 9 yd run (Eberle kick, 12:08)

USU-Vaughns 37 yd pass from Love (Eberle kick, 9:43)

USU- Greene 67 yd pass from Love (Eberle kick, 8:55)

USU- Eberle 42 yd FG (0:00)

Third Quarter

UNT - Guyton 75 yd pass from Martin (Hedlund kick, 14:50) USU-Bright3 yd run (Eberle kick, 5:01)

Fourth Quarter

USU-Tarver 13 yd pass from Love (Eberle kick, 8:30) Attendance: 25,387

TEAM STATISTICS

	USU	UNT
First Downs	25	19
Rushing	197	120
Passing	359	193
Total Offense	556	313
Fumbles: Number-Lost	0-0	4-0
Penalties: Number-Yards	7-76	2-20
Punts-Yards/Avg.	6-267/44.5	7-269/38.4
Punt returns: No-Yds-TD/Avg.	1-0-0/0.0	2-9-0/4.5
Kickoff Returns: No-Yds-TD/Avg.	2-78-0/39.0	1-29-0/29.0
Interceptions: No-Yds-TD	4-49-0	1-0-0
Fumble Returns: No-Yds-TD	0-0-0	0-0-0
<u>PossessionTime</u>	26:33	33:27
Third-Down Conversions	12-of-20	2-of-15

INDIVIDUAL RUSHING

USU: Bright, 16-103, 2TD; Thompson, 21-93; Love, 2-3, TD;

UNT: Wyche, 7-53; Smith, 6-48; Torrey, 14-35, TD; Bean, 4-14; Fine, 1-9; Johnson, 2-9; Shanbour, 4-(-3); Martin, 2-(-21): Team. 1-(-24).

INDIVIDUAL PASSING (C-A-I, Yds, TD)

USU: Love, 21-43-1, 359, 4TD.

UNT: Martin, 7-12-0, 110, TD; Fine, 8-12-0, 59; Shanbour, 2-8-3, 24; Bean, 0-2-1, 0.

INDIVIDUAL RECEIVING

USU: Greene, 6-151, TD; Tarver, 4-33, TD; Bright, 3-20; Vaughns, 2-109, 2TD; Nathan, 2-12; Raymond, 2-10; Thompson, 1-15; Scarver, 1-9.

UNT: Guyton, 4-103, TD; Young, 4-31; Smith, 2-11; Darden, 2-8; Jackson, 1-14; Brewer, 1-12; Lawrence, 1-7; Torrey, 1-4; Hair-Griffin, 1-3.

USU Punt Returns: Nathan, 1-0.

USU KO Returns: Scarver, 1-23; Bright, 1-7; Thompkins,

USU Interception Returns: Williams, 2-31; Woodward,

USU Tackle Leaders: Woodward, 10, Christiansen, 8.

UTAH STATE STARTERS OFFENSE

OFFER	JE	DEFER	JE
LT	Edwards	DE	Adeoye
LG	Andrus	NG	Leilua
С	Ficklin	DE	Anderson
RG	Castaneda	LB	Tamaivena
RT	Taylor	LB	Woodward
WR	Tarver	LB	Christiansen
WR	Vaughns	CB	Williams
WR	Greene	CB	Jackson
TE	Raymond	S	Rocquemore
RB	Thompson	S	Ferguson
QB	Love	S	Wade



Sophomore QB Jordan Love (10) was 21-of-43 passing for 359 yards and four touchdowns in Utah State's 52-13 win against North Texas in the New Mexico Bowl. Love, who was named the Offensive MVP, also rushed for a score.

ALBUQUERQUE, N.M. - Sophomore QB Jordan Love helped put an exclamation mark on one of the best seasons in school history, passing for 359 yards and four touchdowns, to go along with another on the ground, as Utah State blew out NorthTexas 52-13 in the New Mexico Bowl on Saturday, Dec. 15, at Dreamstyle Stadium in Albuquerque, N.M.

Love, who earned Offensive MVP honors, ended the season with a school-record 3,567 yards passing. Love also set a trio of school records for a bowl game with his 362 yards of total offense, 359 yards passing and four touchdown passes.

Utah State (11-2), which tied the school record for most wins in a single season, set a Mountain West record with 618 points scored, breaking the old mark of 608 set by BYU in 2001. The Aggies also accomplished the feat in one less game.

The 52 points scored by Utah State, which racked up 556 yards of total offense - 359 through the air and 197 on the ground - tied the New Mexico Bowl record and set the school record for a bowl game.

Interim head coach Frank Maile gets credit for the win as Utah State played the game with only four full-time coaches, as well as the team's graduate assistants, on the sideline after former head coach Matt Wells left for Texas Tech, taking many staff members with him.

Defensively, Utah State shut down a North Texas (9-4) offense that lost star quarterback Mason Fine to a hamstring injury early in the game and could never recover as backups Quinn Shanbour and Jason Bean combined to throw four interceptions.

Utah State junior CB DJ Williams intercepted two of those passes, which tied a school record in a bowl game. Williams was tabbed the Defensive MVP of the game. Senior S Aaron Wade and sophomore LB David Woodward had the other picks for the Aggies. Woodward led USU with 10 tackles, while senior LB Chase Christiansen had eight and Wade had seven. Junior LB Tipa Galeai recorded six tackles, including 3.0 tackles for loss and 2.0 sacks, and forced a fumble, playing in just the second half.

As has been the case all season long, Utah State's quick-strike offense opened the game's scoring as Love threw a 72-yard touchdown pass to senior WR Aaren Vaughns to give the designated visitors a 7-0 lead just 40 seconds into the game. Vaughns finished the game with two catches - both touchdowns - for 109 yards. He was one of two USU receivers to go over the century mark as senior WR Jalen Greene set the school record for a bowl game with 151 yards receiving and one touchdowns on six receptions.

After NorthTexas tied the game at 7-all on a 2-yard touchdown run by DeAndreTorrey, Utah State proceeded to score 35 unanswered points, opening up a 38-7 lead at halftime.

The final three points in that blitz by the Aggies came off the foot of junior PK Dominik Eberle

via a 42-yard field goal. Eberle scored 10 points in the game and finished the season with a school-record 141 points. Eberle also tied the school record for most field goals attempted in a season with 28.

Junior RB Gerold Bright led the Aggies on the ground with 103 yards and a pair of touchdowns, while fellow junior RB Darwin Thompson added 93 yards on a career-high 21 carries. Thompson ended the season with 1,044 yards rushing - the 16th-most in school history - becoming the first USU player to rush for 1,000 yards since 2013. Thompson is the 32nd different player in school history to have 1,000 yards rushing.

This was Utah State's seventh bowl game in the past eight seasons. The Aggies improved to 5-8 all-time in bowl games and 2-0 in the Sophomore CB DJ Williams (7) was named the Defensive New Mexico Bowl.



MVP as he intercepted two passes against the Mean Green.



DEFENSE





Junior QB Jordan Love (10) was 30-of-39 passing for 317 yards and three touchdowns in Utah State's 51-41 loss to Kent State in the Tropical Smoothie Cafe Frisco Bowl. Love also carried the ball 10 times for 16 yards. Those 30 completions are a bowl record for USU.

FRISCO, Texas - Utah State closed out the 2019 season with a 51-41 loss to Kent State in the 2019 Tropical Smoothie Cafe Frisco Bowl at Toyota Stadium on Friday, Dec. 20, 2019.

Junior QB Jordan Love was 30-of-39 passing for 317 yards and three touchdowns, including two to senior graduate transfer WR Siaosi Mariner. Love set a USU bowl game record with his 30 completions, while Mariner tied the USU bowl game record for touchdown receptions. Mariner had seven catches for 113 yards. His 11-yard touchdown reception with 3:06 to go in the game pulled the Aggies (7-6) to within 44-41.

However, Kent State recovered a squib kick on the ensuing kickoff and returned it 44 yards, setting up the final touchdown for the Golden Flashes (7-6).

Crum, tabbed the Offensive MVP of the game, accounted for 436 yards of total offense and three touchdowns. He was 21-of-26 for 289 yards and two touchdowns through the air, to go along with a game-best 147 yards and the one fourth-guarter score on 23 carries.

In his final game as an Aggie, Love set the school record for total offense in a career. He had 333 yards against Kent State, including 16 on the ground, to give him 9,003 total career yards. The old mark of 8,808 yards was previously held by fellow quarterback Chuckie Keeton (2011-15), who was on the sideline cheering his alma mater on Friday night.

Senior RB Gerold Bright led the Aggies on the ground with 94 yards and a touchdown on 21 carries. Sophomore WR Deven Thompkins scored on a 57-yard run early in the fourth quarter to pull Utah State to tie the game at 34-all.

Thompkins also caught four passes for 51 yards and a touchdown, while junior WR **Jordan** Nathan led Utah State with nine receptions for 71 yards.

Senior PK Dominik Eberle ended his stellar Utah State career by kicking a pair of field goals from 41 and 45 yards, respectively, and making all five of his extra points. His 45-yard field goal is the longest by an Aggie in a bowl game.

The Aggies finished with 506 yards of total offense, while the Golden Flashes had 550.

Two players finished with double-digit tackles for Utah State, led by a career-high 14 stops from junior S Troy Lefeged Jr., which is also a USU bowl game record. Redshirt freshman DE Elijah Shelton added a career-high 10 tackles. Lefeged also forced a fumble, which was recovered by junior DE Nick Heninger.

Utah State got the ball to start the game and scored on its opening possession. Bright capped the 10-play, 75-yard drive with a 4-yard touchdown run to give the Aggies a 7-0 lead less than three minutes in.

Kent State also scored on its opening possession on a 78-yard touchdown pass. The Golden Flashes made it 17-7 late in the first quarter on a 2-yard run and a 40-yard field goal.

Utah State pulled within 17-10 when Eberle made a 41-yard field goal with three seconds left in the opening quarter. A 25-yard touchdown pass from Love to Mariner tied it at 17-all with 8:24 left in the second quarter.

Kent Statewent into the halftime break with a 23-17 lead after field goals of 22 and 36 yards, respectively.

After falling behind 26-17 early in the third, Utah State rallied to take its final lead of the game when Thompkins scored on a 17-yard pass from Love and Eberle booted his 45-yard field game to make it 27-26 with 2:27 left in the quarter.



Junior S Troy Lefeged Jr. (7) set a USU bowl game record with a career-high 14 tackles, to go along with a forced fumble, against the Golden Flashes.

// 2019 FRISCO BOWL ///





December 20. 2019 TOYOTA STADIUM

SCORING SUMMARY

	1	2	3	4	FINAL
Utah State	10	7	10	14	41
Kent State	17	6	3	25	51

First Quarter

USU- Bright 4 yd run (Eberle kick, 12:02)

KSU - McKoy 78 yd pass from Crum (Trickett kick, 11:10)

KSU-Williams 2 yd run (Trickett kick, 5:37)

KSU-Trickett 40 yd FG (2:50)

USU- Eberle 41 vd FG (0:03)

Second Quarter

USU- Mariner 25 yd pass from Love (Eberle kick, 8:24)

KSU-Trickett 22 yd FG (5:07)

KSU-Trickett 36 yd FG (0:00)

Third Quarter KSU-Trickett 29 yd FG (11:41)

USU-Thompkins 17 yd pass from Love (Eberle kick, 7:52)

USU - Eberle 45 yd FG (2:27)

Fourth Quarter

KSU - Matthews 4 yd run (Matthews run, 13:31)

USU-Thompkins 57 yd run (Eberle kick, 12:48)

KSU - Dixon 1 yd pass from Crum (Trickett kick, 9:36) KSU - Trickett 37 yd FG (4:56)

USU- Mariner 11 yd pass from Love (Eberle kick, 3:06)

KSU-Crum 4 yd run (Trickett kick), 1:56

Attendance: 12,120

TEAM STATISTICS

	USU	KSU
First Downs	29	26
Rushing	189	252
Passing	317	298
Total Offense	506	550
Fumbles: Number-Lost	4-2	2-1
Penalties: Number-Yards	4-36	6-60
Punts-Yards/Avg.	3-78/26.0	2-77/38.5
Punt returns: No-Yds-TD/Avg.	1-0-0/0.0	0-0-0/0.0
Kickoff Returns: No-Yds-TD/Avg.	5-64-0/12.8	7-191-0/27.3
Interceptions: No-Yds-TD	0-0-0	1-1-0
Fumble Returns: No-Yds-TD	0-0-0	0-0-0
Possession Time	27:41	32:19

Third-Down Conversions **INDIVIDUAL RUSHING**

USU: Bright, 21-94, TD; Thompkins, 1-57; Love, 10-16; Nathan, 2-14; Warren, 6-8.

KSU: Crum, 23-147, TD; Matthews, 17-56, TD; Williams, 6-19, TD; Barrett, 1-17; Bangda, 3-10; Price, 2-3; Dixon, 2-3; Team. 2-(-3).

INDIVIDUAL PASSING (C-A-I, Yds, TD)

USU: Love, 30-39-1, 317, 3

KSU: Crum, 21-26-0, 289, 2; Barrett, 1-1-0, 9, 0.

INDIVIDUAL RECEIVING

USU: Nathan, 9-71; Mariner, 7-113, 2TD; Thompkins, 4-51, TD; Bright, 4-23; Terrell, 2-12; Scarver, 2-12; Warren, 1-26; Boman, 1-9.

KSU: McKoy, 6-103, TD; Dixon, 5-99, TD; Carrigan, 4-35; Matthews, 2-24; Dulka, 1-12; Poke, 1-9; Bangda, 1-7; Barrett, 1-5; Price, 1-4.

USU Punt Returns: Nathan, 1-0.

USU KO Returns: Scarver, 3-56; Boman, 2-8.

USU Interception Returns: None. USU Fumble Returns: None.

USU Tackle Leaders: Lefeged Jr., 14; Shelton, 10.

UTAH STATE STARTERS

OFFEN	SE	DEFEN	SE
LT	Edwards	DE	Te'i
LG	Avendano	DT	'Unga
С	Ali'ifua	DT	Anderson
RG	K. Shaw	DE	Galeai
RT	South	LB	Munoz
WR	Nathan	LB	Meitzenheimer
WR	Mariner	CB	Haney
WR	Thompkins	CB	Williams
TE	Terrell	NK	Grayson
RB	Bright	S	Lefeged Jr.
QB	Love	S	Bond

7-of-15



/// 2021 LA BOWL ///





DECEMBER 18, 2021 SOFI STADIUM

SCORING SUMMARY

	1	2	3	4	FINAL
Utah State	0	14	10	0	24
Oregon State	7	3	0	3	13

First Quarter

OSU-Irish 20 yd run (Hayes kick, 14:02)

Second Quarter

USU-Thomkins 62 yd pass from Legas (Coles kick, 14:42)

OSU- Hayes 37 yd FG (8:40)

USU-Tyler Jr. 15 yd run (Coles kick, 4:24)

Third Quarter

USU-Coles 25 yd FG (10:05)

USU-Bowling 5 yd pass from Legas (Coles kick, 3:49)

Fourth Quarter

OSU- Hayes 34 yd FG (13:35) Attendance: 29,896

TEAM STATISTICS

	USU	osu
First Downs	27	13
Rushing	110	152
Passing	273	263
Total Offense	383	415
Fumbles: Number-Lost	1-1	1-1
Penalties: Number-Yards	5-46	13-91
Punts-Yards/Avg.	4-164/41.0	3-123/41.0
Punt returns: No-Yds-TD/Avg.	2-3-0/1.5	2-0-0/0.0
Kickoff Returns: No-Yds-TD/Avg.	3-61-0/20.3	4-77-0/19.2
Interceptions: No-Yds-TD	1-0-0	2-0-0
Fumble Returns: No-Yds-TD	0-0-0	0-0-0
<u>PossessionTime</u>	29:26	30:34
Third-Down Conversions	5-of-12	4-of-12

INDIVIDUAL RUSHING

USU: Tyler Jr., 26-120, TD; Noa, 6-22; Bonner, 1-0; Scarver, 1-(-10); Legas, 7-(-10).

OSU: Baylor, 18-78; Lowe, 5-29; Irish, 2-26, TD; Gould, 1-10; Colletto, 1-8; Nolan, 8-3; Flemings, 1-(-2).

INDIVIDUAL PASSING (C-A-I, Yds, TD)

USU: Legas, 11-20-1, 171, 2; Bonner, 6-10-1, 68, 0; Wright, 1-1-0, 34, 0.

OSU: Nolan, 21-30-1, 263, 0.

INDIVIDUAL RECEIVING

USU: Thompkins, 6-115, TD; Bowling, 4-51, TD; Wright, 3-33; Terrell, 2-25; Legas, 1-34; Noa, 1-11; McGriff, 1-4; Tvler Jr., 1-0.

OSU: Harrison, 4-55; Musgrave, 3-44; Quitoriano, 3-36; Bradford, 2-25; Baylor, 2-22; Gould, 2-17; Bolden, 2-11; Beason, 1-39; Lowe, 1-11; Flemings, 1-3; Fenwick, 1-0.

USU Punt Returns: Nathan, 2-3.

USU KO Returns: Scarver, 3-61.

USU Interception Returns: Reynolds, 1-0.

USU Fumble Returns: Vongphachanh, 1-0.

USU Tackle Leaders: Rice, 9; Bond, 7; Carter, 7; Gilliam, 7, Heninger, 7; Lampkin, 6.

UTAH STATE STARTERS

OFFE	NSE	DEFE	NSE
LT	Edwards	DE	Vaughns
LG	Ali'ifua	DT	Moore
С	Dolphin	DT	Motu'apuaka
RG	White	DE	Heninger
RT	Motes	ILB	Rice
WR	Bowling	ILB	Vongphachanh
WR	Thompkins	OLB	Gilliam
WR	Wright	S	Reynolds
WR	McGriff	CB	Anyanwu
RB	Tyler Jr.	CB	Lampkin
OB	Bonner	S	Bond



Senior WR Deven Thompkins (13) was named the Offensive MVP of the Jimmy Kimmel LA Bowl as he had six receptions for 115 yards, including a 62-yard touchdown, in Utah State's 24-13 win against Oregon State.

INGLEWOOD, California - Sophomore QB Cooper Legas came off the bench to throw a pair of touchdown passes in just his second-ever game as Utah State (11-3) capped off an incredible season with a 24-13 win against Oregon State (7-6) on Saturday, Dec. 18, 2021, in the inaugural Jimmy Kimmel LA Bowl at SoFi Stadium.

Legas came in when graduate junior QB Logan Bonner suffered a knee injury during the first quarter. On Legas' very first play, he connected with senior WR DevenThompkins on a 62-yard touchdown pass to tie the game at 7-apiece early in the second quarter. It was Legas' first-ever collegiate pass. Thompkins, named the game's Offensive MVP, had six receptions for 115 yards. Bonner was 6-of-10 passing for 68 yards and an interception before leaving

Legas, who was 11-of-20 passing for 171 yards, also threw a 5-yard touchdown to graduate senior WR Brandon Bowling to give the Aggies a 24-13 lead late in the third quarter. Legas also had a 34-yard reception on a double pass from senior WR Derek Wright earlier in the drive. Bowling finished the game with four receptions for 51 yards, while Wright caught three passes for 33 yards. SeniorTE CarsonTerrell added two receptions for 25 yards.

Graduate junior RB Calvin Tyler Jr. ran for 120 yards on a career-high 26 carries against his former team, including a 15-yard touchdown with 4:24 remaining in the second quarter to give the Aggies a 14-10 lead.

Graduate senior PK Connor Coles kicked a 25-yard field goal to give Utah State a 17-10 lead early following a 13-play, 67-yard drive to start the third quarter.

Utah State finished the game with 383 yards of total offense (273 passing, 110 rushing) and had 27 first downs, its second-most in a game this season. USU also had three turnovers in the game with two interceptions and a lost fumble.

Graduate senior DE Nick Heninger was named the Defensive MVP after recording careerhighs with 3.0 sacks and 5.0 tackles for loss as part of his seven tackles. Graduate senior ILB Justin Rice led USU with nine tackles and a forced fumble in the fourth quarter. Graduate senior OLB Cash Gilliam, graduate senior S Shaq Bond, and junior OLB Ajani Carter all added seven tackles in the game. For Carter, it tied for the most tackles in a game in his career.

Graduate junior S Hunter Reynolds added an interception late in the fourth quarter for Utah State, to go along with a pass breakup. USU had three pass breakups overall as junior CB Cam Lampkin and junior DE Byron Vaughns also had one each.

Junior DT Hale Motuʻapuaka also had a sack as USU's defense registered 4.0 sacks and 6.0 tackles for loss in the game. Oregon State entered the LA Bowl having allowed just 10.0 sacks the entire season.

Oregon State received the opening kickoff and scored 58 seconds into the game when Jesiah Irish went 20 yards up the left sideline on a jet sweep. That would prove to be the Beavers' only touchdown, though, as their other points came on a pair of field goals by Everett Hayes.

The Beavers' Chance Nolan was 21-of-30 passing for 263 yards and an interception, while B.J. Baylor, who led the Pac-12 in rushing, had 18 carries for 78 vards.

Oregon State finished the game with 415 yards of total offense (263 passing, 152 rushing), but also committed 13 penalties for 91 yards, and had a pair of turnovers with an interception and Graduate senior DE Nick Heninger (42) was named the Defensive fumble.



MVP as he had career highs with 3.0 sacks and 5.0 tackles for loss as part of his seven total tackles against the Beavers.



UTAH STATE FACILITIES



/// NEW FACILITIES AT UTAH STATE ///

• Over the last 15 years, Utah State Athletics has focused on improving its infrastructure and now has some of the best facilities not only in the Mountain West, but in the Western United States, with the additions of the Jim & Carol Laub Athletics-Academics Complex, the ICON Sports Performance Center, the Wayne Estes Center and the West Stadium Center at Maverik Stadium.



WEST STADIUM CENTER AT MAVERIK STADIUM

Completed in August of 2016, the \$36 million, 85,000 square-feet West Stadium Center is a new four-story premium seating and press box structure inside Maverik Stadium. The structure includes a state-of-the-art media and game operations area, 20 luxury suites, 20 loge boxes, over 700 covered club seats and a premium club area that will also be used to host a student-athlete training table. Renovations to Maverik Stadium in 2016 also included new video boards on both the north and south ends of the stadium, and a new public address system.



WAYNE ESTES CENTER

Completed in May of 2014, the \$9.7 million, 32,000 square-foot Wayne Estes Center is a basketball practice facility and volleyball competition venue that contains two regulation-size basketball courts and a regulation-size volleyball competition court with chair-back seating for 1,400 fans, along with a training room and in-season strength and conditioning area. Office space for both men's and women's basketball and volleyball is also included in the facility, as well as a locker room and film room for volleyball. Ticketing and concession services are also available on Game Days. Located inside the foyer of the Wayne Estes Center is a visual tribute of the building's namesake.



ICON SPORTS PERFORMANCE CENTER

Completed in June of 2013, Utah State's \$6.5 million, 26,329 square-foot ICON Sports Performance Center features areas for weight training, cardiovascular workouts and speed and agility training, as well as offices for staff. Built on existing university property at the northwest corner of Maverik Stadium, the state-of-the-art multi-level facility alleviated overcrowding in the previous 5,800 square-foot strength and conditioning center and accommodates over 400 student-athletes from 16 sports programs.



JIM & CAROL LAUB ATHLETICS-ACADEMICS COMPLEX

Completed in September of 2008, Utah State's \$12 million, three-story, 69,000 square-foot, Jim and Carol Laub Athletics-Academics Complex is a state-of-the-art multi-purpose facility that meets all of the athletic and academic needs of Utah State's 16 sports and 400-plus student-athletes. Within the facility, is the 11,000 square-foot Dale Mildenberger Sports Medicine Complex and Dr. John Worley Sports Medicine Research Center, the Steve Mothersell Athletics Hall of Honor and the 7,000 square-foot J. Ken "Kenny" Seamons Equipment Room. Also located on the first floor are locker rooms for football. The second floor houses coaches' offices and meeting rooms for football, including a 120-seat auditorium, and the student-athlete academics center is located on the third floor, which includes numerous study hall and tutor areas, a computer lab and the Dr. Randall and Julianne Stockham Student-Athlete Academics Hall of Honor.





131 Teams 10 Conferences 42 Bowls 25 Awards

collegepressbox is the official media website for Division I football

Access and download game notes, quotes, statistics, media guides, headshots, logos and more for all FBS schools, conferences, postseason games, awards and the College Football Playoff

For access, please register for an account at: collegepressbox.com/register



